

# A Phylogenetic Approach to Following West Nile Virus

John F. Anderson
The Connecticut Agricultural
Experiment Station
New Haven, CT 06511

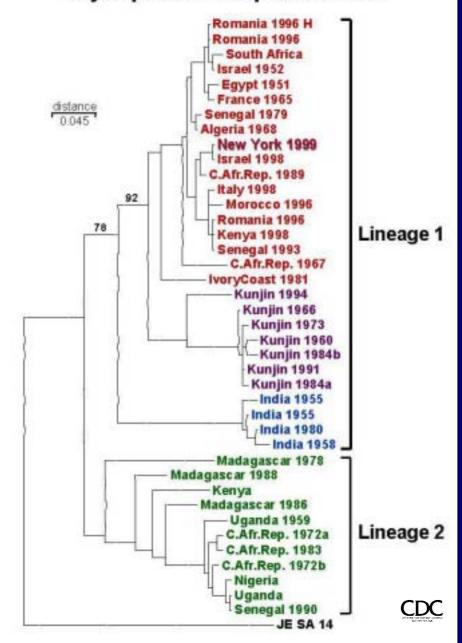
### Possible Pathways of Introduction of WNV into the US

- Infected Human
- Human-transported vertebrate host
  - Legal
  - Illegal
- Human-transported mosquito vector
- Storm-transported vertebrate host (bird)
- Intentional introduction (terrorist event)

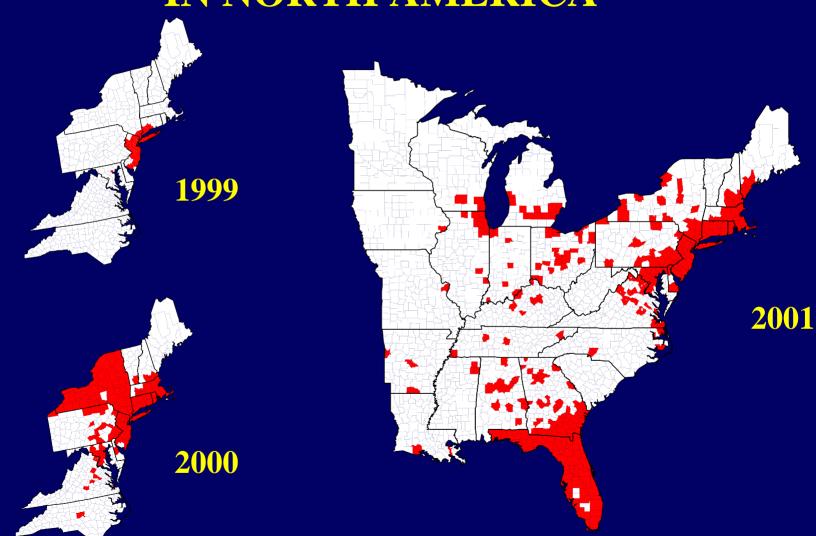




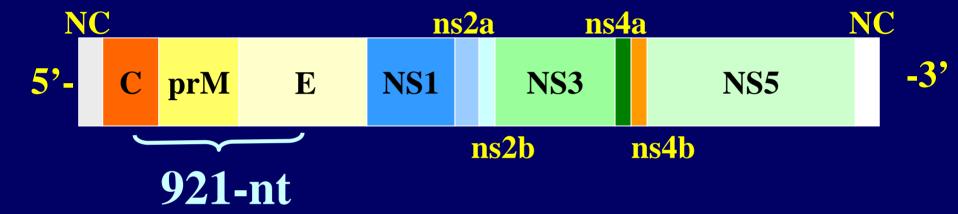
### Phylogenetic Tree Based on Envelope Glycoprotein Sequence Data



## DISTRIBUTION OF WEST NILE VIRUS IN NORTH AMERICA



## **Genomic Structure of Flaviviruses**



NC noncoding (at ends)
C, M, E structural proteins (3)
prM precursor protein for M
NS nonstructural proteins (7)

**Information from L.R. Peterson and J.T. Roehrig (2001)** 

## Primers Used to Amplify the 921-nucleotide Sequence of West Nile Virus from Positions 205-1125

WN-233F (5'-GACTGAAGAGGGCAATGTTGAGC-3')

WN-1189R (5'GCAATAACTGCGGACYTCTGC-3')

# Protocol Used to Develop a Phylogeny of West Nile Virus Isolates







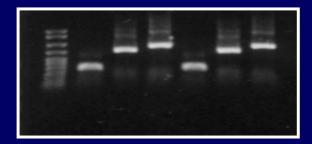


## Protocol Used to Develop a Phylogeny of West Nile Virus Isolates

A 921-nucleotide sequence using WNV primers 233F-1189R




Three different-sized sequences for each of 2 isolates, using primers 233F-540R, 451F-1189R, and 233F-1189R

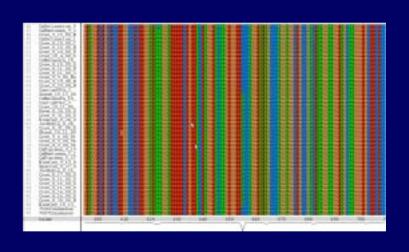




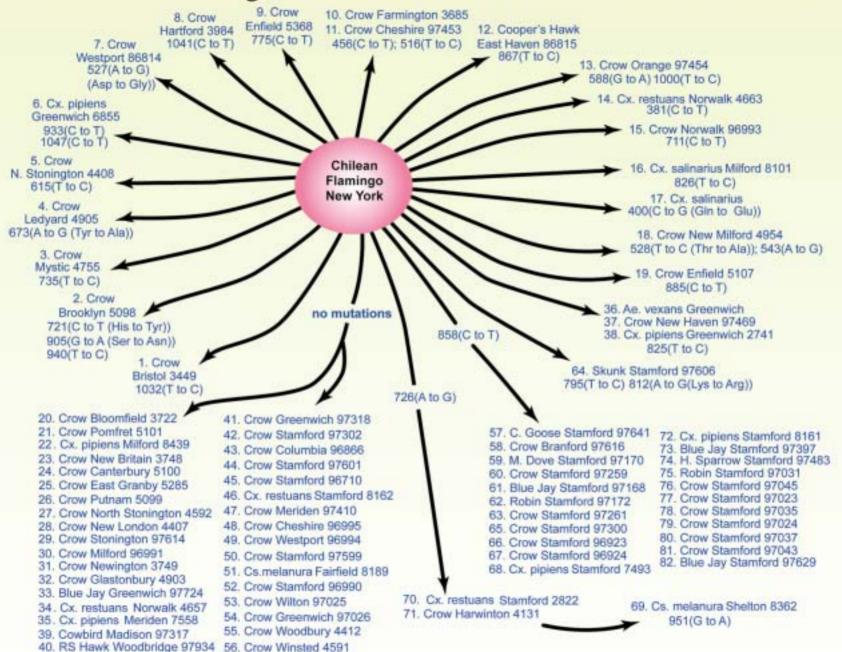


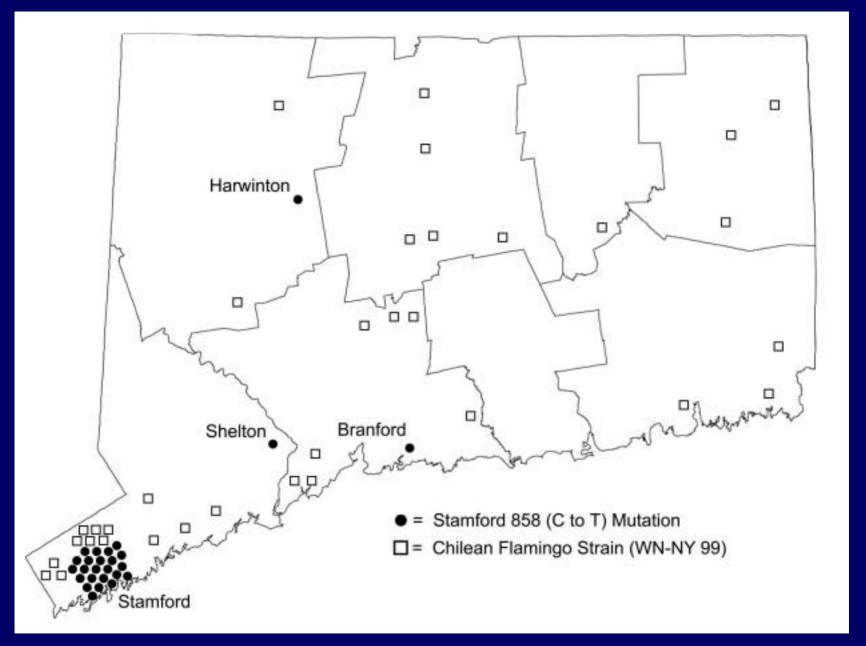
# Protocol Used to Develop a Phylogeny of West Nile Virus Isolates





### Mutational Changes in WN-NY99 in 1999/2000 CT Isolates





Geographically Based West Nile Virus Mutation

## Significant Findings

- 30 of the 921 nucleotides showed variability
  - 3 occurred in the nucleocapcid coding region
  - 11 occurred in the premembrane coding region
  - 12 occurred in the membrane coding region
  - 4 occurred in envelope coding region
- 6 nucleotide positions showed identical changes in 2 or more isolates
- 34 isolates had sequences identical to WN-NY99
- 37 isolates had a single nucleotide change
- 8 isolates had two nucleotide changes
- 3 isolates had three nucleotide changes
- Amino acid changes occurred at 7 loci in 6 isolates

# Comparison of the 921-nt Sequence of WN-NY99 to WN Virus From Brain and Heart Tissues From Same Avian Host

RT-PCR Sequences That Differ From WN-NY99

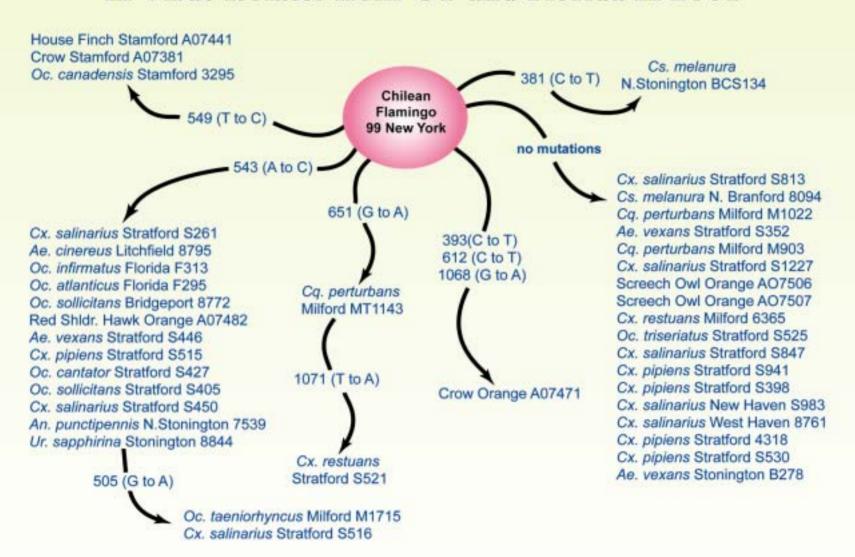
Host	Brain	Heart
Crow	456, C to T; 516, T to C	456, C to T; 516, T to C
Crow	588, G to A; 1000, T to C	588, G to A; 1000, T to C
Crow	None	None
Blue Jay	None	None
Crow	825, T to C	825, T to C
House		
Sparrow	858, C to T	858, C to T

# Comparison of the 921-nt Sequence of WN Virus in Different Passages in Vero Cell Culture

RT-PCR Sequences	That Differ From	WN-NY99
------------------	------------------	---------

Host	(Passage Number)	(Passage Number)
Crow	1032 T to C(1)	1032 T to C(3)
Crow	721 C to T; 905 G to A;	721 C to T; 905 G to A;
	940 T to C(1)	940 T to C(3)
Crow	673 A to G(1)	673 A to G(3)
Cx. pipiens	933 C to T; 1047 C to T(0)	933 C to T; 1047 C to T (2)
Crow	528 T to C; 543 A to G(0)	528T to C; 543 A to G(3)
Cx. restuans	None (0)	None (2)
Crow	726 A to G; 858 C to T(0)	726 A to G; 858 C to T(3)

## Mutational Changes in WN-NY99 Observed in Virus Isolates from CT and Florida in 2001



## Experiment Station Staff Participating in This Study

Charles Vossbrinck

Theodore Andreadis

Andy Main

Melanie Baron

Terry Goodman

**Bonnie Hamid** 

Laura Mickowski

Jodie Ortega

Amanda Rahmann

John Shepard

Michael Thomas

Michael Vasil

## Participants in This Study From Other Agencies

#### CT DEPARTMENT OF PUBLIC HEALTH:

William H. Beckwith, III

Donald R. Mayo

Skip Sirpenski

Randall Nelson

Lynn Wilcox

USDA, ARS

Daniel L. Kline

#### **UCONN:**

Richard A. French

Meghan Tucker

#### STAMFORD HEALTH DEPARTMENT:

Anthony Iton

#### STRATFORD HEALTH DEPARTMENT:

Elaine O'Keefe