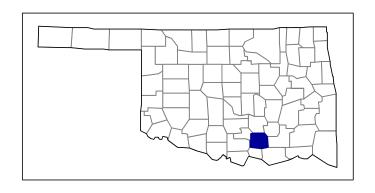


2002 Census of Agriculture County Profile



Johnston, Oklahoma

Number of farms

682 farms in 2002, 693 farms in 1997, down 2 percent.

Land in farms

325,983 acres in 2002, 330,215 acres in 1997, down 1 percent.

Average size of farm

478 acres in 2002, 477 acres in 1997, up slightly.

Market Value of Production

\$26,208,000 in 2002, \$27,451,000 in 1997, down 5 percent. Crop sales accounted for \$1,894,000 of the total value in 2002. Livestock sales accounted for \$24,314,000 of the total value in 2002.

Market Value of Production, average per farm

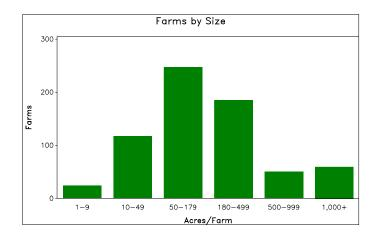
\$38,428 in 2002, \$39,611 in 1997, down 3 percent.

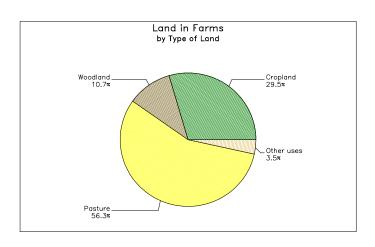
Government Payments

\$575,000 in 2002, \$145,000 in 1997, up 297 percent.

Government Payments, average per farm receiving payments

\$4,526 in 2002, \$3,448 in 1997, up 31 percent.





Johnston, Oklahoma

Ranked items among the 77 state counties and 3,078 U.S. counties, 2002

| Item | Quantity | State Rank | Universe 1 | U.S. Rank | Universe ¹ |
|--|--|----------------------------|---|----------------------------------|---|
| MARKET VALUE OF AGRICULTURAL PRODUCTS SOLD (\$1,000) | | | | | |
| Total value of agricultural products sold Value of crops including nursery and greenhouse Value of livestock, poultry, and their products | 26,208 1,894 24,314 | 52 67 48 | 77 77 77 | 1,846 2,523 1,123 | 3,075 3,070 3,070 |
| VALUE OF SALES BY COMMODITY GROUP (\$1,000) | | | | | |
| Grains, oilseeds, dry beans, and dry peas Tobacco Cotton and cottonseed Vegetables, melons, potatoes, and sweet potatoes Fruits, tree nuts, and berries Nursery, greenhouse, floriculture, and sod Cut Christmas trees and short rotation woody crops Other crops and hay Poultry and eggs Cattle and calves Milk and other dairy products from cows Hogs and pigs Sheep, goats, and their products Horses, ponies, mules, burros, and donkeys Aquaculture | (D) | (D) | 76 - 25 73 68 69 33 77 75 77 73 77 76 77 | (D) | 2,871 560 656 2,747 2,638 2,708 1,774 3,046 2,918 3,053 2,493 2,919 2,997 3,014 1,520 |
| Other animals and other animal products | 3 | 52 | 72 | 2,205 | 2,727 |
| TOP LIVESTOCK INVENTORY ITEMS (number) Layers 20 weeks old and older Cattle and calves All Goats Hogs and pigs Horses and ponies | (D) 42,190 4,944 (D) 1,050 | 2 61 1 28 54 | 77 77 76 77 77 | (D) 720 57 (D) 1,218 | 2,983 3,059 2,971 2,926 3,065 |
| TOP CROP ITEMS (acres) | | | | | |
| Forage - land used for all hay and haylage, grass silage, and greenchop Pecans Peanuts All Wheat for grain Sod harvested | 29,048 2,450 910 898 (D) | 58 16 13 70 10 | 77 65 36 76 19 | 758 64 152 1,585 (D) | 3,059 1,194 398 2,517 740 |

Other County Highlights

| Economic Characteristics | Quantity | Operator Characteristics | Quantity |
|---|----------|--|----------|
| Farms by value of sales | | Principal operators by primary occupation: | |
| Less than \$1,000 | 134 | Farming | 402 |
| \$1,000 to \$2,499 | 94 | Other | 280 |
| \$2,500 to \$4,999 | 92 | | |
| \$5,000 to \$9,999 | 117 | Principal operators by sex: | |
| \$10,000 to \$19,999 | 93 | Male | 619 |
| \$20,000 to \$24,999 | 23 | Female | 63 |
| \$25,000 to \$39,999 | 35 | | |
| \$40,000 to \$49,999 | 15 | Average age of principal operator (years) | 55.6 |
| \$50,000 to \$99,999 | 39 | | |
| \$100,000 to \$249,999 | 33 | All operators ² by race: | |
| \$250,000 to \$499,999 | 4 | White | 898 |
| \$500,000 or more | 3 | Black or African American | 7 |
| | | American Indian or Alaska Native | 73 |
| Total farm production expenses (\$1,000) | 22,800 | Native Hawaiian or Other Pacific Islander | - |
| Average per farm (\$) | 33,334 | Asian | - |
| | | More than one race | 16 |
| Net cash farm income of operation (\$1,000) | 2,831 | | |
| Average per farm (\$) | 4,139 | All operators 2 of Spanish, Hispanic, or Latino Origin | 34 |

⁽D) Cannot be disclosed. (Z) Less than half of the unit shown. See "Census of Agriculture, Volume 1, Geographic Area Series" for complete footnotes.

1 Universe is number of counties in state or U.S. with item.

2 Data were collected for a maximum of three operators per farm.