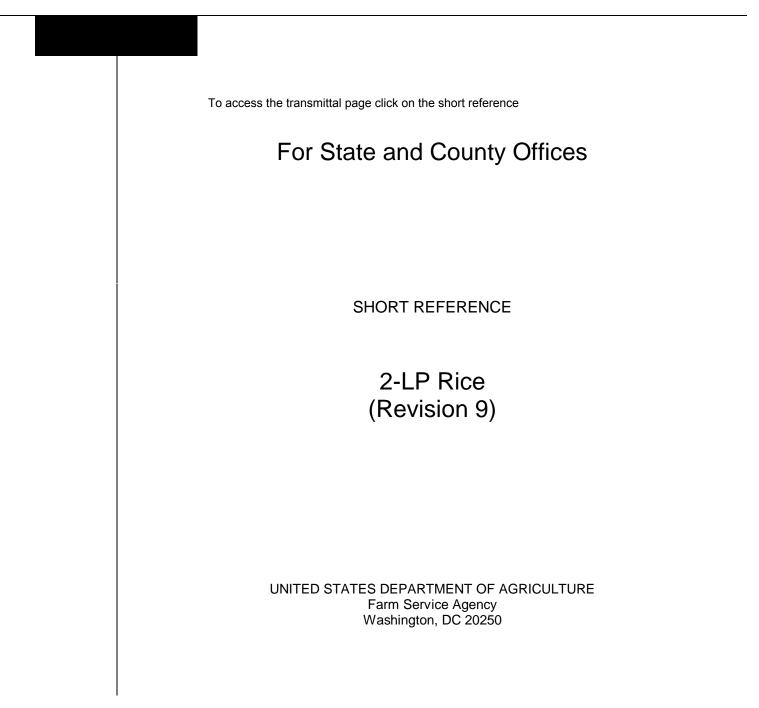


Loans and Loan Deficiency Payments for Rice



.

UNITED STATES DEPARTMENT OF AGRICULTURE

Farm Service Agency Washington, DC 20250

Loans and Loan Deficiency Payments for Rice 2-LP Rice (Revision 9)

Amendment 14

Approved by: Acting Deputy Administrator, Farm Programs

Bradley Karmen

Amendment Transmittal

A Reason for Amendment

Exhibit 7 has been amended to:

- add discounts for 2008 crop
- correct example of loan rate calculation in subparagraph C
- correct smut discount calculation in subparagraph F.

Page Control Chart		
ТС	Text	Exhibits
		7, pages 1-4

.

Page No.

Part 1 Basic Program Provisions

1	Overview	1.	-1	1
---	----------	----	----	---

Section 1 General Provisions

2	Related Handbooks	1-2
3	Loan and LDP Availability	1-3
4	Loan Maturity Date	1-3
5	Spot Checks and Production Evidence	1-4
6-12	(Reserved)	

Section 2 Eligibility

13	Eligible Rice Producer	1-15
14	Producers Marketing Through CMA's	1-16
15	Eligible Rice	1-17
16	Quantity Eligible for Loan or LDP	1-18
17	Quantity Ineligible for Loan or LDP	1-20
18	Maintaining Quality and Quantity	1-21
19-25	(Reserved)	

Section 3 Quantity and Quality Determinations

26	Quantity Determination	1-31
27	Quality Determination	1-32
28-34	(Reserved)	

Section 4 Warehouse Receipt Requirements

35	General Warehouse Receipt Requirements	1-47
36	Supplemental Certificates	1-49
37-45	(Reserved)	

		Page No.
Part 2	Making Loans	
Section 1	Basic Loanmaking Provisions	
46 47-55	Obtaining Loans	2-1
Section 2	Initial Loanmaking	
56 57 58 59-67	Loanmaking Loanmaking for Farm-Stored Loans Loanmaking for Warehouse-Stored Loans	2-25 2-27 2-29
Section 3	Additional Quantity for Farm-Stored Loans	
68 69 70-89	Additional Quantity Limitations	2-45
Part 3	Repayments and Releases	
90	Overview	3-1
Section 1	Loan Repayments	
91 92 93-104	Loan Repayment Provisions Filing CCC-681-1 (Reserved)	3-2.5 3-6
Section 2	Commodity Certificate for Commodity Exchanges	
105 106 107 108	General Information Determining Commodity Certificate Exchange Value Purchasing Commodity Certificates Exchanging Commodity Certificate for Loan Collateral	3-21 3-23 3-27 3-29
	24 (Reserved)	5 2)

Page No.

Part 4 Settlements and Forfeitures

125	Overview	4-1
-----	----------	-----

Section 1 Settlements

126	Loan Maturity Report for Settlements	4-2
127	Determining Loan Settlement Values	4-3
128	Handling Settlements	4-4
129-14	40 (Reserved)	

Section 2 Forfeitures

141	Loan Maturity Report for Forfeitures	4-21
142	Refunding Prepaid Charges	4-22
143	Handling Loan Forfeitures	4-23
144-14	49 (Reserved)	

Part 5 Loan Deficiency Payments

150 Overview	5-1
151 Basic LDP Provisions	5-2
152 Request for LDP	5-5
153 FAXed LDP Applications	
154 Eligible Quantity	5-9
155 Types of LDP's	5-11
156 Completing CCC-633 EZ	5-12
157, 158 (WithdrawnAmend. 8)	
159 CCC-700 and CCC-700A	5-18
160-174 (Reserved)	

Part 6 Electronic Warehouse Receipts

175	General Information	6-1
176	Responsibilities	6-3
177	Using FSA's EWR System for Rice	6-5
178	Requesting EWR's	6-9
179	Sending EWR's to APSS	6-14
180	Processing Rice EWR's in APSS	6-17
181	Releasing EWR's	6-23
182	Viewing EWR's	6-28
183	Reconcentration of Warehouse-Stored Loans Using EWR's	6-30

Exhibits

- Reports, Forms, Abbreviations, and Redelegations of Authority Definitions of Terms Used in This Handbook 1
- 2 3, 4 (Reserved)
- 5 **Rice Requirements**
- (Reserved) 6
- 7 Loan Rates and Discounts

Part 1 Basic Program Provisions

1 Overview

A Handbook Purpose

This handbook provides instructions for administering marketing assistance loan and LDP programs for 2002 through 2007 crops of rice.

B Sources of Authority

Authority for the policies prescribed in this handbook is in the Farm Security and Rural Investment Act of 2002 (Pub. L. 107-424) for 2002 through 2007 rice loan and LDP programs.

Section 1 General Provisions

2 Related Handbooks

A Handbooks

*--Use this handbook with 8-LP and 12-PS. This table provides specific 8-LP provisions.

• Actions for overdisbursements, overpayments, and receivables
• appeals
• appeals
bankruptcy cases
• CCC-770 LDP/eLDP and CCC-770 MAL policy
• finality rule and IRS reporting
lobbying activities
misaction/misinformation
• prompt payment.
Filing UCC-1's and CCC-10's.
Failure to provide production evidence.
Administrative actions
• violations.
Administrative actions
• CCC-681-1's
• CCC-697's
commodity certificates
• general repayments.

Other related handbooks include the following.

Handbook	Purpose
2-CM	Common management provisions
1-CMA	CMA's
2-CP	Reporting acreage
1-FI	Preparing CCC-184's
3-FI	Depositing funds to CCC's account
50-FI	Interest rates
58-FI	Establishing claims
63-FI	Assignments and joint payment system
5-LP	Commodity inspection procedures
1-PL	Payment limitation

3 Loan and LDP Availability

A Availability Dates

Loans and LDP's are available from the date loan rates are announced through May 31 of the year after the calendar year in which the crop is normally harvested.

Nonworkday: If the final loan availability date falls on a nonworkday, the producer's option to request a loan or LDP shall be extended until the next workday.

4 Loan Maturity Date

A Loans

Loans mature on demand, but no later than the last day of the ninth calendar month after the month in which CCC-677 or CCC-678 is approved. See subparagraph 15 C for repledged loans.

Nonworkday: If the maturity date falls on a nonworkday, the producer's option to repay the loan at the AWP repayment rate shall be extended until the next workday.

5 Spot Checks and Production Evidence

A Spot-Checking Loans and LDP's

Farm-stored loans and LDP's are subject to spot-check during and after the loan availability period. See 8-LP, Part 5, Sections 1 and 2 for the following:

- selecting loans and LDP's for spot check
- spot check verifications.

Handle program violations, including incorrect certification, unauthorized removal, and unauthorized disposition according to 8-LP, Part 6.

B Required Production Evidence

Production evidence is required for loan quantity or LDP selected for spot check as follows:

- outstanding farm-stored loan repaid at AWP
- certified:
 - basic LDP's
 - field direct LDP's

•*--measured LDP's, when measurement service is not used as final production.--*

See 8-LP, Part 5, Section 3 for production evidence policy.

6-12 (Reserved)

13 Eligible Rice Producer

A Definition of Eligible Producer

An <u>eligible producer</u> may participate in the loan and LDP programs for a farm if the producer:

- shares in the risk of producing rice
- has beneficial interest in the rice for which a loan or LDP is requested
- has met all other eligible requirements according to 8-LP, Part 2.

See 8-LP for determining beneficial interest.

B Other Eligibility Requirements

See 8-LP, Part 2 for producer eligibility requirements regarding:

- annual program requirements
- person determinations
- applicable crop insurance requirements
- legal entities
- estates and trusts
- minors
- heirs of deceased producer
- * * *
- payment limitations
- other entities
- foreign persons.

C Ineligible Producer

See 8-LP, Part 2 for producers who are ineligible for loan or LDP.

14 Producers Marketing Through CMA's

A Approved CMA's

CMA's approved by CCC may obtain loans or LDP's on eligible rice for the CMA members who are eligible to receive price support.

An approved CMA is considered an eligible producer. See 1-CMA for approved rice CMA's.

B Determining Member's Eligibility

Member eligibility is determined according to 1-CMA, Part 11.

C Farm-Stored Loans and LDP's

Contact PSD through the State and County Offices to determine eligibility, based on the approved CMA agreement, each year for the first loan or LDP CMA requests for farm-stored rice.

15 Eligible Rice

A Basic Eligibility Requirements

To be eligible for 2002 through 2007 crop year loans and LDP's, rice must:

- have been produced by an eligible producer
- be in existence and in storable condition
- be merchantable, and **must not** contain:
 - mercurial compounds
 - toxin-producing molds
 - other substances poisonous to humans or animals
- *--Note: Contaminated commodities are eligible for nonrecourse loan at a reduced loan rate.--*
- meet the definition of rice in the official United States Standards for Rice
- meet the specific commodity eligibility requirements for a nonrecourse loan.

Note: See 8-LP for general requirements for nonrecourse loans.

B Definition of Low Quality Rice

<u>Low quality rice</u> is rice that grades 6 or Sample Grade according to Exhibit 5 and the United States Standards for Rice.

See Part 5 for LDP's on low quality rice.

C Repledged

Rice previously pledged as collateral for a loan that was redeemed with cash, at principal plus interest, may be repledged for loan during the applicable loan availability period. See subparagraph 46 C.

The maturity date for the repledged rice shall be the same as the maturity date for the initial loan.

16 Quantity Eligible for Loan or LDP

A Quantity Eligible, 2002 Through 2007 Crop

Any 2002 through 2007 crop rice produced by a producer on a farm is considered eligible, except as provided in paragraph 17.

B Approved Storage

See 8-LP for approved storage requirements for loan.

Approved storage requirements for LDP's are waived.

C Farm-Stored Rice

Farm-stored loans and LDP's will be limited to 100 percent of the eligible certified or measured quantity for initial loan disbursements and LDP's made during the loan availability period.

D Warehouse-Stored Rice

For warehouse-stored rice, price support will be limited to 100 percent of the eligible quantity recorded on warehouse receipts submitted during the loan availability period. Require the producer to obtain a replacement receipt that represents only the eligible quantity, if applicable.

E Individual Loans or LDP's

Any eligible rice not delivered to an approved CMA shall be eligible for individual loans or LDP's, according to subparagraph A.

16 Quantity Eligible for Loan or LDP (Continued)

F CMA Loans or LDP's

Approved CMA's shall be eligible for farm- and warehouse-stored loans or LDP's on the eligible quantity that CMA members deliver to CMA for which requests are filed according to subparagraph A.

See subparagraph 14 C for additional eligibility requirements for CMA's requesting farm-stored loans or LDP's.

G Reasonable Quantity for Individual Producers

The total quantity of rice eligible for loans and LDP's for a producer is limited to the quantity that could reasonably have been produced on the eligible acreage based on the conditions in the area. See 1-CMA for CMA's.

Use the price support queries, according to 12-PS, Part 14, Section 6, to determine the approximate quantity eligible for loan or LDP.

H LDP Quantity Requested and Denied

Rice requested for LDP and denied because of payment limitation only, is eligible for nonrecourse loans.

17 Quantity Ineligible for Loan or LDP

A Loans

Quantities of rice are not eligible for loan if:

- •*--previously pledged for loan and repaid with cash at a rate less than the principal plus interest or exchanged with a commodity certificate--*
- LDP has been requested and made on that quantity, except for subparagraph 16 H.

If ineligible rice is inadvertently placed under loan, call the loan according to 8-LP, Part 6. The producer is required to repay the principal plus accrued interest.

B LDP's

Quantities of rice are not eligible for LDP if:

- previously pledged for loan and repaid with cash at a rate less than the principal plus *--interest or exchanged with a commodity certificate--*
- LDP has been made on that quantity.

18 Maintaining Quality and Quantity

A Damaged Rice

County Offices shall remind producers requesting farm-stored loans that damaged rice may deteriorate more quickly than rice that is in good condition, and that:

- CCC will not assume any loss in quality or in quantity
- settlement will be based on the quantity and quality of the rice delivered.

B Cautioning Producers

County Offices shall caution producers that liquidated damages and administrative actions apply according to 8-LP, Part 6 if either of the following is determined:

- for loans, incorrect certification, unauthorized removal, or unauthorized disposition
- for LDP's, incorrect certification.

19-25 (Reserved)

.

26 Quantity Determination

A Warehouse-Stored Rice

For warehouse-stored rice, the quantity that may be placed under loan or LDP in an approved warehouse shall be the eligible net hundredweight specified on the warehouse receipt or supplemental certificate, if applicable.

Notes: If the quantity on the receipt represents eligible and ineligible quantities, require the producer to obtain a receipt representing only the eligible quantity.

Any cost for replacement receipts shall be at the producer's expense.

B Farm-Stored Rice

For farm-stored rice, the quantity in an approved storage structure that may be placed under loan or LDP shall be limited to 100 percent of the eligible certified or measured quantity.

Note: The quantity can be further adjusted according to Exhibit 5, subparagraph C.

27 Quality Determination

A Quality Factors

Quality factors, including class, grade, grading factors, and milling yield, shall be determined according to the Official U.S. Standards for Rough Rice.

B Milling Yield

The milling yield is an estimate of the quantity of whole kernels and total milled rice (whole and broken kernels combined) that is produced in the milling of brown rice for processing to a well-milled degree.

The milling yield must be expressed in whole numbers on both of the following:

- warehouse receipts
- supplemental certificates.

C Specifying Class of Rice

The class long grain, medium grain, or short grain must be specified.

Note: Only 1 class is permitted per loan.

D Warehouse-Stored Loans

Warehouse operators must obtain official grade determination when requested by producers. *--The warehouse receipt **must** reflect the grade as supported by the required grading factors and other required entries according to subparagraph 35 B.--*

Note: CCC shall not pay for official grade determinations.

E Farm-Stored Loans

Quality determinations shall not be made for farm-stored loans.

28-34 (Reserved)

Section 4 Warehouse Receipt Requirements

35 General Warehouse Receipt Requirements

A Basic Requirements

All warehouse receipts must:

- represent eligible rice actually stored in a UGRSA warehouse
- be negotiable
- be issued to the producer, or in the case of loans made to approved CMA's, the receipt should be issued to CMA
- be endorsed in blank to vest title in the holder
- show ownership, if the rice is owned by the warehouse operator, solely, jointly, or in common with others
- contain a statement that the rice is insured
- •*--be a paper or electronic receipt issued through an approved EWR provider.--*

Note: See 8-LP, subparagraph 448 A for additional warehouse receipt requirements.

35 General Warehouse Receipt Requirements (Continued)

B Required Entries

Each warehouse receipt must show:

- name and address of storing warehouse
- warehouse code assigned by CCC
- warehouse receipt number
- date receipt was issued
- date the rice was received
- storage start date and date storage is paid through
- whether the rice was received by rail, truck, or barge
- amount of prepaid in or out charges, if any
- net weight
- class (only 1 class of rice is permitted for each loan or LDP)
- grade
- special grade designation, if applicable
- grading factors, including color, smut, moisture, and heat damage
- milling yield
- signature of warehouse operator or authorized agent
- commingled rice.
- *--If the grading factors on the warehouse receipt do not reflect the applicable grade, the warehouse receipt **must** be returned to the producer to be corrected by the warehouseman. A corrected (new) warehouse receipt **must** be provided **before** loan approval and disbursement.--*

Note: For warehousemen operating under a merged warehouse code agreement, warehouse receipts must show the location and county to which the producer delivered the rice.

C Liens for Charges Indicated on Warehouse Receipt

If a warehouse receipt pledged as loan collateral indicates a lien on the rice for specified charges, such as drying or hauling, the warehouse receipt shall not be accepted for loan purposes. See 8-LP, Part 4, Section 3 to determine loan eligibility.

Liens on rice do **not** affect LDP requests.

36 Supplemental Certificates

A Supersede Warehouse Receipt

Supplemental certificates that are fastened to a warehouse receipt supersede entries on the warehouse receipt.

B Infested Designation

When the warehouse receipt shows "infested", the supplemental certificate must show the same:

- grade without the "infested" designation
- grading factors and quality shown on the warehouse receipt.

C Excess Moisture

To be eligible for loan, warehouse receipts showing moisture that exceeds 14.0 percent must have a supplemental certificate fastened to the warehouse receipt that shows an acceptable level of moisture.

The supplemental certificate must show the grade, grading factors, and quantity after drying or blending of the rice.

37-45 (Reserved)

.

Part 2 Making Loans

Section 1 Basic Loanmaking Provisions

46 **Obtaining Loans**

A Individual Producers

Eligible producers may obtain loans according to 8-LP and this handbook by placing rice in approved:

- farm storage and certifying the quantity on CCC-666 or requesting measurement service, and obtaining a loan on up to 100 percent of the certified or measured quantity
- warehouse storage and obtaining loans on 100 percent of the net quantity shown on the warehouse receipt.

B Approved CMA's

Approved CMA's may:

- obtain farm-stored loans on rice stored on farms in approved storage structures, if other eligibility requirements are met
- obtain warehouse-stored loans on rice stored in approved warehouses
- obtain a loan on rice that members previously placed under individual-producer loans and eventually delivered to CMA only if the loan was repaid as principal plus interest
- **not** pledge as collateral for loan, any rice on which LDP has been made.

46 Obtaining Loans (Continued)

C Repledging

Producers and approved CMA's may repledge a quantity of eligible rice that was previously *--mortgaged to CCC as collateral for a marketing assistance loan, and the loan was repaid at--* principal plus interest.

The maturity date of repledged loans shall be the same as the original loan maturity date.

Rice may **not** be repledged as collateral for loan if the original loan was any of the following:

- called because of incorrect certification, unauthorized removal, or unauthorized disposition
- repaid with cash, using an AWP repayment rate
- •*--exchanged with a commodity certificate.--*

D Contracts

Review contracts, or require certification of no contract, if applicable, and make beneficial interest determinations according to 8-LP before approving loans **only** in situations when there is reason to believe the producer may have lost beneficial interest in the rice.

47-55 (Reserved)

Section 2 Initial Loanmaking

56 Loanmaking

A Farm-Stored Loan Rates

Farm-stored loan rates are established by State for the major rice-producing States. See Exhibit 7.

B Recording Loan Rates in APSS

Record loan rates in APSS by crop year according to 12-PS, Part 3.

C Loan Number Register

APSS will assign a loan number sequentially with loan numbers for each crop year.

Note: If a manual loan is prepared for entry into APSS at a later date, assign a 90000 series number sequentially with the 90000 series loan numbers obtained from CCC-676 for the applicable crop year.

D Lien Searches and Financing Statements

Follow applicable procedure in 8-LP for:

- performing lien searches
- obtaining lien waivers
- filing UCC-1's or UCC-1F's, for farm-stored loans.

56 Loanmaking (Continued)

E Discounts

See Exhibit 7 for the applicable discounts for loans.

Note: Discounts do not apply to farm-stored loan disbursements.

F State Assessments

When applicable, State assessments shall be deducted from the loan amount at the applicable rate.

G Verifying Eligible Quantity

COC shall verify that the quantity of rice a producer pledges as collateral for loan does not exceed the producer's share of the quantity that could reasonably have been produced on the farm * * *. See subparagraph 16 G.

57 Loanmaking for Farm-Stored Loans

A Loan Rates

Use the applicable loan rate in Exhibit 7 to calculate the loan amount for certified or measured farm-stored loans.

The loan rate shall be:

- 20 percent of the loan rate for low quality rice, as applicable
- 30 percent of the loan rate for rice harvested as other than grain, as applicable
- 10 percent of the loan rate for contaminated rice, as applicable.

B Requesting Farm-Stored Loans

When requesting farm-stored loans, producers shall:

- for certified loans, certify on CCC-666 the quantity in farm storage according to 8-LP, Part 4
- for measured loans, request measurement service according to 8-LP, Part 4
- certify whether the rice is aromatic. See subparagraph C.

STC shall not require that a loan be measured before or after disbursement. Loans are available on the quantity of eligible rice certified by the producer.

57 Loanmaking for Farm-Stored Loans (Continued)

C Aromatic Rice

Aromatic rice must be:

- pledged under separate loan agreements than loan agreements for nonaromatic rice
- stored separately from nonaromatic rice.

Advise producers pledging aromatic rice for loan that:

- for deliveries to CCC, producers are required to deliver the rice to a UGRSA-approved warehouse designated by CCC
- not all UGRSA-approved warehouses may be willing to store aromatic rice
- producers shall not receive any credit for expenses incurred in the delivery of aromatic rice.

D Record of Measurements

Complete and maintain CCC-677-1 according to 8-LP for measured loans and spot checks.

A Acceptable Receipts

When the request for a warehouse-stored loan is made, producers shall present acceptable warehouse receipts to County Offices.

*--The receipt may be either of the following:

- paper warehouse receipt issued by the warehouse
- EWR issued through CFS of a CCC-approved EWR provider.--*

Note: If any information on the warehouse receipts is incorrect or otherwise unacceptable for recording the loan in APSS, the County Office shall:

- not approve the loan
- require the producer to do the following before approving a warehouse-stored loan:
 - submit acceptable warehouse receipts
 - obtain lien waivers, if applicable.

B Loan Rates

APSS will use the loan rates in Exhibit 7, adjusted for applicable discounts, to calculate the loan amount.

For low quality rice, adjust the loan rate to 20 percent, as applicable.

58 Loanmaking for Warehouse-Stored Loans (Continued)

C Handling and Storage Charges

Do not require producers to prepay handling and storage charges; however, if storage is not provided for through the maturity date, unpaid storage will be deducted from the loan at the UGRSA rate in effect on the date the rice was delivered to the warehouse.

- **Notes:** The unpaid storage period is from the later of the date the rice was delivered or the day after the date through which storage was paid, through the loan maturity date.
 - *--If a loan repayment is made using an AWP repayment rate or loan collateral is exchanged with a commodity certificate, process an additional disbursement for--* previously deducted storage according to 12-PS, Part 9:
 - before establishing the repayment rate
 - by entering the loan maturity date as the storage paid through date for each warehouse receipt that will be included in the repayment.

59-67 (Reserved)

Section 3 Additional Quantity for Farm-Stored Loans

68 Additional Quantity Limitations

A Increase in Quantity Only

Additional disbursements for an increase in the loan quantity are not authorized.

--Note: During the loan availability period, producers may request a new loan or LDP for quantities exceeding the initial loan quantity provided the producer still has beneficial interest in the rice.--

* * *

B Transfer From Farm to Warehouse

When farm-stored rice is transferred to an approved warehouse for storage, a disbursement for additional quantity may be available. See 8-LP, Part 8.

* * *

69 (Withdrawn--Amend. 2)

70-89 (Reserved)

•

Part 3 Repayments and Releases

90 Overview

A In This Part

This part includes the provisions of loan repayments.

B Marketing Loan Repayments

Marketing loan repayments are intended to:

- minimize potential loan forfeitures
- minimize the accumulation of rice stocks by the Federal Government
- minimize the cost incurred by the Federal Government in storing rice
- allow rice produced in the United States to be marketed freely and competitively, both domestically and internationally.

* * *

.

Section 1 Loan Repayments

91 Loan Repayment Provisions

A Types of Repayments

Farm-stored and warehouse-stored loans may be repaid at any time during the loan period at:

- the AWP repayment rate, under the 2002 through 2007 marketing assistance loan provisions
- principal plus interest.

* * *

B When to Require Principal Plus Interest

Loan repayments **must include principal plus interest** on quantities delivered under CCC-681-1 and either of the following applies:

- repayment is made after the end of the grace period for CCC-681-1
- repayment is for the quantity delivered after loan maturity, even if repayment is made by the end of the grace period.

See 8-LP, Part 9 for interest calculation procedures.

--

91 Loan Repayment Provisions (Continued)

C AWP Repayment Rate

Calculate the AWP repayment rate using the world market prices posted on either of the following:

- www.fsa.usda.gov/dafp/psd/
- "Daily Market Rates" downloaded from KCCO.

Subtract the:

- world market index from the whole kernel loan rate for the applicable class of rice to determine the market gain rate, which may be negative or positive
- market gain rate from the loan rate on CCC-677 or CCC-678 to determine the repayment cost per hundredweight.

Note: APSS will calculate the AWP repayment rate based on the value entered in the "World Market Index" field.

D When Market Prices Are Announced

Market prices will be:

- •*--announced, at 7:00 a.m. e.t., Wednesday, to the extent practicable--*
- effective upon announcement.

* * *

Note: County Offices shall verify the weekly rice rates printed on the "Daily Market *--Rates" for correct information according to the official Wednesday--* announcement.

91 Loan Repayment Provisions (Continued)

E Locking-in Repayment Rates

--Producers may lock in a repayment rate for farm-stored rice by completing CCC-697-- according to 8-LP, Part 9.

* * *

Producers cannot use a commodity certificate to exchange loan collateral specified on CCC-697.

F Payment Limitations

See 8-LP for applicable payment limitation rules.

G Denied Market Gains

Part or all of a producer's calculated market gain may be denied if **any** of the following apply:

- payment limitation is reached
- percent of cropland factor is less than 1.000
- permitted entity share is less than 100 percent.

See 8-LP for denied market gains.

91 Loan Repayment Provisions (Continued)

H Production Evidence Required

Loans that are repaid under the marketing assistance loan provisions require production evidence to be submitted if the loan is selected for spot check. See 8-LP, Part 5 for determining:

- acceptable production evidence
- when to submit production evidence.

I Market Gain Reported to IRS

The market gain is the difference between the loan principal that is liquidated and the amount needed for the loan repayment, when the loan repayment amount is less than the loan principal amount that is liquidated.

The amount of market gain is reported to IRS.

J Spot Checks

Farm-stored loans that are repaid under the loan provisions without production evidence remain subject to spot check according to 8-LP.

92 Filing CCC-681-1

Par. 92

A Why File CCC-681-1

If the proceeds from the sale of the collateral are needed to repay a farm-stored loan, producers may file CCC-681-1 according to 8-LP, paragraph 951.

93-104 (Reserved)

Section 2 Commodity Certificate for Commodity Exchanges

105 General Information

A Process

The following table describes the process to exchange commodity certificates for loan collateral.

Step	Function
1	Producer or producer's agent requests to acquire loan collateral using commodity certificates.
2	County Office identifies loan and loan quantity, and determines exchange value using CCC-694-1 (Reverse).
3	Producer purchases commodity certificate for the exact dollar value needed to acquire the loan collateral from the County Office.
4	*Producer signs CCC-694-2 to purchase the commodity certificate and uses it to acquire the outstanding loan collateral*
5	County Offices release the loan collateral.

B Eligible Producer

Eligible producers must:

- have an outstanding commodity loan, not past maturity, to purchase commodity certificates
- immediately exchange commodity certificates for loan collateral.

105 General Information (Continued)

C Exchange Rate

The commodity certificate exchange rate is the CCC-determined value calculated according to 8-LP, Part 9, Section 7.

If the CCC-determined value is equal to or greater than the applicable county loan rate, there will be no commodity certificate exchange available on that day.

D Not Applicable to Commodity Certificate Exchanges

The following table explains the specific topics that are not applicable to commodity certificate exchanges.

Торіс	Explanation
Lock in repayment	A commodity certificate exchange must not be applied to any quantity
rates	for which an outstanding CCC-697 exists.
Payment limitation	Commodity certificate exchanges are not applicable to payment
	limitation.
IRS reporting	*Market gain earned from commodity certificate exchanges for loan
	collateral will be reported by FSA to IRS on CCC-1099-G*
FAXed signatures	FAXed forms or signatures are not authorized for purchasing
	commodity certificates or exchanging the certificate for a commodity.
Repledged	Loan collateral exchanged with a commodity certificate is not eligible
commodities	to be repledged.
Purchasing	Commodity certificates may not be exchanged for CCC-owned
CCC-owned	inventory. Commodity certificates may only be exchanged for
inventories	outstanding loan collateral.

106 Determining Commodity Certificate Exchange Value

A CCC-694-1 (Reverse) Objective

Use CCC-694-1 to calculate the:

- certificate exchange rate using commodity certificates
- dollar value needed to purchase commodity certificates.

Because the exchange rate is the CCC-determined value, determine the CCC-determined value according to 8-LP, Part 9, Section 7.

Use the reverse side of CCC-694-1 to calculate the dollar value needed to purchase commodity certificates.

B Manually Assigning Transaction ID Number

Each commodity certificate transaction shall be identified by a unique transaction number. For commodity certificate exchanges not immediately recorded through APSS, manually assign the commodity certificate transaction number as a digit number comprised of the crop year, loan number, and a 4-digit number.

Example: 00-00210-0001.

Note: When the commodity certificate exchange is recorded in APSS, the system will generate a commodity certificate exchange number and will print that number on CCC-500.

106 Determining Commodity Certificate Exchange Value (Continued)

B Assigning Transaction ID Number (Continued)

County Offices shall:

- use CCC-676 to maintain a register for manual certificate transaction ID numbers only
- assign numbers sequentially by crop year for **each** loan being redeemed with commodity certificates, starting with 0001
- complete CCC-676 according to the following table.

Item	Instruction
1	Enter the State and county codes.
3	Enter the:
	 crop year loan number sequentially assigned number.
4	Enter the producer's name.
5	Enter the commodity.
6 and 7	Leave blank.
8	Enter the loan quantity to be exchanged with commodity certificates.
9	Enter the dollar value of the commodity certificate.
10	Enter information, as applicable.

Notes: See 8-LP, paragraph 491 for an example of CCC-676. Change CCC-676 headers, as applicable. Use only if a manual transaction ID number is needed.

106 Determining Commodity Certificate Exchange Value (Continued)

ued)

C Completing CCC-694-1 (Reverse)

Manually complete CCC-694-1 (Reverse) according to the following table.

Complete items:

- 23 through 28 and items 34 through 41 to determine the commodity certificate value needed
- 29 through 32 to complete the loan exchange.

If items 34 through 41 are completed, forward totals to items 24, 25, and 30, as applicable.

Item	Instruction
23 and 34	Enter crop year, loan number, and commodity certificate transaction ID number determined from the transaction number register according to subparagraph B.
	For multiple loan exchanges, enter this information in item 34, as applicable. If multiple loan exchanges are applicable, ENTER "See Item 34" in item 23, as applicable.
24	Enter the total commodity certificate value determined by multiplying item 25 times item 28.
25	Enter the total loan quantity to be exchanged. For multiple or partial loan exchanges, include item 39 in the total entered in item 25, as applicable.
26	Enter the loan rate, as applicable.
27	Enter the exchange date. This is the date the commodity certificate is purchased from CCC.
28	Enter the exchange rate. This is the market loan repayment rate in effect on the date the commodity certificate is purchased according to paragraph 4.

5-30-03

106 Determining Commodity Certificate Exchange Value (Continued)

Item	Instruction
29	Enter the loan quantity to be redeemed from item 25.
30	Enter the loan principal to be repaid, by multiplying item 26 times item 29. For multiple loan exchanges, include the total loan principal from item 40.
31 and 32	Leave blank.
33	Enter remarks, as applicable.
34 through 41	Complete as necessary. Carry forward all totals to items 24, 25, and 30, as applicable.
42	Sign, date, and provide title, as applicable. County Offices shall file CCC-694-1 and CCC-681-1 A in the loan folder. Provide a copy of CCC-694-1 to the producer, as applicable.

C Completing CCC-694-1 (Reverse) (Continued)

Notes: See 8-LP:

- paragraph 991 for an example of CCC-694-1
- paragraph 985 for other methods that may be used to calculate the commodity exchange.

CCC-694-1 must always be filed in the producer's loan folder.

107 Purchasing Commodity Certificates

Par. 107

A CCC-694-2 Objective

CCC-694-2:

- is the acknowledgment between CCC and the producer of commodity certificate purchase to exchange for loan collateral
- replaces CCC-681-1A used for commodity certificate exchanges.

B CCC-694-2 Process

County Offices shall:

- prepare one CCC-694-2 for all loans being exchanged at 1 time by the producer
- include all commodity certificate transaction codes for all loans on one CCC-694-2.

C Who May Purchase CCC-694-2

The following may purchase a commodity certificate and exchange it for commodities previously pledged as collateral for a loan:

- any producer who signed CCC-677 or CCC-678, as applicable
- a person with a valid FSA-211 for a producer who signed CCC-677 or CCC-678, as applicable
- only the signature of the producer purchasing the commodity certificate is required for joint loans.

D Retaining CCC-694-2

CCC-694-2 **must never**:

- leave the County Office
- be photocopied
- be FAXed.

County Offices must file CCC-694-2 in the producer's loan folder, as applicable.

107 Purchasing Commodity Certificates (Continued)

E Completing CCC-694-2

Manually complete CCC-694-2 according to the following table.

Item	Instruction
1	Enter the crop year.
2A	Enter name and address of the producer requesting to purchase commodity certificate for loan exchange.
2B	Enter ID number of the producer requesting to purchase commodity certificate for loan exchange.
3	No entry is required.
4	Enter check number of the check received from the producer.
5	Enter the date of the check received from the producer.
6	Enter the check amount received from the producer that was determined on CCC-694-1, item 24.
7	Enter the commodity certificate transaction number or numbers. This number is any or both of the following:
	 the manually assigned number according to 8-LP, subparagraph 991 B the APSS-assigned transaction number printed on CCC-500.
Part B	After the producer has read the Agreement, obtain the signature of the producer purchasing the commodity certificate and the date of signature.
	Place CCC-694-2 and CCC-694-1 (Reverse) in the producer's loan folder for which the commodity was exchanged, as applicable.

Note: See 8-LP, paragraph 992 for an example of CCC-694-2.

108 Exchanging Commodity Certificate for Loan Collateral

A When to Exchange Loan Collateral

When the producer has signed CCC-694-2 and the check has been submitted to purchase the commodity certificate, **immediately** complete the exchange of commodity certificates for loan collateral.

B Completing the Exchange

County Offices shall:

- determine loan quantity to be exchanged according to 8-LP, paragraph 991
- release loan quantity in the normal manner
- record the commodity certificate exchange through APSS.

108 Exchanging Commodity Certificate for Loan Collateral (Continued)

C Completing Commodity Certificate Exchanges With CCC-681-1 or CCC-685

If a producer wants to complete CCC-694-2 and use the buyer's check to purchase the commodity certificate, the producer may sign CCC-694-2 to acknowledge the commodity certificate exchange for loan collateral when CCC-681-1 or CCC-685 is requested.

When the buyer's check is received, County Offices shall:

- use the buyer's check to purchase the commodity certificate applicable to CCC-681-1 or CCC-685
- use the exchange rate in effect on the date the buyer's check is received in the County Office
- complete CCC-694-1 and CCC-694-2, as applicable
- complete the commodity certificate purchase
- repay the loan in the normal manner
- release the commodity or warehouse receipts in the normal manner.

If CCC-681-1 is requested by telephone, advise the producer to visit the County Office before the CCC-681-1 expiration date to complete CCC-694-2, as applicable.

109-124 (Reserved)

Part 4 Settlements and Forfeitures

125 Overview

A In This Part

This part includes the provisions for handling settlements for farm-stored rice delivered to CCC, and for warehouse-stored rice forfeited to CCC.

B Maximum Quantity for Delivery

The quantity eligible for delivery to CCC under a farm-stored loan settlement is limited to 110 percent of the outstanding loan quantity.

Note: If the maximum quantity is exceeded, require the producer to obtain a corrected warehouse receipt according to 8-LP.

C Rice Delivered Not Meeting Standards

For farm-stored rice delivered that does not meet the minimum eligibility standards for warehouse-stored loans, settle through APSS using the discounts in Exhibit 7.

If the special grade designation **"glutinous"** or **"parboiled"** is present on a warehouse receipt, contact PSD for further instructions.

D Aromatic Rice

Aromatic rice must be delivered, at the producer's expense, to a UGRSA-approved warehouse designated by CCC.

Credit for excess haul according to 8-LP, Part 10 shall not be granted to producers delivering aromatic rice.

126 Loan Maturity Report for Settlements

A Preparing Report

Prepare a loan maturity report according to 12-PS, Part 9, Section 2.

B Sending Notice of Maturity Letters

Send notice of maturity letter to producers with outstanding farm-stored loans according to 8-LP, paragraph 23 at least 45 calendar days, but not more than 60 calendar days, before the applicable loan maturity date.

Note: Indicate in the maturity letter for producers with loans on aromatic rice that:

- for deliveries to CCC, producers are required to deliver the rice to a UGRSA-approved warehouse designated by CCC
- not all UGRSA-approved warehouses may be willing to store aromatic rice
- producers shall not receive any credit for expenses incurred in the delivery of aromatic rice.

127 Determining Loan Settlement Values

A Basic Rule

Settlements shall be based on the quantity, limited according to 8-LP, Part 10 and quality of rice delivered in the settlement of the loan.

B Settlement Rate Based on Milling Yield

Settlement rates, like loan rates for warehouse-stored loans, are based on whole kernels and broken rice times the national loan rate for the class of rice delivered, then adjusted for discounts.

C Discounts

For the applicable discounts, see Exhibit 7.

Note: To obtain discounts for factors or percentages of factors not shown in Exhibit 7:

- contact PSD by:
 - telephone at 202-720-9154
 - e-mail at Kimberly_Graham@wdc.usda.gov
- do **not** contact KCCO.

D Settlement Value of Zero

If discounts applied during settlement result in the rice having a value of zero or less than zero, use zero as the settlement value.

128 Handling Settlements

A Preparing CCC-691

Schedule deliveries and prepare CCC-691 according to 8-LP, Part 10.

B CCC-692

Process the settlement in APSS according to 12-PS, Part 9, Section 5, to generate CCC-692 and, if applicable, CCC-184's. If the settlement results in an amount due:

- producer, issue CCC-184's
- CCC, send the producer a notification letter for the amount due according to 8-LP, Part 10.

Note: See 8-LP, Part 10 for charges and credits applicable to the settlement.

C Releasing Note

After the settlement has been completed, mark the original note and security agreement as settled and return it to the producer.

129-140 (Reserved)

141 Loan Maturity Report for Forfeitures

A Preparing Report

Prepare a loan maturity report according to 12-PS, Part 9, Section 2.

B Sending Notice of Maturity Letters

Send notice of maturity letter to producers with outstanding warehouse-stored loans according to 8-LP and the following:

- notify each producer of the maturity date and the following options that are available:
 - redeem collateral by repaying the loan with cash, at principal plus interest
 - redeem collateral by repaying the loan with cash, at an AWP repayment rate
 - •*--exchange outstanding loan collateral with a commodity certificate--*
 - settle the loan by forfeiting the collateral to CCC at maturity
- send the notice of maturity letter at least 45 calendar days, but not more than 60 calendar days, before the applicable loan maturity date.

142 Refunding Prepaid Charges

A Handling Charges

APSS will refund prepaid handling charges, if applicable, at the lower of the following rates:

- the approved UGRSA rate in effect on the date the rice was received at the warehouse
- the rate the producer paid to the storing warehouse.

B Storage Refund

When KCCO calls warehouse-stored loans before maturity or if storage was prepaid beyond loan maturity, make refunds for the period of the unearned storage not to exceed the approved UGRSA rate.

APSS will determine the amount of refund from the schedule of rates provided by KCCO for:

- the period corresponding to the date the loan was called through maturity
- the period of excess storage paid.

143 Handling Loan Forfeitures

A Warehouse-Stored Loan Forfeitures

Handle loan forfeitures according to 8-LP, Part 11.

Process forfeitures through APSS according to 12-PS, Part 10.

B Releasing Note

After warehouse receipts have been forfeited, mark the original CCC-678 "**forfeited**" and return it to the producer.

144-149 (Reserved)

•

Part 5 Loan Deficiency Payments

150 Overview

A In This Part

This part includes instructions for preparing and issuing LDP's.

B Definition of LDP

<u>LDP's</u> are payments made to producers who, although eligible to obtain a CCC marketing assistance loan, agree to forgo the loan in return for a payment on the rice.

The amount of LDP is the difference between the loan rate based on the national average milling yield and AWP, times the quantity.

151 Basic LDP Provisions

A General Provisions

LDP's:

- shall not be combined for more than 1 class of rice
- will be processed through APSS
- will be made in cash subject to assignment according to 63-FI
- will be issued by EFT or check, as applicable
- shall be subject to payment limitation
- are subject to:
 - administrative offset according to 58-FI
 - spot check according to 8-LP, Part 5
- must be approved before the final loan availability date
- cannot be:
 - canceled or repledged once a request has been made
 - repaid to obtain a loan or LDP
- are not subject to State assessments
- will be paid when approved.

Lien searches and lien waivers are not required.

151 Basic LDP Provisions (Continued)

B Producer Eligibility Requirements

Producers applying for LDP must:

- meet eligibility requirements in paragraph 13
- agree to forgo obtaining a loan for the quantity on which LDP is requested.

C CMA Eligibility Requirements

CMA's applying for LDP must:

- meet eligibility requirements in paragraph 14
- agree to forgo obtaining a loan for the quantity on which LDP is requested.

D Payment Limitations

See 8-LP for applicable payment rules for monitoring the limitation.

E Denied LDP Amounts

Part or all of a producer's calculated LDP amount may be denied if **any** of the following apply:

- payment limitation is reached
- percent of cropland factor is less than 1.0000
- permitted entity share is less than 100 percent.

F LDP Amount Reported to IRS

The amount of LDP is:

- the LDP rate, times the quantity
- reported to IRS.

151 Basic LDP Provisions (Continued)

G Commodity Eligibility Requirements

To be eligible for LDP, the rice must:

- •*--not have been previously pledged as collateral for MAL
- meet the eligibility requirements in paragraph 15.

H Waiver of Storage Requirements

Approved storage requirements are waived when CCC-633-EZ, page 2 is approved.--*

I LDP Number Register

APSS will assign an LDP number sequentially with loan numbers for each crop year.

J Filing LDP's

LDP's shall be maintained in 1 of the following:

- a separate LDP file for each request received
- one LDP file for each producer
- one LDP file for each producer by commodity.

K Low Quality Rice

--Rice with low quality or grading U.S. No. 6 or U.S. Sample Grade according to the Official U.S. Grading Standards, are eligible for LDP. See 8-LP, Part 3, Section 3.--

A Request

LDP requests are complete when a County Office receives a completed and signed ***--**CCC-633 EZ, pages 1 and 2.

B General Information

LDP's must be requested:

• before beneficial interest is lost according to 8-LP, Part 2

Note: CCC-633 EZ, page 1 must be requested before beneficial interest is lost.--*

- on or before the final availability date for the crop year of the commodity
- from a CMA-service County Office for CMA's according to 1-CMA
- at the County Office where the farm records are kept for the farm on which the *--commodity was produced in person, by FAX, mail, or through eForms.--*

If the producer farms in more than 1 county, the County Office **first** contacted shall:

- accept requests
- contact other County Offices when either of the following applies:
 - the request covers eligible production from more than 1 farm and the farm program records are kept in more than 1 County Office
 - LDP's were received from more than 1 County Office
- FAX LDP requests to the applicable County Office for completion.

LDP requests must be:

- approved when all eligibility requirements are met
- •*--date-stamped when CCC-633 EZ, pages 1 and 2 are received in the County Office to indicate the request date.

Note: See 8-LP, Exhibit 6 for the suggested LDP checklist.--*

152 Request for LDP (Continued)

***--B** General Information (Continued)

Issue payments when:

- CCC-633 EZ, page 1 has been filed and CCC-633 EZ, page 2 is approved
- quantity has been certified or delivery documentation was received on which beneficial interest has been lost.

C Joint LDP's

All producers sharing in the rice who are requesting LDP jointly shall sign CCC-633 EZ.--*

D Contracts

Review contracts, or require certification of no contract, if applicable, and make beneficial interest determinations according to 8-LP before approving LDP's **only** in situations when there is reason to believe the producer may have lost beneficial interest in the rice.

153 FAXed LDP Applications

A Acceptable FAXed LDP Applications

--FAXed LDP application requests are considered complete when CCC-633 EZ is:--

- correctly completed by the producer
- received in the County Office, as applicable.

B Ineligible FAXed LDP Applications

*--FAXed LDP requests submitted on any form other than CCC-633 EZ are not acceptable.

C Incorrect FAXed LDP Requests

If CCC-633 EZ is not correctly completed by the producer according to paragraph 156 or 158, as applicable, return the LDP request to the producer and explain the circumstances of request denial.

Instruct the producer that a new LDP request must be made to receive LDP. A new LDP rate will be established based on the date of the correctly completed request if the producer selects item 23 A on CCC-633 EZ, page 2.

D Signatures

Follow-up original copies and signatures are not required for LDP requests FAXed on CCC-633 EZ.--*

153 FAXed LDP Applications (Continued)

E Applications Requested But Not Received

If a producer inquires about a FAXed LDP application, and the application was not received in the County Office, County Offices shall:

- •*--require producer to submit documentation to verify CCC-633 EZ was FAXed--*
- accept producer's completed LDP application
- document the date the LDP application was FAX and the reason the FAX was not received
- use the LDP rate in effect on the date printed by the FAX machine on the original LDP *--request transmittal, if applicable
 - Note: If item 23 A was selected on the CCC-633 EZ LDP request, then the LDP rate will be based on the LDP rate in effect in the county where beneficial interest was lost.-
- **not** accept or approve producer's LDP application unless the producer can provide verification of the actual FAXed date.

154 Eligible Quantity

Par. 154

A Commodity Eligibility Requirements

To be eligible for LDP, the quantity of commodity must:

- meet eligibility requirements in paragraph 15
- have been produced by an eligible producer
- not have been previously pledged as collateral for a loan and repaid with cash at a rate less than the principal, plus interest
- not have been previously requested or paid for LDP.

A quantity of a commodity eligible to be repledged for a nonrecourse loan is eligible for LDP.

For LDP's on:

- commodities harvested as other than grain, see 8-LP, Part 3, Section 2
- low quality commodities, see 8-LP, Part 3, Section 3
- contaminated commodities, see 8-LP, Part 3, Section 4.

B Quantity Requested

Eligible producers may request LDP quantities by:

- certifying the quantity
- requesting measurement service
- certifying date of delivery * * *
- providing delivery evidence
- •*--providing production evidence if beneficial interest has been lost.

Note: CCC-633 EZ, page 1 must be on file before beneficial interest is lost in the quantity requested.--*

154 Eligible Quantity (Continued)

C Certified Quantity

Producers may request LDP by certifying the quantity. A reasonableness check using yields established by COC, according to 8-LP, paragraph 132, must be completed to ensure that the commodity was produced by the producer. All certified LDP's are subject to spot check according to 8-LP, Part 5.

COC set yield does not ensure that the commodity was produced; however, it establishes a guide for reasonableness of production.

D Measured Quantity

Eligible producers may request measurement service to obtain LDP.

*--If measurement service is requested on FSA-409:

- complete CCC-677-1 in addition to CCC-633 EZ, page 1 according to paragraph 490--*
- reduce the measured quantity to the maximum eligible moisture level if the commodity contains moisture exceeding the level for the commodity according to the applicable 2-LP.

LDP's requested by measurement service are not subject to spot check.

* * *

E Quantity Supported by Production Evidence

If producers do not wish to certify to the quantity or date delivered, requests can be completed by providing production evidence according to 8-LP, Part 5, Section 3.

If production evidence is provided at time of payment request, then LDP will not be subject to spot check.

155 Types of LDP's

A Types of LDP's

LDP's are requested for any stored quantity the producer maintains beneficial interest in on date of request and can be either:

- farm-stored quantities
- warehouse-stored quantities
- •*--warehouse-stored quantities as shown on the paper receipt or EWR--*.

LDP Type	LDP Rate
Beneficial interest maintained	Rate on date of request
Beneficial interest lost	Rate in effect on date sold according
	to acceptable sales evidence
Delivery date	Rate in effect on date delivered from
	the field
Note: Beneficial interest maintained, but before	
delivery the producer requests to use rate in	
effect on date of delivery.	

A Completing CCC-633 EZ, Page 1

Complete CCC-633 EZ, **page 1** according to the following.

Item	Instructions
1	Enter the producer's name and address. This should be the name of the individual,
	joint operation, or entity for which benefits may be requested.
2	Enter the telephone/cell number, including area code, of the applicant.
3	Enter the last 4 digits of the applicant's Social Security or tax ID number of the
	producer or entity in item 1.
4	Enter the crop year for the commodities covered by the LDP agreement.
5	Enter the States and the counties where the applicant has an interest for the
	designated crop year.
	Note: CCC-633 EZ covers interests in all eligible LDP commodities of the
	applicant listed in item 1. The County Office that first receives page 1, shall
	forward to other County Offices, as applicable, by FAX or mail.
	Part A – Terms and Conditions
All ap agreer	plicants requesting LDP shall review and understand the terms and conditions of this nent.
	Part B – Methods of Payment Request
All ap	plicants requesting LDP shall review and understand the methods by which a
payme	nt request may be initiated under this agreement.
Note:	CCC-633 EZ, page 2 must be received in the County office before the final loan
	availability date for the applicable commodity.
	Part C – Producer Signature and Certification
6	After reading the certification statement, the applicant shall sign and date.
and	
7	Note: Generally there will be 1 form per individual/joint operation/entity. Multiple
	signature lines are provided for cases where multiple signatures are required
	to act for the joint operation/entity. If additional signature lines are needed,
	the applicant shall use CCC-633 EZ, page 5, Part C.
	Part D – CCC Agreement (FSA Use Only)
8	Enter signature of authorized CCC Representative.
9	Enter title of authorized CCC representative.
10	Enter date of CCC representative's signature.
11	Enter additional information pertinent to the approval or disapproval of agreement.
12	Enter the name and address of the County FSA Office, LSA, or DMA receiving and
	signing the original CCC-633 EZ, page 1. The County Office may enter their
	assigned State and county code in place of their name and address.

156 Completing CCC-633 EZ

B Example of CCC-633 EZ, Page 1

The following is an example of CCC-633 EZ, page 1. *--

is form is available electro	,				m Approved - OMB No. 0560-0
CC-633 EZ 9-05-07)		IT OF AGRICULTURE Credit Corporation		1. Name and Address of Producer (Include	ZIP Code) (Please Print)
LOAN DE	FICIENCY PAYMENT (L	DP) AGREEMENT AND REC	UEST		
l eligible producers entering i	nto this agreement MUST meet m	arketing assistance loan eligibility and hav	e beneficial interest in the	2. Telephone/Cell Number (Include Area Co	ode):
	ement for the applicable crop year es if the producer has ALL of the f	when signing this form. A producer is co		ID Number (Last 4 Digits):	Crop Year:
erest in the specified quantum	es il the producer has ALL of the i	bilowing.		State(s) and County(s)	
 title to the 	e commodity	 control of the commod 	ity		
		ntions to receive Loan Deficiency Payment (LDP) benef , Cotton LDP Request (Page 3), or Request for Wool, M			
ART A - TERMS AND CO	1 ()	, Cotton LDP Request (Page 3), or Request for Wool, N	onair, or Unshorn Pelt LDP (Page 4)	must be completed BEFORE the final loan/LDP ava	ilability date to receive LDP benefits.
The LDP rate will be based on the	earlier of: a) the date beneficial inter	rest is lost as applicable to specific commodity p C-633 EZ Cotton (Page 3), the LDP rate will be			e 2) Part E, or CCC-633 EZ (Page
Quantities covered by this agreen	ent were produced by the producer an	d not purchased or acquired directly or indirectl	r from any other source or comr	mitted under a marketing agreement to a Coo	perative Marketing Association (CP
As a condition of receiving an LDI	P, a producer (or members of a CMA) r	nust first resolve delinquent federal non-tax deb	t(s). The debt(s) must be resolv	ed before the final loan/LDP availability date	h.
CCC may request copies of contr	acts and supplemental documentation	to determine eligible quantity and when benefici	al interest was lost.		
f a Marketing Assistance Loan (N	IAL) is disbursed for a quantity covered	l by this agreement and the MAL is repaid at a p	rice less than principal and inte	erest, this agreement becomes null and void	for that specific quantity.
All producers with an interest in th	e quantity covered by this agreement r	nust sign a CCC-633 EZ Part C, to obtain LDP	penefits.		
For quantities represented by veri		st must be submitted by final loan/ greement, submission of evidence in combinati lity and LDP rate		of this form as applicable shall be considere	d a request for payment. Evidence
For quantities for which verifiable	evidence is unavailable (i.e., certified c	uantities, fed quantities, quantities used for see ed by CCC to determine producer and commod		ayment shall be initiated by recording a certif	ication of quantity on Part E, Part I
Submission of an eLDP shall be a	request for payment. The CCC-633 E	Z Part E is not required for that specific quantity	κ.		
gin-direct LDP is irrevocable on c completed application is submitte	r after the date of ginning; c) entry of ir d for an LDP based on gin-provided do	odule lock-in or post-ginning LDP is irrevocable nformation on Page 3 of this application constitu ocumentation identifying the bales produced fror	es an irrevocable application fo n the module/storage unit for wh	r the Adjusted World Price (AWP) to be locke hich the AWP lock-in applies.	
		ON (For additional signatures, o			
rees: 1) any false claim or false gibility; 3) to forgo a commodit bsequent payment request is sub yment if producer(s) and/or com oducer(s) misrepresented the elip	statement may lead to civil liability of loan on the quantity requested for L ject to CCC determination of produce modity is later determined ineligible gible quantity and/or commodity cove	certifying to the terms and conditions in Part A criminal processcution; 2) LDP's may be select DP unless a quantity is denied LDP due to part ar and commodity eligibility subject to 7 CFR by CCC; 7) CCC shall assess administrative pred by this agreement; 8) the maximum eligit the applicable CCC-631 ECZ, Page 2, Page 3,	ed for spot-check and the prod ment limitation; 4) not to refu: Parts 1421, 1425, 1427 and 14. penalties and/or liquidated dam le quantity and yield determina	ucer will be required to provide supplemen nd any LDP amount in order to obtain a con 34; 6) that CCC shall require refund of LDI tages in accordance with 7 CFR Parts 1421, ations must equal the quantity and yield det	tal documents to determine progr nmodity loan; 5) this agreement P, plus interest, from the date of 1425, 1427 or 1434, as applicab
Signature of Producer	7. Date (MM-DD-YYYY)	6. Signature of Producer	7. Date (MM-DD-YY)	YY) 6. Signature of Producer	7. Date (MM-DD-YYY
	NT (FOR CCC USE ONLY)				
Signature of CCC Representativ	(FOR CCC USE ONLY)	10. Date (MM-DD-YYYY)	11. Additional Information	n 12. Name and Address	s of County FSA Office or LSA or D
Title of CCC Representative					
determine eligibility and the am	ounts of program benefits. Furnishing the req ther State and Federal law enforcement age.	(5 USC 552a) and the Paperwork Reduction Act of 199- uested information is voluntary. Failure to furnish the n ncies, and in response to a court magistrate or administ	quested information will result in det	ermination of ineligibility for program benefits. This i	nformation may be provided to other age
collection is 0560-0129. The tir completing and reviewing the o	ne required to complete this information colle- illection of information. RETURN THIS COM	uct or sponsor, and a person is not required to respond titon is estimated to average 15 minutes per response, PLETED FORM TO YOUR COUNTY FSA OFFICE.	including the time for reviewing instru	ctions, searching existing data sources, gathering an	nd maintaining the data needed, and
		and activities on the basis of race, color, national origin, any public assistance program. (Not all probibiled bas			r

*--156 Completing CCC-633 EZ

C Completing CCC-633 EZ, Page 2

Complete CCC-633 EZ, page 2 according to the following.

Item	Instructions							
	Part E – Request for LDP							
13A	Enter the producer's name, address, and telephone number, including area code.							
and								
13B	Note: This should be the same as in item 1.							
14	Enter the last 4 digits of the applicant's Social Security or tax ID number.							
15	Enter the crop year for which LDP is requested.							
16	Enter the State and county where the farm records are maintained							
17	Check either "Yes" or "No" to the question, "Are you or any co-applicant delinquent on any Federal Non-tax debt?" If "Yes" is checked, explain in item 32.							
18	For FSA use only. Enter the processing system assigned LDP number.							
19	Enter the commodity for which LDP is requested along with the class, variety, or							
	type, as applicable.							
	For sunflowers, ENTER "oil" or "other", as applicable.							
	If the commodity requested is wheat and the class is mix, producers must indicate the predominate class of wheat.							
20	Enter the net quantity and unit of measure requested for this payment.							
	Note: User may ENTER "All" if the producer selects the "date of delivery" option or a measured LDP.							
	For commodities harvested as other than grain, the quantity may be certified as tons, acres harvested, bushels, pounds or cwt.							
	CCC is required to establish a whole grain yield according to 8-LP, paragraph 536.							
	*							

C Completing CCC-633 EZ, Page 2 (Continued)

Item	Instructions
	Part E – Request for LDP (Continued)
21	Check the box from the following that corresponds with the source of the quantity in item 20:
	• "A", "Certified", if no acceptable production and/or sales evidence is provided at the time of payment request, check box
	Note: Certified quantities are subject to spot-check and CCC may require production evidence to support the certification.
	• "B", "Measurement Service", if measurement service is requested to determine quantity
	Note: The servicing County Office will initiate a measurement service at the location described in item 22. By requesting measurement service, the applicant agrees the quantity determined by measurement service will be the maximum quantity eligible for LDP and the request for payment is irrevocable.
	• "C", "Production Evidence", if request for payment is accompanied by production and/or sales evidence.
	Note: When acceptable production and/or sales evidence is provided at the time of payment request, no additional documentation will be required.
22	Enter the State (if necessary) and county, where the quantity in item 20 is stored. In addition, enter the location within the same county where the commodity is stored.
	Example: Bin number, legal description, and/or land description; enter the warehouse name if commodity is warehouse stored.
	A separate LDP request must be completed for quantities stored in a different county.

*--156 Completing CCC-633 EZ

Instructions Item Part E – Request for LDP (Continued) 23A Enter the date of this request, date BI was lost, or the date of delivery. If a And request has multiple dates (such as date of feeding or sale) and production 23B evidence or schedule/ledger that is provided shows when BI is lost, this item can be left blank. If page 2 is filed before delivery and the producer wants to use the "date of delivery" option, Box "B" must be checked. 24 For FSA use only. Enter the LDP rate in effect according to the applicable date as provided in item 23. For multiple dates of delivery, ENTER "See Attached Production Evidence". Part F – Producer Certification 25 At the time of completion for each request, the producer shall sign in item 25, through enter the share percentage of the LDP quantity in item 26, and enter the date in 27 item 27. This indicates the applicant's intention to receive an LDP payment based on the applicable quantity and effective LDP rate. **Note:** If additional signatures lines are needed, use CCC-633 EZ Continuation, page 5, Part F. If BI has **not** been lost, then the effective LDP rate will be based upon the time and date a properly completed request for payment is received in the FSA County Office. Part G – CCC Approval Enter signature of authorized CCC representative. 28 29 Enter title of authorized CCC representative. 30 Enter date of CCC representative's approval. FSA office will check either "Approved" or "Disapproved". 31 Enter any additional information pertinent to the approval or disapproval of this 32 payment request.

C Completing CCC-633 EZ, Page 2 (Continued)

156 Completing CCC-633 EZ

D Example of CCC-633 EZ, Page 2

The following is an example of CCC-633 EZ, page 2.

CCC-633 EZ (09-05-07)												
ART E - REQUEST FOR LDP 3A. Contact Name and Address of Pro-	ducer (Include Zip	Code) (P	lease Print)		14. SS	N (Last 4 Digits) or I	ID Number	15. Crop Y	′ear 1	on any f	or any co-applica ederal non-tax de n Item 32.	
3B. Telephone/Cell Number (<i>Include A</i>	rea Code) (Optior	ial):			16. St	ate and County wher	e Farm Records	are Maint	ained		YES	NO
a completed CCC-633 EZ, Page 1 mus his request for payment, with accept uantity.	st be on file befor	e benefic										nodity and
Complete Items 19 through 23 and sign/ nterest has been lost, indicate date of sa									itional CCC-63	33 EZ, Page	2.	en beneficia
18. 19. Commodity LDP No. Class, Variety, Type	*20. Net Quantity Requested and Unit		21. ource of Qua one of the f			22. ored or Delivery Loc late, County, Wareho				23. Effective D LDP Ra (MM-DD-YY	ate of te YYY)	24. LDP Ra
(CCC Use Only)	of Measure (bu., tons, cwt., lbs., etc.)	A. Certified	*B. Measure- ment Service	C. Production Evidence	Warehou	se-Stored: Ohio, Ath		n, North	A. Date of LDP I or Date Ben Interest Was	eficial	B. Date of Delivery	(CCC Us Only)
If measurement service is requested, I time of this request, Producer must en							determined by n	neasureme	ent service will	be the ma	ximum quantity el	igible at the
PART F - PRODUCER CERTIFICA certify all information entered o	n this form is t	rue and	correct. B	y completin	ng Part l	E and signing and	l dating this f					
Commodity Credit Corporation (LDP) Agreement and Request. I												
5. Signature of Producer	26. % Share			27. Date (M	IM-DD-YYYY	25. Signature of P	roducer		26. % Shar		27. Dai	e (MM-DD-YYY
PART G - CCC APPROVAL (FC 28. Signature of CCC Representative			Representativ	/e	30. 0	Date (MM-DD-YYYY)		32. A	dditional Inforr	mation		
							Approved	ed				
												Pag

E Completing CCC-633 EZ for Measured Rice LDP's

See 8-LP, paragraph 307.6 for completing measurement service LDP requests.--*

157, 158 (Withdrawn--Amend. 8)

159 CCC-700 and CCC-700A

A Purpose

CCC-700 and CCC-700A are APSS computer-generated forms used to illustrate LDP payment information and, if applicable, marketing certificate payment information.

Note: County Offices shall manually prepare these forms when the computer is inoperable according to 8-LP, Part 3 and manually issue payments on CCC-184 prepared according to 1-FI.

160-174 (Reserved)

*--175 General Information

A Definitions [7 CFR 735.3]

<u>CFS</u> is an electronic system operated and maintained by a provider, as a disinterested third party authorized by DACO, where information relating to EWR's, USWA documents, and other electronic documents are recorded and maintained in a confidential and secure fashion independent of any outside influence or bias in action or appearance.

<u>EWR's</u> are receipts authorized by DACO to be issued or transmitted under the U. S. Warehouse Act as electronic documents.

A <u>provider</u> is a person authorized by DACO, as a disinterested third party, that maintains 1 or more confidential and secure electronic systems independent of any outside influence or bias in action or appearance.

A <u>holder</u> is a person that has possession in fact or by operation of law, of EWR's, USWA electronic documents, or any electronic documents.

B FSA's EWR Web-Based System for Rice

FSA's EWR web-based system:

- shall be used by County Offices when producers apply for price support benefits using EWR's
- allows County Offices to:
 - download EWR's from the provider CFS
 - transfer data to APSS to complete the loan- or LDP-making process
 - release EWR's when loans are liquidated
- eliminates entering manual warehouse receipt-related data needed to complete price support MAL or LDP transactions in APSS and allows County Offices to electronically transfer EWR's to either of the following:
 - new holders after the loan is repaid
 - KCCO at forfeiture.--*

*--175 General Information (Continued)

C EWR Transaction Types

EWR web-based system for rice provides the following transaction capabilities to authorized users.

Transaction Type	Transaction Code
Download EWR for price support.	DPS
Release EWR to new EWR holder.	RPS
Reset EWR to its pre-download status.	UPS
View EWR information.	RRI
Transmit price support information to the provider's CFS.	IPS

-_*

*--176 Responsibilities

A Producer Responsibilities

The producer shall:

- deliver the commodity to the warehouse
- instruct the warehouse to issue EWR as "loanable", if producer intends to apply for price support benefits

Note: A "loanable" indicator does **not** make CCC the holder of EWR but enables CCC to access EWR when the producer applies for price support benefits.

• obtain a list of EWR's.

Note: At a minimum, EWR list shall include:

- producer name
- warehouse code
- commodity type
- commodity class
- EWR number.

B Warehouse Responsibilities

The warehouse shall:

- accept the commodity delivered by the producer
- subscribe to a provider system approved to issue rice EWR's
- issue and cancel EWR's through the selected provider.

Note: EWR's **must** be issued through the provider CFS according to the Provider Agreement with DACO.--*

*--176 Responsibilities (Continued)

C Provider Responsibilities

The provider shall:

- sign a Provider Agreement with DACO
- maintain EWR's on behalf of the warehouse
- handle and maintain EWR's in CFS in a secure manner
- enter into an agreement with CCC on handling EWR data used to obtain price support benefits
- implement instructions issued by authorized holder of EWR's
- contact KCCO's Licensing Division at 816-926-6474 with any questions on provider responsibilities.

D FSA County Office Responsibilities

County Offices shall:

- use FSA's EWR web-based system to:
 - download and process EWR's for price support activity
 - verify the downloaded EWR that goes with the loan/LDP request
 - transfer EWR's to APSS to complete the loan/LDP application
 - release EWR to the authorized holder at liquidation
 - return EWR to CFS, when applicable
 - print "printer friendly" pages to include in the loan/LDP file
- complete loan/LDP applications using EWR's in APSS
- record liquidation transactions associated with loan/LDP's in APSS before releasing EWR.--*

*--177 Using FSA's EWR System for Rice

A Acessing FSA's EWR Web-Based System

The following table provides steps to access FSA's EWR web-based system.

Step	Action
1	Access the Price Support web site at
	http://intranet.fsa.usda.gov/fsa/FSAIntranet_applications.html.
2	Under Price Support, CLICK "FSA EWR System".
3	The eAuthentication Login Screen will be displayed to enter the appropriate
	credentials. See 6-IRM, Exhibits 16.5 through 16.8 for guidelines.
	The following is an example of the eAuthentication Login Screen.
	USDA eAuthentication
	Password -
	Home About eAuthentication Help Contact Us Service Centers
	Quick Links eAuthentication Login eAuthentication
	▷ Create an account User ID: I Want To
	Update your account Password: Change My Password
	Account Administrator Links Login Administrator Links
	► Local Registration

*--177 Using FSA's EWR System for Rice (Continued)

B Welcome to the Electronic Warehouse Receipts Program Screen

Upon completing the user verification process, the following Welcome to the Electronic Warehouse Receipts Program Screen will be displayed.

USDA	partment of Agriculture vice Agency	5	1			1
	EWR Home	About EWR	Help	Contact Us	Exit EWR	Exit eAutl
EWR Applications Request Receipts Send Receipts to APSS Release Receipts View Receipts			ic Wareh nty : Carro	nouse Receipts II - 015	Program	
Change County		Welcome to the	Electron	ic Warehouse R	Receipts Prog	ram
		Please selec	t an actio	n from the links or	n the left menu.	
	Screen ld	: EWR000				

C EWR Home Page

The Welcome to the Electronic Warehouse Receipts Program Page allows users to access the following options:

- request EWR's
- send EWR's to APSS
- release EWR's
- view EWR's
- change county.--*.

*--177 Using FSA's EWR System for Rice (Continued)

D Change County Option

County Offices servicing multiple counties or designated as service county for rice CMA's, shall identify the name of the county whose files it needs to download. The following table provides steps to change the County Office.

Step	Action
1	CLICK "Change County" on the left navigation bar. The State and County
	Selection Screen will be displayed.
2	A drop-down menu to select the State will be displayed, select the State; then a
	drop-down menu to select the county will be displayed, select the county.
3	CLICK "Submit". The new State and County name and codes will be displayed on
	the screen.
	The following is an example of a Change County Screen.
	Uside States Department of Agriculture Farm Service Agency
	EWR Home About EWR Help Contact Us Exit EWR Exit eAut
	EWR Applications State and County Selection
	Request Receipts Send Receipts to APSS Release Receipts
	View Receipts State: Illinois (17) V
	County: Carroll (015) 💌
	Submit Cancel
<u> </u>	

A Submitting Requests for EWR's

Producers requesting loans or LDP's shall provide County Offices with basic loan or LDP application requirements. In addition to the producer and farm information, the applicant shall at a minimum, provide the following information:

- warehouse code
- commodity type
- commodity class
- list of EWR numbers.

Note: County Office can accept the information from producers by either FAX or e-mail.

This table provides steps for requesting EWR's from the provider CFS.

Step	Action						
1	CLICK "Request Receipts" from the left navigation bar to request EWR data						
	associated with producer's application.						
	The following is an example of a Request Receipt Screen.						
	USDA United States Department of Agriculture						
	Farm Service Agency						
	EWR Home About EWR Help Contact Us Exit EWR Exit eAut						
	EWR Applications Request Receipts						
	Send Receipts State : Illinois - 17 County : Carroll - 015 Crop Year: 2007 V						
	Release Receipts Producer Name: JOHN DOE						
	View Receipts O85780 - eGrain Change County Warehouse Code:						
	Loan Type: O Loan using EWR						
	Commodity: Rough Rice 💌						
	Commodity Class:						

A Submitting Requests for EWR's (Continued)

Step	Action
2	On the Request Receipt Screen, select the appropriate crop year from the drop-down menu and complete the following required data:
	• producer name
	Note: This will be used to identify the request, but does not have to exactly match the name in SCIMS name and address file.
	• warehouse code
	Note: A list of participating warehouses will be displayed in the drop-down menu.
	• loan type (CLICK "radio button" corresponding to the type of request
	• commodity code
	commodity class
	• EWR numbers.
	Note: The Request Receipt Screen will allow users to enter 24 EWR's per screen.
	*

A Submitting Requests for EWR's (Continued)

Step		Ac	tion	
3	If entering more that	n 24 EWR's, on the Re	quest Receipt Screen	, CLICK "Add More
		est Receipt Continuation	1	played that allows
	users to enter additi	onal EWR numbers for	the request.	
	USDA United States Departm	-		
	Farm Servic	e Agency		
		~~~~~~~~~~~~~~~~~~~~~~~~~~~~~~~~~~~~~~		
	F	WR Home About EWR	Help Contact Us	Exit EWR Exit eAut
		commony.		
	EWR Applications	Commodity Class:	Long Grain 🗸	
	Request Receipts Send Receipts	Enter Receipt Numbers	Long aram	
	to APSS	Enter Receipt Numbers		
	Release Receipts View Receipts	1368		
	Change County			
4		o send the request for E		•
	-	uested EWR's from Pro	ovider's system used	by the warehouse to
	issue EWR's.			
				*

#### **B** Requesting EWR Results

FSA's EWR web-based system will retrieve the information from Provider's system and display the Request Receipts Results Screen.

United States Department Farm Service A	agency	t EWR	Help	Conta	ct Us	Exit EWR E	xit eAuti
EWR Applications		F	Request	Receipts	s Resuli	ts	
Request Receipts		Report	of Requeste	d Receipts /	As of: 08/0	)1/2007	
Send Receipts to APSS	State: Illinois-17	County: C	arroll-015	СгорҮеа	r: 2007	File Sequence Number: EWA0000	5
Release Receipts View Receipts	Warehouse Code: 085780	Producer DOE	Name: JOHN	¹ Provider	Name: eGra	ain License Type: NL	
Change County	Payment Type: Loan using EWR	Commod	l <b>ity:</b> Rough Ri	ce Commod	lity Class:	Unit of Measure: (	w
			Producer	Current	Current		
	Return Receipt to Provider	Receipt Number	Name on Receipt		Holder As of	Previous Holder Name/ID	Farm Number ^{Gra}
	Return Receipt	00001368		CC - Kansas v/C00000001	08/01/2007	FARMERS RICE COOPERATIVE/C0000012	0

The upper portion of the Request Receipts Results Screen will be displayed with the:

- data submitted with the request, according to subparagraph 177, with the Provider's name, license type, and unit of measure
- File Sequence Number assigned to the request.
  - **Note:** FSA's EWR web-based system assigns an 8-character alphanumeric file sequence number according to this table.

Position	Format	Description	Comments
1-2	EW	Indicates it is an EWR.	Assigned to all EWR's.
3	A to Z	Crop year indicator.	Starts with A for 2007 crop year and is incremented by 1 year for subsequent letters (B for 2008, C for 2009, etc).
4-8	Number	File sequence counter.	Starts with 00001 each crop year.

## **B** Request EWR Results (Continued)

The lower portion of the Request Receipts Results Screen will be displayed with the Report of Requested Receipts providing a list of valid EWR's, EWR's with the errors, and the corresponding error description, if applicable.

A "printer friendly" page will be available. Print the data and the Report of Requested Receipts in the loan folder. The following is an example of the Report of Requested Receipts.

		Repo	ort of Requested	l Receipts As of : (	)8/01/2007							
State: Illino	State: Illinois-17 County: Carroll-015				CropYear: 2007			File Sequence Number: EWA00005				
Warehous	Warehouse Code: 085780 Producer Name: JOHN DOE				Provider Name: eGrain			License Type: NL				
Payment 1	ype: Loan using EWR	ough Rice	Commodity Class	: Long Grain	Unit of M	easure	: CW					
-												
Receipt Number	Producer Name on Receipt	Current Holder Name/ID	Current Holde As of	Previous Hold	ler Name/ID	Farm Number	Grade	Storage Paid Thru	Weight			
00001368		CCC - Kansas City/C00000001	08/01/2007	FARMER: COOPERATIVE			1	05/31/2008	12345.67			
			Total Va	lid Receipts: 1			Total	Weight: 12,	345.67			
	Receipt Number Reason Code Reason Description											
		1	Total Rece	ipts Returned:	0							
Screen Id : E	WR024							close v	vindow			

## C Validating EWR's

Review the results of the request for accuracy and consistency with the loan or LDP application submitted by the producer.

Each request must have the same:

- aromatic indicator
- commodity
- commodity class
- crop year
- producer name
- type of payment request
- warehouse code.

The following table provides the steps to validate EWR's.

Step	Action			
1	On the Receipt Number column, click the applicable EWR number to display the			
	detail EWR data.			
	<b>Note:</b> EWR data is also available on the "printer friendly" page.			
	IF THEN go to Step			
	all entries are valid			
	EWR's were downloaded in error			
2	CLICK " <b>Return Receipt</b> " to return EWR's to the Provider.			
	<b>Notes:</b> The Return Receipt option shall be used when EWR's are downloaded in <b>error</b> and <b>must</b> be removed from the File Sequence Number. The returned			
	EWR will be reset to its pre-download status.			
	E WR will be reset to its pre download status.			
	A Confirm Return Receipt Screen will be displayed with selected EWR's to			
	be returned.			
3	CLICK " <b>Yes</b> " to complete the return process.			
	Note: EWR's that have been returned will be available for future re-download. It			
	is highly recommended that users use the Provider View option, according to			
	paragraph 182, before requesting EWR's again.			
4	CLICK "No" to return to the previous screen.			
5	CLICK "Submit". FSA's EWR web-based system will:			
	• remove EWR's with errors from the file, if applicable			
	• process and complete the file for transfer to APSS according to paragraph 179.			

#### **A** General Information

The requested EWR's shall be identified by the File Sequence Number and can be transferred to APSS to process the:

- loan or LDP request of the producer
- re-entry of a corrected loan or LDP.

#### **B** Searching for EWR's and Sending EWR's to APSS

Files that have been requested according to paragraph 178 are ready for transfer to APSS. The following table provides steps for search for EWR's and sending EWR's to APSS.

Step	Action
1	CLICK "Send Receipts to APSS" on the left side of the navigation menu to transfer
	completed EWR's to APSS. The Search Receipts to Send to APSS Screen will be
	displayed, select the appropriate crop year from the drop-down menu, and go to
	Step 2.
	United States Department of Agriculture Farm Service Agency EWR Home About EWR Help Contact Us Exit EWR Exit eAut
	EWR Applications Search Receipts To Send To APSS
	Request Receipts         Send Receipts         to APSS         Release Receipts         View Receipts
	Change County File Selection Criteria:   All Files O New Files
	File Sequence Num/Producer EWA00005 - JOHN DOE
	Next
[	۱ <u> </u>

**Note:** Files that have been transferred to APSS **must** be used to process loans or LDP's on the **same day** or the files will have to be re-sent to APSS to be available for processing in APSS.

# **B** Searching for EWR's and Sending EWR's to APSS (Continued)

Step								
2	For File Selection C as follows:	Criteria, CLICK	"radio button"	' indicating	the a	ppro	opriate	EWR
	• New Receipts; I have <b>not</b> been p	-		-	mber	rs of	f EWR	's that
	• All Receipts; lis are included in t	-		•				
3	For Select File Sequ	uence Num/Pro	ducer, select fr	om the drop	o-dow	vn n	nenu.	
4	CLICK "Next", the	e Send Receipts	to APSS Scree	en will be di	isplay	/ed.		
		Agency					2	
			t EWR Help Send Re County: Carroll-015	Contact Us ceipts to APSS	S File S	EW	ce	xit eAut
	EWR Applications Request Receipts Send Receipts to APSS	VR Home About	Send Re County: Carroll-015 Producer Hame: JOHN	Ceipts to APS CropYear: 2007 Provider	S File So Numb	equen	се (А00005	xit eAut
	EWR Applications Request Receipts Send Receipts	VR Home About	Send Re County: Carroll-015	ceipts to APS CropYear: 2007	S File Se Numb Licen	equeno ber: EW se Typ	се (А00005	xit eAut
	EWR Applications Request Receipts Send Receipts to APSS Release Receipts View Receipts	VR Home Abour	Send Re County: Carroll-015 Producer Name: JOHN DOE Commodity:	Ceipts to APS CropYear: 2007 Provider Name: eGrain Commodity Class: Long Grain Previous Holder Name/ID	File So Numb Licen	equend er: EW se Typ f Meas	ce (A00005 (e: NL	
	EWR Applications Request Receipts Send Receipts to APSS Release Receipts View Receipts	VR Home About State: Illinois-17 Warehouse Code: 085780 Payment Type: Loan using EV/R Receipt Humber Receipt 00001388	Send Re County: Carroll-015 Producer Name: JOHN DOE Commodity: Rough Rice Current Holder Holder As Hame/ID CC - Kansas gend coord	Ceipts to APSS CropYear: 2007 Provider Name: eGrain Commodity Class: Long Grain Previous Holder	File So Numb Licen	equen er: EW se Typ f Meas Grade	ce (A00005 (NL) (Sure: CW)	Weight
	EWR Applications Request Receipts Send Receipts to APSS Release Receipts View Receipts	VR Home About State: Illinois-17 Warehouse Code: 085780 Payment Type: Loan using EV/R Receipt Number Hame on Receipt 00001368	Send Re County: Carroll-015 Producer Name: JOHN DOE Commodity: Rough Rice Current Holder Holder As Hame/ID CC - Kansas gend coord	Ceipts to APSS CropYear: 2007 Provider Name: eGrain Commodity Class: Long Grain Previous Holder Name/ID Farmer's Rice poperative/C00000120	File So Numb Licen	equen er: EW se Typ f Meas Grade	ce A00005 we: NL sure: CW Storage Paid Thru	Weight
5	EWR Applications Request Receipts Send Receipts to APSS Release Receipts View Receipts	VR Home About	Send Re County: Carroll-015 Producer Name: JOHN DOE Commodity: Rough Rice Current Holder Holder Name/ID CC - Kansas 08/01/2007 Cc Carroll-015 Commodity: Rough Rice	Ceipts to APS CropYear: 2007 Provider Name: eGrain Commodity Class: Long Grain Previous Holder Name/ID Farmer's Rice pooperative/C00000120 SS:	S File Sc Numb Licent Unit o Farm Number	equena er: EW se Typ f Meas Grade 1	ce A00005 e: NL sure: C/V Storage Paid Thru 05/31/2008	Weight 12345.67
5	EW EWR Applications Request Receipts Send Receipts to APSS Release Receipts View Receipts Change County Under the Receipt N	VR Home About State: Illinois-17 Warehouse Code: 085780 Payment Type: Loan using EV/R Receipt Number Producer Receipt Cdt Cdt Cdt Cdt Cdt Cdt Cdt Cd	Send Re County: Carroll-015 Producer Name: JOHN DOE Commodity: Rough Rice Current Holder Name/ID CC - Kansas OB/01/2007 CC - Kansas OB/01/2007 CC - Kansas Name/ID CC - Kansas OB/01/2007 CC - CC	Ceipts to APS CropYear: 2007 Provider Name: eGrain Commodity Class: Long Grain Previous Holder Name/ID Farmer's Rice poperative/C00000120 SS: Cific EWR n	S File Sc Numb Licent Unit o Farm Number	equena er: EW se Typ f Meas Grade 1	ce A00005 e: NL sure: C/V Storage Paid Thru 05/31/2008	Weight 12345.67

# *--179 Sending EWR's to APSS (Continued)

## **B** Searching for EWR's and Sending EWR's to APSS (Continued)

Step				Actio	n					
6	CLICK "Submit",	to trans	fer EWR	's in the	file to A	PSS. The	e Sen	d R	eceipts	s to
	APSS Results Screen will be displayed with confirmation that EWR's have been									
	sent to APSS and the		-	•						
	example of the Sen	-		-	-		luly	not		15 411
	example of the Sen	u Kecei	pis io Ar	SS Kesu						
	United States Department of Age Farm Service Age		EWR H	ome About	EWR H	elp Contac	t Us	Exit E	EWR E	ixit eAut
	EWR Applications			S	end Receip	ts to APSS				
	Request Receipts	State: Illinois-	.17	County: Carroll-015		Year: 2007	File Seque	ence Nu	mber: EVVA00	011
	Send Receipts to APSS			Producer Name: Ca		ider Name: eGrain	License T	ype:NL		
	Release Receipts View Receipts	Payment Ty Loan using E		Commodity: Rough Rice		modity Class: Grain	Unit of Me	asure:	cw	
	Change County	Receipt Number	Producer Name on Receipt	Current Holder Name/ID	Current Holder As of	Previous Holder Name/ID	Farm Number	Grade	Storage Paid Thru	Weight
		00001373	· · · · · · · · · · · · · · · · · · ·	CCC - Kansas City/C00000001	08/09/2007			1	05/31/2008	12345.67
		Total Red	eipts Ready T	o Send To APSS	5: 1			Total	Weight: 12	,345.67
		Screen Id	· EWP032		Subm	it				
		Screen Id	EWR032							
7	CLICK "printer fri	endly" p	age, prir	nt the repo	ort, and	file the re	port i	n th	ne loan	folder.
										'

## *--180 Processing Rice EWR's in APSS

## A Warehouse-Stored Loans Using EWR's

EWR's that have been transferred to APSS are ready to be used to process warehouse-stored loan applications. APSS has been enhanced to add the ability to use EWR's to process warehouse-stored loans. The following table provides steps for loan making.

Step	Action
1	On System 36/AS400, APSS, Price Support Main Menu, PCA005, ENTER "2", "Perform Loan Making Functions", and PRESS "Enter".
2	Perform the normal loan and producer verification routines.
3	From the Price Support - Loan Making Menu, PLA000, ENTER " <b>10</b> ", "Warehouse Rice Loans Using Preprocessed Data", and PRESS "Enter". This is an example of Screen PLA000.
	COMMAND PLA000 YH PRICE SUPPORT - LOAN MAKING MENU
	<ol> <li>Farm Stored Regular Certified</li> <li>Farm Stored Regular Measured</li> <li>* 3. Farm Stored Reserve</li> <li>Warehouse Stored Regular</li> <li>* 5. Warehouse Stored Reserve</li> <li>Distress Certified</li> <li>Distress Measured</li> <li>Form A Cotton Loans Using Preprocessed Bale Data</li> <li>Warehouse Rice Loans Using Preprocessed Data</li> </ol>
	press the "Enter" key. Cmd3=Previous Menu —

Step	Action							
4	Screen <b>PLC09600</b> will be displayed. Enter the File Sequence Number of the rice							
	EWR file that will be used to process the loan.							
	This is an axample of Saman <b>DI</b> C00600							
	This is an example of Screen PLC09600.							
	015-CARROLL CO FSA PLC09600 PRICE SUPPORT - LOAN MAKING Version: AB32 08-01-07 12:14 Term							
	FRANCES BAILEY CY LOAN# COMM							
	Enter file name for rice data EWA0000 <mark>5</mark>							
	Press "Enter" To Continue Cmd7=End Of Job							
5	PRESS "Enter".							
	The system will retrieve and display the producer name associated with the transferred rice EWR file.							
6	ENTER " <b>Y</b> " or " <b>N</b> " to the question, " <b>Is this the correct file</b> ?"							
Ŭ								
	Notes: The producer name displayed after answering the question may not exactly							
	match the SCIMS name and address record. APSS will process the loan for							
	the person/entity displayed on the upper left hand corner of the screen and							
7	not the name shown on the completed EWR file.							
/	Continue with the warehouse-stored loan making process according to 12-PS, Part 4. Verify the pre-filled information on the screen when completing the loan-making							
	process.							
<u> </u>	*							

## A Warehouse-Stored Loans Using EWR's (Continued)

## Par. 180

## *--180 Processing Rice EWR's in APSS (Continued)

## A Warehouse-Stored Loans Using EWR's (Continued)

APSS does not allow pre-filled data to be edited. This table provides guidance.

IF EWR errors are	
detected and the	
loan involves	THEN
1 EWR	discontinue the loan-making process
	• access the web-based FSA EWR System
	• return the EWR with error to the Provider according to
	paragraph 181 using reason code "5-Receipt Data Error".
multiple EWR's	• delete EWR's with errors from the loan being processed
	• complete the loan-making process with EWR's that passed validation
	• access the web-based EWR system
	• return the deleted EWR's with errors to the Provider according to paragraph 181 using reason code "5-Receipt Data Error".

## **B** LDP Processing Using EWR's

EWR's that have been transferred to APSS are ready to be used to process LDP's. APSS has been enhanced to add the ability to use EWR's to process LDP's. The following table provides steps for LDP making.

Step	Action
1	From Price Support Main Menu, PCA005, ENTER <b>"13"</b> , "Perform LDP Processing
	Functions".
	1. Inquire about a Loan/LDP       9. Perform Administrative Functions         2. Perform Loan Making Functions       10. Perform Special Functions         3. Perform Transfer Functions       11. Perform System Control Functions         4. Repay a Loan/Refund LDP Amount       12. Settle a Purchase Agreement         5. Settle a Loan       13. Perform LDP Processing Functions         6. Forfeit a Loan       14. Settle a Loan in Claim Status         7. Correct a Loan/LDP       15. Farm/Sugar Facility Loan Functions         8. Perform Loan/LDP Servicing Function       21. Return To Application Selection Menu         23. Return To Office Selection Menu       23. Return To Primary Selection Menu         24. Sign Off         Enter the number of your selection and press the "Enter" key.         Cmd3=Previous Menu       2_
2	Perform the normal LDP and producer verification routines.

## **B** LDP Processing Using EWR's (Continued)

Step	Action		
3	From the Price Support Loan Deficiency Payment Making Menu, PGA000,		
	ENTER <b>"9"</b> . This is an example of Screen PGA000.		
	COMMAND PGA000 YH		
	PRICE SUPPORT - LOAN DEFICIENCY PAYMENT MAKING MENU		
	1 FOUR CED LDD from stored a workswer stored contified swertites		
	1. FS/WS CER LDP, farm-stored & warehouse-stored certified quantites (Except Cotton)		
	<ol> <li>FS MEA LDP, farm-stored measured quantities (Except Cotton)</li> <li>WS LDP, receipted warehouse-stored quantities (Except Cotton)</li> <li>LS LDP, load summary sheet &amp; scale ticket quantities (Except Cotton)</li> <li>Regular Cotton LDP</li> </ol>		
	<ol> <li>Cotton LDP Using Pre-processed Bale Data</li> <li>FD CER/PE LDP, field-direct certified &amp; production evidence quantities</li> </ol>		
	(Except Cotton) 8. Peanut LDP using Pre-processed EWR Receipt Data 9. Rice LDP using Pre-processed EWR Receipt Data		
	Enter the number of your selection and press 'Enter' key. Cmd3=Previous Menu —		
4	Screen <b>PGA09600</b> will be displayed. This is an example of the Screen <b>PGA09600</b> .		
	031-CRAIGHEAD PGA09600		
	PRICE SUPPORT - LOAN DEFICIENCY PAYMENTS Version: AD41 08-01-06 12:32 Term E0		
	OPAL M GADBERRY CY 06 LDP# NEW COMM		
	JOHN DOE		
	Enter file name for rice EWR data TST00183		
	EWA0002		
	Press "Enter" To Continue Cmd7=End Of Job		
<u></u>			

## **B** LDP Processing Using EWR's (Continued)

Step	Action		
5	ENTER the File Sequence Number of the transferred EWR file that will be used to		
	process the LDP and PRESS "Enter". The system will retrieve and display the		
	producer name associated with the transferred rice EWR file.		
6	ENTER "Y" or "N" to the question, "Is this the correct file?"		
	Note: The producer name displayed after answering the question may not exactly		
	match the SCIMS name and address record. APSS shall process the LDP for		
	the person/entity displayed on the upper left hand corner of the screen and		
	not the name shown on the transferred EWR file.		
7	Continue with the LDP-making process according to 12-PS, Part 19. Verify the		
	pre-filled information on the screen when completing the LDP-making process.		

APSS does not allow pre-filled data to be edited. This table provides guidance.

IF EWR errors are	
detected and LDP	
involves	THEN
1 EWR	discontinue the LDP process
	• access the web-based EWR system
	• return the EWR with error to the Provider according to paragraph 181 using reason code "5-Receipt Data Error".
multiple EWR's	• delete EWR's with errors from LDP being processed
	• complete LDP process with EWR's that passed validation
	• access the web-based EWR system
	• return EWR's with errors to the Provider according to paragraph 181 using reason code "5-Receipt Data Error".

## 181 Releasing EWR's

## **A** General Information

EWR's that have been downloaded by County Offices may be released for the following reasons.

Release Code/Reason	Condition	Action/Result
2 – Repayment of Receipts	*Receipt under loan is being redeemed.	Enter the new Holder ID and Holder Name Information provided by the person or entity redeeming the loan. Receipt will be released to the new receipt holder through the Provider system.
		<b>Note:</b> If the new holder is invalid, the receipt will be returned to the County Office with an error message.
4 – Reconcentration/Split	<ul><li>Receipt:</li><li>has been approved for reconcentration</li></ul>	Receipt will be returned to the shipping warehouse through the Provider system. <b>Note:</b> See paragraph 183 for
	• needs to be split on request of the producer or FSA.	additional instructions on reconcentration using EWR's.
5 – Receipt Data Error	There is an error in the receipt data.	Receipt will be automatically returned to the previous holder through the Provider system.
		<b>Note:</b> Needs correction by the receipt issuer.
6 – Downloaded in Error	Receipt was downloaded by the County Office by mistake.	Receipt will be returned to the previous holder through the Provider system.
		<b>Note:</b> Receipt may be requested by any County Office.
9 – Forfeiture	Receipt under loan is forfeited.	Receipt will be released to* KCCO and included in CCC inventory.

## *--181 Releasing EWR's (Continued)

# **B** Selecting EWR's to Release

This table provides steps for releasing EWR's.


Step		Ac	ction	
1	CLICK "Release Receipts" on the left side of the navigational menu to access the			
	release EWR's functions. The following is an example of the Search Receipts for			
	Release Screen that	will be displayed.		
	USDA United States Departme	-		
	EV	VR Home About EWR	Help Contact Us	Exit EWR Exit eAutl
	EWR Applications	S.	arch Pocointe For Pol	0.950
	EWR Applications Search Receipts For Release Request Receipts			
	Send Receipts to APSS	State: Illinois - 17 Coun	ty : Carroll - 015 Crop '	Year: 2007 🐱
	Release Receipts			
	View Receipts Change County	File Sequence Number:	EWA00005 - JOHN DOE	/
		l Release Code & Reason:	2 - Repayment Of Receipt	~
		Holder ID:	C00000117	
		Holder Name:	Producers Warehouse	
	The File Sequence	Number drop-down l	list will display the	File Sequence Number
	and the producer na	me of all the files that	t have been comple	tely processed.
				*

# **B** Selecting EWR's to Release (Continued)

Step	Action				
2	The <b>Release Code &amp; Reason</b> drop-down list will display the different release				
	reasons as described in subparagraph A.				
	If the Release Code & Reason selected is " <b>2-Repayment of Receipts</b> ", the user shall ENTER the holder ID and name provided by the person or entity redeeming the loan.				
The following is an example of the lower portion of the screen with the ho and holder name.					
	United States Department of Agriculture Farm Service Agency				
	EWR Home About EWR Help Contact Us Exit EWR Exit eAut				
	EWR Applications Release Code & Reason: 2 - Repayment Of Receipt 🗸				
	Request Receipts     Holder ID:     C00000117       Send Receipts				
	to APSS Holder Name: Producers Warehouse				
	View Receipts Next				
	Screen Id : EWR040				
	<b>Note:</b> The person or entity authorized to redeem the loan shall be responsible for providing the new Holder information to the County Office.				


#### *--181 Releasing EWR's (Continued)

#### **B** Selecting EWR's to Release (Continued)



#### *--181 Releasing EWR's (Continued)

#### **B** Selecting EWR's to Release (Continued)



#### *--182 Viewing EWR's

## **A** General Information

EWR system provides the user the ability to inquire on EWR's using the following options:

- view EWR's
- view reports.

## **B** "View Receipts" Option

"View Receipts" option:

- provides users the ability to view receipt by:
  - warehouse
  - file sequence number
- allows users to view and print EWR details as they appear in the:
  - EWR system
  - Provider's system.--*

#### *--182 Viewing EWR's

## **B** "View Receipts" Option (Continued)

Select a specific EWR from the View Receipts Screen to display or print the Receipt Detail Report.

The following is an example of the View Receipts Screen.

United States Department of Agricu Farm Service Agence				
	EWR Home	About EWR	Help Contact Us	Exit EWR Exit eAut
EWR Applications Request Receipts		View F	Receipts	
Send Receipts to APSS Release Receipts View Receipts	State : Illinois - 17 C	County : Carroll - 016	5 Crop Year:	2007 💌
Change County	<ul> <li>Warehouse Code:</li> <li>Receipt Number:</li> </ul>	085780 - eGrain 💌	(Optional)	
	C File Seq Num/Producer:	1373 TST00409 - retest de		
		s	ubmit	
	Screen Id : EWR050			

EWR's in:

- **FSA's** system will include EWR's that have been requested by County Offices for price support purposes
- **Provider's** system will include **all** EWR's issued by warehouses; some EWR's may **not** have been downloaded by County Offices.--*

#### *--183 Reconcentration of Warehouse-Stored Loans Using EWR's

## A General Information

8-LP, Part 8, Section 3 provides guidelines on reconcentrating loan collateral. Currently, APSS does not have the ability to process a warehouse-to-warehouse transfer using EWR automatically. Warehouses electing to issue EWR's on the commodity being reconcentrated shall complete the reconcentration process according to this paragraph.

## **B** Releasing EWR's

Upon approval of CCC-699, County Offices shall:

- print the **original** EWR using the rice EWR web-based system and attach the report to the original CCC-699
- release the **original** EWR using the rice EWR web-based system, selecting Release
- Code 4 Reconcentration/Split
- notify the warehouse that EWR has been released for reconcentration.

## C Distributing CCC-699

County Offices shall:

- keep original CCC-699 in County Office security file
- send warehouse operator's copy to the warehouse
- send producer's copy to producer or CMA
- file a copy of EWR in the producer's loan folder and file folder in suspense file
- follow up to ensure that:
- the commodity is reconcentrated
- new EWR's are received by County Offices within 30 calendar days from the date of approval
- County Offices receive replacement EWR numbers and warehouse information from receiving warehouses.--*

#### *--183 Reconcentration of Warehouse-Stored Loans Using EWR's

#### **D Processing Replacement EWR's**

Upon notification by the warehouse that the replacement EWR is ready for retrieval, County Offices shall use FSA's EWR web-based system for rice to:

- request the replacement EWR according to paragraph 178
- print each replacement EWR that has been downloaded.

County Offices shall:

- review each replacement EWR according to 8-LP, subparagraph 830 A
- contact the issuing warehouse if there are any questions about the replacement EWR.
- transfer the downloaded replacement EWR to APSS according to paragraph 179.

## **E** Processing Transfers Using EWR's in APSS

County Offices shall complete the transfer process according to 8-LP, subparagraph 830 B by entering the replacement EWR data manually on the applicable screens in APSS according to 12-PS, Part 5.

#### F Releasing Replacement EWR's

Process repayments of replacement EWR's in APSS in the normal manner. County Offices shall release replacement EWR's that have been repaid according to paragraph 181 using Release Code 2 - Repayment of Receipts.--*

.

# Reports, Forms, Abbreviations, and Redelegations of Authority

# Reports

None

# Forms

This table lists all forms referenced in this handbook.

		Display	
Number	Title	Reference	Reference
CCC-10	Representations for Commodity Credit Corporation		2
	or Farm Service Agency Loans and Authorization to		
	File a Financing Statement and Related Documents		
CCC-184	CCC Check		2, 128, 159
CCC-500	Loan Repayment Receipt		106, 107
CCC-666	Farm Stored Loan Quantity Certification		46, 57
CCC-633 EZ	Loan Deficiency Payment (LDP) Agreement and	156	151-155
	Request		
CCC-676	LDP and Loan Number Register		56, 106
CCC-677	Farm Storage Note and Security Agreement		4, 91, 107
CCC-677-1	Farm Storage Loan Worksheet		57, 154
CCC-678	Warehouse Storage Note and Security Agreement		4, 91, 107
CCC-681-1	Authorization for Delivery of Loan Collateral for		2, 91, 92,
	Sale		106, 108
CCC-681-1A	CCC-681-1 Continuation Sheet		107
CCC-685	Authorization to Release Warehouse Receipts		108

## Reports, Forms, Abbreviations, and Redelegations of Authority (Continued)

#### Display Number Title Reference Reference CCC-691 Commodity Delivery Notice 131 CCC-692 Settlement Statement 128 CCC-Determined Value and Commodity Certificate CCC-694-1 105-107 Worksheet CCC-694-2 Acknowledgment of Commodity Certificate 105, 107, 108 Purchase Request to Lock in a Market Loan Repayment Rate CCC-697 2, 90, 91, 105 CCC-699 **Reconcentration Agreement and Trust Receipt** 183 CCC-700 Loan Deficiency Payment Statement 159 CCC-700A Loan Deficiency Payment Statement Continuation 159 (Continuation of CCC-700) Loan Deficiency Payment (LDP) and eLDP 2 CCC-770 Program Review Checklist LDP/eLDP 2 CCC-770 Marketing Assistance Loan (MAL) Processing MAL Checklist CCC-1099-G Report of Loan Forfeiture, Settlement, and 105 Abandonment to Producer FSA-211 Power of Attorney 107 FSA-409 154 Measurement Service Record UCC-1 National Financing Statement 2,56 UCC-1F Effective Financing Statement 56

#### **Forms (Continued)**

## Reports, Forms, Abbreviations, and Redelegations of Authority (Continued)

# Abbreviations Not Listed in 1-CM

Approved		
Abbreviation	Term	Reference
CFS	central filing system	58, 175, 176, 178
СМА	Cooperative Marketing Association	Text
cwt.	hundredweight	68
EWR	electronic warehouse receipt	35, 58, Part 6
MAL	marketing assistance loan	151, 174
SCIMS	Service Center Information Management System	178, 180
UGRSA	Uniform Grain and Rice Storage Agreement	35, 57, 58, 125, 126, 142

The following abbreviations are not listed in 1-CM.

# **Redelegations of Authority**

None

.

#### **Definitions of Terms Used in This Handbook**

## Adjusted World Price (AWP)

<u>AWP</u> is the world price for whole kernels and broken rice for the applicable class of rice, adjusted for the national average milling yield.

## **Aromatic Rice**

<u>Aromatic rice</u> is rice that emits a unique aroma when cooked and is commonly referred to as jasmine-type or basmati-type rice.

**Notes:** FSA field personnel will not be required to make a determination whether rice is aromatic when performing a measurement service or spot check.

Almost all aromatic rice is grown under contract. The variety contracted may be 1 of, but not limited to, Cal A301, Della, Delmont, Jasmine 85, and Texmati.

## **AWP Repayment Rate**

The <u>AWP repayment rate</u> is the difference between the national average loan rate and AWP, subtracted from the individual producer's loan rate.

The AWP repayment rate is the repayment rate at which the producer repays the loan under the marketing loan or marketing assistance loan repayment provisions.

## *--Central Filing System (CFS)

<u>CFS</u> is an electronic system operated and maintained by a provider, as a disinterested third party authorized by DACO, where information relating to warehouse receipts, USWA documents, and other electronic documents are recorded and maintained in a confidential and secure fashion independent of any outside influence or bias in action or appearance.--*

#### **Eligible Producer**

An <u>eligible producer</u> may participate in the loan and LDP programs for a farm if the producer:

- shares in the risk of producing rice on a farm
- has beneficial interest in the rice for which a loan or LDP is requested
- has met all other eligible requirements according to 8-LP, Part 2.

## *--Electronic Warehouse Receipt (EWR)

<u>EWR's</u> are receipts authorized by DACO to be issued or transmitted under the U. S. Warehouse Act as electronic documents.--*

## *--Holder

A <u>holder</u> is a person that has possession in fact or by operation of law, of a warehouse receipt, USWA electronic document, or any electronic document.--*

## Loan Deficiency Payment (LDP)

<u>LDP's</u> are payments made to producers who, although eligible to obtain a CCC marketing assistance loan, agree to forgo the loan in return for a payment on the rice.

The amount of LDP is the difference between the loan rate based on the national average milling yield and AWP, times the quantity.

## Low Quality Rice

Low quality rice is rice that grades 6 or Sample Grade according to Exhibit 5 and the United States Standards for Rice.

#### **Marketing Assistance Loans**

<u>Marketing assistance loans</u> are loans authorized by the Agricultural Market Transition Act program included in the Federal Agriculture Improvement and Reform Act of 1996.

#### National Average Loan Rate

The <u>national average loan rate</u> is the loan rate for whole kernels and broken rice for the applicable class of rice, adjusted for the national average milling yield.

#### *--Provider

A <u>provider</u> is a person authorized by DACO, as a disinterested third party, that maintains 1 or more confidential and secure electronic systems independent of any outside influence or bias in action or appearance.--*

## **World Market Index**

The <u>world market index</u> is a number that APSS compares to the whole kernel loan rate to determine the LDP rate or the market loan gain rate.

A world market index will be posted weekly for each class of rice on either of the following:

## • www.fsa.usda.gov/dafp/psd

• "Daily Market Rates" downloaded from KCCO.

The whole kernel loan rate minus the world market index is equal to the LDP rate or the market loan gain rate.

# Menu and Screen Index

Menu or		Principal
Screen	Title	Reference
	Electronic Warehouse Receipts Program	177
	EWR Release Receipts Results	181
	EWR Request Receipts	178
	EWR Request Receipts Results	178
	EWR Search Receipts For Release	181
	EWR Search Receipts to Send to APSS	179
	EWR Select Receipts For Release 181	
	EWR Send Receipts to APSS179	
	EWR State and County	177
	EWR View Receipts	182
	USDA eAuthentication Login	177
PCA005	Price Support - Main Menu	180
PGA000	Price Support - Loan Deficiency Payment Making Menu	180
PGA09600	Price Support - Loan Deficiency Payments	180
PLA000	Price Support - Loan Making Menu	180
PLC09600	Price Support - Loan Making	180

.

## **Rice Requirements**

## **A** Quality Factors

The following table gives the quality factor standards for rice pledged for warehouse-stored loans.

Quality Factor	Requirement		Low Quality Rice
Grade	Must grade U	S. No. 5 or better	U.S. No. 6 or U.S.
	(Loan rate bas	sed on U.S. No. 2)	Sample Grade
Moisture	Cannot exceed 14.0 Percent		Over 14.0 Percent
	Exception:	The moisture percentage on the warehouse receipt may exceed 14.0 percent if the warehouse receipt is accompanied by a supplemental certificate that shows the moisture level and quantity after drying or blending.	If rice is not dried to acceptable moisture percent, adjust the quantity according to subparagraph C.

## **B** Special Grade Designations

Rice is eligible for loan at a reduced loan rate if any of the following special grade designations are present:

- parboiled
- smutty
- infested
- glutinous.

#### **Rice Requirements (Continued)**

#### C Adjustments for Farm-Stored Rice

The loan quantity for farm-stored rice may be reduced:

- at the producer's request for any reason
- by COC to reflect a quantity at 14.0 percent moisture, according to 8-LP, Exhibit 4, if both of the following apply:
  - the moisture is determined to be more than 14.0 percent
  - COC determines the producer has the facilities to dry the rice.

#### **D** Aromatic Rice

See paragraphs 57 and 125 for special storage and delivery requirements for aromatic rice.

--*

#### **Loan Rates and Discounts**

#### *--A Loan Values for 2008 Crop Whole Kernels and Broken Rice

The following table provides the loan values for 2008 crop whole kernels and broken rice.

Rough Rice Class	Whole Kernels (Cents Per Pound)	Broken Rice (Cents Per Pound)
Long Grain	10.00	6.67
Medium Grain/Short Grain	9.78	6.67

#### **B** Calculating Warehouse Loan Rates

Calculate the loan rate for warehouse-stored loans using the:

• whole kernel rice yield and total rice yield

**Note:** Obtain these yields from the warehouse receipt.

• loan value in subparagraph A.

#### C Example of a Loan Rate Calculation

- *--An example of a loan rate calculation for **2008** crop warehouse-stored rice with a 56/68 milling yield is as follows:
  - long grain whole kernel yield (.56) x loan value (\$10.00) = \$5.60
  - broken rice yield (.12) x loan value (\$6.67) = \$0.80
  - loan rate per 100 pounds is \$5.60 + \$0.80 = \$6.40--*
  - adjust for discounts according to subparagraph E.

#### *--D Farm-Stored Loan Rates for 2008 Crop

The following table provides the loan rates for **2008** crop farm-stored rice:

- per cwt.
- by class.

2008 Rice Farm-Stored Loan Rates by Class, Rough Basis			
	Long Grain	Medium Grain/Short Grain	
States		\$ per cwt.	
Arkansas	\$6.47	\$6.33	
California	6.46	6.54	
Louisiana	6.51	6.48	
Mississippi	6.57	6.50	
Missouri	6.38	6.50	
Texas	6.71	6.50	
All other States	6.50	6.50	

#### E 2007 and 2008 Crop Rice Grade Discounts

The following table provides the grade discounts for 2007 and 2008 crop rice.--*

Grade	Discount Per Cwt.
U.S. No. 2	0
U.S. No. 3	\$0.30
U.S. No. 4	\$0.60
U.S. No. 5	\$1.00
U.S. No. 6	\$2.00
Sample grade	\$5.50

#### *--F 2007 and 2008 Crop Smut Discount

The following table provides the smut discount for 2007 and 2008 crop rice.--*

Smut Damage Percent	Discount Per Cwt.
Trace	0
.1 - 1.0	\$0.05
1.1 - 2.0	\$0.10
2.1 - 3.0	\$0.15

**Note:** Rice that contains more than 3 percent smut qualifies as low quality rice. Low quality or smutty rice is eligible for a nonrecourse MAL at 20 percent of the loan rate.

*--Example: Arkansas rice loan \$6.47 per cwt. x . 20 = \$1.294 per cwt.--*

#### G Loan Values for 2007 Crop Whole Kernels and Broken Rice

The following table provides the loan values for 2007 crop whole kernels and broken rice.

Rough Rice Class	Whole Kernels (Cents Per Pound)	Broken Rice (Cents Per Pound)
Long Grain	10.12	6.81
*Medium Grain/Short Grain*	9.40	6.81

#### H Calculating Warehouse Loan Rates

Calculate the loan rate for warehouse-stored loans using the:

• whole kernel rice yield and total rice yield

**Note:** Obtain these yields from the warehouse receipt.

• loan value in subparagraph G.

#### I Example of a Loan Rate Calculation

An example of a loan rate calculation for **2007** crop warehouse-stored rice with a 56/68 milling yield is as follows:

- long grain whole kernel yield (.56) x loan value (\$10.12) = \$5.67
- broken rice yield (.12) x loan value (\$6.81) = \$0.82
- loan rate per 100 pounds is \$5.67 + \$0.82 = \$6.49
- adjust for discounts according to subparagraph K.

## *--J Farm-Stored Loan Rates for 2007 Crop

The following table provides the loan rates for **2007** crop farm-stored rice:

- per cwt.
- by class.

2007 Rice Farm-Stored Loan Rates by Class, Rough Basis			
	Long Grain	Medium Grain	Short Grain
States		\$ per cwt.	
Arkansas	\$6.45	\$5.92	\$6.28
California	6.59	6.26	6.28
Louisiana	6.89	5.92	6.28
Mississippi	6.73	5.92	6.28
Missouri	6.23	5.92	6.28
Texas	7.16	5.92	6.28
All other States	6.59	6.20	6.28

#### K 2007 Crop Rice Grade Discounts

The following table provides the grade discounts for 2007 crop rice.--*

Grade	Discount Per Cwt.
U.S. No. 2	0
U.S. No. 3	\$0.30
U.S. No. 4	\$0.60
U.S. No. 5	\$1.00
U.S. No. 6	\$2.00
Sample grade	\$5.50

## *--L 2007 Crop Smut Discount

The following table provides the smut discount for **2007** crop rice.--*

Smut Damage Percent	Discount Per Cwt.
Trace	0
.1 - 1.0	\$0.05
1.1 - 2.0	\$0.10
2.1 - 3.0	\$0.15

**Note:** Rice that contains more than 3 percent smut qualifies as low quality rice. * * * Low *--quality or smutty rice is eligible for a nonrecourse MAL at 20 percent of the loan rate.

**Example:** Rice loan \$6.59 per cwt. x .20 = \$1.31.--*