

Payment Limitations

To access the transmittal page click on the short reference.

For State and County Offices

SHORT REFERENCE

1-PL (Revision 1)

UNITED STATES DEPARTMENT OF AGRICULTURE Farm Service Agency Washington, DC 20250

UNITED STATES DEPARTMENT OF AGRICULTURE

Farm Service Agency Washington, DC 20250

Payment Limitations	
1-PL (Revision 1)	Amendment 50

U. Ciaja Taimm

Approved by: Acting Deputy Administrator, Farm Programs

Amendment Transmittal

A Reasons for Amendment

Subparagraph 52 D has been amended to clarify the supporting documentation requirements for corporations.

Subparagraph 233 C has been added to include the regulation for foreign persons.

Paragraph 333 has been amended to reflect the current policy and procedure for the required COC review of estates of duration of more than 2 years.

Paragraph 334 has been amended to update the case examples for estates.

Subparagraph 364 A has been amended to include the reference to 1-CM when using employer identification numbers for trusts.

Subparagraph 629 A has been amended for consistency with the regulation.

Paragraph 630 has been amended to:

- clarify AGI compliance certification requirements
- include an example of the revised 2008 CCC-526.

Note: As indicated, CCC-526 (10-15-03) is for the years 2003 through 2007; the CCC-526 (6-12-08) is for year 2008 only.

Subparagraph 706 D has been added to clarify end-of-year review reporting requirements.

Subparagraph 707 B has been amended to clarify State Office requirements for sending CCC-502EYR (Report PA-122R) to PECD.

8-4-08 Page 1

Amendment Transmittal (Continued)

A Reasons for Amendment (Continued)

Subparagraph 800 C has been amended to include that no further program payments or benefits are to be issued, either directly or indirectly, to any entry listed on the "Payments to Individuals Identified as Deceased" Report until:

- the required review has been completed
- it is determined that all eligibility requirements have been met.

A new paragraph 802 has been added to provide codes and identifiers for payments issued to individuals identified as deceased.

Paragraph 803 has been added to provide the information previously in paragraph 802.

Exhibit 15 has been amended to provide an example of the "Payments to Individuals Identified as Deceased" Report (RPT-I-00-CM-08-1).

Page Control Chart				
TC	Text	Exhibit		
13	2-55, 2-56	1, pages 1-4		
	3-1, 3-2	15, page 1		
	4-153 through 4-158			
	4-205, 4-206			
	6.5-5 through 6.5-10			
	6.5-10.5 through 6.5-10.8 (add)			
	7-181 through 7-184			
	7-185			
	8-1, 8-2			
	8-5 through 8-8			

Table of Contents

		Page No.
Part 1	Introduction	
1	Overview	
2 3	Sources of Authority	1-2
	Provisions	1-3
4	Related References	1-9
5-13	(Reserved)	
Part 2	General Provisions	
14	Overview	2-1
Section 1	l Program Applicability	
15	Overview	2-2
16	Applicable Programs	
17	Specific Rules for CRP	
18	Specific Rules for 2002 Peanut Direct and Counter-Cyclical Payments	2-11
18.5	(WithdrawnAmend. 22)	
19-21	(WithdrawnAmend. 32)	
22	Payment Limits	2-13
23-33	(Reserved)	
Section 2	2 General Administration	
34	Overview	2-31
35	Annual Notice to Producers	2-32
36	Public Information	2-35
37	Casual Advice	2-36
38-48	(Reserved)	

		Page No.
Part 2	General Provisions (Continued)	
Section 3	3 Producer Filing Requirements	
49	Overview	2-51
50 51	Filing Requirements	2-53
52	Documentation	2-55
52.5	FLP Participants	2-57
53	(WithdrawnAmend. 34)	
54	(WithdrawnAmend. 31)	
55	General Forms Requirements	2-63
56-68	(Reserved)	
Section 4	General Application Rules	
69	Overview	2-81
70	Custom Farming	2-82
71	Scheme or Device	2-83
72	Joint and Several Liability	2-86
73	(WithdrawnAmend. 34)	
74	Status Date	2-89
75	Two or More Rules Apply	2-92
76-88	(Reserved)	

Part 2	General Provisions (Continued)	
Section 5	Farming Operations	
89	Overview	2-111
90	Determining Farming Operations	2-112
91	Interest in a Farming Operation	2-116
92	Total Value of a Farming Operation	2-118
93	Determining Substantive and Nonsubstantive Change	2-125
94	Substantive Change Rule for Individuals	2-128
95	Substantive Change Rule for Joint Operations	2-130
96	Substantive Change Rule for Entities	2-136
97	Two or More Rules Apply	2-139
98-108	3 (Reserved)	
Section 6	"Person" Determinations	
109	Overview	2-151
110	Defining "Person"	2-152
111	Two or More Rules Apply	2-153
112	Combined Individuals or Entities	2-154
113	Assumed Name Operations and IRA's	2-155
114	Resolving "Persons"	2-156
115-12	28 (Reserved)	

Page No.

		Page No.
Part 2	General Provisions (Continued)	
Section 7	"Actively Engaged" Determinations	
129	Overview	2-171
Subse	ction 1 "Actively Engaged" Considerations	
130	Overview	2-172
131	General Considerations	2-173
132	Landowner Exemption	2-177
133	Landlord	2-178.5
134	Percent of Cropland Factor	2-181
135-14	•	
Subse	ction 2 Specific Rules for Contributions	
149	Overview	2-201
150	Significant Contribution of Capital, Equipment, and Land	2-202
151	Specific Rules for Capital	2-203
152	Specific Rules for Equipment	2-205
153	Specific Rules for Land	2-208
154	Significant Contribution of Active Personal Labor or Management	2-211
155	Specific Rules for Active Personal Labor or Management	2-212
156	Inputs for Commensurate Contributions	2-213
157	Determining Commensurate Contributions	2-215
158	Blended Shares	2-218
159	Determining Contributions "At Risk"	2-220
160-17	70 (Reserved)	
Section 8	Cash-Rent Tenant	
171	Overview	2-237
172	Cash-Rent Tenant Rule	2-238
173	Cash-Rent Tenant Example	2-240
174-18	•	0

		Page No.
Part 2	General Provisions (Continued)	
Section 9	Permitted Entities	
181	Overview	2-251
Subse	ection 1 (WithdrawnAmend. 38)	
182-1 186-1		
Subse	ection 2 Entity Notification Requirements	
197	Overview	2-271
198	Entity Responsibilities	2-272
199	Notification Exceptions	2-273
200	Required Information	2-275
201	Completing CCC-501A, Member's Information	2-276
202	Results of Nondisclosure	2-281
203-2	13 (Reserved)	
Subse	ection 3 Permitted Entity Designations	
214	Overview	2-291
215	General Permitted Entity Requirements	2-292
216	Designation of Embedded Entities	2-295
217	Designations Involving Combined Individuals or Entities	2-301
218	Completing CCC-501B, Designation of "Permitted Entities"	2-306
219	Notification of Reduced Payments	2-311
220	Results of Nondesignation	2-314
221	(WithdrawnAmend. 34)	
222-2		

		Page No.
Part 3	Foreign Person Provisions	
233	Overview	3-1
234	Applicability of Foreign Person Rule	3-2
235	Foreign Individual Identification	3-4
236	Foreign Entity Identification	3-6
237	Foreign Person Payment Eligibility	3-8
238	Requesting Benefits for Nonforeign Shares	3-9
239	Notification Examples - Foreign Person Rule	3-12
240-2		
Part 4	Determinations for Farming Operations	
251	Overview	4-1
Section 1	General Determinations	
252	Overview	4-2
253	Husband and Wife	4-3
253.5	Examples of Determinations for Husband and Wife	4-8
254	Minor Child	4-12.6
255	Native Americans	4-14
256	States, Political Subdivisions, and Agencies	4-15
257	Farm Credit Banks and Agricultural Credit Associations	4-20
258	Clubs, Societies, Fraternal, and Religious Organizations	4-25
259-2		

		Page No.
Part 4	Determinations for Farming Operations (Continued)	
Section	2 Individuals	
271	Overview	4-41
272	"Person" Determinations - Individuals	4-42
273	"Actively Engaged" Determinations - Individuals	4-43
274	Sharecropper	
275	Incapacitated Individual	4-45
276	Case Examples - Individuals	4-47
277	Completing CCC-502A, Farm Operating Plan for Payment Eligibility	
	Review for an Individual	4-49
278	Completing CCC-502EZ, Farm Operating Plan for Payment Eligibility	
	Review for an Individual	4-59
279-2	(Reserved)	
Section	3 Joint Operations	
291	Overview	4-75
292	Defining Joint Operation	
293	"Person" Determinations - Joint Operations	
294	"Actively Engaged" Determinations - Joint Operations	
295	Family Member	
296	Case Examples - Joint Operations	4-85
297	Completing CCC-502B, Farm Operating Plan for Payment Eligibility	
	Review for a Joint Venture or General Partnership	4-87
298-3	310 (Reserved)	

		Page No.
Part 4	Determinations for Farming Operations (Continued)	
Section	4 Corporations, Limited Partnerships, Limited Liability Companies, Associations, and Similar Entities	
311	Overview	4-111
312	(WithdrawnAmend. 23)	
313	"Person" Determinations - Corporations, Limited Partnerships, Limited	
	Liability Companies, and Other Similar Entities	4-112
314	"Actively Engaged" Determinations - Corporations, Limited Partnerships,	
215	Limited Liability Companies, and Other Similar Entities	4-117
315	Case Examples - Corporations, Limited Partnerships, Limited Liability	4 4 4 0
21.6	Companies, and Other Similar Entities	4-119
316	Completing CCC-502C, Farm Operating Plan for Payment Eligibility Review	4 100
015	for Corporations, Limited Partnerships or Other Similar Entities	4-123
317	(WithdrawnAmend. 4)	
318-3	330 (Reserved)	
Section	5 Estates	
331	Overview	4-151
332	"Person" Determinations - Estates	4-152
333	"Actively Engaged" Determinations - Estates	4-154
334	Case Examples - Estates	4-156
335	Completing CCC-502D, Farm Operating Plan for Payment Eligibility	
	Review for an Estate or Trust	4-159
336-3	360 (Reserved)	
Section	6 Trusts	
361	Overview	4-201
362	Revocable and Irrevocable Trusts	4-201
363	"Person" Determinations - Trusts	4-202
364	"Actively Engaged" Determinations - Trusts	4-205
365	Case Examples - Trusts	4-206
366	Required Forms - Trusts	4-210
	Required Forms Trusts	. 210
20. 2		

		Page No.
Part 5	Handling Determinations	
391	Overview	5-1
Section 1	COC Responsibilities	
392	Overview	5-3
393	COC Determinations	5-4
394	Completing CCC-503A	5-6
395	COC Requirements to Make a Timely Determination	5-7
396	Redelegating Authority	5-9
397	Meritorious Relief	5-10
398	Incorrect Determinations	5-10
399-41	0 (Reserved)	
Section 2	County Office Responsibilities	
411	Overview	5-25
Subsec	ction 1 Multiple State and County Producers	
412	Overview	5-26
413	Responsibilities of County Office Receiving CCC-502	5-27
414	Control County Responsibilities	5-28
415	Interaction Between Counties	5-29
416	Producers With Multiple State Interests	5-31
417-42	(WithdrawnAmend. 25)	
422, 42	23 (Reserved)	
Subsec	ction 2 State Office Determinations	
424	Overview	5-41
425	Required State Office Determinations	5-42
_	27 (WithdrawnAmend. 40)	<u>-</u>
,	(Reserved)	

Part 5 Handling Determinations (Continued)

Section 2 County Office Responsibilities (Continued)

Subsection 3 Payment Limitation Review Register

v	
433 Overview	5-55
434 Annual File Edit of Payment Limitation Review Register	5-56
435 Accessing Automated Payment Limitation Review Register	5-57
436 Payment Limitation Review Register Field Codes	5-58.6
437 Recording First Time Determinations	5-61
438 Revising Payment Limitation Review Register for a New CCC-502	
That Replaces Previous CCC-502	5-63
439 (WithdrawnAmend. 33)	
440-447 (Reserved)	
Subsection 4 Reports	
448 Overview	5-75
449 Pending COC Payment Limitation Review Report	5-76
450 Printing Payment Limitation Review Register	5-78
451-461 (Reserved)	
Subsection 5 Notifying Producers of Determinations	
462 Overview	5-91
463 Notifying Producers of Determinations	5-92
464 Payment Eligibility and Payment Limitation Determinations	5-93
465 Reduced Payments Determinations	5-94
466 Default Determination	5-95
467 Proper Determination	5-96
468 Notification Letters	5-98
469 Shell Documents for Notification Letters	5-102
470-480 (Reserved)	
Subsection 6 Filing	
481 Overview	5-121
482 Filing Payment Limitation Documentation	5-122
483-493 (Reserved)	-

		Page No.
Part 5	Handling Determinations (Continued)	
Section 3	(Reserved)	
494-5	13 (Reserved)	
Section 4	DD Responsibilities	
514	Overview	5-165
515	Monitoring COC Determinations	5-167
516	Corrective Action	5-168.5
517	DD Disagreement With COC Determination	5-169
518-52		
Section 5	STC Responsibilities	
529	Overview	5-185
530	STC Responsibilities	5-186
531	State Office Specialist Responsibilities	5-189
532-54	(Reserved)	
Section 6	Washington Responsibilities	
548	Overview	5-211
549	General Responsibilities	5-212
550-50	61 (Reserved)	
Part 6	(WithdrawnAmend. 31)	
Section 1	(WithdrawnAmend. 31)	
562-50	68 (WithdrawnAmend. 31)	
569	(WithdrawnAmend. 27)	
570-58	(Reserved)	
Section 2	(WithdrawnAmend. 31)	
581-59	93 (WithdrawnAmend. 31)	
594-60	04 (Reserved)	

Page N	٧o
--------	----

Part 6		(WithdrawnAmend. 31) (Continued)	
Sec	ction 3	(WithdrawnAmend. 31)	
	605-61 611-62	,	
Sec	ction 4	(WithdrawnAmend. 31)	
	623-62	25 (WithdrawnAmend. 31)	
Part 6	.5	AGI	
	626	Overview	6.5-1
	627	Average AGI Limitation	6.5-2
	628	Applicability of Average AGI Limitation	6.5-3
	629	AGI Definitions and Determinations	6.5-5
	630	Certification of Average AGI	6.5-7
	631	Rules for Special Cases	6.5-11
	632	Determination of AGI and Average AGI	6.5-13
	633	Selecting Cases for Review	6.5-17
	634	Commensurate Reduction	6.5-19
	635	Average AGI and NRCS Program	6.5-20
		5	

636-649 (Reserved)

		Page No.
Part 7	End-of-Year Reviews	
650	Overview	7-1
Section	1 Selection and Notification	
651	Overview	7-2
652	Selection Process	7-3
653	Producer Notification	7-5
654-6	(Reserved)	
Section	2 Documentation	
661	Overview	7-31
662	Required Documentation	7-33
663	Failure to Provide Documentation	7-37
664-6	(Reserved)	
Section	3 Conducting Reviews	
671	Overview	7-55
672	Responsibilities	
673-6	(Reserved)	
677	Checklist of Documents Received	7-69
678	End-of-Year Review Checklist	
679	Worksheet 1 Capital Contribution	7-81

			Page No.
Part 7		End-of-Year Reviews (Continued)	
Secti	ion 3	Conducting Reviews (Continued)	
6	80	Worksheet 2, Equipment Contribution	7-87
6	81	Worksheet 3, Land Contribution	7-93
6	81.5	Worksheet 3.5, Cash-Rent Tenant	7-101
6	82	Worksheet 4, Combination of Capital, Equipment, and Land Contributions	7-103
6	83	Worksheet 5, Active Personal Labor Contribution	7-107
6	84	Worksheet 6, Active Personal Management Contribution	7-113
6	85	Worksheet 7, Combination of Active Personal Labor and Active Personal	
		Management Contributions	7-119
6	86	Worksheet 8, Substantive Change	7-123
6	87	Worksheet 9, "Persons" and Other Determinations	7-129
6	88	Worksheet 10, AGI Compliance	7-131
6	89	Worksheet 11, Additional Space for Notes	7-132
6	90-69	7 (Reserved)	
6	98	Worksheet 20, Summary of Findings	7-161
6	99-70	4 (Reserved)	
Secti	ion 4	Reports	
7	05	Overview	7-181
		County Office End-of-Year Payment Limitation Review Report (PA-122R)	7-182
	07	State Office End-of-Year Payment Limitation Review Report (PA-122R)	7-185
	08-79	· · · · · · · · · · · · · · · · · · ·	
Part 8		Producers Identified as Deceased	
8	00	Payments to Individuals Identified as Deceased Report (RPT-I-00-CM-08-1)	8-1
8	01	Instructions for Required Reviewing and Correcting Records	8-3
8	02	Codes and Identifiers	8-6
8	03	Review Results and Follow-up Actions	8-8
Exhi	bits		
1		Reports, Forms, Abbreviations, and Redelegations of Authority	
2	,	Definitions of Terms Used in This Handbook	
3		Menu and Screen Index	
4		(Reserved)	
5		Program Payment Limitations	
6		Example of FSA-229, Application for Trade Adjustment Assistance (TAA) for	Individual
		Producers	
		(Reserved)	
		IRS Tax Return Forms	
		(Reserved)	
1	5	Reviewing Payments to Individuals Identified as Deceased Report (RPT-I-00-C	(M-08-1)

Part 1 Introduction

1 Overview

A Handbook Purpose

This handbook provides instructions and uniform methods for State and County Offices to determine:

- "persons" for payment limitation purposes
- payment eligibility for each producer.

The provisions of this handbook apply to various programs operated by State and County Offices.

* * *

2 Sources of Authority

A

Statutory Reference

Authority for the administration of the payment limitation and payment eligibility *--provisions is provided by Sections 1001, 1001A, 1001B, 1001C, and 1001D--* of the Food Security Act of 1985, as amended.

B Regulatory Reference

Authority for the administration of the payment limitation and payment eligibility provisions is provided by 7 CFR Part 1400. References from CFR applicable to each paragraph will be provided and updated through amendments.

A Introduction

Since established in 1970, the payment limitation provisions have been expanded to:

- apply to more programs
- include provisions for payment eligibility based on whether a producer is "actively engaged in farming" and the number of permitted entities through which the producer is receiving benefits.

Because County Offices are asked questions about the background of the payment limitation provisions, information on the legislative history of the payment limitation and payment eligibility provisions is provided in subparagraphs B through K.

B Agricultural Act of 1970

The Agricultural Act of 1970:

- established the first payment limitation provisions
- provided that the amount of payments that a person could be entitled to receive under each of the annual programs for the 1971, 1972, or 1973 crop shall not exceed \$55,000
- required the Secretary to reduce the amount of set-aside acreage required on farms when the total amount of payments that would have been earned would be reduced by the payment limitation
- required the Secretary to issue regulations defining the term "person"
- provided that payment limitation would not apply to lands owned by States, political subdivision, or agencies thereof so long as such lands are farmed primarily in the direct furtherance of a public function.

\mathbf{C}

7 CFR Part 795

7 CFR Part 795 provided:

- the definition of the term "person"
- the provisions for determining whether multiple individuals or other entities constitute 1 or separate persons
- the provisions for changes in farming operations
- the provisions for determining whether an agreement is a share lease or a cash lease
- the custom farming rules
- provisions for scheme or device
- computation of reduction in set-aside acreage because of the limitation.

D Agriculture and Consumer Protection Act of 1973

The Agricultural and Consumer Protection Act of 1973 extended and amended the Agricultural Act of 1970, as it relates to payment limitation, to provide that:

- the amount of payments that a person could be entitled to receive under each of the annual programs for the 1974 through 1977 crops shall not exceed \$20,000
- the rules for determining whether corporations and their stockholders may be considered as separate shall be based on ownership of more than 50 percent of the stock of the corporation.

E Food and Agriculture Act of 1977

The Food and Agricultural Act of 1977 extended and amended the payment limitation provisions to require that the amount of payments that a person could be entitled to receive under:

- the 1978 wheat, feed grains, and upland cotton programs shall not exceed \$40,000
- the 1978 rice programs shall not exceed \$52,250
- the 1979 wheat, feed grains, and upland cotton programs shall not exceed \$45,000
- the 1979 rice program shall not exceed \$50,000
- the 1980 and 1981 wheat, feed grains, upland cotton, and rice programs shall not exceed \$50,000.

F Agriculture and Food Act of 1981

The Agricultural and Food Act of 1981 extended and amended the payment limitation provisions to require that:

- the amount of payments that a person could be entitled to receive under the 1982 through 1985 wheat, feed grains, upland cotton, and rice programs shall not exceed \$50,000
- the total amount of disaster payments that a person shall be entitled to receive for wheat, feed grains, upland cotton, and rice shall not exceed \$100,000 for each of the 1982 through 1985 crops.

G Food Security Act of 1985

The Food Security Act of 1985:

- extended and amended the payment limitation provisions
- required that the term "payments" not include the following:
 - marketing loans
 - loan deficiency payments
 - NL ("Findley") payments.

H Omnibus Budget Reconciliation Act of 1987

The Omnibus Budget Reconciliation Act of 1987 amended the Food Security Act of 1985 to:

- define the term "person"
- provide that a State, political subdivision, and agencies thereof are considered 1 "person"
- provide that a husband and wife may be separate "persons" if the husband and wife can show that each spouse brought separate farming operations into the marriage and have maintained separate farming operations throughout the marriage
- include "cash-rent tenant" provisions that combined the cash-rent tenant with the landowner in certain situations
- require that producers be "actively engaged in farming"
- limit payment to foreign persons
- limit the creation of entities to qualify as separate persons for payments.

I Disaster Assistance Act of 1988

The Disaster Assistance Act of 1988 established payment limitation provisions for LFP.

J Pub. L. 99-198

Pub. L. 99-198, dated November 13, 1989, amended the cash-rent tenant provisions of the Food Security Act of 1985:

- for 1989, to provide relief in cases where the cash-rent tenant provisions had been violated and the landowner did not consent to or knowingly participate in the cash-rent tenant's failure to meet the cash-rent tenant provisions
- for 1990, to no longer require that the landowner and cash-rent tenant be combined.

Note: Instead, the cash-rent tenant is determined ineligible for payment if the cash-rent tenant provisions are not met.

K
The Food,
Agriculture,
Conservation, and
Trade Act of 1990

The Food, Agricultural, Conservation, and Trade Act of 1990 extended and amended the provisions of the Omnibus Budget Reconciliation Act of 1987 to provide:

- a total \$75,000 limitation on "Findley" payments, marketing loan gains, and loan deficiency payments, excluding honey
- a \$200,000 limitation on honey marketing loan gains and honey loan deficiency payments
- a \$200,000 limitation on honey loan forfeiture
- separate limitations for wool and mohair payments of:
 - \$200,000 for the 1991 marketing year
 - \$175,000 for the 1992 marketing year
 - \$150,000 for the 1993 marketing year
 - \$125,000 for the 1994 and subsequent marketing years
- the Secretary discretionary authority to implement a rule allowing husbands and wives to be considered separate "persons" if certain requirements are met
- greater scrutiny of irrevocable trusts
- initial determinations be made by State Offices for farm operations consisting of 6 or more persons.

L The Federal Agriculture Improvement and Reform Act of 1996

The Federal Agriculture Improvement and Reform Act of 1996 amended the provisions of the Food Security Act of 1985 to:

- provide a \$40,000 limitation per FY on the total of SL payments made to a person under 1 or more production flexibility contracts
- provide a \$50,000 limitation on the total of NL payments made to a person under 1 or more production flexibility contracts (this limitation applies to the 7-year life of the contract)
- provide a \$75,000 limitation on the amount of marketing loan gains and loan deficiency payments a person may receive
- apply the payment limitation and payment eligibility requirements and restrictions of the 1985 Act to payments made under a production flexibility contract, marketing loan gains, and loan deficiency payments.

*--M The Farm Security and Rural Investment Act of 2002

The Farm Security and Rural Investment Act of 2002 amended the provisions of the Food Security Act of 1985 to provide a:

• \$40,000 limitation per crop year on the total direct payments made to a person under 1 or more DCP contracts on covered commodities

Note: This does not include peanuts.

- separate \$40,000 limitation per crop year on the total direct payments for peanuts made to a person under 1 or more DCP contracts
- \$65,000 limitation per crop year on the total counter-cyclical payments made to a person under 1 or more DCP contracts on covered commodities
- separate \$65,000 limitation per crop year on the total counter-cyclical payments for peanuts made to a person under 1 or more DCP contracts--*

*--M

The Farm Security and Rural Investment Act of 2002 (Continued) • \$75,000 limitation per crop year on the amount of marketing loan gains and LDP's a person may receive on loan commodities

Note: This does not include peanuts, wool, mohair, and honey.

- separate \$75,000 limitation per crop year on the amount of marketing loan gains and LDP's a person may receive on peanuts, wool, mohair, and honey
- \$2.5 million average adjusted gross income limitation as an eligibility requirement for an individual and entity to receive any benefits listed above and benefits from all conservation programs administered by USDA.--*

4 Related References

A Related FSA Handbooks

FSA handbooks related to payment eligibility and payment limitations include:

- •*--9-AO for audits and investigations
- 16-AO for State and County organization and administration--*
- 1-APP for appeals
- •*--1-AS for directives management
- 25-AS for record operations--*
- 1-CM for common management and operating procedures
- •*--3-CM for farm, tract, and crop data--*
- 5-CM for "person" determinations subject to 7 CFR Part 795
- •*--8-CM for common land unit--*
- 7-CN * * * for cotton price support payments
- •*--1-COR for quality control
- 2-CP for acreage compliance determinations
- 7-CP for finality rule and equitable relief--*
- 1-CRP for CRP
- 2-CRP for CRP
- •*--4-DAP (Rev. 1) for livestock assistance programs
- 5-DAP crop disaster assistance for 2001-02
- 5-DAP (Rev. 1) crop disaster assistance for 2003-04--*
- 1-DCP for direct and counter-cyclical payments
- •*--2-DCP for direct and counter-cyclical payments
- 1-ECP for ECP--*
- 58-FI for claims and withholdings
- •*--3-LD for DIPP
- 10-LD for lamb meat adjustment assistance program
- 11-LD for milk income loss contract programs
- 2-LP Grains and Oilseeds for grain and oil seeds price support programs
- 2-LP Peanuts for peanut price support programs
- 2-LP Rice for rice price support programs
- 2-LP Honey for honey price support programs--*
- 6-LP for commodity price support loans
- •*--8-LP for marketing assistance price support programs
- 1-NAP for noninsured crop disaster assistance--*
- 2-PL for subsidiary files
- •*--3-PL for web-based subsidiary files
- 1-SP for special programs and TAA
- 1-TAP for TAA.--*

5-13 (Reserved)

Part 2 General Provisions

14 Overview

A Introduction

This part includes rules, provisions, and determinations with general application.

B In This Part

The following sections are included in this part.

Section	Title	Page
1	Program Applicability	2-2
2	General Administration	2-31
3	Producer Filing Requirements	2-51
4	General Application Rules	2-81
5	Farming Operations	2-111
6	"Person" Determinations	2-151
7	"Actively Engaged" Determinations	2-171
8	Cash-Rent Tenant	2-237
9	Permitted Entities	2-251

Section 1 Program Applicability

15 Overview

A Introduction

This section provides details on the:

- programs for which the provisions in this handbook apply
- payment limit amount for each applicable program.

* * *

16 Applicable Programs

A Introduction

The payment limitation and payment eligibility provisions in this handbook apply to multiple programs. This paragraph includes the current programs that are affected by the payment limitation and payment eligibility provisions.

16 Applicable Programs (Continued)

B General Applicability

[7 CFR 1400.1 (a) and (b)] This table provides the rules in this handbook that apply to USDA-administered programs.

*__

	Applicable Rules						
Program or Payment	Person	Actively Engaged in Farming	Cash-Rent Tenant	Permitted Entity	Foreign Person	AGI	Gross Income/ Revenue
DCP Payment	• rerson	Farming	1 enant	Entity	• rerson	AGI •	Kevenue
Price Support		•		•		•	
LDP's	•	•	•	•	•	•	
Loans					•		
MLG's	•	•	•	•	•	•	
Conservation		•		J			
CRP	•	•	•	•	•	•	
CSP						•	
ECP	•					_	
EQIP	_					•	
GRP						•	
Crop Disaster						•	
DAP (2001-02)	•						
DAP (2003-04)	•					•	<u> </u>
NAP						•	-
TAP	•						•
Livestock	•						
AILFP							
LAP	•						•
Section 32 Disaster Pro	=						<u> </u>
Catfish Grant							
Citrus	•						
FIP	•					•	
Fruit and Vegetables						•	
HIP	•					•	
Hurricane TAP	•					•	
LCP	•						
LCP	•					•	
						•	
LIP II	•					•	
Nursery Crops	•					•	
TIP	•					•	
Tropical Fruit	•					•	
Other							
AMA	•					•	
TAA	•					•	

^{1/} Payments are limited by attributing payments to individuals and entities based on their share in the payment recipient.

Note: Foreign persons are ineligible for payment under certain programs. These programs state "see definition of <u>foreign person</u> provided 1-PL, Part 3". However, the "foreign person rule" as provided in Part 3 **only** applies to the programs or payments listed in this table.--*

16 Applicable Programs (Continued)

C Programs Not Requiring Determination of "Actively Engaged"

[7 CFR 1400.1 (b) and 1400.6] If a program requires a determination of "persons" but not a determination of "actively engaged in farming", * * * the following is also required to be eligible for payments or benefits:

- the claimed share of the profits or losses of the farming operation must be commensurate with the contributions to the farming operation
- contributions at risk.

D Specific Rules for Marketing Assistance Loans

[7 CFR 1400.1 (a) (2)] Regular marketing assistance loans are denied if the producer does not meet the foreign person requirements in Part 3.

Marketing loan gains and LDP's are subject to all the provisions of this handbook.

17 Specific Rules for CRP

A Applicability

The provisions in this handbook apply to participants with CRP contracts initially approved after July 31, 1988.

Note: Individuals and entities with CRP contracts that are not subject to the provisions of this handbook are subject to the "person" rules in 5-CM.

B Option to Select Use of These Rules

The producer may choose to have the CRP contract governed by the provisions of this handbook if the CRP contract was approved before August 1, 1988. For this conversion to be effective, the farm operator must provide COC with a written statement from each producer on the CRP contract, agreeing that:

- payment limitation determinations for the CRP contract will be subject *--to the rules in 7 CFR Part 1400--*
- the conversion is irrevocable.

C Rules When Producers Convert to 1-PL Provisions

When CRP participants choose to convert to the provisions of this handbook, instead of using the provisions of 5-CM:

- the date of the conversion request shall be considered as the effective date of the conversion
- the conversion shall be effective for FY in which the effective date of the conversion occurs

17 Specific Rules for CRP (Continued)

C Rules When Producers Convert to 1-PL Provisions (Continued)

• the payment limitation determinations for CRP participants shall be based on the crop year corresponding with FY for which the conversion is effective

Example: For a conversion that was effective September 30, 1990:

- make payment limitation determinations according to this handbook before the 1990 payment is issued
- the status date for the determination was April 13, 1990.
- applicable payment limitation forms and related data for converted contracts must be filed by the later of the following:
 - the applicable date for filing in this handbook
 - within 15 calendar days of the date of conversion.

D Status Date

See paragraph 74 to determine the status date applicable to an initial contract or succession-in-interest contract.

If there has been a revision or violation of CRP-1 that requires the producer to file a new or updated CCC-502 ***, the applicable status date shall be the date the revision or violation occurred if an earlier status date is not applicable to the producer according to paragraph 74.

17 Specific Rules for CRP (Continued)

E Inheritance Provision

A producer who becomes the owner of land enrolled in CRP by way of inheritance and succeeds to the CRP contract may receive payments for that contract without regard to the amount of payments received under any other contract executed before the inheritance.

Note: This provision also applies to an ownership interest in an entity received by way of inheritance if the entity was the owner of the land enrolled in CRP.

F Inheritance Provision, Example 1

Situation: Individual Y receives \$50,000 in annual payments from CRP contracts. Individual Z, the sole heir of Individual Y, also receives \$50,000 in annual payments from CRP contracts. Individual Y dies and Individual Z inherits Individual Y's land and becomes successor-in-interest to Individual Y's CRP contract.

Determination: Because the land transfer occurred by inheritance, Individual Z may receive \$50,000 in annual payments from the contracts previously in the name of Individual Y as well as the \$50,000 from the contracts executed by Individual Z before the inheritance.

Note: If the inheritance occurred before November 28, 1990, Individual Z could receive the \$50,000 in annual payments from the contracts previously in the name of Individual Y for 1991 and subsequent years. Individual Z may not retroactively receive annual payments for years before implementation of the 1990 Act.

G Inheritance Provision, Example 2

Situation: Individual Q indirectly receives CRP payments through Corporations R, S, and T. Individual A, an old friend of Individual Q, wills a 500-acre farm that had land enrolled in CRP to Individual Q. Individual Q becomes successor-in-interest to Individual A's CRP contract.

Determination: Because the land transfer occurred by inheritance, Individual Q may receive the amount of CRP annual payment to which Individual A was entitled without regard to permitted entities.

17 Specific Rules for CRP (Continued)

H Inheritance Provision, Example 3

Situation: Son B receives \$40,000 in CRP annual payments. Father D receives \$15,000 in CRP annual payments. Father D transfers the land enrolled in CRP to Son B. Son B becomes successor-in-interest to Father D's CRP contract.

Determination: Son B may only receive an additional \$10,000 in CRP annual payments. Because the land transfer did not occur by inheritance, Father D did not die, the limitation is applicable.

I Inheritance Provision, Example 4

Situation: Individual K receives \$30,000 in CRP annual payments. Individual L receives \$50,000 in CRP annual payments. Individual L dies. Individual K inherits the land from Individual L and becomes successor-in-interest to Individual L's CRP contract. Individual K bids additional land into CRP following the transfer of land by inheritance.

Determination: In this situation, Individual K may not receive CRP annual payments exceeding \$80,000. Although Individual K may receive the \$50,000 from the land that was inherited from Individual L, Individual K may not receive additional CRP annual payments in excess of the limitation from contracts executed after the inheritance unless such payments are also received because of a land transfer by inheritance.

J Husbands and Wives

A determination of separate "persons" made according to paragraph 253 shall not increase the value of an existing CRP-1.

*--K Adjusted Gross Income

The \$2.5 million adjusted gross income limitation provisions do not apply to CRP contracts that were effective before October 1, 2002.--*

*--18 Specific Rules for 2002 Peanut Direct and Counter-Cyclical Payments

A 2002 Peanut DCP

For 2002 peanut DCP payment purposes only, determinations made according to this handbook for historic peanut producers who were:

- producers in 2002, will be based on the producer's 2002 farming operation
- not producers in 2002, will be based on the producer's last year in farming during the 1998 through 2001 crop years.--*

* * *

18.5 (Withdrawn--Amend. 22)

19-21 (Withdrawn--Amend. **32**)

22 Payment Limits

A Introduction

This paragraph provides the current dollar amounts of payment limitation for each applicable program.

B Payment Limits

[7 CFR 1400.1] This table contains the applicable limitation for programs that are subject to provisions of this handbook.

Payment		Limi	tation	(In Do	llars)	
Type	2002	2003	2004	2005	2006	2007
direct payments on covered commodities except peanuts		•	40,	000	,	•
direct payments on peanuts			40,	000		
counter-cyclical payments on covered commodities except peanuts			65,	000		
counter-cyclical payments on peanuts			65,	000		
Total of the following for all loan commodities except wool, peanuts,			75,	000		
mohair, and honey:						
gains from marketing loans						
• LDP's						
CRP annual rental payment			50,	000		
Total of:			75,	000		
• wool						
• peanuts						
mohair						
honey						
AMA			50,	000		
EQIP cost-share			450	,000		
Note: Applies to an individual and entity in aggregate for all contracts						
for FY 2002 through 2007, regardless of the number of contracts.						
NAP			100	,000		
*TAA				00 <u>1</u> /		
TAP			75,0	00 <u>2</u> /		

- 1/1 TAA payments and counter-cyclical payments for the same year are limited to a combined total of:
 - \$65,000 if counter-cyclical payments are received for covered commodities or peanuts, but not both
 - \$130,000 if counter-cyclical payments are received for both covered commodities and peanuts.

2/ For 2004 through 2007.--*

Note: See Exhibit 5 for additional information on specific payment limitations.

23-33 (Reserved)

Section 2 General Administration

34 Overview

A Introduction

This section provides details on general payment limitation administration.

B In This Section

The following paragraphs are included in this section.

Paragraph	Title	Page
35	Annual Notice to Producers	2-32
36	Public Information	2-35
37	Casual Advice	2-36

A When to Provide Information

Annually advise all producers of the payment limitation and payment eligibility requirements in this paragraph. Use a newsletter and all other practical means available.

Note: It may be appropriate to provide this information more than once during a calendar year if there is more than 1 program operating in the county for which these rules apply.

B What Information to Provide

Notify producers of the following:

- •*--payments and benefits under certain programs are subject to some or all of the following:
 - payment limitation

Note: Notify producers of the payment limitation amounts for the applicable programs.

- "actively engaged in farming" requirements
- cash-rent tenant rule
- permitted entity restrictions
- foreign person rule
- average adjusted gross income limitation
- no program benefits subject to limitation will be provided until:
 - all required forms for the specific situation are provided
 - necessary payment limitation and payment eligibility determinations are made
- payment limitation and payment eligibility determinations may be initiated by COC or requested by the producer
- a farm operating plan is not required to be filed annually if the farming operation continues to be conducted as reflected on the farm operating plan and supporting documents are on file in the County Office. However, if any changes occur that could affect a "person," "actively engaged in farming," "cash-rent tenant," "foreign person," or "average adjusted gross income" determination, producers must timely notify the County Office by filing revised farm operating plans and/or supporting documentation, as applicable. Failure to do so may adversely affect payment eligibility.--*

35 Annual Notice to Producers (Continued)

B What Information to Provide (Continued)

- there are statutory provisions that require entities earning program benefits that are subject to limitation to:
 - provide the names, addresses, and ID numbers of the entities' members to COC
 - inform the entities' members of the requirements for designating "permitted entities"
- •*--all CCC-501's, CCC-502's, and CCC-526's submitted by producers are subject to--* spot check through the end-of-year review process

Note: Explain what information the producer must provide to COC.

- spouses may be considered separate "persons" for payment limitation purposes if this determination is requested and the applicable requirements are met
- a determination of not "actively engaged in farming" results in the producer being ineligible for any payment or benefit requiring a determination of "actively engaged in farming"
- •*--noncompliance with the adjusted gross income provisions, either by exceeding the \$2.5 million limitation or by failure to submit the applicable certification statement, will result in the determination of ineligibility for all program benefits subject to the adjusted gross income provisions; program benefits shall be reduced in an amount that is commensurate with the direct and indirect interest held by an ineligible individual or entity in any entity, general partnership, or joint operation that receives benefits subject to the average adjusted gross income limitation.--*

36 Public Information

A Providing Information to the Public

Provide the following to any producer who requests such information:

- copy of this handbook according to 12-DS
- any other program provisions pertaining to payment limitations, payment eligibility, or "person" determinations.

Note: State Offices are encouraged to keep handbook copies on hand for this purpose.

37 Casual Advice

A Rule

Casual advice shall not be given on:

- possible determinations
- how to set up a farming operation to obtain additional payments.

38-48 (**Reserved**)

Section 3 Producer Filing Requirements

49 Overview

A Introduction

This section provides requirements for filing CCC-502's for applicable programs.

B In This Section

The following paragraphs are included in this section.

Paragraph	Title	Page
50	Filing Requirements	2-53
51	WithdrawnAmend. 5	
52	Documentation	2-55
53	WithdrawnAmend. 34	
54	WithdrawnAmend. 31	
55	General Forms' Requirements	2-63
56-68	Reserved	

50 Filing Requirements

A Initial CCC-502 Filing Requirements

[7 CFR 1400.2 (e)] There is no specific deadline for filing CCC-502, CCC-526, and related forms unless otherwise provided in specific program procedure. However, before a producer can be considered eligible for benefits subject to the provisions of this handbook, the producer must have filed the appropriate forms and documentation, and determinations must have been made according to Part 5.

B If 1 or More Producers Fail to File

[7 CFR 1400.2 (e)] If 1 or more producers on a contract or application for benefits fail to file the applicable CCC-502, CCC-526, and related forms, the producers not filing the applicable forms will be ineligible to receive program benefits subject to eligibility and limitation from that contract or application.

This failure to file will not affect the eligibility of other producers who meet all filing requirements.

Note: Shares cannot be adjusted to circumvent the ineligibility of the producer who failed to file the applicable forms and related documentation.

C Required Updates

*--Valid CCC-502, CCC-526, and other related forms filed by the producer are considered to be continuous certifications used for all payment eligibility and payment limitation determinations applicable for the program benefits requested.

Producers are **not** required to annually submit new or updated CCC-502, CCC-526, and other related forms for payment eligibility and payment limitation purposes.

Producers have the responsibility to:

- ensure that all CCC-502, CCC-526, and related forms on file in the County Office are correct at all times
- timely notify the County Office in writing of any changes in the farming operation that may affect the determinations of record.--*

Changes that may affect the determinations include, but are **not** limited to, a change:

- of contract shares of a contract, which **may** reflect:
 - change of land lease from cash rent to share rent
 - change of a land lease from share rent to cash rent

Note: The producer would be subject to the cash rent tenant rule.

- modification of a variable/fixed bushel rent arrangement
- in the size of the producer's farming operation by the addition or reduction of cropland that may affect the application of a cropland factor
- in the structure of the farming operation, including any change in the member's shares

50 Filing Requirements (Continued)

C Required Updates (Continued)

- of contributions of farm inputs of capital, equipment, active personal labor, or active personal management
- in acquisition of farming interests not previously disclosed on CCC-502 or update, including the farming interests of a spouse or minor child
- increasing income that may affect the 3-year average for the determination of average adjusted gross income or other change that affects eligibility under the average adjusted income limitation.

D Documenting Changes

Changes to a farming operation may be documented on 1 of the following, depending upon the nature and extent of the changes:

• a photocopy of the previously filed CCC-502

Note: The producer should initial and date any changes.

CCC-502 Continuation

Note: CCC-502 Continuation may be used to document changes affecting owned or leased land in the producer's farming operation.

a new CCC-502.

Note: A new CCC-502 to document changes to the farming operation shall only be obtained if the extent of changes makes it impractical to record the changes by updating the previously filed CCC-502.

If changes are documented using CCC-502 photocopy or CCC-502 Continuation, CCC-502U shall also be completed, signed, and dated by the producer. See paragraph 55.

Note: If a new CCC-502 is submitted:

- applicable determinations must be made and the producer notified according to Part 5
- •*--flag the producer as "awaiting determination" according to 3-PL, subparagraph 25 C until all determinations are finalized.--*

51 (Withdrawn--Amend. 5)

52 Documentation

A Introduction

This paragraph provides guidelines on documentation needed to support COC determination.

B Adequate Documentation

COC shall require adequate documentation to support the applicable CCC-502 and CCC-526.

Definition:

Adequate documentation is whatever documentation is required by the reviewing authority to make proper "actively engaged in farming", "person" determinations, and the determination of average adjusted gross income compliance.

C Documentation Not Required

The reviewing authority should avoid requiring documents that are extremely personal if the determination can reasonably be made without the documents. COC may:

- •*--accept documents with redacted information that is not relevant to the determinations of "actively engaged in farming", "person", and average AGI--*
- accept income tax returns to make the determination if **voluntarily** provided by the producer.
- request income tax returns * * * to verify compliance with all payment eligibility requirements.

It is not anticipated that amounts paid for land leases or equipment leases will be needed unless the equipment or land is leased from another member having an interest in the farming operation.

52 **Documentation (Continued)**

D Documentation That May Be Used

Supporting documents may include legal documentation concerning:

- land ownership
- corporations
- *--Note: Copies of the Articles of Incorporation and corporate meeting minutes are required. Copies of stock certificates are optional, but may be requested for verifying shares and shareholders.--*
- trusts

Note: A copy of the trust agreement must be provided by the trust unless the trust is revocable.

- partnerships
- operating agreements
- land and equipment leases
- financial agreements, including letters of credit
- any other information, including income tax returns, needed to apply the payment eligibility and payment limitation rules.

E Scrutiny of Trusts

All trusts that receive payments shall be carefully scrutinized to ensure that the trusts are legitimate entities and have not been created solely for evading payment limitation provisions.

County Offices shall:

- require trusts to provide a copy of the trust agreement unless the trust is a revocable trust
- determine whether provisions are included in the trust agreement that would require the trust to be considered a revocable trust according to paragraph 362.

52 **Documentation (Continued)**

F Determination Deadline

Additional information may be requested at COC's option. However, this will not extend the 60-day period for making a determination. If the file, as submitted by the producer, does not support a favorable finding, COC shall make a determination based on the file as it exists.

G Returning Documentation

Any legal documentation obtained should be returned to the producer as soon as possible. Keep photocopies for the payment limitation file if needed to support COC's determination.

*--52.5 FLP Participants

A Information Exchange

FLM or appropriate farm loan staff shall be provided copies of the following information on any program participant that is also an FLP borrower:

- new or updated CCC-502 A, B, C, or D and supporting documentation submitted
- CCC-501 A and B submitted
- the resultant CCC-503 A
- written notice of determination for payment eligibility and payment limitation purposes
- written notice of selection for End of Year Review for payment eligibility and payment limitation compliance purposes
- written notice of any determination that may adversely affect payment eligibility and payment limitation.

Note: This includes all farming interests of the FLP borrower, whether as an individual, or member of, or interest holder in an entity or joint operation.--*

*--52.5 FLP Participants (Continued)

B Discrepancies

If representations made for program payment eligibility/limitation purposes and those made for FLP purposes are found to be different, **and** have the appearance of adversely affecting payment eligibility or the application of any determination previously made, the discrepancies shall be resolved:

- by the program participant/FLP borrower to the satisfaction of COC and FLP reviewing authority
- before any further disbursement of any program benefits subject to the regulations at 7 CFR Part 1400 and provisions of this handbook.--*
- 53 (Withdrawn--Amend. 34)
- 54 (Withdrawn--Amend. 31)

55 General Forms' Requirements

*--A Availability

All forms required to be filed by a producer are available:

- at the local County Office or Service Center
- online at http://intra3.fsa.usda.gov/dam/ffasforms/forms.html or http://www.sc.egov.usda.gov
- through the authorized use of FSA's approved spreadsheet package.--*

Note: Only forms with OMB approval shall be used.

B CCC-502 Requirements

This table provides an overview of CCC-502 requirements.

IF the participating producer is	THEN require	Paragraph Reference
an individual	CCC-502A or	277 and 278
	CCC-502EZ.	
a general partnership or joint venture	CCC-502B.	297
a corporation, limited partnership, limited	CCC-502C.	316
liability company, association, or any other		
similar entity		
an estate or trust	CCC-502D.	335

C CCC-502 Continuation and CCC-502U

CCC-502 Continuation may be used:

- as a continuation sheet for leased or owned land
- to update a previously filed CCC-502 according to paragraph 50
- with CCC-502A, CCC-502B, CCC-502C, CCC-502D, or CCC-502EZ.

*--Note: A copy of AD-1026A, printed for the producer, may be used to record the land in the farming operation **only** with the addition of information on lease terms, rental rate, and whether the land interest was the same as previous year. Producer must sign and date AD-1026A **after** the information is added.--*

CCC-502U is used to update a previously filed CCC-502 according to paragraph 50.

55 General Forms' Requirements (Continued)

D Example of CCC-502 Continuation

This is an example of CCC-502 Continuation.

*__

CCC-5 (02-27-91)	602 Continuation u.s. DE C	PARTMENT ommodity Cre	OF AGRIC adit Corpor	CULTURE		County Hamilton			Program Year
					,	State IA			199X
	ONTINUATION SHEET F					Droduced Name			*****
(Use v	with CCC-502A, CCC-502 Attach to Form			, CCU-a	302D, CCC-502EZ)				
		CCC-302		_		Daniel Hug	hes		
Land									
County a	e following information for ALL lan and State, check "Owned," and en buted by the joint operation or a m	nter the cro							
		1	Enter "√	F	** * Demon V			RENTAL RATE	Enter "√" if you had the same
FARM NO.	County(ies) and State(s) Where Farm is Located	OWNED	LEASED TO	LEASED FROM	Name of Person W Leased To and		CROPLAND ACRES	\$PER ACRE/ % CROP SHARE	had the same land interest last year
1148	Hamilton, IA	I			Oscar Gamble		40.0	Cash	1
1912	Hardin, IA	1	ļ		Craig Phillip	os ·	140.0	Cash	•
2076	Hardin, IA	1			Steven Olsen		85.0	Cash	√
		'							
		'							
		'		.					

								,	
								. <u></u>	
						· ·			
<u> </u>									
		+ 1							
		+-							
		17			<u> </u>				
		+ 1				***			,
		+ - 1			<u> </u>				
		+							
		-							
		-							<u> </u>
		+			•				
		+			·				
	<u> </u>	للك	لــــــا		· · · · · · · · · · · · · · · · · · ·		<u> </u>		

55 General Forms' Requirements (Continued)

E Example of CCC-502U

This is an example of CCC-502U.

*__

CCC-502U	U.S. DEPARTMENT OF A		1 Approved-OMB No. 0560-00
(10-09-02)	Commodity Credit Co		
	Update for	r	
ccc	-502, Farm Operating Plan For I		
requesting the following information Payment Eligibility Review require USDA agencies. Furnishing the re- program benefits and other finency other State and Federal Law enfor	accordence with the Privacy Act of 1974 (5 USC 55, n is the Food Security Act of 1985 (Pub. L. 99-198), a ments. The information will be used to determine elig quested information is voluntary. Feilume to furnish the all assistance administered by USDA agencies. This cement agencies and in response to a court magistra 51, 1001, 15 USC 714m; and 31 USC 3729, may be	as emended, and the regulations promulgated bility for program benefits and other financial er requested information will result in a detern information maybe provided to other agencia- ite or administrative tribunal. The provisions o	l under 7 CFR Part 1400 for assistance administered by nination of ineligibility for certain s, IRS, Department of Justice or
According to the Peperwork Redu unless it displays a velid OMB con information collection is estimated	tion Act of 1995, an agency may not conduct or spot trol number. The veild OMB control number for this is to average 5 minutes per response, including the tim completing and reviewing the collection of information.	nsor, and a person is not required to respond information collection is 0560-0096. The time to reviewing instructions, searching existing	required to complete this a data sources, gathering and
Name of Producer	2. Identification Num	ber 3. Pi	rogram Year
John Public	333-44-999	9	2003
	ity and State (Name, return address and telepi		
current year are exactly as recorded of and cash-rent tenant determinations if would affect these determinations. I different payment eligibility/person of	son," "actively engaged in farming" and cash on the amended document and accompanying nade in a previous year will remain in effect f understand I will receive no additional notific letermination. I will promptly notify the Cou	documents. I agree that the "person," " for the current and subsequent years unleading of these determinations unless the	actively engaged in farming," less a change occurs which e noted changes result in a
current year are exactly as recorded of and eash-rent tenant determinations it would affect these determinations. It different payment eligibility/person of determinations. NOTE: Changes that may affect the	on the amended document and accompanying nade in a previous year will remain in effect f understand I will receive no additional notific	documents. I agree that the "person," " for the current and subsequent years unleation of these determinations unless that the FSA Office of any change which we a change in the structure of the farming	actively engaged in farming,' less a change occurs which e noted changes result in a ould affect these
current year are exactly as recorded of and eash-rent tenant determinations. I would affect these determinations. I different payment eligibility/person of determinations. NOTE: Changes that may affect the or members; a change in le	on the amended document and accompanying nade in a previous year will remain in effect f understand I will receive no additional notific letermination. I will promptly notify the Coun- determination include but are not limited to a	documents. I agree that the "person," " or the current and subsequent years und action of these determinations unless th nty FSA Office of any change which we a change in the structure of the farming acts to the farming operation.	actively engaged in farming, less a change occurs which e noted changes result in a ould affect these
current year are exactly as recorded of and eash-rent tenant determinations in would affect these determinations. I different payment eligibility/person of determinations. NOTE: Changes that may affect the or members; a change in le	on the amended document and accompanying nade in a previous year will remain in effect funderstand I will receive no àdditional notific letermination. I will promptly notify the Counderstand in the letermination include but are not limited to a see arrangements; significant changes in input	documents. I agree that the "person," " or the current and subsequent years und action of these determinations unless th nty FSA Office of any change which we a change in the structure of the farming acts to the farming operation.	actively engaged in farming, ess a change occurs which e noted changes result in a ould affect these operation, such as shares
current year are exactly as recorded of and cash-rent tenant determinations if would affect these determinations. I different payment eligibility/person of determinations. NOTE: Changes that may affect the or members; a change in le	on the amended document and accompanying nade in a previous year will remain in effect funderstand I will receive no additional notific letermination. I will promptly notify the Coundetermination include but are not limited to a ase arrangements; significant changes in input NOTE: If joint operation, ALL mem	documents. I agree that the "person," " or the current and subsequent years unlastion of these determinations unless that years. Office of any change which we a change in the structure of the farming uts to the farming operation.	actively engaged in farming, ess a change occurs which e noted changes result in a ould affect these operation, such as shares
current year are exactly as recorded of and eash-rent tenant determinations. I would affect these determinations. I different payment eligibility/person of determinations. NOTE: Changes that may affect the or members; a change in le 6. Producer(s) Sign Below: Producer(s) Signature	on the amended document and accompanying nade in a previous year will remain in effect funderstand I will receive no additional notific letermination. I will promptly notify the Coundetermination include but are not limited to a see arrangements; significant changes in input. NOTE: If joint operation, ALL mem.	documents. I agree that the "person," " or the current and subsequent years unlastion of these determinations unless that years. Office of any change which we a change in the structure of the farming uts to the farming operation.	actively engaged in farming," ess a change occurs which e noted changes result in a ould affect these goperation, such as shares
current year are exactly as recorded of and eash-rent tenant determinations. I would affect these determinations. I different payment eligibility/person of determinations. NOTE: Changes that may affect the or members; a change in le 6. Producer(s) Sign Below: Producer(s) Signature	on the amended document and accompanying nade in a previous year will remain in effect funderstand I will receive no additional notific letermination. I will promptly notify the Coundetermination include but are not limited to a see arrangements; significant changes in input. NOTE: If joint operation, ALL mem.	documents. I agree that the "person," " or the current and subsequent years unlastion of these determinations unless that years. Office of any change which we a change in the structure of the farming uts to the farming operation.	actively engaged in farming," ess a change occurs which e noted changes result in a ould affect these goperation, such as shares
current year are exactly as recorded of and eash-rent tenant determinations. I would affect these determinations. I different payment eligibility/person of determinations. NOTE: Changes that may affect the or members; a change in le 6. Producer(s) Sign Below: Producer(s) Signature	on the amended document and accompanying nade in a previous year will remain in effect funderstand I will receive no additional notific letermination. I will promptly notify the Coundetermination include but are not limited to a see arrangements; significant changes in input. NOTE: If joint operation, ALL mem.	documents. I agree that the "person," " or the current and subsequent years unlastion of these determinations unless that years. Office of any change which we a change in the structure of the farming uts to the farming operation.	actively engaged in farming, ess a change occurs which e noted changes result in a ould affect these operation, such as shares
current year are exactly as recorded of and eash-rent tenant determinations. I would affect these determinations. I different payment eligibility/person of determinations. NOTE: Changes that may affect the or members; a change in le 6. Producer(s) Sign Below: Producer(s) Signature	on the amended document and accompanying nade in a previous year will remain in effect funderstand I will receive no additional notific letermination. I will promptly notify the Coundetermination include but are not limited to a see arrangements; significant changes in input. NOTE: If joint operation, ALL mem.	documents. I agree that the "person," " or the current and subsequent years unlastion of these determinations unless that years. Office of any change which we a change in the structure of the farming uts to the farming operation.	actively engaged in farming," ess a change occurs which e noted changes result in a ould affect these goperation, such as shares
current year are exactly as recorded of and eash-rent tenant determinations. I would affect these determinations. I different payment eligibility/person of determinations. NOTE: Changes that may affect the or members; a change in le 6. Producer(s) Sign Below: Producer(s) Signature	on the amended document and accompanying nade in a previous year will remain in effect funderstand I will receive no additional notific letermination. I will promptly notify the Coundetermination include but are not limited to a see arrangements; significant changes in input. NOTE: If joint operation, ALL mem.	documents. I agree that the "person," " or the current and subsequent years unlastion of these determinations unless that years. Office of any change which we a change in the structure of the farming uts to the farming operation.	actively engaged in farming," ess a change occurs which e noted changes result in a ould affect these goperation, such as shares
current year are exactly as recorded of and eash-rent tenant determinations. I would affect these determinations. I different payment eligibility/person of determinations. NOTE: Changes that may affect the or members; a change in le 6. Producer(s) Sign Below: Producer(s) Signature	on the amended document and accompanying nade in a previous year will remain in effect funderstand I will receive no additional notific letermination. I will promptly notify the Coundetermination include but are not limited to a see arrangements; significant changes in input. NOTE: If joint operation, ALL mem.	documents. I agree that the "person," " or the current and subsequent years unlastion of these determinations unless that years. Office of any change which we a change in the structure of the farming uts to the farming operation.	actively engaged in farming," ess a change occurs which e noted changes result in a ould affect these goperation, such as shares
current year are exactly as recorded of and eash-rent tenant determinations. I would affect these determinations. I different payment eligibility/person of determinations. NOTE: Changes that may affect the or members; a change in le 6. Producer(s) Sign Below: Producer(s) Signature	on the amended document and accompanying nade in a previous year will remain in effect funderstand I will receive no additional notific letermination. I will promptly notify the Coundetermination include but are not limited to a see arrangements; significant changes in input. NOTE: If joint operation, ALL mem.	documents. I agree that the "person," " or the current and subsequent years unlastion of these determinations unless that years. Office of any change which we a change in the structure of the farming uts to the farming operation.	actively engaged in farming," less a change occurs which e noted changes result in a ould affect these
current year are exactly as recorded of and eash-rent tenant determinations. I would affect these determinations. I different payment eligibility/person of determinations. NOTE: Changes that may affect the or members; a change in le 6. Producer(s) Sign Below: Producer(s) Signature	on the amended document and accompanying nade in a previous year will remain in effect funderstand I will receive no additional notific letermination. I will promptly notify the Coundetermination include but are not limited to a see arrangements; significant changes in input. NOTE: If joint operation, ALL mem.	documents. I agree that the "person," " or the current and subsequent years unlastion of these determinations unless that years. Office of any change which we a change in the structure of the farming uts to the farming operation.	actively engaged in farming," ess a change occurs which e noted changes result in a ould affect these goperation, such as shares
current year are exactly as recorded of and eash-rent tenant determinations. I would affect these determinations. I different payment eligibility/person of determinations. NOTE: Changes that may affect the or members; a change in le 6. Producer(s) Sign Below: Producer(s) Signature	on the amended document and accompanying nade in a previous year will remain in effect funderstand I will receive no additional notific letermination. I will promptly notify the Coundetermination include but are not limited to a see arrangements; significant changes in input. NOTE: If joint operation, ALL mem.	documents. I agree that the "person," " or the current and subsequent years unlastion of these determinations unless that years. Office of any change which we a change in the structure of the farming uts to the farming operation.	actively engaged in farming," ess a change occurs which e noted changes result in a ould affect these goperation, such as shares
current year are exactly as recorded of and cash-rent tenant determinations in would affect these determinations. I different payment eligibility/person of determinations. NOTE: Changes that may affect the or members; a change in left. 6. Producer(s) Sign Below: Producer(s) Signature /s/ John Public	on the amended document and accompanying nade in a previous year will remain in effect funderstand I will receive no àdditional notific letermination. I will promptly notify the Council determination include but are not limited to a ase arrangements; significant changes in input NOTE: If joint operation, ALL mem Date (MM-DD-YYYY) 03-31-2003	documents. I agree that the "person," " or the current and subsequent years unlastion of these determinations unless that years. Office of any change which we a change in the structure of the farming uts to the farming operation.	actively engaged in farming," ess a change occurs which e noted changes result in a ould affect these goperation, such as shares
current year are exactly as recorded of and cash-rent tenant determinations in would affect these determinations. I different payment eligibility/person of determinations. NOTE: Changes that may affect the or members; a change in left. 6. Producer(s) Sign Below: Producer(s) Signature /s/ John Public 7. For County Office Use	on the amended document and accompanying nade in a previous year will remain in effect funderstand I will receive no additional notific letermination. I will promptly notify the Coundetermination include but are not limited to a see arrangements; significant changes in input. NOTE: If joint operation, ALL mem.	documents. I agree that the "person," " or the current and subsequent years und attion of these determinations unless the taty FSA Office of any change which w a change in the structure of the farming ats to the farming operation. Beers must sign. Producer(s) Signature	actively engaged in farming," ess a change occurs which e noted changes result in a ould affect these g operation, such as shares Date (MM-DD-YYY)

55 General Forms' Requirements (Continued)

*--F CCC-501A and CCC-501B Requirements

This table provides an overview of CCC-501A and CCC-501B requirements.--*

IF an	THEN require	Paragraph Reference
entity files a contract to participate or	CCC-501A, unless	200 and 201
application for benefits, subject to	all of the first	
"permitted entities"	level members are	
	individuals.	
Note: A general partnership or joint		
venture is not an entity.		
individual has substantial beneficial	CCC-501B.	16 and 215 through 221
interest in an entity receiving payment,		
subject to "permitted entities"		
Note: A general partnership or joint		
venture is not an entity.		

56-68 (**Reserved**)

Section 4 General Application Rules

69 Overview

A Introduction

This section describes rules that have general application.

B In This Section

The following paragraphs are included in this section.

Paragraph	Title	Page
70	Custom Farming	2-82
71	Scheme or Device	2-83
72	Joint and Several Liability	2-86
73	WithdrawnAmend. 34	
74	Status Date	2-89
75	Two or More Rules Apply	2-92

70 Custom Farming

*--A Meaning of Custom Farming

Custom farming is the performance of any field work, crop production handling, or related activity (such as crop harvesting, land preparation, or chemical application) for a producer on a fee for service basis (such as by the hour or per acre basis).

B Applicability

If an individual, joint operation, or entity receives custom farming services:

- make "person" and "actively engaged in farming" determinations according to Part 4
- the ability to meet the cash-rent tenant provisions may be adversely affected on land that is cash-rented in the farming operation.

Note: The equipment used in the performance of the custom farming service cannot be considered a significant contribution of equipment toward meeting the "actively engaged in farming" requirements because the individual, joint operation, or entity does not exercise complete control over this equipment.--*

71 Scheme or Device

A Introduction

To ensure producer compliance with the intent of payment limitation and payment eligibility provisions, scheme or device detection is essential.

This paragraph provides guidelines and rules for determining and detecting a scheme or device.

B Statutory Background

The Omnibus Budget Reconciliation Act of 1987 amended the Food Security Act of 1985 to require that when the Secretary determines that a person has adopted a scheme or device to evade, or that has the purpose of evading, the provisions of this handbook, the person shall be ineligible to receive farm program payments subject to limitation for the crop year for which the scheme or device was adopted and the succeeding crop year.

Before implementation of the Omnibus Budget Reconciliation Act of 1987, rules for determining a scheme or device were in 7 CFR Part 795.

C Scheme or Device Rule

Any producer who has adopted or participates in adopting a scheme or device that is designed to evade, or has the effect of evading, the rules of the payment limitation and payment eligibility provisions shall be ineligible to receive payments under the programs *--covered by this handbook for all farms in which the "person" and scheme or device participant, as applicable, have an interest for the year in which the scheme or device was--* adopted and the succeeding year.

71 Scheme or Device (Continued)

*--D Scheme or Device Detection

State and County Office personnel shall be aware of their responsibilities in detecting and reviewing suspected schemes or devices. To assist in scheme or device detection, State and County Offices, as appropriate, shall:

- compare automated multi-County producer files with information reported on CCC-502's to identify unreported farming interests
- use other system-generated reports and queries to identify possible schemes or devices
- closely scrutinize joint operations having individual members who are also stockholders, members, etc., of a member entity
- request OIG's assistance through the State Office, as appropriate.--*

71 Scheme or Device (Continued)

E Acts That May Be a Scheme or Device

[7 CFR 1400.5 (a)] Acts, such as the following, shall be considered a scheme or device:

- concealing information that affects the application of the payment limitation provisions
- submitting false or erroneous information
- creating fictitious entities for the purpose of concealing the interest of a "person" in a farming operation.

F COC or STC Determination

This table provides required action after COC or STC determination.

IF COC or State Office		
determines	THEN	
a scheme or device was	the State or County Office, as appropriate, shall:	
adopted to evade, or that had		
the purpose of evading, the provisions of this handbook	obtain DD concurrence of COC's determination	
	Note: DD shall initial the determination in COC minutes.	
	 notify all County Offices in which the scheme or device participant or "person" has an interest of the determination 	
	• notify the scheme or device participant or "person" of the determination	
	obtain a refund of all payments received by the scheme or device participant or "person" for the year in which the scheme or device was adopted	
	• not make payments to the scheme or device participant or "person" in the succeeding year.	
the producer or "person" did	the producer or "person" is eligible to receive program	
not adopt or participate in	benefits.	
adopting a scheme or device		

^{*--}Note: Fraudulent intent is not required for the determination of scheme or device.--*

72 Joint and Several Liability

A Rule

If 2 or more individuals or entities that are considered 1 "person" receive payments totaling more than the limitation, the individuals or legal entities are jointly and severally liable for the refund.

The amount of liability shall not exceed the total amount due under any contract to which an individual or entity is a party. See 58-FI * * *.

Note: This liability is in addition to any liability that may arise under a criminal or civil statute.

(Withdrawn--Amend. 34)

74 Status Date

A Application of Status Date

[7 CFR 1400.100 (a)] The status of an individual or entity on April 1 of the applicable crop, program, or fiscal year is the basis on which "person" determinations are made for the applicable crop, program, or fiscal year.

Actions taken by an individual or entity after April 1 of the applicable crop, program, or fiscal year shall:

- not increase the number of "persons" for the applicable crop, program, or fiscal year
- be used to determine whether there has been a decrease in the number of "persons" for the applicable program or fiscal year.

B Examples of Application of Status Date

Situation: As of April 1, 2 individuals are married and their status as husband and wife results in them being combined as 1 "person". Later in the same year, the individuals divorce.

Application of Status Date: The 2 individuals shall be combined as 1 "person" for the applicable crop, program, or fiscal year even if they subsequently divorce during the year.

Situation: As of April 1, an individual was a minor and was combined as 1 "person" with his/her parents. Later in the same year, the individual reaches the age of majority.

Application of Status Date: The individual shall be combined 1 "person" with his/her parents for the applicable crop, program, or fiscal year even through the age of majority is reached during the year.

Situation: As of April 1, Individual A held a majority interest in Corporation X. Later in the same year, Individual A's interest in Corporation X is reduced to 50 percent or less. Individual B acquires a majority interest in Corporation X.

Application of Status Date: Individual A shall be combined as 1 "person" with Corporation X for the applicable crop, program, or FY. Individual B shall also be combined as 1 "person" with Corporation X for the applicable crop, program, or fiscal year.

75 Two or More Rules Apply

* * *

A Rule

If 2 or more rules seem to be applicable, apply the rule that is most restrictive.

76-88 (**Reserved**)

Section 5 Farming Operations

89 Overview

A In This Section

The following paragraphs are included in this section.

Paragraph	Title	Page
90	Determining Farming Operations	2-112
91	Interest in a Farming Operation	2-116
92	Total Value of a Farming Operation	2-118
93	Determining Bona Fide and Substantive Change	2-125
94	Substantive Change Rule for Individuals	2-128
95	Substantive Change Rule for Joint Operations	2-130
96	Substantive Change Rule for Entities	2-136
97	Two or More Rules Apply	2-139

90 Determining Farming Operations

A Definition of Farming Operation

A farming operation is a business enterprise engaged in the production of agricultural products.

B Description

An individual's, entity's, or joint operation's farming operation consists of the acreage on all farms in all counties in which the individual, entity, or joint operation has an interest in the agricultural products or proceeds from the agricultural products produced. This includes all acreage in which the individual, entity, or joint operation is a producer, regardless of whether the acreage is:

- rented on a crop-share basis
- rented on a cash-lease basis
- owned by the producer.

Note: Exclude the owned acreage that has been cash rented to a cash-rent tenant if the landowner has no interest in any crop or crop proceeds from the acreage for the year.

- *--Exception: The farming operation of a landowner includes only the acreage owned by the landowner if both of the following apply:
 - land owned by different landowners is combined into 1 farm with other tracts so that crops can be rotated anywhere on the entire acreage and the claimed share of the crops or crop proceeds is proportionate to size and value of the land and CAB's contributed
 - the landowner is not also a tenant on the farm.--*

C Multiple Farming Operations

An individual or entity may have more than 1 farming operation if the individual or entity has an interest in 1 or more joint operations. Each interest in a joint operation will be an additional farming operation for the individual or entity.

D Example 1, Showing Farms Operated

This table shows the farms operated by Sam Brown.

Farm 1	Farm 2	
Owner-Sam Brown	Owner-Pete Smith	
Rental-None	Rental-Crop share	
Farm 3	Farm 4	
Owner-Henry Black	Owner-Two Buddies Partnership	
Rental-Crop share	Partners: • Pete Smith	
	 Henry Black 	
	Rental-Crop share	

E Example 1, Defining Farming Operation

This table defines the farming operation of each of the individuals involved in this example.

IF the determination is for	THEN the farming operation consists of
Sam Brown	all farms.
Pete Smith	Farm 2.
Henry Black	Farm 3.
Two Buddies Partnership	Farm 4.
	Note: This is a second farming operation for Pete Smith and Henry Black.

Note: None of the individuals or entities have any other farming interests.

F Example 2, Showing Tracts Operated

This table shows the tracts operated by Sam Brown.

Farm 9	Farm 9
Tract 1	Tract 2
Owner-Sam Brown	Owner-Pete Smith
Rental-None	Rental-Cash lease
Farm 9	Farm 9
Tract 3	Tract 4
Owner-Henry Black	Owner-Two Buddies Partnership
Rental-Cash lease	Partners: • Pete Smith
	 Henry Black
	Rental-Cash lease

G Example 2, Defining Farming Operation

This table defines the farming operation of each of the individuals involved in this example.

IF the determination is for	THEN the farming operation consists of	
Sam Brown	all of the land in Farm 9.	
Pete Smith	none of the land in Farm 9.	
	Note: Pete Smith has no farming operation.	
Henry Black	none of the land in Farm 9.	
	Note: Henry Black has no farming operation.	
Two Buddies Partnership	none of the land in Farm 9.	
	Note: Two Buddies Partnership has no farming	
	operation.	

Note: None of the individuals or entities have any other farming interests. All ownership tracts are combined as 1 farm, Farm 9.

*--H Example 2.5, Showing Tracts Operated

This table shows the tracts operated by Brown and Black Partnership. Both tracts have 100 acres of corn base.

Farm 10 Tract 1	Farm 10 Tract 2	
Owner-Sam Brown	Owner-Brown and Black	
Rental-Crop Share	Partnership	
Operator-Brown and Black	Rental-N/A	
Partnership		

Sam Brown receives a pro rata crop share regardless of where the crop is planted.

I Example 2.5, Defining Farming Operation

This table defines the farming operation of each of the individuals involved in this example.

IF the determination is for	THEN the farming operation consists of	
Sam Brown	the acreage in tract 1 of Farm 10.	
Brown and Black Partnership	Farm 10.	

Note: None of the individuals or entities have any other farming interests. Both ownership tracts are combined as 1 farm, Farm 10.--*

J Example 3, Showing Tracts and Farms Operated or Leased

This table shows the tracts and farms operated or subleased by Sam Brown.

Farm 18	Farm 18
Tract 5	Tract 6
Operator-Sam Brown	Subleased to Bill Jones for cash
Owner-Sam Brown	Owner-Pete Smith
Rental-N/A	Rental-Cash lease to Sam Brown
Farm 18	Farm 19
Tract 7	
Subleased to Richard Alexander for cash	Operator-Sam Brown
Owner-Henry Black	Owner-Two Buddies Partnership
Rental-Cash lease to Sam Brown	Partners: • Pete Smith
	 Henry Black
	Rental-Crop share

K Example 3, Defining Farming Operation

This table defines the farming operation of each of the individuals involved in this example.

IF the determination is for	THEN the farming operation consists of
Sam Brown	the acreage in tract 5 of Farm 18 and all of Farm 19.
Bill Jones	the acreage in tract 6 of Farm 18.
Richard Alexander	the acreage in tract 7 of Farm 18.
Two Buddies Partnership	Farm 19.

Note: None of the individuals or entities have any other farming interests. Pete Smith and Henry Black have no individual farming operation.

91 Interest in a Farming Operation

A Examples of Interest in a Farming Operation

The following are considered interests in a farming operation:

- any producer who shares in the production or proceeds of the production from the farming operation
- •*--landowners have an interest in the farming operation containing the land owned, whether or not the landowner has an interest in the production or proceeds from the production--*
- landlords, including landowners, have an interest in the farming operation containing the
 acreage owned or leased, whether or not the landlord has an interest in the production or
 proceeds from the production
- •*--a member of a joint operation when the joint operation is a producer in the farming operation--*
- general partner of a limited partnership when the limited partnership is a producer in the farming operation
- grantor of a revocable trust when the trust is a producer in the farming operation.

B Examples of No Interest in a Farming Operation

The following are not considered interests in a farming operation:

- stockholders in a corporation when the corporation is a producer in the farming operation
- limited partners of a limited partnership when the limited partnership is a producer in the farming operation
- members of an association when the association is a producer in the farming operation

91 Interest in a Farming Operation (Continued)

B Examples of No Interest in a Farming Operation (Continued)

- heirs to an estate when the estate is a producer in the farming operation
- beneficiaries of a trust when the trust is a producer in the farming operation
- grantors of an irrevocable trust when the trust is a producer in the farming operation
- trustees and personal representatives of a trust or estate when the trust or estate, respectively, is a producer in the farming operation.

C Most Restrictive Rule

The application of a more restrictive rule may apply if an individual has an interest in another person's farming operation.

92 Total Value of a Farming Operation

A Introduction

The total value of a farming operation must be computed when determining whether:

- the contributions made by the individual or entity are significant
- contributions are commensurate with the claimed share of profits or losses from the farming operation.

B Definition

The <u>total value of a farming operation</u> is the total of the costs, excluding the value of active personal labor and active personal management that is contributed by a member of the farming operation, needed to carry out the farming operation for the year for which the determination is made.

C Example 1, Scenario

Partnership ABC has 3 equal partners, A, B, and C. Partnership ABC farms 2,000 acres of cropland growing corn and various vegetables. All of the land that Partnership ABC farms has a rental value equal to \$42 per acre.

Partner A contributes land with a total rental value of \$24,000 to the partnership. Partner A cash rents this land from a landowner with no interest in Partnership ABC's farming operation. Partner A's contributions to Partnership ABC also include equipment with a rental value of \$12,000 and \$12,000 of capital. None of Partner A's contributions are acquired as the result of a loan.

Partner B contributes land with a total rental value of \$12,000 to the partnership. Partner B cash rents this land from a landowner with no interest in Partnership ABC's farming operation. Partner B's contributions to Partnership ABC also include equipment with a rental value of \$12,000 and \$24,000 of capital. None of Partner B's contribution are acquired as the result of a loan.

Partner C contributes land with a total rental value of \$12,000 to the partnership. Partner C owns this land. Partner C's contributions to Partnership ABC also include equipment with a rental value of \$12,000 and \$24,000 of capital. None of Partner C's contributions are acquired as the result of a loan.

--Partnership ABC rents land from other landowners for a one-third share of the crop with a value of \$36,000. Partnership ABC contributes owned equipment with a rental value of-- \$21,000 and \$99,000 of capital to the farming operation.

Each of the partners share equally in the labor and management of this farming operation and no additional labor or management is hired.

D Example 1, Contributions

--This table shows the contributions made by the partners and Partnership ABC and the total value of the farming operation.--

	Land	Capital	Equipment	Labor	Management	Total
Partner A	24,000	12,000	12,000	Active	Active	48,000
Partner B	12,000	24,000	12,000	Active	Active	48,000
Partner C	12,000	24,000	12,000	Active	Active	48,000
Partnership						
ABC	* * *	99,000	21,000			120,000
Total	84,000 <u>1</u> /	159,000	57,000	0	0	300,000

^{*--1/} Includes the rental value of the land contributed by the share-rent landlord. Crop-share rent for the land is valued at \$36,000.--*

E Example 1, Determination

The rental value of all the land involved in this farming operation is \$84,000. This rental value is derived by the following inputs:

- Partner A's contribution of cash-rented land with a value of \$24,000
- Partner B's contribution of cash-rented land with a value of \$12,000
- Partner C's contribution of owned land with a rental value of \$12,000
- •*--share-rented land with a value of \$36,000 that is not attributed to any 1 partner or to the partnership.--*

Note: If land is owned, a rental value that is normal for the area must be used when determining its value.

E Example 1, Determination (Continued)

The total amount of capital needed by this farming operation is equal to \$159,000. This figure is arrived at by taking the total expenditures necessary to conduct this farming operation and subtracting any equipment and land costs that will be expended by the partnership. The capital is derived by the following inputs:

- Partner A's contribution of \$12,000 of capital
- Partner B's contribution of \$24,000 of capital
- Partner C's contribution of \$24,000 of capital
- Partnership ABC's contribution of \$99,000 of capital.

The rental value of all of the equipment used on this farming operation is \$57,000. This rental value is derived by the following inputs:

- Partner A's contribution of owned equipment with a rental value of \$12,000
- Partner B's contribution of leased equipment with a rental value of \$12,000
- Partner C's contribution of owned equipment with a rental value of \$12,000
- Partnership ABC's contribution of owned equipment with a rental value of \$21,000.

Note: If equipment is owned, a rental value that is normal for the area must be used when determining its value.

Each partner is equally providing active personal labor and active personal management; therefore, no value is affixed to these contributions in determining the total value of the farming operation.

--The total value of this farming operation is equal to \$300,000.--

F Example 2, Scenario

Partnership ABC has 3 equal partners, A, B, and C. Partnership ABC farms 1,500 acres of cropland growing cotton and soybeans.

Partner A contributes land with a total rental value of \$5,000 to the partnership. Partner A cash rents this land from a landowner with no interest in Partnership ABC's farming operation.

Partner B contributes land with a total rental value of \$5,000 to the partnership. Partner B cash rents this land from a landowner with no interest is Partnership ABC's farming operation.

Partner C contributes land with a total rental value of \$5,000 to the partnership. Partner C owns this land.

Partnership ABC contributes land with a total rental value of \$69,000 to the farming operation. Partnership ABC owns this land. Partnership ABC contributes owned equipment with a rental value of \$57,000 and \$159,000 of capital to the farming operation. The capital is borrowed from a local bank and is not secured by any of the partners individually.

Partnership ABC will hire all of the labor needed to conduct this farming operation. The labor cost for this operation will be \$30,000.

Each of the partners share equally in the management of this operation and no additional management is hired.

G Example 2, Contributions

This table shows the contributions made by the partners and Partnership ABC.

	Land	Capital	Equipment	Labor	Management	Total
Partner A	5,000	0	0		Active	5,000
Partner B	5,000	0	0		Active	5,000
Partner C	5,000	0	0		Active	5,000
Partnership						
ABC	69,000	159,000	57,000	30,000		315,000
Total	84,000	159,000	57,000	30,000	0	330,000

H Example 2, Determination

The rental value of all of the land involved in this farming operation is \$84,000. This rental value is derived by the following inputs:

- Partner A's contribution of cash rented land with a value of \$5,000
- Partner B's contribution of cash rented land with a value of \$5,000
- Partner C's contribution of owned land with a rental value of \$5,000
- Partnership ABC's contribution of owned land with a rental value of \$69,000.

Note: If land is owned, a rental value that is normal for the area must be used when determining its value.

H Example 2, Determination (Continued)

The total amount of capital needed by this farming operation is equal to \$159,000. This figure is arrived at by taking the total expenditures necessary to conduct this operation and subtracting any equipment, land, and labor costs that will be expended by the partnership. The capital for this operation is being provided by Partnership ABC.

The rental value of all of the equipment used on this farming operation is \$57,000. Partnership ABC is contributing owned equipment with a rental value of \$57,000.

Note: If equipment is owned, a rental value that is normal for the area must be used when determining its value.

All of the labor for this farming operation is hired by Partnership ABC and will cost \$30,000.

Each partner will equally provide active personal management; therefore, no value is affixed to this contribution in determining the total value of the farming operation.

The total value of this farming operation is equal to \$330,000.

--93 Determining Substantive and Nonsubstantive Change--

A Background

The Food Security Act of 1985, as amended, requires that the Secretary may not approve, for purposes of the application of payment limitations, any change in a farming operation that will increase the number of "persons", unless the Secretary determines that the change is bona fide and substantive.

B Rule

COC may not approve any change in a farming operation that will otherwise increase the number of "persons" to which payment limitations are applied for the current year, unless a "substantive change" in the farming operation occurs for the current year.

Note: The comparison for substantive change purposes is always between the current year's operation and the previous year's operation.

C Substantive Change Not Required

A substantive change is not required to be met for the current year when both of the following conditions are met:

- the change in the farming operation took effect in the previous year
- the farming operation was conducted in the previous year as submitted to COC.

Note: Substantive change is not required if the increase in "persons" is due to the application of the procedure applicable to separate "persons" status for husbands and wives.

--93 Determining Substantive and Nonsubstantive Change (Continued)--

D Substantive Change Requirements

[7 CFR 1400.109] If bona fide, the following are considered substantive changes.

Change	Requirement				
Family member	The addition of a family member to a joint operation according to the				
	"adult family member" provision as specified in paragraph 295.				
	Note: An addition will not affect the status of any other individual				
	or entity that is added to the joint operation.				
Land rental	For a landowner only, a change from cash rent to share rent.				
Cropland	An increase through the acquisition of land not previously involved				
	in the farming operation. The increase must be approximately				
	20 percent or more of the total cropland involved in the farming				
	operation if such cropland has planting history of an amount which is				
	at least normal for the area.				
Ownership	A change in ownership by sale or gift of equipment or land from an				
	individual or entity previously engaged in the farming operation to an				
	individual or entity who has not been engaged in this operation is				
	considered substantive, only if the transferred amount is				
	commensurate with the new individual's or entity's share of the				
	farming operation.				
Equipment	The addition of equipment not previously involved in the farming				
	operation may be considered substantive, if the rental value of the				
	new equipment contributed is commensurate with the new "person's"				
	share of the rental value of all equipment on the farming operation.				

Note: Substantive changes must be legitimate "arms length" business transactions. Documents that provide evidence of a change in farming operations that are fictitious or not legally binding are not acceptable.

*--93 Determining Substantive and Nonsubstantive Change (Continued)

E Nonsubstantive Changes

The following are considered nonsubstantive changes:

- a decrease in the amount of land
- the dissolution of an entity
- any change not considered substantive for which the rules would require a more restrictive application of the payment limitation.

F Example 1 of Nonsubstantive Change

Situation: Three individuals each have separate and unrelated farming operations, which if continued unchanged, qualify for 3 "persons" for payment limitation purposes. The 3 individuals propose a farming operation by forming a corporation in which each are equal stockholders with each stockholder holding less than majority interest in the entity. The entity would lease for cash a portion of the cropland previously operated by each of the individuals. Separate "person" status is requested for the entity for a total of 4 "persons" for payment limitation purposes.

Determination: The formation of this entity and the leasing of the land formerly operated by the individuals would not constitute a bona fide and substantive change. Continue to recognize the 3 "persons" as determined previously for payment limitation purposes.

Explanation: The same land is farmed by the equipment and the same individuals as the previous year. The stockholders own more than 50 percent of the entity and each stockholder produced agricultural products or participated in programs subject to limitation in the previous year.

G Example 2 of Nonsubstantive Change

Situation: A corporation operates land that it owns. A general partnership, consisting of the stockholders of the corporation, leases land owned by unrelated parties that was previously operated by the corporation. The corporation farm manager and other employees complete the farming activities for both operations with equipment owned by the corporation. Records are kept of time spent by the employees and equipment usage for each of the farming operations. The corporation's bookkeeper prepares separate payrolls for the employees that reflect the time for each employee on each farming operation. Invoices prepared on behalf of the corporation are issued to the partnership for the equipment usage and cropping expenses to represent its share of the operating expenses. Separate person status was requested for the corporation and each of the members of the partnership.--*

*--93 Determining Substantive and Nonsubstantive Change (Continued)

G Example 2 of Nonsubstantive Change (Continued)

Determination: Changes in bookkeeping for the manner records are kept does not constitute or demonstrate a substantive change. Continue to recognize 1 "person" for payment limitation purposes.

Explanation: The members of the partnership, who hold more than 50 percent of the corporation, are farming the same land with the same equipment previously operated by the corporation. Only a single farming operation of the corporation exists even though separate books are kept in an effort to justify the separate farming operation of the general partnership.--*

94 Substantive Change Rule for Individuals

A Individual Beginning to Farm

If an individual begins to farm and is not a member of an entity or joint operation, **no** substantive change is required to be considered a separate "person".

B Member of an Entity

This table provides guidance to determine when a substantive change is required for an individual beginning to farm.

IF the individual owns,		
directly or indirectly, 50 percent or more		THEN a substantive
interest in an entity that	AND the individual will	change
produced program crops, or products or participated in a program subject to limitations the previous	operate any land that was in the farming operation of the entity as an individual or a member of a joint operation	is required.
year	not operate any land that was in the farming operation of the entity as an individual or a member of a joint operation	is not required.
did not produce program crops, or products, or	operate land as an individual or a member of a joint operation	is not required.
participate in a program subject to limitation in the previous year		Note: The land may be land that was or was not in the farming operation of the entity.

94 Substantive Change Rule for Individuals (Continued)

C Example

--Situation: Individual A owns 50 percent of Corporation AB that produced crops on a-- 600-acre farming operation last year. This year Corporation AB and Individual A will each operate part of the land that was in the farming operation of Corporation AB.

Determination: A substantive change would be required because Individual A owns *--50 percent of Corporation AB.--*

D If Substantive Change Is Not Met

If there is an increase in the number of "persons" in a farming operation, that results in applying the substantive change provisions, and a substantive change is not met:

- continue to recognize the "persons" for payment limitation purposes that were recognized in the previous year
- consider the "new person" who did not meet the substantive change ineligible for payment.

Note: The recognized "person's" shares cannot be adjusted to circumvent the ineligibility of the "new person".

95 Substantive Change Rule for Joint Operations

A Introduction

This paragraph provides guidelines for determining when substantive change is required for joint operations.

B New Joint Operation Formed

Use this table to determine when substantive change is required for a new joint operation.

IF	THEN substantive change
none of the members produced program crops, or	would not be required.
products, or participated in a program subject to limitation	
in the previous year	
some of the members produced program crops, or	would be required.
products, or participated in a program subject to limitation	
in the previous year	* * *
all of the members produced program crops, or products,	would not be required.
or participated in a program subject to limitation in the	
previous year	

Note: Substantive change would be required if a new joint operation will be farming any of the land that was farmed by an entity in which members of the new joint operation held a 50 percent or greater interest.

C Joint Operation Existed in the Previous Year

Use this table to determine when substantive change is required for a joint operation that existed in the previous year.

IF there is an addition of 1or more members to a joint operation that existed in the		THEN substantive
previous year and there is	AND the "person"	change
an increase in the total number	causing the increase produced	would not be
*of "persons" in the joint	program crops, or products, or	required.
operation*	participated in a program subject	
	to limitation in the previous year	
	causing the increase did not	would be required.
	produce program crops, or	
	products, or participation in a	
	program subject to limitation in	
	the previous year	
no overall increase in the	leaving the farming operation	would be required
*number of "persons" in the	continues to farm any land that	*unless offset by a
joint operation because of*	was part of the previous year's	decrease in
1 or more of the members in	joint operation	"persons" in the
the previous year leaving the		joint operation*
joint operation	leaving the farming operation	would not be
	does not farm any land that was	required.
	part of the previous year's joint	_
	operation	

Notes: If the increase in land provision is used for a substantive change, the 20 percent increase in land would be calculated from the amount of land that was in the joint operation in the previous year.

The 20 percent increase in land could be obtained in either of the following ways:

- the joint operation increases the land in the farming operation
- the individual or entity that left the joint operation, if applicable, increases the amount of land farmed.

95 Substantive Change Rule for Joint Operations (Continued)

D Other Provisions

Other than according to subparagraphs B and C, a substantive change is required when both of the following apply:

- at least 1 of the members of the joint operation did not produce program crops * * * or participate in CRP in the previous year
- the joint operation will operate any of the land that was in the farming operation of members who did produce program crops * * * or participate in CRP in the previous year.

Note: If the increase in land provision is used, the 20 percent increase in land shall be calculated from the amount of land that was in the previous year's joint operation.

E Example 1, Joint Operation Existed - Increase in Persons

Situation: Partnership ABC produced program crops last year. This year Individual D buys an equal share of Partnership ABC. Individual D did produce program crops last year.

Determination: A substantive change is not required because Individual D is an old producer; therefore, there has been no increase in "persons."

F Example 2, Joint Operation Existed - Increase in Persons

Situation: Partnership ABC produced program crops last year. This year Individual D buys an equal share of Partnership ABC. Individual D did not produce program crops last year. Partnership ABC's farming operation last year consisted of 1,000 acres.

Determination: A substantive change is required. If the increase in land provision is used, the 20 percent increase is based on the 1,000 acres Partnership ABC operated last year.

95 Substantive Change Rule for Joint Operations (Continued)

G Example 1, Joint Operation Existed - No Overall Increase in "Persons"

Situation: Partnership ABC produced program crops last year.

- This year Individual C sells his share of Partnership ABC to Individual D. Individual D did not produce program crops last year.
- Partnership ABC's farming operation last year consisted of 1,000 acres.
- Individual C will farm 300 acres of the land that was in Partnership ABC's farming operation last year.

Determination: A substantive change would be required before recognizing Individual D as a "person."

- One way of doing that would be if Partnership ABC added 200 acres (20 percent of 1,000) to its farming operation that was not in Partnership ABC's farming operation last year.
- Individual C could also meet the requirement if Individual C farmed 200 acres of land that was not in Partnership ABC's farming operation last year.

H Example 2, Joint Operation Existed - No Overall Increase in "Persons"

Situation: Partnership ABC produced program crops last year.

- This year Individual C sells his share of Partnership ABC to Individual D. Individual D did not produce program crops last year.
- Partnership ABC's farming operation last year consisted of 1,000 acres.
- Individual C will not farm any of the land that was in Partnership ABC's farming operation last year.

Determination: A substantive change would not be required because there was no increase in the number of "persons" in the farming operation.

I Example 1, Other Provisions

Situation: Individual A produced program crops on a 600-acre farming operation last year. Individual B produced program crops on a 400-acre farming operation last year. This year Individuals A, B, and C form an equal partnership and will produce program crops on a farming operation that includes some of the land that was in Individual A's farming operation last year.

Determination: A substantive change would be required before recognizing Individual C as a "person." One way of doing that would be if Partnership ABC added 200 acres (20 percent of 1,000) to its farming operation that was not part of the farming of either Individual A or B in the previous year.

J Example 2, Other Provisions

Situation: Partnership AB produced program crops on a 600-acre farming operation last year and continue to farm part of the 600 acres this year.

- Individual C did not produce program crops last year.
- This year Individuals B and C form an equal partnership and will produce program crops on a farming operation that includes some of the land that was in Partnership AB's farming operation last year.

Determination: A substantive change would be required before recognizing Individual C as a "person."

- One way of doing that would be if Partnership BC added 120 acres (20 percent of 600) to its farming operation that was not part of the farming operation of Partnership AB.
- Another way of meeting the substantive change would be if Partnership AB added 120 acres (20 percent of 600) to its farming operation that was not part of the farming operation last year.

*--K Example 1

Situation: Joint Operation ABCD was determined 4 "persons" for program payment limitation purposes in the previous year. This year, and before April 1, AB limited liability company and CD limited liability company were added and a total of 6 "persons" were requested, all with equal shares. Neither of the new members farmed or participated in the farm programs before. Interest in equipment held by the original 4 partners was gifted to each of the new members.

Determination: Substantive change would be required because of the increase in the number of "persons" in the farming operation. The gifting of equipment interest to each of the new members would meet the requirement if the amount was at least equal to the commensurate share of each new member.

L Example 2

Situation: Joint Operation Dollar Farms, comprised of individuals E, F, G, and H, was determined 4 "persons" for program payment limitation purposes in the previous year. This year, and before April 1, this joint operation was dissolved and a new joint operation Dollar Farms, comprised of individuals G, H, I, and J, was formed with a new tax identification number. The same land is farmed and the same equipment, all previously leased by the "old" Dollar Farms, is now leased by the "new" Dollar Farms.

Determination: Substantive change would not be required since there is not an increase in the number of "persons" for payment limitation purposes.--*

M Substantive Change Not Met

If there is an increase in the number of "persons" in a farming operation, that results in applying the substantive change provisions, and a substantive change is not met:

- continue to recognize the "persons" for payment limitation purposes that were recognized in the previous year
- consider the "new person" who did not meet the substantive change ineligible for payment.

96 Substantive Change Rule for Entities

A Produced Program Crops Previous Year

*--If an entity produced program crops, or products, or participated in a program subject to limitation in the previous year, a substantive change is **not** required.--*

B Did Not Produce Program Crops Previous Year

If an entity did not produce program crops, or products, or participate in a program subject to limitation in the previous year and stockholders, heirs, or beneficiaries who produced program crops, or products, or participated in a program subject to limitation in the previous year own, directly or indirectly, 50 percent or more of the interest in the entity and the entity will:

• operate land that was in the farming operation of members who produced program crops, or products, or participated in a program subject to limitation in the previous year, a substantive change **would** be required

Note: If the increase in land provision is used, the 20 percent increase in land shall be calculated from the amount of land that was in the farming operation of members who produced program crops, or products, or participated in a program subject to limitation in the previous year.

• **not** operate any land that was in the farming operation of members who produced program crops, or products, or participated in a program subject to limitation in the previous year, a substantive change would **not** be required.

C Ownership Change

Any legal and bona fide change in the ownership of a corporation must be recognized, regardless of the amount of stock involved.

96 Substantive Change Rule for Entities (Continued)

D Example 1

Situation: Individual A produced program crops on a 600-acre farming operation last year. Individual B produced program crops on a 400-acre farming operation last year. Individual C did not produce program crops last year.

- This year Individuals A, B, and C form a corporation with equal shares and will produce program crops on a farming operation that includes some of the land that was in Individual A's farming operation last year.
- Individuals A and B will also farm this year.

Determination: A substantive change would be required before Corporation ABC would be recognized as a "person" in accordance with subparagraph B. One way of doing that would be if Corporation ABC added 200 acres (20 percent of 1,000) to its farming operation that was not part of the farming operation of either Individual A or B in the previous year.

E Example 2

Situation: Individual A produced program crops on a 600-acre farming operation last year. Individuals B and C did not produce program crops last year. This year Individuals A, B, and C form a corporation with equal shares and will produce program crops on a farming operation that includes some of the land that was in Individual A's farming operation last year.

Determination: A substantive change would not be required because less than 50 percent of the corporation is owned by Individual A, the member who produced program crops.

96 Substantive Change Rule for Entities (Continued)

F Example 3

Situation: Individual A produced program crops on a 600-acre farming operation last year. Individual B produced program crops on a 400-acre farming operation last year. Individual C did not produce program crops last year. This year Individuals A, B, and C form a corporation with equal shares and will produce program crops on a farming operation that is composed of land that was operated in the previous year by Individual Z. Individual Z no longer farms.

Determination: A substantive change would not be required because none of the land operated by the corporation was operated by Individual A or B in the previous year.

G Substantive Change Not Met

If there is an increase in the number of "persons" in a farming operation, that results in applying the substantive change provisions, and a substantive change is not met:

- continue to recognize the "persons" for payment limitation purposes that were recognized in the previous year
- consider the "new person" who did not meet the substantive change ineligible for payment.

97 Two or More Rules Apply

A Two or More Rules Are Applicable

If 2 or more rules appear to be applicable, apply the rule that is most restrictive on whether a substantive change is required.

B Example

Situation: In the previous year, Individuals A and B had separate farming operations and both produced program crops.

For the current year, Individuals A and B form:

- Corporation AB that is composed of Individuals A and B who each have a 50 percent ownership interest
- AB Joint Operation that is composed of Individual A, Individual B, and Corporation AB, each having a one-third share.

Determination: Subparagraph 95 D applies and provides that if the increase in land provision is used, the 20 percent increase in land shall be calculated from the amount of land that was in the previous year's joint operation. If the most restrictive rule is not applied, no substantive change would appear to be required if the increase in land provision is used since the joint operation did not farm in the previous year. However, paragraph 96 applies and a substantive change is required.

98-108 (Reserved)

Section 6 "**Person**" **Determinations**

109 Overview

A

Introduction

This section explains general provisions relating to "person" determinations.

B In This Section

The following paragraphs are included in this section.

Paragraph	Title	Page
110	Defining "Person"	2-152
111	Two or More Rules Apply	2-153
112	Combined Individuals or Entities	2-154
113	Assumed Name Operations	2-155
114	Resolving "Persons"	2-156

A Definition

A "person" is:

- an individual, or an individual participating as a member of a joint operation or similar operation
- a corporation, joint stock company, association, limited stock company, limited partnership, irrevocable trust, revocable trust together with the grantor of the trust, estate, or charitable organization including any entity participating in the farming operation as a partner in a general partnership, a participant in a joint venture, a grantor of a revocable trust, or a participant in a similar entity
- a State, political subdivision, or agency thereof.

Note: A cooperative association of producers that market commodities *--shall **not** be considered the "person," and payments and benefits thereby limited for the commodities marketed for the producers.--*

B Separate "Person" Requirements

For an individual or entity to be considered a separate "person," the individual or entity must:

- have a separate and distinct interest in the land or crop involved
- exercise separate responsibility for this interest
- maintain funds or accounts separate from that of any other individual or entity for this interest.

Note: A member of a joint operation is considered to have met these requirements if the joint operation meets these requirements.

110 Defining "Person" (Continued)

*--C Business Practices and "Person" Status

Business practices and activities that may adversely affect the ability of an individual or entity to meet requirements to be considered a separate "person" include:

- common bank and loan accounts for multiple farming operations
- cross collateralization the same assets, such as growing crops, program payments, crop and crop insurance proceeds, are pledged by multiple producers as security for a loan or multiple loans
- use of accounting ledgers rather than actual bank and supplier accounts
- farm operating loans are guaranteed or secured by assets of other farming operations, individuals, and entities.--*

111 Two or More Rules Apply

A Rule

If 2 or more rules appear to be applicable, apply the rule that is most restrictive on the number of "persons".

112 Combined Individuals or Entities

A Rule

When 2 or more individuals or entities are determined to be 1 "person" for payment limitation purposes:

- the determination applies to all programs subject to the provisions of this handbook
- the allowable payment may be distributed:
 - as agreed to by all parties

Note: The amount for each producer may not exceed the producer's commensurate share.

• by COC, with DD concurrence, if the parties cannot agree.

Note: COC shall distribute payments fairly and equitably.

113 Assumed Name Operations

A

Definition

An <u>assumed name operation</u> is a farming operation that conducts itself using a business name.

В

Example

Jane Smith conducts her farming operation under the name of Smith Enterprises.

C Making Determinations

When making determinations for an assumed name operation, the determination will be for the:

- individual if the individual owns the farming operation but uses an assumed name to conduct the operation
- owner of the business if the farming operation is conducted under the same name as another business owned by the individual.

A

Introduction An entity or joint operation filing CCC-502 may have members, etc. which

are entities.

B

Required The responsibility for making "person" determinations extends to whatever

Determinations level is required to resolve all entities.--*

115-128 (Reserved)

Section 7 "Actively Engaged" Determinations

129 Overview

A Introduction

For an individual or entity to be eligible to receive specified payments, that individual or entity must be determined "actively engaged in farming".

B In This Section

The following subsections are included in this section.

Subsection	Title	Page
1	"Actively Engaged" Considerations	2-172
2	Specific Rules for Contributions	2-201

Subsection 1 "Actively Engaged" Considerations

130 Overview

A Introduction

This subsection explains general provisions relating to "actively engaged in farming" determinations.

B In This Subsection

The following paragraphs are included in this subsection.

Paragraph	Title	Page
131	General Considerations	2-173
132	Landowner Exemption	2-177
133	Landlord	2-178.5
134	Percent of Cropland Factor	2-181

131 General Considerations

A Introduction

For an individual or entity to be considered "actively engaged in farming," the participant must make a significant contribution of certain farming inputs. This paragraph lists and defines these contributions.

B General Provisions

In general, for an individual or entity to be considered "actively engaged in farming," the requirements of this table must be met.

Item	Requirement				
1	Significant "left-hand" contributions to the farming operation of 1 or a				
	combination of the following:				
	• capital				
	• land				
	equipment.				
	Note: See paragraphs 274 and 295 for exceptions.				
2	Significant "right-hand" contributions to the farming operation of 1 or a				
	combination of the following:				
	active personal labor				
	active personal management.				
	Note: See paragraph 132 for exception.				
3	A claimed share of the profits or losses from the farming operation that is				
	commensurate with contributions to the farming operation.				
4	Contributions that are at risk.				

C Definition of Capital

For payment limitation purposes, capital consists of the funding * * * provided by an individual or entity to the farming operation for the operation to conduct farming activities.

131 General Considerations (Continued)

D Definition of Land

For payment limitation purposes, <u>land</u> is farmland consisting of cropland, pastureland, wetland, or rangeland that meets the specific requirements of the applicable program.

E Definition of Equipment

For payment limitation purposes, <u>equipment</u> is the machinery and implements needed by the farming operation to conduct activities of the farming operation.

This includes:

- machinery and implements needed for:
 - land preparation, planting, cultivating, or harvesting of the crops involved
 - establishing and maintaining conservation cover crops or conservation use acreages
 - conducting livestock operations
- irrigation equipment that is:
 - not of a permanent nature
 - commonly used in the area.

F Definition of Active Personal Labor

<u>Active personal labor</u> is defined as personally providing physical activities necessary in a farming operation.

These activities include physical activities:

- involved in land preparation, planting, cultivating, harvesting, and marketing of agricultural commodities
- required to establish and maintain conserving cover crops or conserving use acreages
- required in livestock operations.

131 General Considerations (Continued)

G Active Personal Management

Active personal management is defined as personally providing:

- the general supervision and direction of activities and labor involved in the farming operation
- services, whether performed on-site or off-site, reasonably related and necessary to the farming operation, including any of the following:
 - supervision of activities necessary in the farming operation
 - business-related actions that include discretionary decision making
 - evaluation of the financial condition and needs of the farming operation
 - assistance in structuring or preparing financial reports or analyses for the farming operation
 - consultations in or structuring of business-related financing arrangements for the farming operation
 - marketing and promoting agricultural commodities produced by the farming operation
 - acquiring technical information used in the farming operation
 - any other management function necessary to conduct the farming operation and for which the operation would ordinarily be charged a fee.

131 General Considerations (Continued)

H Hybrid Seed Producers

The existence of a hybrid seed contract for a producer shall not be taken into account when making an "actively engaged in farming" determination with respect to the producer. However, all other "actively engaged in farming" provisions shall apply.

132 Landowner Exemption

A Rule

A landowner shall be considered "actively engaged in farming" with respect to the owned land if all of the following requirements are met.

Item	Requirement		
1	The landowner contributes owned land to the farming operation for which the		
	landowner receives rent or income for use of the land based on the land's		
	production or the operation's operating results.		
2	The landowner's share of the profits or losses from the farming operation is		
	commensurate with the landowner's contribution to the operation.		
3	The landowner's contributions are at risk.		

B Other Participants That Use This Rule

This rule also applies to landowners who:

- are individuals, including individuals with a life estate in the land
- are entities, such as corporations, trust, or estates
- have an undivided interest in the land.

--Note: For revocable or living trusts, the landowner exemption "for actively engaged in farming" cannot be extended to the grantor since only the trust has equitable interest in the land.--

132 Landowner Exemption (Continued)

B Other Participants That Use This Rule (Continued)

• are members of a joint operation if the joint operation holds title to the land.

Note: This rule applies to joint operations only if 1 of the following applies:

the members submit documentation to show the title to the land owned by the
joint operation will revert to the individual members after dissolution of the
--joint operation according to each member's share in the joint operation--

Note: This requirement is considered met if the documentation provides that upon dissolution of the joint operation, the land will be sold and the proceeds divided according to each member's share in the joint operation.

• if there is no documentation otherwise and the Regional Attorney advises that State law provides that upon dissolution of the joint operation the land will be sold and the proceeds divided according to each member's share in the joint operation.

133 Landlord

A Rule

A landlord who is not a landowner shall be considered to be "actively engaged in farming" under the same rules as any other individual or entity that is not a landowner.

Notes: If the landlord provides leased or rented land to an operation in return for a share of the crop, the land will be considered as a contribution. Other contributions, as applicable, are required.

--See paragraph 172 for cash-rent tenant requirements.--

B Example 1

Situation: Landowner A cash leases land to Individual B. Individual B subleases the land to Operator C. Individual B contributes land and does not contribute a significant amount of active personal labor or active personal management to the farming operation.

Determination: Individual B is not "actively engaged in farming." Individual B cannot be considered to be "actively engaged in farming" because of the landowner provision, since Individual B is a landlord and not a landowner. Landowner A is not "actively engaged" on this farming operation since cash rent is received for the use of the land, but may be "actively engaged" with respect to another farming operation. A separate determination will be made for Operator C.

133 Landlord (Continued)

C Example 2

Situation: Individual D cash leases land from Landowner E. Individual D subleases the land to Producer C on a share-rent basis. Individual D contributes the land and active personal management to the farming operation.

Determination: Because Individual D cash rents the land from Landowner E. Individual D:

• is a cash-rent tenant.

Note: A cash-rent tenant is eligible to receive program payments on the cash rented land, if the cash-rent tenant provides a significant contribution of either of the following:

- active personal labor and capital, equipment, or land
- active personal management and equipment.
- is not the landowner and cannot be considered "actively engaged in farming" because of the landowner provision.

Because Individual D has provided a significant contribution of land and management, Individual D can be considered "actively engaged in farming". However, Individual D is **ineligible** to receive program payments on the cash rented land, because the necessary contributions for a cash-rent tenant were not made.

A separate determination will be made for Producer C.

Landowner E is not considered "actively engaged in farming" for this farming operation, but may be considered "actively engaged in farming" for another farming operation.

134 Percent of Cropland Factor

A Introduction

In some cases, producers may only be eligible for payment for a portion of the cropland in the farming operation. Therefore, FSA shall determine the percentage of the farming operation that is eligible for payment. This is determined based on the percent of cropland.

B When to Use

Use "percent of cropland" factor when a producer:

- does not provide a significant contribution of active personal labor or active personal management to the entire farming operation
- is "actively engaged in farming" and eligible for payment on a portion of the land in the farming operation because of the landowner provision
- is a cash-rent tenant and is ineligible for payment for the cash-rented land.

Note: The automated system does not handle cases where the producer is "actively engaged" on some but not all farming operations.

C Applying the Factor

The "percent of cropland" factor shall be applied to all program payments earned by the producer on each farm within the farming operation.

D Determining the Factor

Determine a "percent of cropland" factor according to this table. CCC-504 may be used.

Step	Action				
1	List the total cropland acres for each farm in the producer's farming operation				
	and total the acres.				
2	List the cropland acres owned by the producer on each of those farms and total				
	the acres.				
	Note: Also include cropland acres that are not cash-rented and for which the				
	producer meets the requirements to be eligible for payment.				
3	Divide the result of step 2 by the result of step 1.				
4	Multiply the factor from step 3 times the producer's payments earned on each				
	farm.				
5	Pay the producer the adjusted payment allowed for each farm as determined by				
	step 4.				

E Example of CCC-504 (Optional)

This example shows how CCC-504 (Optional) may be used to determine the "percent of cropland" factor.

C-504 (OPT		EPARTMENT OF AGRICULTURE	I	1. PROGRAM YEAR	
1-60)	WORKSHEET TO	Cannody Creds Corporator RI END SHARES A	MD	1991 2. STATE	3. county
Di	ETERMINE PERCENT			IA	Warren
	N I - BLENDING A PROD	UCER'S SHARE OF P	ROGRAM CROPS, A	CR, CU FOR PAYMENT	, AND CRP'
MODUCER NAME	Farms Iss				
MCGIYNN FARM NUMBER	Farms, Inc.	OR LAND USE	ACRES	PERCENT SHARE	ACRE SHARE
PARENTAL PROPERTY		#	7	PERCENI SHARE	ACRE SHARE
•		•	ľ.		
<u> </u>					
		or	TAL	TOTAL	
	of column 9 by the total			ducer's blended share	
SEC	TION I I - DETERMINING A	ADJUSTED PAYMENT	Column 14 allvide the ball	RCENT OF CHOPLAND	Column 16 multiply the pe
			cropland acres owned by the total cropland acres in the		of cropland factor by the producer's payments a amo
			producer's terming operator	,	each farm to get the produ adjusted payments allower
			to get the percent of creptand factor. This factor		
			applies to each payment earned by the producer.		
FARM NUMBER	CROPLAND ACRES OWNED	TOTAL CROPLAND ACRES	PERCENT OF C 1 YEARS	PRODUCER PAYMENTS EARNED BY FARM	ADJUSTED PAYMEN
11	12	13		16	10 -
16	75.0	275.0	.1630	20544.00	3349.00
25		185.0		9213.00	1502.00
			1		
·····	<u> </u>		4		
***			7		
		 	4		
		 			1
TOTALS	75.0	460.0	.1630	29757.00	4851.00
IARKS					

*--F Example 1

In this example, Sam Brown hires all labor and management necessary to conduct the farming operation.

	Farm 20 Tract 1 - 100 acres	
Operator - Sam Brown	Tract 1 - 100 acres	
Owner - Sam Brown		
Rental - N/A		
	Farm 20	
	Tract 2 - 100 acres	
Operator - Sam Brown		
Owner - Pete Smith		
Rental - Cash lease		

Result:

The farming operation for Sam Brown is the entire acreage on Farm 20. There is no farming operation for Pete Smith because he does not have an interest in any crop or crop proceeds.

Because Sam Brown does not provide a significant "right hand" contribution to the farming operation, he may only be considered "actively engaged in farming" under the landowner exemption for that portion of the farming operation represented by land he owns.

Sam Brown owns 50 percent of the cropland in his farming operation. Therefore, payments to Sam Brown would be subject to a percent of cropland factor of 50 percent.--*

*--G Example 2

This example is the same as example 1, except that the tracts are not combined as 1 farm. In this example, Sam Brown hires all labor and management necessary to conduct the farming operation.

	Farm 21 100 acres
Operator - Sam Brown	
Owner - Sam Brown	
Rental - N/A	

ı	
	Farm 22
	100 acres
	Operator - Sam Brown
	Owner - Pete Smith
	Rental - Cash lease

Result:

The farming operation for Sam Brown is the entire acreage on Farm 21 and Farm 22. There is no farming operation for Pete Smith because he does not have an interest in any crop or crop proceeds.

Because Sam Brown does not provide a significant "right hand" contribution to the farming operation, he may only be considered "actively engaged in farming" under the landowner exemption for that portion of the farming operation represented by land he owns.

Sam Brown owns 50 percent of the cropland in his farming operation. Therefore, payments to Sam Brown would be subject to a percent of cropland factor of 50 percent.--*

*--H Example 3

In this example, Sam Brown hires all labor and management necessary to conduct the farming operation.

Farm 23 100 acres

Operator - Sam Brown

Owners - Sam Brown and Pete Smith (undivided joint interest)

Rental - Cash lease

Result:

Because Sam Brown does not provide a significant "right hand" contribution to the farming operation, he may only be considered "actively engaged in farming" under the landowner exemption for that portion of the farming operation represented by land he owns.

Because Sam Brown has an undivided ownership interest in the entire acreage in his farming operation, the percent of cropland owned is 100 percent. Accordingly, Sam Brown is "actively engaged in farming" on 100 percent of his farming operation and is eligible to receive 100 percent of the payment earned.--*

I Example 4

In this example, Sam Brown and Pete Smith each have a 50 percent share in the partnership. The partnership and the members do not have any other farming interests not indicated. Sam Brown shares in the pro rata share of all crops, regardless of where the crops are planted. The partnership agreement stipulates that upon dissolution, the land ownership will revert to the members according to their current shares of the partnership. The Brown and Smith partnership hires all labor and management necessary to conduct the farming operation.

Farm 24 Tract 1 - 100 acres

Operator - Brown and Smith, a general partnership

Owner - Sam Brown

Rental - .3333 crop share

Farm 24 Tract 2 - 100 acres

* * *

Owner - Brown and Smith, a general partnership

Rental - N/A

Result:

The partnership's farming operation is the entire acreage in Farm 24.

*--Sam Brown's farming operation is the acreage in tract 1.

Because the members of the partnership do not provide a significant "right-hand" contribution to the farming operation, the members of the partnership are only considered to be "actively engaged in farming" under the landowner exemption for that portion of their farming operation represented by owned land. Therefore, a percent of cropland factor of 50 percent would apply to payments made to the partnership.

A percent of cropland factor of 100 would apply to Sam Brown since he is considered to be "actively engaged in farming" on his entire farming operation.--*

Example 5

This example is similar to example 4, except that the tracts are not combined as 1 farm. In this example, Sam Brown and Pete Smith are members of Brown and Smith Partnership. Neither the partnership nor the members have any other farming interests not indicated. The partnership agreement stipulates that upon dissolution, the land ownership will revert to the members according to their current shares of the partnership. Brown and Smith Partnership hires all labor and management necessary to conduct the farming operation.

Farm 25 100 acres

Operator - Brown and Smith, a general partnership

Owner - Sam Brown Rental - .3333 crop share

Farm 26 100 acres

Operator - Brown and Smith, a general partnership

Owner - Brown and Smith, a general partnership

Rental - N/A

Result:

The partnership's farming operation consists of Farm 25 and Farm 26. Sam Brown's farming operation consists of the acreage in Farm 25, only. Because neither member of the partnership provides a significant "right hand" contribution to the farming operation, the members of the partnership may not be considered "actively engaged in farming" on the entire farming operation under the individual or joint operation provisions. The members of the partnership, as landowners of Farm 26, are considered "actively engaged in farming" under the landowner exception.--*

*--J Example 5 (Continued)

Sam Brown, as individual landowner of farm 25, is considered "actively engaged in farming" under the landowner exception. This is 100 percent of Sam Brown's individual farming operation. Sam Brown's interest in the partnership is a separate farming operation.

The partnership owns 50 percent of the cropland in its farming operation. Therefore, the members of the partnership are "actively engaged in farming" on 50 percent of the partnership's farming operation and it is entitled to receive 50 percent of its earned payment on each farm in the farming operation.

K Example 6

In this example, Brown, Smith, Black, and Jones Partnership is made up of the 4 individual landowners. The partnership and the members of the partnership do not have any other farming interests. Each farm is of equal size and value. The contributions of each partner are commensurate and at risk. Each of the landowners contribute their own land to the partnership, so no rent will be paid. All payments go to the partnership.

The partnership hires all labor and management necessary to conduct the farming operation.

Farm 27 100 acres

Operator - Brown, Smith, Black, and Jones, a general partnership

Owner - Sam Brown

Rental - N/A

___>

*--K Example 6 (Continued)

Farm 28 100 acres

Operator - Brown, Smith, Black, and Jones, a general partnership

Owner - Pete Smith

Rental - N/A

Farm 29 100 acres

Operator - Brown, Smith, Black, and Jones, a general partnership

Owner - Henry Black

Rental - N/A

Farm 30 100 acres

Operator - Brown, Smith, Black, and Jones, a general partnership

Owner - Bill Jones

Rental - N/A

Result:

The farming operation for the partnership consists of all the acreage in farms 27, 28, 29, and 30. Because the members do not provide "right hand" contributions, the members of the partnership are not "actively engaged in farming" under the individual or joint operation provisions. However, each individual is "actively engaged in farming" with respect to the actual land owned under the landowner exception.

Because the members of the partnership are not "actively engaged in farming" on the entire farming operation, only that portion earned with respect to the owned land may be paid. The percent of cropland owned by each owner is 25 percent. Accordingly, a 25 percent of cropland factor would be applied to the partnership's payment on each farm.--*

135-148 (Reserved)

Subsection 2 Specific Rules for Contributions

149 Overview

A Introduction

This subsection explains specific rules for contributions required for "actively engaged in farming" determinations.

B In This Subsection

The following paragraphs are included in this subsection.

Paragraph	Title	Page
150	Significant Contribution of Capital, Equipment, and Land	2-202
151	Specific Rules for Capital	2-203
152	Specific Rules for Equipment	2-205
153	Specific Rules for Land	2-208
154	Significant Contribution of Active Personal Labor or	2-211
	Management	
155	Specific Rules for Active Personal Labor or Management	2-212
156	Inputs for Commensurate Contributions	2-213
157	Determining Commensurate Contributions	2-215
158	Blended Shares	2-218
159	Determining Contributions "At Risk"	2-220

150 Significant Contribution of Capital, Equipment, and Land

A Introduction

When a significant contribution of capital, equipment, or land is required, use the rule in this paragraph to determine what is considered "significant."

B Rules for Significant Contributions

This table shows the general rules for determining when a significant contribution is provided to a farming operation by an individual or entity.

Item	Rule		
Capital	The capital must have a value equal to at least 50 percent of the		
	individual's or entity's commensurate share of the total capital		
	necessary to conduct the farming operation, excluding any outlays		
	of capital for land or equipment.		
Equipment	The equipment must have a rental value equal to at least 50 percent		
	of the individual's or entity's commensurate share of the total		
	rental value of the equipment necessary to conduct the farming		
	operation.		
Land	The land must have a rental value equal to at least 50 percent of the		
	individual's or entity's commensurate share of the total rental		
	value of the land necessary to conduct the farming operation.		
	Note: Share rented land is a contribution of the landlord, not the share renter.		
Any combination of	The combined contribution of capital, equipment, and land must		
capital, equipment,	have a value equal to 30 percent of the individual's or entity's		
and land	commensurate share of the total value of the farming operation.		

151 Specific Rules for Capital

A Introduction

For capital to be a significant contribution to the farming operation, the capital contributed must meet the requirements of this paragraph.

B General Rule

The capital must be contributed directly to the farming operation from a fund or account separate and distinct from that of any other individual or entity with an interest in the farming operation.

Capital contributions to a farming operation **do not** include:

- the value of labor or management
- outlays for land or equipment.

C Source of Capital

The capital may be a direct out-of-pocket input of either of the following:

- a specified sum by the individual, entity, joint operation, members of a joint operation, or combined State producer
- an amount borrowed by the individual or entity.

--Note: Current year advance program payments, such as advance direct payments, are not considered a capital contribution for purposes of meeting the requirements of "actively engaged in farming." The applicant is not eligible to receive such program payments until after the determination of "actively engaged in farming" is made by COC or reviewing authority.--

151 Specific Rules for Capital (Continued)

D Borrowed Capital

Capital used as a significant contribution may be borrowed. The rules in this table apply to borrowed capital.

IF the farming operation is	
conducted by	THEN borrowed capital must
any of the following:	• be contributed directly to the farming operation by the applicable individual, entity, or member
an individual	
a joint operation, but the capital is contributed by a	 not have been acquired as a result of a loan made to, guaranteed by, or secured by:
member of the joint operation rather than by the joint operation itself	 any other individual, joint operation, or entity that has an interest in the farming operation
• an entity	• the individual, joint operation, or entity by any other individual, joint operation, or entity that has an interest in the farming operation
	 any other individual, joint operation, or entity in whose farming operation this individual, joint operation, or entity has an interest.
a joint operation in which the capital is contributed by the joint operation rather than by	• be contributed directly to the farming operation by the joint operation
any members	• not have been acquired as a result of a loan made to, guaranteed by, or secured by:
	 any individual, entity, or joint operation that has an *interest in the farming operation, except members of the joint operation to which the loan is made
	Note: Refer to the example in subparagraph 296 C*
	 the joint operation by any individual, entity, or other joint operation that has an interest in the farming operation
	 any individual, entity, or other joint operation in whose farming operation this joint operation has an interest.

152 Specific Rules for Equipment

A Introduction

To be credited as a significant contribution to the farming operation, owned or leased equipment must meet the requirements of this paragraph.

B Leased Equipment

*--The equipment may be leased from any individual, entity, or joint operation, but use the following table to determine if restrictions apply.

IF the equipment is leased from	THEN
another individual, entity, or joint	the producer must:
operation that has an interest in the	
farming operation	• be able to prove to COC that the equipment
a joint operation that has 1 or more	was leased at a fair market value
members in common with the producer	
to whom the equipment is leased	 make the payment within the time
	determined by COC to be reasonable and
	customary for the area, taking into
	consideration whether the equipment is
	leased by the hour, day, or acre, or on an
	annual basis.
an individual, entity, or joint operation	the restrictions provided in this table do not
not otherwise indicated in this table	apply.

___*

152 Specific Rules for Equipment (Continued)

C Financing Rules for Equipment

The restrictions on financing for equipment in this table apply to both owned and leased equipment contributed for credit as a significant contribution.

IF the farming operation is	
conducted by	THEN the equipment must
any of the following:	• be contributed directly to the farming operation by the applicable individual, entity, or member
an individual	• not have been acquired as a result of a loan made to,
 a joint operation, but the equipment is contributed by a member 	guaranteed by, or secured by:
an entity	 any other individual, joint operation, or entity that has an interest in the farming operation
	• the individual, joint operation, or entity by any other individual, joint operation, or entity that has an interest in the farming operation
	 any other individual, joint operation, or entity in whose farming operation this individual, joint operation, or entity has an interest.
a joint operation in which the equipment is contributed by the joint operation	• be contributed directly to the farming operation by the joint operation
	 not have been acquired as a result of a loan made to, guaranteed by, or secured by:
	 any individual, entity, or joint operation that has an *interest in the farming operation, except members of the joint operation to which the loan is made
	Note: Refer to the example in subparagraph 296 C*
	 the joint operation by any individual, entity, or other joint operation that has an interest in the farming operation
	 any individual, entity, or other joint operation in whose farming operation this joint operation has an interest.

152 Specific Rules for Equipment (Continued)

D Effects of Borrowed Capital on Equipment Contribution

If any capital was borrowed by the individual, entity, or joint operation from any other individual, entity, or joint operation with an interest in the farming operation, the cash-leased equipment will not be considered as a significant contribution unless the individual, entity, or joint operation can prove to COC that sufficient capital was available from another source to pay the cash lease.

E Occasional Exchange of Equipment

The occasional exchange of equipment, including labor, with a neighbor will not affect the contribution determination if each producer has adequate equipment, through ownership or lease, to conduct his or her own farming operation in a manner normally acceptable for the area.

153 Specific Rules for Land

A Introduction

To be considered a significant contribution to the farming operation, owned or cash leased land must meet the requirements of this paragraph.

B Leased Land

The land may be leased from any individual, entity, or joint operation.

If the land is leased from another individual, entity, or joint operation that has an interest in *--any crop or crop proceeds in the farming operation, the producer must:

- be able to prove to COC that the land was leased at a fair market value
- make the payment within the time determined by COC to be reasonable and customary for the area.--*

Note: Share-rented land is a contribution of the landlord, not the share renter.

153 Specific Rules for Land (Continued)

C Financing Rules for Land

The restrictions in this table apply to both owned and leased land contributed for credit as a significant contribution.

IF the operation is conducted	
by	THEN the land must
any of the following:	be contributed directly to the farming operation by the applicable individual, entity, or member
an individual	not have been acquired as a result of a loan (including land
a joint operation, but the land is contributed by a member	acquired by "Contract of Deed", "Deed of Trust", "Land Contract", or other similar arrangement) made to, guaranteed by, or secured by:
an entity	
	 any other individual, joint operation, or entity that has an interest in the farming operation
	• the individual, joint operation, or entity by any other individual, joint operation, or entity that has an interest in the farming operation
	 any other individual, joint operation, or entity in whose farming operation this individual, joint operation, or entity has an interest.
a joint operation in which the land is contributed by the joint operation	be contributed directly to the farming operation by the joint operation
	not have been acquired as a result of a loan (including land acquired by "Contract of Deed", "Deed of Trust", "Land Contract", or other similar arrangement) made to, guaranteed by, or secured by:
	 any individual, entity, or other joint operation that has an *interest in the operation, except members of the joint operation to which the loan is made
	Note: Refer to the example in subparagraph 296 C*
	• the joint operation by any individual, entity, or other joint operation that has an interest in the farming operation
	 any individual, entity, or other joint operation in whose farming operation this joint operation has an interest.

153 Specific Rules for Land (Continued)

D Effects of Borrowed Capital on Land Contribution

If any capital was borrowed by an individual, entity, or joint operation from any other individual, entity, or joint operation with an interest in the farming operation, cash leased land will not be considered as a significant contribution unless the individual, entity, or joint operation can prove to COC that sufficient capital was available from another source to pay the cash lease.

154 Significant Contribution of Active Personal Labor or Management

A Introduction

[7 CFR 1400.3] When a significant contribution of active personal labor or active personal management is required, use the rules in this paragraph to determine what is considered "significant."

B Rules on Significant Contribution

This table shows the general rules for determining when a significant contribution is provided to a farming operation by an individual or entity.

Item	Rule
Active personal labor	The active personal labor must be an amount that is the smaller of:
	•*1,000 hours per either FY or crop year*
	• 50 percent of the total hours that would be required to
	conduct a farming operation comparable in size to this
	individual's or entity's commensurate share in the farming operation.
Active personal	The contribution of active personal management must be critical
management	to the profitability of the farming operation, taking into
	consideration the individual's or entity's commensurate share in
	the farming operation.
Any combination of	Combined contributions of active personal labor and active
labor and management	personal management must have a critical impact on the
	profitability of the farming operation in an amount at least equal
	to the significant contribution of either consideration when taken
	alone.

Note: If a member of a joint operation receives a guaranteed payment for any part of a contribution of labor or management, exclude all of the specific type of contribution for which payment is received.

155 Specific Rules for Active Personal Labor or Management

A Introduction

It is difficult to measure a significant contribution of management. The required hours of labor will be different in 1 type of farming operation than in another. In some cases, it is difficult to distinguish between labor and management.

B Basis for Decisions

Decisions must be based on COC's best judgement considering:

- the requirements in this section
- the intent of these provisions is to provide program benefits to bona fide farmers, personally providing meaningful inputs on the farm.

Note: COC's are given enough discretion to make the subjective decisions required.

C Requiring Proof

If necessary, COC may require proof of who provides:

• labor equal to 50 percent or more of the individual's or the entity's commensurate share of the labor required

Note: Proof of labor exceeding 1,000 hours is not required.

- management input critical to the overall profitability of the farming operation
- a satisfactory contribution of a combination of labor and management.

156 Inputs for Commensurate Contributions

A Introduction

For a farming input to be considered toward satisfying the requirements of commensurate contributions, the requirements of this paragraph must be met.

B Rules for Commensurate Contributions

After the requirements for significant contributions have been met, apply the rules in this table when determining commensurate contributions.

Farming Input	General Rule	Requirements	
• Land	Include if	IF the contribution was acquired as	THEN the loan
 Capital 	contributed	a result of a loan to	must
Equipment	directly to the farming operation by the individual or	 the farming operation in which the individual or entity has an interest the individual, entity, or farming 	 bear the prevailing interest rate
	entity.	operation:	 have a repayment schedule
		by the farming operation or	
		any of its members,	normal for
		beneficiaries, or related entities	the area.
		 that was guaranteed or secured by the farming operation or any of its members, beneficiaries, or related entities. 	
 Labor 	Include all	*If a member of a joint operation rece	eives a guaranteed
 Management 	contributions of	payment for any part of a contribution of	of labor or
C	labor and	management, exclude all of the specific	type of
	management,	contribution for which payment is recei	ved*
	including hired		
	labor and hired	Note: "Draws" or advances for a mem	ber that have an
	management.	effect on the member's share of proceeds of the partnership are guaranteed payment.	

157 Determining Commensurate Contributions

A Introduction

Use the guidelines in this paragraph to determine whether contributions are commensurate with shares.

B General Rule

Total contributions that are "within reason" of being equal to the claimed share of profits and losses shall be considered commensurate.

Note: COC's shall not establish a specific tolerance for "within reason."

C Determining Contributions

Use the steps in this table to determine each individual's or entity's contributions to a farming operation.

*__

Step	Action
1	Determine the total amount of each farming input needed to conduct the farming
	operation.
2	Determine the type and amount of farming inputs provided by the individual or
	entity that meet the requirements in paragraph 156.
3	Determine the percentage of each input required to conduct the farming operation
	provided by the individual or entity.
4	Does the individual or entity provide the same percentage of all inputs required to
	conduct the farming operation?
	If yes, consider the individual or entity as providing that percentage of that percentage of the farming inputs required to conduct the farming operation.
	• If no, determine the value of the inputs provided by the individual or entity relative to the total amount of farming inputs required to conduct the farming operation.
5	Determine whether the individual's or entity's contributions to the farming
	operation are commensurate with the individual's or entity's claimed share of the
	farming operation. See subparagraph 157 D.

__*

157 Determining Commensurate Contributions (Continued)

D Determining Commensurate Shares

Use the steps in this table to determine whether contributions to a farming operation are commensurate with the claimed share of the profits or losses.

Step	Determination
1	Is the producer's farming operation participating in more than 1 program?
	• If yes, go to step 2.
	• If no, go to step 4.
2	Are the producer's total contributions to the entire farming operation
	commensurate with the claimed shares of all programs for the entire farming
	operation?
	• If yes, go to step 5.
	If no, go to step 3.
3	Are the producer's contributions to each of the programs commensurate with the
	claimed shares of each program separately?
	• If yes, go to step 5.
	• If no, do not continue.
	Note: Determine the producer to be not "actively engaged" for the farming operation.
4	Are contributions by the producer that COC considers pertinent to the farming
	operation commensurate with the claimed share of profits or losses from the
	farming operation?
	• If yes, go to step 5.
	• If no, do not continue.
	Note: Determine the producer to be not "actively engaged" for the farming
	operation.
5	Determine the producer to be "actively engaged in farming" if all other provisions
	are satisfied.

157 Determining Commensurate Contributions (Continued)

E DD Responsibility

DD is responsible for:

- verifying that no "tolerance" for commensurate contributions is established in any county
- maintaining reasonable uniformity between counties
- ensuring that the integrity of the program is maintained.

158 Blended Shares

A Introduction

Producers may have different shares of * * * crops and land uses, possibly on different farms, within a farming operation.

B When to Use

Use this procedure to blend the different shares of * * * crops and land uses to determine the producer's overall share of the farming operation.

C Determining Blended Shares

Follow this table to determine the producer's overall shares of the farming operation. CCC-504 may be used.

Step	Action
1	*List acres of crops and land uses on farms in which the producer has a share*
	* * *
2	Add the acres of the listed crops and land uses.
3	Multiply the acres of each of the listed crops and land uses by the producer's
	percent share of that crop or land use.
4	Add the results of step 3.
5	Divide the result of step 4 by the result of step 2 to determine the producer's
	blended share of the farming operation.

158 Blended Shares (Continued)

D Examples

This example shows how CCC-504 (Optional) may be used to determine blended shares.

CCC-504 (OPTIONAL) U.S. DEPARTMENT OF AGRICULTURE (04-11-89) Commodity Credit Corporation				1. PROGRAM YEAR 1992	7
	WORKSHEET TO BI	END SHARES AND	ı	2. STATE	3. COUNTY
	ERMINE PERCENT			IA	Warren
SECTION I - BLENDING 4. PRODUCER NAME		cGlynn Farms,	Inc.	, AND CRP	
5 FARM NUMBER		S LAND USE	7 ACRES	8 PERCENT SHARE	9 ACRE SHARE
16	Corn		150.0	.7500	112.5
16	Wheat		75.0	.7500	52.5
21	Wheat		50.0	.7500	37.5
25	Corn		80.0	.7500	60.0
25	Wheat		105.0	.6667	70.0
10. Divide the total o	f column 9 by the total c	TOTAL	460.0 223 = Producer's ble	TOTAL	332.5
	NING ADJUSTED PAYME	NTS ALLOWED BY PER	CENT OF CROPLAND FA Column 14 divide the total cropland acres owned by the total cropland acres in the		Column 16 multiply the percent of cropland factor by the producer's payments
	NING ADJUSTED PAYME	ENTS ALLOWED BY PER	CENT OF CROPLAND FA Column 14 divide the total cropland acres owned by the total cropland acres in the producer's farming operation to get the percent of cropland factor. The factor applies to each payment earned by the producer.		percent of cropland
	NING ADJUSTED PAYME	ENTS ALLOWED BY PER	CENT OF CROPLAND FA Column 14 divide the total cropland acres owned by the total cropland acres in the producer's farming operation to get the percent of cropland factor. The factor applies to each payment earned by the producer.		percent of cropland factor by the producer's payments earned on each farm to get the producer's adjusted payments
SECTION II - DETERMII	NING ADJUSTED PAYME 12 CROPLAND ACRES	INTS ALLOWED BY PER	CENT OF CROPLAND FA Column 14 divide the total cropland acres owned by the total cropland acres in the producer's farming operation to get the percent of cropland factor. The factor applies to each payment earned by the producer. 14 PERCENT OF CROPLAND FACTOR	15 PRODUCER PAYMENTS EARNED BY FARM	percent of cropland factor by the producer's payments earned on each farm to get the producer's adjusted payments allowed. 16 ADJUSTED PAYMENTS
SECTION II - DETERMII	NING ADJUSTED PAYME 12 CROPLAND ACRES	INTS ALLOWED BY PER	CENT OF CROPLAND FA Column 14 divide the total cropland acres owned by the total cropland acres in the producer's farming operation to get the percent of cropland factor. The factor applies to each payment earned by the producer. 14 PERCENT OF CROPLAND FACTOR	15 PRODUCER PAYMENTS EARNED BY FARM	percent of cropland factor by the producer's payments earned on each farm to get the producer's adjusted payments allowed. 16 ADJUSTED PAYMENTS
SECTION II - DETERMII	NING ADJUSTED PAYME 12 CROPLAND ACRES	INTS ALLOWED BY PER	CENT OF CROPLAND FA Column 14 divide the total cropland acres owned by the total cropland acres in the producer's farming operation to get the percent of cropland factor. The factor applies to each payment earned by the producer. 14 PERCENT OF CROPLAND FACTOR	15 PRODUCER PAYMENTS EARNED BY FARM	percent of cropland factor by the producer's payments earned on each farm to get the producer's adjusted payments allowed. 16 ADJUSTED PAYMENTS
SECTION II - DETERMII	NING ADJUSTED PAYME 12 CROPLAND ACRES	INTS ALLOWED BY PER	CENT OF CROPLAND FA Column 14 divide the total cropland acres owned by the total cropland acres in the producer's farming operation to get the percent of cropland factor. The factor applies to each payment earned by the producer. 14 PERCENT OF CROPLAND FACTOR	15 PRODUCER PAYMENTS EARNED BY FARM	percent of cropland factor by the producer's payments earned on each farm to get the producer's adjusted payments allowed. 16 ADJUSTED PAYMENTS
SECTION II - DETERMII	NING ADJUSTED PAYME 12 CROPLAND ACRES	INTS ALLOWED BY PER	CENT OF CROPLAND FA Column 14 divide the total cropland acres owned by the total cropland acres in the producer's farming operation to get the percent of cropland factor. The factor applies to each payment earned by the producer. 14 PERCENT OF CROPLAND FACTOR	15 PRODUCER PAYMENTS EARNED BY FARM	percent of cropland factor by the producer's payments earned on each farm to get the producer's adjusted payments allowed. 16 ADJUSTED PAYMENTS
SECTION II - DETERMII	NING ADJUSTED PAYME 12 CROPLAND ACRES	INTS ALLOWED BY PER	CENT OF CROPLAND FA Column 14 divide the total cropland acres owned by the total cropland acres in the producer's farming operation to get the percent of cropland factor. The factor applies to each payment earned by the producer. 14 PERCENT OF CROPLAND FACTOR	15 PRODUCER PAYMENTS EARNED BY FARM	percent of cropland factor by the producer's payments earned on each farm to get the producer's adjusted payments allowed. 16 ADJUSTED PAYMENTS
SECTION II - DETERMII 11 FARM NUMBER TOTALS	NING ADJUSTED PAYME 12 CROPLAND ACRES	INTS ALLOWED BY PER	CENT OF CROPLAND FA Column 14 divide the total cropland acres owned by the total cropland acres in the producer's farming operation to get the percent of cropland factor. The factor applies to each payment earned by the producer. 14 PERCENT OF CROPLAND FACTOR	15 PRODUCER PAYMENTS EARNED BY FARM	percent of cropland factor by the producer's payments earned on each farm to get the producer's adjusted payments allowed. 16 ADJUSTED PAYMENTS
SECTION II - DETERMII 11 FARM NUMBER	NING ADJUSTED PAYME 12 CROPLAND ACRES	13 TOTAL CROPLAND ACRES	CENT OF CROPLAND FA Column 14 divide the total cropland acres owned by the total cropland acres in the producer's farming operation to get the percent of cropland factor. The factor applies to each payment earned by the producer. 14 PERCENT OF CROPLAND FACTOR	15 PRODUCER PAYMENTS EARNED BY FARM	percent of cropland factor by the producer's payments earned on each farm to get the producer's adjusted payments allowed. 16 ADJUSTED PAYMENTS

159 Determining Contributions "At Risk"

A Introduction

In addition to other requirements for an individual or entity to be considered "actively engaged in farming", the contributions made by the individual or entity must be "at risk".

B General Rule

For a producer's contribution to be considered "at risk", there must be a possibility that the producer could suffer loss.

C Specific Rules for "At Risk"

Apply the rules in this table when determining whether contributions are "at risk".

IF the producer is	THEN
an individual	the individual's contributions to the farming operation
	must be at risk.
a joint operation	the members' contributions to the farming operation must
	be at risk.
an entity	the entity's contributions to the farming operation must be
	at risk.

160-170 (Reserved)

Section 8 Cash-Rent Tenant

171 Overview

A Background

The Omnibus Budget Reconciliation Act of 1987 amended the Food Security Act of 1985 to provide restrictions on payments to cash-rent tenants.

B In This Section

The following paragraphs are included in this section.

Paragraph	Title	Page
172	Cash-Rent Tenant Rule	2-238
173	Cash-Rent Tenant Example	2-240

172 Cash-Rent Tenant Rule

A Introduction

A cash-rent tenant must meet the requirements of this paragraph to be eligible to receive payment for programs that require application of the cash-rent tenant rule. See paragraph 16.

B Applicability

[7 CFR 1400.401 (a)] The cash-rent tenant rule applies to any producer that rents land from another producer for cash or a crop share guaranteed as the amount of the commodity to be paid in rent.

The provisions also apply to tenants who rent land for 0 dollars or who farm the land in exchange for compensation other than cash, such as:

- controlling weeds on land not owned
- barter arrangements.

C Rule

[7 CFR 1400.401 (a)] Any cash-rent tenant shall be ineligible to receive payment unless the *--cash-rent tenant makes either of the following:

- a significant contribution of active personal labor to the farming operation
- a significant contribution of both of the following to the farming operation:
 - active personal management
 - equipment.--*

Notes: A cash-rent tenant must also meet all applicable requirements to be considered "actively engaged in farming."

See paragraph 134 if the producer is eligible to receive payment for a portion of the farming operation represented by the amount of cropland that is not cash rented from another producer.

D Specific Rules for Equipment

Use the rules in this table if a significant contribution of equipment is necessary to meet the requirements of the cash-rent tenant rule.

IF the cash-rent tenant	THEN
provides the harvesting	the rental value of harvesting equipment is included when
equipment	determining the total rental value of the equipment
	necessary to conduct the farming operation.
meets both of the following	the rental value of harvesting equipment is not included
requirements:	when determining the total rental value of the equipment necessary to conduct the farming operation.
 custom harvesting is 	
used in the cash-rent tenant's farming operation	Note: The rental value of harvesting equipment would still be considered in making "actively engaged in farming" determinations.
the custom harvester has no interest in the farming operation	Example: Individual A, a cash-rent tenant, owns or leases all equipment for the farming operation except equipment needed for harvesting. Harvesting is custom hired. The custom harvester has no interest in the farming operation.
	The rental value of harvesting equipment shall not be included in determining the total rental value of equipment needed to conduct the farming operation for purposes of the cash-rent tenant rule.
leases the equipment from the landowner	*the lease and payment must meet the requirements of subparagraph 152 B*
leases the equipment from the same individual or entity	both of the following conditions must be met:
that is providing hired labor to the farming operation	• the contracts for the lease of the equipment and for the hired labor must be 2 separate contracts that reflect the fair market value of the leased equipment and the hired labor
	• the cash-rent tenant must exercise complete control over the use of a significant amount of the equipment during the current crop year.

173 Cash-Rent Tenant Example

--A Example 1--

Situation: Individual A cash leases land from Landowner B. Individual A subleases the land to Producer C on a share-rent basis. Individual A contributes the land and active personal management to the farming operation.

Determination: Because Individual A cash rents the land from Landowner B. Individual A:

- is a cash-rent tenant
- is not the landowner and cannot be considered "actively engaged in farming" because of the landowner provision.

Because Individual A has provided a significant contribution of land and management, Individual A can be considered "actively engaged in farming". However, Individual A is **ineligible** to receive program payments on the cash rented land, because the necessary contributions for a cash-rent tenant were not made.

A separate determination will be made for Producer C.

Landowner B is not considered to be "actively engaged in farming" for this farming operation, but may be considered "actively engaged in farming" for another farming operation.

*--B Example 2

Situation: A joint operation consists of individuals A, B, C, and D; all with equal shares. All land is cash-rented by the joint operation. Members A and B provide all of the equipment, Members C and D provide all the capital, all necessary labor is hired by the joint operation, and active personal management is provided equally by the members.

Determination: Only Members A and B meet the requirements of the cash-rent tenant rule. Therefore, payment to the joint operation is limited to the amount represented by the shares held by Members A and B.

Explanation: Since all labor is hired by the joint operation, significant contributions of both equipment and active personal management are required. Members C and D do not provide any contributions of equipment and, therefore, do not meet the requirements of the cash-rent tenant rule required for payment eligibility.--*

173 Cash-Rent Tenant Example (Continued)

*--C Example 3

Situation: Same as subparagraph B, except that the joint operation provides all capital, equipment, and hired labor. Active personal management is equally provided by the members.

Determination: All members meet the requirement of the cash-rent tenant rule.

Explanation: Since all labor is hired by the joint operation, significant contributions of both equipment and active personal management of the members are required. A significant contribution of equipment was provided by the joint operation and active personal management was provided by the members.

D Example 4

Situation: Same as subparagraph C, except that the joint operation has all of the land custom farmed by unrelated individuals and entities.

Determination: All members are ineligible for payment on the land cash-rented by the joint operation.

Explanation: Significant contributions of active personal labor by the members, or a significant contribution of equipment and a significant contribution of active personal management, were not provided to the operation as required for payment eligibility.

E Example 5

Situation: A local Future Farmers of America chapter requests program payments on land that is cash-rented from an unrelated party. The chapter members are providing active personal labor and active personal management to the farming operation.

Determination: The National Future Farmers of America is a Federally chartered corporation with its purpose to create, foster, and assist subsidiary chapters composed of students enrolled in vocational agriculture in public schools. The corporation may not issue stock, declare or pay any dividend.

According to current rules and regulations, the combined beneficial interest of all the partners, stockholders, or members providing active personal labor, active personal management, or a combination of active personal labor and active personal management, must be at least 50 percent (subparagraph 314 B; 7 CFR §1400.204).

Even though the chapter members may be providing active personal labor and/or active personal management, they do not have the required beneficial interest in the corporation. Consequently, Future Farmers of America chapters cannot be considered to have met the requirements of the cash-rent tenant rule on the rented land.--*

174-180 (Reserved)

Section 9 Permitted Entities

181 Overview

A

Background

The Omnibus Budget Reconciliation Act of 1987 amended the Food Security Act of 1985 to provide that an individual or entity may not receive specified payments, either directly or indirectly, from more than 3 "permitted entities".

* * *

Subsection 1 (Withdrawn--Amend. 38)

182-185 (Withdrawn--Amend. 38)

186-196 (Reserved)

·		

197 Overview

A In This Subsection

The following paragraphs are included in this subsection.

Paragraph	Title	Page
198	Entity Responsibilities	2-272
199	Notification Exceptions	2-273
200	Required Information	2-275
201	Completing CCC-501A	2-276
202	Results of Nondisclosure	2-281

A

Introduction

The Omnibus Budget Reconciliation Act of 1987 requires the entity to provide the information in subparagraph B. These requirements ensure that USDA can adequately control compliance with permitted entity provisions.

B Responsibility for Providing Information

The entity receiving payment is responsible for obtaining the name, address, and ID number of each member, individual and entity, including individuals and entities in each lower level of embedded entity.

C Responsibility for Notifying Members

Each entity must notify each individual member, including members of embedded entities, of the:

- requirements and limitation of the "permitted entities" provisions
- final date for members to designate "permitted entities".

199 Notification Exceptions

A Introduction

The notification requirements for entities apply to all entities receiving payment, including embedded entities, unless an exception in this paragraph applies.

B Exceptions

Notification requirements do not apply if the entity:

- is publicly traded on 1 of the following stock exchanges:
 - New York Stock Exchange
 - American Stock Exchange
 - Pacific Stock Exchange
 - National Association of Stock Dealers Automated Quotations (NASDAQ)
- has more than 100 members
- is tax exempt under section 501(C)(3) of the Internal Revenue Code.

Notes: Approval by IRS shall be indicated by providing COC with a copy of either of the following:

- IRS determination letter notifying the organization or entity of approval as a tax exempt entity for the year
- copy of the organization's or entity's most recently filed IRS-990.

Documentation not effective for the current year may be accepted if COC is satisfied the status for the current year is the same as supported by the documentation.

Note: If the entity meets 1 of the exceptions stated in this subparagraph, it must also meet the requirement in subparagraph C.

199 Notification Exceptions (Continued)

C Requirement if Entity Qualifies for Exception

If an exception in subparagraph B applies, a responsible representative of the entity **must** certify member ownership interest according to this table.

IF	THEN
no member holds 5 percent interest in the	• enter on applicable CCC-502, section 5, the statement, "No member holds more than 5 percent ownership interest in this entity."
entity	have the entity representative initial the statement and sign CCC-502C or CCC-502D
	CCC-501A and CCC-501B are not required.
a member holds more than 5 percent	• the entity must provide membership information for those members with more than 5 percent interest
interest in the entity	• the entity is not required to provide the membership information for the balance of its members
	Note: On the applicable CCC-502, enter the statement, "Except as listed above, no other member holds more than 5 percent ownership interest in this entity."
	the representative of the entity must initial the statement and sign CCC-502C or CCC-502D
	• members and embedded entities, if applicable, shall be entered on CCC-501A.
	Note: Designation as a "permitted entity" is not required by members with less than 10 percent interest unless COC determines the interest a substantial beneficial interest.

*--Note: The exceptions in this paragraph **do not** apply to AGI compliance (see subparagraph 630 A.--*

200 Required Information

A Rule

Each entity that submits a contract for a program or an application for payment that is subject *--to permitted entity designations or payment limitation control by attribution must provide--* COC the name, ID number, and address of each individual and embedded entity that holds or acquires any interest, directly or indirectly, in the entity earning payment. This information will be recorded on CCC-501A. See paragraph 201.

Notes: Joint operations are not entities.

See paragraph 199 for notification exceptions.

B Information Deadline

[7 CFR 1400.502] Provide the information to COC at the time CCC-502C or CCC-502D is filed.

If the required information is not filed in the County Office according to paragraph 50, the entity will be ineligible to receive program payments.

Note: If an entity participates only in programs not subject to permitted entity designations, *--CCC-501B is not required. However, embedded membership information, if--* applicable, is required on CCC-502's to resolve "person" determinations.

201 Completing CCC-501A, Member's Information

A Who Must Complete CCC-501A

Each corporation, limited partnership, estate, trust, or similar entity that submits a contract for payment that is subject to the limitation must provide the member's information required on CCC-501A.

Exception: CCC-501A is not required if all of the first level members are individuals.

Note: New CCC-501A's are not required to be filed in subsequent years if CCC-502 is *--updated according to paragraph 50.--*

B Filling Responsibility

The entity that is earning payment is responsible for obtaining and providing the required information to COC.

C Deadline for Submitting CCC-501A

The entity earning payment shall provide the completed CCC-501A to COC at the time CCC-502C or CCC-502D is filed.

D Filing and Distribution

File the original in the entity's payment limitation folder and give the second copy to the payment entity.

E Completing CCC-501A

Complete CCC-501A according to this table.

Item Number	Instruction
1	Enter the program year.
2	Enter the county and State in which the entity is headquartered*
Part A	Enter the payment entity's name.
3-6	Enter the name, Social Security and employer ID numbers, address, and percentage share of ownership for each individual or entity who is a member of the entity. Use supplemental CCC-501's, if needed.
Parts B-E	Enter the name of any entity that is a member (embedded entity) of the previously listed entity or embedded entity. If there is more than 1 entity that is a member of the previously listed entity, use supplemental CCC-501A to properly list the embedded entity at the appropriate level.
Part F	List the name, Social Security and employer ID numbers, address, and percentage share of ownership for each individual who has more than 50 percent ownership share in any further embedded entity.
Part G	*Signature of authorized representative and date*

Continued on the next page

F Example of CCC-501A

The following is an example of a completed CCC-501A.

Form Approved - OMB No. 0560-0096 PROGRAM YEAR CCC-501A U.S. DEPARTMENT OF AGRICULTURE 2000 2. COUNTY AND STATE Craighead, AR **MEMBER'S INFORMATION** The following statements are made in accordance with the Privacy Act of 1974 (5 USC 552a) and the Paperwork Reduction Act of 1995, as amended. The Agriculture Act of 1949, as amended, and the Food Security Act of 1985, as amended, authorize the collection of the data on this form which will be used in applying statutory payment eligibility and limitation provisions. Furnishing this data is voluntary, however, without it we may be unable to establish your maximum eligibility for program payments. This data may be furnished to any agency responsible for enforcing these provisions. According to the Paperwork Reduction Act of 1995, an agency may not conduct or sponsor, and a person is not required to respond to, a collection of information unless it displays a valid OMB control number. The valid OMB control number for this information collection is 0560-0096. The time required information times in supplys a value of with control intriner. In valid wind control intriner required to complete this information collection is estimated to range from 20 minutes to 1 hour per response, including the time for reviewing instructions, searching existing data sources, gathering and maintaining the data needed, and completing and reviewing the collection of information. RETURN THIS COMPLETED FORM TO YOUR COUNTY FSA OFFICE. Part A- For each individual or entity who is a member of this entity, list the member's name, social security/employer identification number, address, and percentage share of ownership. If a member has both types of identification numbers, list both. ENTITY NAME Masner Farms, Inc. 3. MEMBER'S NAME 5. ADDRESS SOCIAL SECURITY/EMPLOYER PERCENT IDENTIFICATION NUMBER J. Masner 11-11111111 333 Jones Rd., Somecity, AR 72401 50 % M. Bruce, Inc. 22-2222222 66 Somestreet, Anytown, AR 72501 50 % Part B- Embedded Entities: For any member listed in Item A, who is an entity, list such embedded entity's name and list the requested, information for each member of such entity. If a member has both types of identification numbers, list both. If more than one member, listed in Item A is an entity, provide the requested information for each entity on supplemental sheets. EMBEDDED ENTITY NAME M. Bruce, Inc. 10. PERCENT 8. SOCIAL SECURITY/EMPLOYER ADDRESS 7. MEMBER'S NAME IDENTIFICATION NUMBER SHARE M. Bruce 222-22-2222 66 Somestreet, Anytown, Ar 72451 50 % M. Mangrum, Inc. 33-33333333 105 Normal St., Sometown, AR 72432 50 % % % 0/ Part C-Embedded Entities: For any member listed in Item B, who is an entity, list such embedded entity's name and list the requested, information for each member of such entity. If a member has both types of identification numbers, list both. If more than one member listed in Item B is an entity, provide the requested information for each entity on supplemental sheets EMBEDDED ENTITY NAME M. Mangrum, Inc. 14. PERCENT 12. SOCIAL SECURITY/EMPLOYER 11. MEMBER'S NAME 13. ADDRESS IDENTIFICATION NUMBER 33-33333333 M. Mangrum, Inc. 105 Normal St., Sometown, AR 72432 50 % 44-4444444 Glenn Farms, Inc. 12 Fisher St., Farmtown, AR 72432 50 % % % %

Continued on the next page

F Example of CCC-501A (Continued)

CCC-501A (Reverse) (12-14-99) Part D- Embedded Entities: For any member listed in Item C, who is an entity, list such embedded entity's name and list the requested, information for each member of such entity. If a member has both types of identification numbers, list both. If more than one member, listed in Item C is an entity, provide the requested information for each entity on supplemental sheets EMBEDDED ENTITY NAME Glenn Farms, Inc. 18. PERCENT SHARE SOCIAL SECURITY/EMPLOYER IDENTIFICATION NUMBER 17. ADDRESS MEMBER'S NAME D. Glenn $4\; 4\; 4\; -4\; 4\; -4\; 4\; 4\; 4$ 12 Fisher St. Farmtown, AR 72432 50 % 55-5555555 R. Stewart, Inc. 20 C Street, Anycity, AR 72001 25 **%** 666-66-6666 F. Brown 171 School St., Sometown, AR 72432 25 % % Part E- Embedded Entities: For any member listed in Item D, who is an entity, list such embedded entity's name and list the requested, information for each member of such entity. If a member has both types of identification numbers, list both. If more than one member, listed in Item D is an entity, provide the requested information for each entity on supplemental sheets. EMBEDDED ENTITY NAME R. Stewart, Inc. 20. SOCIAL SECURITY/EMPLOYER IDENTIFICATION NUMBER 19. MEMBER'S NAME 21. ADDRESS PERCENT 555-55-5555 R. Stewart 20 C Street, Anycity, Ar 72001 50 % T. Smith, Inc. 66-6666666 55 Federal Ave., Somecity, AR 72401 25 % N. Heindselman Rt. 1, Box 3, Sometown, AR 72432 15 % 888-88-888 10 % J. Timbs 12 T Street, Nowhere, Ar 72352 Part F- List the following information for an individual who has more than a 50 percent ownership share in any further embedded entity. EMBEDDED ENTITY NAME T. Smith, Inc. 24. SOCIAL SECURITY/EMPLOYER IDENTIFICATION NUMBER 26. PERCENT SHARE 23. MEMBER'S NAME ADDRESS T. Smith, Inc. 66-6666666 55 Federal Ave., Somecity, AR 72401 60 % EMBEDDED ENTITY NAME 30. PERCENT SHARE 29. ADDRESS 27. MEMBER'S NAME SOCIAL SECURITY/EMPLOYER IDENTIFICATION NUMBER Part G- CERTIFICATION l certify that all the information entered on this document is true and correct. I understand furnishing incorrect information will result in forfeiture oj payments and the assessment of a penalty. I will timely provide written notification to the Farm Service Agency committees for the county and State listed on this form of any changes in the information provided. 32. TITLE 31. REPRESENTATIVE'S SIGNATURE OF PAYMENT ENTITY 01-24-XX /s/ Masner farms, Inc. by J. Masner President The U.S. Department of Agriculture (USDA) prohibits discrimination in all its programs and activities on the basis of race, color, national origin, gender, religion, age, disability, political beliefs, sexual orientation, and marital of ramily status. (Not all prohibited bases apply to all programs.) Persons with disabilities who require alternative means for communication of program information (Braille, large print, audidage, etc.) sound contact USDA TARGET Center at (2002) 720-0509.) To file a compliant of discrimination of time USDA. Director, Office of Civil Rights, Room 326-W, Whitten Building, 1400 Independence Avenue, SW, Washington, D.C. 20250-9410 or call (202) 720-5964 (voice or TDD). USDA is an equal opportunity provider and employer.

--*

·		

202 Results of Nondisclosure

A COC Responsibilities

[7 CFR 1400.301 (e)] If the entity fails to provide COC with the name, ID number, and address of each applicable individual and entity, COC shall:

- deny any payment earned by the entity
- notify the entity of the denied payment and reason for the denial
- not be responsible for notifying the members
- •*--permit the producer to cancel the applicable contract according to 1-DCP or 1-CRP.--*

203-213 (Reserved)

Subsection 3 Permitted Entity Designations

214 Overview

A In This Subsection

The following paragraphs are included in this subsection.

Paragraph	Title	
215	General Permitted Entity Requirements	2-292
216	Designation of Embedded Entities	2-295
217	Designations Involving Combined Individuals or Entities	2-301
218	Completing CCC-501B	2-306
219	*Notifications of Reduced Payment*	2-311
220	Results of Nondesignation	2-314
221	WithdrawnAmend. 34	
222-232	Reserved	

215 General Permitted Entity Requirements

A Introduction

Persons holding, directly or indirectly, a substantial beneficial interest in an entity that receives a payment subject to "permitted entity" provisions must designate that interest for the share to be paid.

Notes: See paragraph 16 for program applicability.

A joint operation is not an entity.

B General Rule

The following table explains the general "permitted entity" rule.

	THEN that person may not receive additional payments, directly or indirectly, from holding
IF a person	substantial beneficial interest in more than
receives payments subject to "permitted entity" designations directly or as a member of a joint operation	2 entities which also receive payments.
does not receive payments subject to "permitted entity" designations directly or as a member of a joint operation	3 entities which receive payments.

Notes: One set of "permitted entities" applies to all programs subject to "permitted entity" designations.

^{*--}Individuals may refuse or refund payment as an individual and be allowed to designate 3 entities through which to receive payment.--*

C Substantial Beneficial Interest

A <u>substantial beneficial interest</u> is an ownership interest of either of the following:

• 10 percent or more in an entity

Note: In determining whether this interest equals at least 10 percent, all interests in the entity that are owned by an individual or entity, directly or indirectly, shall be taken into consideration.

Example: A corporation owns the entity.

- •*--less than 10 percent in an entity if both of the following apply:
 - any individual or entity has a direct or indirect interest of less than 10 percent in more than 1 entity earning payment
 - COC determines that the arrangement was established for the purpose of circumventing the "permitted entity" provisions of the program.

Note: This determination applies to all interests of the "person" that are less than 10 percent.

D Required Information

The entity receiving payment must provide COC the name, address, and ID number or each individual and entity in each lower level of embedded entity.

Note: Record this information on CCC-501A. See paragraph 201.

A current CCC-502 is required for all program participants.

Note: CCC-502 may be required for an embedded entity if COC considers the information necessary for "person" and "actively engaged in farming" determinations for the entity receiving payment.--*

Continued on the next page

E Who Must Designate

"Permitted entity" designations must be made by individuals holding, directly or indirectly, a substantial beneficial interest in the entity.

The responsibility for "permitted entity" designations follows to each embedded entity until either all shares are represented by individuals or the fifth level is reached. If an entity has no individuals at any level or, in the fifth level, 1 or more of the members is still an entity:

- the entity must designate for itself
- members beyond the fifth level will be disregarded, insofar as "permitted entity" designations are concerned.

Example: If the combined State producer has an interest in an entity receiving payment which is not combined as 1 "person" with the combined State producer, that interest must be designated by the combined State producer to be paid.

Note: Use the drawing, conducted according to paragraph 256, to determine "permitted entity" order, if necessary.

Notes: This does not relieve the responsibility for making "person" determinations to whatever level is required to resolve all entities.

See paragraph 216 for designation of embedded entities.

Continued on the next page

F Notification by Members of Permitted Entities

If an individual or entity, as applicable, holds substantial beneficial interest, directly or indirectly, in 1 or more entities or embedded entities, the individual or entity shall:

• designate the "permitted entities" of his or her choice on CCC-501B.

Note: Total designations for all programs shall not exceed the allocation of permitted entities. Designations must be made no later than the final date allowed by applicable program procedure in order to be effective for that program.

• notify COC's in the counties where the member has earnings, if any, plus each county where the designated "permitted entity" has earnings.

Note: See paragraph 220 for results of nondesignation and paragraph 275 for incapacitated individual rule.

G Perpetual

Designation

Once a designation is filed with COC, it will remain in effect for succeeding years, unless it is changed by the producer. Designation of permitted entities may not be made or changed later than the final date allowed by the applicable program procedure for submitting required documentation.

H Permitted Entity Designations for Trusts

Trustees of a trust shall not be allowed to designate "permitted entities" on CCC-501B for the individual beneficiaries of the trust, unless FSA-211 is on file authorizing the trustee to designate "permitted entities" for the individual beneficiary.

I Designating More Than Allowable Number of Permitted Entities

Do not make payments to any individual or entity that designates more than the allowable number of "permitted entities." Payments must be withheld from the individual, entity, and all parent entities. COC may allow the producer to delete the excess designations if all of the following apply:

- COC determines that the excess designation was inadvertent and not intentional
- COC determines the deletion does not serve to change a legitimate designation that was later found to be undesirable
- COC's determination is recorded in the minutes.

J Recording a Redesignation

A redesignation shall be recorded by:

- drawing a line through the old designation on CCC-501B and have the member initial
- recording the new designation on the same line as the previous designation
- obtaining the member's signature and current date
- updating the permitted entity selections in the automated system.

A Rule

If an individual or entity, as applicable, has an interest in an embedded entity, designation of that interest will count as 1 of the "permitted entities" for that individual or entity.

B Example for Designating "Permitted Entities"

This is an example for designating "permitted entities" for embedded entities.

Level	Corporation	Stockholder	Percent of Stock
1	A	Individual A Individual B Corporation B	33 33 34
2	В	Individual A Individual C Corporation C	33 33 34
3	С	Individual A Individual D Corporation D	33 33 34
4	D	Individual A Individual E Corporation E	33 33 34
5	E	Individual A Individual F Corporation F	33 33 34

Note: In this example, only Corporation A is earning program benefits.--*

C Example of Designations, First Level

Only Individuals A and B may designate "permitted entities". If both individuals designate Corporation A as 1 of their "permitted entities", this accounts for 66 percent of the possible payment to the corporation.

D Example of Designations, Second Level

Because only individuals may designate "permitted entities," Corporation B must look to its stockholders to make the designations.

If:

- Individual A (as a member of Corporation B) designates Corporation A as a "permitted entity":
 - this represents the second selection for Individual A
 - the share of Corporation A that may be paid is 77.22 percent (66 percent plus 33 percent times 34 percent equals 77.22 percent)
- Individual C (as a member of Corporation B) designates Corporation A as a "permitted entity":
 - this represents the first selection for Individual C
 - the share of Corporation A that may be paid is 88.44 percent (66 percent plus 66 percent times 34 percent equals 88.44 percent).--*

E Example of Designations, Third Level

Again, Corporation C (in the second level) cannot designate, so the share of Corporation A that is represented by Corporation C's share of Corporation B must be designated by the members of Corporation C.

If:

- Individual A (as a member of Corporation C) designates Corporation A as a "permitted entity":
 - this represents the third selection for Individual A
 - the share of Corporation A that may be paid is 92.25 percent
 (66 percent plus 66 percent times 34 percent, plus 33 percent times 34 percent times 34 percent equals 92.25 percent)
- Individual D (as a member of Corporation C) designates Corporation A as a "permitted entity":
 - this represents the first selection for Individual D
 - the share of Corporation A that may be paid is 96.07 percent (66 percent plus 66 percent times 34 percent, plus 66 percent times 34 percent times 34 percent equals 96.07 percent).--*

F Example of Designations, Fourth Level

Again, the members of Corporation D must designate for the corporation.

- Individual A (as a member of Corporation D) may not designate another entity because 3 have already been designated.
- If Individual E (as a member of Corporation D) designates Corporation A as a "permitted entity":
 - this represents the first selection for Individual E
 - the share of Corporation A that may be paid is 97.37 percent (66 percent plus 66 percent times 34 percent, plus 66 percent times 34 percent equals 97.37 percent).

G Example of Designations, Fifth Level

Corporation E may not designate and must look to its members.

- Individual A (as a member of Corporation E) may not designate another entity because 3 have already been designated.
- If Individual F (as a member of Corporation E) designates Corporation A as a "permitted entity":
 - this represents the first selection for Individual F
 - the share of Corporation A that may be paid is 97.81 percent (66 percent plus 66 percent times 34 percent, plus 66 percent times 34 percent

G Example of Designations, Fifth Level (Continued)

- Because this is the fifth level, Corporation F may designate for itself. Therefore, if Corporation F (as a member of Corporation E) designates Corporation A as a "permitted entity":
 - this represents the first and only selection allowed for Corporation F
 - the share of Corporation A that may be paid is 98.27 percent (66 percent plus 66 percent times 34 percent, plus 66 percent times 34 percent

A Rules

The following table provides rules for "permitted entity" designations involving combined "persons."

Combined "Person"	Rules for Designations				
Individuals only	The combined "person" is allowed 3 "permitted entities."				
	• If any of the individuals receive payments directly, including as a member of a joint operation, the direct payment interests of the individuals will be considered the first designation of the combined "person," and the combined "person" will have 2 other "permitted entities."				
	• If none of the individuals receive payment directly, including as a member of a joint operation, the combined "person" will have 3 "permitted entities."				
	One designation will cover the interests of the combined "person" in the same entity at the same level.				
One or more individuals and 1	The combined "person" is allowed 3 "permitted entities."				
or more entities	• If any of the individuals receive payments directly, including as a member of a joint operation, the direct payment interests of the individuals, and the individuals' share of the combined direct payment entities (not embedded), will be considered as the interest of the combined "person," and the combined "person" will have 2 other "permitted entities."				
	If none of the individuals receive payment directly, including as a member of a joint operation, the combined "person" will have 3 "permitted entities."				
Entities only	Each share of all entities must be designated by individual stockholders or members just as if the "persons" were not combined.				
	Note: See subparagraph 215 E if there are no individual members				

B Example for Individuals Combined as 1 "Person"

Scenario: Producers A and B are combined as 1 "person" for payment limitation purposes.

Producer B has an interest as a stockholder in 3 corporations.

Producer A and the 3 corporations are "actively engaged in farming" and have program earnings.

Solution: If Producers A and B are combined, the combined "person" has earnings as an individual and is only allowed to select 2 other permitted entities. Because the 3 corporations are not a part of the combined "person," only those shares designated as "permitted" may be paid.

- The combined "person" may use its 2 "permitted entities" to designate Producer B's interest in 2 of the 3 corporations.
- Producer B's share of 1 of the corporations must remain unpaid.

The other shares of the 3 corporations must be designated by the other stockholders of the corporations for those shares to be paid.

C Example for Individuals Combined as 1 "Person"

Scenario: Corporation 3 has 3 stockholders. Member X owns 25 percent of the stock and Minor M owns 25 percent of the stock. Producer Y owns the remaining 50 percent of the stock.

The corporation is "actively engaged in farming." Neither Member X nor Minor M has any earnings as individuals. Member X and Minor M are combined as 1 "person."

Solution: In this example, Member X and Minor M are combined as 1 "person" and together have 1 allocation of "permitted entity" *--designations to spend. Since neither individual has earnings as an--* individual, the combined "person" may select 3 "permitted entities."

- Corporation 3 is not a part of the combined "person," so all shares must be designated to be paid.
- Member X and Minor M are considered as 1 "person;" therefore, 1 "permitted entity" designation will cover both shares.
- The combined "person" may elect to use 1 of its 3 "permitted entity" designations to cover Member X's and Minor M's 50 percent share of the earnings of the corporation.

Producer Y must also designate its share of the corporation for 100 percent of the payment to be issued to Corporation 3.

D

Example for Entities Combined With Individuals

Scenario: Corporation X has 2 stockholders. Producer A owns 51 percent of the stock and Producer C owns 49 percent.

Producer A and Corporation X are combined as 1 "person" for payment limitation purposes.

Producer A and Corporation X are "actively engaged in farming" and have program earnings.

--Solution: If Producer A and Corporation X are combined, the-- combined "person" is considered to have earnings as an individual and is only allowed to select 2 other "permitted entities."

Producer A's earnings as an individual and Producer A's share (51 percent) of the corporation's earnings are considered as earnings of the individual. Producer A is allowed 2 other selections. Producer C would have to spend 1 "permitted" for the other 49 percent of the corporation to be paid.

If none of the individuals have earnings as an individual, the combined "person" may designate 3 "permitted entities."

In designating "permitted entities," if 2 or more combined individuals have stock or membership in an entity that is not a part of the combined "person," all these individuals' share in that entity may be covered by 1 "permitted" designation.

 \mathbf{E}

Example for
Entities
Combined With
Entities

Scenario: Corporation 1 has 3 stockholders. Producer A owns 50 percent of the stock, Producer B owns 25 percent, and Producer C owns 25 percent.

Corporation 2 has 2 stockholders. Producer A owns 50 percent of the stock and Producer B owns 50 percent.

Corporations 1 and 2 are combined as 1 "person" for payment limitation purposes.

Solution: In this example, none of the individuals (Producers A, B, and C) are combined with either Corporation 1 or 2. Therefore, each share within the corporations must be designated by the individual stockholders for the combined "person" to receive payment.

If any of the individuals (Producers A, B, and C) elect their respective corporation as a "permitted entity," they will have 2 remaining "permitted entity" designations.

A Completing Items 1 Through 4 of CCC-501B

Complete items 1 through 4 of CCC-501B according to this table.

Item Number	Instruction
1	Enter the name of the individual.
2	Enter the county.
3	Enter the State.
4	Enter the date.

B Completing Part A of CCC-501B

Complete Part A according to this subparagraph.--*

- List each entity, an individual farming interest, an interest in a joint operation, and such individual's, entity's, or joint operation's Social Security or employer ID number in which the individual has a farming interest, regardless of whether or not such entity receives a direct payment.
- For any interest the individual has in an embedded entity, list the name and employee ID number of **both** the embedded entity and the entity receiving payments.

Individual A has the following farming interests.

Item Number 5	Description
a	An individual interest that receives a direct payment.
b	An individual interest as a partner in AB Partnership that receives a direct payment.
С	An individual interest as a beneficiary in Trust B that receives a direct payment.
d	An individual interest as a stockholder in Corporation C which has a direct interest in Limited Partnership E.
e	An individual interest as a stockholder in Corporation C which has direct interest in Corporation D.
f	An individual interest as a stockholder in Corporation F which is a member of F and G Partnership.

C Completing Parts B and C of CCC-501B

Complete Parts B and C according to this subparagraph.--*

• If payment is received as an individual, any farming interest as an individual, including any individual interest in a joint operation, that receives payments subject to "permitted entity" designations must be listed as the first "permitted entity" designation. Two additional "permitted entity" designations are allowed.

Note: List any individual farming interest and any individual interest in a joint operation as 1 entry.

• If payment is not received as an individual, list up to 3 entities, including embedded entities, to be designated as "permitted entities."

Individual A has the following farming interests.

Item Number	Instruction
9	Individual A designates his individual farming interest as a "permitted entity." Individual A's interest in AB Partnership is also counted the same as the individual farming interest.
10	Individual A also designates Limited Partnership E, through Corporation C, as the second "permitted entity."
11	Individual A also designates Corporation D, through Corporation C, as the third "permitted entity."
12	Individual making the "permitted entity" designation shall sign and date the certification.

D Example of CCC-501B

The following is an example of a completed CCC-501B.

CCC-501B U.S. DEPARTMENT OF	AGRICULTURE	NAME OF INDIVIDUAL		
11-22-99) Commodity Credit C	Individual A			
DESIGNATION OF "PERI	2. COUNTY	3. STATE	4. DATE	
	Any County	Any State	XX-XX-XXXX	
NOTE: The following statements are made The Agriculture Act of 1949, as ame used in applying statutory payment your maximum eligibility for program According to the Paperwork Reduct information unless it displays a valio to complete this information collectic data sources, gathering and mainta.	anded, and the Food Security Act o eligibility and limitation provisions. I payments. This data may be furni tion Act of 1995, an agency may no I OMB control number. The valid O on setimated to range from 20 mil ining the data needed, and complet	if 1985, as amended, authorize the Furnishing this data is voluntary; if is shed to any agency responsibly to the conduct or sponsor, and a person the conduct or sponsor, and a person the conductor of this informatives per response, including the	e collection of the data nowever, without it we for enforcing these pro on is not required to re nation collection is 056 time for reviewing ins	n on this form which will be may be unable to establish visions. espond to, a collection of 0-0096. The time require- tructions, searching existing
FORM TO YOUR COUNTY FSA C PART A - ALL ENTITIES	OFFICE.			
ist each entity, an individual farming	interest, an interest in a joint o	peration, and such individua	l's, entitv's, or ioin	operation's social
security or employer identification num payment. For any interest you have in	nber in which you have a farmi	ng interest, regardless of wh	ether or not such	entity receives a direct
entity and the entity receiving payment	ts directly from the Commodity	Credit Corporation or other	agency of the U.S	
ENTITY (Direct Payment Entity) 5	SOCIAL SECURITY/EMPLOYER IDENTIFICATION NUMBER 6		Y SOCIA	L SECURITY/EMPLOYE NTIFICATION NUMBER 8
Individual A	111-11-1111			-
AB Partnership	22-222222			
c. Trust B	33-3333333			
d. Limited Partnership E	77-777777	Corporation C		44-444444
e. Corporation D	88-888888	Corporation C		44-444444
f. F and G Partnership	55-555555			
g. Corporation F	66-666666			
h.				
i.				
i.				
PART B - PERMITTED ENTITIES				
List the three entities with embedded e farming interest which you have as an individual farming interest and any ind	individual and which receives	payments subject to applica		
9. Individual A and AB Par		den de ene enay.		
10 Limited Partnership E t	hrough Corporation C			
11. Corporation D through C	orporation C			
PART C - CERTIFICATION				
I certify that all the information entered or payments and the assessment of a penalty. listed on this form of any changes in the ir	I will timely provide written not			
12. SIGNATURE OF PRODUCER	<i>уогтаноп ргочие</i> и.		DATE	
			XX-X	X-XXXX
Individual A			2 N Z N - Z 1	Z1-Z1Z1Z1Z1

--219 Notification of Reduced Payments--

A Who Must Be Notified

If an entity has payments reduced because of the "permitted entity" rule, COC must notify the entity and each individual who has direct or indirect interest in the entity receiving a direct payment of the percentage of the reduction.

B When Must Notification Be Made

COC must notify entities and individuals affected by reduced payments before making any payment, but not later than 75 calendar days after the final signup date.

*--C Sample Notification Letter

This is an example of a letter notifying applicable producers of the reduction in payment.

[Letterhead]

Any County Office 501 B Street Uptown, ST 11233

Date

Great Plains Investments, Inc. Maxwell Smart, President P O Box 99 Midwest, ST 11223

Dear Mr. Smart:

The payment(s) made to <u>Great Plains Investments, Inc.</u>, will be subject to a reduction of <u>30.00</u> percent. The following individual(s) did not designate their respective share in such entity which is eligible to receive a payment, loan, or other program benefit subject to the permitted entity rules.

John Smith 10 percent Jane Doe 10 percent Tom Jones 10 percent

The members have the opportunity to adjust among themselves their shares of the reduced payment(s) in this entity. This adjustment of the member's proceeds from the designated entity does not affect the amount of earnings that may be paid to the entity, but will allow the entity to distribute its earnings differently that the member's interest would otherwise indicate.

If you have any questions, please contact this office.

Sincerely,

Joe B. Kool

County Executive Director

--*

* * *

*--219 Notification of Reduced Payments (Continued)

D Adjusting Member's Proceeds--*

Permit the members to adjust among themselves, their proceeds from the designated entity or entities. This adjustment of the member's proceeds from the designated entity does not affect the amount of earnings that may be paid to the entity, but will allow the entity to distribute its earnings differently than the member's interests would otherwise indicate.

220 Results of Nondesignation

A Failure to Designate Permitted Entities

Each individual may only designate his or her share of an entity as a "permitted entity" designation. If any share of an entity representing a substantial beneficial interest is not *--designated as "permitted entity" designation according to paragraph 215, reduce the--* payment to the entity by an amount equal to the sum of all nondesignated shares.

Note: Payment amounts representing shares that are not considered as substantial beneficial interest may be paid without designation.

B Examples

Situation 1: A corporation operates a farm, is considered "actively engaged in farming", and is a "person" for payment limitation purposes. Stock is owned equally by 2 stockholders, neither of whom designated the entity as a "permitted."

Determination: The entire earnings of the corporation must be denied.

Situation 2: Same as previous example, except 1 of the stockholders designated the corporation as a "permitted."

Determination: The corporation may be paid 50 percent of the earnings it would otherwise be entitled to receive (after limitation, if applicable).

C How Denial of

Payments Is Accomplished The reduction in payments to an entity resulting from the nondesignation of a substantial beneficial interest in the entity is implemented through the permitted entity software. The software:

- requires the County Office to enter shares designated as "permitted entities"
- determines shares that are not substantial beneficial interest
- calculates the total "permitted share" for the entity that is used to calculate payments.

221 (Withdrawn--Amend. 34)

222-232 (Reserved)

Part 3 Foreign Person Provisions

233 Overview

A Introduction

This part provides instructions and requirements identifying a foreign individual or entity, and determining eligibility for program benefits.

B In This Part

The following paragraphs are included in this part.

Paragraph	Title	Page
234	Applicability of Foreign Person Rule	3-2
235	Foreign Individual Identification	3-4
236	Foreign Entity Identification	3-6
237	Foreign Person Payment Eligibility	3-8
238	Requesting Benefits for Nonforeign Shares	3-9
239	Notification Examples - Foreign Person Rule	3-12

*--C Foreign Person Rule

[7 CFR 1400.501] Any person who is not a citizen of the United States or a lawful alien shall be ineligible to receive payments, loans, and benefits, with respect to any commodity produced, or land set aside from production, on a farm that is owned or operated by such person unless such person is an individual who is providing land, capital, and a substantial amount of active personal labor on such farm.

A corporation or other entity shall be ineligible to receive payments, loans, and benefits if more than 10 percent of the beneficial ownership of the entity is held by persons who are not citizens of the United States or lawful aliens unless each foreign individual who is a stockholder or other type of member provide a substantial amount of active personal labor in the production of crops on the farm owned or operated by this entity.--*

--234 Applicability of Foreign Person Rule--

A Introduction

Before making any "person" or "actively engaged in farming" determinations, it must be established whether individuals or entities, projected to share in applicable program benefits, are "foreign persons".

B Program Applicability

Apply the provisions in this part to:

- any type of payment, loan, and benefit made for 1989 and subsequent crop years
- *--Note: Refer to paragraph 16 for program applicability.--*
- *** CRP contract approved after December 21, 1987. If a CRP contract was approved after December 20, 1987, but before August 1, 1988, the person may elect to have provisions of this part apply.

Note: Unless otherwise specified, all other provisions of this handbook are applicable in determining payment eligibility for "foreign persons". See paragraph 16 for applicability to specific programs.

--234 Applicability of Foreign Person Rule (Continued)--

C Person Applicability

The provisions in this part are applicable to "foreign persons" as defined in paragraphs 235 and 236.

Note: The provisions in this part are **not** applicable to a citizen of the U.S., a lawful alien, or entity that is **not** subject to this part, who is:

- in lawful possession, through a lease or otherwise, of a farm owned by an individual or entity who is subject to this part
- successor-in-interest to a program contract or agreement for a farm owned by an individual or entity who is subject to this part.

D COC Determination

COC shall make the initial determination of "foreign" or "nonforeign" status for individuals, corporations, or other similar entities based on documentation provided.

235 Foreign Individual Identification

A Definition

A foreign individual is someone who is not a:

- citizen of the U.S.
- •*--lawful alien possessing a valid Permanent Resident Card or Resident Alien Card--* (Form I-551 * * *).

B Proof of Citizenship

If COC questions the citizenship of an individual, acceptable proof of citizenship must be provided, and may include:

- a birth certificate
- nationalization and citizenship papers
- a certificate of citizenship
- verification through the nearest office of Immigration and Naturalization Service.

235 Foreign Individual Identification (Continued)

*--C Forms of Identification


The following are the front and back views of the Permanent Resident Card and Resident Alien Card (Form I-551) currently in use.--*

- Special attention must be taken to ensure that proper identification of lawful aliens is made.
- Note visual inspection of this card on the applicable CCC-502.
- Request to photocopy the receipt card if there is any question of its validity.

*--Permanent Resident Card (Form I-551)

The latest version of the Permanent Resident Card (Form 1-551):

- began being issued in November 2004
- displays the seal of the Department of Homeland Security
- contains a detailed hologram on the front of the card
- is personalized with an etching displaying the following:
 - bearer's photo
 - name
 - signature
 - date of birth
 - alien registration number
 - card expiration date
 - card number.



--*

235 Foreign Individual Identification (Continued)


C Forms of Identification (Continued)

*--Resident Alien Card (Form I-551)

The Resident Alien Card (Form I-551) is:

- no longer issued
- valid indefinitely or until their expiration date
- commonly referred to as a "green card"
- is the replacement for the Alien Registration Recipient Card (Form I-151).

Recipients of the Resident Alien Card (Form I-551) are lawful permanent residents.



236 Foreign Entity Identification

A Definition

A <u>foreign entity</u> is a corporation, trust, estate, or other similar organization, that has more than 10 percent of its beneficial interest held by individuals who are not:

- citizens of the U.S.
- •*--lawful alien possessing a valid Permanent Resident Card or Resident Alien Card--* (Form I-551 * * *).

B Determining Beneficial Interest

In determining whether beneficial interest is held, the beneficial ownership shall be based on the higher amount of interest on either of the following dates:

- the date applicable program contract or agreement is executed
- the beginning harvest date for the commodity as determined by STC.

Note: All interest in an entity, including interest in an embedded entity, shall be taken into account.

--*

236 Foreign Entity Identification (Continued)

C Entity Ownership Share

Use this table to determine an individual's or entity's ownership interest in a foreign entity.

	THEN the ownership percentage held by an		
IF ownership is	individual or entity shall be based on		
of 1 class of stock or other	their outstanding share of ownership compared to the total		
similar unit	outstanding unit of ownership.		
of more than 1 class of	the fair market value of all outstanding stock.		
stock or other similar unit			
	Note: To determine the fair market value, follow		
	paragraph 313.		

Note: The value of different classes of stock or other unit of ownership can be determined by COC, STC, or DAFP, but shall be determined by the earliest level before referring to the next higher level of authority.

D Less Than 10 Percent Interest

DAFP may determine that an ownership interest of 10 percent or less shall be considered beneficial interest.

E Entity's Responsibility

The entity shall inform COC of any increase in ownership by a member that occurs after the beneficial interest has been determined.

Note: If there has been an increase in ownership after a payment, loan, or benefit has been made, the entity must refund the payment, loan, or benefit.

237 Foreign Person Payment Eligibility

A Introduction

This paragraph provides the requirements to determine a "foreign person" eligible to receive payments, loans, or benefits subject to the foreign person rule.

Note: See paragraph 16 for applicability of the foreign person rule.

B Contribution Requirements

In addition to the requirements for "person" and "actively engaged", the following significant contributions must be provided by an individual or entity considered to be a "foreign person".

	Who Must Make	What Significant Contribution Must
Foreign Person	the Contribution	Be Provided
Individual	Individual	• Land
		Capital
		 Active personal labor
Entity	Each foreign individual who is a	Active personal labor for the
	stockholder or other type of	entity
	member	

Note: The eligibility determination will apply to all program benefits associated with payments, loans, and benefits subject to the foreign person rule, with respect to any commodity produced, or land set aside from production for that crop year.

C Active Personal Labor Exception for CRP

Labor that is custom hired may be excluded when determining both the amount of labor necessary to conduct the farming operation and whether the foreign person has provided a significant contribution of active personal labor if both of the following apply:

- the foreign person receives only CRP payments
- COC determines and State Office concurs that such labor is always custom hired in the county.

Note: Exceptions shall be producer specific and documented on CCC-503A or attachment.

 \boldsymbol{A}

Introduction

Entities that have been determined ineligible for payment, loan, or benefit because of the foreign person rule may receive the amount of payment that represents the percentage interest of the entity which is owned by U.S. citizens or lawful aliens.

--Note: This provision is also applicable to foreign stockholders, etc. of an entity if some, but not all, of the foreign individuals provide a significant contribution of active personal labor.--

B Requesting Payment

To receive the eligible portion of payment, loan, or benefit, the entity must:

- provide a written request for payment to COC that includes the percentage of foreign ownership (see subparagraph C)
- receive an approval determination letter from COC (see subparagraph D).

238 Requesting Ber	nefits for Nonforeign Shares, Continued	
C Sample Letter From Entity	This is an example of a letter from a foreign entity.	
	-	

Sample Letter Requesting Percentage of Eligible Payments From Entity With "Foreign Persons" Holding More Than 10 Percent

From:	Corporation/Entity
•	g to program provisions dealing with "foreign persons" having more than 10 percen ownership of an entity, the following request for payment of program benefits is
made.	

Listed below are the "foreign persons" holding a beneficial interest that totals more than 10 percent ownership of the entity:

	Name	Percent of Ownership	Percent of Ownership	
-			_	
			_	
			_	
			-	
			_	
			-	
			-	
		Total:		
		10tai	_	

The information provided above indicates that _____ percent of the entity's ownership is held by U.S. citizens and/or lawful aliens. We formally request payment of this percentage of

Continued on the next page

To:

County Committee

benefits that the entity is eligible to receive.

_	_
п	\mathbf{r}
	•

Sample COC Approval Letter This is an example of a letter notifying a foreign entity of COC approval of request for payment.

*__

--*

Sample Letter of COC Approval of Payment to an Entity With More Than 10 Percent Foreign Ownership

Dear Producer:			
The County FSA Committee has reviewed your request for payment of eligible benefits. It is our finding that percent of the beneficial ownership is held by "foreign persons" and ineligible for payment.			
Based on this determination, percent of payments earned by your entity will be eligible to be paid.			
[Give appeal rights according to 1-APP.]			
Our determination has been based on the facts as submitted. Any unrevealed circumstances could require the application of a more restrictive rule.			

A Introduction	This paragraph provides examples of notifications to "foreign persons".
В	
Letter to Eligible "Foreign	Insert the statement, "Based on the information you (your representative) provided, the County FSA Committee has determined you to be a
Persons"	foreign person eligible to receive certain program benefits.", in notification letters to "foreign persons" determined eligible for payments and other benefits.
	Note: Insert the statement following the "actively engaged in farming" and "person" determinations.
	Continued on the next page

239 Notification Examples - Foreign Person Rule (Continued)

C Letter to Ineligible Foreign Persons

This is a sample notification letter to "foreign persons" determined ineligible for payments and other benefits.

*__

--*

D Letter to Ineligible Foreign Entities

Insert the statement, "Foreign entities that have been determined ineligible to receive certain benefits may request payment of the percentage of entity ownership held by U.S. citizens and/or lawful aliens. The request must be in writing and include the percentage of foreign ownership.", in notification letters to ineligible foreign entities.

240-250 (Reserved)

Dear Producer:		
Based on the information you (your representative) provided, the County FSA Committee has determined you to be a foreign person ineligible to receive certain program benefits. These benefits include payments and loans.		
[Give appeal rights according to 1-APP]		
Our determination has been based on the facts as submitted. Any unrevealed circumstances could require the application of a more restrictive rule.		
	Sincerely,	
	County Executive Director	

·		

Part 4 Determinations for Farming Operations

251 Overview

A Introduction

This part provides requirements and instructions for "person" and "actively engaged in farming" determinations for specific farming operations.

B In This Part

The following sections are included in this part.

Section	Title	Page
1	General Determinations	4-2
2	Individuals	4-41
3	Joint Operations	4-75
4	Corporations, Limited Partnerships, Associations, and Similar Entities	4-111
5	Estates	4-151
6	Trusts	4-201

Section 1 General Determinations

252 Overview

A Introduction

This section provides general determinations for various farming operations.

B In This Section

The following paragraphs are included in this section.

Paragraph	Title	Page
253	Husband and Wife	4-3
254	Minor Child	4-12
255	Native Americans	4-14
256	States, Political Subdivisions, and Agencies	4-15
257	Farm Credit Banks and Agricultural Credit Associations	4-20
258	Clubs, Societies, Fraternal, and Religious Organizations	4-25
259-270	Reserved	

253 Husband and Wife

A History of Rule

The Agricultural Act of 1970 and subsequent Acts required the Secretary to issue regulations defining the term "person". The regulations provided that a husband and wife are considered 1 "person" for payment limitation purposes.

The Omnibus Budget Reconciliation Act of 1987 amended the Food Security Act of 1985 to provide that a husband and wife may be considered separate "persons" if the husband and wife can show that each spouse brought separate farming operations into the marriage and have maintained the separate operations.

The United States District Court for the District of Columbia issued an order on April 1, 1988, that required "person" determinations to be made without regard to the marital status of the individuals involved in the farming operation. This court order was reversed by the United States Court of Appeals for the District of Columbia Circuit on June 2, 1989.

The Food, Agriculture, Conservation, and Trade Act of 1990 provided that, at the option of the Secretary, spouses could be considered separate "persons" if:

- the spouses do not hold, directly or indirectly, a substantial beneficial interest in more *--than 1 entity receiving payment, including the spouses themselves--*
- all other requirements to be considered separate "persons" are met.

B "Person" Rule

A husband and wife are considered 1 "person" for payment limitation purposes, unless either of the following rules applies.

Rule	Requirements		
Separate	Both spouses were separately engaged in unrelated farming operations		
farming	before their marriage and the farming operations of both spouses have been		
operations	maintained separately and distinctly after their marriage.		
before			
marriage	Notes: Do not combine spouses solely because a joint tax return was filed.		
	The farming operations for each spouse must have been established and conducted separately in at least the previous crop year		
	Generally, community property States allow married couples to maintain separate property and interests. However, State Offices in community property States shall contact the Regional Attorney to determine whether the farming operations of spouses who had separate farming operations before their marriage are presumed to be separate after marriage or whether some action must be taken.		
	Example: See an example in subparagraph 253.5 C.		
Interest in	Neither spouse receives payment:		
no more			
than 1 entity	• as an individual, including as an individual in a joint operation, and also holds, directly or indirectly, a substantial beneficial interest in an entity receiving payment as a separate "person"		
	• by holding, directly or indirectly, a substantial beneficial interest in more than 1 entity receiving payment as a separate "person," if payment is not received as an individual.		
	Examples: See examples in subparagraphs 253.5 A and 253.5 B.		
	Note: Do not combine spouses solely because community property laws consider spouses to have an interest in any entity in which the other spouse has an interest.		

Note: Do not determine spouses to be separate "persons", unless this determination is requested. Notify spouses of their status as a combined "person" if they are not determined to be separate.

253 Husband and Wife (Continued)

C Interest in Estate

With respect to any interest in an estate, for 2 program years after the program year in which the individual died, a husband and wife shall not be considered as having an interest in an entity for determining "persons."

Note: This provision is also applicable to estates of duration greater than 2 program years after the program year in which the individual dies if the requirements in subparagraph 333 C are met.

D Parents of Minor Children

Parents of minor children with farming interests are combined as 1 "person" with the minor children with the following exceptions:

- if the parents of a minor child are divorced, the minor child will be combined with the parent, or parents, having legal custody
- if the parents otherwise qualify as separate "persons" according to this paragraph, the minor children shall be combined as 1 "person" with the parent receiving the larger amount in payments, directly or indirectly.

Note: If the parents receive equal amounts in payments, the parents shall designate which parent shall be combined with all minor children as 1 "person." The combination of minor children with a parent shall not result in the parent being considered as having an interest in more than 1 entity for the "person" rule for spouses.

See paragraph 254 for additional minor child exception.

253 Husband and Wife (Continued)

E "Actively Engaged in Farming" Rule

Use this table for "actively engaged in farming" determinations involving spouses.

IF the spouses are both of the following	THEN
• farming together in a joint operation	the requirements for both spouses to be considered "actively engaged in farming" may be met through the combined
 combined as 1 "person" for payment limitation purposes 	contributions of both spouses to the joint operation.
• farming together in a joint operation	the requirements for both spouses to be considered "actively engaged in farming"
 considered separate "persons" for payment limitation purposes 	may not be met through the combined contributions of both spouses to the joint operation.
	Each spouse must provide qualifying contributions, including active personal labor or active personal management as applicable.
involved in separate farming operations	each spouse must meet all applicable requirements to be considered "actively
combined as 1 "person" for payment limitation purposes	engaged in farming".
• involved in separate farming operations	
 considered separate "persons" for payment limitation purposes 	

*--F Benefits From Other Programs

The receipt of payments and benefits from programs that are not subject to a limitation per "person" will not adversely affect the application of the husband and wife rule, see subparagraph B.

See examples in subparagraphs 253.5 E and 253.5 F.--*

--253.5 Examples of Determinations for Husband and Wife--

A Example 1

Situation: Husband A and Wife B have a joint farming operation comprised of 500 acres of owned land. In addition, Wife B has 25 percent interest in Corporation X, which is participating in CRP and earning annual payments.

- Husband A and Wife B jointly own all the equipment and provide all the capital.
- Husband A contributes at least 50 percent of Husband A's commensurate share of active personal labor and contributes a significant contribution of active personal management.
- In this situation, Husband A's and Wife B's share of the profits or losses from the farming operation are commensurate with their contributions and the contributions are at risk.

Determination: Husband A and Wife B are considered to be "actively engaged in farming." However, Husband A and Wife B are considered 1 "person" for payment limitation purposes *--because Wife B also receives payments indirectly through Corporation X, which is a separate "person" from Wife B.--*

--253.5 Examples of Determinations for Husband and Wife (Continued)--

B Example 2

Situation: Husband X and Wife Y have a joint farming operation comprised of 500 acres of owned land. In addition, Husband X and Wife Y have combined interest of 33 percent in Corporation Z, which produces vegetables and does not earn USDA benefits.

- Husband X and Wife Y jointly own all the equipment and provide all the capital on the individual farming operation.
- Husband X contributes at least 50 percent of X's commensurate share of active personal labor and contributes a significant contribution of active personal management.
- Wife Y provides a significant contribution of active personal management.
- In this situation, Husband X's and Wife Y's share of the profits or losses from the farming operation are commensurate with their contributions to the farming operation and the contributions are at risk.

Determination: Husband X and Wife Y are considered to be "actively engaged in farming" and separate "persons" for payment limitation purposes because Corporation Z does not earn USDA benefits.

--253.5 Examples of Determinations for Husband and Wife (Continued)--

C Example 3

Situation: Husband A and Wife B were both involved in separate unrelated farming operations before their marriage.

- Husband A rents 1,000 acres of cropland for one-fourth of the crop and is a 50 percent stockholder in Corporation X, which rents 500 acres of cropland to Individual C for one-half of the crop.
- Wife B owns land that was given to her by her father before her marriage to Husband A.
- The farming operations have been kept separate and distinct during the marriage. Both individuals have been determined to be "actively engaged in farming."

Determination: Husband A and Wife B would be considered separate "persons" for payment limitation purposes because each had separate farming operations before marriage which have remained separate and distinct. Separate determinations would be made for Individual C and Corporation X.

--253.5 Examples of Determinations for Husband and Wife (Continued)--

D Example 4

Situation: Husband M and Wife N have a joint farming operation comprised of 500 acres of owned land. In addition, Wife N is an heir of the estate of her father who died in the previous year.

- Husband M and Wife N jointly own all the equipment and provide all the capital on the joint farming operation.
- Husband M contributes at least 50 percent of the producer's commensurate share of active personal labor and contributes a significant contribution of active personal management for the joint operation.
- Wife N provides a significant contribution of active personal management for the joint operation.
- The estate of which Wife N is an heir owns land and meets the requirements to be considered "actively engaged in farming" under the landowner provision.
- In this situation, Husband M's and Wife N's share of the profits or losses from the farming operation are commensurate with their contributions to the farming operation and the contributions to the farming operation and the contributions are at risk.

Determination: Husband M, Wife N, and the estate are considered to be "actively engaged in farming" and separate "persons" for payment limitation purposes.

253.5 Examples of Determinations for Husband and Wife (Continued)

*--E Example 5

Situation: Husband J and Wife L have a joint farming operation comprised of 1200 acres of owned land. Additionally, Wife L holds a substantial beneficial interest in Big Horns Cattle Co. Inc., a custom feedyard.

- Husband J and Wife L jointly own all equipment and provide all inputs on their joint farming operation.
- Husband J and Wife L are determined actively engaged in farming and separate "persons" for program payment eligibility and limitation purposes.
- Husband J and Wife L through their joint operation each receive DCP and CRP benefits.
- Big Horns Cattle Co. Inc. requests and receives benefits under EQIP for the construction of a livestock waste management facility.

Determination: EQIP benefits are not subject to "person" rules as the payments are limited by attribution to individuals and entities. Therefore, the receipt of EQIP benefits by the entity in which Wife L holds an interest will not adversely affect the separate "person" status currently held by Husband J and Wife L.

253.5 Examples of Determinations for Husband and Wife (Continued)

*--F Example 5

Situation: Husband C and Wife K have a joint farming operation comprised of 500 acres of owned and cash rented land. Husband C holds substantial but less than majority interest in Northern Berries, Inc., a blueberry, strawberry and blackberry grower.

- Husband C and Wife K jointly own all equipment and provide all inputs on their joint farming operation.
- Husband C and Wife K are determined actively engaged in farming and separate "persons" for program payment eligibility and limitation purposes.
- Husband C and Wife K through their joint operation each receive DCP and CRP benefits.
- Northern Berries, Inc., requests and receives TAA on blueberries for the same year that DCP and CRP benefits are received by Husband C and Wife K.

Determination: TAA benefits are subject to the "person" rules and the \$10,000 limit for TAA is also part of the \$65,000 limit applicable to the counter-cyclical payments under DCP. The receipt of TAA benefits by the entity Northern Berries, Inc., would adversely affect the separate "person" status previously determined for Husband C and Wife K. As outlined in subparagraph 253 B, 1 spouse (Husband C) holds substantial beneficial interest in an entity (Northern Berries) receiving payment as a separate "person." Husband C and Wife K cannot meet requirements to be considered separate "persons" under the husband and wife provision.

254 Minor Child

A Definition of Minor Child

[7 CFR 1400.106 (c)] A minor child is an individual that is not 18 years of age on or before the status date of the current year.

Note: Court action conferring majority on such person does not change this person's status as a minor child.

B Rules for Minor Child

[7 CFR 1400.106 (a)] A minor child:

- is combined as 1 "person" with each parent or court-appointed person who is responsible for the child
- that is a beneficiary of a trust or heir of an estate, is combined with each parent or court-appointed person who is responsible for the child.

Exception: If the parents are considered to be separate "persons" according to paragraph 253, the minor child shall be combined as 1 "person" with the parent receiving the larger amount in payments.

Notes: A conservatorship does not necessarily mean the appointee is responsible for the child. A conservatorship means the appointee has control of certain assets of the child's.

See subparagraph 253 D for minors with divorced parents.

C Exception to Rule

[7 CFR 1400.106 (c)] A minor may be considered a separate "person" from a parent or court-appointed person if both of the following requirements are met:

- the minor is a producer on a farm
- neither the minor's parents nor court-appointed person has any interest in the minor's farm or production from that farm.

254 Minor Child (Continued)

D Exception Restrictions

Either of the following must be met for the minor to remain as a separate person:

- the minor meets all of the following:
 - has established and maintains a separate household from the parent or court-appointed person
 - personally carries out the farming activities in his or her operation
 - maintains a separate accounting for his or her farming operation
- the minor meets all of the following:
 - does not live in the same household as his or her parents
 - is represented by a court-appointed person responsible for the minor
 - has ownership of the farm vested in him or her.

255 Native Americans

A Definitions

*--Indian tribe means any Indian tribe, band, nation, pueblo, or other organized group or community, including any Alaska Native village or regional corporation as defined in or established under the Alaska Native Claims Settlement Act, which is recognized as eligible for the special programs and services provided by the U.S. because of their status as Indian.

<u>Tribal venture</u> is a joint operation conducted by members of a Native American or Indian tribe.--*

B Rule

This table provides rules applicable to Native Americans.

IF the farming operation is conducted by	THEN
the tribal venture on land it owns	 payments exceeding 1 limitation may be made to the tribal venture if a BIA official or tribal council certifies that no 1 "person," directly or indirectly, will receive more than the limitation (this should be completed on item 18, "Remarks," or attached to CCC-502B Note: [7 CFR 1400.105 and 1400.106] "Person" includes spouse and minor children unless determined separate "persons." [7 CFR 1400.207] individual members are considered "actively engaged" because of land ownership earnings are attributable to each individual Native American, and each individual may select 2 "permitted entities" if applicable use CCC-502B.
the tribal venture on land that is rented or otherwise acquired	determinations must be made as for any other joint operation on CCC-502B.
individual Native Americans or groups of Native Americans represented by BIA on allotted	 a BIA official must certify that no 1 "person," directly or indirectly, will receive more than the limitation (this should be completed on item 18, "Remarks," or attached to CCC-502B) individual members are considered "actively engaged" because of land
land	 earnings are attributable to each individual Native American, and each individual may select 2 "permitted entities" if applicable.

C Individual Operations

[7 CFR 1400.4] If individual Native Americans have their own operation plus interest in--* the tribal venture operation, the individual must certify that his or her total payments do not exceed the limitation. This should be completed on CCC-502 or attached to CCC-502.

D Entity Operations Involving Native Americans

Corporations, trusts (revocable or irrevocable), and estates having Native Americans as members are subject to the same rules as all other entities.

E Examples

--The following are examples to clarify procedure for filing CCC-502's involving Native American tribal ventures.--

<u>Example 1 - Situation</u> -- Native American tribal venture "AB" farms land owned by the tribal venture. BIA has certified that payments exceeding the applicable payment limitation, with respect to the land owned by the tribal venture, will not accrue directly or indirectly to any individual Native American including the spouse or minor children of the Native American. Individual Native Americans of the tribal venture farm land owned by third parties.

<u>Determination</u> -- BIA certification is effective only for the land owned by the tribal venture. Each individual Native American farming land owned by third parties must certify that they will not receive payments exceeding the applicable payment limitation with respect to the earnings from:

- the tribal venture's farming operation
- their individual farming operation.

E Examples (Continued)

<u>Example 2 - Situation</u> -- Native American tribal venture "CD" farms land that is owned by the tribal venture and land that is leased to the tribal venture. The tribal venture provides all the capital and equipment, but only a few members of the tribal venture contribute a significant amount of active personal labor or active personal management to the farming operation on the leased land.

BIA has certified that payments exceeding the applicable payment limitation, with respect to the land owned by the tribal venture, will not accrue directly or indirectly to any individual Native American.

Some members of the tribal venture lease land and farm as individuals, contributing significant amounts of leased equipment, active personal labor, or active personal management to the farming operation on the individually leased land.

<u>Determination</u> -- BIA's certification is applicable only for the land that is owned by the tribal venture. The tribal venture is considered to be actively engaged in farming, with respect to land that is owned, and may earn payments exceeding the applicable payment limitation.

The land that is leased by the tribal venture must qualify under the same provisions that apply to joint operations. Therefore, for land leased to the tribal venture, each member of the tribal venture must contribute a significant amount of active personal labor or active personal management to the farming operation to be considered actively engaged in farming. The tribal venture must complete the necessary forms for COC to determine whether the members of the tribal venture are actively engaged with respect to the leased land.

Each individual receiving payment as an individual must certify that they will not receive payments exceeding the applicable payment limitation with respect to the earnings from:

- the tribal venture's farming operation
- their individual farming operation.

The individual Native American must also complete the necessary forms for COC to determine whether the individual is actively engaged in farming.

256 States, Political Subdivisions, and Agencies

A Rule

All State agencies, divisions, or political subdivisions are combined as 1 "person" for payment limitation purposes with the State.

Example: A city would be combined as 1 "person" with the State in which the city is located.

Note: Combined State producers shall not be denied the opportunity to participate in programs unless specifically ineligible for that program.

B Exceptions to Rule

Exception 1: Payments issued to public schools with respect to land owned by public school districts or by the State and used to support public schools are not limited. This is considered an exempt entity and is separate from the combined State, political subdivisions, and agency entity.

*--Notes: If a public school receives payment, directly or indirectly, from land which is neither owned by the public school nor by the State and used to support public schools, the payment is **not** exempt from limitation and must be included with payments made to the combined State producer or designated as a "permitted entity," as applicable.

The term "public school" includes State universities.--*

Exception 2: Payments made to States under a State conservation enhancement agreement are not limited.

C Exempt and Limited Earnings

If a public school has earnings from land that is limited, these earnings will be considered earnings of the combined State producer.

IF a public	school	THEN
has earning	s from both exempt	the school may be required to obtain an identifying
and limited	sources	number for each category of earnings.
is a membe	er of an entity	 earnings from this entity are not exempt from
		limitation
Example:	One of 2 or more beneficiaries of an irrevocable trust.	• a share of this entity must be designated, using 1 of the permitted entities allowed to the combined State producer.

D Controlling the Limitation

If the combined State producer exceeds the applicable limitation in projected program payments or has designated more than 2 "permitted entities" in addition to direct payments to the "person," the participants shall be polled to determine the method of disbursement and "permitted entity" designation. If an agreement is not reached by all participants by the end of the applicable signup, a drawing shall be conducted by the control County Office to determine the order of payment and "permitted entity" designation.

--LDP's and gains from marketing loans shall be available on a first-come-first-served basis. CED shall contact the control County Office for instructions.--

256 States, Political Subdivisions, and Agencies (Continued)

E "Permitted Entities"

If the combined State producer has an interest in an entity receiving payment which is not combined as 1 "person" with the combined State producer:

- that interest must be designated by the combined State producer to be paid
- the authorized representative of the applicable combined State producer shall be allowed to complete CCC-501B, but the applicable entity and combined State producer shall be notified that the interest cannot be paid until approval is received from the control County Office. See subparagraph G.

F Action by Noncontrol County

Noncontrol County Offices shall use this table for a combined State producer.

Step	Action
1	Notify combined State producers before the end of applicable signup that:
	• combined State producers may agree to a method of disbursing program payments and selecting "permitted entity" designations
	• a drawing will be conducted on the second Friday after the end of signup to select the payment order in which participating combined State producers will receive program payments and designate "permitted entities" if no alternative payment method is agreed upon by the combined State producers
	• combined State producers shall contact the control County Office by the end of signup to give the alternative payment method agreed upon by all affected parties, if applicable
	• the method used for selection will apply for:
	 the direct and counter-cyclical payment program contract applicable per "person" limitations

256 States, Political Subdivisions, and Agencies (Continued)

F Action by Noncontrol County (Continued)

Step	Action
2	Send the following to the control County Office by the first Friday after the end
	of signup for all eligible participating combined State producers and participating
	entities in which the combined State producer has an interest:
	•*direct and counter-cyclical payment program contracts
	• estimated payments subject to limitation, if applicable
	• CCC-501B's, if applicable
	• CCC-502's, if applicable
	• CCC-526, and information on payment reductions, if applicable*
3	Notify affected producers of the results of the drawing conducted by the control
	County Office no later than 1 week after the drawing is held. Allow combined
	State producers to withdraw CRP offer, no later than 30 calendar days after the
	notification of results of drawing. * * *
	Note: Notify the control County Office of any cancellations.

256 States, Political Subdivisions, and Agencies (Continued)

G Letter to Combined State Producers

Send this letter to combined State producers no later than 30 calendar days before the end of signup.

*__

Producer's Name

Street

City, State ZIP Code

Dear Producer:

A State, including political subdivisions and agencies thereof, is collectively considered as 1 "person" for payment limitation purposes and therefore may not receive payments or "permitted entity" designations exceeding the amount afforded 1 "person". To be eligible for payment, each "person" must be determined "actively engaged in farming" and in compliance with highly erodible land conservation and wetland conservation provisions.

If you intend to participate in (program subject to limitation), you must enroll by (end of signup). No later than (end of signup), all combined State producers should develop a method for disbursing program payments subject to limitation and selecting "permitted entity" designations and inform the control County Office (give office name and address). If no method is given, the control County Office will conduct a drawing, open to the public, on (second Friday after signup) at 10:00 a.m., for selecting the order in which participating combined State producers will receive payments subject to limitation and "permitted entity" designations.

If a drawing is conducted, you will be notified of the results.

Sincerely,

County Executive Director

--*

H State Drawing, Control County

Control County Offices shall use this table if it is necessary to conduct a drawing for combined State producers. The drawing shall be open to the public and conducted at 10 a.m. on the second Friday after the end of signup.

Step	Action
1	Determine the number of combined State producers by counting each eligible contract or application subject to the same limitation and assign a number to each.
	•*Include only timely filed contracts or applications in which the combined State producer has an interest.
	• If applicable, conduct separate drawings for payments made under programs with separate limitations.
	Note: For DCP, separate drawings should be conducted for covered commodities and peanuts.
2	Select by drawing the numbers assigned in step 1 until a payment order has been established for all combined State producers. For DCP contracts, use:
	the calculated direct payment amount to determine when the limitation has been reached for direct payments
	• the projected amount for counter-cyclical payments to determine when the limitation has been reached for counter-cyclical payments.
	Note: For both the direct and counter-cyclical payments, allocate the amounts to producers in the same order as determined by the drawing and issue payment when appropriate*
3	Notify the noncontrol County Offices of the results of the drawing.
	Note: Include a list of payment and designation order as determined in step 2 that indicates:
	 each producer's earnings subject to the applicable limitation if the producer may select a "permitted entity."
4	Update the list in Step 3 if any producers cancel their contract or application.
	•*Subsequent final payments subject to the applicable limitations shall be made in the order listed.
	• Total payments shall not exceed the per "person" amount applicable for each respective program payment limitation amount*

257 Farm Credit Banks and Agricultural Credit Associations

A Definitions

ACA. <u>Agricultural Credit Association</u> is an agricultural lending entity resulting from the merger of PCA and FLBA and is the short-, intermediate-, and long-term direct lender for its territory.

FCB. <u>Farm Credit Bank</u> is an agricultural lending entity that is a direct lender of long-term real estate loans and provides funds to PCA's under certain circumstances.

* * *

PCA. <u>Production Credit Association</u> is an entity that provides agricultural lending *--independent of ACA or FCB.--*

Note: Each of these entities have their own chartered territory for which they provide credit.

B Rule

Each of the lending associations' chartered territories is considered a separate "person". This table shows the number of each entity's recognized "persons" in the U.S.

Entity	Number of "Persons"
ACA	58
FCB	10
* * *	* * *
PCA	*84*

C Control County

State Offices shall designate control counties for each of the lending entities involved in their State. If an entity has jurisdiction across State lines, the State where the district or association office is located shall be responsible for designating a control county.

D Farm Credit Banks

This table shows the 10 FCB districts that are considered "persons", the States included in each of the districts, the address and telephone number for correspondence with FCB, and the contact person.

District		Address and	Contact
Bank	States	Telephone	Person
FCB's of	CT, ME, MA, NH,	Box 141	Norman Payne
Springfield	NJ, NY, RI, and	Springfield, MA	
	VT	01102	
		413-789-7600	
FCB's of	DC, DE, MD, PA,	Box 155	Bill Collins
Baltimore	PR, VA, and WV	Baltimore, MD	
		21203	
		301-628-5500	
FCB's of	FL, GA, NC, and	Box 1499	*Marie Stiles*
Columbia	SC	Columbia, SC	
		29202	
		803-799-5000	
FCB's of	IN, KY, OH, and	Box 32660	Jenny Snyder
Louisville	TN	Louisville, KY	
		40232	
		502-566-7414	

D Farm Credit Banks (Continued)

District		Address and	Contact
Bank	States	Telephone	Person
Agribank, FCB	AR, IL, MI, MN,	*Box 64949	John O'Day-*
	MO, ND, and WI	St. Paul, MN	
		55164	
		612-282-8800	
Farm Credit	IA, NE, SD, and	206 S 19th St.	Terry Bentley
Services of	WY	Omaha, NE	
Omaha		68102	
		402-444-3246	
Farm Credit	CO, KS, OK, and	Box 2940	A.R. Cordell
Services of	NM	Wichita, KS	
Wichita		67201-2940	
		* 316-266-5100	
FCB's of Texas	AL, LA, MS, and	Box 15919	Penny Painter
	TX	Austin, TX	
		78761	
		512-465-0475	
Ag America,	AZ, CA, HI, NV,	Box 13106	Brent Baglien
FCB/Western	and UT	Sacramento, CA	
FCB, Sacramento		95813-4106	
		916-485-6280	
FCB's of Spokane	AK, ID, MT, OR,	Box 2515	Linda Henricksen
	and WA	Spokane, WA	
		99220-2515*	
		509-838-9210	

E Associations in Each District

This table indicates the number of PCA's and ACA's * * * within each of the FCB districts.

FCB Districts	PCA's	ACA's	* * *
Springfield		13	
Baltimore	1	18	
Columbia	1	19	
Louisville	* * *	2	* * *
St. Paul	24	3	
Omaha	1		
Wichita	16		
Texas	24		
Sacramento	15	3	
Spokane	2		
Total	*84*	58	0.00

258 Clubs, Societies, Fraternal, and Religious Organizations

A Rule

A charitable organization, including a club, society, fraternal, or religious organization, shall be considered a "person" separate and distinct from the members of the organization or any other entity.

B Exceptions to Rule

If the land operated by the organization, or the production from the operation, may transfer to an entity that exercises control over the organization, the organization and the parent organization are combined as 1 "person."

Note: If the ID number of the parent organization is used by the organization, the organization and the parent organization are combined as 1 "person."

*--Important:

The fact that an organization has a separate identification number does **not** mean that it qualifies as a separate "person." If there is any indication that 1 organization exercises control over another organization and land or proceeds transfer to this "parent" organization, these organizations shall be combined as 1 "person" and payments limited accordingly.--*

Example: If land owned by a church within a diocese would transfer to the diocese upon closure of the church, then the church would be combined with the diocese.

*--C Example of "Person" Determinations for Charitable Organizations

Situation: A charitable organization forms other charitable organizations that are then represented to be separate organizations. The other organizations have separate identification numbers and each is recognized by IRS as qualifying as a charitable organization. However, there is evidence that the "parent" organization continues to exercise control over the other organizations. There is also evidence that the land, or proceeds from the land, may transfer to the "parent" organization.

Result: The "parent" organization and the other organizations shall be combined as 1 "person" for payment limitation purposes.--*

259-270 (Reserved)

Section 2 Individuals

271 Overview

A Introduction

This section provides requirements and instructions for "person" and "actively engaged in farming" determinations for individuals.

B In This Section

The following paragraphs are included in this section.

Paragraph	Title	
272	"Person" Determination	4-42
273	"Actively Engaged" Determinations	4-43
274	Sharecropper	4-44
275	Incapacitated Individual	4-45
276	Case Examples	4-47
277	Completing CCC-502A	4-49
278	Completing CCC-502EZ	4-59

272 "Person" Determinations - Individuals

A Rule

An individual producer is considered a separate "person" if the producer:

- has a separate and distinct interest in the land or crop involved
- exercises separate responsibility for this interest
- maintains funds or accounts separate from that of any other producer.

--Note: Using ledger entries to account for expenses and income is not the same as maintaining separate account.--

B Programs Not Requiring Determination of "Actively Engaged"

If a program requires a determination of "persons" but not a determination of "actively engaged in farming," the following is also required to be eligible for payments or benefits:

- the claimed share of the profits or losses of the farming operation must be commensurate with the contributions to the farming operation
- contributions at risk.

273 "Actively Engaged" Determinations - Individuals

A Rule

An individual shall be considered to be "actively engaged in farming" if all of the requirements on this table are met.

Item	Requirement
1	The individual makes a significant contribution to the farming operation of both of
	the following:
	• capital, equipment, land, or a combination thereof
	• active personal labor, active personal management, or a combination thereof.
2	The individual's share of the profits or losses from the farming operation are
	commensurate with the individual's contribution to the farming operation.
3	The individual's contributions are at risk.

B Other Participants That Use This Rule

This rule also applies to an individual who is:

- a partner in a general partnership
- a participant in a joint venture.

*--C Military Personnel

[7 CFR 1400.213] COC may determine an individual who is called to active duty in the military during the program year "actively engaged in farming" according to this table.

IF the individual is called to	
active duty in the military	THEN COC
before the determination is made	must determine that the individual was making a
	conscious effort to be, and would have been determined
	to be "actively engaged in farming" if not for being
	called to active duty in the military.
after the determination is made	shall allow the determination to be in effect for the
	program year.

--*

274 Sharecropper

A Rule

A sharecropper shall be considered "actively engaged in farming" if all of the requirements in this table are met.

Item	Requirement
1	The sharecropper makes a significant contribution of active personal labor to
	the farming operation for which the sharecropper receives a specified share of
	the crop produced on the farm.
2	The sharecropper's share of the profits or losses from the farming operation is
	commensurate with the contribution to the operation.
3	The sharecropper's contributions are at risk.

*--Note: To be considered "actively engaged in farming" under this provision, the individual may:

- not receive wages for labor and be considered a sharecropper for this purpose
- be provided housing and "draw" cash advances to be deducted later from proceeds of the crop.--*

B Example

Situation: Individual Y provides labor for Landowner Z on 500 acres of rice in exchange for a share of the crop. Individual Y only contributes active personal labor to the farming operation. Landowner Z provides Individual Y with housing. Individual Y also receives a cash advance that will be set off from the proceeds of the crop after harvest.

Determination: Individual Y is considered to be "actively engaged in farming" since Individual Y is a sharecropper. Landowner Z is considered to be "actively engaged in farming" since Z is a landowner.

275 Incapacitated Individual

A Introduction

This paragraph describes the requirements for an individual who dies or becomes incapacitated during the program year to be determined "actively engaged in farming."

B Rules

COC may determine an individual who dies or becomes incapacitated during the program year "actively engaged in farming" according to this table.

IF the individual	
dies or becomes	
incapacitated	THEN COC
before the determination	must determine that the individual was making a conscious
is made	effort to be, and would have been determined to be, "actively
	engaged in farming," if not for the individual's death or
	incapacitation.
after the determination is	shall allow the determination to be in effect for the program
made	year.

*--Notes: This rule is also applicable to an entity if COC determines that the individual who died or who became incapacitated would have qualified the entity as "actively engaged in farming."

The following year, the individual, the individual's estate, or the entity, as applicable, must meet all of the necessary requirements to be "actively engaged in farming"--* for that year.

275 Incapacitated Individual (Continued)

C Specific Rule for Estates

If an individual's death during the current year results in an estate and the estate succeeds the individual on the current year program contract, the estate, if otherwise eligible to receive payments under the provisions of this paragraph, may be paid without designation as a "permitted entity" for the current year by any of the heirs.

A Example 1

Situation: Individual Z, a producer, rents 1,500 acres of land on a share-rent basis. Individual Z owns the equipment and contributes at least 50 percent of the producer's commensurate share of active personal labor and contributes 100 percent of the farming operation's management. In this situation, Individual Z's share of the profits or losses from the farming operation are commensurate with Individual Z's contributions to the operation and the contributions are at risk.

Determination: Individual A is considered to be "actively engaged in farming."

B Example 2

Situation: Individual A rents land on a share-rent basis. Individual A contributes a significant amount of leased equipment and a significant amount of active personal management to the farming operation. Capital is borrowed from another producer on the farm at the prevailing interest rate. The labor needed for Individual Z's farming operation is hired. Individual A's share of the profits or losses from the farming operation are commensurate with individual A's contribution to the operation and the contributions are at risk.

Determination: Individual A is considered to be "actively engaged in farming" since Individual A contributes a significant amount of both equipment and active personal management. A contribution of capital, equipment, or land is used to meet the significant contribution.

A Who Can Complete CCC-502A

CCC-502A can only be used by individuals for which CCC-502EZ is not applicable.

B When to File

File CCC-502A with COC no later than the date specified in paragraph 50.

C Supporting Data

COC shall require adequate supporting data to make proper "actively engaged in farming" and "person" determinations according to paragraph 52.

D Completing CCC-502A

Have the producer complete CCC-502A according to this table.

Item	
Number	Instruction
1	Enter county name.
2	Enter program year.
3	Enter State.
4	Enter name and current mailing or street address.
5	Enter Social Security, employer ID number, or both.
6 A	If:
	• a U.S. citizen, check "Yes" and go to item 7
	• not a U.S. citizen, check "No" and go to item 6 B*
6 B	If:
	• a lawfully admitted alien, check "Yes" and present Alien Registration
	Receipt Card to a County Office employee
	• not a lawfully admitted alien, check "No."
	Note: Producer is required to provide a significant contribution of
	active personal labor, land, and capital to the farming
	operation, in addition to other requirements, to be eligible for
	certain benefits.
7	If under 18 years of age as of the applicable status date of this program year,
	enter the requested information. Be sure to enter information for both parents
	or guardians. If a parent or guardian has any interest in a farming operation,
	enter information about his or her farming operation.
8	If you, your spouse, or any of your minor children have any other farming
	interests, including interests in corporations, partnerships, trusts, estates, or
	other similar entities that have a farming operation, check the applicable box
	and complete the applicable sections of this form. If neither you, your spouse,
	nor any of your minor children have any other farming interests, check "No"
	and go to item 12
9	For each additional farming interest, enter the requested information.

D Completing CCC-502A (Continued)

Item	
Number	Instruction*
10	For each additional farming interest your spouse has, enter the requested information. If spouse's farming interest was brought into the marriage as a separate farming operation and has been kept totally separate from any of your farming operations, check "Yes" in the applicable box, otherwise check "No" in the applicable box. To be considered "totally separate," all aspects of the farming operation, including financing and records, must be kept distinct from
	spouse's operation.
11	For each additional farming interest any of your minor children have, enter the requested information.
12	Enter the requested information for all land that is part of the farming operation.
	• In the case of cash-leased land, only enter the rental rate per acre if the land is being leased to or from someone who shares in the production or proceeds of the production of the farming operation.
	• If this land is cash leased from someone who does not share in the production or proceeds of the production of the farming operation, enter "Cash."
	• If land is leased for a share of the crop, enter the percentage of the crop that the landlord receives.
	• If different rates apply on the same parcel, provide the breakdown of rates.
	If additional space is needed for this item, complete CCC-502 Continuation and attach to CCC-502A.
13	Enter the percent of the total capital requirements of the farming operation which you provide. If you do not provide any capital, enter "0%" and go to *item 14*
14	Enter the requested information for all equipment used in the farming operation. Check the "Owned" box only if the equipment is owned by you. For each line, enter the percentage represented by the line of the total equipment used in the farming operation. Calculate applicable percentages by rental value of the equipment. Leased equipment includes equipment provided by a custom farmer. It is only necessary to provide a copy of the equipment lease to the County Office if the equipment is being leased from an individual or entity that shares in the production or proceeds of the production.

D Completing CCC-502A (Continued)

Item	
Number	Instruction
1	If any of the contributions of capital, equipment, or land were acquired as the result of a loan, check the applicable box and provide the requested information in item 15 B*
1	Enter best estimate of the percentage and/or hours of the total amount of labor required for the farming operation that will be provided personally by you.
1	Enter best estimate of the percentage and/or hours of the total amount of labor required for the farming operation that will provided by hired personnel or entities.
	Note: Hired labor includes labor provided by a custom farmer.
1	Enter best estimate of the percentage and/or hours of the total amount of labor required for the farming operation that will be provided from other sources, such as unpaid family and friends.
:	Enter best estimate of the percentage of the total amount of management required for the farming operation that will be provided personally by you. For any management that you provide personally, provide a narrative of the type of management duties you perform. COC is required to make a determination of whether or not the management you provide is critical to the profitability of this farming operation and this determination may determine whether you are eligible for program payments.
1	Enter best estimate of the percentage of the total amount of management required for the farming operation that will be provided by hired personnel or entities.
	Check the applicable box if you believe, based on the information submitted, that you are "actively engaged in farming" and a "person" separate and distinct from any other individual or entity for payment limitation purposes. Check the applicable box and provide the names of the applicable individuals or entities if you believe, based on the information submitted, that you should be combined as 1 "person" with another individual or entity for payment limitation purposes.
	Sign and date the certification

E Example of CCC-502A

The following is an example of a completed CCC-502A.

000 7004		1. COUNTY	rm Approved - OMB No. 0560-0096
	NT OF AGRICULTURE Credit Corporation	Smith	2. PROGRAM YEAR
FARM OPERATING PLAN	FOR PAYMENT ELIGIBILITY	3. STATE	2000
REVIEW FOR	R AN INDIVIDUAL	KS	
of 1949, as amended, and the Food Sec eligibility and limitation provisions. Fun This data may be furnished to any agen According to the Paperwork Reduction.	ecordance with the Privacy Act of 1974 (5 USC 552a curity Act of 1985, as amended, authorize the collectin hishing this data is voluntary; however, without it we key responsible for enforcing these provisions. Act of 1995, an agency may not conduct or sponsor, The valid OMB control number for this information oc	on of the data on this form which will b may be unable to establish your maxin and a person is not required to respon	e used in applying statutory payment num eligibility for program payments. It to, a collection of information unless it
is estimated to range from 30 minutes to	o 16 hours per response, including the time for review eviewing the collection of information. RETURN THIS	ving instructions, searching existing da	ta sources, gathering and maintaining
4. Producer's Name and Addres		5. Identification Numb	
James Brown		Social Security Number	
100 Crooked Lane Anytown, KS 11111		123-45-6789 Employee Identification Numbe	
		Employee identification Number	
6. Citizenship		FOR COUNTY OFFICE	
	an alien lawfully admitted into the U.S.? Yes, show the county office your Alien	Was an Alien Registration Reco	eipt Card shown? Status Date
	Registration Receipt Card.		
No, complete item 6B.	No, go to Item 7.	Yes No	
7. Producers Who Are Minors			
	····		
Are you under 18 years of age?	(provide the following information)	X NO (Go to Herr	8)
Enter the name, address, and essial essurity	or employer identification number of your parent		our Date of Birth
		s or guardians.	
Name of Your Parents or Guardians	Address	Socia	Security/Employer ID Number(s)
(A)			
(B)		Į	
If your parents or guardians have any interest	in a farming operation, complete the following for		
If your parents or guardians have any interest Name of Farming Interest(s)	in a farming operation, complete the following for Social Security/Employer ID No		y(jes) and State(s) Where Located
· · · · · · · · · · · · · · · · · · ·			y(ies) and State(s) Where Located
Name of Farming Interest(s)			y(ies) and State(s) Where Located
Name of Farming Interest(s) (A) (B) 8. Farming Interests	Social Security/Employer ID No	umber(s) Count	
Name of Farming Interest(s) (A) (B) 8. Farming Interests Do you, your spouse, or minor children have	Social Security/Employer ID No	umber(s) Count	
Name of Farming Interest(s) (A) (B) 8. Farming Interests Do you, your spouse, or minor children have a yes, I have other farming interests.	Social Security/Employer ID No any interest in a farming operation which is cond (Complete Item 9)	umber(s) Count	
Name of Farming Interest(s) (A) (B) 8. Farming Interests Do you, your spouse, or minor children have a Yes, I have other farming interests. X Yes, my spouse has other farming in	Social Security/Employer ID No any interest in a farming operation which is cond (Complete Item 9)	umber(s) Count	
Name of Farming Interest(s) (A) (B) 8. Farming Interests Do you, your spouse, or minor children have a Yes, I have other farming interests. X Yes, my spouse has other farming in	Social Security/Employer ID No any Interest in a farming operation which is cond (Complete Item 9) Interests. (Complete Item 10) arming interests. (Complete Item 11)	umber(s) Count	
Name of Farming Interest(s) (A) (B) 8. Farming Interests Do you, your spouse, or minor children have at the second of the se	Social Security/Employer ID No any interest in a farming operation which is cond (Complete Item 9) nterests. (Complete Item 10) arming interests. (Complete Item 11)	umber(s) Count	
Name of Farming Interest(s) (A) (B) 8. Farming Interests Do you, your spouse, or minor children have at yes, I have other farming interests. X Yes, I have other farming interests. Yes, my spouse has other farming in yes, my minor children have other farming in yes, my minor children have other farming. No, we do not have any other farming.	Social Security/Employer ID No any interest in a farming operation which is cond (Complete Item 9) nterests. (Complete Item 10) arming interests. (Complete Item 11) ig interests. (Complete Item 12)	umber(s) Count	s listed in Item 4?
Name of Farming Interest(s) (A) (B) 8. Farming Interests Do you, your spouse, or minor children have at the farming interests. Yes, I have other farming interests. Yes, my spouse has other farming in yes, my minor children have other farming in yes, my minor children have other farming in yes, my minor children have other farming. 9. Your Other Farming Interests Enter the following information for ALL other interest(s).	Social Security/Employer ID No any interest in a farming operation which is cond (Complete Item 9) Interests. (Complete Item 10) arming interests. (Complete Item 11) Ig interests. (Complete Item 12)	ucted under any name other than a	s listed in Item 4?
Name of Farming Interest(s) (A) (B) 8. Farming Interests Do you, your spouse, or minor children have at yes, I have other farming interests. X Yes, my spouse has other farming in yes, my minor children have other farming in yes, my minor children have other farming. No, we do not have any other farming. 9. Your Other Farming Interests Enter the following information for ALL other	Social Security/Employer ID No any interest in a farming operation which is cond (Complete Item 9) nterests. (Complete Item 10) arming interests. (Complete Item 11) ig interests. (Complete Item 12)	ucted under any name other than a	s listed in Item 4?
Name of Farming Interest(s) (A) (B) 8. Farming Interests Do you, your spouse, or minor children have at the farming interests. Yes, I have other farming interests. Yes, my spouse has other farming in yes, my minor children have other farming in yes, my minor children have other farming in yes, my minor children have other farming. 9. Your Other Farming Interests Enter the following information for ALL other interest(s).	Social Security/Employer ID No any interest in a farming operation which is cond (Complete Item 9) Interests. (Complete Item 10) arming interests. (Complete Item 11) Ig interests. (Complete Item 12)	ucted under any name other than a	s listed in Item 4?
Name of Farming Interest(s) (A) (B) 8. Farming Interests Do you, your spouse, or minor children have at the farming interests. Yes, I have other farming interests. Yes, my spouse has other farming in yes, my minor children have other farming in yes, my minor children have other farming in yes, my minor children have other farming. 9. Your Other Farming Interests Enter the following information for ALL other interest(s).	Social Security/Employer ID No any interest in a farming operation which is cond (Complete Item 9) Interests. (Complete Item 10) arming interests. (Complete Item 11) Ig interests. (Complete Item 12)	ucted under any name other than a	s listed in Item 4?

E Example of CCC-502A (Continued)

10. Oth	er Farming Interests o	f Spou	se						
	ollowing information for ALL oth	er interes	ts your s	pouse ha	s in a farming operation				ming interest(s).
Name of S Jolene	pouse Brown					Spouse's Social 198-76-54	Security Number 32	r	
	ame of Farming Interest			ty/Employ		es) and State(s) Who		Was Farm Ac Marriage and Sepa	Kept Totally
		1,4011						Yes	No
Shaw F	arms, Inc.		23-79	99821		Johnson, KS	<u> </u>		Х
11. Oth	er Farming Interests o	f Minor	Child	ren					
Enter the f	ollowing information for ALL other	er interes	ts your m	inor child	ren have in a farming o	peration, and go to	Item 12.		
	Name of Minor Child		Name	of Farmir	ng Interest(s)	Social Security Number of Farm		County(ies) and Loca	
	*								
12. Lar	ıd								
	ollowing information for ALL lan	d vou owr	and/or l	ease. If A	ALL land in this farming	operation is owned	and operated by	vou, enter the farr	n number.
County and	d State, check "Owned," and en	ter the cro	pland ac	res.				7	
Farm No.	County(ies) and State(s) Where Located	Owned	Enter *		Name of Person Who And/or			Rental Rate (\$) per Acre/% Crop Share	Enter "" If You Had the Same Land Interest Last Year
75	Smith, KS	V					125		~
112	Smith, KS	~					80		~
900	Smith, KS			V			80	Cash	V
		1							<u> </u>
									<u> </u>
		-							-
		+-							
		-	<u> </u>	ļ					
if Al 1 In-	t in this farming energtion is an	ned by ye	. after -	mpletin -	the required echange	in this ltore as to "-	m 15		L
· ALL ISIN	d in this farming operation is ow oftal	eu ny you	u, anter Co	a mpreung	ине техниней сонитпъ	m ans nem, go to ite	THE 13.		
13. Car	ot provide any capital for this far	ming ope	ration, en	ter 0% an	d go to Item 14.				
		s operatio	n do you	provide?	100	%			
	ent of the capital required for thi								
f you do n What perc	ent of the capital required for thi								
If you do n What perc 14. Equ B.Owned		nt and do				tem 15.			
f you do n What perc 14. Equ 3.Owned	lipment Equipment: If you own equipmen	nt and do		. equipme		tem 15.		Does the person w	hom equipment is
f you do n What perc 14. Equ 3.Owned	Ilpment Equipment: If you own equipment Equipment: Enter the following i	Percen "Ow	n for ALL t of Total	. equipme		, <u>,</u> .	and/or From	Does the person w leased to or from h your farming	nave an interest in
f you do n What perc 14. Equ 3. Owned I C. Leased	Equipment: If you own equipment Equipment: Enter the following in Enter "v" Leased to Leased from	Percen "Ow	n for ALL t of Total ned" & ed From"	. equipme	ent you lease.	, <u>,</u> .	and/or From	leased to or from h	nave an interest in
f you do n What perc 14. Equ 3. Owned I C. Leased	Equipment: If you own equipment Equipment: Enter the following in Enter "v" Leased to Leased from	Percen "Ow	n for ALL t of Total ned" & ed From"	. equipme	ent you lease.	, <u>,</u> .	and/or From	leased to or from to your farming	nave an interest in operation?
f you do n What perce 14. Equ 3. Owned C. Leased Owned	Equipment: If you own equipment Equipment: Enter the following in Enter "v" Leased to Leased from	Percen "Ow	n for ALL t of Total ned" & d From" pment	. equipme	ent you lease.	, <u>,</u> .	and/or From	leased to or from to your farming	nave an interest in operation?

E Example of CCC-502A (Continued)

15. Capital, Equipment, or Lan								
If ALL land in this farming operation is own A. Were your contribution(s) of capital,			ity who	has ANV interest in this farming oper	ation?			
equipment, or land acquired as a result of	B. Was such loan acquired from or cosigned by an individual or entity who has ANY interest in this farming operation? (Such interest may be as a landowner or another tenant.)							
a loan?	Yes, enter the followi	ng information:	Х	No, go to Item 16				
				Individual's or Entity's Inte	rest in			
X Yes, go to item 15B	Contribution	Name of Individual or I	Entity	the Farming Operation	n			
No, go to Item 16								
16. Labor								
Enter the estimated percent or hours of laborate	or required for this farming operation	n which is provided by you person	ally, hir	red laborers, or others.				
	What estimated percent or hours abor is hired?	C.Type and estimated percent or	hours					
or is	envi id IIII GU :	Type		Percent Hot	irs			
	%hours			%				
17 Managament				%				
 Management Enter the estimated percent of the farming of 	appration's total management seem	oneibility and the time of manageria	l dutic	e required for this farming analysis and	ioh			
are provided by you personally or by hired n		orisibility and the type of managena	ir uuuc	s required for this lattiful operation wi	IICII			
A. Active personal management. If you o	do not provide active personal man	agement to the farming operation, o	o to It	em 17B.				
			,					
Enter the estimated percent of active p		you. <u>100</u> %						
List the type of managerial duties perf	ormed by you.							
Evaluate financial needs of	the operation and arrane	ge financing.			_			
Decide yearly activities re		, planting, harvesting, e	tc.	-	-			
Make all business decisions	<u> </u>	——————————————————————————————————————			_			
B. Hired management.								
Enter the estimated percent of hired n	nanagement. 0 %							
18. Person Status for Payment		· . — —						
believe the information entered on this doc		entation supports a finding that I am	n a "pe	erson" actively engaged in farming:				
		,,,,,,,,,,,,,,,,,,,,,,,,,,,,,,,,,,,,,,		and the state of t				
X Separate and distinct from any	other individual or entity.							
Combined with								
	(Name of individual	(s) or entity(ies))						
REMARKS								
40. Os differentia e								
19. Certification								
r of a part of								
certify that all the information ente				, , <u>,</u>	ation.			
l certify that all the information ente furnishing incorrect information will notification to the Farm Service Age	ency committees for the count			DATE				
furnishing incorrect information will notification to the Farm Service Age	ency committees for the count			IDVIE				
furnishing incorrect information wil	ency committees for the count			02-01-XX				

A Who Can Complete CCC-502EZ

CCC-502EZ may be used by individual producers, including landowners, who:

- are not minors
- do not have any interest in a farming operation conducted under any other name, including interests of minor children and spouse
- do not have contributions of land, capital, or equipment acquired as a result of a loan from an individual or entity that has any interest in the farming operation.

B When to File

File CCC-502EZ with COC no later than the date specified in paragraph 50.

C Supporting Data

COC shall require adequate supporting data to make proper "actively engaged in farming" and "person" determinations as provided in paragraph 52.

D Completing CCC-502EZ

Have the producer complete CCC-502EZ according to this table.

Item	
Number	Instruction
1	Enter county name.
2	Enter program year.
3	Enter State.
4	Enter name and current mailing or street address.
5	Enter Social Security number.
6 A	If a U.S. citizen, check "Yes" and go to item 7; otherwise check "No" and go to
	item 6 B*
6 B	If:
	not a lawfully admitted alien, check "No" and complete CCC-502A a lawfully admitted alien, check "Yes" present Alien Registration Receipt
	• a lawfully admitted alien, check "Yes", present Alien Registration Receipt
7	*Card to the County Office employee and go to item 7*
/	If under 18 years of age as of the applicable status date of this program year,
0	check "Yes" and complete CCC-502A; otherwise, check "No."
8	If you, your spouse, or any of your minor children have any other farming
	interests, check "Yes" and complete CCC-502A; otherwise, check "No."

D Completing CCC-502EZ (Continued)

Item	
Number	Instruction*
9	If your contribution of land is acquired as a result of a loan made by or guaranteed by an individual or entity with an interest in the farming operation, check "Yes" and complete CCC-502A; otherwise, check "No."
	Enter the requested information for all land in the farming operation.
10	If your contribution of capital is acquired as result of a loan from an individual or an entity that has any interest in the farming operation, check "Yes" and complete CCC-502A; otherwise, check "No."
	Enter percent of capital required for the farming operation that will be provided by you.
11	If your contribution of equipment is acquired as a result of a loan from an individual or an entity that has any interest in the farming operation, check "Yes" and complete CCC-502A; otherwise, check "No."
	Enter the percent of equipment that will be provided by you.
12	Enter the percent of active personal labor that will be provided by you and the percent of labor that is hired.
13	Enter the percent of active personal management and the type of duties that will be provided by you and the percent of management that is hired.
14	*Signature and date*

E Example of CCC-502EZ

The following is an example of a completed CCC-502EZ.

CCC-5	02EZ 118 n	EPARTMEN	T OF AGRI	CULTURF			1.	COUNT	1		2. PRO	GRAM YEAR
(12-14-99)	0.3.0	Commodity C	redit Corpor	ration			L		Montg	omery		
F	ARM OPERATING	G PLAN	FOR PA	YMENT E	LIGIBILI.	TY	3.	STATE			1	2000
									V			
	ne following statements ar 1949, as amended, and it gibility and limitation prov als data may be furnished scording to the Paperwork splays a valid OMB contro estimated to range from 3 e data needed, and comple	Reduction A	ct of 1995	an anency may	not conduct i	or sponso	r. and a	nerson is	not require	d to respond	to, a collection of	information unless it
	cer's Name and A		90							Number		
Tim Bar							$\neg \cap$		urity Num		502-22-300	0
Didono	119, 111 111111						Er	mployee	Identificat	ion Number		
6. Citize	nship			•					FOR C	O YTNUC	FFICE USE C	NLY
A. Are you a	U.S. citizen?	B. Are you a	n alien lawf	ully admitted in	to the U.S.?				Was an A shown?	lien Registra	tion Receipt Card	Status Date
							n Receip	ot Card.		Yes		
	, complete item 6B.		No, go to Ite	əm 7.	1.			torest		No		
	cers Who Are Min	ors				3. Farm				have any inte	eract in a forming	operation which is
Are you und	er 18 years of age?					onducted	under a	ny name	other than	as listed in Ite	em 4?	operation which is
	YES. STOP, DO NOT	CONTINUE.	You must	use form CCC-	502A.). Go to li				
Х	NO. Go to item 8.						YE	S. STOP	, DO NOT	CONTINUE	You must use fo	rm CCC-502A.
9. Land	ibution of land acquired as											
Enter the fol by the lando acres. NOT operation.	lowing information for ALL land E: The rental rate per acre	d in this farmi e is required o	ng operatio only if the la Ente	n is owned and and is being leader	copy of the la operated by sed to or from Name of	you, enter n someoni	the farm who sh	n number, nares in th	County an	pation in the d State, chec in or proceed	ck "Owned," and e	m has been signed inter the cropland in of the farming Enter ">" If You Had the Same Land
Farm No.	County(ies) and Sta Where Located	1 0	wned t	o from	ivame of	To and	or From	iu is Leas	Cr	pland Acres	(\$) per Acre/ % Crop Share	Interest Last Year
10	Montgomery, VA	+	<u> </u>						_	150	1	· ·
	<u> </u>		\dashv								 	
10. Capi					l	11. Ec	uinm	ont				1
ts your contribut has any X		as a result o peration?	f a loan froi	m an individual	or an entity	Is your co	NO. G	on of equi y interest So to Item	pment acq in your farr 12. DO NOT	uired as a re- ning operation		n? 100 % and individual or an e form CCC-502A.
	timated percent of hours of										-1-6	
A. What active	estimated percent or hour personal labor do you pro	rs of B. ovide?	What as	timated percen hired?	t or nours of	C. ry	⊶ and e	stimated Typ		hours of othe	Percent	Hours
_10	0%hou	urs	0	_%	hours			······································				%
												%
Enter the ea		nt. Enter the estive estimated per	mated perc	ent of active pe	rsonal manag	gement pro	ovided by	y you	100	%. Typ	e of duties Plant Marketi	ing, Harvesting, ing, Financing .
B. Hired 14. Cert I certify that and the asses	all the information entered of sment of a penalty. I will the E OF PRODUCER	nely provide w									1	
B. Hired 14. Cert I certify that and the asses SIGNATUR /s/ Tim E	sment of a penalty. I will tin E OF PRODUCER				d activities c=	the basis =	mce col	or nations	orinin ness	er religion co	03-31	

Section 3 Joint Operations

291	Overview	
A Introd	luction	This section describes determinations and procedures that relate to joint operations.
В		

In This Section

The following paragraphs are included in this section.

Paragraph	Title	Page
292	Defining Joint Operation	4-76
293	"Person" Determination - Joint Operations	4-77
294	"Actively Engaged" Determinations - Joint Operations	4-78
295	Family Member	4-79
296	Case Examples - Joint Operations	4-85
297	Completing CCC-502B	4-87
298-310	Reserved	

292 Defining Joint Operation

 \boldsymbol{A}

Definition

A <u>joint operation</u> is a general partnership, joint venture, or other similar business organization in which 2 or more individuals or entities pool their resources, such as land, labor, capital, management, and equipment to conduct the operation.

A Rule

[7 CFR 1400.3 (b)] Each member who shares in the income from a joint operation is considered a "person," not the joint operation itself. However, members of a joint operation may request to be jointly treated as a "person" according to subparagraph C.

Note: The members of a joint operation will be considered as having met the requirements to be considered a separate "person," according to paragraph 110, if the joint operation meets the requirements.

B Programs Not Requiring Determination of "Actively Engaged"

[7 CFR 1400.6] If a program requires a determination of "persons," but not a determination of "actively engaged in farming," the following is also required to be eligible for payments or benefits, unless the members agree to be jointly treated as 1 "person" according to subparagraph C:

- the claimed share of the profits or losses of the farming operation must be commensurate with the contributions to the farming operation
- contributions at risk.

C One "Person" Joint Operation

[7 CFR 1400.3] The members of a joint operation may all agree to be jointly treated as 1 "person" and meet the requirements to be "actively engaged in farming" through the combined contributions of the members.

Notes: The members shall indicate their agreement to be jointly treated as 1 "person" on *--CCC-502B, item 21.--*

This provision does not negate any requirements that apply under a contract or application for the producer to be eligible for payment.

294 "Actively Engaged" Determinations - Joint Operations

A Rules

- *--Members of a joint operation can become "actively engaged in farming" in 1 of the--* following ways:
 - by meeting the requirements for an individual according to paragraph 273
 - •*--by all members agreeing to be jointly treated as 1 "person" according to subparagraph 293 C--*
 - by meeting all of the requirements in this table.

Item	Requirement
1	Contributions to the farming operation of both of the following are made:
	• the member or the joint operation makes a significant contribution of capital, equipment, or land, or a combination thereof
	• the member makes a significant contribution of active personal labor or active personal management, or a combination thereof.
2	The member must provide satisfactory evidence that his or her contributions of
	land, labor, management, equipment, or capital to the joint operation are
	commensurate with the member's claimed share of the profits or losses of the
	joint operation.
3	The member's contributions to the farming operation are at risk.

B Contributions Not Commensurate

For a member of a joint operation whose contributions of inputs are not equal to his or her claimed share:

- if the contribution is less than commensurate, that member is not considered "actively engaged in farming" and ineligible to receive any payment earned by the joint operation
- if the contribution is at least commensurate, that member may receive his or her share of the payment earned by the operation, but this share cannot be increased because of the ineligibility of another member.

295 Family Member

A Definition

A <u>family member</u> is an individual to whom another member in the farming operation is related as lineal ancestor, lineal descendant, or sibling, including spouses of those family members who do not make a significant contribution to the farming operation themselves.

The term "family member" shall include:

- great grandparent
- grandparent
- parent
- child, including legally adopted children
- grandchild
- great grandchild
- sibling of the family members in the farming operation
- spouse of family members, if the family member does not make a significant contribution of active personal labor or active personal management to the farming operation as an individual.

B Making the Determination

In making the determination, COC shall consider the makeup of the operation at the time the determination is made.

C Rule

An individual who is an adult family member shall be considered "actively engaged in farming" for a joint operation conducted by persons, a majority of whom are individuals who are family members, if all of the requirements on this table are met.

Item	Requirement
1	The family member makes a significant contribution of active personal management or active personal labor, or combination thereof, to the farming operation.
2	The family member's share of the profits or losses from the farming operation is commensurate with the family member's contribution to the operation.
3	The family member's contributions are at risk.

D Example 1

Situation: In 1990, Partnership AB consists of 2 unrelated individual members. In 1991, Individual C, an adult son of A, will join the partnership.

- Individuals A and B each will provide a significant contribution of active personal labor and active personal management.
- Individual C will provide a significant contribution of active personal labor.
- The partnership will provide all of the capital and equipment. The land is share leased by the partnership from 5 different landowners.

D

Example 1, Continued

Determination: Based on the contributions of each member, Individuals A, B, and C are each considered to be "actively engaged in farming", if COC determines the contributions are at risk and claimed shares are commensurate with the contributions of each member.

In this example, Individual C is "actively engaged in farming" because of the family member provision, since the joint operation consists of 3 "persons", a majority of whom are individuals that are family members. The determination that a majority of the "persons" of the joint operation are individuals that are family members shall be made, considering the structure of the joint operation, on the status date.

Example 2

Situation: Father A has been farming owned land and rented land for approximately 15 years. Son B, an adult, is starting to farm with his father. Son B contributes a significant amount of active personal labor. Father A contributes all of the farming operation's capital, equipment, and active personal management.

Determination: Father A and Son B are both considered to be "actively engaged in farming" and would be considered to be 2 "persons."

F

Example 3

Situation: In 1990, Partnership CD consisted of Individual C and Grandfather D. In 1991, however, Grandson E is brought into the farming operation.

- Individual C contributes all the capital and a significant amount of active personal management.
- Grandfather D contributes the use of a significant amount of equipment, owned land, and active personal management.
- Grandson E will provide all the active personal labor.

Determination: Individual C, Grandfather D, and Grandson E will each be considered to be "actively engaged in farming". COC will consider whether the claimed shares are commensurate with each partner's contribution to the farming operation.

G Example 4

Situation: Father Y has a large farming operation, part of which he owns and part of which he share leases. In 1989, Son Z subleases 3 farms from Father Y and farms them as a separate farming operation.

- Father Y provides Son Z with all the needed capital and equipment.
- Son Z contributes a significant amount of both active personal labor and active personal management to the farming operation.

Determination: Son Z is not considered to be "actively engaged in farming". Son Z does not qualify with respect to the family member provision since he was not brought into a family farming operation. If Father Y had formed a joint operation with his son, Son Z would have been considered to be "actively engaged in farming" with respect to the family member provision. A separate "actively engaged" determination would need to be made for Father Y.

H Example 5

Situation: ABC Partnership is a family held partnership consisting of Father A, Son B, and Daughter C. In 1991, Father A brings Son-in-law D into the farming operation.

- Daughter C, who is married to Son-in-law D, does not provide a significant amount of active personal labor or active personal management to the farming operation.
- Son B contributes a significant amount of capital, active personal labor, and active personal management.
- Father A originally contributed his owned equipment to the partnership and contributes some capital and a significant amount of active personal management.
- Son-in-law D contributes a significant amount of both active personal labor and active personal management to the farming operation.

Determination: Father A, Son B, and Son-in-law D are considered to be "actively engaged in farming". Daughter C is not considered to be "actively engaged in farming". Son-in-law D was brought into the farming operation using the family member provision. If Daughter C made a significant contribution of active personal labor or active personal management, Son-in-law D would not have been considered to be "actively engaged in farming" with respect to the family member provision.

Ι

Example 6

Situation: Mother A, Daughter B, and Son C are partners in a family partnership. Son D, a minor, becomes a partner in 1991.

- Mother A contributes a significant amount of both capital and active personal management.
- Daughter B contributes a significant amount of both capital and active personal management.
- Son C contributes a significant amount of equipment, active personal labor, and active personal management.
- Son D contributes a significant amount of active personal labor.

Determination: Mother A, Daughter B, and Son C are considered to be "actively engaged in farming". However, Son D is not considered to be "actively engaged in farming" because of the family member provision since he is not an adult family member.

296 Case Examples - Joint Operations

\boldsymbol{A}

Example 1

Situation: Partnership AB farms 2,000 acres of land. The partnership owns the equipment and the individual partners provide at least 50 percent of their commensurate share of active personal labor and a significant amount of active personal management. Each partner's share of the profits or losses from the farming operation are commensurate with the partner's contribution to the operation and each partner's contributions are at risk.

Determination: Partners A and B are considered to be separate "persons" actively engaged in farming.

B Example 2

Situation: Partnership CD farms 2,000 acres of land. Each of the individual partners contributes a significant amount of both capital and active personal management to the farming operation. Labor is hired. Equipment and land are rented from third parties. Each partner's share of the profits or losses from the farming operation are commensurate with the partner's contribution to the operation and each partner's contributions are at risk.

Determination: Partners C and D are considered to be separate "persons" actively engaged in farming.

296 Case Examples - Joint Operations, Continued

*--C

Example 3

Situation: Partnership EFG farms 2,000 acres of land. The contributions of capital, land, and equipment are acquired as a result of loans from a banking institution. The bank requires that all partners sign to guarantee the loan. The individual partners provide at least 50 percent of their commensurate share of active personal labor and a significant amount of active personal management. Each partner's share of the profits or losses from the farming operation are commensurate with the partner's contributions to the operation and each partner's contributions are at risk. None of the partners have any other farming interests.

Determination: Partners E, F, and G are considered to be separate "persons" actively engaged in farming. The fact that the contributions of capital, land, and equipment are guaranteed by the members does not prevent the contributions from being considered for a significant contribution. Refer to subparagraphs 151 D, 152 C, and 153 C.--*

A CCC-502B can only be used by joint ventures or general partnerships. Who Can **Complete CCC-502B** В When to File File CCC-502B with COC no later than the date specified in paragraph 50. \mathbf{C} **Supporting Data** COC shall require adequate supporting data to make proper "actively engaged in farming" and "person" determinations according to paragraph 52. D **Related Forms** If any member of this joint operation is another joint operation or an entity of some type, such joint operation or entity will be required to provide CCC-502B, CCC-502C, or CCC-502D as applicable.

E Completing CCC-502B

Have the producer complete CCC-502B according to this table.

Item Number	Instruction
1	Enter county name.
2	Enter program year.
3	Enter State*
4	Enter the joint operation's name and current mailing or street address.
5	Enter the joint operation's employer ID number. If an employer ID is not available for a joint venture, leave blank.
6	Check or specify the type of joint operation.
7	Enter the date this joint operation was formed.
8	For each member of this joint operation, provide the requested information.
	 If a member has both a Social Security number and an employer ID number, provide both numbers. Enter in the "Salary/Bonus" column any payment that a member receives from the joint operation that is payment for services rendered by such member over and above the share of the joint operation's profits and losses. If any member of the joint operation is related to any other member of the joint operation, explain this relationship in the "Family Member Relationship" column.
9	If any member of the joint operation is an alien lawfully admitted into the U.S., this member must show the County Office his or her Alien Registration Receipt Card. This member must display this card to be considered an alien lawfully admitted into the U.S. for the purposes of this program. Any member of this joint operation who is not an alien lawfully admitted into the U.S., or a U.S. citizen, is required to provide a significant contribution of active personal labor, land, and capital to the farming operation, in addition to other requirements to be eligible for certain program benefits. List any members of this joint operation who are not U.S. citizens or aliens lawfully admitted into the *U.S. in item 9 A. If any members of this joint operation are entities with aliens as members, those individual members of the member entities must meet the same requirements as aliens that are members of this joint operation. Complete the requested information in items 9 B and 9 C regarding members that are entities*

E Completing CCC-502B (Continued)

Item Number	Instruction*
10	If any member of this joint operation will be under 18 years of age as of the applicable status date of this program year, enter the requested information. Be sure to enter information for both of such member's parents or guardians and if they have both types of ID numbers, enter both.
	If either of such member's parents or guardians have any interest in a farming operation, enter information with regard to such member's parents or guardians farming operation on line number (1) or (2) corresponding to the line number of the parents name.
11	If any member of this joint operation, the spouse of any member of this joint operation, or any of the minor children of any member of this joint operation, has any other farming interests, (including interests in corporations, partnerships, trusts, estates, or other similar entities that have a farming operation) check the applicable box and complete the applicable sections of this form. If no member of this joint operation, no member's spouse, nor any minor children of a member of this joint operation *have any other farming interests, check "No" and go to item 15*
12	For each additional farming interest a member of this joint operation has, enter the required information.
13	For each additional farming interest a spouse of a member of this joint operation has, enter the requested information.
	If the farming interests of a member's spouse was brought into their marriage as a separate operation and has been kept totally separate from all of the member's farming operations, check "Yes" in the applicable box, otherwise check "No" in the applicable box. To be considered "totally separate," all aspects of the member's farming operation, including financing and records, must be kept distinct from the spouse's farming operation.
14	For each additional farming interest a minor child of a member of this joint operation has, enter the requested information.

E Completing CCC-502B (Continued)

Item Number	Instruction*
15	Enter the percentage of total capital, land, equipment labor, and management that will be provided by the joint operation itself as opposed to a contribution to the farming operation by the members of the joint operation.
	If any land or equipment contributed by the joint operation is owned by the joint operation, check the applicable "Owned" block.
	Land and equipment contributed by the joint operation would include such land and equipment that is owned or leased by the joint operation for other than a share of the crop produced by the joint operation. If such land or equipment is leased by the joint operation in return for a share of the crop or a share of the net operating results of the joint operation, such contribution would be a contribution of the person leasing such land or equipment to the joint operation.
	Hired labor or management provided by the joint operation does not include any labor or management personally provided by a member of the joint operation. Hired labor includes labor provided by a custom farmer.
16	Enter the percentage of total capital, land, equipment, labor, and management that will be provided by each member of the joint operation as opposed to a contribution to the farming operation by the joint operation itself.
	If any land or equipment contributed by a member of the joint operation is owned by such member, check the applicable "Owned" block.
	Land and equipment contributed by a member of the joint operation would include such land and equipment that is owned or leased by such member of the joint operation for other than a share of the crop produced or a share of the operating results of the joint operation. If such land or equipment is leased by such member of the joint operation in return for a share of the crop or a share of the net operating results of the joint operation, such contribution would be a contribution of the person leasing such land or equipment to such member of the joint operation.
	Hired labor or management provided by a member of the joint operation includes any labor or management provided to the joint operation and paid for by such member. Hired labor includes labor provided by a custom farmer. Active personal labor and management is that labor and management personally provided by such member of the joint operation. If any member of the joint operation provides 1,000 or more hours of active personal labor to the joint operation, check the "1000 Hours" block.

E Completing CCC-502B (Continued)

Item	
Number	Instruction
17 A	Enter the requested information for all land that is part of this joint operation's farming operation. If all land that is part of this farming operation is owned by the joint operation and you checked "No" in item 11, go to item 18. You should document how any land owned by the joint operation itself will be* divided upon dissolution of the joint operation.
	In the case of cash leased land, enter the rental rate per acre if such land is being leased to or from someone who shares in the production or proceeds of the production in the farming operation. If such land is cash leased from someone who does not share in the production or proceeds of the production in this farming operation, enter "Cash." If land is leased for a share of the crop, enter the percentage of the crop which the landlord receives. If different rates apply on the same parcel, provide the breakdown of rates.
	Next to the applicable number, enter the county and State where each parcel of land is located.
	If additional space is needed for this item, complete CCC-502 Continuation and attach to CCC-502B.
17 B	Enter the requested information for all equipment used in the farming operation. Check the "Owned" box only if the equipment is owned by the contributor. For each line, enter the percentage represented by such line of the total equipment used in the farming operation. Calculate applicable percentages by rental value of such equipment. Leased equipment includes equipment provided by a custom farmer. It will be necessary to provide a copy of the equipment lease if the equipment is being leased from an individual or entity that shares in the production or proceeds of the production in the farming operation.
18	If any of the contributions of capital, equipment, or land were acquired as the result of a loan, check the *applicable box and provide the requested information in item 18 B*
	You will be required to provide the detail information if the loan was made by or guaranteed by an individual or entity with an interest in this farming operation. If that is the case, identify which contribution the loan relates to, the individual or entity who made the contribution, the individual or entity who guaranteed the loan, and what type of interest the individual or entity has in your farming operation.
19	Enter your best estimate of the percentage and/or hours of the total amount of labor required for your farming operation that will be provided by sources other than the joint operation or any member of the joint operation, such as unpaid family and friends.

E Completing CCC-502B (Continued)

Item Number	Instruction*
20	For any management that is provided personally by members of the joint operation, provide a narrative of the type of management duties performed by each member. COC is required to make a determination of whether or not the management provided by each member is critical to the profitability of the joint operation's farming operation and this determination may determine whether such member of the joint operation is eligible for program payments.
21	Check the applicable box if you believe, based on the information submitted, that each member of the joint operation is "actively engaged in farming" and a "person" separate and distinct from any other individual or entity for payment limitation purposes.
	Check the applicable box and provide the names of the applicable individuals or entities if you believe, based on the information submitted, that any member of the joint operation should be combined as 1 "person" with another individual or entity for payment limitation purposes.
22	*Each member of the joint operation must sign and date*

F Example of CCC-502B

The following is an example of a completed CCC-502B.

	F AGRICULTURE		1. COUNTY		2. PROGRAM YEAR
(12-14-99) Commodity Credit	·			Lee	2000
FARM OPERATING PLAN FOR PA FOR A JOINT VENTURE OR C			3. STATE	IA	2000
NOTE: The following statements are made in accord of 1949, as amended, and the Food Security eligibility and limitation provisions. Furnishin This data may be furnished to any agency re	Act of 1985, as amended, ng this data is voluntary; h	, authorize the collection owever, without it we ma	of the data on th	is form which will be use	ed in applying statutory payment
According to the Paperwork Reduction Act or displays a valid OMB control number. The v is estimated to range from 30 minutes to 16 i the data needed, and completing and review.	ralid OMB control number hours per response, includ	for this information colle	ction is 0560-009	96. The time required to earching existing data so	complete this information collection ources, gathering and maintaining
4. Producer's Name and Address		Employer Ident		. 6. Type of Ope	eration (Check One)
				Joint Venture	
DM Farms 102 South Road		22-3334444		General Partr	
Franklin, IA 50005	7	Date Operation		.,	
	<i>'</i> .	Formed	FOR COL	JNTY OFFICE USE	
			Was an Alie	Registration Receipt Ca	ard shown? Status Date
		01-15-XX	Ye	s No	
3. Members - List all members having	an interest in the Social Security/Employe				
Member's Name	Number(s)	% Share		Salary/Bonus	Family Member Relationship
Daniel Williams	276-14-4630	50			Spouse of Mary
Mary Williams	195-52-2763	50			Spouse of Daniel
A. Citizenship A. Are ALL members U.S. citizens or aliens lawfully admitted into the U.S.?		mbers an entity?	admitted i	nto the U.S.?	U.S. citizens or aliens lawfully
A. Are ALL members U.S. citizens or aliens lawfully	Yes	mbers an entity?	admitted i	nto the U.S.? If an alien lawfully admit) U.S. citizens or aliens lawfully ted into the U.S., show the tegistration Receipt Card and go to
A. Are ALL members U.S. citizens or aliens lawfully admitted into the U.S.? X Yes. If an alien lawfully admitted into the U.S., show the County Office an Alier Registration Receipt Card and go to Item 10. No. List ALL aliens not lawfully admitted in the U.S. and complete Item 9B.	Yes. C		admitted i	nto the U.S.? If an alien lawfully admit County Office an Alien R Item 10.	ted into the U.S., show the Registration Receipt Card and go to entity who are aliens not
A. Are ALL members U.S. citizens or aliens lawfully admitted into the U.S.? X Yes. If an alien lawfully admitted into the U.S., show the County Office an Alier Registration Receipt Card and go to Item 10. No. List ALL aliens not lawfully admitted it	Yes. C	Complete Item 9C.	admitted i	nto the U.S.? If an alien lawfully admit County Office an Alien R Item 10. List ALL members of the	ted into the U.S., show the Registration Receipt Card and go to entity who are aliens not
A. Are ALL members U.S. citizens or aliens lawfully admitted into the U.S.? X Yes. If an alien lawfully admitted into the U.S., show the County Office an Alier Registration Receipt Card and go to Item 10. No. List ALL aliens not lawfully admitted in the U.S. and complete Item 9B. 10. Producers Who Are Minors Are you under 18 years of age?	Yes. C	Complete Item 9C. So to Item 10 following information) or Guardians' Name an	admitted i	Into the U.S.? If an alien lawfully admit County Office an Alien R Item 10. List ALL members of the lawfully admitted into the Item 10 (Go to Item 11)	ted into the U.S., show the kegistration Receipt Card and go to tentity who are aliens not e U.S. and go to Item 10.
A. Are ALL members U.S. citizens or aliens lawfully admitted into the U.S.? Yes. If an alien lawfully admitted into the U.S., show the County Office an Alier Registration Receipt Card and go to Item 10. No. List ALL aliens not lawfully admitted in the U.S. and complete Item 98. 10. Producers Who Are Minors Are you under 18 years of age? Member's Name and Date of Birth	Yes. C	Complete Item 9C. So to Item 10 following information)	admitted i	Into the U.S.? If an alien lawfully admit County Office an Alien R Item 10. List ALL members of the lawfully admitted into the Item 10 (Go to Item 11)	ted into the U.S., show the Registration Receipt Card and go to entity who are aliens not
A. Are ALL members U.S. citizens or aliens lawfully admitted into the U.S.? X Yes. If an alien lawfully admitted into the U.S., show the County Office an Alier Registration Receipt Card and go to Item 10. No. List ALL aliens not lawfully admitted in the U.S. and complete Item 9B. 10. Producers Who Are Minors Are you under 18 years of age?	Yes. C	Complete Item 9C. So to Item 10 following information) or Guardians' Name an	admitted i	Into the U.S.? If an alien lawfully admit County Office an Alien R Item 10. List ALL members of the lawfully admitted into the Item 10 (Go to Item 11)	ted into the U.S., show the kegistration Receipt Card and go to tentity who are aliens not e U.S. and go to Item 10.
A. Are ALL members U.S. citizens or aliens lawfully admitted into the U.S.? Yes. If an alien lawfully admitted into the U.S., show the County Office an Alier Registration Receipt Card and go to Item 10. No. List ALL aliens not lawfully admitted in the U.S. and complete Item 98. 10. Producers Who Are Minors Are you under 18 years of age? Member's Name and Date of Birth	Yes. C X No. G YES (provide the Parents' Social Seci	Complete Item 9C. So to Item 10 following information) or Guardians' Name an urity/Employer ID Number	admitted if	Into the U.S.? If an alien tawfully admit County Office an Alien R Item 10. List ALL members of the lawfully admitted into the O (Go to Item 11) Parents'	ted into the U.S., show the kegistration Receipt Card and go to tentity who are aliens not e U.S. and go to Item 10.
A. Are ALL members U.S. citizens or aliens lawfully admitted into the U.S.? Yes. If an alien lawfully admitted into the U.S.; show the County Office an Alier Registration Receipt Card and go to let 10 to l	YES (provide the Parents' Social Security/E Social Security/E Social Security/E	Complete Item 9C. So to Item 10 following information) or Guardians' Name an urity/Employer ID Number	admitted if	Into the U.S.? If an alien tawfully admit County Office an Alien R Item 10. List ALL members of the lawfully admitted into the O (Go to Item 11) Parents'	ted into the U.S., show the Registration Receipt Card and go to entity who are aliens not b U.S. and go to Item 10.
A. Are ALL members U.S. citizens or aliens lawfully admitted into the U.S.? Yes. If an alien lawfully admitted into the U.S.; show the County Office an Alier Registration Receipt Card and go to learn 10. No. List ALL aliens not lawfully admitted in the U.S. and complete item 98. 10. Producers Who Are Minors Are you under 18 years of age? Member's Name and Date of Birth 11) 22) 13 any member's parents or guardians have any interest Name of Farming Interest(s)	YES (provide the Parents' Social Security/E Social Security/E Social Security/E	Complete Item 9C. So to Item 10 following information) or Guardians' Name an urity/Employer ID Number complete the following for imployer ID Number(s)	admitted if	Into the U.S.? If an alien lawfully admit County Office an Alien R Item 10. List ALL members of the lawfully admitted into the Item 10. O (Go to Item 11) Parents'	ted into the U.S., show the Registration Receipt Card and go to entity who are aliens not b U.S. and go to Item 10.
A. Are ALL members U.S. citizens or aliens lawfully admitted into the U.S.? X Yes. If an alien lawfully admitted into the U.S., show the County Office an Alier Registration Receipt Card and go to Item 10. No. List ALL aliens not lawfully admitted in the U.S., and complete Item 98. 10. Producers Who Are Minors Are you under 18 years of age? Member's Name and Date of Birth 11) 22) 13 any member's parents or guardians have any interest Name of Farming Interest(s) 11)	YES (provide the Parents' Social Security/E Social Security/E Social Security/E	Complete Item 9C. So to Item 10 following information) or Guardians' Name an urity/Employer ID Number complete the following for imployer ID Number(s)	admitted if	Into the U.S.? If an alien lawfully admit County Office an Alien R Item 10. List ALL members of the lawfully admitted into the Item 10. O (Go to Item 11) Parents'	ted into the U.S., show the Registration Receipt Card and go to entity who are aliens not b U.S. and go to Item 10.
A. Are ALL members U.S. citizens or aliens lawfully admitted into the U.S.? Yes. If an alien lawfully admitted into the U.S.; show the County Office an Alier Registration Receipt Card and go to learn 10. No. List ALL aliens not lawfully admitted in the U.S. and complete item 98. 10. Producers Who Are Minors Are you under 18 years of age? Member's Name and Date of Birth 11) 22) 13 any member's parents or guardians have any interest Name of Farming Interest(s)	YES (provide the Parents' Social Seci	Complete Item 9C. So to Item 10 following information) or Guardians' Name an urity/Employer ID Number complete the following for imployer ID Number(s) ming Interest	admitted i Yes. No. No. X N d er(s)	Into the U.S.? If an alien lawfully admit County Office an Alien R Item 10. List ALL members of the lawfully admitted into the Item 10. O (Go to Item 11) Parents'. Parents'. County(ies) and State(ies)	ted into the U.S., show the tegistration Receipt Card and go to entity who are aliens not e.u.S. and go to Item 10. or Guardians' Address
Are ALL members U.S. citizens or aliens lawfully admitted into the U.S.? Yes. If an alien lawfully admitted into the U.S., show the County Office an Alier Registration Receipt Card and go to Item 10. No. List ALL aliens not lawfully admitted in the U.S., and complete Item 9B. 10. Producers Who Are Minors Are you under 18 years of age? Member's Name and Date of Birth 11) 2) 1 any member's parents or guardians have any interest Name of Farming Interest(s) 11. 12. 13. Parming Interests	YES (provide the Parents' Social Security/E Social Security/E of Farr	Complete Item 9C. So to Item 10 following information) or Guardians' Name an urity/Employer ID Number mplete the following for imployer ID Number(s) ming Interest	admitted i Yes. No. No. X N d er(s)	Into the U.S.? If an alien lawfully admit County Office an Alien R Item 10. List ALL members of the lawfully admitted into the Item 10. O (Go to Item 11) Parents'. Parents'. County(ies) and State(ies)	ted into the U.S., show the tegistration Receipt Card and go to entity who are aliens not e.u.S. and go to Item 10. or Guardians' Address
Are ALL members U.S. citizens or aliens lawfully admitted into the U.S.? Yes. If an alien lawfully admitted into the U.S.; All an alien lawfully admitted into the U.S.; Show the County Office an Alier Registration Receipt Card and got let m 10. No. List ALL aliens not tawfully admitted in the U.S. and complete Item 9B. 10. Producers Who Are Minors Are you under 18 years of age? Member's Name and Date of Birth 11) 2) 1any member's parents or guardians have any interest Name of Farming Interest(s) 11) 12) 13. Farming Interests 20 any members, including spouses and minor children Yes, one or more member's spouses have	YES (provide the Parents' Social Security/E Social Security/E Social Security/E In have any interest in a farming interests. (Complete other farming interests. (Complete other farming interests.)	Complete Item 9C. So to Item 10 following Information) or Guardians' Name an urity/Employer ID Number complete the following for imployer ID Number(s) ning Interest rming operation which is a Item 12) Complete Item 13)	admitted i Yes. No. X N d er(s)	Into the U.S.? If an alien lawfully admit County Office an Alien R Item 10. List ALL members of the lawfully admitted into the Item 10. O (Go to Item 11) Parents'. Parents'. County(ies) and State(ies)	ted into the U.S., show the tegistration Receipt Card and go to entity who are aliens not e.u.S. and go to Item 10. or Guardians' Address
Are ALL members U.S. citizens or aliens lawfully admitted into the U.S.? Yes. If an alien lawfully admitted into the U.S.; Are you will be used to the use of the us	YES (provide the Parents' Social Security E Social Security E Of Farr In have any interest in a farming interests. (Complete other farming interests. (compl	Complete Item 9C. So to Item 10 following information) or Guardians' Name an urity/Employer ID Number complete the following for imployer ID Number(s) ining Interest raming operation which is item 12) Complete Item 13) sets. (Complete Item 14	admitted i Yes. No. X N d each member's	Into the U.S.? If an alien lawfully admit County Office an Alien R Item 10. List ALL members of the lawfully admitted into the Item 10. O (Go to Item 11) Parents'. Parents'. County(ies) and State(ies)	ted into the U.S., show the tegistration Receipt Card and go to entity who are aliens not e.u.S. and go to Item 10. or Guardians' Address
Are ALL members U.S. citizens or aliens lawfully admitted into the U.S.? Yes. If an alien lawfully admitted into the U.S.; All an alien lawfully admitted into the U.S.; Show the County Office an Alier Registration Receipt Card and got let m 10. No. List ALL aliens not tawfully admitted in the U.S. and complete Item 9B. 10. Producers Who Are Minors Are you under 18 years of age? Member's Name and Date of Birth 11) 2) 1any member's parents or guardians have any interest Name of Farming Interest(s) 11) 12) 13. Farming Interests 20 any members, including spouses and minor children Yes, one or more member's spouses have	YES (provide the Parents' Social Security/E Social Security/E Social Security/E Social Security/E of Farr	Complete Item 9C. So to Item 10 following Information) or Guardians' Name an urity/Employer ID Number complete the following for imployer ID Number(s) ning Interest rming operation which is a Item 12) Complete Item 13) sets. (Complete Item 14 farming interests. (Com	admitted i Yes. No. No. X N d er(s) each member's	if an alien tawfully admit for an alien tawfully admit County Office an Alien R Item 10. List ALL members of the lawfully admitted into the Item 10 (Go to Item 11) Parents' County(ies) and State(county(ies) and State(c	ted into the U.S., show the egistration Receipt Card and go to entity who are aliens not U.S. and go to Item 10. or Guardians' Address s) Where Located

F Example of CCC-502B (Continued)

	llowing information for ALL					s	ocial Seci	urity/Employ	er ID	inor children	County(ies)	and State	(s) Where).
	Member's Name	Nam	e of Fari	ming Intere	st(s)	Nu	ımber(s) c	f Farming Ir	nterest		Farming Inte	erest(s) ar	re Located	
	er Farming Interests		n membe	•				Was F Before Kept To	arm Acque Marriage otally Sepa	ired and rate?			er farming tate(s) Who	
	Spouse's Name			Numbe	r of Farm	ing Interes	it(s)	Yes	No		Farming	Interest(s	s) are Loca	ted
	er Farming Interests													
Enter the to	Child's Name			s minor chi ming Intere		S	ocial Seci	tion, and go urity/Employ f Farming Ir	er ID		County(ies) a Farming Inte	and State erest(s) ar	(s) Where re Located	
	tributions Made by				F		Capital		Land		Equipment		Hired	ı
land or equ	ipment owned by the joint of quipment, complete Item 17	eration, chec	k "Owne	d". For co	ntribution	s	Сарнаі		Ov	vned	Ow	n Lat	oor Ma	anagement
							100	% 10	0 %	v 1	.00 %	, 2	0 %	9
Enter the fo	tributions Made by following information for each the member's contribution of the member is contributed by the member is contribute	the Memb	r membe	er owned la s at least 10	nd or equ	iipment, ch								
Enter the fo	llowing information for each	the Memb	r membe	er owned la s at least 10 Capite (Current	000 hours	iipment, ch s. Lan	neck "Owr		ontributions				em 17. Ch	
Enter the for Hours" if th	llowing information for each e member's contribution of	the Memb	r membe	s at least 10 Capita	000 hours	S.	neck "Owr	ed". For co	ontributions	s of land or e	quipment, co Labor Active Personal	mplete Ito	em 17. Ch	eck "1000 agement Active Persona
Enter the for Hours" if the	ollowing information for each the member's contribution of a Member's Name	the Memb	r membe	s at least 10 Capita	000 hours al Year)	s. Lan	neck "Owr	ed". For co	ontributions	s of land or e	quipment, co Labor Active Personal	1000 Hours	em 17. Che Mana Hired	ngement Active Personal
Enter the for Hours" if the	llowing information for each e member's contribution of a Member's Name Williams	the Memb	r membe	s at least 10 Capita	al Year)	s. Lan %	neck "Owr	ed". For co	ontributions	s of land or e	quipment, co Labor Active Personal 40 %	1000 Hours	em 17. Che Mana Hired	eck "1000 agement Active Persona 5 50 9
Enter the for Hours" if the	llowing information for each e member's contribution of a Member's Name Williams	the Memb	r membe	s at least 10 Capita	al Year) %	% %	neck "Owr	ed". For co	ontributions	s of land or e	quipment, co Labor Active Personal 40 % 40 % 40 %	1000 Hours	em 17. Che Mana Hired %	eck "1000 Igement Active Personal b 50 9 b 50 9
Enter the for Hours" if th Daniel Mary W	Illowing information for each e member's contribution of : Member's Name Williams 'illiams	the Memb	r membe	s at least 10 Capita	al Year) %	% Kan % %	neck "Owr	Equip	ontributions	Hired	quipment, co Labor Active Personal 40 % 40 % 40 %	1000 Hours	em 17. Che Mana Hired %	eck "1000 Igement Active Personal 50 9 50 9 9 9
Enter the for Hours" if the Daniel Mary W	llowing information for each e member's contribution of a Member's Name Williams	the Memb member. For	r membe	s at least 10 Capits (Current	% % %	% Kan	d Owned	ed". For cc Equip % % %	ontributions ment Owned	Hired % % %	quipment, co Labor Active Personal 40 % 40 % 40 % 96 %	1000 Hours	m 17. Chem 1	eck "1000 gement Active Persona 5 0 9 5 50 9 7 7
Enter the for Hours" if the Daniel Mary W	Illowing information for each te member's contribution of: Member's Name Williams 'illiams d and Equipment	the Memb member. For active persons tion for all lan ited By:	r membe al labor i	s at least 10 Capits (Current	% % %	% % % % % ation that is	d Owned	ed". For cc Equip % % %	ment Owned	Hired Hired % % % % % % % hon or by a me	quipment, co Labor Active Personal 4 0 % 4 0 % 9 % 9 % comber. Go to to tropland	1000 Hours	Mana Hired W W W W Mana Hired W M M M M M M M M M M M M	eck "1000 Igement Active Personal 50 9 50 9 9 9
Enter the for Hours' if the Daniel Mary W. 17. Lan A. Land Farm No. (1) 39	Illowing information for each to member's contribution of the member's Name Williams It is and Equipment Enter the following information (Enter member's or the member's or	the Memb member. For all lain sted By: loint licable) C	r membe al labor i	capital (Current 'Current')	all Year) % % % % coint opera	% % % % % ation that is	d Owned	ed". For co	ment Owned	Hired Hired % % % % % % % hon or by a me	quipment, co Labor Active Personal 4 0 % 4 0 % 9 % 9 % comber. Go to to tropland	1000 Hours	Mana Hired W W W W Mana Hired W M M M M M M M M M M M M	agement Active Persona 5 5 0 9 5 5 0 9 7 9 7 9 8 9 9
Enter the for Hours' if the Daniel Mary W 17. Lan A. Land Farm No.	Illowing information for each e member's contribution of a Member's Name Williams Villiams d and Equipment Enter the following informs Land Leased or Contribit (Enter member's or Operation's Name as Ap,	the Memb member. For all lain sted By: loint licable) C	r membo al labor i	capital (Current 'Current')	all Year) % % % % coint opera	% % % % % ation that is	d Owned	ed". For co	ment Owned	Hired Hired % % % % % % % hon or by a me	quipment, co Labor Active Personal 4 0 % 4 0 % % % which is a second of the control of t	1000 Hours	Mana Hired W W W W Mana Hired W M M M M M M M M M M M M	agement Active Persona 5 5 0 9 5 5 0 9 7 9 7 9 8 9 9
Enter the for Hours' if the Daniel Mary W 17. Lan A. Land Farm No. (1) 39 (2) (3)	Illowing information for each e member's contribution of a Member's Name Williams Villiams d and Equipment Enter the following informs Land Leased or Contribit (Enter member's or Operation's Name as Ap,	the Memb member. For all lain sted By: loint licable) C	r membo al labor i	capital (Current 'Current')	all Year) % % % % coint opera	% % % % % ation that is	d Owned	ed". For co	ment Owned	Hired Hired % % % % % % % hon or by a me	quipment, co Labor Active Personal 4 0 % 4 0 % % % which is a second of the control of t	1000 Hours	Mana Hired W W W W Mana Hired W M M M M M M M M M M M M	agement Active Persona 5 5 0 9 5 5 0 9 7 9 7 9 8 9 9

*--297 Completing CCC-502B, Farm Operating Plan for Payment Eligibility Review for a Joint Venture or General Partnership (Continued)

F Example of CCC-502B (Continued)

	tinued LL equipment (sed in this f	armina on	eration that is contril	outed by the	joint operation or by a member.	3o to Item 18.
Equipment Leased or Contributed By		Enter "✔" Percent of		Percent of Total			Does the Person Whom
(Enter Member's or Joint Operation's Name as Applicable)		, Leased Leased "Lea		"Owned" and "Leased From" Equipment	Name	of Person Whom Equipment is Leased to and/or From	Equipment is Leased to or Fron Have an Interest in this Farming Operation?
DM Farms	~			%			YES NO
				%			
18. Capital, Equipment, or La	nd						
A Was this joint operation's and/or any of the member's contribution(s) of capital, equipment, or land acquired as a result of a loan?	may be	ch loan acquas the joint of the following the second secon	operation,	another member, a	ndividual or landowner	entity who has ANY interest in this or another tenant.) X No, go to Item 19.	farming operation? (Such interes
X Yes, go to Item 18B.	Co	ntribution		Contributed	bv:	Name of Individual or Entity	Individual's or Entity's Interest in the Farming Operation
No, go to Item 19.			-+	- Jim Daled	-,-		and annual operation
19. Labor							
Enter the estimated percent or hours of an		n the labor l	isted in ite	m 12 used in this fa	rming opera	tion. If no other labor is used in the	nis farming operation, go to Item 20
Type and estimated percent or hours of oth	ner labor. Type					Percent	Hours
Spraying and harvesting						20 %	Tiours
						%	
						%	
List the type of managerial duties ne	rformed by the i	nemhers					
List the type of managerial duties pe Names	rformed by the i	nembers.			Type of m	nanagerial duties performed	
	rformed by the i		manage	ement, field		nanagerial duties performed	
Names	rformed by the i	Land		ement, field	d work		
Names Daniel Williams	rformed by the i	Land			d work		
Names Daniel Williams		Land Marke	et com		d work		
Names Daniel Williams Mary Williams	t Limitatio	Land Marke	et com	modities, re	d work ecordke		
Names Daniel Williams Mary Williams 21. Person Status for Paymen We believe the information entered on this	t Limitatio	Land Marke	et commes	modities, re	d work	eping	itu
Names Daniel Williams Mary Williams 21. Person Status for Paymen We believe the information entered on this	t Limitatio	Land Marke	et commes	modities, re	d work		ity.
Names Daniel Williams Mary Williams 21. Person Status for Paymen We believe the information entered on this X Each member of this joint of the control of	t Limitation document and operation is a "proceedings of the combined operation operation of the combined operation operatio	Land Marke Purpost any supporti	et comme es ng docume	modities, remodities, remodities, remodities, remodities, remodified and the supports are supports and the supports and the supports are supports and the support and the s	d work ecordke	eping control of the second o	ity. ember's name and the individual or
Names Daniel Williams Mary Williams 21. Person Status for Paymen We believe the information entered on this X Each member of this joint of	t Limitation document and operation is a "proceedings of the combined operation operation of the combined operation operatio	Land Marke Purpost any supporti	et comme es ng docume	modities, remodities, remodities, remodities, remodities, remodified and the supports are supports and the supports and the supports are supports and the support and the s	d work ecordke	eping ct from any other individual or ent	
Names Daniel Williams Mary Williams 21. Person Status for Paymen We believe the information entered on this X Each member of this joint of the control of	t Limitation document and operation is a "proceedings of the combined operation operation of the combined operation operatio	Land Marke Purpost any supporti	et comme es ng docume	modities, remodities, remodities, remodities, remodities, remodified and the supports are supports and the supports and the supports are supports and the support and the s	d work ecordke	eping ct from any other individual or ent	
Names Daniel Williams Mary Williams 21. Person Status for Paymen We believe the information entered on this X Each member of this joint of the control of	t Limitation document and operation is a "proceedings of the combined operation operation of the combined operation operatio	Land Marke Purpost any supporti	et comme es ng docume	modities, remodities, remodities, remodities, remodities, remodified and the supports are supports and the supports and the supports are supports and the support and the s	d work ecordke	eping ct from any other individual or ent	
Names Daniel Williams Mary Williams 21. Person Status for Paymen We believe the information entered on this X Each member of this joint of the control of	t Limitation document and operation is a "proceedings of the combined operation operation of the combined operation operatio	Land Marke Purpost any supporti	et comme es ng docume	modities, remodities, remodities, remodities, remodities, remodified and the supports are supports and the supports and the supports are supports and the support and the s	d work ecordke	eping ct from any other individual or ent	
Names Daniel Williams Mary Williams 21. Person Status for Paymen We believe the information entered on this X Each member of this joint of the control of	t Limitation document and opperation is a "p combined "peration ber should be	Land Marke Purpost Purpost any supporti erson" actively combined.	et comme es ng docume	modities, remodities, remodities, remodities, remodities, remodified and the supports are supports and the supports and the supports are supports and the support and the s	d work ecordke	eping ct from any other individual or ent	
Names Daniel Williams Mary Williams 21. Person Status for Paymen We believe the information entered on this X Each member of this joint of this with whom such men entity with whom such men 22. Certification - Each memble Lecrify that all the information entered of the second sec	it Limitatio document and operation is a "p combined "pen ober should be er must sig on this docume	Land Marke I Purpose any supporti erson" active combined.	et com	modities, re entation supports a f d in farming separat in farming. For each	d work ecordke inding that: e and distin	eping cot from any other individual or ent "person," list as one entry, the m	ember's name and the individual or
Names Daniel Williams Mary Williams 21. Person Status for Paymen We believe the information entered on this X Each member of this joint of the control of	It Limitation document and operation is a "procombined "pensible should be or must sign on this document of a penality."	Land Marke I Purpose any supporti erson" active combined.	et com	modities, re entation supports a f d in farming separat in farming. For each	d work ecordke inding that: e and distin	eping cot from any other individual or ent "person," list as one entry, the m	ember's name and the individual or
Names Daniel Williams Mary Williams 21. Person Status for Paymen We believe the information entered on this X Each member of this joint of this young the control of the control of the control of this young the control of the	It Limitation document and operation is a "procombined "pensible should be or must sign on this document of a penality."	Land Marke Purpose any supporti erson" actively combined.	et com	modities, re entation supports a f d in farming separat in farming. For each	I work ecordkee inding that: e and distin h combined rue and co	eping cot from any other individual or ent "person," list as one entry, the m	ember's name and the individual or
Names Daniel Williams Mary Williams 21. Person Status for Paymen We believe the information entered on this X Each member of this joint of the control of	It Limitation document and operation is a "procombined "pensible should be or must sign on this document of a penality."	Land Marke I Purpose I Purpose I any supporti erson" active combined.	et commession de la comme de l	modities, remodities, remodities, remodities, remodities and din farming separation for each of the separation for each of the separation is a documentation is a documentation is a surface notification.	I work ecordkee inding that: e and distin h combined rue and co	eping cot from any other individual or ent "person," list as one entry, the m	ember's name and the individual or ember's name and the individual or ecorrect information will result in the county and State listed on this
Names Daniel Williams Mary Williams 21. Person Status for Paymen We believe the information entered on this X Each member of this joint of this young the control of the control of the control of this young the control of the contr	It Limitation document and operation is a "procombined "pensible should be or must sign on this document of a penality."	Land Marke I Purpose I Purpose I any supporti erson" active combined.	et coming documents of the coming documents of the coming documents of the coming of t	modities, remodities, remodities, remodities, remodities and din farming separation for each of the separation for each of the separation is a documentation is a documentation is a surface notification.	I work ecordke inding that: e and distin h combined rue and co to the Farm.	eping cot from any other individual or ent "person," list as one entry, the m	ember's name and the individual or ember's name and the individual or ecorrect information will result in the county and State listed on this
Names Daniel Williams Mary Williams 21. Person Status for Paymen We believe the information entered on this X Each member of this joint of the control of	It Limitation document and operation is a "procombined "pensible should be or must sign on this document of a penality."	Land Marke Deurpos: Deur	et commession de la comme de l	modities, remodities, remodities, remodities, remodities, remodities and dinfarming separate in farming. For each documentation is a documentation is a documentation is SIGNAT	I work ecordke inding that: e and distin h combined rue and co to the Farm.	eping cot from any other individual or ent "person," list as one entry, the m	ember's name and the individual or correct information will result in the county and State listed on this DATE
Names Daniel Williams Mary Williams 21. Person Status for Paymen We believe the information entered on this X Each member of this joint of the control of	It Limitation document and operation is a "procombined "pensible should be or must sign on this document of a penality."	Land Marke Purposit Brurposit	et commes ing docume i	modities, remodities, remodities, remodities, remodities, remodities and dinfarming separate in farming. For each documentation is a documentation is a documentation is SIGNAT	work cordke inding that: e and distin h combined rue and co to the Farm. TURE	eping cot from any other individual or ent "person," list as one entry, the m	ember's name and the individual or correct information will result in the county and State listed on this

298-310 (Reserved)

*--Section 4 Corporations, Limited Partnerships, Limited Liability Companies, Associations, and Similar Entities

311 Overview

A Introduction

This section describes determinations and procedures that relate to corporations, limited partnerships, limited liability companies, associations, and similar entities.--*

B In This Section

The following paragraphs are included in this section.

Paragraph	Title	Page
312	WithdrawnAmend. 23	
313	"Person" Determinations - Corporations, Limited	4-112
	Partnerships, Limited Liability Companies, and Other Similar	
	Entities	
314	"Actively Engaged" Determinations - Corporations, Limited	4-117
	Partnerships, Limited Liability Companies, and Other Similar	
	Entities	
315	Case Examples - Corporations, Limited Partnerships, Limited	4-119
	Liability Companies, and Other Similar Entities	
316	Completing CCC-502C	4-123
317	WithdrawnAmend. 4	
318-330	Reserved	

312 (Withdrawn--Amend. 23)

313 "Person" Determinations - Corporations, Limited Partnerships, Limited Liability Companies, and Other Similar Entities

A Rule

A corporation, including a subchapter S corporation, limited partnership, limited liability company, limited liability partnership, or other similar entity in which the liability of any member is limited, is considered a "person" if it:

- has a separate and distinct interest in the land or crop involved
- exercises separate responsibility for this interest
- maintains funds or accounts separate from that of any other individual or entity for this interest.
- *--Notes: Using ledger entries to account for expenses and income is not the same as maintaining separate accounts.--*

The entity is considered the "person," not the members of the entity.

If all partners in a limited partnership are both general and limited partners, consider the partnership either a limited partnership or a general partnership, whichever results in the most restrictive rule.

313 "Person" Determinations - Corporations, Limited Partnerships, Limited Liability Companies, and Other Similar Entities (Continued)

B Exceptions to Rule

This table shows exceptions to the general rule.

IF the entity has	THEN
1 stockholder, partner, or member owning * * * more than	the stockholder, partner, or
50 percent of the entity	member and the entity are combined as 1 "person."
Note: Include stock owned by other individuals or entities	-
that are combined with the stockholder as 1 "person."	
2 or more stockholders, partners, or members that own * * *	the entities are combined
more than 50 percent of the interest in each of 2 or more	as 1 "person."
corporations, limited partnerships, limited liability	
companies, or other similar entities with farming interests	
Notes: Include stock owned by other individuals or entities that are combined with the stockholder as 1 "person."	
The term "farming interests" includes land owned by	
an entity that is cash-leased to another producer and	
used for the production of agricultural products.	

Note: For "person" determinations involving:

- FCB's and related associations, see paragraph 257
- clubs, societies, fraternal, and religious organizations, see paragraph 258.

313 "Person" Determinations - Corporations, Limited Partnerships, *--Limited Liability Companies, and Other Similar Entities (Continued)--*

C Stock Held by Other Entities

For stock held by other entities that have minor children as heirs, beneficiaries, or members, consider the share of stock attributable to the minor child as being owned by the minor's parents.

Note: If the minor child is considered a separate "person" according to paragraph 254, the minor's share of stock will not be considered owned by the minor's parents.

D Stock Transfers After the Status Date

Handle voluntary stock acquisitions after the status date by determining the percentage share of outstanding stock owned by a stockholder according to this table.

Step	Action
1	Determine the amount of outstanding stock owned by the stockholder as of the
	status date of the crop year.
2	Determine the amount of stock voluntarily acquired after the status date but
	before harvest of the last program crop that is normal for the area.
3	Add the results of steps 1 and 2. If total exceeds 50 percent of the corporation's
	stock, the stockholder and the corporation are combined as 1 "person."

Note: Voluntary acquisition of stock after the status date does not reduce the ownership share of any other stockholder for payment limitation purposes.

313 "Person" Determinations - Corporations, Limited Partnerships, Limited Liability Companies, and Other Similar Entities (Continued)

E Classes of Stock

For corporations with more than 1 class of stock, such as preferred and common, the ownership percentage of stock, or unit of ownership, shall be determined by the fair market value of outstanding stock.

--Note: The value can be determined by COC, STC, or DAFP or designee, but should be-- determined at the earliest level before referring to the next higher level of authority.

F Fair Market Value Factors

To determine the fair market value of stock, or unit ownership, the following available factors shall be considered:

- current market quotations for each class of stock
- relevant factors affecting the value of each class of stock
- rights and privileges of each class of stock
- any other information that would assist in the determination.

G Programs Not Requiring Determination of "Actively Engaged"

If a program requires a determination of "persons" but not a determination of "actively engaged in farming," the following is also required to be eligible for payments or benefits:

- the claimed share of the profits or losses of the farming operation must be commensurate with the contributions to the farming operation
- contributions at risk.

314 "Actively Engaged" Determinations - Corporations, Limited Partnerships, Limited Liability Companies, and Other Similar Entities

A Rules

A corporation, limited partnership, limited liability company, association, or other similar entity shall be considered to be "actively engaged in farming" if all of the requirements in this table are met.

Item	Requirement
1	The entity * * * separately makes a significant contribution of capital, equipment,
	or land, or a combination thereof.
2	*Stockholders, partners, or members that make contributions of active personal
	labor and/or active personal management, have a combined interest of at least
	50 percent, and collectively make a significant contribution to the farming
	operation*
	Note: The contribution of labor or management may be considered a contribution whether or not the member is compensated for the contribution. However, if a member is compensated for the contribution, the compensation must be fair and reasonable, considering the:
	 type and amount of the service performed
	 prevailing salary paid in the area for the service.
3	The entity's share of the profits or losses from the farming operation is
	commensurate with the contribution to the farming operation.
4	The entity's contributions are at risk.

--314 "Actively Engaged" Determinations - Corporations, Limited Partnerships, Limited Liability Companies, and Other Similar Entities (Continued)--

B Specific Rules for Associations

The following specific rules apply to associations.

- Clubs, societies, fraternal organizations, and religious organizations shall be considered to be associations, unless specified otherwise with supporting documentation.
- The members of an association shall be considered as having equal shares, unless specified otherwise.
- The members of associations shall be the actual members and not the board of directors.

Examples: The members of a church are the individual members.

The members of the Boy Scouts of America are the individual boy scouts.

--315 Case Examples - Corporations, Limited Partnerships, Limited Liability Companies, and Other Similar Entities--

A Example 1

Situation: Corporation XYZ rents 3,000 acres of land for one-fourth share of the crop.

- Corporation XYZ contributes a significant amount of capital to the operation.
- Stockholders, owning a total of 50 percent of Corporation XYZ, contribute a significant amount of active personal labor.
- The corporation's share of the profits or losses from the farming operation are commensurate with the corporation's contributions to the operation, and the contributions are at risk.

Determination: Corporation XYZ is considered to be "actively engaged in farming" and is 1 "person" for payment limitation purposes.

--315 Case Examples - Corporations, Limited Partnerships, Limited Liability Companies, and Other Similar Entities (Continued)--

B Example 2

Situation: Corporation AB consists of Father A and Son B, each having a 50 percent share.

- Father A is a retired farmer who created the corporation for tax reasons and to aid in the transfer of the farm to Son B. The corporation contributes a significant amount of capital and equipment to the farming operation.
- Son B contributes a significant amount of both active personal labor and active personal management to the farming operation; however, most of the labor is provided by hired laborers.
- Father A lives on the farm and contributes a token amount of active personal management.

Determination: Since Son B has at least 50 percent of the corporation, his significant contribution of active personal labor and active personal management would be enough to qualify the corporation as being "actively engaged in farming." Since the corporation provides at least 1 of the required contributions of capital, equipment, or land and Son B, 1 of the corporation's stockholders who has a 50 percent ownership interest, contributes active personal labor and active personal management, Corporation AB is considered to be "actively engaged in farming" and is considered to be 1 "person" for payment limitation purposes.

--315 Case Examples - Corporations, Limited Partnerships, Limited Liability Companies, and Other Similar Entities (Continued)--

C Example 3

Situation: Corporation GH consists of Husband G owning 25 percent of the stock of the corporation and Wife H owning 30 percent of the stock in the corporation.

- Corporation GH provides all the capital, equipment, and land for the farming operation.
- Husband G and Wife H provide a significant amount of both active personal labor and active personal management.

Determination: Corporation GH is "actively engaged in farming" since Husband G and Wife H provide a significant amount of both active personal labor and active personal management. Since Husband G and Wife H collectively own more than 50 percent of the stock of the corporation, Husband G, Wife H, and Corporation GH are considered to be 1 "person" for payment limitation purposes.

D Example 4

Situation: Father J conducts an individual farming operation on owned land. Corporation JKL conducts a farming operation on owned land. Father J also owns 50 percent of the stock of Corporation JKL and Trust KL (an irrevocable trust for the benefit of Father J's 2 minor children) owns 50 percent of the stock.

Determination: Father J and Corporation JKL are considered to be "actively engaged in farming" because of the landowner provision. However, Father J and Corporation JKL are considered to be 1 "person" for payment limitation purposes because Father J owns more than 50 percent of the stock of the corporation, including stock owned by an irrevocable trust for the benefit this individual's minor children.

--315 Case Examples - Corporations, Limited Partnerships, Limited Liability Companies, and Other Similar Entities (Continued)--

E Example 5

Situation: Individuals M, N, and O own stock in 2 corporations and each has a separate and distinct farming operation on land that they individually own.

- Corporation MN has stockholders M and N, owning 60 and 40 percent of the stock, respectively.
- Corporation MO has stockholders M and O, owning 70 and 30 percent of the stock, respectively.
- Corporations MN and MO each have a separate and distinct farming operation on land owned by each individual corporation.

Determination: Individuals M, N, and O, and Corporations MN and MO are considered to be "actively engaged in farming" because of the landowner provision. Because Individual M owns more than 50 percent interest in both corporations, Individual M is considered to be 1 "person" with both corporations. Individuals N and O are considered to be separate "persons" on their individual farming operations and are considered to be "actively engaged in farming" because of the landowner provision.

F Example 6

Situation: Corporation X has stockholders A, B, C, and D owning 30 percent, 20 percent, 15 percent, and 35 percent, respectively. Corporation Y has stockholders A, B, C, and E owning 10 percent, 20 percent, 25 percent, and 45 percent, respectively. Each corporation farms land owned by the corporation.

Determination: Corporations X and Y are both considered to be "actively engaged in farming" because of the landowner provision. However, Corporation X and Corporation Y are considered to be 1 "person" for payment limitation purposes since the same 2 or more stockholders own more than 50 percent of the stock in each of the 2 corporations having farming interests.

A Who Should Complete CCC-502C

CCC-502C should only be completed by corporations, limited partnerships, and similar entities.

B When to File

File CCC-502C with COC no later than the date specified in paragraph 50.

C Supporting Data

COC shall require adequate supporting data to make proper "actively engaged in farming" and "person" determinations according to paragraph 52.

D Related Forms

If any member of this entity is another entity or a joint operation, that entity or joint operation will be required to provide CCC-502B, CCC-502C, or CCC-502D depending on the type of entity that is a member.

The entity completing CCC-502C will be required to submit CCC-501A for itself and every entity that is a member of itself according to paragraph 201. Each **individual** that has direct or indirect interest in the entity filing CCC-502C and wants to receive payment through that entity shall file CCC-501B with COC.

E Completing CCC-502C

Have the producer complete CCC-502C according to this table.

Item	
Number	Instruction
1	Enter county name.
2	Enter program year.
3	Enter State*
4	Enter the entity's name and current mailing or street address.
5	Enter the entity's employer ID number.
6	Check the applicable box for the type of entity for which this form is being
	completed. If the producer's entity is not a corporation or limited partnership,
	check "other" and list what type of entity it is.
7	Enter the date this entity was formed.
8	For each member of this entity, provide the requested information. If a member has both a Social Security number and an employer ID number, provide both numbers. List any position that the individual member holds in the entity in the "Position" column and any salary or bonus that the individual member receives in the "Salary/Bonus" column. If any member of the entity is related to any other member of the entity, explain the relationship in the "family member relationship" column. Indicate if the member has signature
9	authority for the entity. If any member of the entity is an alien lawfully admitted into the U.S., this member must show the County Office his or her Alien Registration Receipt Card. Such member must display this card to be considered an alien lawfully admitted into the U.S. for the purposes of this program.
	Any member of this entity who is not an alien lawfully admitted into the U.S., or a U.S. citizen, is required to provide a significant contribution of active personal labor, land, and capital to the farming operation, in addition to other requirements, to be eligible for certain program benefits.
	List any members of this entity that are not U.S. citizens or aliens lawfully *admitted into the U.S., in item 9 A.
	If any members of this entity are entities with aliens as members, those individual members of the member entities must meet the same requirements as aliens that are members of this entity. Complete the requested information in items 9 B and 9 C regarding such members that are entities*

E Completing CCC-502C (Continued)

Item	
Number	Instruction*
10	If any member of this entity will be under 18 years of age as of the applicable status date of this program year, enter the requested information. Be sure to enter information for both of such member's parents or guardians and if they have both types of ID numbers, enter both.
	If either of such member's parents or guardians have ANY interest in a farming operation, enter information about such member's parents or guardians farming operation on line number (1), (2), or (3) corresponding to the line number of the parents name.
11	If any member of this entity, the spouse of any member of this entity, or any of the minor children of any member of this entity has any other farming interests, (including interests in corporations, partnerships, trusts, estates, or other similar entities that have a farming operation) check the applicable box and complete the applicable sections of this form. If no member of this entity, no member's spouse, nor any minor children of a member of this entity have *any other farming interests, check "No" and go to item 15*
12	For each additional farming interest a member of this entity has, enter the requested information.
13	For each additional farming interest a spouse of a member of this entity has, enter the requested information. If the farming interests of a member's spouse was brought into the marriage as a separate operation and has been kept totally separate from all of the member's farming operations, check "Yes" in the applicable box, otherwise check "No" in the applicable box. To be considered "totally separate," all aspects of the member's farming operation, including financing and records.
	aspects of the member's farming operation, including financing and records, must be kept distinct from the spouse's farming operation.
14	For each additional farming interest a minor child of a member of this entity has, enter the requested information.

E Completing CCC-502C (Continued)

Item	
Number	Instruction
15	Enter the requested information for all land which is part of the entity's farming operation. If all land that is part of the entity's farming operation is owned by the entity and "No" was checked in item 11, go to item 18 after completing this* item.
	In the case of cash leased land, only enter the rental rate per acre if such land is being leased to or from someone who shares in the production or proceeds of the production in the entity's farming operation. If this land is cash leased from someone who does not share in the production or proceeds of the production of the farming operation, enter "Cash." If land is leased for a share of the crop, enter the percentage of the crop that the landlord receives. If different rates apply on the same parcel, provide the breakdown of rates.
	If additional space is needed for this item, complete CCC-502 Continuation and attach to CCC-502A.
16	Enter the percent of the total capital requirements of the entity's farming operation that the entity provides. If the entity does not provide any capital, enter *"0%" and go to item 17*
17	Enter the requested information for all equipment used in the farming operation. Check the "Owned" box only if the equipment is owned by the entity. For each line, enter the percentage represented by such line of the total equipment used in the farming operation. Calculate applicable percentages by rental value of such equipment. Leased equipment includes equipment provided by a custom farmer. It will be necessary to provide a copy of the equipment lease to the County Office if it being leased from an individual or entity that shares in the production or proceeds of the production.
18	If any of the entity's contributions of capital, equipment, or land were acquired as the result of a loan, check the applicable box and provide the requested *information in item 18 B*
	The entity will be required to provide the detail information if the loan was made or guaranteed by an individual or entity with an interest in the entity's farming operation. If that is the case, identify which contribution the loan relates to, the individual or entity who made or guaranteed the loan, and what type of interest the individual or entity has in the entity's farming operation.
19	Enter the entity's best estimate of the percentage and/or hours of the total amount of labor required for the entity's farming operation that will be provided personally by members of the entity, provided by hired personnel or entities, and provided by other sources such as unpaid family and friends. Hired labor includes labor provided by custom farmer. It is important that the entity provide the names of the members who are providing the active personal labor.

E Completing CCC-502C (Continued)

Item	
1	T., .4 4
Number	Instruction*
20	Enter the entity's best estimate of the percentage of the total amount of management required for the entity's farming operation that will be provided personally by members of the entity, and that will be provided by hired personnel or entities.
	For any management, that a member of the entity provides personally, provide a narrative of the type of management duties such member of the entity performs. COC is required to make a determination of whether or not the management the members of the entity provide is critical to the profitability of the entity's farming operation and this determination may determine whether the entity is eligible for program payments.
21	Check the applicable box if the entity believes, based on the information submitted, that the entity is "actively engaged in farming" and a "person" separate and distinct from any other individual or entity for payment limitation purposes.
	Check the applicable box and provide the names of the applicable individuals or entities if the entity believes, based on the information submitted, that the entity should be combined as 1 "person" with another individual or entity for payment limitation purposes.
22	*Signature and date*

F Example of CCC-502C

The following is an example of a completed CCC-502C.

CCC-502C U.S. DEPARTMENT OF AGRICULTURE (12-14-99) Commodity Credit Corporation FARM OPERATING PLAN FOR PAYMENT ELIGIBILITY REVIEW FOR CORPORATIONS, LIMITED PARTNERSHIPS OR OTHER SIMILAR ENTITIES							1. COUNTY 2. PROGRAM YEAR Warren 2000 IA				
NOTE: The following statements are made in a of 1949, as amended, and the Food Se- eligibility and limitation provisions. Fur This data may be furnished to any ager	urity Act of 1: hishing this da	985, as amen ata is voluntar	ded, authorize y; however, wi	the collection thout it we ma	of the	e data on i	this form w	hich will	be used in applying	ng statut	ory payment
According to the Paperwork Reduction displays a valid OMB control number. Is estimated to range from 30 minutes t the data needed, and completing and re	The valid OMi o 16 hours be	3 control num r response, in	ber for this info cludina the tim	vmation colle e for reviewin	ction i na insi	is 0560-00 tructions,	096. The t searching	ime requi existina	ired to complete ti data sources, gati	his inform hering ar	nation collection
4. Producer's Name and Address			5. Emplo	oyer Ident	ifica	ation No	_		f Entity (Che	ck On	e)
Boone Farms, Inc.			:	23-14227	86		Х	Corpora Limited	tion Partnership		
172 Frostburg Ave Indianola, IA 50125								Other (Specify)		
•			7. Date	Entity For	med		FOR CC	UNTY	OFFICE USE	ONL	Υ
									stration Receipt Ca		Status Date
			9-30-	-xx		ľ	snown? YES		NO [7	
8. Members - List all members ha	ving an ir	terest in t	he entity.								
Member's Name		Security/ Number(s)	% Share	Salary/Bor	nus		ly Member ationship		Position		ature Authority or the Entity
Daniel Boone	189-4	4-7764	30			Parent	of B.	J. F	resident		Yes
R.J. Boone	189-7	6-9781	30			Son o	f Danie	1	V. Pres.	ļ	Yes
B.J. Sampson	197-2	0~4799	40					Т	reasurer	<u> </u>	No
				<u>.</u>							
9. Citizenship A. Are ALL members U.S. citizens or aliens law	ully	B. Are any r	nembers an er	tity?					y(ies) U.S. citizens	s or alier	is lawfully
admitted into the U.S.? X Yes. If an alien lawfully admitted into show the County Office an Alien			Yes. Complet	e Item 9C.	a	,	nto the U.S es. If an al County to Item	ien lawfu Office a	illy admitted into the Alien Registration	ne U.S., on Recei	show the pt Card and go
Registration Receipt Card and g No. List ALL aliens not lawfully admit U.S. and complete Item 9B.		Х	No. Go to Ite	m 10		No	o. List AL	L membe	ers of the entity whee U.S. and go to It		iens not lawfully
10. Producers Who Are Minors											
Are you under 18 years of age?		YES (provide	the following	information)			Х МО	(Go to II	em 11)		
Member's Name and Date of Birth			Buardians' Nam Employer ID N		Secu	rity/		Pa	arents' or Guardia	ns' Addre	98S
(1)											
(2) If any member's parents or guardians have any in	erest in a fan	ming operatio	n, complete the	following for	each	member'	s parent or	guardia	n		
Name of Farming Interest(s)			ity/Employer II Farming Intere				County	(ies) and	State(s) Where L	ocated	
(1)											
(2)											
11. Farming Interests											
Do any members, including spouses and minor of Yes, one or more members have other				ation which is	cond	Jucted und	der any na	ne other	than as listed in It	tem 4?	
Yes, one or more member's spouses	-			em 13)							
Yes, one or more member's minor chi											
X No, no member including spouses and	minor childre	en has any oth	er farming inte	erests. (Comp	olete l	ltem 15)					
									age, disability, politi		

F Example of CCC-502C (Continued)

	her Farn	ning Inte	rests									
Enter the	following in	formation f	or ALL interests e	each memb	er has in a	a farming op	peration. Go to Item 1	5 if any member's	spouse or	minor children	n have no other fa	rming interest(s
	Member's	Name	١ ٨	lame of Fa	rming Inter	est(s)		Social Security/Employer ID Number(s) of Farming Interest			s) and State(s) Wi nterest(s) are Loc	
									-			
13. Ott	or Farn	nina Into	rests of Mer	nhor's S	Spouse	Com Online						
			State of the last			e has in a f	arming operation. Go	to Item 15 if any r	nember's	minor children	have no other farr	ning interest(s)
		***********			Name and	Social Sac	urity/Employer ID	Was Farm Acc Before Marriag Kept Totally Sep	e and	Count	y(ies) and State(s)	Whore
	s	pouse's Na	me				ng Interest(s)		No		ng Interest(s) are l	
												9 0 -9
	34,447											
14. Ott	her Farn	ning Inte	rests of Mer	mber's f	Minor Cl	hildren						
Enter the	following in	formation f	or ALL interests	each memb	per's minor	children ha	we in a farming opera		n 15.	-		
	Child's	Name		lame of Fa	rming Inter	est(s)		ly/Employer ID arming Interest			s) and State(s) Wi nterest(s) are Loc	
			+									
15. Lar	nd											
Enter the	following in				and/or leas	ses. If ALL	land in this farming op	peration is owned	and operat	ed by the entit	y, enter the farm n	umber, County
Enter the	following in , check "Ov	wned," and	enter the croplane		and/or leas						Т	Enter "V" if th
Enter the	following in , check "Ov	wned," and	State(s) Where	acres.	Enter */*	Leased	Name of Person V			ed by the entit	Rental Rate \$ per Acre/	Enter " " if the
Enter the and State Farm No.	following in , check "Ov	wned," and ty(ies) and t	enter the cropland State(s) Where Located		Enter "	Leased From	Name of Person V	Vhom Land is Lea Vor From		Cropland Acres	Rental Rate \$ per Acre/ % Crop Share	Enter "v" if the land interest in the same as last year.
Enter the and State, Farm No.	following in , check "Ov	wned," and by(ies) and 5 Farm(s) is Wars	enter the cropland State(s) Where Located	acres.	Enter */*	Leased From	Name of Person V arx Lyle W	Whom Land is Lea Wor From		Cropland Acres	Rental Rate \$ per Acre/ % Crop Share Cash	Enter "V" if th land interest i the same as last year.
Enter the and State Farm No.	following in , check "Ov	wned," and ty(ies) and t	enter the cropland State(s) Where Located	acres.	Enter */*	Leased From	Name of Person V arx Lyle W	Vhom Land is Lea Vor From		Cropland Acres	Rental Rate \$ per Acre/ % Crop Share	Enter "v" if the land interest in the same as last year.
Enter the and State, Farm No.	following in , check "Ov	wned," and by(ies) and 5 Farm(s) is Wars	enter the cropland State(s) Where Located	acres.	Enter */*	Leased From	Name of Person V arx Lyle W	Whom Land is Lea Wor From		Cropland Acres	Rental Rate \$ per Acre/ % Crop Share Cash	Enter "V" if the land interest in the same as last year.
Enter the and State, Farm No.	following in , check "Ov	wned," and by(ies) and 5 Farm(s) is Wars	enter the cropland State(s) Where Located	acres.	Enter */*	Leased From	Name of Person V arx Lyle W	Whom Land is Lea Wor From		Cropland Acres	Rental Rate \$ per Acre/ % Crop Share Cash	Enter "V" if th land interest i the same as last year.
Enter the and State, Farm No. 215 362	following in check "Ov	wned," and by(ies) and 5 Farm(s) is Wars	enter the cropland State(s) Where Located	acres.	Enter */*	Leased From	Name of Person V arx Lyle W	Whom Land is Lea Wor From		Cropland Acres	Rental Rate \$ per Acre/ % Crop Share Cash	Enter "V" if th land interest i the same as last year.
Farm No. 215 362	following in check "Ov Count	wheel," and the second	enter the croplane State(s) Where Located	Owned	Enter */* Leased To	Leased From	Name of Person V and Lyle W Dougla	Whom Land is Lea Wor From		Cropland Acres	Rental Rate \$ per Acre/ % Crop Share Cash	Enter "V" if the land interest in the same as last year.
Farm No. 215 362	following in check "Ov Count	wheel," and the second	enter the cropland State(s) Where Located	Owned	Enter */* Leased To	Leased From	Name of Person V and Lyle W Dougla	Whom Land is Lea Wor From		Cropland Acres	Rental Rate \$ per Acre/ % Crop Share Cash	Enter "V" if the land interest in the same as last year.
Enter the and State. Farm No. 215 362 16. Ca	following in check "Ov Count Pittal by does not	wheel," and ly(les) and S Farm(s) is War! War!	enter the croplane State(s) Where Located	Owned	Enter "" Leased To	Leasad From	Name of Person V and Lyle W Dougla	Vhom Land is Lea Nor From Cilliamson as Lawson		Cropland Acres	Rental Rate \$ per Acre/ % Crop Share Cash	Enter "V" if th land interest i the same as last year.
Enter the and State, Farm No. 215 362 16. Ca If the entir	following in check "Ov Count Pittal by does not	y(ies) and the farm(s) is Warr Warr provide and capital required	enter the croplane State(s) Where Located Cen	Owned	Enter "" Leased To	Leasad From	Name of Person V and Lyle W Dougla	Vhom Land is Lea Nor From Cilliamson as Lawson		Cropland Acres	Rental Rate \$ per Acre/ % Crop Share Cash	Enter "V" if th land interest i the same as last year.
Enter the and State, Farm No 215 362 16. Ca If the enti	following in check "Ov Count Putal by does not cent of the uipment	y(ies) and the family of the f	onter the croplane State(s) Where Located en y capital for this farm	Owned arming operating operation	Enter "/" Leased To ration, enter	Leasad From	Name of Person V and Lyle W Dougla	Vhom Land is Leavilor From Tilliamson as Lawson	sed to	Cropland Acres	Rental Rate \$ per Acre/ % Crop Share Cash	Enter "V" if th land interest i the same as last year.
Enter the and State, Farm No. 215 362 16. Ca If the entit What per 17. Eq. A. Own	Count Count Count Typical Typical	wheel," and ty(ies) and ty fees and ty fee	enter the croplane State(s) Where Located Cen Cen Y capital for this farm equipment used	Owned Owned arming operation this farm	Enter "/" Leased To ration, enter	Leasard From	Name of Person V and Lyle W Dougla	Vhom Land is Leadlor From (illiamson as Lawson	sed to	Cropland Acres	Rental Rate \$ per Acre/ % Crop Share Cash	Enter "V" if th land interest i the same as last year.
Enter the and State, Farm No. 215 362 16. Ca If the entit What per 17. Eq. A. Own	Count Count Count Count And does not cent of the uipment ned Equipm Enter Enter	weed," and ty(ies) and ty fees	onter the croplane State(s) Where Located en en y capital for this farm equipment used the following info Percent of To	Owned Owned arming operation this ferrormation for tal	Leased To To Tration, entering operation does the Lease that Lea	Leasad From	Name of Person V and Lyle W Dougl: Dougl: jo to Item 17. ride? 100 d by the entity, check' trused in this farming	Vhom Land is Lead for From Tilliamson as Lawson % "Owned" and go to operation.	sed to	Cropland Acres 630 420	Rental Rate \$ per Acra % Crop Share Cash Cash	Enter "v" if the land interest in the same as last year.
Enter the and State, Farm No. 215 362 16. Ca If the entit What per 17. Eq. A. Own	Count Count Count Typical Typical	wheel," and ty(ies) and ty fees and ty fee	enter the croplane State(s) Where Located en y capital for this farm equipment used the following info	Owned Owned Owned orning operation this ferror for tall spaced	Leased To To Tration, entering operation does the Lease that Lea	Leasad From	Name of Person V and Lyle W Dougla to Item 17.	Vhom Land is Lead for From Tilliamson as Lawson % "Owned" and go to operation.	sed to	Cropland Acres 630 420	Rental Rate \$ per Acra' % Crop Share Cash Cash set the Person White Sed To or From H this Farming C	Enter "v" if the land interest is the same as last year. V Description of the land interest is a last year. The land interest is a last year an interest is a last year.
Enter the and State, Farm No. 215 362 16. Ca If the entir What per 17. Eq. A. Own B. Lea	pital potal y does not cent of the uipment sed Equipm Enter "> Leased	weed," and ty(ies) and ty ies and	onter the croplane State(s) Where Located Cen Y capital for this for uired for this farm equipment used the following info Percent of To Covered and To From Equipment	Owned Owned Owned one of the control of the cont	Enter "/" Leased To ration, enter on does the	Leased From	Name of Person V and Lyle W Dougl: Dougl: jo to Item 17. ride? 100 d by the entity, check' trused in this farming	Vhom Land is Lead for From Tilliamson as Lawson % "Owned" and go to operation.	sed to	Cropland Acres 630 420	Rental Rate \$ per Acra' % Crop Share Cash Cash set the Person White	Enter "v" if the land interest is the same as last year.
Enter the and State, Farm No. 215 362 16. Ca If the entir What per 17. Eq. A. Own B. Lea	pital potal y does not cent of the uipment sed Equipm Enter "> Leased	weed," and to (les) and to Farm(s) is Warr warr warr warr warr warr warr warr	onter the croplane State(s) Where Located Cen Y capital for this for uired for this farm equipment used the following info Percent of To Covered and To From Equipment	Owned Owned Owned one of the control of the cont	Enter "/" Leased To ration, enter on does the	Leased From	Name of Person V and Lyle W Dougl: to to litern 17. tide?	Vhom Land is Lead for From Tilliamson as Lawson % "Owned" and go to operation.	sed to	Cropland Acres 630 420	Rental Rate \$ per Acra' % Crop Share Cash Cash set the Person White Sed To or From H this Farming C	Enter "v" if the land interest is the same as last year. V Description of the land interest of the land interest of the land interest operation?

F Example of CCC-502C (Continued)

Was any of this entity's	B. Was such loan acquired from o	or cosigned by an individual or a	ntity who has ANY interest in thi	is farming operation? (Such	
contribution(s) of capital, equipment, or land acquired as a result of a	interest may be as a landov			S aming operation: (Such	
loan?	Yes, enter the following	ng information:	No, go to Item 1	9.	
	Contribut	tion	Name of Individual or Entity	Individual's or Entity's Intere	st in the
Yes, go to Item 18B.			,	Farming Operation	
X No, go to Item 19.					
19. Labor					
 A. Active Personal Labor: If no labor is placed them 19B. 	provided by the members, go to	B. Hired Labor: Enter the e	estimated percent or percent of I and the member's name that cor	labor required for this farming	l lahor
List each member who provides active	nersonal lahor	is hired, go to Item 20.			
Name(s):	Jordonai labor.	Daniel Barre	Name of Member	Hours or Po	
Daniel Boone		Daniel Boone R.J. Boone			15% 15%
R.J. Boone					0 /0
B.J. Sampson			ent or hours of other labor.	erent I u-	
What estimated TOTAL percent or hor provided by the member(s)?	urs of active personal labor is	Туре	Pe	ercent Hours	
	hours			%	
%	nours			%	
20. Management					
Name(s)		Type of I	managerial duties performed		
Daniel Boone	Determine wh	nich crops to plant and manag	gement of land.		
R.J. Boone	Managing hir	ed labor, marketing commodi	ities.		
B.J. Sampson	Financial ana	lysis.			
Dio: Gampoon	- 				
	-				
	-	. %			
B. Hired Management. If no management Enter the estimated percent of hired n	nanagement0	-			
B. Hired Management. If no management Enter the estimated percent of hired n	management. 0 ent Limitation Purposes	5	that:		
B. Hired Management. If no management Enter the estimated percent of hired n 21. Person Status for Paym The information entered on this docu	management. 0 ent Limitation Purposes	nentation supports a finding			
B. Hired Management. If no management the estimated percent of hired note that the estimated percent of hired note that the estimated percent of hired note that the information entered on this docu	ent Limitation Purposes ment and any supporting docun tively engaged in farming separa	nentation supports a finding ate and distinct from any oth combined with another indiv	er individual or entity.		
B. Hired Management. If no management the estimated percent of hired note that the estimated percent of hired note that the estimated percent of hired note that the information entered on this docu	nanagement. 0 ent Limitation Purposes ment and any supporting docun (vely engaged in farming separa	nentation supports a finding ate and distinct from any oth combined with another indiv	er individual or entity.		
B. Hired Management. If no management the estimated percent of hired note that the estimated percent of hired note that the estimated percent of hired note that the information entered on this docu	ent Limitation Purposes ment and any supporting docun tively engaged in farming separa	nentation supports a finding ate and distinct from any oth combined with another indiv	er individual or entity.		
B. Hired Management. If no management the estimated percent of hired note that the estimated percent of hired note that the estimated percent of hired note that the information entered on this docu	ent Limitation Purposes ment and any supporting docun tively engaged in farming separa	nentation supports a finding ate and distinct from any oth combined with another indiv	er individual or entity.		
B. Hired Management. If no management Enter the estimated percent of hired no 21. Person Status for Paym The information entered on this docu X This entity is a "person" activity is a "person" activity is a the individual(s) or entered the individual(s) or entered the individual(s) is a "person" activity in a "person"	ent Limitation Purposes ment and any supporting docun tively engaged in farming separa	nentation supports a finding ate and distinct from any oth combined with another indiv	er individual or entity.		
B. Hired Management. If no management the estimated percent of hired note that the estimated percent of hired note that the estimated percent of hired note that the information entered on this docu	ent Limitation Purposes ment and any supporting docun tively engaged in farming separa	nentation supports a finding ate and distinct from any oth combined with another indiv	er individual or entity.		
B. Hired Management. If no management Enter the estimated percent of hired no 21. Person Status for Paym The information entered on this docu X This entity is a "person" activity is a "person" activity is a the individual(s) or entered the individual(s) or entered the individual(s) is a "person" activity in a "person"	ent Limitation Purposes ment and any supporting docun tively engaged in farming separa	nentation supports a finding ate and distinct from any oth combined with another indiv	er individual or entity.		
B. Hired Management. If no management the estimated percent of hired not	ent Limitation Purposes ment and any supporting docun tively engaged in farming separa	nentation supports a finding ate and distinct from any oth combined with another indiv	er individual or entity.		
B. Hired Management. If no management Enter the estimated percent of hired not	ent Limitation Purposes ment and any supporting docun ively engaged in farming separa ively engaged in farming that is stitty(ies) with whom this entity	nentation supports a finding ste and distinct from any oth combined with another indiversity should be combined.	er individual or entity. /idual or entity.		
B. Hired Management. If no management Enter the estimated percent of hired in 21. Person Status for Paym The information entered on this docu This entity is a "person" activity is a "person" activity is a "person" activity is a "person" activity the individual(s) or entered in the individual (s) or entered in the individual (s) activity that all the information entered in the second	ent Limitation Purposes ment and any supporting docun ively engaged in farming separa ively engaged in farming that is stitty(ies) with whom this entity	mentation supports a finding ate and distinct from any oth combined with another indiv y should be combined.	er individual or entity. vidual or entity. orrect. I understand furnishing		
B. Hired Management. If no management Enter the estimated percent of hired n 21. Person Status for Paym The information entered on this docu X This entity is a "person" acti This entity is a "person" acti List the individual(s) or en	ent Limitation Purposes ment and any supporting docun ively engaged in farming separa ively engaged in farming that is stitty(ies) with whom this entity on this document and any supportin t of a penalty. I will timely provide operation.	mentation supports a finding ate and distinct from any oth combined with another indiv y should be combined.	er individual or entity. vidual or entity. orrect. I understand furnishing		ed on

317 (Withdrawn--Amend. 4)

318-330 (Reserved)

Section 5 Estates

331 Overview

 \mathbf{A}

Introduction

This section describes determinations and procedures that relate to estates.

В

In This Section

The following paragraphs are included in this section.

Paragraph	Title	Page
332	"Person" Determinations	4-152
333	"Actively Engaged" Determinations	4-154
334	Case Examples	4-156
335	Completing CCC-502D	4-159

A Rule

--[7 CFR 1400.104] An estate may be considered a separate "person" from-- the heir or heirs, if the estate:

- has a separate and distinct interest in the land or crop involved
- exercises separate responsibility for this interest
- maintains funds or accounts separate from that of any other individual or entity for this interest
- •*--meets the requirements of subparagraph B.--*

B Guidelines for Determining Separate

Use this table to determine whether an estate is a "person" separate from the heir or heirs.

IF the heirs of the estate would	THEN the estate is considered
*** have been 1 "person" with the deceased individual if the individual was still living	1 "person" with such heir.
*** not have been 1 "person" with the deceased individual if the individual was still living	a separate "person" from the heir or heirs.

Continued on the next page

"Person" Determinations - Estates (Continued)

C Minor Heirs

If the estate has 1 or more minor heirs and the minor does not qualify as a separate "person" according to paragraph 254, the minor child's interest is considered to be the parent's interest.

*--Example: Situation: General Partnership A consists of Individual B and Estate C, each

with a 50 percent share.

Estate C consists of Individual D and Individual E, each with a 50 percent share. Individual E is the minor child of Individual B.

Result: Individual E's interest in the estate would be considered to be the

interest of Individual B. Accordingly, Individual B would be required to designate Individual E's interest in the estate as a "permitted entity" in order for the interest to be paid.--*

D Programs Not Requiring Determination of "Actively Engaged"

If a program requires a determination of "persons" but not a determination of "actively engaged in farming," the following is also required to be eligible for payments or benefits:

- the claimed share of the profits or losses of the farming operation must be commensurate with the contributions to the farming operation
- contributions at risk.

A General Rule

For 2 program years after the program year in which an individual dies, the individual's estate shall be considered to be "actively engaged in farming" if all of the requirements in this table are met.

Item	Requirement
1	The estate separately makes a significant contribution of capital, equipment, or
	land, or a combination thereof.
2	The personal representative (Executor, Administrator, etc.) or heirs of the
	estate collectively make a significant contribution of active personal labor or
	active personal management, or combination thereof, to the farming operation.
3	The estate's share of the profits or losses from the farming operation is
	commensurate with the contribution to the farming operation.
4	The estate's contributions are at risk.

Notes: See paragraph 275 for the incapacitated individual rule.

B Rule for Estates of More Than 2 Years

Following the period of 2 program years after the program year in which an individual dies, the deceased individual's estate shall not be considered to be "actively engaged in farming" unless, on a case-by-case basis, COC determines that the estate is still active and is being kept active for reasons other than for obtaining program payments.

--Note: Use CCC-502 D, Item 7 to identify the estates for current year eligibility.--

^{*--}See 1-CM for EIN requirements for estates.--*

"Actively Engaged" Determinations - Estates (Continued)

*--C Required COC Review and Determination

On an annual basis, COC is required to:

- identify all estates requesting program benefits **and** which have been in existence for more than 2 program years after the date of death of the individual
- review all supporting documentation provided by an authorized representative on behalf of the estate
- determine if the estate is kept active for reasons other than for receiving program benefits.

Information provided by an authorized representative of the estate for this required COC review may include, but is not limited to:

- Letter of Testamentary issued by the court within the last 12 months
- prior year tax return (IRS Form 1041)
- written explanation from the executor, administrator, or legal counsel for the estate.

If an identified estate fails to meet these requirements, this estate shall be:

- determined ineligible for current and subsequent years program benefits
- provided written notice of COC's determination of ineligibility
- given appeal rights according to 1-APP.--*

D DD Review of Estates of More Than 2 Years

For estates of duration greater than 2 program years after an individual dies, DD must:

- review COC findings
- concur with the determination for the estate to be recognized
- •*--provide a report to the State Office of all estates of duration greater than 2 years that are reviewed by COC's and have determinations made.

E State Office Review of Estates of More Than 2 Years

Effective for 2008 and subsequent years, State Offices Shall:

- collect reports from all DD's
- consolidate information for future reporting purposes to DAFP/PECD.--*

334 Case Examples - Estates

A Example 1

--Situation: Estate E is formed upon the death of Individual E in February 2008.--
Individual B is the sole heir of the estate and provides a significant amount of active personal management. Estate E provides equipment and rented land. All labor is hired. Individual B also has individual farming interest. All contributions are commensurate and are at risk.

Determination: Estate E is considered to be "actively engaged in farming" since the heir (Individual B) has provided a significant amount of active personal management and the estate has provided equipment and land.

- Although Individual B is the sole heir of the estate, Individual B and the estate are not considered to be 1 "person" because, before the death, Individuals E and B would not have been combined as 1 "person."
- Therefore, Individual B may be considered to be a separate "person" from Estate E and will be eligible for payment if Individual B is determined to be "actively engaged in farming" with respect to the separate farming operation.

334 Case Examples - Estates (Continued)

B Example 2

--Situation: Estate C was formed in October 2004 upon the death of Individual C. The-- heirs are Individuals E, F, and G, each having a one-third interest.

- Before the death of Individual C, Individual C owned equipment and all of the acreage farmed was cash leased. Individual E will serve as executor for the estate.
- •*--For 2008, Estate C will cash lease land. Estate C will contribute a--* significant amount of cash rented land, owned equipment, and capital for the farming operation.
- Individual E will provide a significant amount of active personal management with the estate hiring all labor.
- All contributions are commensurate and are at risk.
- •*--COC reviewed the Letter of Testamentary and the 2007 tax return, and determined that Estate C kept active for reasons other than receiving 2008 program benefits.

Determination: Estate C is considered to be "actively engaged in farming for 2008."--*

The heirs may also be considered to be separate "persons" with respect to other farming operations if all conditions are met for such operation.

334 **Case Examples - Estates (Continued)**

C Example 3

*--Situation: Estate Y is formed in August 2007 upon the death of Individual Y.

- Before death, Individual Y had been determined to be "actively engaged in farming" and had entered into a CCC-509 to participate in the 2007 DCP.--*
- Estate Y will continue to farm the acreage that was leased to Individual Y, as a successor-in-interest for 2007 contract. Estate Y will hire any labor and management that is needed for the farming operation.

Determination: Estate Y is considered to be "actively engaged in farming" because Individual Y was determined to be "actively engaged in farming" and had executed a contract to participate in the program before death. However, to continue to be "actively engaged in farming" for 2008, the heirs or personal representative of the estate will have to provide a significant amount of active personal labor or active personal management, and the estate will have to provide a significant amount of capital, equipment, or land.

A

Introduction

The following forms are required for both estates and trusts:

- CCC-501A (see paragraph 201)
- CCC-502D.

В

Who Should Complete

CCC-502D

CCC-502D should only be completed by estates and trusts.

\mathbf{C}

When to File

File CCC-502D with COC no later than the date specified in paragraph 50.

D

Supporting Data

COC shall require adequate supporting data to make proper "actively engaged in farming" and "person" determinations according to paragraph 52.

\mathbf{E}

Related Forms

If any member of this entity is another entity or a joint operation, that entity or joint operation will be required to provide CCC-502B, CCC-502C, or CCC-502D depending on the type of entity that is a member.

The entity completing CCC-502D will be required to submit CCC-501A for itself and every entity that is a member of itself. Each **individual** who has direct or indirect interest in the entity filing CCC-502D and wants to receive payment through that entity shall file CCC-501B with COC.

Continued on the next page

F Completing CCC-502D

Have the producer complete CCC-502D according to this table.

Item Number	Instruction
1	Enter county name.
2	Enter program year.
3	Enter State*
4	Enter the entity's name and current mailing or street address.
5	Enter the entity's employer ID number.
6	Check the applicable box for the type of entity for which this form is being completed.
7	Enter the date this entity was formed.
8	For each member of this entity, provide the requested information. If a member has both a Social Security number and an employer ID number, provide both numbers. List any position that the individual member holds in the entity in the "Position" column and any salary or bonus that the individual member receives in the "Salary/Bonus" column. If any member of the entity is related to any other member of the entity, explain the relationship in the "family member's relationship" column. Be sure to include the name of the grantor if this entity is a revocable trust and the name of the executor if the entity is an estate, even if these individuals or entities have no interest in the entity. Indicate if the member has signature authority for the entity.
9	If any member of the entity is an alien lawfully admitted into the U.S., this member must show the County Office his or her Alien Registration Receipt Card. Such member must display this card to be considered an alien lawfully admitted into the U.S. for the purposes of this program. Any member of this entity who is not an alien lawfully admitted into the U.S., or a U.S. citizen, is required to provide a significant contribution of active personal labor, land, and capital to the farming operation, in addition to other requirements, to be eligible for certain program benefits. List any members of this entity that are not U.S. citizens or aliens lawfully admitted into the U.S., in *item 9 A. If any members of this entity are entities with aliens as members, those individual members of the member entities must meet the same requirements as aliens that are members of this entity. Complete the requested information in items 9 B and 9 C regarding such members that are entities*

Continued on the next page

F Completing CCC-502D (Continued)

Item	
Number	Instruction*
10	If any member of this entity will be under 18 years of age as of the applicable status date of this program year, enter the requested information. Be sure to enter information for both of such member's parents or guardians and if they have both types of ID numbers, enter both.
	If either of such member's parents or guardians have ANY interest in a farming operation, enter information with regard to such member's parents or guardians farming operation on line number (1), (2), or (3) corresponding to the line number of the parents name.
11	If any member of this entity, the spouse of any member of this entity, or any of the minor children of any member of this entity has any other farming interests (including interests in corporations, partnerships, trusts, estates, or other similar entities that have a farming operation), check the applicable box and complete the applicable sections of this form. If no member of this entity, no member's spouse, nor any minor children of a member of this entity have any other farming *interests, check "No" and go to item 15*
12	For each additional farming interest a member of this entity has, enter the requested information.
13	For each additional farming interest a spouse of a member of this entity has, enter the requested information. If the farming interest of a member's spouse was brought into the marriage as a separate operation and has been kept totally separate from all of the member's farming operations, check "Yes" in the applicable box, otherwise check "No" in the applicable box. To be considered "totally separate," all aspects of the member's farming operation, including financing and records, must be kept
14	distinct from the spouse's farming operation. For each additional farming interest a minor child of a member of this entity has, enter the requested information.
15	Enter the requested information for all land that is part of the entity's farming operation. If all land that is part of the entity's farming operation is owned by the *entity and "No" was checked in item 11, go to item 18 after completing this* item.
	In the case of cash leased land, only enter the rental rate per acre if such land is being leased to or from someone who shares in the production or proceeds of the production in the entity's farming operation. If this land is cash leased from someone who does not share in the production or proceeds of the production of the farming operation, enter "Cash." If land is leased for a share of the crop, enter the percentage of the crop that the landlord receives. If different rates apply on the same parcel, provide the breakdown of rates.
	If additional space is needed for this item, complete CCC-502 Continuation and attach to CCC-502D.

F Completing CCC-502D (Continued)

Item Number	Instruction
16	Enter the percent of the total capital requirements of the entity's farming operation that the entity provides. If the entity does not provide any capital, enter "0%" and go to item 17*
17	Enter the requested information for all equipment used in the farming operation. Check the "Owned" box only if the equipment is owned by the entity. For each line, enter the percentage represented by such line of the total equipment used in the farming operation. Calculate applicable percentages by rental value of such equipment. Leased equipment includes equipment provided by a custom farmer. It will be necessary to provide a copy of the equipment lease to the County Office if it being leased from an individual or entity that shares in the production or proceeds of the production.
18	If any of the entity's contributions of capital, equipment, or land were acquired as the result of a loan, *check the applicable box and provide the requested information in item 18 B*
	The entity will be required to provide the detail information if the loan was made by or guaranteed by an individual or entity with an interest in the entity's farming operation. If that is the case, identify which contribution the loan relates to, the individual or entity who made or guaranteed the loan, and what type of interest the individual or entity has in the entity's farming operation.
19	Enter the entity's best estimate of the percentage and/or hours of the total amount of labor required for the entity's farming operation that will be provided personally by members of the entity, provided by hired personnel or entities, and provided by other sources such as unpaid family and friends. Hired labor includes labor provided by a custom farmer. It is important that the entity provide the names of the members who are providing the active personal labor.
20	Enter the entity's best estimate of the percentage of the total amount of management required for the entity's farming operation that will be provided personally by members of the entity, and that will be provided by hired personnel or entities.
	For any management that a member of the entity provides personally, provide a narrative of the type of management duties such member of the entity performs. COC is required to make a determination of whether or not the management the members of the entity provide is critical to the profitability of the entity's farming operation and this determination may determine whether the entity is eligible for program payments.
21	Check the applicable box if the entity believes, based on the information submitted, that the entity is "actively engaged in farming" and a "person" separate and distinct from any other individual or entity for payment limitation purposes.
	Check the applicable box and provide the names of the applicable individuals or entities if the entity believes, based on the information submitted, that the entity should be combined as 1 "person" with another individual or entity for payment limitation purposes.
22	*Signature and date*

G Example of CCC-502D

The following is an example of a completed CCC-502D.

CCC-502D U.S. DEPARTM				1	COUNTY		2. PR	2. PROGRAM YEAR		
12-14-99) Commodit	y Credit Corp	oration			Roc	kingha	m	2000		
FARM OPERATING PLA REVIEW FOR A								2000		
						VA				
IOTE: The following statements are made of 1949, as amended, and the Food eligibility and limitation provisions. I This data may be furnished to any a	Security Act of urnishing this	1985, as amend data is voluntar	ded, authorize y; however, wi	the collection of thout it we may	the data on this	form which	will be used in applyi	ng statutory payment		
According to the Paperwork Reducti displays a valid OMB control numbe is estimated to range from 30 minute the data needed, and completing an	r. The valid Of s to 16 hours t	MB control numi er response, in	ber for this info	rmation collecti e for reviewing	on is 0560-0096 Instructions, sea	. The time n	equired to complete ti ing data sources, gati	his information collection pering and maintaining		
I. Producer's Name and Addres				yer Identific			of Entity (Chec			
							ocable Trust			
Kathy Wolfe Trust			4	12-764020	5	Rev	ocable Trust			
Rte. 10 Box 28 Harrisonburg, VA 22081			7 Date F	ntity Forme	d EOR CO		FICE USE ONL	v		
<u>.</u> ,			- Jaie I	inty Politic			ion Receipt Card show			
			01-	-15-XX	YES		по 🔲			
B. Members - For all heirs or ben	eficiaries h	aving an ir	terest in t	he entity.	,,,		110			
Heir's or Beneficiary's Name		Security/ ID Number(s)	% Share	Salary/Bonus	Family I		Position	Signature Authority for the Entity		
kick Wolfe	213-	73-1174	80		Spouse o	Grantor	Beneficiary	No		
Pillie Saylor	213-2	29-1431	20		Sister o	Grantor	Beneficiary	No		
	_									
xecutor's or Grantor's Name	+									
Kathy Wolfe	213-1	71-3656						No		
). Citizenship										
A. Are ALL heirs or beneficiaries U.S. citize lawfully admitted into the U.S.?	ns or aliens	B. Are any entity?	heirs or benefi	ciaries an C.	Are ALL me admitted int		entity(ies) U.S. citize	ns or aliens lawfully		
Yes. If an alien lawfully admitted into show the County Office an Alier Receipt Card and go to Item 10.	Registration	Ye	s. Complete I	em 9C.	Ye		n lawfully admitted int ffice an Alien Registra ⊧10.	o the U.S., show the tion Receipt Card and		
No. List ALL aliens not lawfully adm U.S. and complete Item 9B.	tted into the	X No	. Go to Item	10	No	. List ALL n	nembers of the entity	who are aliens not and go to Item 10.		
0. Heir(s) or Beneficiary(ies) Wh	o Are Mine	ors								
s any heir or beneficiary under 18 years of age	?	YES (provide t		•		X	NO (Go to Item 11)			
Heir's or Beneficiary's Name and Date of E	irth	s		uardians' Name Employer ID Nu			Parents' or Gu	uardians' Address		
1)										
2)										
any heir's or beneficiary's parents or guardian	s have any inte				wing for each h	eir's or bene	ficiary's parent or gua	rdian.		
Name of Farming Interest(s)		Social Securit of F	ly/Employer ID arming Interes			County(ies)	and State(s) Where L	ocated		
1)										
2) I1. Farming Interests										
Do any heirs or beneficiaries, including spouse					which is condu	cted under a	ny name other than a	s listed in Item 4?		
Yes, one or more heirs or benefici				,	400					
Yes, one or more heir's or benefic Yes, one or more heir's or benefic			-							
No, no heir or beneficiary including						m 15)				
he U.S. Department of Agriculture (USDA) prohibits	discrimination in a	all its programs an	d activities on th	e basis of race, co	Nor, national origin	gender, religi	ion, age, disability, politic	cal beliefs, sexual		
	hited hases anni-	to all programs 1	Persons with di	sabilities who requ	ire alternative med	ans for commu	inication of program info	mation (Braille Jarge print		

Continued on the next page

G Example of CCC-502D (Continued)

Enter the fo			or ALL interests ea	ich heir o	r beneficiar	y has in a	farming o	peration. Go	to Item 15 if any h	eir's or bene	ficiary's spou	se or minor child	Iren have no
		r Beneficiar	ny .	Nam	Name of Farming Interest(s)				Social Security/Employer ID Number(s) of Farming Interest		Cour	ity(ies) and State	e(s) Where
	Rick W		Wolfe Pack, Inc.						32-43379		+	ockingham	
13. Oth	er Farm	ning Inte	rests of Heir	s or Be	eneficia	ry's Spo	ouse						
other farmi	ing interest	(s).						a farming op	Was Farm Acq		Marriage and	County(ie	s) and State(s)
Sp	ouse's Nan	ne	N	ame and Numbe	Social Sec er of Farmir	urity/Emplo ng Interest	oyer ID (s)		Yes	otally Sepai	No	Where Far	ming Interest(s) Located
14. Oth	er Farm	ing Inte	rests of Mem	ber's l	Minor Cl	hildren							
Enter the fo	ollowing inf	formation fo	or ALL interests ea	ch heir's	or benefici	ary's mino	r children l		ming operation, an	-		studion) and State	(a) M/hara
С	hild's Nam	е	Na	me of Fa	rming Intere	est(s)		Social Sec	urity/Employer ID N Farming Interest	iumber(s) or	Farn	ity(ies) and State ing Interest(s) a	re Located
15. Lan	ıd												
Enter the fo	ollowing inf	formation fo	or all land this esta k "Owned," and en	te or trus	t owns and	or leases.	If ALL lar	nd in this far	ming operation is o	wned and op	erated by the	estate or trust,	enter the farm
	T		State(s) Where	101 1110 01	Enter "✔"		Name	of Pareon V	Whom Land is Leas	end to	Cropland	Rental Rate	Enter "✔" if the
Farm No.	Journ	Farm(s) is	Located	Owned	Leased To	Leased From	1	an	d/or From	,,,,,,,,,,,,,,,,,,,,,,,,,,,,,,,,,,,,,,,	Acres	\$ per Acre/ % Crop Share	the same as
132	Augus	sta, V.	A	~	~			Mark	Coleman		65	Cash	V
29	Rocki	ingham	, VA	~					9(~
16. Cap	oital —												
		oes not pro	vide any capital fo	r this farn	ning operat	ion, enter (0% and go	to Item 17					
									100 -				
	ent of the c ipment		ired for this farmin	g operation	on does the	estate or	trust provi	de?	100%				
A. Own	ed Equipm	ent: If ALL							"Owned" and go to	Item 18.			
	ed Equipm	ent: Enter	the following inform		ALL lease	d equipme	nt used in	this farming	operation.		Τ_	the December 1999	
Owned	Leased To	Leased From	Percent of Tota "Owned" and "Lea From" Equipme	ased	Na	me of Pers	son Whom	Equipment	is Leased To and/o	or From		the Person Wh ed To or From H this Farming C	ave an Interest i
\neg		V		Di	.ck Wol	lfe					\vdash	YES	NO
		·	100	96							+		Х
				%							_		
				%									

Continued on the next page

Completing CCC-502D, Farm Operating Plan for Payment Eligibility Review for an Estate or Trust (Continued)

G Example of CCC-502D (Continued)

18. Capital, Equipment, or La	and				
Was any of this estate's or trust's	B. Was such loan acquired from or cos	signed by an individual	or entity who has ANY interes	st in this farming operation	n? (Such
contribution(s) of capital, equipment,	interest may be as a landowner			a in this farming operation	111 (000)
or land acquired as a result of a loan?	Yes, enter the following int	formation:	No, go to	Item 19.	
Yes, go to Item 18B.	Contribution		Name of Individual or E		or Entity's Interest in ning Operation
res, go to item 100.					
No, go to Item 19.					
19. Labor					
A. Active Personal Labor: If no labor is p			ter the estimated percent or p is hired and the heir's, person		
representative(s), or beneficiary(ies) for Item 19B.	this farming operation, go to	that contributes	the hired labor. If no labor is hi	red, go to Item 20.	
List each heir, personal representative,	or beneficiary who provides active	Name of	Heir, Personal Representative	or Beneficiary	Hours or Percen
personal labor.					
Name(s):					
Rick Wolfe					
		C. Type and estima	ted percent or hours of other la		
			Туре	Percent	Hours
What estimated TOTAL percent or hor provided by the heir(s), personal repre				%	
100				%	
%	hours			%	
Enter the estimated TOTAL percent of the provided by the heir(s) or beneficiary(ies List each heir, personal representative, or	s)%			performed.	
Name(s)		_	pe of managerial duties perfor		
		.,			
B. Hired Management. If no management					
Enter the estimated percent of hired	management100	%			
Enter the estimated percent of hired of 21. Person Status for Payme	ent Limitation Purposes				
Enter the estimated percent of hired	ent Limitation Purposes		ing that:		
21. Person Status for Payme We believe the information entered on this	ent Limitation Purposes	intation supports a find	-		
21. Person Status for Payme 21. Person Status for Payme We believe the information entered on this This estate or trust is a "person" This estate or trust is a "person"	ent Limitation Purposes document and any supporting docume actively engaged in farming separate a " actively engaged in farming that is con	intation supports a find and distinct from any o	ther individual or entity.		
21. Person Status for Payme 21. Person Status for Payme We believe the information entered on this This estate or trust is a "person" This estate or trust is a "person"	ent Limitation Purposes document and any supporting docume actively engaged in farming separate a	intation supports a find and distinct from any o	ther individual or entity.		
21. Person Status for Payme 21. Person Status for Payme We believe the information entered on this This estate or trust is a "person" This estate or trust is a "person"	ent Limitation Purposes document and any supporting docume actively engaged in farming separate a " actively engaged in farming that is con	intation supports a find and distinct from any o	ther individual or entity.		
21. Person Status for Payme 21. Person Status for Payme We believe the information entered on this This estate or trust is a "person" This estate or trust is a "person"	ent Limitation Purposes document and any supporting docume actively engaged in farming separate a " actively engaged in farming that is con	intation supports a find and distinct from any o	ther individual or entity.		
21. Person Status for Payme 21. Person Status for Payme We believe the information entered on this This estate or trust is a "person" This estate or trust is a "person" List the individual(s) or entity (ies	ent Limitation Purposes document and any supporting docume actively engaged in farming separate a " actively engaged in farming that is con	intation supports a find and distinct from any o	ther individual or entity.		
Enter the estimated percent of hired 21. Person Status for Payme 21. Person Status for Payme We believe the information entered on this This estate or trust is a "person" This estate or trust is a "person" List the individual(s) or entity (iestimate) 22. Certification	ent Limitation Purposes document and any supporting docume actively engaged in farming separate a " actively engaged in farming that is cor s) with whom this estate or trust should	and distinct from any o mbined with another in be combined.	her individual or entity. dividual or entity.		
21. Person Status for Payme 21. Person Status for Payme We believe the information entered on this This estate or trust is a "person" This estate or trust is a "person" List the individual(s) or entity (ies	ent Limitation Purposes document and any supporting docume actively engaged in farming separate a " actively engaged in farming that is cor s) with whom this estate or trust should ared on this document and any supported on the sup	and distinct from any o mbined with another in be combined.	ther individual or entity. dividual or entity. ion is true and correct. I i		
21. Person Status for Payme 21. Person Status for Payme We believe the information entered on this This estate or trust is a "person" This estate or trust is a "person" List the individual(s) or entity (ies	ent Limitation Purposes document and any supporting docume actively engaged in farming separate a document and any supporting docume actively engaged in farming that is cor s) with whom this estate or trust should	and distinct from any of mbined with another in be combined. porting documental a penalty. I will tim in this farming ope	ther individual or entity. dividual or entity. dividual or entity.	cation to the Farm Se	

Section 6 Trusts

361 Overview

A Introduction

This section describes determinations and procedures that relate to trusts.

B In This Section

The following paragraphs are included in this section.

Paragraph	Title	Page
362	Revocable and Irrevocable Trusts	4-202
363	"Person" Determinations	4-203
364	"Actively Engaged in Farming" Determinations	4-205
365	Case Examples	4-206
366	Required Forms	4-210

A Types of Trusts

For payment limitation purposes, there are 2 types of trusts.

Type	Characteristics		
Revocable trust	Can be modified or terminated by the grantor or the assets revert to the grantor after a specific period of time		
	Does not meet the criteria for an irrevocable trust		
Irrevocable trust	May not be modified or terminated by the grantor		
uust	The grantor does not have any future, contingent, or remainder interest in the corpus of the trust		
	• For trusts established after January 1, 1987, does not provide for the transfer of the corpus of the trust to the remainder beneficiary in less than 20 years from the date the trust is established, except in cases where the transfer is contingent upon the remainder beneficiary achieving at least the age of majority or upon the death of the grantor or income beneficiary.		
	Note: All other trusts not meeting these requirements shall be considered revocable trusts.		

B Scrutiny of Trusts

All trusts that receive payments shall be carefully scrutinized to ensure that the trusts are legitimate entities and have not been created solely for the purposes of evading payment limitation provisions.

County Offices shall:

- require producer to provide a copy of the trust agreement unless the trust is a revocable trust
- determine whether provisions are included in the trust that would require the trust to be considered a revocable trust for payment limitation purposes.

363 "Person" Determinations - Trusts

A General Rule

[7 CFR 1400.103] For payment limitation purposes, a trust is eligible to be considered a separate "person" from any other individual or entity, if the trust:

- has a separate and distinct interest in the land or crop involved
- exercises separate responsibility for this interest
- maintains funds or accounts separate from that of any other individual or entity for this interest.

*--B Revocable Trust Combined With Grantor and Co-Grantors

Revocable trusts are combined with the grantor and co-grantors of the trust.

Note: See subparagraph D to determine whether the beneficiary should also be combined with the grantor or co-grantors and the revocable trust.--*

C Trusts With Minor Beneficiaries

For trusts with 1 or more minor children as beneficiaries and the minor does not qualify as a separate "person" according to paragraph 254, the minor child's interest is considered to be the parent's or court-appointed person's interest.

Note: If the minor child is the sole beneficiary or if all the minor children are under the same parent or court-appointed person's care, the trust, the minor, and the parent or court-appointed person are combined as 1 "person."

D Guidelines for Determining "Person"

Use this table to determine whether a trust is a separate "person" from the beneficiary or beneficiaries.

IF the trust has	THEN the trust is	
only 1 beneficiary	combined as 1 "person" with the	
	beneficiary.	
• 2 or more beneficiaries that are not	a separate "person" from the	
combined as 1 "person"	beneficiaries.	
 farming interests separate and distinct from all individuals or entities including the beneficiaries 	Note: See subparagraph C if all beneficiaries are minors.	
1 or more beneficiaries and these	combined with all other trusts that have	
beneficiaries have more than 50 percent	these common beneficiaries holding more	
interest in this trust and 1 or more other trusts	than 50 percent interest.	
Note: Include interests of beneficiaries combined as 1 "person."	Note: Combine only similar trusts, that is, irrevocable trust with another irrevocable trust.	

E Programs Not Requiring Determination of "Actively Engaged"

If a program requires a determination of "persons" but not a determination of "actively engaged in farming," the following is also required to be eligible for payments or benefits:

- the claimed share of the profits or losses of the farming operation must be commensurate with the contributions to the farming operation
- contributions at risk.

*--F IRA's

An IRA may be considered an eligible program participant as a trust **only** if the Regional Attorney determines the account:

- has full function of a trust
- is owner of the land on which program benefits are requested.

Note: Consultation and approval of the Regional Attorney is required before any determinations of eligibility.--*

364 "Actively Engaged" Determinations - Trusts

A Rule

[7 CFR 1400.205] An irrevocable or revocable trust shall be considered to be "actively engaged in farming" if all of the requirements in this table are met.

Item	Requirement
1	The trust separately makes a significant contribution of capital, equipment, or land,
	or a combination thereof.
2	Income beneficiaries that make contributions of active personal labor or active
	personal management, have a combined interest of at least 50 percent, and
	collectively make a significant contribution to the farming operation.
3	The trust's share of the profits or losses from the farming operation is
	commensurate with the contribution to the farming operation.
4	The trust's contributions are at risk.
5	The trust has provided a tax ID number of the trust unless the trust is a revocable
	trust and the grantor is the sole income beneficiary or all grantors and beneficiaries
	of the revocable trust are combined as 1 "person".
6	The trust has provided a copy of the trust agreement to COC, unless the trust is a
	revocable trust.

^{*--}Note: See 1-CM for EIN requirements for trusts.--*

B Tax Identification Numbers

A single tax identification number, such as a Social Security number, may not be used to pay both an individual and a trust in the same year.

C Actions of a Trustee

The personal actions of a trustee, either labor or management, cannot be considered as contributions of the trust in meeting the requirement of actively engaged in farming.

Only the income beneficiaries of a trust can provide the required, at-risk contributions of active personal labor or active personal management, or combination thereof, for the trust to be considered actively engaged in farming.

A Irrevocable Trust Example 1

Situation: EF Trust meets the requirements to be considered an irrevocable trust for payment limitation purposes. The trust, with Individuals E and F each having an interest of 50 percent, contributes a significant amount of capital to the farming operation. Each beneficiary contributes a significant amount of active personal management. All labor is hired. The land and equipment are leased. The trust's share of the profits or losses from the farming operation are commensurate with the trust's contributions to the operation and the contributions are at risk. Individual E also has another farming interest as an individual.

Determination: EF Trust is considered to be "actively engaged in farming" since the trust provides capital, and the beneficiaries contribute a significant amount of active personal management. The trust is considered to be 1 "person" for payment limitation purposes. Individual E may also be considered a separate "person" with respect to Individual E's individual farming operation.

B Irrevocable Trust Example 2

Situation: Individual G is a 100 percent income beneficiary of G Trust which meets the requirements to be considered an irrevocable trust for payment limitation purposes. G Trust contributes a significant amount of both equipment and capital to the farming operation. Individual G contributes at least 50 percent of the operation's active personal labor. G Trust leases all land and hires all management and 50 percent of the labor. Individual G also has farming interests as an individual.

Determination: G Trust is considered to be "actively engaged in farming." Individual G and G Trust are considered to be 1 "person" for payment limitation purposes because Individual G is the sole income beneficiary of the trust.

C Irrevocable Trust

Example 3

Situation: Testamentary Trust Z and Trust Y meet the requirements to be considered an irrevocable trust for payment limitation purposes. Trust Z has beneficiaries A, B, and C, and is the owner and operator of a farming operation. Trust Y has beneficiaries A, B, and C. The corpus of the Trust Y consists of stocks, bonds, notes receivables, urban real estate, and cropland that is share leased to a separate individual.

Determination: Testamentary Trust Z and Trust Y are considered to be "actively engaged in farming" under the landowner provision. However, Testamentary Trust Z and Trust Y are considered to be 1 "person" for payment limitation purposes because the same 2 or more beneficiaries have more than a 50 percent interest in 2 or more irrevocable trust.

D Irrevocable Trust Example 4

Situation: The terms of a late husband's will made certain specific bequests of cash and nonfarm property to persons other than his widow. The balance of the estate, including farmland, is distributed to a testamentary trust. The widow has the sole right to the income of the trust during her lifetime. At the time of her death, the trust is to be terminated and the property distributed to her heirs.

Determination: Since the widow has the sole right to income of the trust during her lifetime, she is considered the sole beneficiary and therefore, 1 "person" with the trust for payment limitation purposes. The trust would be considered to be "actively engaged in farming" because of the landowner provision.

Continued on the next page

\mathbf{E}

Revocable Trusts Example 1

Situation: ST Trust is a revocable trust with Individuals S and T as beneficiaries, each having an interest of 50 percent.

- Individual U is the grantor.
- ST Trust contributes a significant amount of both capital and equipment to the farming operation.
- The beneficiaries each contribute a significant amount of active personal management to the operation.
- All land is leased and all labor is hired.
- The trust's share of the profits or losses from the farming operation are commensurate with its contribution to the operation and the contributions are at risk.

Determination: ST Trust is considered to be "actively engaged in farming." ST Trust and Individual U are considered to be 1 "person" for payment limitation purposes because Individual U is the grantor of a revocable trust.

Continued on the next page

Η

Revocable Trust Example 2

Situation: BP Trust is a revocable trust with Individual B and Minor P as beneficiaries.

- Grandfather G is the grantor.
- Individual B contributes a significant amount of active personal management to the farming operation.
- The trust provides all the capital and land.
- The trust also hires a person to provide the labor required for the farming operation.
- Minor P does not provide any contribution to the farming operation.

Determination: BP Trust is considered to be "actively engaged in farming." One beneficiary provides the required contribution of active personal management and the trust provides the required contribution of capital and land. BP Trust and Grandfather G are considered to be 1 "person" for payment limitation purposes because Grandfather G is the grantor of the revocable trust.

\mathbf{A}

Forms Required for Trusts

The following forms are required for trusts:

- CCC-501A (see paragraph 201)
- CCC-501B (see paragraph 218)
- CCC-502D (see paragraph 335).

367-390 (Reserved)

Part 5 Handling Determinations

391 Overview

A Introduction

This table outlines the responsibilities of each level in the payment limitation process.

Level	Responsibility
COC	Determinations not made by the State Office
	Documenting determinations
	Distribution of payments
	End-of-year reviews
	Redelegation of authority
	Appeals
County Office	Notifying producer of COC determination
	Recording COC determination
	Posting to Payment Limitation Register
	Filing payment limitation documentation
	* * *
	End-of-year reviews
	Reports
DD	Monitoring COC determinations
	Monitoring CO actions
	Corrective action
	Errors and problems

391 Overview (Continued)

A Introduction (Continued)

Level	Responsibility
State Office	*Initial determinations of "persons" and "actively engaged in farming" for
	joint operations receiving payment with 6 or more members*
	Documenting determinations
	Providing training
	Providing assistance to all levels
	End-of-year reviews
	Accumulating reports
STC	End-of-year reviews
	Questioned determinations

B In This Part

The following sections are included in this part.

Section	Title	Page
1	COC Responsibilities	5-3
2	County Office Responsibilities	5-25
3	Reserved	
4	DD Responsibilities	5-165
5	STC Responsibilities	5-185
6	Washington Responsibilities	5-211

Section 1 COC Responsibilities

392 Overview

A Introduction

This section:

- provides instructions to COC's on how to handle their portion of the determination process
- informs COC's of the time limit for making initial determinations and what to do if the applicant has not provided enough information for a favorable finding.

B In This Section

The following paragraphs are included in this section.

Paragraph	Paragraph Title	
393	COC Determinations	5-4
394	Completing CCC-503A	5-6
395	COC Requirements to Make a Timely Determination	5-7
396	Redelegating Authority	5-9
397	Meritorious Relief	5-10

393 COC Determinations

A Introduction

COC shall make the initial review and determinations of "actively engaged in farming" and "person."

*--B Determination Deadlines

This table provides requirement deadlines for COC to make "person" and "actively engaged in farming" determinations and producer notification.

IF CCC-502 is filed for programs	THEN make
not requiring "actively engaged in farming" determination	"person" determination and notify producer within 60 calendar days of the date the applicable CCC-502 was filed
	"actively engaged in farming" determination within 60 calendar days of the later of the following:
	 the date an application or contract to participate for programs subject to "actively engaged in farming" determination is filed
	• the date a new or updated CCC-502 is filed, if applicable.
	Note: If no changes or violations have occurred, a producer is not required to file a new or updated CCC-502 in the same program year.
requiring "actively engaged in	"person" and "actively engaged in farming"
farming" determination	determinations and notify producer within
	60 calendar days of the date the applicable
	CCC-502 is filed.

__*

393 COC Determinations (Continued)

C Insufficient Information

If the file does not contain adequate information for COC to make the determinations, COC shall request additional information. This does not extend COC's 60 calendar day time limit to make the initial determinations.

Note: If the file does not contain sufficient information for a favorable determination, COC shall make the determination, based on the file as it exists, to avoid a "default determination."

D Combined Individuals or Entities

When 2 or more individuals or entities are determined to be 1 "person" for payment limitations purposes, the determination applies to all programs for which limitations are applicable.

E Distribution of Payments

For combined individuals and or entities, if the parties involved cannot agree on how to distribute the program payments, COC shall determine the distribution.

F Appeal of Determination

COC shall hear appeals by applicants of the initial COC determinations of "actively engaged in farming" and "person."

394 Completing CCC-503A

A Introduction

*--COC shall use CCC-503A to document the determinations of for payment eligibility and payment limitation purposes.

B Documenting Determinations

Record the factors that on CCC-503 A that COC used to make the "actively engaged in farming" and "person" determinations on CCC-503A. Significant contributions must be identified and recorded. Include how the cash rent tenant and substantive change rules were met, when applicable.

C Narrative of Determination

A short narrative explaining the determining factors in the COC determination shall be documented on CCC-503A, item 7.

Example: Organic Farms, Inc., provides a significant contribution of capital and equipment. The single stockholder provides a significant contribution of active personal management. The cash rent tenant provision is met through the significant contribution of equipment and significant contribution of active personal management. All contributions are commensurate and at risk.--*

D Example 1

*--

CCC-503A U.S. DEPARTMENT OF AGRICULTURE (12-14-99) Commodity Credit Corporation			1. PRODUCER'S NAME DM Farms		
COUNTY COMMITTE FARMING		HEET FOR "ACTI' RSON" DETERMIN		2. COUNTY AND STA- Lee, 3. PROGRAM YEAR 20	IA
Check the appropriate blo	ck.			20	00
	_				
Individual	X Gen	eral Partnership	Joint Venture	Corporation	Other
Limited Partnership	Esta	te	Irrevocable Trust	Revocable Trust	
5. "ACTIVELY ENGAGE	D IN FARM	IING" DETERMINA	ATION		
The following are several dif se considered "actively enga			at such type of producer m	ust contribute to the farm	ing operation in order to
The required inputs must be contributed singly or in any cosigned by a source who has contributed as a single or contributed as a	combination an interest nbined inpu	One input of capita in the farming opera t. The total contribut	 equipment or land must tion. Active personal labo tion for an individual or er the contributions must be 	not be acquired as a result and active personal maintity must be commensurated risk.	It of a loan from or nagement may be te with the claimed
A. TYPES OF PRODUC	ERS		B. NTS FOR INPUT OF IIPMENT, AND LAND	REQUIREMENTS LABOR AND N	FOR INPUT OF
ndividual:			uipment, or land bination thereof	Active personal labor and/or Active personal management	
andowner:			Land	N.	Ά
Sharecropper:			N/A	Active pers	onal labor
Joint Operation: Operation #1		Capital, equipment or land or a combination thereof (Provided by Members)		Active personal labor and/or Active personal management (Provided by Members)	
Operation #2		Capital, equipment, or land or a combination thereof (Provided by Joint Operation)		Active personal labor and/or Active personal management (Provided by Members)	
Corporation, Limited Partnership, Other similar entity:		or a com	uipment, or land bination thereof by Corporation)	Active persona Active persona (Provided by sharel owning at least	l management
īstate:		Capital, equipment, or land or a combination thereof (Provided by Estate)		Active personal labor and/or Active personal management (Provided by Heir(s) or Personal Representative)	
rrevocable and Revocable Trusts:		or a com	quipment, or land ibination thereof ded by Trust)	Active personal labor and/or Active personal management (Provided by Beneficiary(les)	
Adult Family Member:			N/A	Active personal labor and/or Active personal management	
oreign:		1000	and Canital	A a til	and lober
Persons		Land	and Capital	Active pers (Provided by Fo	
Corporations (If more than 10% foreign ownership)		Land	and Capital	Active pers (Provided by Fo	
The U.S. Department of Agriculture (USDA) vientation, and marital or family status. (N audiotape, etc.) should contact USDA's TAI	ot all prohibited ba RGET Center at (2	ses apply to all programs.) Per 02) 720-2600 (voice and TDD).	sons with disabilities who require altern	ative means for communication of pro- ite USDA, Director, Office of Civil Righ	gram information (Braille, large print

D Example 1 (Continued)

*__

_	PRODUCER'S NAME: "PERSON" DETERMINATIONS		-	
		NIV in the a	nnlicable column:	
	 wer the following questions by entering "√" in the applicable column. For joint operations C Enter a "√" if the answer applies to all members. If the answer does not apply to all members, but does apply to a majority of the members a. A "√" if or the majority of the members. b. The initials for the remaining members. 	enter:	ppricable cortains.	
_		YES	NO	N/A
Α.	Is this producer a U.S. citizen or an alien lawfully admitted into the U.S.?	Х		
В.	If this producer is a minor, have all the provisions in 1-PL, Part 4 concerning minors been met?			х
C.	If this producer's spouse has an interest in a farming operation, does either spouse have more than one interest in a farming operation earning payments?		D.W.	M.W.
D.	If this producer's spouse has an interest in another farming operation, was such interest acquired before marriage and kept totally separate and distinct?		D.W.	M.W.
E.	If equipment or land is leased, are the rates customary for the area?		·	Х
F.	If a joint operation, are the member's shares commensurate with the contributed inputs?	Х		
G.	If a cash rent tenant, have the applicable cash rent tenant provisions been met according to 1-PL Part 2?			х
H.	If an Indian tribal venture, has a certification from BIA or the Indian tribal council been provided?			х
I.	If a corporation, does one stockholder, including shares owned by a spouse or minor children, own more than 50% in the corporation?			Х
J.	If a corporation, do the same 2 or more stockholders own more than 50% in 2 or more corporations?			Х
K.	If an estate, would an heir have been combined with the deceased individual?			Х
L.	If an estate, has the estate been in existence for 2 years?			Х
М.	If a trust, does the trust provide for modification or interest by the grantor, or if established after January 1, 1987, provide for transfer to the remainder beneficiary in less than 20 years?	_		х
N.	If an irrevocable trust or revocable trust, is there a sole beneficiary?		, <u>,</u> ,,	Х
O.	If an irrevocable trust, or revocable trust, do the same 1 or more beneficiaries hold more than 50% in 2 or more irrevocable trusts or revocable trusts?	_	:	x
P.	If a revocable trust, does the grantor have any other farming interest(s)?			X
Q. 	If a State, political subdivision, or an agency thereof, does the combined State producer have any other farming interest (such as a beneficiary of a trust)?			Х
R.	If there is an increase in "persons," have 1 or more changes according to 1-PL, Part 2 been met?			х
7.	"ACTIVELY ENGAGED IN FARMING" AND "PERSON" DETERMINATIONS			
A.	Based on the information provided, is this producer considered to be actively engaged in farm.	ing?	Yes Van V	No
В.	For joint operations ONLY, is each member considered to be actively engaged in farming?		Yes X	No
C.	Provide a short narrative explaining the determining factors. For joint operations ONLY, indiffer each member.	cate the detern	nination and determin	ning factors
	D. Williams and M. Williams each provide a significant contribu	ition of a	ctive personal	labor
	and active personal management. DM Farms provides a significan	nt contrib	ution of capit	al
	and owned equipment. All contributions are commensurate with t	he claime	d shares.	
D.	Based on the information provided, the following are considered 2 D. Williams	"person(s)" f	or payment limitati	on purposes.
	M. Williams		·	
SIG	NATURE OF COMMITTEE MEMBER		DATE	
101	Peter Donnellson		04-29-XX	

E Example 2

*__

CCC-503A U.S. DEPARTMENT OF AGRICULTURE (12-14-99) Commodity Credit Corporation COUNTY COMMITTEE WORKSHEET FOR "ACTIVELY ENGAGED IN FARMING" AND "PERSON" DETERMINATIONS			1. PRODUCER'S NAME Boone Fa	rms Inc.	
			COUNTY AND STATE Warre	2. COUNTY AND STATE Warren, IA	
				3. PROGRAM YEAR 20	00
1. Check the appropr	iate block.				
Individual		General Partnership	Joint Venture	X Corporation	Other
Limited Partne	ership	Estate	Irrevocable Trust	Revocable Trust	
5. "ACTIVELY EN	GAGED IN F	ARMING" DETERMINA	TION		
The following are sevoe considered "activel	eral different y engaged in	types of producers and what farming."	at such type of producer	must contribute to the farmi	ng operation in order to
contributed singly or it cosigned by a source to contributed as a single	in any combin who has an in e or combined r losses from t	nation. One input of capital terest in the farming operatingut. The total contribution farming operation and	I, equipment or land mu- tion. Active personal lab- tion for an individual or the the contributions must be B.	C	of a loan from or agement may be e with the claimed
TYPES OF PE			ITS FOR INPUT OF IPMENT, AND LAND	REQUIREMENTS FO AND MANA	
Individual:	vidual: Capital, equipment, or land or a combination thereof		Active persona Active persona		
.andowner:			Land	N/	Α
Sharecropper:			N/A	Active pers	onal labor
Joint Operation: Operation #1		or a comb	uipment or land bination thereof d by Members)	Active persona Active persona (Provided b	management
Operation #2		or a comi	uipment, or land bination thereof y Joint Operation)	Active persona Active persona (Provided b	management
Corporation, Limited Partnership, Other similar entity:		or a com	uipment, or land bination thereof by Corporation)	Active persona Active persona (Provided by sharel owning at least	management
Estate:		or a com	uipment, or land bination thereof ed by Estate)	Active persona Active persona (Provided by He Represe	management r(s) or Personal
rrevocable and Revoca Trusts:	ble	or a com	uipment, or land bination thereof led by Trust)	Active persona Active persona (Provided by B	management
Adult Family Member:			N/A	Active persona Active persona	l labor and/or management
oreign:			and Canital	A -42	and leber
Persons		Land	and Capital	Active pers (Provided by Fo	
Corporations (If more than 10% foreign ownership)			Land and Capital Active perso (Provided by For		eign Individual)
	710041	discrimination in all its engagems and ac-	livities on the basis of race, color, par	tional origin, gender, religion, age, disabili	y, political beliefs, sexual am information (Braille, large print, a, Room 326-W, Whitten Building,

E Example 2 (Continued)

*__

3.	"PERSON" DETERMINATIONS					
Ans	were the following questions by entering " $$ " in the applicable column. For joint operations 0. 1. Enter a " $$ " if the answer applies to all members.	ONLY, in the a	pplicable column:			
	 Enter a "V" if the answer applies to all members. If the answer does not apply to all members, but does apply to a majority of the members. 	s enter:				
	 a. A "√" for the majority of the members. b. The initials for the remaining members. 					
	b. The initials for the remaining members.	YES	NO	N/A		
۹.	Is this producer a U.S. citizen or an alien lawfully admitted into the U.S.?	X	110	- NA		
3.	If this producer is a minor, have all the provisions in 1-PL, Part 4 concerning minors been met?			х		
C.	If this producer's spouse has an interest in a farming operation, does either spouse have more than one interest in a farming operation earning payments?			х		
D.	If this producer's spouse has an interest in another farming operation, was such interest acquired before marriage and kept totally separate and distinct?			х		
Ε.	If equipment or land is leased, are the rates customary for the area?	Х				
F.	If a joint operation, are the member's shares commensurate with the contributed inputs?			Х		
3.	If a cash rent tenant, have the applicable cash rent tenant provisions been met according to 1-PL Part 2 ?	Х				
H.	If an Indian tribal venture, has a certification from BIA or the Indian tribal council been provided?			Х		
Ι .	If a corporation, does one stockholder, including shares owned by a spouse or minor children, own more than 50% in the corporation?		Х			
J.	If a corporation, do the same 2 or more stockholders own more than 50% in 2 or more corporations?		Х			
K.	If an estate, would an heir have been combined with the deceased individual?			Х		
L.	If an estate, has the estate been in existence for 2 years?			Х		
M.	If a trust, does the trust provide for modification or interest by the grantor, or if established after January 1, 1987, provide for transfer to the remainder beneficiary in less than 20 years?			х		
N.	If an irrevocable trust or revocable trust, is there a sole beneficiary?			X		
Ο.	If an irrevocable trust, or revocable trust, do the same 1 or more beneficiaries hold more than 50% in 2 or more irrevocable trusts or revocable trusts?			х		
Ρ.	If a revocable trust, does the grantor have any other farming interest(s)?			Х		
Q.	If a State, political subdivision, or an agency thereof, does the combined State producer have any other farming interest (such as a beneficiary of a trust)?			х		
R.	If there is an increase in "persons," have 1 or more changes according to 1-PL, Part 2 been met?			Х		
<i>(</i> .	"ACTIVELY ENGAGED IN FARMING" AND "PERSON" DETERMINATIONS	S				
4.	Based on the information provided, is this producer considered to be actively engaged in farm	ning?	Yes X	No		
В.	For joint operations ONLY, is each member considered to be actively engaged in farming?		Yes	No 🗌		
C.	Provide a short narrative explaining the determining factors. For joint operations ONLY, ind	icate the deterr	nination and determ	ining factors		
	for each member.					
	Boone Farms, Inc. provides a significant contribution of capit	al, leased	equipment, an	nd land.		
	Two stockholders, collectively owning 60 percent, provide a significant statement of the stockholders and statement of the stockholders are stockholders.					
	personal management. All contributions of Boone Farms, Inc. a.					
D.	Based on the information provided, the following are considered 1 "person(s)" for payment limitation purposes.					
	Boone Farms, Inc.		* •	- •		
SIG	NATURE OF COMMITTEE MEMBER		DATE			
/s/	Daniel Franklin		04/29/XX			

395 COC Requirements to Make a Timely Determination

A Introduction

COC shall make the initial determinations of "actively engaged in farming" and "persons" within the deadlines established according to paragraph 393.

Note: See paragraph 425 for required State Office determination.

B Definition

A <u>default determination</u> assumes all individuals or entities are "actively engaged in farming" and the "person" determination is the determination sought by the applicant.

C Rule

If COC does not make the initial determinations within the 60 calendar day time limit, the applicant shall receive a "default determination." COC must still make determinations of "actively engaged in farming" and "person." If the correct determination is different:

- FSA will honor the "default determination" for the current year if the farm operation plan is followed exactly
- the proper determination will apply if the farm operation plan is not followed exactly
- the proper determination will apply the following year if the operation is exactly the same.

Note: See paragraph 652 for end-of-year review requirements for default determinations.

395 COC Requirements to Make a Timely Determination (Continued)

D Number of "Persons"

If an applicant receives a "default determination", the number of "persons" will not exceed the number listed on this table.

Type of				
CCC-502	"Person" Determination			
CCC-502A	The individual will be 1 "person" separate and distinct from any other individual or entity.			
	Note: If the individual is a member of a joint operation, the			
	individual's interest in the joint operation and the individual's interest supported by this CCC-502A will be 1 "person".			
CCC-502B	*Each member of the joint venture or general partnership will be			
	1 "person" separate and distinct from any other individual or entity.			
CCC-502C	The entity will be 1 "person" separate and distinct from any other			
	individual or entity.			
CCC-502D	The entity will be 1 "person" separate and distinct from any other			
	individual or entity.			
CCC-502EZ	The individual will be 1 "person" same as for CCC-502A.			

E Notification to Producer

See paragraphs 466 and 467 for notification requirements of both the default and correct determination letters to the producer.

396 Redelegating Authority

A Introduction

COC may redelegate their authority to CED to make "actively engaged in farming" and "person" determinations in certain circumstances.

B Circumstances for Redelegation

COC's authority to make "actively engaged in farming" and "person" determinations may be redelegated to CED when the cases delegated are of a routine nature.

--Note: Record all COC determinations in COC minutes including those determinations made by CED for COC.--

C Spot-Checking Redelegated Determinations

Periodically, COC's and DD's shall review a sufficient number of redelegated cases to ensure that proper determinations are being made.

397 Meritorious Relief

A Misaction or Misinformation

--See 7-CP for cases involving misaction or misinformation.--

398 Incorrect Determinations

A Corrective Action

Use this table if a determination is found to be in error by any reviewing authority.

IF a determination is found to			
be in error	THEN		
within 60 calendar days of the date the producer filed CCC-502	 the producer shall be immediately notified of the corrected determination and advised of the right to appeal according to 1-APP 		
	the corrected determination shall be applicable for the current year, unless COC determines and DD concurs that both of the following apply:		
	 the error was not so great that the producer should have noticed it 		
	the producer, relying on the erroneous written determination and acting in good faith:		
	 materially changed plans because of the erroneous determination 		
	 was not notified in time to comply with the correct determination without suffering a loss. 		

398 Incorrect Determinations (Continued)

A Corrective Action (Continued)

IF a determination is found to			
be in error	THEN		
but not within 60 calendar days of the date the producer filed CCC-502	• the initial determination shall be considered a default determination according to paragraph 395 for the current year and any previous year to which CCC-502 is applicable		
	Exception: The correct determination shall apply for the current year if both of the following apply: • the incorrect determination was made in a previous year and considered to be in effect for subsequent years		
	•*the error was discovered and the producer was notified before either a payment was issued or* the status date had passed for the current year.		
	the producer shall be notified of the correct determination according to paragraph 467.		

399-410 (Reserved)

Section 2 County Office Responsibilities

411 Overview

\mathbf{A}

Introduction

This section provides instruction on County Office responsibilities for:

- maintaining the Payment Limitation Review Register
- printing the Payment Limitation Review Register
- notifying producers of payment eligibility and limitation determinations.

В

In This Section

The following subsections are included in this section.

Subsection	Title	Page
1	Multiple State and County Producers	5-26
2	State Office Determinations	5-41
3	Payment Limitation Review Register	5-55
4	Reports	5-75
5	Notifying Producers of Determinations	5-91
6	Filing	5-121

412 Overview

A Introduction

When a producer has interest in 2 or more States or 2 or more counties within a State, a control county must be selected.

This subsection covers the responsibilities and interactions of States and counties involved with multiple State and county producers.

B In This Subsection

The following paragraphs are included in this subsection.

Paragraph	Title	Page
413	Responsibilities of County Office Receiving CCC-502	5-27
414	Control County Responsibilities	5-28
415	Interaction Between Counties	5-29
416	Producers With Multiple State Interests	5-31
417-421	WithdrawnAmend. 25	
422, 423	Reserved	

A

Overview

This paragraph explains the basic responsibilities of a County Office that receives CCC-502 from a multiple county producer.

B Responsibilities

Counties receiving CCC-502 for a multiple county producer shall follow this table.

Step	Action		
Immediately photocopy all forms and supporting documentation submitted.			
2	2 Prepare a letter advising other County Offices involved of:		
	the filing datewhich county is the control county.		
3	Mail the letter with a set of the photocopied documents to each County Office where the producer has a farming interest.		

C Determination Deadline

COC must make * * * determinations and notify the producer within 60 calendar days after the producer files CCC-502. The 60 calendar day period begins on the date CCC-502 is filed, regardless of whether or not the office receiving the filing is the control county.

 \mathbf{A}

Responsibilities This table contains a list of responsibilities of control counties in different

situations.

IF the multiple county producer is involved in	THEN the control County Office shall
only 1 farming operation	 make "person" determinations monitor "permitted entity" designations make "actively engaged in farming" determinations.
multiple farming operations and all operations are in the control county	 make all "person" determinations monitor "permitted entity" designations make all "actively engaged in farming" determinations.
multiple farming operations and all farming operations are not in the control county	 make all "person" determinations monitor all "permitted entity" designations make "actively engaged" in farming determinations for the farming operations located in the control county.
	Note: The control county is not responsible for making the "actively engaged" determination for a farming operation located entirely in another county.

B
Designated
Control County
Offices

The following table provides the designated control County Offices for the listed multiple State producers.

Entity	ID Number	Control County
AlcoaNW Alloys	25-031782025-1233642	*Warwick County FSA Office 1122 So. 8th St. Boonville, IN 47601 812-897-2840*
Church of Jesus Christ of Latter Day Saints	87-038475787-027443388-0158527	Benton County FSA Office 620 8th St. Prosser, WA 99350 509-786-2313
Connecticut General	06-0303370	Boone County FSA Office 1206 Business Loop 70 West
Connecticut General Life Insurance Co.		Suite B
Conn Gen Life Insurance		Columbia, MO 65205 314-443-8701
Conn General Life Insurance, Inc.		
Ct Gen Life Insurance		
Conn Gen Life Insurance, Company		
Connecticut Genrl Life, Insurance		
Connecticut General Life, Inc.		
Conn General		
C Gen Life		
Conn Gen. Life		

Continued on the next page

B
Designated
Control County
Offices
(Continued)

Entity	ID Number	Control County
 C Gen c/o D FM MGR Tippett Land & Mort Co. CIGNA CIGNA Life Insurance, Co. CIGNA Farms c/o Larry Bishop CIGNA Capital Advisors, Inc. CIGNA c/o Duff Farm Management CIGNA Invst, Inc. CIGNA Investments, Inc. 	06-0303370	Boone County FSA Office 1206 Business Loop 70 West Suite B Columbia, MO 65205 314-443-8701
AETNA Life Insurance 1st Interstate Bank Owned by First Interstate Bancorp	ID Number Varies	Morrow County FSA Office 430 Heppner-Lexington Hwy. P.O. Box 786 Heppner, OR 97836-0786 503-676-9011
 John Hancock Mutual Life Insurance Company John Hancock Insurance Company Hancock Mutual Life Insurance 	04-141466004-2482364	Lee County FSA Office P.O. Box 157 Amboy, IL 61310-0157 815-857-3621

Continued on the next page

B
Designated
Control County
Offices
(Continued)

Entity	ID Number	Control County
 Metropolitan Life Insurance Company Farmer's National Company 	13-558182947-0157270	Sarpy County FSA Office P.O. Box 280850 Papillion, NE 68128-0850 402-339-8644
Norwest Bank	ID number varies	*Wright County FSA Office 306 A Brighton Ave. Buffalo, MN 55313-2303 612-682-1982*
 The Equitable Life Assurance Society of America Equitable Agri-Business, Inc. 	13-557065158-1571529	St. Louis County FSA Office Suite 212 1215 Fern Ridge Parkway St. Louis, MO 63141-4401 314-453-9555
Travelers InsuranceCircle T FarmsProspect Co.	06-080741806-056609051-0099394	Adams County FSA Office 114 East Main Ritzville, WA 99169-1481 509-659-1761

·		

415 Interaction Between Counties

A Overview

Counties with multiple county producers shall remain in close contact. This paragraph provides the interaction that must take place between counties.

B Control County Responsibilities

The control county shall:

• notify the producer of the determination within 60 calendar days of the producer filing date

Note: The control county shall not delay notification to the producer to obtain the concurrence of other COC's.

- notify COC's involved with the multiple county producer of the determinations
- •*--upon receipt of concurrence from other COC's, update eligibility flags according to 3-PL.--*

C Other County Responsibilities, Initial Determination

COC's in noncontrol counties receiving notification of an initial determination by the control county COC for a multiple county producer shall respond according to this table.

IF COC's in noncontrol counties	THEN the noncontrol county shall
agree with the determination	notify the control county of the concurrence in writing. * * *
do not agree with the determination made by the control county	immediately contact the control county to resolve the differences
	• involve DD's and State Offices if needed to resolve the differences
	• notify the control county of concurrence in writing * * * when the differences have been resolved.

Note: If the original determination is changed for any reason, the control county shall immediately repeat the procedures in this paragraph.

415 Interaction Between Counties (Continued)

D Other County Responsibilities, Updated Determination

COC's in noncontrol counties receiving notification of an updated determination by the control county COC for a multiple county producer shall take the following action.

IF COC's in noncontrol	
counties	THEN that county
agree with the determination that is being updated	is not required to respond when the letter sent by the control county indicates that an agreeing response is not needed. * * *
do not agree with the	shall follow the instructions in subparagraph C when a
updated determination	noncontrol county does not agree.

416 Producers With Multiple State Interests

A COC Determinations for Multiple State Producers

Procedure applicable to multicounty producers shall also be followed for multiple State *--producers. Counties should communicate directly and provide copies of such notifications and determinations to the State Offices for concurrence.--*

417-421 (Withdrawn--Amend. 25)

422, 423 (Reserved)

Subsection 2 State Office Determinations

424 Overview

\mathbf{A}

Introduction

This subsection provides instructions to County Offices for determinations that are required to be made by State Office representatives.

* * *

A Rule on Required State Office Determinations

--[7 CFR 1400.2] State Office review and determination are:--

- required for initial "person" and "actively engaged in farming" determinations for joint operations with 6 or more members
- not required when both of the following apply:
 - the State Office made "person" and "actively engaged in farming" determinations for the joint operation in a previous year
 - •*--the producer certifies minor changes in the farming operation and COC determines that the changes will not affect the "person" or "actively--* engaged in farming" determinations previously made by the State.

Notes: State Offices are not required to make initial determinations for Indians receiving payment through affiliation with BIA or on lands owned by or held in trust for an Indian tribal venture.

Complex cases must be reviewed by STC.

COC's shall not make or recommend a determination.

В

Related Farming Operations

If State Office is required to make "person" and "actively engaged in farming" determinations for a producer and the producer is also involved in another farming operation as an individual or member of a joint operation or entity:

• CCC-502's for the other farming operations are not required to be sent to the State Office for determination

Exception:

If there is reason to believe the additional CCC-502's would change the determination, the State Office may require CCC-502's for the other farming operations.

- the applicable control COC for the other farming operations shall:
 - make the "actively engaged in farming" and "person" determinations for that farming operation according to paragraph 414
 - notify the producer.

* * *

C Sending File to State Office

If a State Office determination is required according to this paragraph, County Offices shall send, by fastest means possible, new or updated CCC-502's with supporting documentation to State Office no later than 3 workdays following the day the forms were received in the County Office.

Supporting documentation shall include:

•*--a copy of the production flexibility contract or summary of shares--*

claimed by the producer

• a copy of CCC-502's or summary of the producer's shares for other farming operations in which the producer has an interest as an individual or member of a joint operation or entity as required by the State Office.

Supporting documentation may also include:

- copy of cash or share leases
- legal documentation concerning:
 - land ownership
 - corporations
 - trusts
 - partnerships
- additional documentation as required by the State Office.

D Notifying Producers of This Requirement

County Offices shall notify applicable producers by letter:

- that CCC-502 and supporting documentation, if applicable, has been sent to the State Office according to the requirement that State Offices make initial
- *--determinations of "persons" and "actively engaged in farming" for joint operations with 6 or more members--*
- that notification of determinations of "persons" and "actively engaged in farming" will be sent from the State Office.

 \mathbf{E}

Determination Deadlines

This table provides deadlines for the State Office to make "person" and "actively engaged in farming" determinations and producer notification.

IF CCC-502 is filed for programs	THEN make	
not requiring an "actively engaged in farming" determination	a "person" determination, and notify the producer within 60 calendar days of the date the applicable CCC-502 was filed.	
	Note: An "actively engaged in farming" determination is not required until benefits are requested for a program requiring an "actively engaged in farming" determination.	
not requiring an "actively engaged in farming" determination, but benefits are later requested for a program requiring an "actively engaged in farming" determination	a "person" determination, and notify the producer within 60 calendar days of the date the applicable CCC-502 was filed	
	an "actively engaged in farming" determination within 60 calendar days of the later of the following:	
	the date the application or contract to participate for the program subject to an "actively engaged in farming" determination is filed	
	• the date a new or updated CCC-502 is filed, if applicable.	
	Note: If no changes have occurred, the producer is not required to file a new or updated CCC-502 * * *.	
requiring an "actively engaged in farming" determination	"person" and "actively engaged in farming" determinations, and notify the producer within 60 calendar days of the date the applicable CCC-502 is filed.	

F Default Determinations

If the State Office does not make the initial determinations within the 60 calendar day time limit, the applicant shall receive a default determination according to paragraph 395.

426, 427 (Withdrawn--Amend. 40)

428-432 (Reserved)

Subsection 3 Payment Limitation Review Register

433 Overview

A Introduction

This subsection covers the use of the Payment Limitation Review Register.

B In This Subsection

The following paragraphs are included in this subsection.

Paragraph	Title	Page
434	Annual File Edit of Payment Limitation Review Register	5-56
435	Accessing Automated Payment Limitation Review Register	5-57
436	Payment Limitation Review Register Field Codes	5-58.6
437	Recording First Time Determinations	5-61
438	Revising Payment Limitation Review Register for a New CCC-502 That Replaces Previous CCC-502	5-63
439	WithdrawnAmend. 33	

A

Introduction

- *--The Payment Limitation Review Register:
- is subject to an annual file edit

Note: If a producer filed CCC-502 in a previous year, the annual file edit will create a new current year register for the producer. All fields in the register will be blank except the "Date Last Year 502" field, which will receive information from the previous year "Date Current 502" field.

• shall be maintained for the current and prior year.

B Start-of-Day Additions and Deletions

To add a producer to the Payment Limitation Review Register, the user must wait for the next start-of-day operation after the producer becomes an active producer in the name and address file.

If a producer is not considered an active producer in the name and address file, the user will not be able to access the Payment Limitation Review Register for that producer. A producer made inactive in the applicable year's name and address file will be deleted from the Payment Limitation Review Register during the next start-of-day operation.--*

C If File Becomes Unlinked

Subsidiary rollover will not unlink the A.MA.R?M file. If the A.MA.R?M file becomes unlinked for any reason, complete the steps in this table to link the file to the definition **before** accessing the Payment Limitation Review Register.

Step	Action
1	On Menu FAX250, ENTER "1", "Office Automation Functions".
2	*On Menu OAA010, ENTER "7", "Query/36"*
3	On the Use Query/36 Screen, ENTER "5", "Create, Link, Unlink or type data into a file".
4	On the Work With Disk Files Screen, ENTER:
	 "8" to link "A.MA.R?M" as the file name. Replace the question mark with the last digit of the applicable year to process. *Example: ENTER "A.MA.R2M" if the 2002 Payment Limitation Review Register*
	data is needed.
5	On the Link a Disk File and a Definition Screen, ENTER:
	"IDDEF01" for data dictionary name
	• "AMAR?M" for file definition name. Replace the question mark with the last digit of the applicable year to process.

D Action Required Before File Edit

Before installation of software that performs the annual file edit, print the Payment Limitation Review Register according to paragraph 450.

Note: Manually update entries on the Payment Limitation Review Register, as required, for the applicable program year.

A

Introduction

This paragraph explains how to access the year-specific Payment Limitation Review Register.

B Accessing Payment Limitation Review Register

Access the applicable year's Payment Limitation Review Register according to this table.

Step	Action
1	On Menu FAX250, ENTER "4", "Application Processing".
2	On Screen FAX09002, enter applicable county.
3	On Menu FAX07001, ENTER "9", "Common Provisions".
4	On Menu MA0000, ENTER "4", "Subsidiary File".
5	On Menu MAD000, ENTER "7", "Entity File and Payment Limitation Register".
6	On Menu MAB440B, ENTER "3", "Payment Limitation Review Register".
7	On Menu MAB44N, ENTER "1", "Update Pay Limit Review Register".
8	On Menu MAB12101, enter, as applicable:
	"1" for current year"2" for prior year
9	On Menu MAB12701, enter, as applicable: the full ID number to select the producer to update if the full ID number is unknown, the last 4 digits of ID or last name.
	Note: This will display the Payment Limit Review Register Screen. See paragraphs 437 and 438 for instructions for updating the Payment Limitation Review Register.

435 Accessing Automated Payment Limitation Review Register (Continued)

C Payment Limit Review Register Selection Screen This is an example of Screen MAB12701.

ayment Limit Review Register Screen Version: AB75 04/01/97	
Please enter the full ID to select the producer	*
to update.	*
TE the full ID is unlessed setting the last form divide	*
If the full ID is unknown, enter the last four digits	OI *
the ID or last name (partial last name accepted).	*
	^ +
	· •
	*
Last Four of ID	*
Hast roul of 1D	*
ID Number Type	*
ID Number Type _ Last Name	*
Edde Name	*
	*
	*
	*
	*
	*
md7=End Enter-	Continue *
	*

435 Accessing Automated Payment Limitation Review Register (Continued)

D Payment Limit Review Register Update Screen

*--This is an example of Screen MAB12703.

Common Provisions 089-SHASTA COUNTY FSA UPDATE MAB12703 Payment Limit Review Register Screen Version: AB75 03/26/1997 08:33 Term AE

ID Number 999999999 Type S Name JAMES COUP Entity Type 01

MM / DD / CCYY

 Date 502 Received
 00 / 00 / 0000

 Date COC Action
 00 / 00 / 0000

 Date DD Review
 00 / 00 / 0000

 Date Submit STC
 00 / 00 / 0000

 Date Notified
 00 / 00 / 0000

Code Letter

E Validation Procedure

A producer must be considered an "active producer" to be placed on the payment limitation review register. See 2-PL, Exhibit 2 for a definition of "active producer".--*

 \mathbf{A}

Introduction

There are fields that must be completed on the Payment Limitation Review Register. This paragraph defines the codes that are used for the fields.

B Codes Defined

This table lists the field codes and their definitions.

Note: Codes are listed in the order in which they are displayed on the screen.

Code	Definition
Id Number	This is the 9-digit ID number with no spaces.
Туре	This is the ID type used in the name and address file. The types are:
	"S" for Social Security number"E" for employer ID number"I" for IRS number.
Name	This is the producer's name.
Entity Type	This is the entity type according to this handbook.
Date 502 Received	This is the date the County Office receives a signed, *completed CCC-502 for the current year.
Date COC Action	This is the date COC makes the applicable determination*

B Codes Defined (Continued)

Code	Definition	
Date DD Review	This is the date DD reviews a determination.	
Date Submit STC	This is the date a file was submitted to STC.	
Date Notified	This is the date the producer is notified of COC's determination.	
Code Letter	This is intended for the notification letter code assigned to a shell document that is used to notify the producer of COC's determination. County Offices are responsible for developing their own shell document and assigning code number. Code numbers are not required to be year specific.	
	Examples: The code "00" could not generate a letter to be sent to an individual or entity.	
	"01" could send a letter to an individual."02" could send a letter to an entity.	

C General Policies for Completing Fields

When entering data in the fields of the Payment Limitation Review Register, enter all dates in month, day, and year order.

--Example: March 19, 2003, is entered as "031903".--

 \mathbf{A}

Introduction

This paragraph describes the process to follow when a producer is added to the payment limitation register for the first time.

B Recording First Time Determinations

Take the following action when a producer submits CCC-502 for the first time.

Step	Action
1	Access Payment Limit Review Register Screen MAB12701 according to subparagraph 435 B.
2	Follow instructions on Screen MAB12701 for selecting the producer to add or update.
3	 If ID selected is an active producer in the name and address file, Screen MAB12702 will be displayed. Screen MAB12702 will show a record containing either of the following. Dates greater than zero. This producer has filed CCC-502 previously. PRESS "Cmd7" to end process or see paragraph 438 to revise the record. Dates equal to zero. The Payment Limitation Review Register has not been done for this producer. Go to step 4. Note: If ID selected is not found to be an active producer in the name and address file, the user must wait until the next start-of-day after the producer has been added to the name and address file to use the Payment Limitation Review Register for that producer.
* * *	* * *

437 Recording First Time Determinations (Continued)

B Recording First Time

Determinations

(Continued)

*__

Step	Action					
4	In the "Date 502 Received" field, enter the date the producer files the new CCC-502 for the current year.					
	Note: If COC has:					
	 made determinations, go to step 5 not made actively engaged and person determinations, go to step 9. 					
5	In the "Date COC Action" field, enter the date COC made its determination on CCC-502, and go to step 6.					
6	Leave the "Date DD Review" and "Date Submit STC" fields blank.					
	Note: If a review of this application is made at a later date by DD or STC, the date of the review should be entered at that time.					
7	In the "Date Notified" field, enter the date the County Office mailed the letter notifying the producer of COC's determination.					
8	In the "Code Letter" field, enter the type of letter the producer is to receive.					
	Examples: • "01" for an individual. • "02" for an entity.					
	Note: The County Office must have a shell document or query in place to use the "Code Letter" field.					
9	If user wants to:					
	 record the new record, PRESS "Enter" enter the next entity, PRESS "Cmd2" to return to the selection screen end the process, PRESS "Cmd7". 					

-->

438 Revising Payment Limitation Review Register for a New CCC-502 That Replaces Previous CCC-502

A Introduction

Apply the procedure in this paragraph if the producer replaces previous CCC-502 with a new CCC-502.

B
Payment
Limitation
Review Register
for Replaced
CCC-502

Take the following action for completing the Payment Limitation Review Register if a producer submitted CCC-502 in the previous year, but because of major changes in his or her farming operation or other reasons, he or she was required to submit a new CCC-502 for the current crop year.

Step	Action
1	Access Payment Limit Review Register Screen MAB12701 according to subparagraph 435 B.
2	Follow instructions on Screen MAB12701 for selecting the producer to add or update.
3	If ID number selected is found to be an active producer in the name and address file, Screen MAB12702 will be displayed. Screen MAB12702 will show a record containing either of the *following in the "Date 502 Received" field* • Date greater than zero. This producer filed a CCC-502 previously. Go to step 4.
	• Date equal to zero. The producer was not an active producer in this county in the prior year. PRESS "Cmd7" to end process. See subparagraph 437 B to add the producer to the Payment Limitation Review Register.

438 Revising Payment Limitation Review Register for a New CCC-502 That Replaces Previous CCC-502 (Continued)

B
Payment
Limitation
Review Register
for Replaced
CCC-502
(Continued)

Step	Action
4	*In the "Date 502 Received" field, enter the date the producer* signs the new CCC-502 for the current year.
	Decide whether determinations have been made:
	if yes, go to step 5if no, go to step 9.
5	In the "Date COC Action" field, enter the date COC made its determination for this application.
6	Delete any entries in the following fields:
	 "Date DD Review" "Date Submit STC".
	Note: If a review is made at a later date by DD or STC, the date of the review should be entered at that time.

438 Revising Payment Limitation Review Register for a New CCC-502 That Replaces Previous CCC-502 (Continued)

B
Payment
Limitation
Review Register
for Replaced
CCC-502
(Continued)

Step	Action				
7	In the "Date Notified" field, enter the date the County Office mailed the letter notifying producer of COC's decision.				
8	In the "Code Letter" field, enter the type of letter producer is to receive.				
	Examples: • "01" for an individual. • "02" for an entity.				
* * *	* * *				
9	If user wants to:				
	• record the new record, PRESS "Enter"				
	• enter the next entity, PRESS "Cmd2" to return to the selection screen				
	• end the process, PRESS "Cmd7".				

439 (Withdrawn--Amend. 33)

440-447 (Reserved)

·		

Subsection 4 Reports

448 Overview

A

Introduction

--This subsection provides instructions for printing 2 reports that use information obtained from the Payment Limitation Review Register.--

B In This Subsection

The following paragraphs are included in this subsection.

Paragraph	Title	Page
449	Pending COC Payment Limitation Review Report	5-76
450	Printing Payment Limitation Review Register	5-78

A

Introduction

A pending COC Payment Limitation Review Report can be printed, as needed, before COC meetings. The report should be used to ensure that determinations are made in a timely manner, thereby avoiding default determinations.

B Printing Instructions

Print the COC Payment Limitation Review Report according to this table.

Step	Action			
1	Access Menu MAB44N according to subparagraph 435 B.			
2	ENTER "2", "Print COC Review Report".			
3	On Screen MAB12101, ENTER:			
	*"1" for current year"2" for prior year****			
4	On Screen MAB44N02, enter the printer ID.			
5	The report will print on 8 1/2- by 11-inch paper.			

Pending COC Payment Limitation Review Report (Continued)

 \mathbf{C}

Report Contents

--The report will print a list of producers who have an entry in the "Date 502 Received" field and no entry in the "Date COC Action" field.--

* * *

D Example

*--This is an example of the Pending COC Payment Limitation Review Report.

04/13/97 PENDING COC PAYMENT LIMITATION REVIEW REPORT

NAME DATE 502 RECEIVED DATE COC ACTION

TED ABRAMS 03/08/1997

BONNIE GOEDEL 03/12/1997 03/27/1997

* * *

--^¾

\mathbf{A}

Introduction

The Payment Limitation Review Register can be printed as needed. A list of all producers with an entry in the "Date 502 Received" field for the current year will be printed.

B Printing Instructions

Print the Payment Limitation Review Register according to this table.

Step	Action			
1	Access Menu MAB44N according to subparagraph 435 B.			
2	ENTER "3", "Print Pay Limit Review Register".			
3	On Screen MAB12101, ENTER:			
	*"1" for current year"2" for prior year****			
4	On Screen MAB44N03, enter the printer ID.			
5	The report will print on 8 1/2- by 11-inch paper.			

 \mathbf{C}

Example

This is an example of a printout of the Payment Limitation Review Register.

*_.

04/13/97 PAYMENT LIMITATION REVIEW REGISTER

NAME DATE 502 DATE COC DATE DD DATE TO

RECEIVED ACTION REVIEW STC

TED ABRAMS 03/08/1997

BONNIE GOEDEL 03/12/1997 3/27/1997 04/02/1997

--*

Note: Producers with no entry in the "Date Last Year 502" column have filed new CCC-502's for the current year.

451-461 (Reserved)

·		

Subsection 5 Notifying Producers of Determinations

462 Overview

A Introduction

This subsection provides instructions for notifying producers of payment eligibility and limitation determinations.

B In This Subsection

The following paragraphs are included in this subsection.

Paragraph	Title	Page
463	Notifying Producers of Determinations	5-92
464	"Persons" and "Actively Engaged in Farming" Determinations	5-93
465	Reduced Payments Determinations	5-94
466	Default Determinations	5-95
467	Proper Determinations	5-96
468	Notification Letters	5-98

5-17-07 **Page 5-91**

463 Notifying Producers of Determinations

A Introduction

County Offices shall notify producers of COC's payment limitation determinations as soon as possible after the determinations are made.

B Rule

County Offices shall notify producers of COC's determinations not later than 60 calendar days after the date the applicable CCC-502 was filed.

Note: A producer notification letter is only needed for updates to an existing CCC-502, if the previous determinations have changed.

C Types of Notifications

County Offices shall mail the following types of letters to producers:

- notification of reduced payments
- notification of default determinations
- notification of proper determination after default determination
- •*--notification of COC determination for payment eligibility and payment limitation purposes--*
- notification to foreign persons determined ineligible for benefits
- notification of COC approval of payment to an entity with more than 10 percent foreign ownership.

--464 Payment Eligibility and Payment Limitation Determinations--

A Notification Requirements

Notification letters informing participants of COC's determination shall include the following:

- the "actively engaged in farming" determination
- the "person" determination
- •*--if applicable, determinations for cash rent tenant and AGI compliance--*
- the statement, "This determination is based on the facts as submitted. You are responsible for promptly notifying the County Office of any change that would affect these determinations. Any unrevealed circumstances could require the application of a more restrictive rule."
- notification to commodity program and CRP contract participants that determinations will remain in effect for the current and later years unless a change occurs that would affect the determinations
- a statement that the determinations may be appealed within 30 calendar days of notification, if the determination is adverse.

465 Reduced Payment Determinations

A Reduced Payment Notifications

County Offices shall notify each entity for which the payment will be reduced because of the "permitted entity rule" within 75 calendar days after the final signup date. This notification will be to each entity and individual with a direct or indirect interest in the entity receiving a payment.

Note: Members of the entity are allowed to adjust among themselves the proceeds designated by the entity or entities.

B Notification Example

See paragraph 219 * * *.

466 Default Determination

A Rule

Every participant shall receive a determination not later than 60 calendar days after submitting CCC-502. If COC cannot make an initial determination within the required 60 calendar day period, the producer will receive and be notified of a "default determination".

B Notification Example

This is an example of a letter notifying the producer of a default determination.

*__

[Letterhead]

Riverside County FSA Office

Box 123

Anytown, CA 92201

Date

Ms. Becky Montana, President Montana Farms, Inc. P.O. Box 3 Anytown, CA 92201

Dear Ms. Montana:

The Orange County FSA Committee did not complete its review within 60 calendar days of the date CCC-502 was filed in the county office. Therefore, you will receive the determination that you sought for 200__ provided the information given accurately reflects your farming operation. Montana Farms, Inc., will be considered (insert the correct determination response). For example - a "person" for payment limitation purposes, separate and distinct from any other individual or entity.

If it is subsequently determined that the farming operation was not conducted as indicated on the CCC-502, the determination sought by you will no longer automatically apply, and a more restrictive determination may be applied.

[Give appeal rights according to 1-APP.]

Sincerely,

Tom Jones County Executive Director

--*

A Rule

A "default determination" does not relieve COC from making a proper determination. If the proper determination is different from the "default determination," notify the producer:

- of the proper determination
- •*--that FSA will honor the "default determination" for the current year if the operating plan is followed exactly.

Note: The proper determination will apply:

- for the current year, if it is determined that the farm operating plan is not followed exactly as presented--*
- for the following year, if the operation is exactly the same in the following year.

467 Proper Determinations (Continued)

B Notification Example

This is an example of a letter notifying producers of proper determination after default determination.

*	
[Letterhead]	Orange County FSA Office Box 123 Anytown, CA 92680
	Date
Ms. Sandra Fields PO Box 3 Anytown, CA 92680	
Dear Ms. Fields:	
By letter dated, we notified to be a "person" for (<u>year</u>), separate and distinct from	I you that is (are) considered any other individual or entity.
The Orange County FSA Committee has completed a for (<u>year</u>) and found the original determination to be in for (<u>year</u>) and subsequent years, this revised determination	ncorrect. If there are no changes in your operation
Based on the information submitted, the Committee d	etermined that
Based on these understandings, the Committee determ	nined that
As stated above, this revised determination does not a year. However, the determination will be effective for	
This determination is based on the facts as submitted. application of a more restrictive rule.	Any unrevealed circumstances could require the
[Give appeal rights according to 1-APP.]	
	Sincerely,
	F. Amos County Executive Director

--*

468 Notification Letters

A Introduction

Use the notification letters in this subparagraph as a guide when notifying producers about *--payment eligibility and payment limitation determinations.--*

B Letter for an Individual

This is an example of a letter notifying the producer of COC determination.

[Letterhead] Grant County FSA Office

Canyon Blvd. John Day, OR 97845

Date

Mr. Red Ott 455 Ott Rd John Day, OR 97845

Dear Mr. Ott:

The Grant County FSA Committee has completed its review of your farm operating plan for (<u>year</u>). Based on the information submitted, the Committee determined the following:

- you are "actively engaged in farming" as an individual
- you are 1 "person" for payment limitation purposes, separate and distinct from any entity or any other individual
- these determinations will remain in effect for the current and subsequent years and you will not be required to file a farm operating plan unless a change occurs that would affect the determination.

Note: A husband and wife are considered 1 "person" for payment limitation purposes, unless they **specifically** request and are determined to be separate "persons" from each other.

This determination is based on the facts as submitted. You are responsible for promptly notifying County FSA Office of any change that would affect these determinations. Any unrevealed circumstances could require the application of a more restrictive rule.

[Give appeal rights according to 1-APP.]

Sincerely,

Joe B. Kool

County Executive Director

468 Notification Letters (Continued)

C Letter for an Entity

This is an example of a letter notifying the producer of COC determination for an entity.

*--

[Letterhead] Grant County FSA Office Canyon Blvd.

John Day, OR 97845

Date

Mr. Red Ott Juniper Valley Farms, Inc. John Day, OR 97845

Dear Mr. Ott:

The Grant County FSA Committee has completed its review of your farm operating plan for (year) for Juniper Valley Farms, Inc. Based upon the information submitted, the committee understands that Juniper Valley Farms, Inc., is a properly chartered corporation having 2 stockholders owning no more than 50 percent of the stock. Corporate interests are as follows:

Individual/Entity	ID Number	Percent Interest
Red Ott	544 45 7854	50
Susan Farr	544 45 7855	50

Based on these understandings and the information submitted on CCC-502, Farm Operating Plan for Payment Eligibility Review and CCC-501B, Designation of "Permitted Entities", the committee has determined the following:

- the corporation is "actively engaged in farming"
- the corporation is considered a "person" for payment limitation purposes, separate and distinct from any other individual or entity
- both stockholders designated the corporation as a permitted entity; therefore, 100 percent of any payment earned, within the applicable payment limitation, will be paid
- these determinations will remain in effect for the current and subsequent years and you will not be required to file a farm operating plan unless a change occurs that would affect the determination.

This determination is based on the facts as submitted. You are responsible for promptly notifying County FSA Office of any change that would affect these determinations. Any unrevealed circumstances could require the application of a more restrictive rule.

[Give appeal rights according to 1-APP.]

Sincerely,

Jean Juniper County Executive Director

--*

468 Notification Letters (Continued)

D

Letter for a Combined Entity

This is an example of a letter notifying the producer of COC determination for a combined entity.

*__

[Letterhead] Booker County FSA Office

Box 123

Anytown, NE 68841

Date

Ms. Samantha Johnson, President

Johnson Farms, Inc.

(Underlined areas represent language to be developed

specific to each case)

Anytown, NE 68841

Box 3

Dear Ms. Johnson:

The Booker County FSA Committee has completed its review of the farm operating plan for <u>(year)</u> for <u>Johnson Farms</u>, <u>Inc.</u>

From the information submitted, the committee understands that <u>Johnson Farms</u>, <u>Inc.</u> is a properly chartered corporation having three stockholders. The stockholders and their share of outstanding stock are as follows:

Samantha Johnson 462 53 4890 33 Herb Johnson 483 34 5674 33	Individual/Entity	ID Number	Percent Interest
Jim Smith 386 45 9923 34	Herb Johnson	483 34 5674	<u>33</u>

Herb and Samantha Johnson are husband and wife and together own more than 50 percent of the outstanding stock. Therefore, Mr. and Ms. Johnson are considered as one "person", together, with the corporation. All earnings of Samantha Johnson, as an individual; Herb Johnson, as an individual; and all earnings of the corporation, must be charged against one limitation.

Jim Smith is considered as a separate "person" for earnings he has as an individual.

--*

468 Notification Letters (Continued)

D Letter for a Combined Entity (Continued)

*__

Based on these understandings, the Committee has determined that Johnson Farms, Inc., is actively engaged in a farming operation and there are 2 "persons" for payment limitation purposes. They are:

- Samantha Johnson, as an individual Herb Johnson, as an individual Johnson Farms, Inc., a corporation.
- 2 Jim Smith, as an individual.

This determination is based on the facts as submitted. You are responsible for promptly notifying County FSA Office of any change that would affect these determinations. Any unrevealed circumstances could require the application of a more restrictive rule.

[Give appeal rights according to 1-APP.]

Sincerely,

John Smith County Executive Director

--*

A Introduction

Use shell documents to mail a large number of letters with the same information to different producers. When establishing these letters, do the following:

- update the Payment Limitation Review Register after COC's determination, if applicable
- create a query containing producer information from the Payment Limitation Review Register
- prepare shell documents for specific purposes.

B Updating the Register

Update the Payment Limitation Review Register after COC's determination and before mailing the notification letters, if applicable. Follow this table to update the register.

IF the producer	THEN follow paragraph	* * *
was entered on the register for the first time in the current year	437.	* * *
filed CCC-502 in a prior year and filed a new CCC-502 because of changes to farming operation	438.	* * *

C Rule

Enter the date the letter is to be mailed in the "Date Notified" field before printing the shell documents.

"Code Letter" is the notification letter code that will be assigned to a specific letter.

D Creating Query

Create a query that contains the producer's information as recorded on the Payment Limitation Review Register. Follow this table when creating the query.

Step	Action					
1	Access the Query Screen.					
2	ENTER "A.MA.R?M" for the file name. Enter the last digit of the applicable year to process where the question mark is placed.					
	Example: ENTER "A.MA.R2M" if the 2002 Payment Limitation Review Register data is needed.					
	Note: Change "A" to "B", etc., for each additional county on system, if applicable.					
3	ENTER "QRPRADJ1" for the library name.					
4	On the Select and Sequence Fields Screen, include the field names that will be used in the shell document.					
	Notes: At a minimum, ENTER "FORMAT" as a field name.					
	Other field names may be used in the body of the letter, such as "COCDTE".					
5	On the Select Records Screen, enter the following:					
	•*COC Notice Date EQ 020304 • Type of Letter EQ 06.					
	Note: Replace the "020304" and "06" with the numbers that were entered on the* Payment Limitation Review Register.					

E Shell Document

Shell documents are letters that can be used with queries. Shell documents allow County Offices to mail the same letter to many producers with different addresses. When using shell documents, do the following:

- prepare shell documents for the specific needs of the County Office using the sample letters in paragraph 468 as a guide
- •*--include the "Code Letter" number assigned for different shell documents in the shell document name

Note: See the definition of "Code Letter" in paragraph 436.

Example: If the "Code Letter" number for a letter to be mailed to an individual is "01", the document name might be "NOTIF01".

- change the "Code Letter" number in the query each time a notification letter with a different format is used
- change the "Date COC Action" in the query each time the date of the notification changes

Note: See the definition of "Date COC Action" in--* paragraph 436.

• see DW/36 Online Information Tutorial, Sections 11.4.1.4.1 and 11.4.1.4.2, for help in merging the query with the shell document.

470-480 (Reserved)

Subsection 6 Filing

481 Overview

\mathbf{A}

Introduction

This subsection provides instructions for the filing and maintenance of payment eligibility and payment limitation documents.

B In This Subsection

The following paragraph is included in this subsection.

Paragraph	Title	Page
482	Filing Payment Limitation Documentation	5-122

482 Filing Payment Limitation Documentation

 \mathbf{A}

Introduction County Offices shall file applicable payment limitation documentation received

from the producer and other County Offices.

B

How to File

County Offices shall file this documentation:

- in separate folders
- alphabetically by producer.

483-493 (Reserved)

Section 3 (Reserved)

494-513 (Reserved)

514 Overview

A Introduction

DD's are responsible for monitoring all COC determinations for correctness and timeliness. DD's shall also monitor County Office actions resulting from the COC determinations.

B Responsibilities

DD's shall:

- verify that needed determinations are being made
- review a sufficient number of COC payment limitation determinations to ensure that the determinations are correct
- ensure that determinations are made within the 60 calendar day period by reviewing with the County Office the proper procedure to record the filing of CCC-502's on either the manual or automated CCC-503B.

C Reviewing Procedure

DD's shall ensure that COC's and County Offices are correctly implementing procedure for "actively engaged in farming" and "person" determinations.

DD's shall review the following procedure with COC's and County Offices each year.

Procedure	Reference
"Actively engaged" determinations	Part 2, Section 7
"Person" determinations	Part 2, Section 6
Processing determinations	Part 5, Sections 1 and 2

D

In This Section The following paragraphs are included in this section.

Paragraph	Title	Page
515	Monitoring COC Determinations	5-167
516	Corrective Action	5-168
517	DD Disagreement With COC Determination	5-170

A

Introduction

--DD shall monitor COC initial, end-of-year, scheme or device, and default determinations to ensure that proper and timely-- determinations are made.

B Initial Determinations

DD shall review initial COC determinations to ensure that COC has timely:

- made determinations that properly considered:
 - significant contributions
 - commensurate contributions
 - "person" determinations
- and properly notified producers of determinations
- and adequately monitored determinations for multiple county producers.

 \mathbf{C}

End-of-Year Determinations

DD shall review a number of cases selected for end-of-year review to ensure:

- reviews are made in a timely manner
- cases for review were properly selected
- documentation was sufficient to support the determination
- correct determinations were made based on documentation provided.

Note: DD's are encouraged to review documentation before COC determination. In all cases, DD should review before producer is notified of the outcome of the review.

*--D
Scheme or
Device
Determinations

DD shall:

- provide assistance to COC, as appropriate
- concur with COC's determination of scheme or device before the producer is notified of the determination
- initial COC determination in COC minutes.--*

A

Introduction

If DD review of COC determinations or County Office handling of the determinations reveals errors or other problems, DD shall take immediate and appropriate action.

B Guidelines

DD shall determine the magnitude of the situation when errors or problems are discovered. Based on the magnitude, DD shall determine how to provide assistance to correct the situation.

DD shall use this table to decide the best way to handle the situation.

IF the error or problem is	THEN
isolated to a small number of cases	review with COC or County Office the correct procedure and corrective action, if applicable.
widespread	 review with COC or County Office the correct procedure and corrective action contact State Office specialist to determine whether additional action, such as training, is necessary.
recurring after DD's guidance to correct	contact State Office specialist for assistance in correcting the situation.

516 Corrective Action (Continued)

 \mathbf{C}

Subsequent Review

After subsequent visits to the County Office, DD shall review to determine whether:

- errors or problems have been resolved
- COC or County Office is following procedure.

D Report to State Office

DD shall be prepared to report to STC or State Office any errors or problems encountered in the district.

* * *

517 DD Disagreement With COC Determination

 \mathbf{A}

Introduction

DD's do not have authority to overrule COC determinations.

B Disagreement on Determination

If a disagreement on the determination cannot be resolved at the local level, DD shall:

- submit the case with all documentation to STC for a determination
- transmit the file with a memorandum containing a short narrative explaining:
 - why COC determination is believed to be incorrect
 - DD's recommended determination.

518-528 (Reserved)

Section 5 STC Responsibilities

529 Overview

A

Introduction

STC and State Office specialist are responsible for providing guidance and training for County Offices, COC's, and DD's to properly implement the procedures contained in this handbook.

B In This Section

The following paragraphs are included in this section.

Paragraph	Title	Page
530	STC Responsibilities	5-186
531	State Office Specialist Responsibilities	5-189

A

Introduction

STC has authority over COC's, County Offices, DD's, and State Office specialist to implement the payment limitation program.

B Responsibilities

STC shall:

- assign a State program specialist the program responsibility
- resolve questioned COC determinations
- establish a date by which end-of-year reviews must be completed
- establish a date for submitting end-of-year review report
- determine whether COC's followed procedure to determine that an interest of less than 10 percent will be considered substantial beneficial interest
- be responsible for reviewing * * * cases involving initial determinations of "persons" and "actively engaged in farming" for * * * joint operations consisting of 6 or more members.

\mathbf{C}

STC Authority

STC may take any action authorized or required to be taken by COC which is not taken by that committee. STC may also:

- correct, or require COC to correct, any action taken by that committee which is not according to the provisions of the program
- require COC to withhold taking any action which is not according to this handbook.

D Assigning Program

Specialist

STC shall assign a State program specialist the overall responsibility for the day-to-day administration of payment limitation determinations.

E Questioned COC Determinations

STC shall resolve determinations that are questioned by DD. STC shall complete this responsibility by reviewing material submitted by DD according to paragraph 517.

F End-of-Year

Reviews

STC shall specify a date by which all end-of-year reviews must be completed within the State. STC shall take into consideration the following:

- different dates may be established for specific areas within the State
- an action, such as marketing of a crop, may not be completed at the time of the review

Note: Do not consider the determination incorrect simply because the action is not completed by the established date.

 some factors to be considered may require verification beyond the STC-established completion date

Note: The end-of-year review should be completed to the extent that followup actions are known and scheduled.

• the date final payments will be made.

Note: This paragraph shall be supplemented by each State Office to specify dates by which end-of-year reviews shall be completed.

* * *

A

Introduction

The State Office specialist is assigned the overall responsibility for the day-to-day operation of the payment limitation program within the State. The State Office specialist shall:

- provide training
- provide technical assistance
- accumulate reports.

B Training

The State Office specialist shall train COC, DD, and County Offices in the procedures of the payment limitation program. Each year, the State Office specialist shall assess training needs within the State and provide training as necessary.

*--C

Technical Assistance

The State Office specialist shall provide technical assistance to all--* levels within the State by:

- assisting with reviews of any determination questioned by DD
- obtaining assistance of OIG, if appropriate, for scheme or device determination
- following up on DD reports of improper or insufficient COC determinations

 \mathbf{C}

Technical Assistance (Continued)

- preparing cases, as necessary, for STC determinations
- selecting a sufficient number of CED's and program assistants to serve as members of district teams to conduct end-of-year reviews.

Notes: Review team members shall **not** participate in the review of producers who operate in the same county that employs the review team member.

The State Office specialist shall oversee progress and adequacy of findings by requiring reports, as appropriate.

D Accumulating Reports

The State Office specialist shall:

- monitor the number of "default determinations" made by each County Office
- be prepared to provide a cumulative report of the total number of "default determinations" in the State to DAFP, if requested
- require a report of end-of-year reviews from each County Office on CCC-502EYR, according to paragraph 706.

E Required Determinations

State Offices shall:

make initial determinations of "persons" and "actively engaged in farming" for
 *** joint operations receiving payment with 6 or more members

* * *

not make "person" determinations for all other farming operations in which
the producer is involved as an individual or member of a joint operation or
entity.

Notes: The State Office shall only determine whether the producer is a combined or separate "person" from any other individual or entity.

The control County Office shall make all other "person" and "actively engaged in farming" determinations according to paragraph 414.

Example: Producer is 1 of 6 members of a general partnership. The producer also is a stockholder of a corporation.

The State Office shall only determine whether the producer is a combined or separate "person" from the corporation or any other individual or entity.

The designated control County Offices shall make all other "person" and "actively engaged in farming" determinations for the corporation.

F

Priority of Determinations

Determinations shall be sorted to prioritize determinations involving newly filed CCC-502's and operations with payments exceeding \$40,000.

If the volume of determinations prevents timely determinations in all cases, producers shall receive a default determination according to paragraph 466.

G Required Action

for Determinations

State Offices shall:

- notify applicable producers of determinations made according to this handbook
- notify designated control county for the producer of determinations
- maintain CCC-503B for determinations made by State Office
- conduct end-of-year reviews for determinations required to be made by State Office.

532-547 (Reserved)

Section 6 Washington Responsibilities

548 Overview

 \mathbf{A}

Introduction

Washington has the overall responsibility for program administration.

В

In This Section

The following paragraph is included in this section.

Paragraph	Title	Page
549	General Responsibilities	5-212

A

General Supervision

--[7 CFR 1400.2] The provisions of this handbook shall be administered-- under the general supervision and direction of the Executive Vice President, CCC and the Administrator, FSA.

B DAFP Authority

--[7 CFR 1400.2 (d)] DAFP may take any action authorized or required--- to be taken by either COC or STC which is not taken by that committee. DAFP may also:

- correct or require COC or STC to correct any action taken by that committee which is not according to the provisions of the program
- require COC or STC to withhold taking any action which is not in keeping with provisions of this handbook.

550-561 (Reserved)

Part 6 (Withdrawn--Amend. 31)

Section 1 (Withdrawn--Amend. 31)

562-568 (Withdrawn--Amend. 31)

569 (Withdrawn--Amend. 27)

570-580 (Reserved)

Section 2 (Withdrawn--Amend. 31)

581-593 (Withdrawn--Amend. 31)

594-604 (Reserved)

Section 3 (Withdrawn--Amend. 31)

605-610 (Withdrawn--Amend. 31)

611-622 (Reserved)

Section 4 (Withdrawn--Amend. 31)

623-625 (Withdrawn--Amend. 31)

*--Part 6.5 AGI

626 Overview

A Introduction

This part provides instructions and uniform methods for State and County Offices to determine:

- the adjusted and average AGI for program participants
- acceptable certifications from program participants
- compliance with AGI requirements for payment eligibility
- commensurate reductions of payments if AGI requirements are not met
- program payments and benefits subject to AGI requirements
- data-sharing compliance information with other agencies.--*

627 Average AGI Limitation

A Rule

- *--[7 **CFR 1400.600**] An individual or entity shall not be eligible to receive--* certain program benefits during a crop, program, or FY if **both** of the following apply:
 - the average AGI of the individual or entity exceeds 2.5 million
 - less than 75 percent of the average AGI is derived from farming, ranching, or forestry operations.

*--628 Applicability of Average AGI Limitation

A Applicability to Programs and Benefits

[7 CFR 1400.600 (c)] Effective for FY's 2003 through 2007, program benefits--* subject to this provision include the following:

- direct and counter-cyclical payments
- marketing loan gains
- LDP's
- conservation and environmental quality incentive programs as specified under the following:
 - Farm Security and Rural Investment Act of 2002, Title II
 - Food Security Act of 1985, Title XII.

*--Note: This includes all benefits, cost-share payments, easements, and rental payments under programs such as:

- Conservation Corridor Demonstration Program
- Conservation Reserve Program
- Conservation on Private Grazing Land
- Conservation Security Program
- Desert Terminal Lakes
- Environmental Quality Incentives Program
- Farm and Ranchland Protection Program
- Grasslands Reserve Program
- Great Lakes Basin Program for Soil Erosion and Sediment Control
- Wetlands Reserve Program
- Wildlife Reserve Program
- any other program that this provision is made applicable by statute and regulation.--*

--628 Applicability of Average AGI Limitation (Continued)--

A Applicability to Programs and Benefits (Continued)

Exceptions: The following are not subject to this provision:

- benefits earned by States, counties, and other municipalities, and Indian Tribes
- CRP contracts and other multi-year agreements approved and effective before October 1, 2002
- payments to vendors for technical services or assistance provided in conjunction with programs under the following:
 - Farm Security and Rural Investment Act of 2002, Title II
 - Food Security Act of 1985, Title XII.

629 AGI Definitions and Determinations

A Definitions

[**7 CFR 1400.601**] <u>AGI</u> is for an:

- individual, the amount reported to IRS on the appropriate tax filing documents as AGI
- entity, the comparable measure as provided in this handbook.

<u>Average AGI for the individual or entity</u> is the average of AGI, or comparable measure, of the individual or entity over the 3 tax years immediately preceding the year for which benefits are requested.

--Note: Exclude any year(s) that the individual or entity did not have income or was not in business.--

<u>Income from farming, ranching or forestry operations</u> is income derived from producing crops, livestock, or unfinished raw forestry products.

Note: Include income from:

- sale of land (including easement rights and development rights) used for farming, ranching, and forestry operations
- sale of farm water rights
- rental of land used for farming, ranching, and forestry operations
- commercial hunting fees on land used for farming, ranching, and forestry
- sale of farm equipment subject to depreciation expense as reported to the IRS
- Federal agriculture and conservation program payments.

Exclude income from the following:

- processing, packaging, or packing
- transporting
- commission from marketing for others
- investment income even if invested funds came from farming, ranching, or forestry.

629 AGI Definitions and Determinations (Continued)

*--A Definitions (Continued)

<u>Income from fishing</u> includes amounts received from catching, taking, harvesting, cultivating, or farming aquatic resources such as fish, shellfish, crustacea, and other aquatic forms of animal or vegetable life. (IRS Publication 595, Tax Highlights for Commercial Fisherman.)

B Sources of Income Data

Income from farming, ranching, and forestry operations is:

- recorded on the IRS Schedule F, Form 4835 or comparable form, as allowed by applicable tax code
- reflected in and attached to Form 1040 or other appropriate income tax return filed by the individual or entity with the IRS for tax purposes.

Income from fishing is:

- is recorded on the IRS Schedule C, or Schedule C-EZ, as allowed by applicable tax code
- reflected in and attached to Form 1040 or other appropriate income tax return filed by the individual or entity with the IRS for tax purposes.

C Determinations

Income reported by the individual or entity to the IRS on the Schedule C, Schedule C-EZ, Schedule F, Form 4835, or a comparable form, will be acceptable to FSA as income derived from farming, ranching, forestry, and fishing operations for AGAI compliance purposes.

The reviewing authority shall defer to these information sources for AGI compliance determinations for questionable cases.--*

630 Certification of Average AGI

*--A Certification of Compliance

For compliance with the AGI requirement for the applicable crop year, program, or FY, an individual or entity shall provide 1 of the following:

- statement from a certified public accountant or an attorney that the average AGI does not exceed the limitation
- CCC-526 applicable to the year that program benefits are requested
- the appropriate document or form when the AGI certification is part of the application for a specific program benefit. (See Exhibit 6 for examples).

B Required AGI Certifications for Payment Eligibility

AGI compliance certifications are required for payment eligibility for all:

- individuals
- entities
- interest holders in an entity, including embedded entities to the fifth level of ownership interest, and regardless of the level of interest held
- members of a general partnership or joint venture
- Indians and Native Americans represented by the BIA.

Note: Substantial beneficial interest rules do not apply.

C Deadline for AGI Certifications

AGI certification must be submitted:

- according to the deadlines established by the applicable programs
- before approving and issuing any program benefit subject to these provisions.

D Using FSA-211

FSA-211 may be used to complete AGI certifications. See 1-CM.

E Multi-County Producers

An individual or entity with multi-county farming interests will submit the required AGI certification(s) only once in the control county.

The control county shall make any AGI compliance determinations, if necessary, and share the information with other counties according to paragraphs 415 and 416.--*

--F Example of CCC-526 for 2003 Through 2007--

CCC-526	U.S. DEPARTMENT OF AGRICULTURE		1A. County FSA Offi	ce or Service Center Address (Include Zip Code)
10-15-03)	Commodity Credit Corporation			
	DAVMENT ELIQIBILITY			
AVERAGE A	PAYMENT ELIGIBILITY DJUSTED GROSS INCOME CERTIFICATION	ATION		
AVENAGE	SOUTH OF THE SERVICE S	A11011	1B. Telephone Numl	ber (Include Area Code):
	lect the following information is Pub. L. 107-171. Taperwork Reduction Act of 1995.	his authorit	y allows for the collection	of information without prior OMB approval
Act of 2002 certification. requesting p will result in Justice, other provided her information is	g statements are made in accordance with the Privi Pub. L. 107-171), and the regulations at 7 CFR Pai The information will be used to establish payment rogram benefits subject to these provisions. Provice a determination of ineligibility for program benefits. It state or Federal law enforcement agencies, and i ein is subject to verification by the Commodity Crec- nesult in civil suit or criminal prosecution and the DFORM TO YOUR COUNTY FSA OR SERVICE	rt 1400, as a eligibility in a ding this info This inform in response dit Corporati ne assessme	amended, authorize the co accordance with the requi irmation is voluntary; how lation may be used by an to orders of a court magis on. As provided in various ant of penalties or pursuit	ollection of the information required by this irements of the law for applicants who are ever, fallure to furnish the requested information of provided to other agencies, IRS, Department of strate, or administrative tribunal. All information is statutes, failure to provide true and correct
	tity's Name and Address (Include Zip Code)			3. Program Year
ii iiidiridda or Ei	my o Hame and Hadress (Mondo Elp Code)			3. Program real
				Identification Number (SSN or Tax ID No.)
R. Talanhana Nun	nber (Include Area Code):			
	,	a in aliceial cont		and have the second and the second transfer of
ERTIFICATION O verage adjusted gr	F AVERAGE ADJUSTED GROSS INCOME: Each oss income.	n individual d	or entity that requests pro	gram benefits must complete a certification of
By signing this for	m, I acknowledge that:			
all definitions, r	requirements, and examples on Page 3 of this form	wore review		
		Mei e i e view	ved;	
. this contification				aue cartification through 2007, unless changes
this certification or revisions are	n of average adjusted gross income is true and corr			ous certification through 2007, unless changes
or revisions are	n of average adjusted gross income is true and corresponding to submitted:	rect, and will	be considered a continuo	
or revisions are	n of average adjusted gross income is true and corr	rect, and will	be considered a continuo	
 it is my responsertification; 	n of average adjusted gross income is true and corresponding to submitted:	rect, and will	be considered a continuo	operation, or financial status that may affect this
it is my responsertification; evidence such	o of average adjusted gross income is true and corresponding to submitted: sibility to timely notify FSA in writing of any changes as tax records, certified public accountant's certification.	rect, and will	be considered a continuo	operation, or financial status that may affect this
it is my responsertification; evidence such	n of average adjusted gross income is true and corresponding to submitted: sibility to timely notify FSA in writing of any changes as tax records, certified public accountant's certificant (Check One)	rect, and will	be considered a continuous ing, ranching or forestry of the documentation may be	operation, or financial status that may affect this required to validate this certification.
it is my responsertification; evidence such	n of average adjusted gross income is true and corresponding to submitted: sibility to timely notify FSA in writing of any changes as tax records, certified public accountant's certification (Check One) Individual (Complete Item 6)	rect, and will	be considered a continuous ing, ranching or forestry of the documentation may be	operation, or financial status that may affect this required to validate this certification.
it is my responsertification; evidence such	n of average adjusted gross income is true and corresponding to submitted: sibility to timely notify FSA in writing of any changes as tax records, certified public accountant's certification (Check One) Individual (Complete Item 6) Trust or Estate (Complete Item 7)	rect, and will	be considered a continuous ing, ranching or forestry of the documentation may be	operation, or financial status that may affect this required to validate this certification. Inited Liability Company, Limited Liability (Complete Item 9)
it is my responsertification; evidence such	n of average adjusted gross income is true and corresponding to submitted: sibility to timely notify FSA in writing of any changes as tax records, certified public accountant's certification (Check One) Individual (Complete Item 6)	rect, and will	be considered a continuous ing, ranching or forestry of the documentation may be	operation, or financial status that may affect this required to validate this certification.
it is my responsertification; evidence such Type of Operatio	n of average adjusted gross income is true and corresponding to submitted: sibility to timely notify FSA in writing of any changes as tax records, certified public accountant's certification (Check One) Individual (Complete Item 6) Trust or Estate (Complete Item 7)	rect, and will s in the farm ation, or othe	be considered a continuous ing, ranching or forestry of the documentation may be	operation, or financial status that may affect this required to validate this certification. In the Liability Company, Limited Liability (Complete Item 9) If Organization (Complete Item 10) and gross income and the income from farming,
it is my response certification; evidence such Type of Operation Individual For ranching or fore: A. The average	n of average adjusted gross income is true and corresponding to submitted: sibility to timely notify FSA in writing of any changes as tax records, certified public accountant's certificant (Check One) Individual (Complete Item 6) Trust or Estate (Complete Item 7) Corporation (Complete Item 8) individuals that file the IRS Form 1040, specific limitividuals that file the IRS Form 1040, specific limiting the IRS Form 1040, specific limiti	ines on the farm	be considered a continuous ing, ranching or forestry of the documentation may be	operation, or financial status that may affect this required to validate this certification. Inited Liability Company, Limited Liability (Complete Item 9) fit Organization (Complete Item 10) and gross income and the income from farming, sedule F, IRS form 4835 or comparable form.
it is my responserification; evidence such Type of Operatio Individual For ranching or fores. A. The average individuals)	n of average adjusted gross income is true and corresponding to submitted: sibility to timely notify FSA in writing of any changes as tax records, certified public accountant's certifican (Check One) Individual (Complete Item 6) Trust or Estate (Complete Item 7) Corporation (Complete Item 8) individuals that file the IRS Form 1040, specific listry operations. The income from farming, ranching of the adjusted gross income, as specified on the I	ines on the farm	be considered a continuous ing, ranching or forestry of the documentation may be	operation, or financial status that may affect this required to validate this certification. Inited Liability Company, Limited Liability (Complete Item 9) fit Organization (Complete Item 10) and gross income and the income from farming, seedule F, IRS form 4835 or comparable form.
it is my responserification; evidence such Type of Operatio Individual For ranching or fores: A. The average individuals) If "NO", pro B. The average similar on Forestations.	n of average adjusted gross income is true and corresponding to submitted: sibility to timely notify FSA in writing of any changes as tax records, certified public accountant's certification (Check One) Individual (Complete Item 6) Trust or Estate (Complete Item 7) Corporation (Complete Item 8) individuals that file the IRS Form 1040, specific listry operations. The income from farming, ranching the adjusted gross income, as specified on the Infor the applicable 3 years, was \$2.5 million or less occed to Item 6B. of the amount reported to be from farming, ranching 1040A or 1040EZ) for the applicable years, was \$2.5 million or less occed to Item 6B.	ines on the fing or forestras at least 7	Limited Partnership, Lim Partnership or Similar E Tax-Exempt or Non-Pro form represent the adjust ry is derived from the sch 040 (or similar item on II	operation, or financial status that may affect this required to validate this certification. In the Liability Company, Limited Liability (Complete Item 9) If Organization (Complete Item 10) The gross income and the income from farming, needule F, IRS form 4835 or comparable form. RS Forms for YES NO
Type of Operatio Individual For ranching or fores individuals) If "NO", pro B. The average similar on Foadjusted gro	n of average adjusted gross income is true and corresponding to submitted: sibility to timely notify FSA in writing of any changes as tax records, certified public accountant's certificant (Check One) Individual (Complete Item 6) Trust or Estate (Complete Item 7) Corporation (Complete Item 8) individuals that file the IRS Form 1040, specific listry operations. The income from farming, ranching the adjusted gross income, as specified on the Infor the applicable 3 years, was \$2.5 million or less occed to Item 6B.	ines on the fing or forestras at least 7	Limited Partnership, Lim Partnership or Similar E Tax-Exempt or Non-Pro form represent the adjust ry is derived from the sch 040 (or similar item on II	operation, or financial status that may affect this required to validate this certification. Inited Liability Company, Limited Liability (Complete Item 9) Fit Organization (Complete Item 10) and gross income and the income from farming, seedule F, IRS form 4835 or comparable form. AS Forms for YES NO STORM NO STORM NO TEXTS NO TEX
Type of Operatio Individual For ranching or fores individuals) If "NO", probability of the average similar on Foadjusted ground and the second of the sec	n of average adjusted gross income is true and corresponding to submitted: sibility to timely notify FSA in writing of any changes as tax records, certified public accountant's certification (Check One) Individual (Complete Item 6) Trust or Estate (Complete Item 7) Corporation (Complete Item 8) individuals that file the IRS Form 1040, specific listry operations. The income from farming, ranching the adjusted gross income, as specified on the Infor the applicable 3 years, was \$2.5 million or less occed to Item 6B. of the amount reported to be from farming, ranching 1040A or 1040EZ) for the applicable years, was \$2.5 million or less occed to Item 6B.	ines on the fing or forestras at least 7	Limited Partnership, Lim Partnership or Similar E Tax-Exempt or Non-Pro form represent the adjust ry is derived from the sch 040 (or similar item on II	operation, or financial status that may affect this required to validate this certification. In the Liability Company, Limited Liability (Complete Item 9) If Organization (Complete Item 10) The gross income and the income from farming, needule F, IRS form 4835 or comparable form. RS Forms for YES NO
it is my responsertification; evidence such Type of Operatio Individual For ranching or fore: A. The average individuals) If "NO", pro B. The average similar on Fadjusted gro Signature The U.S. Department of collical beliefs, sexual construction of programmination of programmination of programmination of programmination with U.S.	n of average adjusted gross income is true and corresponding to submitted: sibility to timely notify FSA in writing of any changes as tax records, certified public accountant's certification (Check One) Individual (Complete Item 6) Trust or Estate (Complete Item 7) Corporation (Complete Item 8) individuals that file the IRS Form 1040, specific listry operations. The income from farming, ranching the adjusted gross income, as specified on the Infor the applicable 3 years, was \$2.5 million or less occed to Item 6B. of the amount reported to be from farming, ranching 1040A or 1040EZ) for the applicable years, was \$2.5 million or less occed to Item 6B.	ines on the fing or forestructures. Its Form 10 iss.	Limited Partnership, Lim Partnership or Similar E Tax-Exempt or Non-Proform represent the adjuster by is derived from the school (or similar item on II to the school of the amount 1040A or 1040EZ).	operation, or financial status that may affect this required to validate this certification. Initial Liability Company, Limited Liability (Complete Item 9) If Organization (Complete Item 10) If Organization (Complete Item 10) If Organization (Tomplete Item 10) If Organization (Somplete Item 10) If Organization (Tomplete Item 10) If Organization
it is my responsertification; evidence such Type of Operatio Individual For ranching or fore: A. The average individuals) If "NO", pro B. The average similar on Fadjusted gro Signature The U.S. Department of collical beliefs, sexual construction of programmination of programmination of programmination of programmination with U.S.	of average adjusted gross income is true and corresponding to timely notify FSA in writing of any changes as tax records, certified public accountant's certification (Check One) Individual (Complete Item 6) Trust or Estate (Complete Item 7) Corporation (Complete Item 8) individuals that file the IRS Form 1040, specific listry operations. The income from farming, ranching the adjusted gross income, as specified on the Infor the applicable 3 years, was \$2.5 million or less occed to Item 6B. of the amount reported to be from farming, ranching 1040A or 1040EZ) for the applicable years, was sincome on the Form 1040 (or comparable amount reported to the information of the amount reported to the applicable years, was sincome on the Form 1040 (or comparable amount reported to the applicable years, was sincome on the Form 1040 (or comparable amount reported to the applicable years, was sincome on the Form 1040 (or comparable amount reported to the applicable years, was sincome on the Form 1040 (or comparable amount reported to the applicable years, was sincome on the Form 1040 (or comparable amount reported to the applicable years, was sincome on the Form 1040 (or comparable amount reported to the applicable years, was sincome on the Form 1040 (or comparable amount reported to the applicable years, was sincome on the Form 1040 (or comparable amount reported to the applicable years, was sincome on the Form 1040 (or comparable amount reported to the applicable years, was sincome on the Form 1040 (or comparable amount reported to the applicable years, was sincome on the Form 1040 (or comparable amount reported to the applicable years, was sincome on the Form 1040 (or comparable amount reported to the applicable years, was sincome on the Form 1040 (or comparable amount reported to the applicable years, was sincome on the Form 1040 (or comparable amount reported to the applicable years, was sincome on the Form 1040 (or comparable amount reported to the applicable years, was sincome or the form 1040 (or comparable amount	ines on the fing or forestructures. Its Form 10 iss.	Limited Partnership, Lim Partnership or Similar E Tax-Exempt or Non-Proform represent the adjuster by is derived from the school (or similar item on II to the school of the amount 1040A or 1040EZ).	operation, or financial status that may affect this required to validate this certification. Initial Liability Company, Limited Liability (Complete Item 9) If Organization (Complete Item 10) If Organization (Complete Item 10) If Organization (Tomplete Item 10) If Organization (Somplete Item 10) If Organization (Tomplete Item 10) If Organization

--F Example of CCC-526 for 2003 Through 2007 (Continued)--

income excluding any income from non-commercial activities as reported to the IRS. The income from farming, ranching and forestry would be derived from the schedule F, or IRS form 4835 or comparable form. A. The average of the adjusted gross income as defined above and reported to the IRS for the applicable 3 years, was YES NO S2.5 million or less. If "NO", proceed to Item 10B. B. The average of the amount represented to be from farming, ranching or forestry interests as reported to the IRS for YES NO the applicable years, was at least 75 percent of the amount used for Item 10A above.	7. 1	RTIFICATION OF AVERAGE ADJUSTED GROSS INCOME (Continuation) Trust or Estate For a trust or estate, the adjusted gross income is the total income and charitable contributions reported to or comparable forms. The income for farming, ranching and forestry is derived from the Schedule F, IRS form 4835 or con		
B. The average of the amount represented to be from farming, ranching, or forestry operations as reported to the IRS YES NO Signature Date (MM-DD-YYYY) R. Corporation For a corporation, the adjusted gross income is the total of the final taxable income and any charitable contributions reported to the IRS on Form 1120, or comparable forms. The income from farming, ranching and forestry is derived from the Schedule F, IRS form 4835 or comparable form. A. The average of the adjusted gross income as defined above and reported to the IRS for the applicable 3 years, was YES NO Signature Date (MM-DD-YYYY) Date (MM-DD-YYYY) Limited Partnership (LP), Limited Liability Company (LLC), Limited Liability Partnership (LLP) or Similar Entity For an LP, LLC or LLP, the adjusted gross income is the total income from trade or business activities plus guaranteed payments to the members as reported to the IRS. The income from farming, ranching and forestry is derived from the Schedule F, IRS form 4835 or comparable form. A. The average of the adjusted gross income as defined above and reported to the IRS for the applicable 3 years, was YES NO Signature Date (MM-DD-YYYY) Date (MM-DD-YYYY) A. The average of the adjusted gross income as defined above and reported to the IRS for the applicable 3 years, was YES NO Signature Date (MM-DD-YYYY) Date (MM-DD-YYYY) Tax-exempt or Non-profit Organization For a tax-exempt and non-profit organization, the adjusted gross income is the unrelated business taxable income excluding any income from non-commercial activities as reported to the IRS. The income from farming, ranching, and forestry is derived from the Sort of the amount used for the applicable 9 years, was YES NO Tax-exempt or Non-profit Organization For a tax-exempt and non-profit organization, the adjusted gross income is the unrelated business taxable income excluding any income from non-commercial activities as reported to the IRS. The income from farming, ranching, and forestry in the subdivised gross income			ES	№ □
for the applicable years, was at least 75 percent of the amount used for Item 7A above. Date (MM-DD-YYYY)		If "NO", proceed to Item 7B.		
S. Corporation For a corporation, the adjusted gross income is the total of the final taxable income and any charitable contributions reported to the IRS on Form 1120, or comparable forms. The income from farming, ranching and forestry is derived from the Schedule F, IRS form 4835 or comparable form. A. The average of the adjusted gross income as defined above and reported to the IRS for the applicable 3 years, was YES			ES 🗌	№ □
IRS on Form 1120, or comparable forms. The income from farming, ranching and forestry is derived from the Schedule F, IRS form 4835 or comparable form. A. The average of the adjusted gross income as defined above and reported to the IRS for the applicable 3 years, was YES NO S2.5 million or less. If "NO", proceed to Item 8B. B. The average of the amount represented to be from farming, ranching, or forestry operations as reported to the IRS YES NO Date (MM-DD-YYYYY) P. Limited Partnership (LP), Limited Liability Company (LLC), Limited Liability Partnership (LLP) or Similar Entity For an LP, LLC or LLP, the adjusted gross income is the total income from trade or business activities plus guaranteed payments to the members as reported to the IRS. The income from farming, ranching and forestry is derived from the Schedule F, IRS form 4835 or comparable form. A. The average of the adjusted gross income as defined above and reported to the IRS for the applicable 3 years, was YES NO S2.5 million or less. If "NO", proceed to Item 9B. B. The average of the amount represented to be from farming, ranching, or forestry operations as reported to the IRS YES NO For the applicable years, was at least 75 percent of the amount used for Item 9A above. Date (MM-DD-YYYYY) 10. Tax-exempt or Non-profit Organization For a tax-exempt and non-profit organization, the adjusted gross income is the unrelated business taxable income excluding any income from non-commercial activities as reported to the IRS. The income from farming, ranching and forestry would be derived from the schedule F, or IRS form 4835 or comparable form. A. The average of the adjusted gross income as defined above and reported to the IRS for the applicable 3 years, was YES NO S2.5 million or less. If "NO", proceed to Item 10B. B. The average of the amount represented to be from farming, ranching or forestry interests as reported to the IRS for YES NO TES.	Э.	Signature	Date (M	M-DD-YYYY)
A. The average of the adjusted gross income as defined above and reported to the IRS for the applicable 3 years, was YES NO S2.5 million or less. If "NO", proceed to Item 8B. B. The average of the amount represented to be from farming, ranching, or forestry operations as reported to the IRS YES NO Cate (MM-DD-YYYY) P. Limited Partnership (LP), Limited Liability Company (LLC), Limited Liability Partnership (LLP) or Similar Entity For an LP, LLC or LLP, the adjusted gross income is the total income from trade or business activities plus guaranteed payments to the members as reported to the IRS. The income from farming, ranching and forestry is derived from the Schedule F, IRS form 4835 or comparable form. A. The average of the adjusted gross income as defined above and reported to the IRS for the applicable 3 years, was YES NO S2.5 million or less. If "NO", proceed to Item 9B. B. The average of the amount represented to be from farming, ranching, or forestry operations as reported to the IRS YES NO Cate (MM-DD-YYYYY) 10. Tax-exempt or Non-profit Organization For a tax-exempt and non-profit organization, the adjusted gross income is the unrelated business taxable income excluding any income from non-commercial activities as reported to the IRS. The income from farming, ranching and forestry would be derived from the schedule F, or IRS form 4835 or comparable form. A. The average of the adjusted gross income as defined above and reported to the IRS. The income from farming, ranching and forestry would be derived from the schedule F, or IRS form 4835 or comparable form. A. The average of the adjusted gross income as defined above and reported to the IRS for the applicable 3 years, was YES NO S2.5 million or less. If "NO", proceed to Item 10B. B. The average of the amount represented to be from farming, ranching or forestry interests as reported to the IRS for YES NO the applicable years, was at least 75 percent of the amount used for Item 10A above.]	IRS on Form 1120, or comparable forms. The income from farming, ranching and forestry is derived from the Schedule F,		
B. The average of the amount represented to be from farming, ranching, or forestry operations as reported to the IRS Signature Date (MM-DD-YYYY) Limited Partnership (LP), Limited Liability Company (LLC), Limited Liability Partnership (LLP) or Similar Entity For an LP, LLC or LLP, the adjusted gross income is the total income from trade or business activities plus guaranteed payments to the members as reported to the IRS. The income from farming, ranching and forestry is derived from the Schedule F, IRS form 4835 or comparable form. A. The average of the adjusted gross income as defined above and reported to the IRS for the applicable 3 years, was YES NO S1.5 million or less. If "NO", proceed to Item 9B. B. The average of the amount represented to be from farming, ranching, or forestry operations as reported to the IRS YES NO Signature Date (MM-DD-YYYY) Tax-exempt or Non-profit Organization For a tax-exempt and non-profit organization, the adjusted gross income is the unrelated business taxable income excluding any income from non-commercial activities as reported to the IRS. The income from farming, ranching and forestry would be derived from the schedule F, or IRS form 4835 or comparable form. A. The average of the adjusted gross income as defined above and reported to the IRS for the applicable 3 years, was YES NO S2.5 million or less. If "NO", proceed to Item 10B. B. The average of the amount represented to be from farming, ranching or forestry interests as reported to the IRS for YES NO TEXT NO T		A. The average of the adjusted gross income as defined above and reported to the IRS for the applicable 3 years, was	ES	NO 🗌
C. Signature Date (MM-DD-YYYY)		If "NO", proceed to Item 8B.		
9. Limited Partnership (LP), Limited Liability Company (LLC), Limited Liability Partnership (LLP) or Similar Entity For an LP, LLC or LLP, the adjusted gross income is the total income from trade or business activities plus guaranteed payments to the members as reported to the IRS. The income from farming, ranching and forestry is derived from the Schedule F, IRS form 4835 or comparable form. A. The average of the adjusted gross income as defined above and reported to the IRS for the applicable 3 years, was YES NO S2.5 million or less. If "NO", proceed to Item 9B. B. The average of the amount represented to be from farming, ranching, or forestry operations as reported to the IRS YES NO Signature Date (MM-DD-YYYY) 10. Tax-exempt or Non-profit Organization For a tax-exempt and non-profit organization, the adjusted gross income is the unrelated business taxable income excluding any income from non-commercial activities as reported to the IRS. The income from farming, ranching and forestry would be derived from the schedule F, or IRS form 4835 or comparable form. A. The average of the adjusted gross income as defined above and reported to the IRS for the applicable 3 years, was YES NO S2.5 million or less. If "NO", proceed to Item 10B. B. The average of the amount represented to be from farming, ranching or forestry interests as reported to the IRS for YES NO The applicable years, was at least 75 percent of the amount used for Item 10A above.			ES	NO 🗌
the adjusted gross income is the total income from trade or business activities plus guaranteed payments to the members as reported to the IRS. The income from farming, ranching and forestry is derived from the Schedule F, IRS form 4835 or comparable form. A. The average of the adjusted gross income as defined above and reported to the IRS for the applicable 3 years, was YES NO S2.5 million or less. If "NO", proceed to Item 9B. B. The average of the amount represented to be from farming, ranching, or forestry operations as reported to the IRS YES NO CS ignature Date (MM-DD-YYYY) 10. Tax-exempt or Non-profit Organization For a tax-exempt and non-profit organization, the adjusted gross income is the unrelated business taxable income excluding any income from non-commercial activities as reported to the IRS. The income from farming, ranching and forestry would be derived from the schedule F, or IRS form 4835 or comparable form. A. The average of the adjusted gross income as defined above and reported to the IRS for the applicable 3 years, was YES NO S2.5 million or less. If "NO", proceed to Item 10B. B. The average of the amount represented to be from farming, ranching or forestry interests as reported to the IRS for YES NO The applicable years, was at least 75 percent of the amount used for Item 10A above.	Э.	Signature	Date (M	M-DD-YYYY)
for the applicable years, was at least 75 percent of the amount used for Item 9A above. Date (MM-DD-YYYY) 10. Tax-exempt or Non-profit Organization For a tax-exempt and non-profit organization, the adjusted gross income is the unrelated business taxable income excluding any income from non-commercial activities as reported to the IRS. The income from farming, ranching and forestry would be derived from the schedule F, or IRS form 4835 or comparable form. A. The average of the adjusted gross income as defined above and reported to the IRS for the applicable 3 years, was YES NO S2.5 million or less. If "NO", proceed to Item 10B. B. The average of the amount represented to be from farming, ranching or forestry interests as reported to the IRS for YES NO the applicable years, was at least 75 percent of the amount used for Item 10A above.		income from farming, ranching and forestry is derived from the Schedule F, IRS form 4835 or comparable form. A. The average of the adjusted gross income as defined above and reported to the IRS for the applicable 3 years, was	_	_
10. Tax-exempt or Non-profit Organization For a tax-exempt and non-profit organization, the adjusted gross income is the unrelated business taxable income excluding any income from non-commercial activities as reported to the IRS. The income from farming, ranching and forestry would be derived from the schedule F, or IRS form 4835 or comparable form. A. The average of the adjusted gross income as defined above and reported to the IRS for the applicable 3 years, was YES NO S2.5 million or less. If "NO", proceed to Item 10B. B. The average of the amount represented to be from farming, ranching or forestry interests as reported to the IRS for YES NO the applicable years, was at least 75 percent of the amount used for Item 10A above.		income from farming, ranching and forestry is derived from the Schedule F, IRS form 4835 or comparable form. A. The average of the adjusted gross income as defined above and reported to the IRS for the applicable 3 years, was \$2.5 million or less.	_	_
A. The average of the adjusted gross income as defined above and reported to the IRS for the applicable 3 years, was \$2.5 million or less. If "NO", proceed to Item 10B. B. The average of the amount represented to be from farming, ranching or forestry interests as reported to the IRS for the applicable years, was at least 75 percent of the amount used for Item 10A above.		income from farming, ranching and forestry is derived from the Schedule F, IRS form 4835 or comparable form. A. The average of the adjusted gross income as defined above and reported to the IRS for the applicable 3 years, was \$2.5 million or less. If "NO", proceed to Item 9B. B. The average of the amount represented to be from farming, ranching, or forestry operations as reported to the IRS	TES	NO 🗆
\$2.5 million or less. If "NO", proceed to Item 10B. B. The average of the amount represented to be from farming, ranching or forestry interests as reported to the IRS for YES NO the applicable years, was at least 75 percent of the amount used for Item 10A above.		income from farming, ranching and forestry is derived from the Schedule F, IRS form 4835 or comparable form. A. The average of the adjusted gross income as defined above and reported to the IRS for the applicable 3 years, was \$2.5 million or less. If "NO", proceed to Item 9B. B. The average of the amount represented to be from farming, ranching, or forestry operations as reported to the IRS for the applicable years, was at least 75 percent of the amount used for Item 9A above.	TES TES	NO NO
B. The average of the amount represented to be from farming, ranching or forestry interests as reported to the IRS for YES NO the applicable years, was at least 75 percent of the amount used for Item 10A above.	C.	income from farming, ranching and forestry is derived from the Schedule F, IRS form 4835 or comparable form. A. The average of the adjusted gross income as defined above and reported to the IRS for the applicable 3 years, was \$2.5 million or less. If "NO", proceed to Item 9B. B. The average of the amount represented to be from farming, ranching, or forestry operations as reported to the IRS for the applicable years, was at least 75 percent of the amount used for Item 9A above. Signature Tax-exempt or Non-profit Organization For a tax-exempt and non-profit organization, the adjusted gross income is the income excluding any income from non-commercial activities as reported to the IRS. The income from farming, ranching	TES Date (M	NO NO M-DD-YYYY)
the applicable years, was at least 75 percent of the amount used for Item 10A above.	C.	income from farming, ranching and forestry is derived from the Schedule F, IRS form 4835 or comparable form. A. The average of the adjusted gross income as defined above and reported to the IRS for the applicable 3 years, was \$2.5 million or less. If "NO", proceed to Item 9B. B. The average of the amount represented to be from farming, ranching, or forestry operations as reported to the IRS for the applicable years, was at least 75 percent of the amount used for Item 9A above. Signature Tax-exempt or Non-profit Organization For a tax-exempt and non-profit organization, the adjusted gross income is the income excluding any income from non-commercial activities as reported to the IRS. The income from farming, ranching derived from the schedule F, or IRS form 4835 or comparable form. A. The average of the adjusted gross income as defined above and reported to the IRS for the applicable 3 years, was	TES Date (Munrelated and fore	NO NO M-DD-YYYY) I business taxable stry would be
C. Signature Date (MM-DD-YYYY)	C.	income from farming, ranching and forestry is derived from the Schedule F, IRS form 4835 or comparable form. A. The average of the adjusted gross income as defined above and reported to the IRS for the applicable 3 years, was \$2.5 million or less. If "NO", proceed to Item 9B. B. The average of the amount represented to be from farming, ranching, or forestry operations as reported to the IRS for the applicable years, was at least 75 percent of the amount used for Item 9A above. Signature Tax-exempt or Non-profit Organization For a tax-exempt and non-profit organization, the adjusted gross income is the income excluding any income from non-commercial activities as reported to the IRS. The income from farming, ranching derived from the schedule F, or IRS form 4835 or comparable form. A. The average of the adjusted gross income as defined above and reported to the IRS for the applicable 3 years, was \$2.5 million or less.	TES Date (Munrelated and fore	NO NO M-DD-YYYY) I business taxable stry would be
	C.	income from farming, ranching and forestry is derived from the Schedule F, IRS form 4835 or comparable form. A. The average of the adjusted gross income as defined above and reported to the IRS for the applicable 3 years, was \$2.5 million or less. If "NO", proceed to Item 9B. B. The average of the amount represented to be from farming, ranching, or forestry operations as reported to the IRS for the applicable years, was at least 75 percent of the amount used for Item 9A above. Signature Tax-exempt or Non-profit Organization For a tax-exempt and non-profit organization, the adjusted gross income is the income excluding any income from non-commercial activities as reported to the IRS. The income from farming, ranching derived from the schedule F, or IRS form 4835 or comparable form. A. The average of the adjusted gross income as defined above and reported to the IRS for the applicable 3 years, was \$2.5 million or less. If "NO", proceed to Item 10B. B. The average of the amount represented to be from farming, ranching or forestry interests as reported to the IRS for Y	Date (Munrelated and fore	NO NO M-DD-YYYY) I business taxable stry would be
	C.	income from farming, ranching and forestry is derived from the Schedule F, IRS form 4835 or comparable form. A. The average of the adjusted gross income as defined above and reported to the IRS for the applicable 3 years, was \$2.5 million or less. If "NO", proceed to Item 9B. B. The average of the amount represented to be from farming, ranching, or forestry operations as reported to the IRS for the applicable years, was at least 75 percent of the amount used for Item 9A above. Signature Tax-exempt or Non-profit Organization For a tax-exempt and non-profit organization, the adjusted gross income is the income excluding any income from non-commercial activities as reported to the IRS. The income from farming, ranching derived from the schedule F, or IRS form 4835 or comparable form. A. The average of the adjusted gross income as defined above and reported to the IRS for the applicable 3 years, was \$2.5 million or less. If "NO", proceed to Item 10B. B. The average of the amount represented to be from farming, ranching or forestry interests as reported to the IRS for the applicable years, was at least 75 percent of the amount used for Item 10A above.	Date (M unrelated and fore	NO
	C.	income from farming, ranching and forestry is derived from the Schedule F, IRS form 4835 or comparable form. A. The average of the adjusted gross income as defined above and reported to the IRS for the applicable 3 years, was \$2.5 million or less. If "NO", proceed to Item 9B. B. The average of the amount represented to be from farming, ranching, or forestry operations as reported to the IRS for the applicable years, was at least 75 percent of the amount used for Item 9A above. Signature Tax-exempt or Non-profit Organization For a tax-exempt and non-profit organization, the adjusted gross income is the income excluding any income from non-commercial activities as reported to the IRS. The income from farming, ranching derived from the schedule F, or IRS form 4835 or comparable form. A. The average of the adjusted gross income as defined above and reported to the IRS for the applicable 3 years, was \$2.5 million or less. If "NO", proceed to Item 10B. B. The average of the amount represented to be from farming, ranching or forestry interests as reported to the IRS for the applicable years, was at least 75 percent of the amount used for Item 10A above.	Date (M unrelated and fore	NO

--F Example of CCC-526 for 2003 Through 2007 (Continued)--

CCC-526 (Page 3 of 3) (10-15-03)

AVERAGE ADJUSTED GROSS INCOME

The Farm Security and Rural Investment Act of 2002 included average adjusted gross income as a payment eligibility requirement. Any individual or entity requesting certain 2003 through 2007 program payments will be subject to this provision. Any individual or entity that is determined to have an average adjusted gross income, as defined, that is less than 75 percent from farming, ranching or forestry operations and that exceeds \$2.5 million will be ineligible for any covered benefit during the applicable year.

DEFINITIONS AND OTHER INFORMATION

Average Adjusted Gross Income means the average of the adjusted gross income or comparable measure of the individual or entity over the preceding 3 tax years. For instance, if 2003 program benefits are requested, the tax years for average adjusted gross income determination would be 2002, 2001 and 2000.

Entity means a corporation, joint stock company, association, limited partnership, charitable organization, or similar entity, including any such entity or organization participating in the operation as a partner in a general partnership, a participant in a joint venture, a grantor in a revocable trust, or as a participant in a similar entity, as determined by the Secretary.

The manner in which the Adjusted Gross Income can be determined for an entity can be found in the regulations at 7 CFR Part 1400.

Commensurate Reduction means that any covered benefit issued to an entity, general partnership, or joint venture shall be reduced by an amount that is commensurate with the direct or indirect ownership interest the entity, general partnership, or joint venture of each individual who does not comply with the adjusted gross revenue requirement.

Certification of Compliance means that an individual or entity shall provide either a certification by a certified public accountant that the average adjusted gross income does not exceed the requirement; or provide information and documentation regarding the adjusted gross income through other procedures established by the Secretary.

Income from farming, ranching or forestry means income derived from producing crops, livestock, or unfinished raw forestry products

Special Rules for Certain Individual and Entities are applicable to those entities that are not required to file a tax return, and individuals and entities that did not have taxable income in one or more tax years used to determine the 3-year average. Please consult with personnel at your local FSA office or service center for more information.

EXAMPLES

Situation 1 - Joe Smith requests benefits from the Direct and Counter-Cyclical Payment Program and from a Conservation Reserve Program contract approved effective for 2003. Mr. Smith's average adjusted gross income exceeds \$2.5 million and was all from farming and livestock operations.

Determination - At least 75 percent of the average adjusted gross income was received from farming, ranching and forestry operations. Therefore, Mr. Smith complies with the adjusted gross income requirement and is eligible for the program benefits requested.

Situation 2 - Grace Jones is a share rent landowner and requests benefits from the Direct and Counter-Cyclical Payment Program on a contract with her tenant. Ms. Jones' average adjusted gross income was less than \$2.5 million and over 75 percent was from non-agricultural interests.

Determination - Less than 75 percent of the average adjusted gross income was from farming, ranching and forestry, but the amount was less than \$2.5 million. Therefore, Ms. Jones is eligible for the program benefits requested.

Situation 3 - William Davis is a share rent landowner and requests benefits from the Direct and Counter-Cyclical Payment Program on a contract with his

tenant. Mr. Davis' average adjusted gross income was greater than \$2.5 million and over 75 percent was from non-agricultural sources.

Determination - Less than 75 percent of the average adjusted gross income was from farming, ranching and forestry, and exceeds \$2.5 million. Therefore, Mr. Davis is ineligible for the program benefits requested.

Situation 4 - Mark Johnson is a 25 percent stockholder in Johnson Farms, Inc. Johnson Farms requests benefits from the Direct and Counter-Cyclical Payment Program. The average adjusted gross income for Johnson Farms was all from farming and ranching. The average adjusted gross income for each of the stockholders was mostly from non-agricultural sources and the amounts were less than \$2.5 million with the exception of Mark.

Determination - Any program benefit issued to an entity, general partnership, or joint operation shall be reduced by an amount commensurate with the direct or indirect ownership interest of an individual or entity who has an average adjusted gross income in excess of \$2.5 million. Therefore, Johnson Farms is eligible for the benefits requested, but reduced by the 25 percent, which represents the interest held by Mark.

*--G Example of CCC-526 for 2008

CCC-526	U.S. DEPARTMENT OF AGRICULTURE	1. County FSA Office or Service Center Address (Include Zip Code)
06-12-08)	Commodity Credit Corporation	
AVERAGE A	2008 PAYMENT ELIGIBILITY	TION
AVEIRAGE	BOOSTED GROSS INCOME CERTIFICA	
	lect the following information is Food, Conservation, approval mandated by the Paperwork Reduction Act	and Energy Act of 2008. This authority allows for the collection of information of 1995.
of 2008 and The informal benefits sub determinatio State or Fed is subject to result in civil	the regulations at 7 CFR Part 1400, as it applied to a tion will be used to establish payment eligibility in acc tion to these provisions. Providing this information is no fi ineligibility for program benefits. This informatio teral law enforcement agencies, and in response to o verification by the Commodily Credit Corporation. A	y Act of 1974 (5 USC 552a), as amended. The Food, Conservation and Energy Act 007 crops, authorize the collection of the information required by this certification. ordance with the requirements of the law for applicants who are requesting program voluntary; however, failure to furnish the requested information will result in a n may be used by and provided to other agencies, IRS, Department of Justice, other rders of a court magistrate, or administrative tribunal. All information provided herein s provided in various statutes, failure to provide true and correct information may enalties or pursuit of other remedies. PLEASE RETURN THIS COMPLETED
. Individual or Enti	ty's Name and Address (Include Zip Code)	3. Program Year
		2008
		4. Identification Number (SSN or Tax ID No. last 4 digits)
		ere reviewed;
this certification it is my responsertification; evidence such	n of average adjusted gross income is true and corresibility to timely notify FSA in writing of any changes in as tax records, certified public accountant's certification (Check One) Individual (Complete Item 6)	immediately preceding the year specified in Item 3 above;
this certification it is my responsertification; evidence such	n of average adjusted gross income is true and corresibility to timely notify FSA in writing of any changes in as tax records, certified public accountant's certification (Check One)	immediately preceding the year specified in Item 3 above; the unless changes or revisions are submitted; in the farming, ranching or forestry operation, or financial status that may affect this on, or other documentation may be required to validate this certification. Limited Partnership, Limited Liability Company, Limited Liability
this certification it is my respondent certification; evidence such Type of Operation Type of Operation Individual For ranching or fore: A. The average	n of average adjusted gross income is true and corresibility to timely notify FSA in writing of any changes in as tax records, certified public accountant's certificat in (Check One) Individual (Complete Item 6) Trust or Estate (Complete Item 7) Corporation (Complete Item 8) Individuals that file the IRS Form 1040, specific linestry operations. The income from farming, ranching of the adjusted gross income, as specified on the IR	immediately preceding the year specified in Item 3 above; at unless changes or revisions are submitted; an the farming, ranching or forestry operation, or financial status that may affect this on, or other documentation may be required to validate this certification. Limited Partnership, Limited Liability Company, Limited Liability Partnership or Similar Entity (Complete Item 9) Tax-Exempt Organization (Complete Item 10) es on the form represent the adjusted gross income and the income from farming, or forestry is derived from the schedule F, IRS form 4835 or comparable form. S Form 1040 (or similar item on IRS Forms for YES NO
this certification it is my respondent from the certification; evidence such Type of Operation Individual For ranching or fore: A. The average individuals)	n of average adjusted gross income is true and corresibility to timely notify FSA in writing of any changes if as tax records, certified public accountant's certificat in (Check One) Individual (Complete Item 6) Trust or Estate (Complete Item 7) Corporation (Complete Item 8) individuals that file the IRS Form 1040, specific limitary operations. The income from farming, ranching of the adjusted gross income, as specified on the IR of the applicable 3 years, was \$2.5 million or less.	immediately preceding the year specified in Item 3 above; at unless changes or revisions are submitted; an the farming, ranching or forestry operation, or financial status that may affect this on, or other documentation may be required to validate this certification. Limited Partnership, Limited Liability Company, Limited Liability Partnership or Similar Entity (Complete Item 9) Tax-Exempt Organization (Complete Item 10) es on the form represent the adjusted gross income and the income from farming, or forestry is derived from the schedule F, IRS form 4835 or comparable form. S Form 1040 (or similar item on IRS Forms for YES NO
this certification it is my respondent for the such service of the such service. Type of Operation Type of Operation Individual For ranching or forest A. The average individuals) If "NO", produce the such service of the s	n of average adjusted gross income is true and corresibility to timely notify FSA in writing of any changes in as tax records, certified public accountant's certificat in (Check One) Individual (Complete Item 6) Trust or Estate (Complete Item 7) Corporation (Complete Item 8) Individuals that file the IRS Form 1040, specific linestry operations. The income from farming, ranching of the adjusted gross income, as specified on the IR	immediately preceding the year specified in Item 3 above; at unless changes or revisions are submitted; an the farming, ranching or forestry operation, or financial status that may affect this on, or other documentation may be required to validate this certification. Limited Partnership, Limited Liability Company, Limited Liability Partnership or Similar Entity (Complete Item 9) Tax-Exempt Organization (Complete Item 10) es on the form represent the adjusted gross income and the income from farming, or forestry is derived from the schedule F, IRS form 4835 or comparable form. S Form 1040 (or similar item on IRS Forms for YES NO
this certification: it is my respondentification; evidence such Type of Operation Individual For ranching or force: A. The average individuals) If "NO", profile. B. The average similar on Force.	as tax records, certified public accountant's certificat as tax records, certified public accountant's certificat in (Check One) Individual (Complete Item 6) Trust or Estate (Complete Item 7) Corporation (Complete Item 8) individuals that file the IRS Form 1040, specific linstry operations. The income from farming, ranching of the adjusted gross income, as specified on the IR of or the applicable 3 years, was \$2.5 million or less. onceed to Item 6B. of the amount reported to be from farming, ranching of the amount reported to be from farming, ranching of the amount reported to be from farming, ranching of the amount reported to be from farming, ranching of the amount reported to be from farming, ranching of the amount reported to be from farming, ranching of the amount reported to be from farming, ranching of the amount reported to be from farming, ranching of the amount reported to be from farming, ranching of the amount reported to be from farming, ranching of the amount reported to be from farming, ranching of the amount reported to be from farming, ranching of the amount reported to be from farming, ranching of the amount reported to be from farming, ranching of the amount reported to be from farming, ranching of the amount reported to be from farming, ranching of the amount reported to be from farming, ranching of the amount reported to be from farming, ranching of the amount reported to be from farming.	immediately preceding the year specified in Item 3 above; at unless changes or revisions are submitted; an the farming, ranching or forestry operation, or financial status that may affect this on, or other documentation may be required to validate this certification. Limited Partnership, Limited Liability Company, Limited Liability Partnership or Similar Entity (Complete Item 9) Tax-Exempt Organization (Complete Item 10) es on the form represent the adjusted gross income and the income from farming, or forestry is derived from the schedule F, IRS form 4835 or comparable form. S Form 1040 (or similar item on IRS Forms for YES NO

--*

*--G Example of CCC-526 for 2008 (Continued)

-	RTIFICATION OF AVERAGE ADJUSTED GROSS INCOME (Continuation)		
	Trust or Estate For a trust or estate, the adjusted gross income is the total income and charitable contributions reported recomparable forms. The income for farming, ranching and forestry is derived from the Schedule F, IRS form 4835 or or the schedule F. IRS form 4835 or or the s		
,	A. The average of the adjusted gross income as defined above, and reported to the IRS for the applicable 3 years, was \$2.5 million or less.	YES	NO 🗌
	If "NO", proceed to Item 7B.		
]	3. The average of the amount represented to be from farming, ranching, or forestry operations as reported to the IRS for the applicable years, was at least 75 percent of the amount used for Item 7A above.	YES	NO 🗌
. :	Signature	Date (MM-	-DD-YYYY)
I	Corporation For a corporation, the adjusted gross income is the total of the final taxable income and any charitable com RS on Form 1120, or comparable forms. The income from farming, ranching and forestry is derived from the Schedule omparable form.		
	A. The average of the adjusted gross income as defined above and reported to the IRS for the applicable 3 years, was \$2.5 million or less.	YES	NO 🗌
	If "NO", proceed to Item 8B.		
]	 The average of the amount represented to be from farming, ranching, or forestry operations as reported to the IRS for the applicable years, was at least 75 percent of the amount used for Item 8A above. 	YES	NO
	Signature	Date (MM-	-DD-YYYY)
. 1	Limited Partnership (LP), Limited Liability Company (LLC), Limited Liability Partnership (LLP) or Similar En the adjusted gross income is the total income from trade or business activities plus guaranteed payments to the members		P, LLC or LLP,
t i	Limited Partnership (LP), Limited Liability Company (LLC), Limited Liability Partnership (LLP) or Similar En the adjusted gross income is the total income from trade or business activities plus guaranteed payments to the members income from farming, ranching and forestry is derived from the Schedule F, IRS form 4835 or comparable form. A. The average of the adjusted gross income as defined above and reported to the IRS for the applicable 3 years, was		P, LLC or LLP,
t i	Limited Partnership (LP), Limited Liability Company (LLC), Limited Liability Partnership (LLP) or Similar Enhe adjusted gross income is the total income from trade or business activities plus guaranteed payments to the members neome from farming, ranching and forestry is derived from the Schedule F, IRS form 4835 or comparable form. A. The average of the adjusted gross income as defined above and reported to the IRS for the applicable 3 years, was \$2.5 million or less.	as reported to	P, LLC or LLP, o the IRS. The
). I t i	Limited Partnership (LP), Limited Liability Company (LLC), Limited Liability Partnership (LLP) or Similar Enhe adjusted gross income is the total income from trade or business activities plus guaranteed payments to the members neome from farming, ranching and forestry is derived from the Schedule F, IRS form 4835 or comparable form. A. The average of the adjusted gross income as defined above and reported to the IRS for the applicable 3 years, was \$2.5 million or less. If "NO", proceed to Item 9B.	as reported to	P, LLC or LLP, o the IRS. The
). I t i	Limited Partnership (LP), Limited Liability Company (LLC), Limited Liability Partnership (LLP) or Similar Enhe adjusted gross income is the total income from trade or business activities plus guaranteed payments to the members neome from farming, ranching and forestry is derived from the Schedule F, IRS form 4835 or comparable form. A. The average of the adjusted gross income as defined above and reported to the IRS for the applicable 3 years, was \$2.5 million or less.	as reported to	P, LLC or LLP, o the IRS. The
). I t i	Limited Partnership (LP), Limited Liability Company (LLC), Limited Liability Partnership (LLP) or Similar Enhe adjusted gross income is the total income from trade or business activities plus guaranteed payments to the members neome from farming, ranching and forestry is derived from the Schedule F, IRS form 4835 or comparable form. A. The average of the adjusted gross income as defined above and reported to the IRS for the applicable 3 years, was \$2.5 million or less. If "NO", proceed to Item 9B. B. The average of the amount represented to be from farming, ranching, or forestry operations as reported to the IRS	as reported to YES YES YES	P, LLC or LLP, o the IRS. The
D. I t i i i i i i i i i i i i i i i i i i	Limited Partnership (LP), Limited Liability Company (LLC), Limited Liability Partnership (LLP) or Similar Enhe adjusted gross income is the total income from trade or business activities plus guaranteed payments to the members income from farming, ranching and forestry is derived from the Schedule F, IRS form 4835 or comparable form. A. The average of the adjusted gross income as defined above and reported to the IRS for the applicable 3 years, was \$2.5 million or less. If "NO", proceed to Item 9B. 3. The average of the amount represented to be from farming, ranching, or forestry operations as reported to the IRS for the applicable years, was at least 75 percent of the amount used for Item 9A above.	YES YES Date (MM-	P, LLC or LLP, o the IRS. The NO NO DD-YYYY)
D. I t i	Limited Partnership (LP), Limited Liability Company (LLC), Limited Liability Partnership (LLP) or Similar Enhe adjusted gross income is the total income from trade or business activities plus guaranteed payments to the members income from farming, ranching and forestry is derived from the Schedule F, IRS form 4835 or comparable form. A. The average of the adjusted gross income as defined above and reported to the IRS for the applicable 3 years, was \$2.5 million or less. If "NO", proceed to Item 9B. 3. The average of the amount represented to be from farming, ranching, or forestry operations as reported to the IRS for the applicable years, was at least 75 percent of the amount used for Item 9A above. Signature Fax-exempt Organization For a tax-exempt organization, the adjusted gross income is the unrelated business taxable income excluding any income from non-commercial activities as reported to the IRS. The income from farming, ranching, ranching, ranching, ranching, ranching, ranching any income from non-commercial activities as reported to the IRS.	YES YES Date (MM-	P, LLC or LLP, o the IRS. The NO NO DD-YYYY)
D. I t i	Limited Partnership (LP), Limited Liability Company (LLC), Limited Liability Partnership (LLP) or Similar Enhe adjusted gross income is the total income from trade or business activities plus guaranteed payments to the members income from farming, ranching and forestry is derived from the Schedule F, IRS form 4835 or comparable form. A. The average of the adjusted gross income as defined above and reported to the IRS for the applicable 3 years, was \$2.5 million or less. If "NO", proceed to Item 9B. 3. The average of the amount represented to be from farming, ranching, or forestry operations as reported to the IRS for the applicable years, was at least 75 percent of the amount used for Item 9A above. Signature Fax-exempt Organization For a tax-exempt organization, the adjusted gross income is the unrelated business taxable income excluding any income from non-commercial activities as reported to the IRS. The income from farming, ranchiderived from the schedule F, or IRS form 4835 or comparable form. A. The average of the adjusted gross income as defined above and reported to the IRS for the applicable 3 years, was	YES Date (MM-ing and forests	P, LLC or LLP, o the IRS. The NO NO DD-YYYY) ry would be
9. I t i	Limited Partnership (LP), Limited Liability Company (LLC), Limited Liability Partnership (LLP) or Similar Enhe adjusted gross income is the total income from trade or business activities plus guaranteed payments to the members income from farming, ranching and forestry is derived from the Schedule F, IRS form 4835 or comparable form. A. The average of the adjusted gross income as defined above and reported to the IRS for the applicable 3 years, was \$2.5 million or less. If "NO", proceed to Item 9B. 3. The average of the amount represented to be from farming, ranching, or forestry operations as reported to the IRS for the applicable years, was at least 75 percent of the amount used for Item 9A above. Signature Fax-exempt Organization For a tax-exempt organization, the adjusted gross income is the unrelated business taxable income excluding any income from non-commercial activities as reported to the IRS. The income from farming, ranchiderived from the schedule F, or IRS form 4835 or comparable form. A. The average of the adjusted gross income as defined above and reported to the IRS for the applicable 3 years, was \$2.5 million or less.	YES Date (MM-ing and forests	P, LLC or LLP, o the IRS. The NO NO DD-YYYY) ry would be

--*

*--G Example of CCC-526 for 2008 (Continued)

CCC-526 (Page 3 of 3) (06-12-08)

AVERAGE ADJUSTED GROSS INCOME

The Food, Conservation, and Energy Act of 2008 included average adjusted gross income as a payment eligibility requirement. Any individual or entity requesting certain program payments will be subject to this provision. Any individual or entity that is determined to have an average adjusted gross income, as defined, that is less than 75 percent from farming, ranching or forestry operations and that exceeds \$2.5 million will be ineligible for any covered benefit during the applicable year.

DEFINITIONS AND OTHER INFORMATION

Average Adjusted Gross Income means the average of the adjusted gross income or comparable measure of the individual or entity over the preceding 3 tax years. For instance, if 2008 program benefits are requested, the tax years for average adjusted gross income determination would be 2007, 2006 and 2005.

Entity means a corporation, joint stock company, association, limited partnership, charitable organization, or similar entity, including any such entity or organization participating in the operation as a partner in a general partnership, a participant in a joint venture, a grantor in a revocable trust, or as a participant in a similar entity, as determined by the Secretary.

The manner in which the Adjusted Gross Income can be determined for an entity can be found in the regulations at 7 CFR Part 1400

Commensurate Reduction means that any covered benefit issued to an entity, general partnership, or joint venture shall be reduced by an amount that is commensurate with the direct or indirect ownership interest the entity, general partnership, or joint venture of each individual who does not comply with the adjusted gross revenue requirement.

Certification of Compliance means that an individual or entity shall provide either a certification by a certified public accountant that the average adjusted gross income does not exceed the requirement; or provide information and documentation regarding the adjusted gross income through other procedures established by the Secretary.

Income from farming, ranching or forestry means income derived from producing crops, livestock, or unfinished raw forestry products.

Special Rules for Certain Individual and Entities are applicable to those entities that are not required to file a tax return, and individuals and entities that did not have taxable income in one or more tax years used to determine the 3-year average. Please consult with personnel at your local FSA office or service center for more information.

EXAMPLES

Situation 1 - Joe Smith requests benefits from the Direct and Counter-Cyclical Payment Program and from a Conservation Reserve Program contract approved effective for 2008. Mr. Smith's average adjusted gross income for the three previous tax years exceeds \$2.5 million and was all from farming and livestock operations.

Determination - At least 75 percent of the average adjusted gross income was received from farming, ranching and forestry operations. Therefore, Mr. Smith complies with the adjusted gross income requirement and is eligible for the program benefits requested.

Situation 2 - Grace Jones is a share rent landowner and requests benefits from the 2008 Direct and Counter-Cyclical Payment Program on a contract with her tenant. Ms. Jones' average adjusted gross income for the years 2007, 2006, and 2005 was less than \$2.5 million and over 75 percent was from non-agricultural interests.

Determination - Less than 75 percent of the average adjusted gross income was from farming, ranching and forestry, but the amount was less than \$2.5 million. Therefore, Ms. Jones is eligible for the program benefits requested.

Situation 3 - William Davis is a share rent landowner and requests benefits from the 2008 Direct and Counter-Cyclical Payment Program on a contract with his tenant. Mr. Davis' average adjusted gross income for the years 2007, 2006, 2005 was greater than \$2.5 million and over 75 percent was from non-agricultural sources.

Determination - Less than 75 percent of the average adjusted gross income was from farming, ranching and forestry, and exceeds \$2.5 million. Therefore, Mr. Davis is ineligible for the program benefits requested.

Situation 4 - Mark Johnson is a 25 percent stockholder in Johnson Farms, Inc. Johnson Farms requests benefits from the 2008 Direct and Counter-Cyclical Payment Program. The average adjusted gross income for the years 2007, 2006, and 2005 for Johnson Farms was all from farming and ranching. The average adjusted gross income for each of the stockholders was mostly from non-agricultural sources and the amounts averaged less than \$2.5 million with the exception of Mark.

Determination - Any program benefit issued to an entity, general partnership, or joint operation shall be reduced by an amount commensurate with the direct or indirect ownership interest of an individual or entity who has an average adjusted gross income in excess of \$2.5 million mark failed to comply with AGI limitation. Therefore, Johnson Farms is eligible for the benefits requested, but reduced by the 25 percent, which represents the interest held by Mark.

Rules for Special Cases

A Acceptable Documentation

- *--For an individual or entity, including a foreign individual or entity, that does not have tax--* records or is not required to file tax returns, acceptable forms of documentation of AGI may include, but are not limited to the following:
 - financial statements
 - annual public financial disclosures
 - annual budgets and statement of operations
 - other documentation as deemed acceptable by the reviewing authority.

B Churches, Clubs, Fraternal Organizations, Societies, and Similar Associations

Individuals who attend a church or belong to a club, fraternal organization, association, or similar type of entity that is requesting payments or benefits:

- do not hold an ownership interest in the entity
- are not required to submit an AGI certification for the entity to meet AGI provision.

C Multi-year Contracts and Agreements

For program contracts and agreements that extend more than 1 crop, program, or fiscal year, the average AGI determination will:

- be based on the 3 tax years preceding the year for which the contract or agreement is approved
- apply for the entire term of the contract or agreement.

Rules for Special Cases (Continued)

*--D Succession-in-Interest

The average AGI limitation does not apply to multi-year contracts, such as a CRP contract, that were effective before October 1, 2002. The average AGI provision was not part of the original contract or agreement when executed.

If succession occurs to a multi-year contract or agreement that was effective:

- **before** FY 2003, the successor(s) **will not** be subject to AGI provisions on this contract or agreement
- for FY 2003 or subsequent years, the successor(s) will be subject to AGI provisions on this contract or agreement.--*

632 Determination of AGI and Average AGI

A Determining AGI

Determine AGI according to the following table.

IF certification is by	THEN AGI is the			
an individual filing a	amount reported as AGI on the final Federal tax return for the			
separate tax return	individual for the applicable year.			
an individual filing a	full amount reported as AGI on the final Federal tax return for			
joint tax return	the applicable year.			
	Exception: A certification is provided by a certified public			
	accountant or an attorney that specifies what the			
	amounts would have been if separate tax returns			
	would have been filed for the applicable year.			
a LLC, LLP, LP, or	income from trade or business activities plus the amount of			
similar type of	guaranteed payments to the members as reported on the final			
organization	Federal tax returns for the applicable year.			
an estate or trust	adjusted total income plus charitable deductions as reported on			
	the final Federal tax return for the applicable year.			
a corporation, including	total taxable income plus the amount of charitable contributions			
subchapter S corporation	as reported on the final Federal tax return for the applicable year.			
a tax-exempt or	unrelated business taxable income as reported to IRS less any			
non-profit organization	income that CCC determines to be from noncommercial sources.			

Note: See Exhibit 10 for examples of IRS tax return forms.

632 Determination of AGI and Average AGI (Continued)

*--B Using IRS Data for AGI Determination

The following table provides guidance on AGI determination using data reported to IRS.

IF determining AGI	THEN see	
for	IRS Form	AND use the amount entered on
individuals	1040	• line 37 (AGI) for 2005
		• line 36 (AGI) for 2004
		• line 34 (AGI) for 2003
		• line 35 (AGI) for 2002
		• line 33 (AGI) for 2001
		• line 33 (AGI) for 2000 .
LLC's, LLP's, LP's, or	1065	line 22 (total income from trade or business)
other similar type		plus
organization		line 10 (guaranteed payments to partners)
		(For the years 2000 through 2005.)
estates or trusts	1041	line 17 (AGI)
		plus
		line 13 (charitable deductions)
		(F. d. 2000 d. 1.2005.)
	1120	(For the years 2000 through 2005.)
corporations	1120	line 30 (total taxable income)
		plus
		line 19 (charitable contributions)
		(For the years 2000 through 2005.)
tax-exempt or charitable	990-T	line 34 (unrelated business taxable income)
organizations))U-1	minus
organizations		income that CCC determined to be from
		non-commercial activity.
		The commercial activity.
		(For the years 2000 through 2005.)

Note: Variations of the referenced tax forms or comparable forms may apply in which the line items for the appropriate income amounts will be different.--*

632 Determination of AGI and Average AGI (Continued)

C Determining Average AGI (Continued)

Determine the average AGI according to the following table.

IF determination is for an:	THEN average AGI is the average:
• individual	of AGI, including losses for the 3 tax years immediately preceding the applicable crop, program, or FY.
• entity in business in existence for all of the applicable 3-year period	Note: This includes entities not required to file a Federal tax return, or an entity that did not have taxable income in 1 or more years of the applicable 3-year period.
entity not in business for all of	AGI, including losses for only those years in the base
the applicable 3-year period	period that the new entity was in business.

*--D Average AGI Exceeds \$2.5 Limitation

When the average AGI is greater than \$2.5 million, a comparison **must** be made to determine if less than 75 percent of the average AGI was derived from farming, ranching, or forestry operations.

Individuals - see IRS Form 1040; compare the 3-year average of line 18 (farm income or loss) with the average AGI, as determined for the same time period.

LLC's, LLP's, or LP's and other similar organizations - see IRS Form 1065; compare the 3-year average of line 5 (farm income or loss) with average AGI, as determined for the same time period.

Estates and Trusts - see IRS Form 1041; compare the 3-year average of line 6 (farm income or loss) with the average AGI, as determined for the same time period.

Corporations - see IRS Form 1120; compare the 3-year average of line 10 (other income per Schedule F) with the average AGI, as determined as for the same time period.

Tax-Exempt or Charitable Organizations - see IRS Form 990-T; compare the 3-year average of line 8 (interest, annuities, royalties, and rents per Schedule F) with the average AGI, as determined for the same time period.

Note: Exceptions may be applicable to the 3-year base period.

E AGI Compliance Worksheet

For AGI compliance determinations, use Worksheet 10 in paragraph 688.--*

632 Determination of AGI and Average AGI (Continued)

F Rule for "New" Entity

A new entity shall not be considered "new" to the extent that it takes over an existing operation and has any elements of common ownership or interests with the preceding entity, or individuals and entities, with an interest in the "old" entity.

The income of the "old" entity will be averaged with the income of the "new" entity for the base period if any of the elements of commonality are present.

Example for 2003: Twin Farms Corporation (TFC) is comprised of John Smith (50 percent) and John Smith (50 percent).

The average AGI from the years 2000, 2001, and 2002 for TFC was \$3 million and less than 75 percent was derived from farming, ranching, or forestry operations.

TFC was determined ineligible for 2003 program benefits as a result of exceeding the average AGI limitation. TFC had \$3 million in AGI for 2003.

Example for 2004: Smith LLC is comprised of John Smith (5 percent), Joe Smith (5 percent), and TFC (90 percent).

Smith LLC takes over the farming operation previously represented as that of the TFC.

The average AGI for Smith LLC for 2004 payment eligibility purposes will be \$3 million, the average of AGI of Smith LLC and TFC for the years 2001, 2002, and 2003. Smith LLC is ineligible for 2004 program benefits subject to the average AGI limitation.

633 Selecting Cases for Review

A Selecting Cases

Reviews for compliance with AGI requirement may:

- be initiated by COC or STC representative
- be selected on a nation-wide basis by DAFP.

B Verifying Compliance

Information necessary to verify compliance includes but is not limited to the following:

- Federal and State income tax returns
- financial statements
- balance sheets
- reports prepared for other government agencies
- information prepared for a private lender
- other credible information of income for the qualification period.

Note: Federal and State income tax information may be requested by the reviewing authority if that is the only means to establish compliance with AGI provisions.

The reviewing authority shall make every effort to safeguard the confidentiality of the information provided.

Note: Information provided by program participants to verify compliance with the provisions of this part shall not be subject to any requests submitted under FOIA.

C Notification of Selection

Program participants selected for review shall be notified in writing of:

- the nature and reason for the review
- suggested sources and types of information most helpful
- the established deadline to submit the information
- consequences of failing to timely provide the requested information.

633 Selection of Cases for Review (Continued)

D Failure to Provide Information

Failure to timely provide correct and accurate information to establish compliance with AGI requirement will result in any of the following:

- ineligibility for all program payments subject to this requirement for the applicable year
- required refund of all such program benefits affected
- possible civil suit or criminal prosecution.

If requested information is not timely provided:

- notify the program participant of the ineligibility for payments from the affected programs
- include appeal rights according to 1-APP.

634 Commensurate Reduction

A Commensurate Reduction of Payments

[7 CFR 1400.603] Any payment and benefit earned by an entity or joint operation shall be reduced by an amount that is commensurate with the direct and indirect interest of any member or shareholder who either:

- is determined to have an average AGI in excess of the limitation
- fails to timely submit a certification statement.

Ownership interest in an entity shall be reviewed to the fifth level, if applicable, to determine applicable commensurate share reductions.

Note: If at the fifth level the ownership interest is not held by an individual, then that share represented by such interest is not be eligible for payment or benefits.

The reduction in payment and benefits applies to:

- the crop, program, or FY
- all program payments and benefits to which AGI applies.

635 Average AGI and NRCS Program

A Data-sharing with NRCS

NRCS:

- administers some programs for which payments and benefits subject to the average AGI limitation are issued
- has the responsibility of program coordination and delivery.

FSA has the responsibility for the data collection and determination of AGI compliance for those program participants.

Upon request from NRCS, FSA will supply AGI compliance data for the participants specified in that request.

If the participant is on FSA records as a program participant in FSA administered programs, FSA will provide the following:

- AGI certification statement submitted by that producer
- a cover letter that states whether this individual or entity was considered in compliance with AGI, based on the information provided
- screen print of the eligibility file that shows the 'value' set for the corresponding AGI compliance determination for the producer.

This certification will be continuous for subsequent years unless the participant revises such certification, or FSA determines otherwise.

If a statement is not on file:

- FSA will request such certification from the such program participant
- FSA will make the corresponding AGI compliance determination
- provide same notice as specified above.

636-649 (Reserved)

Part 7 End-of-Year Reviews

650 Overview

A Introduction

The determinations required by this handbook are made by the reviewing authority based on the producer's certification of the farming operation as represented on CCC-502

--and CCC 526 supporting documents.--

To maintain the integrity of payment limitation and payment eligibility provisions, end-of-year reviews are conducted to ascertain that farming operations were carried out as represented when initial determinations were made.

B In This Part

The following sections are included in this part.

Section	Title	Page
1	Selection and Notification	7-2
2	Documentation	7-31
3	Conducting Reviews	7-56
4	Reports	7-181

*--Section 1 Selection and Notification

651 Overview

A Introduction

This section provides instructions for selecting and notifying producers of the end-of-year review.

B In This Section

The following paragraphs are included in this section.

Paragraph	Title	Page
651	Overview	7-2
652	Selection Process	7-3
653	Producer Notification	7-5
654-660	Reserved	

*

A

Introduction

Producers selected for an end-of-year review may be chosen for the following reasons:

- a judgmental selection by DAFP
- a required spot check
- an additional case selected for review by the reviewing authority.

B Judgmental Selection

A judgmental selection is performed on a nationwide basis to select producers for review using criteria including, but not limited to:

- the restructure of a farming operation in the past year by the addition of a new partner, deletion of a partner, change in stockholders, etc.
- the formation of a new farming operation in the past year
- a comparison of farming operations to determine whether an individual is involved in more than 1 operation
- farming operations earning more than a specified dollar amount.

C Required Spot Checks

A default determination made according to paragraph 466 must be selected as an end-of-year review if the proper determination made according to paragraph 467 differed from the default determination.

--Note: Determinations involving FSA employees are required to be selected-- for review only if selected according to this paragraph.

Continued on the next page

D

Additional Cases

In addition to those cases which are judgmentally selected, or otherwise required to be selected, the following cases will also be selected for end-of-year review:

- any case which the reviewing authority has reason to believe the farm operating plan was not followed as represented
- any cases considered necessary by a State Office representative to maintain program integrity.

E Timing End-of-Year Reviews

Complete end-of-year reviews by the date established by STC, according to paragraph 530.

F Waiver Authority for State Offices

State Offices may waive judgmentally selected end-of-year reviews under the following circumstances:

- farming operations involving **only** a husband and wife
- •*--farming operation was previously reviewed in the last 3 years, did not--* receive an adverse determination, and the reviewing authority has no reason to believe there has been changes which affect the original determination
- farming operation is an entity with no embedded entities and members do not have other farming interests receiving program payments
- farming operations with **all** land meeting the landowner exemption
- farming operation did not participate in any program in the year selected.

Notes: State Offices shall include the number of any waived judgmentally selected reviews in the remarks sections of the final CCC-502EYR.

Any waiver request not within State Offices' approval authority may be sent to DAFP, along with adequate justification to support the request.

A

Introduction

After being notified, the producer is responsible for providing requested documents in a timely manner. This paragraph contains information to be included in the producer notification letter and explains what the producer must do after receiving the notification letter.

B Producer Notification

Producers who are required to submit documents shall be notified about their selection for an end-of-year review no later than 90 calendar days before the end-of-year review completion date established by STC according to paragraph 530.

The notification letter shall contain the following:

- purpose of the end-of-year review
- documents required to be submitted
- the requirement to submit documents to the County Office within 30 calendar days
- actions that will be taken if documents are not submitted
- notification that the producer will receive results of the end-of-year
 --review when the review is complete.--

Continued on the next page

 \mathbf{C}

Producer Responsibility It is the responsibility of the producer to submit requested documents within 30 calendar days from the date requested.

Note: It is recognized that some requested documents, such as crop sales documents, may not be available when the producer submits other documentation. The producer must submit all documents that are available at the time. The reviewing authority shall schedule followup action to obtain additional information if necessary.--*

Continued on the next page

653 Producer Notification (Continued)

D Sample Notification Letter

This is an example of a letter notifying a producer of being selected for an **end-of-year review**.

*--

[Letterhead]

Any County FSA Office 502 Spotcheck Ave. Some City, US 55555

Date

Wandering Brook, Inc. Fred Friendly, President 777 Lucky Day Road Some City, State 55555

Dear Mr. Friendly:

Your farming operation has been selected for a 200X payment limitation and payment eligibility end-of-year review.

End of year reviews are conducted annually on a number of farming operations and producers that are participants in various FSA administered programs. Initial payment eligibility and payment limitation determinations are made based on the producer's certification of how the farming operation will be conducted for the year. Producers certified that their average adjusted Gross Income (AGI) for the applicable year was either below \$2.5 million or that at least 75 percent of the average AGI was derived from farming, ranching or forestry operations.

To ensure overall program integrity, it is necessary that the producer's farming operation be reviewed and documented. The producer's adjusted gross income for the three previous years must also be reviewed and verified. Accordingly, your farming operation will be reviewed to determine whether the operation was conducted in 200X as represented on CCC-502, Farm Operating Plan for Payment Eligibility Review, on which the initial payment eligibility and payment limitation determinations based. In addition, your adjusted gross income will be reviewed for the previous three years to determine whether your average AGI was less than \$2.5 million, or at least 75 percent of your average AGI was derived from farming, ranching or forestry, as certified on CCC-526, or other statements prepared by an attorney or certified public accountant.

[Delete the following paragraphs that are not applicable to the producer.]

To verify capital contributions, documents and information are required as follows:

- operating loan documents
- income and expense ledgers
- canceled checks for expenditures, such as:
 - fertilizer
 - seed
 - fuel
 - equipment leases and purchases
 - land leases and purchases
 - hired labor and management
 - any other farming operation expenditures.

--*

*--653 Producer Notification (Continued)

D Sample Notification Letter (Continued)

To verify land contributions, documents and information are required as follows:

- lease agreements
- sales contracts
- property tax statements
- canceled checks associated with land.

To verify equipment contributions, documents and information are required as follows:

- equipment listings
- lease agreements
- purchase contracts
- canceled checks associated with equipment.

To verify labor contributions, documents and information are required as follows:

- documentation of who provided actual labor contributions and type of labor
- employee time sheets or books, if applicable
- canceled checks for hired labor, if applicable.

To verify management contributions, documents and information are required as follows:

- documentation of who provided actual management contributions and specific duties
- · canceled checks for hired management
- documents showing signature of individual involved in management, such as:
 - canceled checks for significant purchases
 - loan documents
 - lease and purchase agreements
 - sales documents.

Other documents and information necessary to make a complete review includes, but is not limited to, the following:

- crop sales documents
- warehouse ledgers
- · gin ledgers
- corporation papers, including documentation of share ownership

--*

653 Producer Notification (Continued)

D Sample Notification Letter (Continued)

*__

- partnership agreements or articles of partnership
- trust agreements
- legal documents and contracts
- accounting records
- court records
- crop insurance documents
- complete copies of Federal income tax returns filed with IRS for the years specified 200X, 200X, 200X.

Note: Applies for all members of producers that are entities and/or joint operations.

Please provide the requested information to this office within 30 calendar days of the date of this letter. We will photocopy and return the documents and written information you submit. Copies of the documents and information will be forwarded to the individual(s) who will be conducting the actual review and documenting their findings. The (*Any County FSA Committee or State FSA Office, as applicable*) will then make determinations based on findings-of-fact supported by the documents and information you provide. Therefore, it is important that you provide complete and accurate documentation.

You may also be contacted for an interview to obtain additional information and clarification concerning contributions to the farming operation and transactions about the farming operation. During the interview, you may be requested to provide access to additional records.

Upon completion of the review, you will be notified of the results of the review and any further action required.

If, within 30 calendar days of the date of this letter, you have **not** provided adequate documentation for the reviewing authority to make its findings and determinations, you will be:

- determined ineligible for the 200X crop, program or fiscal year benefits
- notified of the revised determination, and given appeal rights
- required to refund payments earned as a result of the previous payment eligibility and payment limitation determination.

Thank you for your cooperation. If you have any questions, please contact this office.

Sincerely,

James E. Cricket County Executive Director

*

654-660 (Reserved)

*--Section 2 Documentation

661 Overview

A

Introduction

Producers selected for the end-of-year review must provide adequate documents for the reviewing authority to determine that the farming operation was carried out as represented when initial determinations were made.

B In This Section

The following paragraphs are included in this section.

Paragraph	Title	Page
661	Overview	7-31
662	Required Documentation	7-33
663	Failure to Provide Documentation	7-37
664-670	Reserved	

Required Documentation

A Introduction

This paragraph contains instructions for obtaining documents to verify the entries made on *--CCC-502 and CCC-526.--*

B What to Verify

The reviewing authority must obtain adequate documents to verify that:

- inputs used to determine significant contributions to the farming operation were significant
- contributions were commensurate with claimed shares of the farming operation
- contributions were at risk
- the "person" determination is correct
- "permitted entity" designation was proper based upon ownership shares of an entity

Note: This applies only to entities where individuals were required to designate "permitted entities."

- land ownership has been accurately reported when the landowner rules were used in the original determination
- •*--average AGI of the individual or entity was in compliance with certification and the \$2.5 million AGI limitation--*
- any other pertinent factors used in making the original determination are substantiated.

C Filing Evidence

County Office personnel shall photocopy documents obtained during the end-of-year review *--process. File the photocopies with other payment limitation documents. A sufficient number of documents used to make the determination must be filed to support the determination made by the reviewing authority.--*

Required Documentation (Continued)

D Examples of Required Documents

Adequate documentation is required to verify whether contributions are commensurate and significant. This table lists examples of documents used to verify these contributions.

Contribution	Examples of Documents
Capital	Operating loan documents
	Income and expense ledgers
	Canceled checks for expenditures, such as:
	• fertilizer
	• seed
	• chemicals
	• fuel
	 equipment leases and purchases
	 land leases and purchases
	* * *
	 hired labor or management
	 other farming operation expenditures
Land	Lease agreements
	Sales contracts
	Property tax statements
	Canceled checks associated with land
Equipment	Lease agreements
	Purchase contracts
	Equipment listings
	Canceled checks associated with equipment

Required Documentation (Continued)

D Examples of Required Documents (Continued)

Contribution	Examples of Documents			
Labor	Employee time sheets or books			
	Canceled checks for hired labor			
Management	Canceled checks for hired management			
	• Documents showing signature of person involved in management.			
	Examples: Canceled checks for significant purchases			
	Loan documents			
	Lease and purchase agreements			
	Sales documents			

E Examples of Other Documents Needed

Other documents that may be needed to make a complete review could include, but are not limited to, the following:

- crop sales documents
- warehouse ledgers
- gin ledgers
- corporation papers, including documentation of share ownership
- partnership agreements or articles of partnership
- trust agreements
- legal documents and contracts
- accounting records
- court records
- crop insurance documents
- •*--complete copies of federal income tax returns filed with IRS for the applicable years.--*

* * *

Failure to Provide Documentation

A Introduction

Producers selected for an end-of-year review must provide the reviewing authority with requested documents. This paragraph explains the adverse actions that will be taken if a producer does not comply with this requirement.

B Documentation Not Provided

A producer's failure to submit end-of-year review documentation shall result in the following actions.

IF the producer	THEN the producer shall be
 refuses to provide the requested 	determined not "actively engaged in farming"
information	*for the year of the review and all later years until eligibility can be re-established*
 does not provide information 	
within 30 calendar days	 notified of the revised determination, and given appeal rights
	 required to refund payments earned as a result of the previous "actively engaged in farming" determination, according to the applicable program handbook.
	Note: Follow 58-FI for issuing the initial notification letter.
	Note: This determination does not require COC action.

Note: The reviewing authority may extend the deadline to provide information if merited by unusual circumstances.

Failure to Provide Documentation (Continued)

C County Office Action

After a producer is determined not "actively engaged in farming" or ineligible for payment because of non-compliance with AGI provisions, County Offices shall update the eligibility records through the eligibility or entity file.

* * *

664-670 (Reserved)

Section 3 Conducting Reviews

671 Overview

A Introduction

This section provides the required action and worksheets to be used to conduct end-of-year reviews.

B In This Section

The following paragraphs are included in this section.

Paragraph	Title	Page
671	Overview	7-55
672	Responsibilities	7-57
673-676	Reserved	
677	Checklist of Documents Received	7-69
678	End-of-Year Review Checklist	7-73
679	Worksheet 1, Capital Contribution	7-81
680	Worksheet 2, Equipment Contribution	7-87
681	Worksheet 3, Land Contribution	7-93
682	Worksheet 4, Combination of Capital, Equipment, and Land	7-103
	Contributions	
683	Worksheet 5, Active Personal Labor Contribution	7-107
684	Worksheet 6, Active Personal Management Contribution	7-113
685	Worksheet 7, Combination of Active Personal Labor and Active	7-119
	Personal Management Contributions	
686	Worksheet 8, Substantive Change	7-123
687	Worksheet 9, "Persons" and Other Determinations	7-129
688	Worksheet 10, Adjusted Gross Income (AGI) Compliance	7-131
689-697	Reserved	
698	Worksheet 20, Summary of Findings	7-161
699-704	Reserved	

A

Introduction

This paragraph provides guidelines for required action for conducting end-of-year reviews.

B Review Teams

Members of the review team, established according to paragraph 531, shall:

- complete the review of all cases according to paragraph 652
- •*--obtain additional documentation directly from producers whenever it is needed to determine that actual farming operations are or are not in compliance with approved farm operating plans
- document end-of-year review conclusions and make recommendations for action by the initial review authority.--*

C Determinations by Initial Reviewing Authority

The reviewing authority that made the initial determination for the *--producer selected for end-of-year review shall:

- thoroughly review conclusions and recommendations submitted by the review team
- collect any additional information needed to make an informed determination.--*

Note: If the State Office made the initial determination for the producer, the State Office shall make the end-of-year review determination.

 \mathbf{D}

Required Action

Follow this table to determine required action and responsibility.

and

Responsibility

Step	Action	Responsibility
1	Producer selection	•*Judgmental selection: DAFP*
		All other cases: initial reviewing authority
2	Producer notification	Initial reviewing authority
3	Accumulation of requested information	Producer's designated control County Office
	Note: Documents shall be copied and returned to the producer.	
4	Assigning and coordinating reviews	State Office specialist
5	Reviewing documents and fact findings	Review team member or members under the supervision of the State Office specialist
6	Determination and producer notification	Initial reviewing authority
7	End-of-year reports	Designated control County OfficeState Office

672 Responsibilities (Continued)

E Discrepancies

Follow this table if discrepancies with the farm operating plan are discovered.

IF a discrepancy is discovered that	THEN notify the producer of
does not affect the original determination * * *	the discrepancy and confirm the original determination.
affects the original determination	 the not "actively engaged in farming" determination or other revised determination the amount of payments to refund, if applicable Note: See 58-FI.
	the producer's appeal rights.

673-676 (Reserved)

Δ	

Checklist

Use this checklist to indicate the documents submitted by the producer and initial and date.

If a contribution or determination is not applicable, ENTER " $\sqrt{}$ " beside N/A.

Name of Case	ID No	
	 -	

Contribution or Determination	Documentation Required	Initials and Date
Capital	 Operating loan documents Income and expense ledgers Canceled checks for expenditures, such as: fertilizer seed chemicals fuel equipment leases and purchases land leases and purchases livestock and livestock related purchases hired labor or management other farming operation expenditures specify: 	N/A
Land	 Lease agreements Sales contracts Property tax statements Canceled checks associated with land Other specify: 	N/A

__*

Contribution or Determination	Documentation Required	Initials and Date
Equipment	 Lease agreements Purchase contracts Equipment listings Canceled checks associated with equipment Other specify: 	N/A
Labor	 Employee time sheets or books Canceled checks for hired labor Other specify: 	N/A

--*

Contribution or Determination	Documentation Required	Initials and Date
Management	 Canceled checks for hired management Loan documents Lease and purchase agreements Sales documents Other	N/A
Commensurate	 Program documents specify: Crop sales documents Warehouse ledgers Gin ledgers Corporation papers, including ownership share Partnership agreements Trust agreements Legal documents and contracts Accounting records Court records * Crop insurance documents* Other specify: 	

Λ

Checklist

Follow the steps in this table to conduct end-of-year reviews. Attach documents and additional information as appropriate.

Name of Case	ID No.	

Step	Process	Action	Initials and Date
1	Producer selection	Indicate how the case was selected:	
		•* judgmental selection by DAFP*	
		 required spot check other case required by the reviewing authority. 	
2	Producer notification	Date of letter notifying producer of selection:	
		Note: The requested documents and information were	
		provided by the producer on	

Step	Process	Action	Initials and Date
3	Initial review of information	Review documents and information initially provided by the producer to determine whether an interview with the producer is required.	
		Note: Producers shall be interviewed before making end- of-year determinations unless the reason for not interviewing the producer is obvious and adequately justified in writing	
		Is interview with producer required?YesNo	
		• If yes:	
		date the producer was notifiedgo to step 4.	
		• If no:	
		 give justification for not interviewing the producer go to step 5. 	

Step	Process	Action	Initials and Date
4	Producer contact	Interview the producer(s) or representative of the selected case and obtain details of the farming operation and the method of operation for the crop year.	
		Note: Consider interviewing separately (without farm manager or principal spokesperson) those producers that are suspected of knowing nothing about the farming operation.	
		Date of producer interview	
		General interview information	
		In discussing the farming operation, does the producer's(s') description of the operation differ with other available information?YesNo	
		Note: If yes, explain.	
		If applicable, advise the producer(s) that accounting records will need to be reviewed and the lending agency of the producer(s) may need to be contacted to verify financing information.	

*

Step	Process	Action	Initials and Date
5	Determine value of farming operation	Was the total value of farming operation determined? YesNo • If yes, how was the value computed? • If no, how were significant contributions determined?	
6	Determine significant contributions	Determine whether all producers of the selected case made the significant "left-hand" and/or "right-hand" contribution as determined by the reviewing authority when making the initial determination. Notes: Complete worksheets 1 through 7 as applicable. See 1-PL, paragraphs 679 through 688. If the producer does not meet the requirements for the factors listed by COC, determine whether other factors would qualify the producer.	

__*

678 End-of-Year Review Checklist (Continued)

A Checklist (Continued)

			Initials
Step	Process	Action	and Date
7	Determine commensurate and at risk contributions	*Review documentation provided by the producer to support contributions. Determine whether the* producer's contributions are commensurate with the claimed share of profits or losses from the farming operation and at risk. See paragraphs 156 through 159. Note: If provided, review the producer's tax return to determine whether income or loss was distributed according to the claimed interest in the farming operation. Are the producer's contributions commensurate with the claimed share of the profits or losses from the farming operation?YesNo If yes, explain and justify. If no, explain and justify.	
8	Determine "persons"	Based on the information reviewed, determine whether the "person" determinations were correct. Complete worksheets 8 and 9, as applicable. See paragraphs 686 and 687.	

678 End-of-Year Review Checklist (Continued)

A Checklist (Continued)

Step	Process		Action	Initials and Date
9	Determine applicability	Determine whether cash-rent tenant, foreign person, scheme or device, or other rules apply.		
	of other rules	IF rules needed for	THEN see	
		cash-rent tenants	paragraphs 171 through 173.	
		foreign person	paragraphs 233 through 237.	
		scheme or device	paragraph 71.	
10	Average AGI limitation	See paragraphs 626 thro	ough 635	
11	Summary of findings	Summarize findings on documents and findings authority.		
		Note: See paragraph 6	98.	

Worksheet 1 Use this worksheet to determine whether capital qualified as a significant contribution.

Name of Case ID No.

Was capital used as a significant contribution? __ Yes __ No

- If yes, complete this worksheet.
- If no, go to worksheet 2.

Step	Action			
1	Determine how the capital used as a significant contribution was acquired.			
	Note: Check the appropriate block or blocks, and go to the corresponding step of this worksheet.			
	Direct out-of-pocket input by individual, entity, joint operation, or members of joint operation. Capital borrowed by individual, entity, joint operation, or member of joint operation.			
	Go to step 2.	Go to step 3.		

__*

Step	Action	
2	Determinations if direct out-of-pocket capital input	
	 If the capital was funded by an individual, entity, or member of the joint operation, were these contributions made directly to the farming operation? YesNo 	
	Note: If no, explain.	
	 If a joint operation in which the capital is contributed by a member or members of the joint operation rather than the joint operation itself, review member accounting records, checks, and loan documents to determine amounts invested. Was each member's contribution of capital commensurate with their share of the operation?YesNoN/A 	
	Note: If no, other contributions may justify the claimed share of the operation	
	• Interview the individual, entity representative, or member of the joint operation to ensure that capital contributions were out of pocket if not adequately established by documentation. Determine whether they borrowed the capital to provide their contribution.	
	Was capital borrowed? Yes No	
	If yes, go to step 3.If no, go to step 4.	

__*

Determination if capital was borrowed	
If the capital contribution was borrowed:	
• interview the producer to determine from whom the capital was borrowed, and annotate the lender's name	
indicate the percentage of capital contribution that was borrowed	
 review accounting records to determine whether the capital was contributed directly to the farming operation 	
arrange with the producer to contact the lender and review the loan file	
 was the loan acquired as a result of a loan being made to, guaranteed by, or secured by an individual, entity, member of a joint operation or any other joint operation with an interest in the farming operation? Yes No 	
Note: If yes, the capital contribution may not qualify as a significant contribution.	

__*

Step	Action
* * *	***
4	Determination of significant contribution
	Did the producer provide the initial reviewing authority an estimated expense report for the year? Yes No
	• If yes, verify that the contribution equals at least 50 percent of the estimated expenses.
	• If no, how did the reviewing authority determine that the individual's or entity's contribution was equal to 50 percent of the total capital necessary to conduct the farming operation?
	Based on the review of the capital represented by the farming operation as qualifying, did the farming operation or individuals meet the requirements for a significant contribution of capital? Yes No
	 If yes, the farming operation has met its significant "left-hand" contribution. If no:
	• the farming operation has not met the requirements for significant "left-hand" contributions without additional "left-hand" contributions
	• go to step 5.
5	Summarize the facts involved in this determination, develop findings as appropriate, and go to worksheet 2.

*--680 Worksheet 2, Equipment Contribution

A Worksheet 2	Use this worksheet to determine whether equipment qualified as a significant contribution.
Name of Case	ID No
Was equipment use	d as a significant contribution? Yes No

- If yes, complete this worksheet.
- If no, go to worksheet 3.

Step	Action	
1	Determine how the equipment used as a significant contribution was acquired.	
	Note: Check the appropriate block or blocks, and go to the corresponding step of this worksheet.	
	Owned by an operation or its members.	Leased by an operation or its members.
	Go to step 2.	Go to step 3.

__*

Step	Action
2	Equipment owned and contributed by individual, entity, or joint operation
	Did the farming operation or its members own all of the equipment used in the farming operation?YesNo
	Note: Review accounting or tax depreciating records, if provided, and other information to confirm ownership of the equipment by the individual, entity, or joint operation.
	If no, did the producer own a sufficient amount of equipment to conduct the farming operation and to meet the significant contribution requirement? YesNo
	• If the farming operation is conducted by an individual, entity, or joint operation, was the equipment contributed directly to the farming operation by the individual, entity, or joint operation? Yes No N/A
	If no, use of the equipment to qualify as a significant contribution is questionable. Explain fully how the individual, entity, joint operation, or member of the joint operation contributed the equipment.

__*

Step	Action	
2	Equipment owned and contributed by individual, entity, or joint operation (Continued)	
	 For equipment contributed to the farming operation, determine whether this equipment was acquired as a result of a loan. If the equipment was acquired as a result of a loan, was the loan made to, guaranteed by, or secured by any individual, joint operation, entity, or member of a joint operation that has an interest in the farming operation? Yes No 	
	If no, equipment may be used as a significant contribution.	
	 If yes, obtain and copy information about the loan, and discuss with both the producer and County Office to determine whether significant contribution requirements were violated. 	
3	Equipment leased and contributed by individual, entity, or joint operation	
	Determine what equipment was leased and from whom the equipment was leased. Obtain copies of relevant lease documents and equipment listings.	
	Was the equipment leased from someone with an interest in the farming operation? Yes No	
	• If no, leased equipment may qualify as a significant contribution to the farming operation.	

--*

Step	Action	
3	• If yes:	
	 is the leased equipment necessary for a significant contribution of equipment? Yes No Note: If no, explain fully and go to step 4. 	
	explain fully the interest of the lessor in the farming operation	
	determine and explain how payments were made for the equipment.	
	Note: If the equipment was leased by the hour, day, or acre, payment basis must be *made in a timely manner. Review accounting records, checks, and billing* invoices.	

Action	
Equipment leased and contributed by individual, entity, or joint operation (Continued)	
were equipment lease payments properly paid?YesNo	
• If no, go to step 4.	
 If yes, was capital borrowed by the individual, entity, or joint operation from any other individual, entity, or joint operation with an interest in the farming operation?YesNo 	
Note: If yes, explain how the farming operation paid for the cash-leased equipment. Obtain and copy necessary documents to support the finding.	
If no, interview the producer and determine why lease agreements were not paid in a timely manner.	

--*

Step	Action	
4	Determination of significant contribution	
	How did the initial reviewing authority determine the total rental value of the equipment?	
	Based on the review of the equipment used in the farming operation, did the equipment qualify as a significant contribution? Yes No	
	If yes, the individual, entity, or joint operation has met the "left-hand" contribution requirement.	
	• If no, go to step 5.	
5	Summarize the facts involved in this determination, develop findings as appropriate, and go to worksheet 3.	

681 Worksheet 3, <u>Land Contribution</u>

,	٨	
ŀ	٠	

Worksheet 3 Use this worksheet to determine whether the land qualified as a significant contribution.

Name of Case	ID No.
Name of Case	ID No

Was land used as a significant contribution? __ Yes __ No

- If yes, complete this worksheet.
- If no, go to worksheet 4.

Step	Action		
1	Determine how the land used as a significant contribution was acquired.		
	Note: Check the appropriate l worksheet.	block or blocks, and go to the co	rresponding step of this
	Landowner: individual, entity, or joint operation	 Landowner: owned and contributed by members of joint operation 	Crop-share lease: individual, entity, or joint operation
	Go to step 2.	Go to step 3.	Go to step 4.
	Cash-leased: individual, entity, or joint operation	Land contributed by combination of methods	
	Go to step 5 and complete worksheet 9.5	Go to applicable steps.	

Step	Action	
2	Determinations if land is owned by individual, entity, or joint operation	
	Obtain and review documents supporting ownership of land, such as deeds or other title documents	
	Note: If not available from the County Office, this information should be filed with the appropriate county court.	
	Was ownership of the land established by the status date? Yes No	
	Note: If no, the individual, entity, or joint operation cannot qualify under the landowner provisions as "actively engaged in farming."	
	• During the review of the deed and/or title documents, determine whether the land was acquired by "Contract of Deed," "Deed of Trust," "Land Contract," or other similar arrangement.	
	Note: This is considered to be acquired as a result of a loan.	

Step	Action	
2	Determinations if land is owned by individual, entity, or joint operation (Continued)	
	 Was this land acquisition guaranteed by, or secured by an individual, entity, or other joint operation, including members, that have an interest in the farming operation? Yes No 	
	Note: If yes, the land cannot qualify as a significant contribution to the farming operation. Document and copy appropriate information.	
	 If the landowner provision is used by a joint operation holding title to the land, review the joint operation agreement for dissolution of the operation. Does this agreement provide that, upon dissolution, the title to the land owned or proceeds from the sale of the land will revert to the individual members according to their respective shares?YesNo 	
	Note: If no, the landowner provisions cannot be used unless the regional attorney advises that state law provides that, upon dissolution of the joint operation, the land will be sold and the proceeds divided according to each member's share in the joint operation and there is no documentation otherwise.	

Step	Action	
3	Determinations if land is owned and contributed by member or members of joint operation	
	Obtain and review the deed or other title documents for the land.	
	Note: If not available from the County Office, this information should be filed with the appropriate county court.	
	Was ownership of the land established before the status date? Yes No	
	Note: If no, the individual, entity, or joint operation cannot qualify under the landowner provisions as "actively engaged in farming."	
	 During the review of the deed and/or title documents, determine whether the land was acquired by "Contract of Deed," "Deed of Trust," "Land Contract," or other similar arrangement. 	
	Note: This is considered to be acquired as a result of a loan.	
	 Was this land acquisition guaranteed by, or secured by an individual, entity, or other joint operation, including members, that have an interest in the farming operation? YesNo 	
	• If no, go to step 4.	
	• If yes, the land cannot qualify as a contribution to the farming operation. Document and copy appropriate information.	

--*

Step	Action		
4	Determinations if land is crop-share leased		
	Obtain and review the lease agreements between the farming operation and the landowner.		
	Does the lease agreement require a minimum cash payment? Yes No		
	Note: If yes, * * * determine if it is a cash or share lease.		
	 Review the accounting records, crop settlement sheets, or other records and compare the *percentage division of proceeds to the percentage of division on applicable contracts and applications* 		
	 Was the landowner's share of the production the same as reported to FSA? Yes No 		
	Note: If no, discuss this with the producer to determine why the landowner's share was different than that reported.		
	 Was the land leased from someone with an interest in the farming operation other than as a landlord? Yes No 		
	Note: If yes, explain.		

Step	Action	
5	*Determinations if land is considered cash-leased by individual, entity, or joint* operation	
	• Review CCC-502 and cash-lease agreements. Determine who the land was leased from and if they had an interest in the farming operation.	
	Was the land leased from someone with an interest in any crop or crop proceeds in the farming operation? Yes No	
	* * *	
	• If the cash-leased land is owned and contributed by someone with an interest in the farming operation, determine by interviewing the member or their representative and by reviewing documents, if the land is mortgaged and if the loan to acquire the land was made by, guaranteed by, or secured by, anyone having an interest in the farming operation.	
	Note: A "Contract of Deed," "Deed of Trust," "Land Contract," or other similar arrangement is considered to be acquired as the result of a loan.	

A Worksheet 3 (Continued)

Step	Action			
6	Determination of significant contribution			
	How did the reviewing authority determine total rental value of the land?			
	Note: Rental value will not be listed on CCC-502 unless the land is leased from someone with an interest in the operation.			

*

A Worksheet 3 (Continued)

Step	Action				
6	Determination of significant contribution (Continued)				
	 Compare the land owned and leased by the farming operation and used to determine the producer "actively engaged in farming" with all land operated by the farming operation. Use the producer's CCC-502 and obtain other County Office records, such as the producer farm index and producer payment record, to identify all farms operated. 				
	Did the producer operate more land than was initially used by COC to make the "actively engaged in farming" determination? Yes No				
	If yes, determine and explain how the contribution was found to equal 50 percent of the individual's or entity's commensurate share.				
	• Based upon this comparison of the land operated by the producer to the land initially used by COC in making determinations, does the land owned and/or leased by the farm operation qualify for inclusion as a significant contribution and have a value equal to at least 50 percent of the individual's, entity's, or joint operation's commensurate share of the total rental value of the land?YesNo				
	Note: If no, the individual, entity, or joint operation cannot qualify as "actively engaged in farming" using land as its significant contribution.				
7	Summarize the facts involved in this determination, develop findings as appropriate, and go to worksheet 4.				

A

Worksheet 3.5 Use this worksheet to determine whether the producer meets the cash-rent tenant rule.

Step	Action			
1	If the producer is a cash-rent tenant, did the producer provide a contribution of active personal labor to the farming operation? Yes No			
	• If yes, complete worksheet 5 to determine if the contribution of active personal labor was significant.			
	• If no, complete worksheet 2 and worksheet 6 to determine if the producer provided a combination of significant contributions of equipment and management.			
2	Upon completion of the applicable contribution worksheets, does the producer meet the cash-rent tenant rules of paragraph 172? Yes No			
	• If yes, complete step 3 and go to worksheet 9.			
	• If no, determine the producer ineligible for payment on the cash-rented land. Complete step 3 and go to worksheet 9.			
3	Summarize the facts involved in this determination, develop findings as appropriate, and go to worksheet 9.			

--;

*--682 Worksheet 4, Combination of Capital, Equipment, and Land Contributions

A Worksheet 4	Use this worksheet to determine whether a combination of capital, equipment, and land qualified as a significant contribution.
Name of Case	ID No
Was any combinat Yes No	tion of capital, equipment, and land used to qualify as a significant contribution?

- If yes, complete this worksheet.
- If no, go to worksheet 5.

Step	Action			
1	If the contribution is a combination of the 3 "left-hand" inputs (capital, equipment, and land):			
	 check the appropriate block or blocks and complete the applicable worksheets using the 30 percent contribution requirement to determine whether any rules have been violated for the appropriate contributions go to step 2 of this worksheet after completing the appropriate worksheets. 			
	Capital Equipment Land			
	Go to worksheet 1.	Go to worksheet 2.	Go to worksheet 3.	

-_*

A Worksheet 4 (Continued)

Step	Action			
2	Determinations			
	How did the reviewing authority determine that the combined contribution of "left-hand" inputs was equal to 30 percent of the individual's or entity's commensurate share of the total value of the farming operation?			
	Does the actual contribution of the inputs equal to 30 percent of the individual's or entity's commensurate share of the total value of the farming operation? YesNo			
	• If yes, the requirements for significant "left-hand" contribution have been met.			
	• If no, the requirements to be "actively engaged in farming" have not been met unless exception applies.			
3	Summarize the facts involved in this determination, develop findings as appropriate, and go to worksheet 5.			

A Worksheet 5	Use this worksheet to determine whether active personal labor qualified as a significant contribution.		
Name of Case	ID No		
Was active person	al labor used as a significant contribution? Yes No		

- If yes, complete this worksheet. If no, go to worksheet 6.

Step	Action
1	Review CCC-502 and interview the individual or individuals contributing active personal labor.
	Determine by interview or documentation if the individual or individuals indicated as contributing labor know how many hours of labor it takes for the farming operation and how many hours they provided.
	Is there any record of hours worked by the contributing individual or individuals? Yes No
	Note: If yes, review and obtain copies to document the determination.

A Worksheet 5 (Continued)

Step	Action			
2	Is this a joint operation? Yes No			
	• If yes:			
	 determine whether labor, performed by a member of a joint operation, was excluded as a contribution 			
	Note: If a member of joint operation is paid for any part of the contribution, the contribution cannot be counted.			
	 review accounting records and determine whether salaries were paid by the joint operation to any members. 			
	• If no, go to step 3.			

__*

A Worksheet 5 (Continued)

Step	Action
3	Determine whether the individual could have provided the labor reported on CCC-502.
	Was the individual living away from the farm? Yes No
	 Did the individual correctly report his or her residence to the County Office? Yes No
	Note: Consider interview with the individual (without manager or principal present), if information indicates that it is doubtful the individual provided active personal labor to the farming operation.
4	Review the payroll and accounting records.
	Was the individual paid for labor? Yes No
	• If no, go to step 5.
	• If yes, how much was the individual paid and who paid the labor cost?

A Worksheet 5 (Continued)

Step	Action
5	how "draws" upon capital accounts were considered at the end of the year when the profit or loss was disbursed for joint operations, if commensurate shares were maintained for the members.
6	Compare the claimed labor contribution to the operation shown on CCC-502 with the findings of actual contribution, and determine whether there is a significant difference.
7	Summarize the facts involved in this determination, develop findings as appropriate, and go to worksheet 6.

*--684 Worksheet 6, Active Personal Management Contribution

A Worksheet 6	Use this worksheet to determine whether active personal management qualified as a significant contribution.
Name of Case	ID No
Was active personal r	management used as a significant contribution?Yes No

- If yes, complete this worksheet.
- If no, go to worksheet 7.

Step	Action
1	Review the description of management shown on CCC-502.
2	Is this a joint operation? Yes No
	• If yes:
	determine whether management, performed by a member of a joint operation, was excluded as a contribution
	Note: If a member of joint operation is paid for any part of the contribution, the contribution cannot be counted.
	 review accounting records and determine whether salaries were paid by the joint operation to any members.
	• If no, go to step 3.

--*

A Worksheet 6 (Continued)

Step	Action
3	If documentation does not adequately establish management contributions, interview the individual(s) and discuss management.
	Does the individual(s) have knowledge of the farming operation commensurate with claimed contribution of management?YesNo
	Ask the individual(s) how the management duties performed help the profitability of the farming operation.
	 Compare the written description of management on CCC-502 with the individual's comments.
	Note: Consider interview with individual (without manager or principal present), if information indicates it is doubtful the individual provided active personal management.
4	Has the individual(s) prepared written management reports during the year? Yes No
	 If no, go to step 5. If yes, review and obtain copies.

__*

A Worksheet 6 (Continued)

Step	Action
5	Compare all the individual's residences with the farm location.
	Was onsite management provided? Yes No
	• If yes, how often?
	If no, how are management duties performed?
6	Determine:
	 how "draws" upon capital accounts were considered at the end of the year when the profit or loss was disbursed
	• for joint operations, if commensurate shares were maintained for the members.
7	Compare the reported management contribution to the operation with the review results, and determine whether there is a significant difference.
8	Summarize the facts involved in this determination, develop findings as appropriate, and go to worksheet 7.

--*

*685 Workshee Contribut	t 7, Combination of Active Personal Labor and Active Personal Management
A Worksheet 7	Use this worksheet to determine whether a combination of active personal labor
	and active personal management qualified as a significant contribution.
Name of Case	ID No
	n of active personal labor and active personal management used to qualify as a ution? Yes No

- If yes, complete this worksheet.
- If no, go to worksheet 8.

Step	Action
1	Review the description of labor and management shown on CCC-502.
	Complete worksheets 5 and 6 to determine that the combination of active personal labor and active personal management has a critical impact on the profitability of the farming operation in an amount at least equal to the significant contribution of either consideration when taken alone.

--*

*--685 Worksheet 7, Combination of Active Personal Labor and Active Personal Management Contributions (Continued)

A Worksheet 7 (Continued)

Step	Action
2	Determine how the reviewing authority determined that the contribution would have a critical impact on the profitability of the farming operation.
3	Summarize the facts involved in this determination, develop findings as appropriate, and go to worksheet 8.

__*

Δ	

Worksheet 8	Use this worksheet to determine whether the substantive change qualified as a
	significant contribution.

Name of Case				ID N	lo.	

Did an increase in "persons" occur from the previous year? ___ Yes ___ No

- If yes, complete this worksheet.
- If no, go to worksheet 9.

Step	Action	Finding
1	Was substantive change required? Yes No	
	• If yes, go to step 2.	
	• If no, write the reason in the "Finding" column and go to worksheet 9.	
	Example: The formation of a husband and wife joint venture does not require substantive change	
2	If substantive change was required, list what COC considered substantive change.	

A Worksheet 8 (Continued)

Step		Action	Finding
3	Include the	he substantive change that occurred.	
		to to the following step containing the substantive nange that occurred.	
	Step	Action	
	A	If addition of adult family member , determine whether the adult family member qualifies according to paragraph 295.	
	В	If change in land rental from cash-lease to share-lease, determine whether the change qualifies a landowner only.	
	С	If a 20 percent increase in cropland, determine whether the change qualifies according to paragraphs 93 through 97.	
	D	If a change in ownership of equipment or land , determine whether the change qualifies according to paragraphs 93 through 97.	
	Е	If addition of equipment not previously involved in the farming operation, determine whether the change qualifies according to paragraphs 93 through 97.	
	F	If a 20 percent increase in livestock , determine whether the change qualifies according to paragraphs 93 through 97.	

__*

A Worksheet 8 (Continued)

Step	Action	Finding
4	Summarize the facts involved in this determination, develop findings as appropriate, and go to worksheet 9.	

__>

1	۱		
ŀ	1	1	

Worksheet 9

Use this worksheet to determine whether "person" determinations and other determinations were correctly made.

Name of Case _____ ID No. ____

Step	Determination	Action	Finding
1	Other farming interests	Did the producer indicate any other farming interests, including interests of spouse and minor children? • If yes, verify that all were reported by reviewing system reports.	
		If no, verify by reviewing system reports, such as the entity interest report.	

--*

A Worksheet 9 (Continued)

Step	Determination	Action	Finding
2	"Person"	Review the initial "person" determination to determine whether any combined "person" rule applies. Is there a combined "person" involved in this case? Yes No Note: If yes, explain.	
3	Other	Do any other rules apply? Yes No Example: Cash-rent tenant If yes, specify and go to worksheet 20. If no, go to worksheet 20.	

688 Worksheet 10, AGI Compliance

A Worksheet 10

Use this worksheet to determine AGI compliance for the producer for the year under review. Complete multiple worksheets as needed to include all members of producers that are entities and/or joint operations.

Producer	Year under review
*	

Step	Action		Result			
1	Enter AGI from the 3 previous years	from all sources				
	(agriculture and non-agriculture):					
		nount				
	<u> </u>					
	<u></u> \$					
2	Total the amounts in step 1.		\$			
3	Calculate the average AGI from all so	ources by dividing the result				
	of step 2 by the number of years in ste	ep 1.	\$			
4	Enter AGI from the 3 previous years	from farming, ranching,				
	and forestry:					
		Year Amount				
	\$					
	<u> </u>					
	<u> </u>					
			Φ.			
5	Total the amounts in step 4.		\$			
6	Calculate the average AGI from farm		Φ.			
	by dividing the result of step 5 by the		\$			
7	Calculate AGI percentage by dividing	g the result of step 6 by the				
	result of step 3 and multiply by 100.		%			
8	IF the result of step 7 is	THEN				
	equal or greater than 75 percent	the producer is eligible.				
	less than 75 percent	go to step 9.				
9	IF the result in step 3 is	THEN the producer is				
	equal to or greater than \$2.5 million	not eligible.				
	less than \$2.5 million	eligible.				

__*

*--689 Worksheet 11, Additional Space for Notes

Worksheet 11
Use this worksheet for additional space for notes.
Pageof
(Reproduce as needed)*

698 Worksheet 20, Summary of Findings

A Worksheet 20

Use this worksheet to summarize fin	dings for the initial reviewing authority.
Name of Case	ID No

Eastern	X 7	N.T.	0	NT/A	Handbook or Worksheet
Factor CCC-502 followed	Yes	No	Questioned	N/A	Reference
Significant contribution of land					
Significant contribution of capital					
Significant contribution of					
equipment					
Significant contribution of					
"left-hand" combination					
Significant contribution of active					
personal labor					
Significant contribution of active					
personal management					
Significant contribution of					
"right-hand" combination					
Share of profits and losses					
commensurate with contributions					
Contributions at risk					
Cash-rent tenant rule met					
Foreign person rule met					
Substantive change requirements					
met					
Separate "person" requirements met					
Initial "person" determination					
correct					
Initial "actively engaged in					
farming" determination correct					
AGI certification correct					

*

Worksheet 20, Summary of Findings (Continued) 698 A Worksheet 20 (Continued) "Actively Engaged in Farming" Findings "Person" Findings *--AGI and Other Findings--* **Comments**

699-704 (Reserved)

*--Section 4 Reports

705 Overview

A Introduction

This section provides instructions for preparing the End-of-Year Review Report (PA-122R).

B In This Section

The following paragraphs are included in this section.

Paragraph	Title	Page
705	Overview	7-181
706	County Office End-of-Year Payment Limitation Review Report (PA-122R)	7-182
707	State Office End-of-Year Payment Limitation Review Report (PA-122R)	7-185

--*

706 County Office Action for Submitting CCC-502EYR (Report PA-122R)

A Introduction

This paragraph instructs County Offices to submit CCC-502EYR (Report PA-122R) to the State Office.

B Report Date

STC shall establish a date or dates for County Offices to submit CCC-502EYR (Report PA-122R) to the State Office for review. See paragraph 530.

C Report Format

County Offices shall use CCC-502EYR (Report PA-122R) to report end-of-year reviews to the State Office.

Note: On CCC-502EYR, item 10, "Dollar Amount", record the total actual and projected amount of payments or benefits for which the producer is known to be ineligible as a result of the end-of-year review.

*--D Report Attachments and Enclosures

Attach or include the following with CCC-502EYR (Report PA-122R):

- all EYR worksheets completed
- recommendations to COC
- determinations made by COC
- written notifications issued to the producers.

Note: Do not send copies of tax returns.--*

706 County Office Action for Submitting CCC-502 EYR (Report PA-122R) (Continued)

E Example of CCC-502EYR (Report PA-122R)

Following is an example of CCC-502EYR (Report PA-122R).

C.C. EUJEVD	ectronically.			1. 5		
CCC-502EYR (03-27-96)	U.S. Department of Agriculture Commodity Credit Corporation		1. Reporting Office (Counties include State) Main County, ST			
	End-of-Year Report					
of Payment Limitation Review				2. Reporting Date 2/25/08	3. Year Reported 2006	
	(Report No. PA-122R)					
				4. Report Status		
				Progress Report	Revised Report	
				Negative Report	Final Report	
Type of Selection			Number of Re		Number of Discrepancies Found (If any, complete	
			Selected	Completed	Items 8, 9 & 10)	
5. Judgmental (Required by DAFP)		15		15	0	
6. Required spot check		0		0	10	
		ľ				
Additional cases select	ed by reviewing authority	5		5	3	
	or by remaining dutionly	ľ			3	
volunation of Disco	repancies - Attach addit	ional abasé	a if mandad	In a set offi		
			s ii needed.			
8. ID Number 9. Discrepancy xxx-xx-0000 Not actively enga			Dunas da d	10. Action Taken	11. Dollar Amount	
CXX-XX-0000	farming	ged In		written notice and hed receivables	\$20,00	
xx-xx-0001	Not actively engaged in farming			l written notice and hed receivables	\$5,00	
			Provided	written notice and		
xx-xx-0002	Not actively enga farming	ged in	establis	hed receivables	\$5,00	
cxx-xx-0002		ged in	establis	hed receivables	\$5,00	
xx-xx-0002		ged in	establis	hed receivables	\$5,00	
cxx-xx-0002		ged in	establis	hed receivables	\$5,00	
xx-xx-0002		ged in	establis	hed receivables	\$5,00	
2. Remarks DAFP selections	farming waived - 2 H/W only	operations	establis	hed receivables		
2. Remarks	farming waived - 2 H/W only	operations	establis	hed receivables		

707 State Office Action for Submitting CCC-502 EYR (Report PA-122R)

A Introduction

To assess the overall effectiveness of end-of-year reviews, a report summarizing results of reviews conducted is required.

B Report Format

State Offices shall do the following.

Step	Action
1	Review County Offices' CCC-502 EYS's (Report PA-122R's).
2	Use CCC-502EYR (Report PA-122R) to summarize totals of County Offices'
	CCC-502EYR's (Report PA-122R's), items 4, 5, and 6.
3	Attach a copy of the County Office reports to the State Office report.
4	Send the State Offices' CCC-502 EYR (Report PA-122R) to PECD.
	Note: Include all EYR worksheets, recommendations, and supporting *documentation according to subparagraph 706 D for all completed reviews* Negative reports are required.

C Example of CCC-502EYR (Report PA-122R)

See subparagraph 706 E for an example of CCC-502EYR (Report PA-122R).

708-799 (Reserved)

Part 8 Producers Identified as Deceased

800 Payments to Individuals Identified as Deceased Report (RPT-I-00-CM-08-1)

A Accessing the Payments to Individuals Identified as Deceased Report

To access the Payments to Individuals Identified as Deceased Report who were direct and indirect payment recipients in FY 2008 and subsequent years, go to http://intranet.fsa.usda.gov/dafp, under "Payments to Individuals Identified as Deceased, Revised (Excel Files)", click the list for the appropriate State.

B Information Arrangement in the Payments to Individuals Identified as Deceased Report

The information in the Payments to Individuals Identified as Deceased Report is arranged by the following:

- State and county code of the administrative location for the individual identified as deceased
- name as recorded in SCIMS for the individual identified as deceased
- last 4 digits of the individual's SSN as recorded in SCIMS
- name of the deceased individual as recorded in DMF
- date of death of the deceased individual as recorded in DMF
- last 4 digits of the deceased individual's SSN as recorded in DMF
- name of the entity associated with the deceased individual, if applicable
- program under which a FY 2008 payment was issued
- date of payment issuance
- program year associated with the payment
- payment amount.

See Exhibit 15 for an example of the Payments to Individuals Identified as Deceased Report.

800 Payments to Individuals Identified as Deceased Report (RPT-I-00-CM-08-1) (Continued)

C Individuals Identified in the Payments to Individuals Identified as Deceased Report

The individuals identified as deceased in the Payments to Individuals Identified as Deceased Report:

- received, either directly or indirectly, a program payment in FY 2008 after the recorded date of death
- may or may not be eligible for the payment received or attributed.

--Note: No program payments or benefits are to be issued, either directly or indirectly to any entry listed on this report until the required reviews are completed and it is determined that all eligibility requirements have been met. No exceptions are authorized.--

*--801 Instructions for Required Reviewing and Correcting Records

A Instructions for the Required Review

The following provides instructions for the required review of payment recipients and program payments associated with an individual identified as deceased.

IF review of the individual identified in the Payments to Individuals Identified as Deceased Report reveals that the producer is	AND	THEN
deceased but all payment and program eligibility requirements were met program payment was earned	the correct SSN was entered in SCIMS	document that producer was eligible per applicable procedure, include handbook references, and payment was proper.
not deceased and • all payment and program eligibility requirements were met • program payment was earned	the incorrect SSN was entered in SCIMS the producer verifies that SSN entered in SCIMS was correct	 obtain verification of the correct SSN correct all records according to 1-CM revise or correct all program contracts and applications per applicable program procedure revise or correct all financial reporting information according to 1-FI. obtain verification of SSN as entered in SCIMS document the payment as proper advise the producer to contact the Social Security Administration
 deceased and payment and program eligibility requirements were not met the program payment was not earned 	the correct SSN was entered in SCIMS	 about the possible record error. document that payment was improper initiate collection of the overpayment provide written notice of adverse determination with appeal rights COC must determine whether scheme or device was present.

--*

*--801 Instructions for Required Reviewing and Correcting Records (Continued)

B Instructions for Correcting Records

Correct records according to the following.

IF receivables were	THEN
not established for current and/or prior years	County Offices must complete the following.
	Report as no overpayment.
	Obtain verification of the correct taxpayer ID number.
	Correct the taxpayer ID number in SCIMS and on producer records. All FY 2008 and future years payments shall be issued to the correct taxpayer ID number.
	Send a memorandum to FMD, FCS according to 62-FI, subparagraph 76 B, requesting the taxpayer ID number be corrected for payments issued under an incorrect number. Include the correct and the corrected taxpayer ID numbers. This will result in a corrected CCC-1099-G. However, financial inquiries will continue to display the incorrect taxpayer ID number.
	Note: If a contract is accessed and the taxpayer ID number corrected on the program contract, then an overpayment or underpayment will be created.

*--801 Instructions for Required Reviewing and Correcting Records (Continued)

B Instructions for Correcting Records (Continued)

IF receivables were	THEN
established for current and/or prior years	CCC-1099 G does not provide producer refund information. Therefore, the action that was taken by County Office will result in CCC-1099-G being incorrect for the applicable year
	County Offices must send:
	a letter informing the producer of the following:
	"Your taxpayer identification number has been corrected and the following applications/contracts and years were corrected: (List applicable applications/contracts and years).
	This resulted in an over/under payment(s) situation that has been resolved by this office.
	The attached Producer Transaction Statement(s) indicates the offset(s) that were used to resolve the over payment situation in current and prior years to an incorrect taxpayer identification number.
	You will be provided with a CCC-1099-G 'Statement for Recipient of Certain Government Payments' in January. The statement will indicate the corrections as income, but will not include the offsets made by this office.
	Retain the Producer Transaction Statement(s) for your records to report to IRS as an expense as this is your only notification of the offset."
	a memorandum to FMD, FCS according to 62-FI, subparagraph 76 B requesting the taxpayer ID be corrected for payments issued under an incorrect number. Include the correct and the corrected taxpayer ID numbers. This will result in a corrected CCC-1099-G. However, financial inquiries will continue to display the incorrect ID.

--*

A Reason Codes to Identify Erroneous Payments

The following is a list of codes to be used to describe the reasons for erroneous payments issued to individuals identified as deceased.

Code	Condition or Situation
20	TIN error; or misidentification of actual program participant.
	Example: TIN number on a payment document was that of a deceased individual but the actual program participant and payment recipient was found not to be deceased. This includes situations in which the surviving spouse was using the deceased spouse's TIN number to receive program payments and benefits.
22	Ineligible program participant.
	Example: Deceased individual did not meet the definition of a producer for program eligibility; or the deceased individual did not meet requirements to be considered "actively engaged in farming" for payment eligibility.
24	Invalid payment document; lack of signature authority, or invalid FSA-211.
	Example: Signature on a payment document was affixed by an individual that did not have signatory authority for the deceased individual; payment document was signed using POA that was no longer valid because of the death of the grantor.
26	Invalid multi-year payment document; incorrect participants.
	Example: A multi-year payment document was not updated following the death of participant to reflect the actual producer or property owner that now held an interest in the property subject to the multi-year agreement or contract.
28	Ineligible for other reasons; detailed explanation required.
	Example: Participant knowingly provided incorrect TIN to receive program benefits; or COC determines scheme or device was adopted by participant to receive program payments otherwise not eligible to receive.
	Include the explanation on the same line or reference the explanation as an attachment to the spreadsheet.

__*

B Reason Codes to Identify Correct Payments

The following is a list of codes to be used to describe the reasons for payments issued correctly to an individual identified as deceased.

Code	Condition or Situation		
30	Eligible; payment earned by individual before death.		
	Example: Counter-cyclical payment received by the individual identified as deceased in the year following the individual's date of death.		
32	Eligible; SSN used to identify estate or trust.		
	Example: Wife is co-grantor of a revocable trust carried under the husband's SSN. The trust is the landowner and the husband is identified as deceased. Surviving spouse has authority to sign for the trust.		
34	Eligible; TIN corrected/verified.		
	Example: Because of an error by FSA, the producer, or SSA, the individual program participant was identified by SSA as deceased. Participant was not deceased and verification of participant's TIN was obtained.		
36	Eligible; death of an individual not timely reported, but updated information supports the determinations of record.		
	Example: FSA was not timely informed of the individual's death. Updated information provided on behalf of the entity or joint operation did not change any payment eligibility and payment limitation determinations of record for the entity or joint operation.		
38	Eligible for other reasons; detailed explanation required.		
	Example: Relief granted or determined eligible and corrections made on the review of previous reports.		
	Include the explanation on the same line or reference the explanation as an attachment to the spreadsheet.		

__*

803 Review Results and Follow-up Actions

A Required Determinations

For all FY 2008 and subsequent years' payment recipients identified in the Payments to Individuals Identified as Deceased Report, determinations are required for:

- payment eligibility according to Parts 2 and 6.5
- program eligibility for each program under which payments were received according to paragraphs 4 and 16
- verification and, if necessary, correction of the TIN recorded in SCIMS name and address according to 1-CM and other systems, such as the joint operations and entity files
- verification of direct deposit authorization according to 1-FI.

B Documentation

The review results and actions taken shall be:

- documented on the Payments to Individuals Identified as Deceased Report
- recorded in the COC minutes.

C DD Responsibilities

DD's will:

- provide technical assistance
- assist in completing Payments to Individuals Identified as Deceased Report reviews
- ensure that the appropriate actions are timely completed
- provide completed Payments to Individuals Identified as Deceased Report to the State Office.

D State Office Responsibilities

The State Office specialist assigned responsibility will:

- established a deadline for completing reviews
- assist with reviews and determinations questioned by DD
- follow-up on DD reports of improper or insufficient COC determinations
- retain completed Payments to Individuals Identified as Deceased Report.

Reports

Following is the report required in this handbook.

Report					
Control		Reporting	Submission	Negative	
Number	Title	Period	Date	Report	Reference
PA-122R	End-of-Year	As required	As required	Required	706, 707
(CCC-502EYR)	Payment Limitation				
	Review				
RPT-I-00-CM-08-1)	Payments to	As required	As required	No	800,
	Individuals	_	_		Ex. 15
	Identified as				
	Deceased Report				

Forms

This table lists all forms referenced in this handbook.

		Display	
Number	Title	Reference	Reference
CCC-501A	Member's Information	201	Text
CCC-501B	Designation of "Permitted Entities"	218	Text
CCC-502	Continuation Sheet for Leased or Owned Land (Use	55	Text
Continuation	With CCC-502A, CCC-502B, CCC-502C,		
	CCC-502D, CCC-502EZ)		
CCC-502A	Farm Operating Plan for Payment Eligibility	277	Text
	Review for an Individual		
CCC-502B	Farm Operating Plan for Payment Eligibility	297	Text
	Review for a Joint Venture or General Partnership		
CCC-502C	Farm Operating Plan for Payment Eligibility	316	Text
	Review for Corporations, Limited Partnerships or		
	Other Similar Entities		
CCC-502D	Farm Operating Plan for Payment Eligibility	335	Text
	Review for an Estate or Trust		
CCC-502EYR	End-of-Year Report of Payment Limitation Review	706	531, 707
	(Report No. PA-122R)		
CCC-502EZ	Farm Operating Plan for Payment Eligibility	278	Text
	Review for an Individual		
CCC-502U	Update for CCC-502, Farm Operating Plan for	55	50, 436
	Payment Eligibility Review		
CCC-503A	County Committee Worksheet for "Actively	394	237
	Engaged in Farming" and "Person" Determinations		

Reports, Forms, Abbreviations, and Redelegations of Authority (Continued)

Forms (Continued)

		Display	
Number	Title	Reference	Reference
CCC-504	Worksheet to Blend Shares and Determine	134, 158	
(Optional) <u>1</u> /	Percent of Cropland Factor		
CCC-526	Payment Eligibility Average Adjusted Gross	630	35, 50, 52,
	Income Certification		256, 650, 662
CCC-1099-G	Report of Payments to Producers		801
CCC-1155	Application for Payment (National Wool		215
	Act)		
CRP-1	Conservation Reserve Program Contract		17
FSA-211	Power of Attorney		215
FSA-229	Application for Trade Adjustment	Ex. 6	630
	Assistance (TAA) for Individual Producers		
I-151 1/	Alien Registration Receipt Card		236
I-551	Permanent Resident Card/Resident Alien	235	236
	Card		
IRS-990	Return of Organizations Exempt From	Ex. 10	199
	Income Tax		
IRS-990-T	Exempt Organization Business Income Tax	Ex. 10	199
	Return		
IRS-1040	U.S. Individual Income Tax Return	Ex. 10	
IRS-1040	Profit or Loss From Farming	Ex. 10	
Schedule F			
IRS-1041	U.S. Income Tax Return of Estates and	Ex. 10	
	Trusts		
IRS-1065	U.S. Return of Partnership Income	Ex. 10	
IRS-1120	U.S. Corporation Income Tax Return	Ex. 10	

^{1/} This form is obsolete.

Reports, Forms, Abbreviations, and Redelegations of Authority (Continued)

Abbreviations Not Listed in 1-CM

The following abbreviations are not listed in 1-CM.

Approved			
Abbreviation	Term	Reference	
ACA	Agricultural Credit Association	257	
AGI	adjusted gross income	Text	
AIFLP	American Indian Livestock Feed Program	16	
AMA	Agriculture Management Assistance	16, 22	
CEM	combined producer	608, 625	
CSP	Conservation Security Program	16	
DAP	Disaster Assistance Program	16	
DMF	Death Master File	800	
EIN	employer identification number	333, 364	
EQIP	Environmental Quality Incentive Program	16, 22	
FCB	Farm Credit Bank	257, 313	
FLBA	Federal Land Bank Association	257	
FLM	Farm Loan Manager	52.5	
FCS	Financial Services Center, FMD	801	
GRP	Grassland Reserve Program	16	
HIP	Hurricane Indemnity Program	16	
IFM	integrated farm maintenance 158		
IRA	individual retirement account	113, 363	
LAP	Livestock Assistance Program	16	
LIP	Landowner Incentive Program	16	
LLC	limited liability companies	632	
LLP	limited liability partnerships	632	
LP	limited partnerships	632	
MLG	marketing loan gain	16	
PCA	Production Credit Association	257	
POA	power of attorney	630	
RCC	resource conserving crops 158		
SCIMS	Service Center Information Management System	800, 801, 802	
TAA	Trade Adjustment Assistance	4, 16, 22, Ex. 6	
TIN	Tax ID Number	802	
TIP	Tree Indemnity Program	16	

Reports, Forms, Abbreviations, and Redelegations of Authority (Continued)

Redelegations of Authority

This table lists redelegations of authority in this handbook.

Redelegation	Reference
Administering handbook provisions	549
Making determinations decisions	396, 530
Monitoring determinations	514, 515

Definitions of Terms Used in This Handbook

Active Personal Labor

<u>Active personal labor</u> is defined as personally providing physical activities necessary in a farming operation.

These activities include physical activities:

- involved in land preparation, planting, cultivating, harvesting, and marketing of agricultural commodities
- required to establish and maintain conserving cover crops or conserving use acreages
- required in livestock operations.

Active Personal Management

Active personal management is defined as personally providing:

- the general supervision and direction of activities and labor involved in the farming operation
- services, whether performed on-site or off-site, reasonable related and necessary to the farming operation, including any of the following:
 - supervision of activities necessary in the farming operation
 - business-related actions that include discretionary decision making
 - evaluation of the financial condition and needs of the farming operation
 - assistance in structuring or preparing financial reports or analyses for the farming operation
 - consultations in or structuring of business-related financing arrangements for the farming operation
 - marketing and promoting agricultural commodities produced by the farming operation
 - acquiring technical information used in the farming operation
 - any other management function necessary to conduct the farming operation and for which the operation would ordinarily be charged a fee.

Adequate Documentation

<u>Adequate documentation</u> is whatever documentation is required by the reviewing authority to make proper "actively engaged in farming", "person" determinations, and the determination of average adjusted gross income compliance.

Adjusted Gross Income

--Adjusted gross income is for an individual, the amount reported to IRS on the appropriate tax filing document as adjusted gross income; and, for an entity, the comparable measure, as provided in this handbook.--

Agricultural Credit Association

<u>Agricultural Credit Association</u> is an agricultural lending entity resulting from the merger of PCA and FLBA. When the merger is approved by FCA, this entity becomes the short-, intermediate-, and long-term direct lender for its territory.

Assumed Name Operation

An assumed name operation is a farming operation that conducts itself using a business name.

Attribution

<u>Attribution</u> is crediting payments made to entities, such as corporations, estates, trusts and limited partnerships, to "real persons" based on the share of the entity held by the individual stockholder, heir, beneficiary, etc.

Average Adjusted Gross Income for the Individual or Entity

Average adjusted gross income for the individual or entity is the average of the adjusted gross income, or comparable measure, of the individual or entity over the 3 tax years immediately preceding the year for which benefits are requested.

Note: Exclude any year(s) that the individual or entity did not have income or had adjusted gross income considered as zero.

Capital

For payment limitation purposes, <u>capital</u> consists of the funding provided by an individual or entity to the farming operation for the operation to conduct farming activities.

Corporation

A <u>corporation</u> is an entity recognized by law comprised of 1 or more individuals or entities, which has certain rights and duties.

Note: For payment limitation purposes, a subchapter S corporation is included in this definition.

Default Determination

A <u>default determination</u> assumes all individuals or entities are "actively engaged in farming" and the "person" determination is the determination sought by the applicant.

Embedded Entity

An <u>embedded entity</u> is an entity that has an interest, directly or indirectly, as a stockholder, member, beneficiary, or heir, in another entity that is earning payments.

Entity

An <u>entity</u> is a corporation, joint stock company, association, limited liability company, limited partnership, irrevocable trust, revocable trust, estate, charitable organization, or other similar organization including any organization participating in the farming operation as a partner in a general partnership, a participant in a joint venture, a grantor of a revocable trust, or as a participant in a similar organization.

Note: A joint operation is not an entity for payment limitation purposes.

Equipment

For payment limitation purposes, <u>equipment</u> is the machinery and implements needed by the farming operation to conduct activities of the farming operation.

This includes:

- machinery and implements needed for:
 - land preparation, planting, cultivating, or harvesting of the crops involved
 - establishing and maintaining conservation cover crops or conservation use of acreages
 - conducting livestock operations
- irrigation equipment that is:
 - not of a permanent nature
 - commonly used in the area.

Family Member

A <u>family member</u> is an individual to whom another member in the farming operation is related as lineal ancestor, lineal descendant, or sibling, including spouses of those family members who do not make a significant contribution to the farming operation themselves.

The term "family member" shall include:

- great grandparent
- grandparent
- parent
- child, including legally adopted children
- grandchild
- great grandchild
- sibling of the family members in the farming operation
- spouse of family members, if the family member does not make a significant contribution of active personal labor or active personal management to the farming operation as an individual.

Farm Credit Bank

<u>Farm Credit Bank</u> is an agricultural lending entity that is a direct lender of long-term real estate loans and provides funds to PCA's under certain circumstances.

Farming Operation

A farming operation is a business enterprise engaged in the production of agricultural products.

Federal Land Credit Association

<u>Federal Land Credit Association</u> is an entity authorized to provide direct lending formerly offered by FLBA. This entity provides long term lending.

Foreign Entity

A <u>foreign entity</u> is a corporation, trust, estate, or other similar organization, that has more than 10 percent of its beneficial interest held by individuals who are not:

- citizens of the U.S.
- •*--lawful alien possessing a valid Permanent Resident Card or Resident Alien Card--* (Form I-551 * * *).

Foreign Individual

A foreign individual is someone who is not a:

- citizen of the U.S.
- •*--lawful alien possessing a valid Permanent Resident Card or Resident Alien Card--* (Form I-551 * * *).

Income From Farming, Ranching, or Forestry Operations

<u>Income from farming, ranching or forestry operations</u> is income derived from producing crops, livestock, or unfinished raw forestry products.

*--Notes: Include income from the following:

- sale of land (including easements rights and development rights) used for farming, ranching, and forestry operations
- sale of farm water rights
- rental of land used for farming, ranching, and forestry operations
- commercial hunting fees on land used for farming, ranching, and forestry
- sale of farm equipment subject to depreciation expense as reported to the IRS
- Federal agricultural and conservation program payments.--*

Exclude income from the following:

- processing, packaging, or packing
- transporting
- commission from marketing for others
- investment income even if invested funds came from farming, ranching, or forestry
- proceeds from the sale of land used to produce agricultural or forestry products
- farm or forestry implement sales by a retail dealership, unless such implements were subject to depreciation expenses reported to IRS.

Income from Fishing

<u>Income from fishing</u> includes amounts received from catching, taking, harvesting, cultivating, or farming aquatic resources such as fish, shellfish, crustacea, and other aquatic forms of animal or vegetable life. (IRS Publication 595, Tax Highlights for Commercial Fisherman.)

*--Indian Tribe

<u>Indian tribe</u> means any Indian tribe, band, nation, pueblo, or other organized group or community, including any Alaska Native village or regional corporation as defined in or established under the Alaska Native Claims Settlement Act, which is recognized as eligible for the special programs and services provided by the U.S. because of their status as Indian.--*

Joint Operation

A <u>joint operation</u> is a general partnership, joint venture, or other similar business organization in which 2 or more individuals or entities pool their resources, such as land, labor, capital, management, and equipment to conduct the operation.

Land

For payment limitation purposes, <u>land</u> is farmland consisting of cropland, pastureland, wetland, or rangeland that meets the specific requirements of the applicable program.

Limited Partnership

For payment limitation purposes, a <u>limited partnership</u> consists of:

- at least 1 general partner entrusted with managing and controlling the partnership's business
- at least 1 limited partner.

"Left-Hand" Contribution

Significant "<u>left-hand</u>" contribution to the farming operation is 1 or a combination of the following:

- capital
- land
- equipment.

Minor Child

A <u>minor child</u> is an individual that is not 18 years of age on or before the status date of the current year.

Note: Court action conferring majority on such person does not change this person's status as a minor child.

Paper Changes

<u>Paper changes</u> are changes to the farming operation that are not substantive where the same individuals or entities created by those individuals continue to engage in farming the same land with the same equipment, usually leased from an individual or entity for which the rules would require more restrictive application of the limitation.

Permitted Entity

A <u>permitted entity</u> is an entity that is designated by an individual who is to receive a payment, loan, or benefit under a program subject to permitted entity rules.

Person

A "person" is:

- an individual, or an individual participating as a member of a joint operation or similar operation
- a corporation, joint stock company, association, limited stock company, limited partnership, irrevocable trust, revocable trust together with the grantor of the trust, estate, or charitable organization including any entity participating in the farming operation as a partner in a general partnership, a participant in a joint venture, a grantor of a revocable trust, or a participant in a similar entity
- a State, political subdivision, or agency thereof.

*--Note: A cooperative association of producers that market commodities shall **not** be considered the "person," and payments and benefits thereby limited for the commodities marketed for the producers.--*

Production Credit Association

<u>Production Credit Association</u> is an entity that provides agricultural lending independent of ACA or FCB * * *.

Public School

A <u>public school</u> is a primary, elementary, secondary school, college, or university which is directly administered under the authority of a governmental body or which receives a predominant amount of its financing from public funds.

"Right-Hand" Contribution

Significant "<u>right-hand</u>" contribution to the farming operation is 1 or a combination of the following:

- active personal labor
- active personal management.

Sharecropper

A sharecropper is an individual who:

- performs work in connection with the production of the crop under the supervision of the operator
- receives a share of the crop in return for the provision of such labor.

Substantial Beneficial Interest

A <u>substantial beneficial interest</u> is an ownership interest of either of the following:

• 10 percent or more in any entity.

Note: In determining whether this interest equals at least 10 percent, all interests in the entity that are owned by an individual or entity, directly or indirectly, shall be taken into consideration.

Example: A corporation owns the entity.

- less than 10 percent in an entity if both of the following apply:
 - any individual or entity has a direct or indirect interest of less than 10 percent in more than 1 entity earning payment
 - COC determines that the arrangement was established for the purpose of circumventing the "permitted entity" provisions of the program.

Note: This determination applies to all interests of the "person" that are less than 10 percent.

Total Value of a Farming Operation

The <u>total value of a farming operation</u> is the total of the costs, excluding the value of active personal labor and active personal management that is contributed by a member of the farming operation, needed to carry out the farming operation for the year for which the determination is made.

Tribal Venture

--A <u>tribal venture</u> is a joint operation conducted by members of a Native American or Indian tribe.--

The following menus and screens are referenced in this handbook.

Menu or Screen	Title	Reference
FAX250	Primary Selection Menu	434, 435
FAX07001	Application Selection Menu	435
FAX09002	Office Selection Options	435
MAB12101		435, 449, 450
MAB12701	Payment Limitation Review Register Selection Screen	435, 437, 438
MAB12702		437, 438
MAB12703	Payment Limitation Review Register Update Screen	435
MAB44N	Payment Limitation Review Register	435, 449, 450
MAB44N02	Input-Output	449
MAB44N03		450
MAB440B	Entity File	435
MAD000	Subsidiary Main Menu	435
MA0000	Common Management Provisions	435
OAA010	Office Automation Function	434
	Query Screen	469
	Select and Sequence Fields	469
	Select Records	469
	Work With Data in a File	435, 437, 438
	Work With Disk Files	434

*--Program Payment Limitations

Payment Limitati	ons
Payment or Benefit	Limitation
DCP	
Direct payments for the following covered commodities:	\$40,000 per crop year.
 barley corn grain sorghum oats other oilseeds rice soybeans upland cotton wheat. 	
Direct payments on peanuts.	\$40,000 per crop year.
Counter-cyclical payments for the following covered commodities:	\$65,000 per crop year.
 barley corn grain sorghum oats other oilseeds rice soybeans upland cotton wheat. 	
Counter-cyclical payments on peanuts.	\$65,000 per crop year.
Price Support	
Any gain realized by a producer from repaying a marketing assistance loan for 1 or more of the following loan commodities at a lower level than the original loan rate established for the loan commodity	\$75,000 per crop year.
Any LDP's received for 1 or more of the following loan commodities.	
Loan commodities include the following:	
 barley corn grain sorghum oats other oilseeds rice soybeans upland cotton wheat. 	
Any gain realized by a producer from repaying a marketing assistance loan for 1 or more of the following loan commodities at a lower level than the original loan rate established for the loan commodity	\$75,000 per crop year.
Any LDP's received for 1 or more of the following loan commodities.	
Loan commodities include the following:	
• honey • peanuts • mohair • wool.	

*--Program Payment <u>Limitations (Continued)</u>

Payment 1	Limitations
Payment or Benefit	Limitation
Conservation	on Programs
Rental payments including incentive payments made to a person under CRP.	\$50,000 per FY.
Cost-share and incentive payments under EQIP.	\$450,000 per individual or entity.
	Individual or entity may not receive, directly or indirectly, cost-share or incentive payments under EQIP that, in aggregate, for all contracts entered into during FY's 2002 through 2007, regardless of the number of contracts entered into by the individual or entity.
N.	AP
NAP payments.	\$100,000 per crop year.

__>

Example of FSA-229, Application for Trade Adjustment Assistance (TAA) for Individual Producers

This is an example of FSA-229.

	icany.				Fs	ит Арр	roved -	OMB No. 0551-004
	APPLICATION FOR TRADE ADJUSTMENT ASSISTANCE (TAA) FOR INDIVIDUAL PRODUCERS The following sinterwest is reade in accordance with the Prisacy Act of 1974 is USC 552a; and the Proposerie Relation Act of 196, as arranded. The authority is solution, or alternative in 1 USC 733 and Certified 1985. The information of the size of the desiration program eligibility. Furnition yield application of 1 USC 733 and Certified 1985. The information of the size							
APPLICATION FOR TRADE ADJUSTMENT ASSISTANCE (TAA) FOR INDIVIDUAL PRODUCERS NOTE: The following distrement is ready in accordance with the Privacy And of 1976, \$1.000 (1900) and the Producers in 1900 (1900) and the producers of 1900 (1900) and the producers of 1900 (1900) and the Privacy And of 1976, \$1.000 (1900) and the Privacy And of 1976, \$1.000 (1900) and the Privacy And of 1976, \$1.000 (1900) and the Privacy Andrews of Auditor, or other State and Packation and discontinuous relationship to the Control State and Packation and discontinuous and accordance producers of Auditor, or other State and Packation and other and appoints to a control and accordance and packation and accordance and packation and control and accordance and packation and accordance and control and producers and a packation and accordance produced and accordance to the foundation, enclosive and packation and accordance and control and producers and a packation and accordance produced and accordance and packation and accordance and accordance and packation and accordance and control and accordance and packation and accordance and control and accordance and packation and accordance and control and accordance and control and accordance and packation and accordance and control and accordance and accordanc	the requested other agencies, IRS, provisions of criminal							
displays a valid OME control is estimated to average 5 m	ol number. The valid Oi sinutes per response, in	MB control number soluting the time to	r for finis information r reviewing instruct	r collection is 0551-0040. This	e time requi sources, ga	lead to cor thering at	esplate 6	his information collectio
	ioer (/no/ude Zip Cod	iel	1B. Producer	ID No.:	1C. E-m	all Addre	955	
			1D. Telephon	ė Na. įlociude Area Cadej:				
			1E. Productio	ń	1F. Unit	of Meas	ure (libs	s, tons, cwt, etc.)
IOD FOR HOR OWN								
	4 Application No.	5 State Code	6 County Code	7A. Name and Address	of County	ERA AA	fine de-	darie Zin Could
. Crop Year 3. Commonly	4. Approximent inc.	3. Grane Code	a. county code	A. Harrie and Address	or Courty	rom on	nee pro	tede 2p codey
				T. T				
UDE D. DDODUGED OFF	TIFICATION			/B. Telephone No. (Incl.	vote Anea Co	MAK.		
untetance for farmers, and have Commerce; (3) I reported on the from the latest year to which I is at 7 CFR Part 1406-G. I umber intered in Dem IE; (2) provide	e not received, nor p ie applicable Schedu did not receive an ac extand that before pu documentation to se	nlan to receive a de F (Form 164 Justinent assisti gonesits can be s apport that I hav	my cash benefits (b), Schedule C o wee payment; (4 nude I must: (1) re received sechs	for trade adjustment ass r EZ 1040 or Form 4835 () my Adjusted Gross Inc. provide acceptable docu- rical assistance from the	istance fro that my si owe (AGE) mentation Extension	on the D et farm : to to ac so verify Service;	eceive trade adjustment inpartments of Labor or fishing income decling conduction quantity provides a production quantity for provide verifiable and fiscal year. Fathern tribacks for this programs or other par year and my total I for two years after the fish two years after the standard provided here received y making a reaction provided here.	uents of Labor or ng income declined ee with regulations voduction quantity oride verifiable
austriance for farmers, and have Commerce; (3) I reported on the from the latest year in which I is at 7 CFR Part 1400-0. I under untered in Dem IE; (2) provide documentation of the net farm or invely file required documental and I audiorize FSA access to re- udistantiating evidence for whit ourseent and counter-cyclical pro- date of my food trade adjustion disc certification is posichable whiject to verification by the Fo-	e not received, nor per applicable Schedolid not receive an acceptant that before per documentation to see fishing income; (4) tion will result in desercials held by elevich I am certifying proposent connot except puposent and that by a fine of not more an Service Agency.	alian to receive a de F (Form 104) flushment assists generate can be a ggoort that I have ggoont that I have judgment, alors, processor reduction as app ed \$63,000 to a I may be require when \$19,000 The provision:	any eanth heroeffee (b), Schedulle C. (d) made I muest: (d) we received sechn- wind documents. I forther suders, etc. or any oth- obicable; (2) my v my year; (3) I mu- or imprisonment of criminal and v	for trade adjustment ass v EZ 1040 or Form 4833) my Adjusted Gross Inc. provide acceptable docu- vicol assistance from the stiton on or bufore Septem round that: (1) FSA will) ver agency or organization raximum payment canno st retain records support to records on a confident (for not wore than I year	intance fri that my mome (AGE) mentation Extension fiver 30 of be conduc- in mointain it exceed 2 ling my op, tal bants he, or both.	on the L et fare to to se to verif Service, the curr ting sponting re (10,000) plication o FSA; (All info	heparte or festal cordan iy the pr : (3) pr ent fac t-check tords or per yea in for tu irocatio	weta of Labor or ug become declined ee with regulations voluction quantity ovide verifiable al year. Fathere to year follow o years after the cregly making a n provided herein it
austriance for farmers, and have Commerce; (3) I reported on the from the latest year in which I of at 7 CFR Part 1400-0. I under entered in Dem IE; (2) provide documentation of the net farm (invely file required documental and I authorize FSA access to re- solvitantiating evidence for whit payment and counter-cyclical pro- date of my final trade adjustine false certification is punishable adject to verification by the Fa 286, 297, 371, 641, 651, 1001 of	e not received, nor per applicable Schedolid not receive an acceptant that before per documentation to see fishing income; (4) tion will result in desercials held by elevich I am certifying proposent connot except puposent and that by a fine of not more an Service Agency.	alian to receive a de F (Form 104) flushment assists generate can be a ggoort that I have ggoont that I have judgment, alors, processor reduction as app ed \$63,000 to a I may be require when \$19,000 The provision:	any eanth heroeffee (b), Schedulle C. (d) made I muest: (d) we received sechn- wind documents. I forther suders, etc. or any oth- obicable; (2) my v my year; (3) I mu- or imprisonment of criminal and v	for trade adjustment ass v EZ 1040 or Form 4833) my Adjusted Gross Inc. provide acceptable docu- vicol assistance from the stiton on or bufore Septem round that: (1) FSA will) ver agency or organization raximum payment canno st retain records support to records on a confident (for not wore than I year	ishance for shat my nome (AGE) mentation Extension diver 30 of the conduct in mointain Accord 1 ding my up to the poly to the poly to the	on the L et farm to to recifi Service; the curriting spon ting recition recifi plication of FS4; All info s certifie	heparte or fishii cordan iy the pr (3) pro ent fac t-check cords or per yea in for to (4) knot irreation, (uests of Labor or ng income declined se with regulations voluction quantity ovide verifiable al year. Fathure to s for this program o other or and my total TAA to years after the cityly making a in provided therein is melades 18 USC
austriance for farmers, and have Commerce; (3) I reported on the from the latest year in which I of at 7 CFR Part 1400-0. I under entered in Dem IE; (2) provide documentation of the net farm (invely file required documental and I authorize FSA access to re- solvitantiating evidence for whit payment and counter-cyclical pro- date of my final trade adjustine false certification is punishable adject to verification by the Fa 286, 297, 371, 641, 651, 1001 of	e not received, nor per applicable Schedolid not receive an acceptant that before per documentation to see fishing income; (4) tion will result in desercials held by elevich I am certifying proposent connot except puposent and that by a fine of not more an Service Agency.	alian to receive a de F (Form 104) flushment assists generate can be a ggoort that I have ggoont that I have judgment, alors, processor reduction as app ed \$63,000 to a I may be require when \$19,000 The provision:	any eanth heroeffee (b), Schedulle C. (d) made I muest: (d) we received sechn- wind documents. I forther suders, etc. or any oth- obicable; (2) my v my year; (3) I mu- or imprisonment of criminal and v	for trade adjustment ass v EZ 1040 or Form 4833) my Adjusted Gross Inc. provide acceptable docu- vicol assistance from the stiton on or bufore Septem read that: (1) FSA will) ver agency or organization reasimum payment canno st retain records support to records on a confident (for not wore than I year	ishance for shat my nome (AGE) mentation Extension diver 30 of the conduct in mointain Accord 1 ding my up to the poly to the poly to the	on the L et farm to to recifi Service; the curriting spon ting recition recifi plication of FS4; All info s certifie	heparte or fishii cordan iy the pr (3) pro ent fac t-check cords or per yea in for to (4) knot irreation, (uests of Labor or ng income declined se with regulations voluction quantity ovide verifiable al year. Fathure to s for this program o other or and my total TAA to years after the cityly making a in provided therein is melades 18 USC
austriance for farmers, and have Commerce; (3) I reported on the from the latest year in which I is at 7 CFR Part 1400-0. I under untered in Dem IE; (2) provide locamentation of the net farm or invely file required documental and I audiorize FSA access to re- udestantiating evidence for whit payment and counter-cyclical pro- tains certification is psycholoble adject to verification by the Fo 186, 297, 371, 641, 651, 1001 or A. PRODUCERTS SIGNATURE	e not received, nor per applicable Scheduld not receive an activation but before purious about the following forces of the following forces of the following proposed and forces of the following proposed and foot to a force of forces of the force of forces on Service Agency, and 1014; 15 USC 7	alian to receive a de F (Form 104) flucturent assista- generate can be a ggoort that I have ggoont that I have said of programma, said of programma, said of programma, said of programma, said of programma, said of programma, I have be require re than \$10,000 The provision 14m; and 31 US	any each herofite (9, Schedule C o more payment; (1) we received soch wind documents I further under, etc. or any oth shicable; (2) my u y year; (3) I mu or imprisionment of criminal and a C 3729.	for trade adjustment ass v EZ 1040 or Form 4833) my Adjusted Gross Inc. provide acceptable docu- vicol assistance from the stiton on or bufore Septem read that: (1) FSA will) ver agency or organization reasimum payment canno st retain records support to records on a confident (for not wore than I year	ishance for shat my nome (AGE) mentation Extension diver 30 of the conduct in mointain Accord 1 ding my up to the poly to the poly to the	on the L et farm to to recifi Service; the curriting spon ting recition recifi plication of FS4; All info s certifie	heparte or fishii cordan iy the pr (3) pro ent fac t-check cords or per yea in for to (4) knot irreation, (uests of Labor or ng income declined se with regulations voluction quantity ovide verifiable al year. Fathure to s for this program o other or and my total TAA to years after the cityly making a in provided therein is melades 18 USC
austriance for farmers, and have Commerce; (3) I reported on the from the latest year in which I is at 7 CFR Part 1400-0. I under entered in Dem IE; (2) provide documentation of the net farm or invely file required documental and I audiorize FSA access to re- advisantiating evidence for whit payment and counter-cyclical propagate false certification is psycholoble adject to verification by the Fo 286, 297, 371, 641, 651, 1001 or IA. PRODUCERTS SIGNATURE	e not received, nor per applicable Scheduld not receive an activation but before purious about the following forces of the following forces of the following proposed and forces of the following proposed and foot to a force of forces of the force of forces on Service Agency, and 1014; 15 USC 7	alian to receive a de F (Form 104) flucturent assista- generate can be a ggoort that I have ggoont that I have said of programma, said of programma, said of programma, said of programma, said of programma, said of programma, I have be require re than \$10,000 The provision 14m; and 31 US	any each herofite (9, Schedule C o more payment; (1) we received soch wind documents I further under, etc. or any oth shicable; (2) my u y year; (3) I mu or imprisionment of criminal and a C 3729.	for trade adjustment ass v EZ 1040 or Form 4833) my Adjusted Gross Inc. provide acceptable docu- vicol assistance from the stiton on or bufore Septem read that: (1) FSA will) ver agency or organization reasimum payment canno st retain records support to records on a confident (for not wore than I year	ishance for shat my nome (AGE) mentation Extension diver 30 of the conduct in mointain Accord 1 ding my up to the poly to the poly to the	on the D et farm o to to no to verify the currice; the curricular to the curricu	hepartin or fishii cordan y the pr c (3) pr ent finc t-check t-ords or per yea o for to 4) knot irocation intition, i	unts of Labor or ng become declined ee with regulations voluction quantity oride verifiable al year. Father to year father orider or and my total TAA oyears after the oringly making a in provided herein to includes 18 USC TYTH DOCUMENTATION
austriance for farmers, and have Commerce; (3) I reported on the from the latest year in which I is at 7 CFR Part 1400-0. I under entered in Dem IE; (2) provide documentation of the net farm or invely file required documental and I audiorize FSA access to re- advisantiating evidence for whit payment and counter-cyclical propagate false certification is psycholoble adject to verification by the Fo 286, 297, 371, 641, 651, 1001 or IA. PRODUCERTS SIGNATURE	e not received, nor ye applicable Scheduld not receive an as- stand that before pu- documentation to sur fixibing Income; (4- tion will result in du- ecords held by elevi- ch I am certifying pu- syment cannot exce- nt paparent and that- i by a fine of not nor- am Service Agency, and 1014; 15 USC 7. ATION (COUNTY) verifiable documents	dist to receive a de F (Form 104) flushment assiste generate can be a gipport that I har flushment all ries and of pagement atters, processor reduction as app ed \$65,000 in a I may be requir et than \$10,000 The provision 14m; and 31 US	any each benefits (9, Schedule C o more payment; (1) to received sechn wind forward I forther under, etc. or any oth obicable; (2) my i my year; (3) I mo ed to forwind and i C 3729. OHLY)	for trade adjustment au e E I 1640 or Forme 48.33 i my Adjusted Groos bue provide acceptable docu icol assistance from the stion on or before Septem read that: (1) FSA will I er agency or organisatio maximum proment cause st retain records support for records on a confident for not more than I year trel fraud stander that a trel fraud stander that a	thance for that now no owner (AGS) mentiation Extension ther 30 of the conduct in maintain of exceed 3 ting noy up, and busts to , or both, uply to skill.	on the D et farm o to to no to verify the currice; the curricular to the curricu	hepartin or fishii cordan y the pr c (3) pr ent finc t-check t-ords or per yea o for to 4) knot irocation intition, i	wests of Labor or ng become declined year regulations voluction quantity ovide verifiable al year. Father to a feet sits program o other r and my total EAA on provided herein is neluden 18 USC YYYY DATE
antiriance for farmers, and have Commerce; (3) I reported on the from the Latest year to which I a at 7 CFR Part 1400-0. I under untered in Dem IE; (2) provide documentation of the net farm investy file required documental and I authorize FSA access to a substantiating evidence for white advantage or and evidence for white date of my food trade adjustmen false certification is punishable subject to verification by the Fo 256, 297, 371, 641, 651, 1901 or IA. PRODUCENTS SIGNATURE PART G-GGG DETERMINE WA. Has the producer provided.	e not received, nor ye applicable Scheduld not receive an action of the second not see a fathing income; (4) tion will result in derecards held by element cannot exceed a payment cannot exceed in payment and fast by a fine of not more service Agency, and 1014; 15 USC 7. ATION (COUNTY) verifiable documents supporting the description of the payment and fast the pa	dian to receive a de F (Form 104) glipstonent austice gonants can be a gaport that I hard gonants can be a gaport that I hard gonants all rea ed 503,000 to a I may be read than \$10,000 The provision 14m; and 31 US	any each benefits (6), Schedule C. o (7), Schedule C. o made I must: (1) re received techn wind discussions of the suder; (8) I mu or imprisonment of criminal and o C 3729. OHLY) on of the common nat the net farm o	for trade adjustment ass EZ 1040 or Form 48.33) my Adjusted Groos bus provide acceptable docu ical assistance from the stion on or before Septem read dust: (1) FSA will) er agency or organisation maximum papment cause st retain records support for root more than I year for not more than I year strill fraud statutes that ap first described in item 3 and	thance find my nome (AG) mentation (AG) mentation (Extension there 30 of the conduct in monitorial diagram opposed baster in , or both, apply to that	on the D et farm o to to no to verify the currice; the curricular to the curricu	hepartin or fishii cordan y the pr c (3) pr ent finc t-check t-ords or per yea o for to 4) knot irocation intition, i	unts of Labor or ng become declined e with regulations voluction quantity oride verifiable al year. Faither to year faits program e other or and my total TAA o years after the oringly making a in provided herein is includes 18 USC TYTH DOCUMENTATION
anticionce for farmers, and have Commerce; (3) I reported on the form the latest year in which I at 7 CFR Part 1400-0. I under entered in Dem IE; (2) provide documentation of the net farm of the regional following file required documentation of the net farm of advantantiating evidence for white payment and counter-cyclical proposers and counter-cyclical payment and counter-cyclical payment and counter-cyclical payment and counter-cyclical payment on the entitle adjustment of the cyclical payment of the cy	e soft received, nor ye applicable Scheduld not receive an actual that before pu documentation to sur fishing income; (4 tion will result in desecute held by element of I am certifying proposest cannot exceed that proposest and that by a fine of not more arm Service Agency, and 1014; 15 USC 7. ATION (COUNTY VERTER) verifiable documents in or adjustment assignments and that in a population of the country of	dian to receive a de F (Form 104) glipstonent assista- generate can be a ggood that I hard generate can be a ggood that I hard generated assistance of popular tors, processor reduction as app ed 563,000 to a I may be require to than \$10,000 The provision 14m; and 31 US OFFICE USE alson of production tation verifying the stance payment tation, if requesti- tation, if requesti-	any each benefits (6), Schedule C. (6), Schedule C. (7) are received sechnology (8) the received sechnology (9) the received sechnology (9) the ship saders, (9) the ship saders, (9) the ship saders (9) the ship saders (1) the ship saders (1) the ship saders (1) the ship saders (1) the ship saders (2) the ship saders (3) the ship saders (4) the ship saders (5) the ship saders (6) the ship saders (7) the ship saders (8) the ship saders (9) the ship saders (1) the ship saders (2) the ship saders (3) the ship saders (4) the ship saders (5) the ship saders (6) the ship saders (6) the ship saders (6) the ship saders (6) the ship saders (7) the ship saders (8) the ship saders (8) the ship saders (8) the ship saders (8) the ship saders (9) the ship saders (1) the ship saders (2) the ship saders (3) the ship saders (4) the ship saders (4) the ship saders (5) the ship saders (6) the ship saders (6) the ship saders (6) the ship saders (6) the ship saders (7) the ship saders (8) the ship	for trade adjustment ass EZ 1940 or Form 4835) my Adjusted Gross 4835 provide acceptable docu icol essistance from the strong on or before Septem read that: (1) FSA will) er agency or organisatio maximum payment canno st retain records support to records on a confident (for not more than 1 year trial fraud statutes that ap that fraud statutes that ap strong the statutes of statutes and statutes that ap strong the statutes of statutes that ap strong the statutes of statutes and statutes that ap strong the statutes of statutes that ap strong the statutes of statutes and statutes that ap strong the statutes of statutes of statutes statutes of statutes of statutes sta	thance find my nome (AG) mentation (AG) mentation (Extension there 30 of the conduct in monitorial diagram opposed baster in , or both, apply to that	on the D et farm o to to no to verify the currice; the curricular to the curricu	hepartin or fishii cordan y the pr c (3) pr ent finc t-check t-ords or per yea o for to 4) knot irocation intition, i	unts of Labor or ng become declined e with regulations voluction quantity oride verifiable al year. Faither to year faits program e other or and my total TAA o years after the oringly making a in provided herein is includes 18 USC TYTH DOCUMENTATION
antiriance for farmers, and have Commerce; (3) I reported on the form the latest year in which I at 7 CFR Part 1400-0. I under entered in Dem IE; (2) provide documentation of the net farm of the rest farm of the payment and I authorite FSA access to readstantiating evidence for white payment and counter-cyclical payment and payment and counter-cyclical payment a	e sof received, nor ye applicable Scheduld not receive an actual that hefore pure documentation to see fishing income; (4) tion will result in derecards held by element payment cannot exceed a payment and that by a fine of not more see Service Agency, and 1014; 15 USC 7. ATION (COUNTY Supporting document in a dijustment assignation of the payment and that it is a service Agency, and 1014; 15 USC 7. ATION (COUNTY Supporting document in a dijustment assignation assignation and a dijustment assignation at 7 CFR Part 1400.	dian to receive a de F (Form 104) glipstoment assiste generate can be a gaport that I hard generate that I hard generate that I hard generate there, processor reduction as app ed 503,000 to at I may be receive than \$10,000 The provision 14m; and 31 US OFFICE USE attorn of production that in a provision of production of production of production that is not provision of production of production of production that is not provision of production of	any each benefits (6), Schedule C o (7), Schedule C o made I muset: (1) re received technicinal discussions the suder: the etc. or any oth olicable; (2) my i gy year; (5) I mu or imprisonment of criminal and o iC 3729. OHLY) on of the common nat the ret farm o was received? ed, that the Adjun ed, that the Adjun ones of the the Adjun ed, that the Adjun ones of the the Adjun ed, that the Adjun ones of the A	for trade adjustment ass EZ 1940 or Form 48.35) my Adjusted Gross 48.35 provide acceptable docu- ical essistance from the strong on or before Septem read that: (1) FSA will) er agency or organization maximum proposest cannot st records on a confidency if for not more than 1 year trial fraud statutes that ap dity identified in Item 3 and is not fish income declined what forces income is in	thance fin that my no once (AGE) mentation Extension ther 30 of the conduct in maintain of exceed 3 ting my appearance on the conduct in the exceed 3 ting my appearance of exceed 3 to that it is the conduct in the conduct in the exceed 3 ting my appearance of exceed 3 ting my appearance of the exceed 3 ting my appearance of the exceed 3 ting my appearance of the exceeding my appearance of the exceedi	on the D or farm or farm to the farm to tent for tent for tent for sor ting spor	heparter or fishii cordan y the pr c (3) pr ent finc t-check t-ords or per yea o for to 4) knot irocation intition, i	unts of Labor or ng bicome declimat positive regulations voluction quantity ovide verifiable al year. Fashire to year fashire to years after the n provided herein is includes 18 USC TOO DATE DOCUMENTATION
antiriance for farmers, and have Commerce; (3) I reported on the form the latest year in which I at 7 CFR Part 1400-0. I under entered in Dem IE; (2) provide documentation of the net farm or invely file required documentation of the net farm or individual total construction for which payment and counter-cyclical proposition of the net farm of action from final trade adjustmentation by file Formation or provided to verification by the Formation of the network of the Part C - GOG DETERMINED A. Has the producer provided from the latest year in which it. Has the producer provided accordance with regulations	e sof received, nor ye applicable Scheduld not receive an as- stand that before pu- documentation to see fishing income; (4 tion will result in de- ecords held by elevi- ch I am certifying pu- symmet came to see in pagament came of the in- ty a fine of not more and Service Agency, and 1014; 15 USC 7. ATION (COUNTY - verifiable documents in a edjustment assistant in a signification of the in- supporting document in 7 CFR Part 1400, proof that technical a	dian to receive a de F (Form 104) glipstoment assiste generate can be a gaport that I hard generate that I hard generate that I hard generate there, processor reduction as app ed 503,000 to at I may be receive than \$10,000 The provision 14m; and 31 US OFFICE USE attorn of production that in a provision of production of production of production that is not provision of production of production of production that is not provision of production of	any exale heroefter (i), Schedule C o (ii) Schedule C o more proponent; (4) more fraces; (1) me received technicitud documents to for any oth shicable; (2) my o my year; (5) my o my year; (6) my or imprisonment of criterial and o iii C 3729. ONLY) on of the common was received? ed, that the Adjuste he Extension Ser	for trade adjustment ass EZ 1940 or Form 48.35) my Adjusted Gross 48.35 provide acceptable docu- ical essistance from the strong on or before Septem read that: (1) FSA will) er agency or organization maximum proposest cannot st records on a confidency if for not more than 1 year trial fraud statutes that ap dity identified in Item 3 and is not fish income declined what forces income is in	thance fin that my no once (AGE) mentation Extension there 30 of the conduction in molecular diagrams and that is, or both apply to the	on the D or farm or farm to the farm to tent for tent for tent for sor ting spor	hepartin or folia or folia or folia v the pr or folia v the pr or folia or folia or folia or for to or for to or folia o	wets of Labor or no processor of Labor or no between the regulations valuations valuation and the second of the se
antiriance for farmers, and have Commerce; (3) I reported on the form the Letter year in which I at 7 CFR Part 1400-0. I under some the letter of the net farm or inserty file required documentation of the net farm or inserty file required documentation for the net farm or inserty file required documentational I authorize FSA access to realistantiating evidence for wild place of my food trade adjustmentation or provided to verification by the FSA 256, 297, 371, 641, 651, 1901 or IA. PRODUCENTS SIGNATURE PART C - GGG DETERMINATION THE SIGNATURE OF THE PRODUCENTS SIGNATURE A. Has the producer provided through the production in Items 1E and 100. Has the producer provided accordance with regulations ID. Has the producer provided production in the producer provided accordance with regulations ID. Has the producer provided produced the producer provided the producer provid	e sof received, nor ye applicable Scheduld not receive an as- stand that before pu- documentation to see fishing income; (4 tion will result in de- ecords held by elevi- ch I am certifying pu- symmet came to see in pagament came of the in- ty a fine of not more and Service Agency, and 1014; 15 USC 7. ATION (COUNTY - verifiable documents in a edjustment assistant in a signification of the in- supporting document in 7 CFR Part 1400, proof that technical a	dian to receive a de F (Form 104) glipstoment assiste generate can be a gaport that I hard generate that I hard generate that I hard generate there, processor reduction as app ed 503,000 to at I may be receive than \$10,000 The provision 14m; and 31 US OFFICE USE attorn of production that in a provision of production of production of production that is not provision of production of production of production that is not provision of production of	any exale heroefter (i), Schedule C o (ii) Schedule C o more proponent; (4) more fraces; (1) me received technicitud documents to for any oth shicable; (2) my o my year; (5) my o my year; (6) my or imprisonment of criterial and o iii C 3729. ONLY) on of the common was received? ed, that the Adjuste he Extension Ser	for trade adjustment ass r E2 1940 or Form 48:35 ny Adjusted Gross for provide acceptable docu- ical assistance from the stion on or before Septem mend that: (1) FSA will er agency or organization matriman promest cases st retain records support for not more than 1 year trial fraud statutes that ap dity identified in Item 3 and er not from the records assistant for not more than 1 year trial fraud statutes that ap dity identified in Item 3 and er not from the records in er not from the records in mice (CSREES) has been whice (CSREES) has been er not constant or from the records in the constant that the records in the constant that the records that the records the records that the records that the records that the records the r	thance find may no one (AGS) mentional Extension for 30 of the conduct in maintain of exceed 3 ting may apply to that the conduct in the cond	on the E of farm of the transfer of the E of the transfer of the current of the transfer of th	inparter or fishes or fishes is the pr or fishes is the pr or fishes or fish	wets of Labor or ng bicome declared go bicome declared e with regulations voluction quantity ovide verifiable al year. Father to a for dis program oder r and ney total TA4 oyears after the etelply making a n provide I kerein is melades 18 USC YYYY DATE DOCUMENTATION RECEIVED
antiriance for farmers, and have Commerce; (3) I reported on the form the Letter year in which I at 7 CFR Part 1400-0. I under some the letter of the net farm or inserty file required documentation of the net farm or inserty file required documentation for the net farm or inserty file required documentational I authorize FSA access to realistantiating evidence for wild place of my food trade adjustmentation or provided to verification by the FSA 256, 297, 371, 641, 651, 1901 or IA. PRODUCENTS SIGNATURE PART C - GGG DETERMINATION THE SIGNATURE OF THE PRODUCENTS SIGNATURE A. Has the producer provided through the production in Items 1E and 100. Has the producer provided accordance with regulations ID. Has the producer provided production in the producer provided accordance with regulations ID. Has the producer provided produced the producer provided the producer provid	e soft received, nor ye applicable Scheduld not receive an actual that hefore purious and the soft receive an actual that hefore purious soft result is descended that hefore purious the last count to be records held by element connot exceed the purious and fortilla to ye fine of not more small 1014; 15 USC 7. ATION (COUNTY) Verifiable documents in a square document in a square to a squ	dian to receive a de F (Form 104) glipstonent austicle generate can be a gaport that I hard generate that \$10,000 to a I may be require than \$10,000 to a I may be require than \$10,000 that you provision 14m; and 31 US office USE ation of productive tation verifying that stance peyment tation, if request G. seistance from the	any exale heroeffee (i), Schedule C o ii), Schedule C o ii), Schedule C o iii) and process iii) and process iii) and documents iii) and documents iii) and documents iii) and of any oth olicable; (2) any oth olicable; (3) any oth olicable; (3) any oth olicable; (3) any or say oth olicable; (3) any or say oth of charten and of criminal and of c	for trade adjustment ass r E2 1940 or Forme 4835 or P27 1940 or Forme 4835 or provide acceptable docu- provide Septem provide Septem provide Septem provide Septem provide support provide on a confident provide on a confident provide on a confident provide on a confident provide provide support pr	thance fin that my no once (AGE) mentation Extension ther 30 of the conduct in molecular accord 3 ting my appearance of the poly to that the the thing of the thin th	on the E of farme of the transfer of the E of the transfer of the current of the transfer of transfer of the t	inpartin or folia or folia or folia v the pr or folia v the pr or folia v the pr or folia orat fac orats or per yea of for orats orats or per yea of for or o	units of Labor or up become declared or given regulations voluction quantity ovide verifiable al year. Failure to a fee fish program order or and my total TAA to years after the eighty making a m provided herein the heldes 18 USC TYPY DOUMENTATION RECEIVED

IRS Tax Return Forms

A Form 990

orn		Une	der section 501(c), 527, or	4947(a)(1) of the Inter	rnal Revenue			20 07
		► T	he organization may have to	use a copy of this ret	urn to satisfy			
4	For the 2007 ca	elendar y	year, or tax year beginning	Balling and the second	, 2007, and	ending		, 20
В	Check if applicable:		C Name of organization				D Employer id	entification number
200		use IRS label or						
7	Name change	print or	Number and street (or P.O. bo	x if mail is not delivered to	street address) Room/suite	E Telephone r	number
A For the 2007 calendar year, or tax year beginning , 2007, and ending . 20 B Check if applicable:								
T	ermination	Instruc-	City or town, state or country	, and ZIP + 4			F Accounting meth	iod: Cash Accrual
_ A	mended return	tions.						
	Application pending							
		trusi	is must attach a completed Si	nedule A (Form 990 or	990-EZ).			
3 1	website:							
J (Organization type	(check or	nly one) ▶ ☐ 501(c) () ◀	(insert no.) 4947(a)(1) or 🔲 527			
< (Check here ▶ □	if the or	rganization is not a 509(a)(3) s	upporting organization ar	nd its gross			
Depart of Public Process receiptors and management and process of the complete states and the contributions to donor activates and session to fine return to satisfy state reporting requirements.								
,	Dentity Dent							
Return of Organization Exempt From Income Tax Under section 501(6), 527, or 4947(a)(1) of the Internal Revenue Code (except black lung benefit trust or private foundation) The organization may have to use a copy of this return to satisfy state reporting requirements. The organization may have to use a copy of this return to satisfy state reporting requirements. The organization may have to use a copy of this return to satisfy state reporting requirements. The organization may have to use a copy of this return to satisfy state reporting requirements. The organization may have to use a copy of this return to satisfy state reporting requirements. The organization may have to use a copy of this return to satisfy state reporting requirements. The organization may have to use a copy of this return to satisfy state reporting requirements. The organization may have to use a copy of this return to satisfy state reporting requirements. The organization may have to use a copy of this return to satisfy state reporting requirements. The organization may have to use a copy of this return to satisfy state reporting requirements. The organization return to the second of the copy o								
Name of	CONTRACT CO.				Fund Bala			
						,,,,,,,,,,,,,,,,,,,,,,,,,,,,,,,,,,,,,,,		,
					1a			
					1b			
				,	1c			
					1d			
							1e	
	2 Program						2	
	3 Member							
	4 Interest	on savir	ngs and temporary cash	investments				
					127		5	
				6b from line 6a .		;		
Jue				(A) Securities		B) Other		
ever						, 0000		
ĕ								
							8d	
				of	9, 5,10			
					9a			
					9b			
	c Net inco	me or (loss) from special events	. Subtract line 9b fr			9c	
							1000	
	c Gross pro	ofit or (lo	ss) from sales of inventory (a	ttach schedule). Subtr	act line 10b fr	om line 10a .		
	11 Other re	venue (from Part VII, line 103)	7 8d 00 100 cmd				
-								
S								
ense			-	1 11				
xp(
-	17 Total ex	penses	s. Add lines 16 and 44. c	olumn (A)			17	
50							40	
sset		,	, ,					
t A								
Net			nd balances at end of year				21	

A Form 990 (Continued)

	Functional Expenses organizations and s Do not include amounts reported on line 6b, 8b, 9b, 10b, or 16 of Part I.		(A) Total	(B) Program services	(C) Management and general	(D) Fundraising
22a	Grants paid from donor advised funds (attach schedule)					
	(cash \$)	00-				
	If this amount includes foreign grants, check here	22a				
22b	Other grants and allocations (attach schedule)					
	(cash \$ noncash \$) If this amount includes foreign grants, check here ▶ □	22b				
23	Specific assistance to individuals (attach					
.0	schedule)	23				
24	Benefits paid to or for members (attach					
	schedule)	24				
25a	Compensation of current officers, directors,					
	key employees, etc. listed in Part V-A	25a				
b	Compensation of former officers, directors,					
	key employees, etc. listed in Part V-B	25b				
C	Compensation and other distributions, not					
	included above, to disqualified persons (as					
	defined under section 4958(f)(1)) and persons	25c				
	described in section 4958(c)(3)(B)	200				
26	Salaries and wages of employees not included on lines 25a, b, and c	26				
27	Pension plan contributions not included on					
	lines 25a, b, and c	27				
28	Employee benefits not included on lines					
	25a – 27	28				
29	Payroll taxes	29				
30	Professional fundraising fees	30				
31	Accounting fees	31				
32	Legal fees	32				
33	Supplies	33				
34	Telephone	34				
35	Postage and shipping	35				
36 37	Occupancy	37				
38	Equipment rental and maintenance	38				
39	Travel	39				
10	Conferences, conventions, and meetings	40				
11	Interest	41	700			
12	Depreciation, depletion, etc. (attach schedule)	42				
13	Other expenses not covered above (itemize):					
а		43a				
b		43b			1	
С		43c				
d		43d				
e		43e 43f		-		
f		43f				
g		109				
14	Total functional expenses. Add lines 22a through 43g. (Organizations completing columns (B)–(D), carry these totals to lines 13–15)	44				
Join	t Costs. Check ▶ ☐ if you are following SOP					
	ny joint costs from a combined educational campaign		draising solicitation	on reported in (B) Pr	ogram services?	Yes No
	es," enter (i) the aggregate amount of these joint cost					
	ne amount allocated to Management and general \$			ne amount allocated		

A Form 990 (Continued)

*--

Н	art III Statement of Program Service Accomplishments (See the ins	structions.)	
a	articular organization. How the public perceives an organization in such cases mants return. Therefore, please make sure the return is complete and accurate ar	ay be determined by the inform	nation presented
Part III Statement of Program Service Accomplishments (See the instructions.) Form 990 is available for public inspection and, for some people, serves as the primary or sole source of information about a particular organization. How the public perceives an organization in such cases may be determined by the information presented on its return. Therefore, please make sure the return is complete and accurate and fully describes, in Part III, the organization's programs and accomplishments. What is the organization's primary exempt purpose? IMAI organizations must describe their exempt purpose? IMAI organizations must describe their exempt purpose achievements that are not measurable. (Section 501(c)(3) and (4) organizations and 4947(a)(1) nonexempt charitable trusts must also enter the amount of grants and allocations to others.) (Grants and allocations \$) If this amount includes foreign grants, check here IMAI amount includes			
a			outra, j
b	, , , , , , , , , , , , , , , , , , , ,	foreign grants, check here ▶ □	
С	,	foreign grants, check here	
	(Grants and allocations \$) If this amount includes	foreign grants, check here 🕨 🔲	
d			
	(Grants and allocations \$) If this amount includes	foreign grants, check here	
e	Other program services (attach schedule)	Torongin granto, criscon riord	
	하다양 보이트리아 프랑인 마시아 (1981) (1982년 - 1882년 - 1882년 - 1882년 - 1882	foreign grants, check here 🕨 🗌	
f	Total of Program Service Expenses (should equal line 44, column (B), Program	am services), , , , .	

--[>]

A Form 990 (Continued)

irt IV					
lote:	Where required, attached schedules and amounts with column should be for end-of-year amounts only.	in the description	(A) Beginning of year		(B) End of year
45	Cash—non-interest-bearing			45	
46	Savings and temporary cash investments , .			46	
	100	Ti Control			
Charles was a	Accounts receivable			20.20%	
b	Less: allowance for doubtful accounts , 47	D		47c	
40-	Pledges receivable 48	9			
	Pledges receivable			48c	
49	Grants receivable			49	
	Receivables from current and former officers, di				
oou	key employees (attach schedule)			50a	
b	Receivables from other disqualified persons (as	34 OCC 104 OCC		160196	
	4958(f)(1)) and persons described in section 4958(c)	(3)(B) (attach schedule)		50b	
51a	Other notes and loans receivable (attach				
	schedule)			Ede	
	Less: allowance for doubtful accounts . 51 Inventories for sale or use			51c	
	Prepaid expenses and deferred charges			53	
	Investments—publicly-traded securities			54a	
	Investments—other securities (attach schedule)			54b	
	Investments—land, buildings, and				
	equipment: basis	a			
b	Less: accumulated depreciation (attach				
	schedule)	bb		55c	
56	Investments—other (attach schedule)			56	
	carra, banarigo, ana oquipmenti basio .	a			
D	Less: accumulated depreciation (attach schedule)	'b		57c	
58	Other assets, including program-related investm				
	(describe >)		58	
59	Total assets (must equal line 74). Add lines 45	through 58		59	
60	Accounts payable and accrued expenses			60	
61	Grants payable			61	
62	Deferred revenue			62	
63	Loans from officers, directors, trustees, and ke			63	
64a	schedule)			64a	
	Mortgages and other notes payable (attach sche			64b	
	Other liabilities (describe ►			65	
66	Total liabilities. Add lines 60 through 65			66	
Orga	anizations that follow SFAS 117, check here ▶ ∟	and complete lines			
	67 through 69 and lines 73 and 74.			67	
67 68	Unrestricted			68	-
69	Permanently restricted			69	
	anizations that do not follow SFAS 117, check he			1/3/3/3/4	
Jigo	complete lines 70 through 74.	La dila			
70	Capital stock, trust principal, or current funds.			70	
71	Paid-in or capital surplus, or land, building, and			71	
72	Retained earnings, endowment, accumulated in	The state of the s		72	
73	Total net assets or fund balances. Add lines 6				
	70 through 72. (Column (A) must equal line 19 equal line 21)			73	
74	Total liabilities and net assets/fund balances.			74	

A Form 990 (Continued)

Par	t IV-A	Reconciliation of Revenue per Audinstructions.)	lited Financial Statem	ents With Rev	enue pe	r Return	(See the
а	Total rev	enue, gains, and other support per audit	ted financial statements			а	
b		[18 22] 18 18 18 18 18 18 18 18 18 18 18 18 18					
1							
a Total revenue, gains, and other support per audited financial statements							
Reconciliation of Revenue per Audited Financial Statements With Revenue per Return (See the instructions.) a Total revenue, gains, and other support per audited financial statements b Amounts included on line a but not on Part I, line 12: 1 Net unrealized gains on investments 2 Donated services and use of facilities 3 Recoveries of prior year grants 4 Other (specify): Add lines b1 through b4 5 Subtract line b from line a 4 Amounts included on Part I, line 12, but not on line a: 1 Investment expenses not included on Part I, line 6 B 2 Other (specify): Add lines 61 and d2 5 Total revenue (Part I, line 12). Add lines c and d 5 Amounts included on line a but not on Part I, line 17: 1 Donated services and use of facilities 2 Prior year adjustments reported on Part I, line 20 3 Losses reported on Part I, line 20 4 Other (specify): Add lines b1 through b4 5 C 5 C 6 C 7 C Total revenue (Part I, line 12). Add lines c and d 6 C 7 Part IV-B Reconciliation of Expenses per Audited Financial Statements With Expenses per Return 6 Total expenses and uses of facilities 7 Prior year adjustments reported on Part I, line 20 8 Losses reported on Part I, line 20 9 Losses reported on Part I, line 20 9 Losses reported on Part I, line 20 9 Losses reported on Part I, line 17, but not on line a: 1 Investment expenses not included on Part I, line 6 B 2 Other (specify): Add lines 61 and 62 8 Total expenses (Part I, line 17), Add lines c and d 9 C 1 Current Officers, Directors, Trustees, and Key Employees (List each person who was an officer, director, trustee, or key employee at any time during the year even if they were not compensated), (See the instructions) (A) Name and address 1 Title and average hours per week of the part of the pa							
Reconciliation of Revenue per Audited Financial Statements With Revenue per Return (See the instructions.) a Total revenue, gains, and other support per audited financial statements b Amounts included on line a but not on Part I, line 12: 1 Net urrealized gains on investments 2 Donated services and use of facilities 3 Recoveries of prior year grants b 4 Other (specify): 4 Other (specify): 5 Add lines bit through b4 5 Subtract line b from line a 6 Amounts included on Part I, line 12, but not on line a: 1 Investment expenses not included on Part I, line 6b 6 Test Vest Insection (Part I) (Insection Insection In							
Reconciliation of Revenue per Audited Financial Statements With Revenue per Return (See the Instructions.) a Total revenue, gains, and other support per audited financial statements							
C	Subtract	line b from line a				С	
d	Amounts	included on Part I, line 12, but not on li	ne a:				
1		사람들이 아이들 아이들 아이들 아이들이 아니는 아이들이 되었다면 하는데 그렇게 되었다면 하는데		d1			
				d2	0	Williams	
e							
_	THE RESERVE OF THE PERSON NAMED IN				penses		rn
a	Total exp						
0	Amounts	included on line a but not on Part I, line	e 17:				
1	Donated	services and use of facilities					
2	Prior yea	r adjustments reported on Part I, line 20		b2			
3				b3			
4	Other (sp	ecify):					
				b4			
		•					
						C	·
**		,,		ايدا			
				a i		-	
2	Other (sp	**		d2			
	Add lines	d1 and d2				d	
-	SECURITION OF THE PARTY OF THE						
Par							
			(B)	(C) Compensation	(D) Contribut	ions to employe	e (E) Expense account
		(A) Name and address	Title and average hours per week devoted to position		benefit pla compen	ns & deferred sation plans	and other allowance
			_				
			-				
			-				
			-				
			-				
			-				
			-				
			-				
			-				
			-				

A Form 990 (Continued)

and the last	t V-A Current Officers, Directors, Trustees, and Key Employees (continued)		_	Page
		. 5300	Yes	No
5a	Enter the total number of officers, directors, and trustees permitted to vote on organization business at be meetings	oard		
b	Are any officers, directors, trustees, or key employees listed in Form 990, Part V-A, or highest compensations and the second of			
	employees listed in Schedule A, Part I, or highest compensated professional and other independent contractors listed in Schedule A, Part II-A or II-B, related to each other through family or busing			
	relationships? If "Yes," attach a statement that identifies the individuals and explains the relationship(s))	
c	Do any officers, directors, trustees, or key employees listed in Form 990, Part V-A, or high	1000		
	compensated employees listed in Schedule A, Part I, or highest compensated professional and cindependent contractors listed in Schedule A, Part II-A or II-B, receive compensation from any contractors.	ther		
	organizations, whether tax exempt or taxable, that are related to the organization? See the instruction		9000	0
		. > 750	NAME OF TAXABLE PARTY.	2000
d	If "Yes," attach a statement that includes the information described in the instructions. Does the organization have a written conflict of interest policy?	750	1	000000
	t V-B Former Officers, Directors, Trustees, and Key Employees That Received Compensation or Other			form
	officer, director, trustee, or key employee received compensation or other benefits (described below) person below and enter the amount of compensation or other benefits in the appropriate column. See	during the	year, I	
	(C) Compensation (D) Contributions to em		E) Expe	
	(A) Name and address (B) Loans and Advances (if not paid. benefit plans & deference of the compensation plans.		ount and	d oth ces
		1,		
ar	t VI Other Information (See the instructions.)		Yes	N
	Did the organization make a change in its activities or methods of conducting activities? If "Yes," atta	ch a		100
	detailed statement of each change	76		-
	Were any changes made in the organizing or governing documents but not reported to the IRS? . $$.	77		
	If "Yes," attach a conformed copy of the changes.			
a	Did the organization have unrelated business gross income of \$1,000 or more during the year covere		SHIP	01533
	this return?		-	+
	If "Yes," has it filed a tax return on Form 990-T for this year?			P dig
)	Was there a liquidation, dissolution, termination, or substantial contraction during the year? If "Yes," at a statement		The same of the sa	1000
10	Is the organization related (other than by association with a statewide or nationwide organization) thru	1000	123	100
d	common membership, governing bodies, trustees, officers, etc., to any other exempt or nonexi		TA S	1
	organization?		1	
b	If "Yes," enter the name of the organization ▶		- Vice	1
HE I	and check whether it is exempt or nonexer extends and indirect political expenditures. (See line 81 instructions.)	mpt		
a	Did the organization file Form 1120-POL for this year?	Person	3 7 7 7 7 7 7	

A Form 990 (Continued)

*--

Bridge Comment	990 (2007) t VI Other Information (continued)		Yes	a
	Did the organization receive donated services or the use of materials, equipment, or facilities at no charge or at substantially less than fair rental value?	82a	100	
b	If "Yes," you may indicate the value of these items here. Do not include this amount as revenue in Part I or as an expense in Part II.			1
932	(See instructions in Part III.)	83a		1
	Did the organization comply with the disclosure requirements relating to <i>quid pro quo</i> contributions?	83b		T
	Did the organization solicit any contributions or gifts that were not tax deductible?	84a		
b	If "Yes," did the organization include with every solicitation an express statement that such contributions or		Lyde	Calle
	gifts were not tax deductible?	84b	_	L
	501(c)(4), (5), or (6). Were substantially all dues nondeductible by members?	85a 85b	_	H
b	Did the organization make only in-house lobbying expenditures of \$2,000 or less? If "Yes" was answered to either 85a or 85b, do not complete 85c through 85h below unless the organization received a waiver for proxy tax owed for the prior year.	000		CONTRACT
С	Dues, assessments, and similar amounts from members			8
	Section 162(e) lobbying and political expenditures			ľ
е	Aggregate nondeductible amount of section 6033(e)(1)(A) dues notices 85e			li di
	Taxable amount of lobbying and political expenditures (line 85d less 85e)	05		F
	Does the organization elect to pay the section 6033(e) tax on the amount on line 85f?	85g	5000	8
h	If section 6033(e)(1)(A) dues notices were sent, does the organization agree to add the amount on line 85f to its reasonable estimate of dues allocable to nondeductible lobbying and political expenditures for the	85h		15000000
96	following tax year?	0011		100
	Gross receipts, included on line 12, for public use of club facilities			l
	501(c)(12) orgs. Enter: a Gross income from members or shareholders 87a			B
b	Gross income from other sources. (Do not net amounts due or paid to other sources against amounts due or received from them.)			
88a	At any time during the year, did the organization own a 50% or greater interest in a taxable corporation or partnership, or an entity disregarded as separate from the organization under Regulations sections			September 1
	301.7701-2 and 301.7701-3? If "Yes," complete Part IX	88a	-	H
	At any time during the year, did the organization, directly or indirectly, own a controlled entity within the meaning of section 512(b)(13)? If "Yes," complete Part XI.	88b		
	501(c)(3) organizations. Enter: Amount of tax imposed on the organization during the year under: section 4911 ▶ ; section 4912 ▶ ; section 4955 ▶			
b	501(c)(3) and 501(c)(4) orgs. Did the organization engage in any section 4958 excess benefit transaction during the year or did it become aware of an excess benefit transaction from a prior year? If "Yes," attach a statement explaining each transaction	89b		STATE OF THE PARTY
С	Enter: Amount of tax imposed on the organization managers or disqualified persons during the year under sections 4912, 4955, and 4958			
d	Enter: Amount of tax on line 89c, above, reimbursed by the organization ▶			
е	All organizations. At any time during the tax year, was the organization a party to a prohibited tax shelter transaction?	89e		100
f	transaction?	89f		t
	For supporting organizations and sponsoring organizations maintaining donor advised funds. Did the supporting organization, or a fund maintained by a sponsoring organization, have excess business holdings			
	at any time during the year?	89g		
	List the states with which a copy of this return is filed ▶			
	Number of employees employed in the pay period that includes March 12, 2007 (See instructions.)			
	The books are in care of ► Telephone no. ► .(). Located at ► ZIP + 4 ►			
b	At any time during the calendar year, did the organization have an interest in or a signature or other authority over a financial account in a foreign country (such as a bank account, securities account, or other financial account)?	91b	Yes	
	If "Yes," enter the name of the foreign country ► See the instructions for exceptions and filing requirements for Form TD F 90-22.1, Report of Foreign Bank and Financial Accounts.			

A Form 990 (Continued)

art V	Other Information (continued)					Yes	No	
c At	t any time during the calendar year, did the	e organization ma	intain an office	outside of the	United States?			
92 Se	ection 4947(a)(1) nonexempt charitable trus	ts filing Form 990	in lieu of Form	1041-Check	here		▶ □	
The same sour (2007) 2art VI Other Information (continued) C At any time during the calendar year, did the organization maintain an office outside of the United States? 2 Yes, enter the name of the foreign country > 2 Section 4947(a)(1) nonexempt charinable trusts filing Form 990 in lieu of Form 1041—Check here								
ote: Er	nter gross amounts unless otherwise	ion 512, 513, or 514		4500				
dicated	d.							
3 P	Program service revenue:	Business code	Amount	Exclusion code	Amount			
a _		_						
b _	4							
c _			+	-				
		_		-				
- 23	A - di /k A - di i d k	_	-					
77. 00	용공하다 (Bertalan Print) 전 18 18 18 18 18 18 18 18 18 18 18 18 18					100		
-		PERSONAL PROPERTY AND PROPERTY OF THE PERSON NAMED OF THE PERSON N						
a d	c At any time during the calendar year, did the organization maintain an office outside of the United States? If "Yes," enter the name of the foreign country ▶ Section 497(a)(f) nonexempt charitable trusts filing Form 990 in lieu of Form 1041—Check here and enter the amount of tax-exempt interest received or accrued during the tax year . ▶ 92 It VII Analysis of Income-Producing Activities: (See the instructions.) Excluded by section 512, 513, or 514 (E) Related or exempt functions Interest on savings and temporary cash investments Dividends and interest from securities Net rental income or (loss) from real estate: ad ebt-financed property Net rental income or (loss) from personal property Other investment Income Gain or (loss) from sales of inventory Other revenue: a Subtotal (add columns (B), (D), and (E)) Subtotal (add columns (B), (D), and (E)) Total (add line 104, columns (B), (D), and (E)) Total (add line 104, columns (B), (D), and (E)) Relationship of Activities to the Accomplishment of Exempt Purposes (See the instructions.)							
b n								
		Unrelated business income (A) (B) (C) (D) Related or exempt function income (A) (B) (C) (D) Exclusion code Amount (B) (C) (D) Exclusion code Amount (E) Exclusion code Amount (Exclusion code Amount (E) Exc						
		d contracts from government agencies ship dues and assessments						
		or (loss) from personal property It income						
		y						
_	Alloi Tovolido. d							
d _								
е _								
					·			
THE RESERVE OF THE PERSON NAMED IN				poses (See th	e instructions)			
				,		accomplish	ment	
					,	ructions.) antly to the accomplish ctions.) (D) End-of-y End-of-y		
art D	Information Regarding Tayable Su	heidiaries and D	isragarded Ent	ities (See the	instructions)			
		(B)				(E)		
N	lame, address, and EIN of corporation, partnership, or disregarded entity		Nature of a	activities				
		%						
		%						
	Information Degarding Turneton A		nanal Banafit A	- mtua ata /0 1	ha lanta atlas - 1		1	
art X							7	
	old the organization, during the year, receive any funds					Yes L	_	
	Did the organization, during the year, pay p If "Yes" to (b), file Form 8870 and Form			a personal be	nent contract?	⊔ Yes L	J No	
Note:								

A Form 990 (Continued)

*--

	is a controlling organization	on as defined in section 5	12(b)(13).			1	
06	Did the reporting organization ma the Code? If "Yes," complete the	ke any transfers to a contro	olled entity as	s defined in secty.	ction 512(b)(13) of	Yes	No
	(A) Name, address, of each controlled entity	(B) Employer Identification Number		(C) cription of ransfer	Amount o		er
а							
b							
с							
	Totals						
107	Did the reporting organization rec 512(b)(13) of the Code? If "Yes," of					Yes	No
	(A) Name, address, of each controlled entity	(B) Employer Identification Number		(C) cription of ransfer	Amount o		er
а					*:		
b							
с							
	Totals						
108	Did the organization have a bindir rents, royalties, and annuities des			7, 2006, coveri	ing the interest,	Yes	No
	Under penalties of perjury, I declare that I and belief, it is true, correct, and complet	have examined this return, including te. Declaration of preparer (other the	accompanying an officer) is bas	sed on all information	ements, and to the best of on of which preparer has Date	my knov any knov	vledge vledge.
Sign	Signature of officer				V *	-	
Sign	Signature of officer Type or print name and title						
Please Sign Here Paid Preparer's	Type or print name and title Preparer's signature		Date	Check if self- employed ▶ [Preparer's SSN or PTIN	(See Gen.	Inst. X)

B Form 990-T

*__

orm	990-T	Exempt Organization Business Income Tax Return							"	OMB No. 1545-0687		
		(and proxy tax under section 6033(e)) For calendar year 2006 or other tax year beginning, 2006, and								2006		
nterna	ment of the Treasury I Revenue Service		ending	00					Op for 50	Open to Public Inspection for 501(c)(3) Organizations Only		
	Check box if address changed		Name of organization	(Check box if nar	ne change	d and see instru	ctions.)		D Employ	yer ider	ntification no	umber
В Ехе	mpt under section	Print							on page 9		see manucinons	IOI DIDCK
	501()()						E Herelet	Unrelated business activity codes				
H	408(e) 220(e) Type							(See instructions for Block E on page 9.)				
H	408A	.,,,,	Only or town, state, a	ind Zii Codo							:	
C Boo	k value of all assets	F Gr	oup exemption no	umber (See instru	ctions fo	r Block F on	page 9	9.) ▶	3		•	
at e	nd of year			type ▶ ☐ 501(c					401(a) tru	ust	Othe	r trus
H D	escribe the orga	nization	n's primary unrela	ted business activ	rity. ▶							
				sidiary in an affiliated			sidiary	controlled o	group? .		☐ Yes	\square N
				r of the parent corp	oration.							-50
_	he books are in			· Income	-			ne numbe)	(0) 11-4	
Par			de or Business	income		(A) Incom	le	(B) Exp	enses	of the latest the late	(C) Net	
	Gross receipts			a Dalassa b	. 1c							198
b 2			ces	L c Balance ▶	2			NEATHERS.		198	2010011	9 24
3		,	line 2 from line 10		3							
4a			e (attach Schedul		4a							
b			,) (attach Form 479	7) 4b							
c	Capital loss ded				4c							
5	Income (loss) from	partners	hips and S corporati	ons (attach statement								
6	Rent income (Se	Rent income (Schedule C) 6								-		
7	Unrelated debt-	finance	d income (Sched	ule E)	. 7		-			+		_
8	Interest, annuit organizations (S	,	,	ts from controlle	ed 8	,						
9			of a section 50°	1(c)(7), (9), or (1	7) 9							
10				dule I)	10							
11	Advertising income (Schedule J)											
12	Other income (Se	e page	11 of the instruction	ns; attach schedule				lve the same	100			
13 Par				nere (See page 1		instructions	for lin	nitations	on dedu	ction	e)	
I al				ctions must be d								
14	Compensation	of office	ers, directors, and	trustees (Schedu	le K) .				. 14			
15	Salaries and wa	iges .							. 15)
16	Repairs and maintenance						. 16	_				
17	Bad debts								. 17			+
18	Interest (attach schedule) , , , , , , , , , , , , , , , , , , ,							. 18	_		+	
19	Taxes and licenses							20			+-	
20	Charitable contributions (See page 14 of the instructions for limitation rules.) Depreciation (attach Form 4562)							. 20			+	
21 22			,	A and elsewhere					22b	,		
23									23	_		\top
24			ed compensation						24	_		
25	Employee bene			piano , , , ,					25			
26			ses (Schedule I)						26			
27	Excess readers	hip cos	ts (Schedule J) .						. 27	_		1
28	Other deduction	ns (atta	ch schedule) ,						. 28	_		-
29	Total deductions. Add lines 14 through 28							. 29		-	-	
30	Unrelated business taxable income before net operating loss deduction. Subtract line 29 from line 13								_		-	
31	Net operating loss deduction (limited to the amount on line 30)							0.0			-	
32	Unrelated business taxable income before specific deduction. Subtract line 31 from line 30 Specific deduction (Generally \$1,000, but see line 33 instructions for exceptions.)										+	
33		, ,		ut see line 33 inst Subtract line 33 fr			,			+		
34			of zero or line 32		0111 11110				. 34	/		

--*

B Form 990-T (Continued)

_	990-T (200							Page 2
ali	t III	Tax Computation	100			- Court - Court		
5	Control	zations Taxable as Co led group members (secti	ions 1561 and	1563) check	k here > See	instructions and:	188	
	(1) 5		S		(3) \$			
b		rganization's share of: (1)						
C	Income	tax on the amount on lin	e 34				▶ 35c	
36		Taxable at Trust Rates.						
37	Proxy 1	tax. See page 16 of the in	structions .				▶ 37	
38		tive minimum tax					38	
39	Total.	Add lines 37 and 38 to lin	e 35c or 36, w	hichever ap	plies		. 39	1000
Par	THE PERSON NAMED IN	Tax and Payments						
-	-	W 1971 (1971 1971 1972 1972 1972 1972 1972 1972	tach Form 1110	tructo attac	h Form 1116\	40a	SAIRS	
10a	7.5	tax credit (corporations att				40b	100	
b		redits (see page 17 of the				700		
C		business credit. Check he				10-	100	
		3800 Form(s) (specif	7.5			40c	44.6	
d	Credit f	for prior year minimum tax	x (attach Form	8801 or 88	27)	40d	11.80	
е	Total c	redits. Add lines 40a thro	ough 40d .					
41	Subtrac	ct line 40e from line 39					. 41	
12		es. Check if from: Form 42						
43		ax. Add lines 41 and 42					43	
44a		nts: A 2005 overpayment				44a		
b		stimated tax payments				44b		
C		posited with Form 8868				44c		
		organizations: Tax paid o						
d						44e		
e		withholding (see instruct				44f		
f		for federal telephone exci				771		
g		redits and payments:				440	Det Dispussion	
	_	m 4136					- 45	
45		ayments. Add lines 44a	-				45	
46		ted tax penalty (see page					46	
47		e. If line 45 is less than the						
48		syment. If line 45 is larger						
49	THE RESERVE OF THE PERSON NAMED IN	amount of line 48 you want:				Refunded		
Par	t V	Statements Regardin	g Certain Ac	tivities an	d Other Inforn	nation (see instruct	ons on page	18)
1	over a	time during the 2006 caler financial account (bank, s D F 90-22.1. If YES, ente	ecurities, or oth	ner) in a fore	eign country? If \	ES, the organization	may have to	file
2		he tax year, did the organiza						
		see page 5 of the instruc					, 2 . J. Jigir iluc	
3		ne amount of tax-exempt						
		A—Cost of Goods Sol	A PERSONAL PROPERTY AND ADDRESS OF THE PARTY	and the second residence in the	THE RESERVE THE PARTY OF THE PA			100
			1				6	
1		ry at beginning of year	2			end of year	1000000	
2		ses	3			ods sold. Subtract li		
3		labor	3			5. Enter here and	n	
4a		nal section 263A costs	4-				. 7	
		schedule)	4a		8 Do the rule	s of section 263A	(with respec	t to Yes No
		osts (attach schedule)	4b		property pro	oduced or acquired	for resale) a	oply
5	and the second second second second second	Add lines 1 through 4b	5			nization? , , , ,		
٠.		r penalties of perjury, I declare that I ct, and complete. Declaration of prep	have examined this re	eturn, including a	ccompanying schedules	and statements, and to the b	est of my knowledg	e and belief, it is true,
Sig	" K	on, and complete, proparation of pre-	and towns their take	., ., ., ., ., ., ., ., ., ., ., ., ., .	and and an arrival	- pparer rias arry knowledge	_	scuss this return with
Her	e				P		the preparer sh	own below (see
	Sign	ature of officer		Date	Title		instructions)?	Yes No
	1	Preparer's			Date	Chapte if	Preparer's	SSN or PTIN
Paid		signature				Check if self-employed		
Paid	nvavia							
Prep	arer's	Firm's name (or				EIN		
Prep	arer's Only	Firm's name (or yours if self-employed), address, and ZIP code				EIN Phone no	2 ()	

B Form 990-T (Continued)

	(2006)		105 11							Page 3
	e C—Rent Inco ructions on page		al Prope	rty a	and Person	nal Prope	rty L	eased With Rea	I Prop	erty)
Description	of property									
1)										
2)										
3)	Î									
4)										
+)		2 Rent receive	ad as access	Sar						
	1	2 Hent receive	ed or accrue	eu .			_			
	ersonal property (if the nal property is more th more than 50%	han 10% but not	percentag	e of re	I and personal pent for personal ent is based on	property exce	eeds	3 Deductions directly columns 2(a) an	connecte d 2(b) (at	d with the income in tach schedule)
1)										
2)										
3)			11111111111							
4)							_			
	-		Total							
Total	-		Total					Total deductions.	Enter	
nere and or	ne. Add totals of c n page 1, Part I, line	e 6, column (A)						here and on page 1 line 6, column (B)		
Schedule	e E—Unrelated	Debt-Finance	ed Incon	ne (s	ee instruction	ons on pag		Deductions directly con	nected w	vith or allocable to
	1 Description of de	ebt-financed propert	v		2 Gross inco allocable to de			debt-financ	ced prop	erty
	· Description of di	manced propert	,		prope		(a) S	raight line depreciation (attach schedule)		Other deductions
(#)				-			-	(attach schedule)	-	attach schedule)
1)				-			_		-	
2)										
3)				-						
4)										
acquis allocable	ount of average sition debt on or e to debt-financed y (attach schedule)	5 Average adju or alloca debt-finance (attach so	able to ed property	of	6 Colui divide colum	d by		oss income reportable olumn 2 × column 6)		llocable deductions n 6 × total of columns 3(a) and 3(b))
1)						%				
(2)						%				
(3)						%				
(4)						%				
							Enter Part I	here and on page 1, , line 7, column (A).	Enter Part I,	here and on page 1 line 7, column (B).
	ends-received ded									
schedule	e r—interest, A	nnuities, Roya						ganizations (see i	instruct	ions on page 21)
			EXE	empt	Controlled (Organizatio	ns			
	me of Controlled Organization	2 Employer Identification Num			elated income instructions)	4 Total of sp payments r		5 Part of column 4 that included in the control organization's gross inc	lling c	Deductions directly onnected with income in column 5
1)										
2)										
2)										
2) 3) 4)	ot Controlled Org	anizations								
2) 3) 4)	ot Controlled Org	anizations								
2) 3) 4) Nonexemp	ot Controlled Org	anizations 8 Net unrela (loss) (see ir				of specified ents made		10 Part of column 9 th included in the control organization's gross inc	lling co	11 Deductions directly nnected with income i column 10
2) 3) 4) Nonexemp 7 Ta		8 Net unrela						included in the control	lling co	nnected with income i
2) 3) 4) Nonexemp 7 Ta		8 Net unrela						included in the control	lling co	nnected with income i
2) 3) 4) Nonexemp 7 Ta (1)		8 Net unrela						included in the control	lling co	nnected with income i
2) 3) 4) Nonexemp 7 Ta (1) (2) (3)		8 Net unrela						included in the control	lling co	nnected with income
		8 Net unrela						included in the control	D. Ad	nnected with income i

B Form 990-T (Continued)

		tion 501(c)(7),	(9), or (17) Or	ganization			
(see instructions on page 22) 1 Description of income	2 Amount of inco	ome direc	Deductions ctly connected ach schedule)	4 Set-asides		and s	otal deductions set-asides (col. 3
1)		(atti	acii scrieddie)			1	plus col. 4)
2)							
3)							
4)							
Fotals ▶	Enter here and on Part I, line 9, colun						ere and on page 1 ne 9, column (B).
Schedule I—Exploited Exe (see instructions on page 22)	mpt Activity Inc	ome, Other T	han Advertisir	ng Income			
1 Description of exploited activity	2 Gross unrelated business income from trade or business	3 Expenses directly connected with production of unrelated business income	4 Net income (loss) from unrelated trade or business (column 2 minus column 3). If a gain, compute cols. 5 through 7.	5 Gross income from activity that is not unrelated business income	attri	expenses butable to blumn 5	7 Excess exempt expenses (column 6 minus column 5, but no more than column 4).
1)							-
2)					-		-
3)							
4)	Enter here and on	Enter here and on	N CANDIDATION SERVED				Enter here and
	page 1, Part I, line 10, col. (A).	page 1, Part I, line 10, col. (B).					on page 1, Part II, line 26.
Totals	▶						
Schedule J—Advertising Ir	ncome (see instru	ctions on page	23)				
Part I Income From Pe	eriodicals Repor	ted on a Con	calidated Dec	io			
. e. c		tou on a oon	solidated bas	15			
1 Name of periodical	2 Gross advertising income	3 Direct advertising costs	4 Advertising gain or (loss) (col. 2 minus col. 3). If a gain, compute cols. 5 through 7.	5 Circulation income	6 R	eadership costs	(column 6 minus
1 Name of periodical	2 Gross advertising	3 Direct	4 Advertising gain or (loss) (col. 2 minus col. 3). If a gain, compute	5 Circulation	6 R		readership costs (column 6 minus column 5, but no more than
1 Name of periodical	2 Gross advertising	3 Direct	4 Advertising gain or (loss) (col. 2 minus col. 3). If a gain, compute	5 Circulation	6 R		readership costs (column 6 minus column 5, but no more than
1 Name of periodical 1)	2 Gross advertising	3 Direct	4 Advertising gain or (loss) (col. 2 minus col. 3). If a gain, compute	5 Circulation	6 R		readership costs (column 6 minus column 5, but no more than
1 Name of periodical 1) 2)	2 Gross advertising	3 Direct	4 Advertising gain or (loss) (col. 2 minus col. 3). If a gain, compute	5 Circulation	6 R		readership costs (column 6 minus column 5, but no more than
1 Name of periodical 1) 2) 3)	2 Gross advertising income	3 Direct	4 Advertising gain or (loss) (col. 2 minus col. 3). If a gain, compute	5 Circulation	6 R		readership costs (column 6 minus column 5, but no more than
1 Name of periodical 1) 2) 3) 4) Fotals (carry to Part II, line (5)) . Part II Income From P	2 Gross advertising income	3 Direct advertising costs	4 Advertising gain or (loss) (col. 2 minus col. 3). If a gain, compute cols. 5 through 7.	5 Circulation income		costs	readership costs (column 6 minus column 5, but no more than column 4).
1 Name of periodical 1) 2) 3) 4) Fotals (carry to Part II, line (5)) . Part II Income From P columns 2 throug	2 Gross advertising income	3 Direct advertising costs	4 Advertising gain or (loss) (col. 2 minus col. 3). If a gain, compute cols. 5 through 7.	5 Circulation income		costs	readership costs (column 6 minus column 5, but no more than column 4).
1 Name of periodical 1) 2) 3) 4) Fotals (carry to Part II, line (5)) . Part II Income From P columns 2 throug	2 Gross advertising income	3 Direct advertising costs	4 Advertising gain or (loss) (col. 2 minus col. 3). If a gain, compute cols. 5 through 7.	5 Circulation income		costs	readership costs (column 6 minus column 5, but no more than column 4).
1 Name of periodical 1) 2) 3) 4) Fotals (carry to Part II, line (5)) . Part II Income From P columns 2 throug	2 Gross advertising income	3 Direct advertising costs	4 Advertising gain or (loss) (col. 2 minus col. 3). If a gain, compute cols. 5 through 7.	5 Circulation income		costs	readership costs (column 6 minus column 5, but no more than column 4).
1 Name of periodical 1) 2) 3) 4) Fotals (carry to Part II, line (5)) . Part II Income From P columns 2 through 1) 2) 3)	2 Gross advertising income	3 Direct advertising costs	4 Advertising gain or (loss) (col. 2 minus col. 3). If a gain, compute cols. 5 through 7.	5 Circulation income		costs	readership costs (column 6 minus column 5, but no more than column 4).
1 Name of periodical 1) 2) 3) 4) Fotals (carry to Part II, line (5)) . Part II Income From P columns 2 throug 1) 2) 3) 4)	2 Gross advertising income	3 Direct advertising costs	4 Advertising gain or (loss) (col. 2 minus col. 3). If a gain, compute cols. 5 through 7.	5 Circulation income		costs	readership costs (column 6 minus column 5, but no more than column 4).
1 Name of periodical 1) 2) 3) 4) Fotals (carry to Part II, line (5)) Part II Income From P columns 2 through (1) 2) 3) 4) 5) Totals from Part I	2 Gross advertising income eriodicals Report 7 on a line-by Enter here and on page 1, Part I, line 11, col. (A).	3 Direct advertising costs	4 Advertising gain or (loss) (col. 2 minus col. 3). If a gain, compute cols. 5 through 7.	5 Circulation income		costs	readership costs (column 6 minus column 5, but no more than column 4).
1 Name of periodical 1) 2) 3) 4) Fotals (carry to Part II, line (5)) . Part II Income From P columns 2 throug 1) 2) 3) 4) 5) Totals from Part I	2 Gross advertising income eriodicals Report 7 on a line-by Enter here and on page 1, Part I, line 11, col. (A).	3 Direct advertising costs rted on a Se line basis.) Enter here and on page 1, Part I, line 11, col. (8).	4 Advertising gain or (loss) (col. 2 minus col. 3). If a gain, compute cols. 5 through 7.	5 Circulation income	odica	ul listed i	readership costs (column 6 minus column 5, but no more than column 4).
1 Name of periodical 1) 2) 3) 4) Fotals (carry to Part II, line (5)) . Part II Income From P columns 2 throug 1) 2) 3) 4) 5) Totals from Part I	2 Gross advertising income eriodicals Report 7 on a line-by Enter here and on page 1, Part I, line 11, col. (A).	3 Direct advertising costs rted on a Se line basis.) Enter here and on page 1, Part I, line 11, col. (8).	4 Advertising gain or (loss) (col. 2 minus col. 3). If a gain, compute cols. 5 through 7.	5 Circulation income	odica	Il listed i	readership costs (column 6 minus column 5, but no more than column 4).
1 Name of periodical 1) 2) 3) 4) Fotals (carry to Part II, line (5)) . Part II Income From P columns 2 through the periodical state of the periodic	2 Gross advertising income eriodicals Repo gh 7 on a line-by Enter here and on page 1, Part I, line 11, col. (A).	3 Direct advertising costs rted on a Se line basis.) Enter here and on page 1, Part I, line 11, col. (8).	4 Advertising gain or (loss) (col. 2 minus col. 3), If a gain, compute cols. 5 through 7.	5 Circulation income (For each periodic instructions on particulations on particula	odica	Il listed i	readership costs (column 6 minus column 5, but no more than column 4). Enter here and on page 1, Part II, line 27.
1 Name of periodical 1) 2) 3) 4) Fotals (carry to Part II, line (5)) . Part II Income From P columns 2 through the periodical state of the periodic	2 Gross advertising income eriodicals Repo gh 7 on a line-by Enter here and on page 1, Part I, line 11, col. (A).	3 Direct advertising costs rted on a Se line basis.) Enter here and on page 1, Part I, line 11, col. (8).	4 Advertising gain or (loss) (col. 2 minus col. 3), If a gain, compute cols. 5 through 7.	5 Circulation income (For each periodic instructions on page 2 and periodic instructions on page 3 and periodic instructions on page 2 and periodic instructions on page 3 an	odica	Il listed i	readership costs (column 6 minus column 5, but no more than column 4). Enter here and on page 1, Part II, line 27.
1 Name of periodical 1) 2) 3) 4) Totals (carry to Part II, line (5)) . Part II Income From P columns 2 through the periodical income in the per	2 Gross advertising income eriodicals Repo gh 7 on a line-by Enter here and on page 1, Part I, line 11, col. (A).	3 Direct advertising costs rted on a Se line basis.) Enter here and on page 1, Part I, line 11, col. (8).	4 Advertising gain or (loss) (col. 2 minus col. 3), If a gain, compute cols. 5 through 7.	5 Circulation income (For each periods) instructions on particular and periods to business	odica	Il listed i	readership costs (column 6 minus column 5, but no more than column 4). Enter here and on page 1, Part II, line 27.
1 Name of periodical 1) 2) 3) 4) Fotals (carry to Part II, line (5)) . Part II Income From P columns 2 through the periodical income in the per	2 Gross advertising income eriodicals Repo gh 7 on a line-by Enter here and on page 1, Part I, line 11, col. (A).	3 Direct advertising costs rted on a Se line basis.) Enter here and on page 1, Part I, line 11, col. (8).	4 Advertising gain or (loss) (col. 2 minus col. 3), If a gain, compute cols. 5 through 7.	(For each periods) instructions on page 1 a Percent of time devoted to business 9 9 9 9 9 9 1 and 1 an	odica	Il listed i	readership costs (column 6 minus column 5, but no more than column 4). Enter here and on page 1, Part II, line 27.

C Form 1040

	For	the year Jan. 1–Dec. 31, 2007, or other tax year be		ending	, 20		staple in this space. MB No. 1545-0074	_
Label		ur first name and initial	Last name	- 0	100		ocial security numb	er
See L			100000000000000000000000000000000000000			Tour social security number		
nstructions an page 12.)	If a	joint return, spouse's first name and initial	Last name			Spous	e's social security nu	umbe
Use the IRS							<u> </u>	
abel. Otherwise, E please print R	Ho	me address (number and street). If you have	a P.O. box, see page 12.		Apt. no.		ou must enter our SSN(s) above.	
or type.	City	y, town or post office, state, and ZIP code. If	you have a foreign address	ss, see pag	e 12.	Checkir	ng a box below will	not
Presidential						-	your tax or refund.	
lection Campaig		heck here if you, or your spouse if filing			and the second	D/8822	You Spous	
Filing Status	1 L	Single	4				g person). (See page	
	2 [Married filing jointly (even if only on	(1) (1) (1) (1) (1) (1) (1) (1) (1) (1)		lalifying person is a c hild's name here. ►	child bu	t not your dependent	, ent
Check only one box.	3 L	Married filing separately. Enter spou and full name here. ►	ise's SSN above 5			denen	dent child (see page	0.14
offe box.	6a	project the second seco				uepen	Boxes checked	8 14
Exemptions	b	☐ Yourself. If someone can claim your Spouse		not check	dox ba , ,	}	on 6a and 6b -	_
a.comp.como	c	Dependents:	(2) Dependent's	(3) Dep	pendent's (4) vit qual	itying	on 6c who:	
		(1) First name Last name	social security number		nship to child for chil		• lived with you _	_
		(1) That have	1 1		rou credit (see pa	ge 15)	 did not live with you due to divorce 	
If more than four							or separation (see page 16)	
dependents, see			-		T H		Dependents on 6c	
page 15.							not entered above_	
	d	Total number of exemptions claimed					Add numbers on lines above ▶	
	7	Wages, salaries, tips, etc. Attach Forn	n(s) W-2			7		
ncome	8a	Taxable interest. Attach Schedule B i				8a		
Attach Form(s)	b	Tax-exempt interest. Do not include		8b				
W-2 here. Also	9a	Ordinary dividends. Attach Schedule I				9a		
attach Forms	b		L	9b				
W-2G and I099-R if tax	10	Taxable refunds, credits, or offsets of		tavas (sa	e page 20)	10		
was withheld.	11	Alimony received		tanes (so	o pago Lo,	11		
	12	Business income or (loss). Attach Sch				12		
	13	Capital gain or (loss). Attach Schedule				13		
f you did not	14	Other gains or (losses). Attach Form 4		44		14		
get a W-2,	15a	IRA distributions 15a		axable amo	ount (see page 21)	15b		
see page 19.	16a	Pensions and annuities 16a			ount (see page 22)	16b		
Enclose, but do	17	Rental real estate, royalties, partnershi				17		
not attach, any	18	Farm income or (loss). Attach Schedu		10, 010. 710	dori concadio E	18		
payment. Also,	19					19		
please use Form 1040-V.	20a	Social security benefits . 20a			ount (see page 24)	20b		
	21	Other income. List type and amount (21		
	22	Add the amounts in the far right column				22		
	23	Educator expenses (see page 26) .		23				
Adjusted	24	Certain business expenses of reservists, p	erforming artists, and				1	
Gross		fee-basis government officials. Attach Fo	orm 2106 or 2106-EZ	24				
Income	25	Health savings account deduction. Att	ach Form 8889.	25				
	26	Moving expenses. Attach Form 3903		26				
	27	One-half of self-employment tax. Attac	h Schedule SE	27				
	28	Self-employed SEP, SIMPLE, and qua	alified plans	28				
	29	Self-employed health insurance deduction	ction (see page 26)	29				
	30	Penalty on early withdrawal of savings	s	30				
	31a	Alimony paid b Recipient's SSN ▶	1 1	31a				
	32	IRA deduction (see page 27)		32				
	33	Student loan interest deduction (see p	page 30)	33				
	34	Tuition and fees deduction. Attach Fo	rm 8917	34		ATTENDED.		
	35	Domestic production activities deduction	n. Attach Form 8903	35				
	36	Add lines 23 through 31a and 32 thro	ugh 35 ,			36		
	37	Subtract line 36 from line 22. This is y	your adjusted gross in	come .		37		

C Form 1040 (Continued)

Form 1040 (2007)				P	age
Tax	38	Amount from line 37 (adjusted gross income)	38		
and Credits		Check			
Standard	b	If your spouse itemizes on a separate return or you were a dual-status alien, see page 31 and check here ▶39b □			
Deduction	40	Itemized deductions (from Schedule A) or your standard deduction (see left margin)	40		
for—	41	Subtract line 40 from line 38	41		
 People who 	42	If line 38 is \$117,300 or less, multiply \$3,400 by the total number of exemptions claimed on line			
checked any box on line	42	6d. If line 38 is over \$117,300, see the worksheet on page 33	42		
39a or 39b or who can be	43	Taxable income. Subtract line 42 from line 41. If line 42 is more than line 41, enter -0-	43		
claimed as a	44	Tax (see page 33). Check if any tax is from: a Form(s) 8814 b Form 4972 c Form(s) 8889	44		
dependent, see page 31.	45	Alternative minimum tax (see page 36). Attach Form 6251	45		
All others:	46	Add lines 44 and 45	46		
		10 Table 1	40		
Single or Married filing	47	oredit for office and dependent care expenses. Attach 1 offi 2441			
separately,	48	order for the discriptor the discrete Pittager Correction 11.			
\$5,350	49	Education Status Attack Form 5000			
Married filing jointly or	50	Residential energy credits. Attach Form 5695	1000		
Qualifying	51	Foreign tax credit. Attach Form 1116 if required	1000		
widow(er), \$10,700	52	Child tax credit (see page 39). Attach Form 8901 if required 52	EN.		
Contract Contract	53	Retirement savings contributions credit. Attach Form 8880 , 53			
Head of household,	54	Credits from: a Form 8396 b Form 8859 c Form 8839			
\$7,850	55	Other credits: a Form 3800 b Form 8801 c Form 55	EUS SE		
	56	Add lines 47 through 55. These are your total credits	56		_
	57	Subtract line 56 from line 46. If line 56 is more than line 46, enter -0 ▶	57		
Other	58	Self-employment tax. Attach Schedule SE	58		
Taxes	59	Unreported social security and Medicare tax from: a Form 4137 b Form 8919	59		
axes	60	Additional tax on IRAs, other qualified retirement plans, etc. Attach Form 5329 if required	60		
	61	Advance earned income credit payments from Form(s) W-2, box 9 , , , , , ,	61		
	62	Household employment taxes. Attach Schedule H	62		
	63	Add lines 57 through 62. This is your total tax	63		
Payments	64	Federal income tax withheld from Forms W-2 and 1099 , , 64			
.,	65	2007 estimated tax payments and amount applied from 2006 return 65			
If you have a	66a	Earned income credit (EIC)			
qualifying child, attach	b	Nontaxable combat pay election ▶ 66b		~	
Schedule EIC.	67	Excess social security and tier 1 RRTA tax withheld (see page 59) 67			
	68	Additional child tax credit. Attach Form 8812			
	69	Amount paid with request for extension to file (see page 59) 69			
	70	Payments from: a Form 2439 b Form 4136 c Form 8885 . 70			
	71	Refundable credit for prior year minimum tax from Form 8801, line 27			
	72	Add lines 64, 65, 66a, and 67 through 71. These are your total payments ▶	72		
Refund	73	If line 72 is more than line 63, subtract line 63 from line 72. This is the amount you overpaid	73		
Direct deposit?	74a	Amount of line 73 you want refunded to you. If Form 8888 is attached, check here ▶	74a		
See page 59	- b	Routing number			
nd fill in 74b, 4c, and 74d,	► d	Account number			
r Form 8888.	75	Amount of line 73 you want applied to your 2008 estimated tax > 75			
Amount	76	Amount you owe. Subtract line 72 from line 63. For details on how to pay, see page 60	76	1	
You Owe	77	Estimated tax penalty (see page 61)			35.5
Third Party	Do	you want to allow another person to discuss this return with the IRS (see page 61)? Yes.	Compl	ete the following.	
		signee's Phone Personal identific			
Designee		ne ► no. ► () number (PIN)			
Sign	Un	der penalties of perjury, I declare that I have examined this return and accompanying schedules and statements, and	d to the	best of my knowledge	e an
Here		ief, they are true, correct, and complete. Declaration of preparer (other than taxpayer) is based on all information of w			ige.
Joint return?	Yo	ur signature Date Your occupation	Dayt	ime phone number	
See page 13.	A		()	
Keep a copy	Sp	ouse's signature. If a joint return, both must sign. Date Spouse's occupation			
or your ecords.	,				
	Des	pparer's Date Check if	Prep	arer's SSN or PTIN	10000
Paid		Check if self-employed			
Preparer's	Fin	m's name (or	-		_
Use Only	VOL	urs if self-employed),	1)	
	ad	dress, and ZIP code P Phone no.	1	,	

D Schedule F, Form 1040

*--

For	m 1040)	Profil	t or Loss From Farming		OMB No. 1545-0074		
	- managed larger - man	Attach to Form 1040,	Form 1040NR, Form 1041, Form 1065, or	Form 1065-B.	2007		
	ment of the Treasury Revenue Service	► See In	structions for Schedule F (Form 1040).	Suppose Suppos	Attachment Sequence No. 14		
_	of proprietor	7 000 11	saudions for senedule 1 (1 offir 1040).	Social secu	rity number (SSN)		
Dei	rainal aradicat Departus in and		crop or activity for the current tax year.				
. en	ncipal product. Describe in one	or two words your principal	crop or activity for the current tax year.	B Enter co	de from Part IV		
		grange		D Employe	r ID number (EIN), if any		
Ac	counting method:	(1) Cash	(2) Accrual				
			usiness during 2007? If "No," see page F-2				
Par	Farm Income—Ca Do not include sal	ash Method. Complete es of livestock held for	Parts I and II (Accrual method. Comp draft, breeding, sport, or dairy purpos	lete Parts II and III, ses. Report these s	and Part I, line 11. ales on Form 4797.		
1	Sales of livestock and other						
2	Cost or other basis of lives	A.		DATES			
3				108/1 83 /61 4 /62 /61			
4	Cooperative distributions (Fo		cts you raised				
5a 6a	Agricultural program paym			ole amount 5b			
7	Commodity Credit Corpora			no amount			
	CCC loans reported under			7a			
	CCC loans forfeited			ole amount 7c			
8	Crop insurance proceeds	and federal crop disaster	payments (see page F-3):				
а	Amount received in 2007		Ba 8b Taxab	ole amount 8b			
С			▶ · □ 8d Amount deferred from				
9							
0			uel tax credit or refund (see page F-3)				
11	Gross income. Add amount the amount from Part III, Iir		lines 3 through 10. If you use the accrual me	,			
Dar	Farm Expenses—		thad	🕨 11			
al			es such as taxes, insurance, or repairs	on your home			
2	Car and truck expenses (see F-4). Also attach Form 4562		25 Pension and profit-sha	0.5			
13	Chemicals		plans	100.000			
14	Conservation expenses (se			35533			
14	page F-4)		a Vehicles, machinery, a equipment	00			
15	Custom hire (machine wor		b Other (land, animals, e				
16	Depreciation and section		27 Repairs and maintenar	0.77			
•	expense deduction not clai		28 Seeds and plants .				
	elsewhere (see page F-5)		29 Storage and warehous				
17	Employee benefit programs		30 Supplies	30			
	than on line 25 , , ,		31 Taxes				
8	Feed ,		32 Utilities				
9	Fertilizers and lime		33 Veterinary, breeding, and				
0.0	Freight and trucking		34 Other expenses (speci				
1	Gasoline, fuel, and oil .		a				
22	Insurance (other than heal	tn) 22	b	34b			
23	Interest:	etc.) 23a	C	244			
	Mortgage (paid to banks, Other	0101)	d	34e			
	Labor hired (less employment cre		f	34f			
35			f is negative, see instructions	> 35			
	Net farm profit or (loss). S	ubtract line 35 from line 11.)		Υ		
36		on Form 1040, line 18, and enter the profit on Form 10	d also on Schedule SE, line 1.	36			
	If a loss, you must go to	line 37. Estates, trusts, and	partnerships, see page F-6.				
			bes your investment in this activity (see page	F-7).			
	If you have a loss, you mus	t check the box that descri	bes your investment in this activity (see bade				
36	 If you checked 37a, ent 	er the loss on Form 1040	line 18, and also on Schedule SE, line 1.		All investment is at risk		
6	 If you checked 37a, ent 	er the loss on Form 1040, enter the loss on Form	line 18, and also on Schedule SE, line 1.	37a 🗆	All investment is at risk Some investment is not at risk		

D Schedule F, Form 1040 (Continued)

*__

-	till Farm Income—Accrual Method (see page F-7). Do not include sales of livestock held for draft, breed and do not include this livestock on line 46 below.	ing, sport, o	or dairy purposes. Rep	Page 2
88	Sales of livestock, produce, grains, and other products			38
39a	Cooperative distributions (Form(s) 1099-PATR) . 39a		39b Taxable amount	39ь
0a	Agricultural program payments , , , , Land		40b Taxable amount	40b
1	Commodity Credit Corporation (CCC) loans:			
а	CCC loans reported under election			41a
b	CCC loans forfeited	I	41c Taxable amount	41c
2	Crop insurance proceeds			42
3	Custom hire (machine work) income			43
4	Other income, including federal and state gasoline or fuel tax credit	or refund .		44
15 16	Add amounts in the right column for lines 38 through 44			45
7	Cost of livestock, produce, grains, and other products purchased the year	during 47		
18	Add lines 46 and 47	48		_
19	Inventory of livestock, produce, grains, and other products at end $\stackrel{\cdot}{\text{c}}$	of year 49		_
0	Cost of livestock, produce, grains, and other products sold. Subtract	ct line 49 from	n line 48*, ,	50
51	Gross income. Subtract line 50 from line 45. Enter the result here a	and on Part I,	line 11 ▶	51
If yo	u use the unit-livestock-price method or the farm-price method of vi 18, subtract line 48 from line 49. Enter the result on line 50. Add line	aluing invento s 45 and 50. I	ry and the amount on lin Enter the total on line 51	ne 49 is larger than the amount or I and on Part I, line 11.
Pai	t IV Principal Agricultural Activity Codes			
7	File Schedule C (Form 1040) or Schedule C-EZ	111300	Fruit and tree nut fa	arming
CAUI	(Form 1040) instead of Schedule F if (a) your	111400	Greenhouse, nurser	ry, and floriculture production
ario	principal source of income is from providing cultural services such as soil preparation, veterinary,	111900	Other crop farming	
arm	labor, horticultural, or management for a fee or on a	Animal P	roduction	
	ract basis, or (b) you are engaged in the business of ding, raising, and caring for dogs, cats, or other pet	112111	Beef cattle ranching	g and farming
	alls.	112112	Cattle feedlots	
		112120	Dairy cattle and mil	k production
	lese codes for the Principal Agricultural Activity classify	112210	Hog and pig farmin	•
	s by their primary activity to facilitate the administration of nternal Revenue Code. These six-digit codes are based on	112300	Poultry and egg pro	oduction
	North American Industry Classification System (NAICS).	112400	Sheep and goat far	ming
	elect the code that best identifies your primary farming	112510	Aquaculture	
activ	rity and enter the six digit number on page 1, line B.	112900	Other animal produ	ction
Crop	Production	Forestry	and Logging	
111		113000	Forestry and loggin and timber tracts)	g (including forest nurseries

--*

E Form 1041

Department of the Treasury-Internal Revenue Service U.S. Income Tax Return for Estates and Trusts OMB No. 1545-0092 A Type of entity (see instr.): , 20 For calendar year 2007 or fiscal year beginning , 2007, and ending Name of estate or trust (If a grantor type trust, see page 14 of the instructions.) Decedent's estate C Employer identification number Simple trust Complex trust Name and title of fiduciary D Date entity created Qualified disability trust Nonexempt charitable and split-interest trusts, check applicable ESBT (S portion only) Number, street, and room or suite no. (If a P.O. box, see page 14 of the instructions.) Grantor type trust boxes (see page 15 of the instr.): Bankruptcy estate-Ch. 7 Described in section 4947(a)(1) Bankruptcy estate-Ch. 11 City or town, state, and ZIP code Not a private foundation Pooled income fund Described in section 4947(a)(2) B Number of Schedules K-1 attached (see instructions) ▶ Check applicable boxes: Initial return Final return Change in fiduciary Amended return Change in trust's name Change in fiduciary Change in fiduciary's address Change in fiduciary's name G Check here if the estate or filing trust made a section 645 election . . . Interest income . . 2a Total ordinary dividends . . 3 Business income or (loss). Attach Schedule C or C-EZ (Form 1040) 4 Capital gain or (loss). Attach Schedule D (Form 1041) 5 5 Rents, royalties, partnerships, other estates and trusts, etc. Attach Schedule E (Form 1040) Farm income or (loss). Attach Schedule F (Form 1040) 6 7 Other income. List type and amount 8 Total income. Combine lines 1, 2a, and 3 through 8 9 Interest. Check if Form 4952 is attached ▶ □ 10 11 11 12 Fiduciary fees 12 13 13 Charitable deduction (from Schedule A, line 7) 14 Deductions 14 Attorney, accountant, and return preparer fees . . . 15a 15a Other deductions not subject to the 2% floor (attach schedule) 15b b Allowable miscellaneous itemized deductions subject to the 2% floor 16 16 Add lines 10 through 15b , , , , , , , , , 17 18 18 Income distribution deduction (from Schedule B, line 15). Attach Schedules K-1 (Form 1041) Estate tax deduction including certain generation-skipping taxes (attach computation) . . 19 19 20 Exemption 20 Add lines 18 through 20 21 21 22 Taxable income. Subtract line 21 from line 17. If a loss, see page 23 of the instructions 23 23 Payments: a 2007 estimated tax payments and amount applied from 2006 return , , , 24 b Estimated tax payments allocated to beneficiaries (from Form 1041-T) 24b 24c d Tax paid with Form 7004 (see page 23 of the instructions) . . . 24d e Federal income tax withheld. If any is from Form(s) 1099, check ightharpoonup 24e Other payments: f Form 2439 . . . ; g Form 4136 . . . ; Total ▶ 24h 25 26 Estimated tax penalty (see page 24 of the instructions) 27 Tax due, If line 25 is smaller than the total of lines 23 and 26, enter amount owed 28 Overpayment. If line 25 is larger than the total of lines 23 and 26, enter amount overpaid Amount of line 28 to be: a Credited to 2008 estimated tax ▶ ; b Refunded ▶ 29 Under penalties of perjury, I declare that I have examined this return, including accompanying schedules and statements, and to the best of my knowledge and belief, it is true, correct, and complete. Declaration of preparer (other than taxpayer) is based on all information of which preparer has any knowledge. Sign May the IRS discuss this return Here Signature of fiduciary or officer representing fiduciary EIN of fiduciary if a financial institution Date Paid Check if elf-employed ___ Preparer's EIN Use Only yours if self-er address, and ZIP code Phone no. For Privacy Act and Paperwork Reduction Act Notice, see the separate instructions. Cat. No. 11370H Form 1041 (2007)

E Form 1041 (Continued)

200	1041 (2007) Indule A Charitable Deduction. Do not complete for a simple trust or a pooled inco	me fund	P	age
	Amounts paid or permanently set aside for charitable purposes from gross income (see page 24)	1		-
	Tax-exempt income allocable to charitable contributions (see page 24 of the instructions) .	2		
	Subtract line 2 from line 1	3		-
	Capital gains for the tax year allocated to corpus and paid or permanently set aside for charitable purposes	5	_	
,	Add lines 3 and 4	5		
5	Section 1202 exclusion allocable to capital gains paid or permanently set aside for charitable	6		
,	purposes (see page 25 of the instructions)	7		
-	nedule B Income Distribution Deduction			
_		1		
	Adjusted total income (see page 25 of the instructions) , , , , , , , , , , , , ,	2		
	Adjusted tax-exempt interest	3		
	Total net gain from Schedule D (Form 1041), line 15, column (1) (see page 25 of the instructions)	4		
	Enter amount from Schedule A, line 4 (minus any allocable section 1202 exclusion)	5		
	Capital gains for the tax year included on Schedule A, line 1 (see page 25 of the instructions)	3		
	Enter any gain from page 1, line 4, as a negative number. If page 1, line 4, is a loss, enter the	6		
	loss as a positive number	7		-
	Distributable net income. Combine lines 1 through 6. If zero or less, enter -0-	Market Co.		
	If a complex trust, enter accounting income for the tax year as			
	determined under the governing instrument and applicable local law	9		
	Income required to be distributed currently	10		
	Other amounts paid, credited, or otherwise required to be distributed	11		-
	Total distributions. Add lines 9 and 10. If greater than line 8, see page 26 of the instructions	12		-
	Enter the amount of tax-exempt income included on line 11	13		-
	Tentative income distribution deduction. Subtract line 12 from line 11	14		-
	Income distribution deduction. Enter the smaller of line 13 or line 14 here and on page 1, line 18	15		-
_	nedule G Tax Computation (see page 27 of the instructions)	15		
	and a fax of taxable meeting (see page 27 of the motivations)			
	b tax of family out additional Account of the tax of tax o			
	The first text (not of conduct of the conference	1d		
	d Total. Add lines 1a through 1c	10		-
	Total girtan orden i that i the control of the cont	-		
	other horizoniess creates (attach schedule)	-		
С	General business credit. Enter here and check which forms are attached: □ Form 3800 □ Forms (specify) ▶ 2c			
	Tomic (openity)			
	7	3		
	Total credits. Add lines 2a through 2d	4		-
	Subtract line 3 from line 1d. If zero or less, enter -0	5		-
	Recapture taxes. Check if from: Form 4255 Form 8611	6		
,	Total tax. Add lines 4 through 6. Enter here and on page 1, line 23	7		-
	Other Information	, ,	Yes	No
		.,	103	140
	Did the estate or trust receive tax-exempt income? If "Yes," attach a computation of the allocation			15000
	Enter the amount of tax-exempt interest income and exempt-interest dividends ▶ \$			100
	Did the estate or trust receive all or any part of the earnings (salary, wages, and other compens	, ,	1,000,000,000	250000
	individual by reason of a contract assignment or similar arrangement?			
•	At any time during calendar year 2007, did the estate or trust have an interest in or a signature or o			
	over a bank, securities, or other financial account in a foreign country?			
	See page 29 of the instructions for exceptions and filing requirements for Form TD F 90-22.1. If	,		
	the name of the foreign country ▶		10000000	10000
	During the tax year, did the estate or trust receive a distribution from, or was it the grantor of, or			
	a foreign trust? If "Yes," the estate or trust may have to file Form 3520. See page 29 of the instr			
ò	Did the estate or trust receive, or pay, any qualified residence interest on seller-provided financia	ng? If "Yes,"		
	see page 29 for required attachment			NO.
	If this is an estate or a complex trust making the section 663(b) election, check here (see page 2			186
,	To make a section 643(e)(3) election, attach Schedule D (Form 1041), and check here (see page If the decedent's estate has been open for more than 2 years, attach an explanation for the delay in closing the estate, and c			100
3	Are any present or future trust beneficiaries skip persons? See page 29 of the instructions.	neck nere 🟲 🔲	233528	10000

E Form 1041 (Continued)

	hedule I Alternative Minimum Tax (AMT) (see pages 29 through 37 of the instruction	ns)	1.20 17 1	
	t I—Estate's or Trust's Share of Alternative Minimum Taxable Income	7110/		
1	Adjusted total income or (loss) (from page 1, line 17)	1		
2	Interest	2		
3	Taxes	3		
4	Miscellaneous itemized deductions (from page 1, line 15b)	4		
5		5 (
6	Refund of taxes	6		
	- AN HIGHEN MICHAEL COUNTED NOTE NOTE NOTE NOTE NOTE NOTE NOTE NOTE	7		_
7	Net operating loss deduction. Enter as a positive amount	8		_
8	Interest from specified private activity bonds exempt from the regular tax , , , , ,	9		-
9	Qualified small business stock (see page 30 of the instructions)	10		-
0	Exercise of incentive stock options (excess of AMT income over regular tax income)	11		
1	Other estates and trusts (amount from Schedule K-1 (Form 1041), box 12, code A)	12		_
2	Electing large partnerships (amount from Schedule K-1 (Form 1065-B), box 6)	1.00		-
3	Disposition of property (difference between AMT and regular tax gain or loss)	13		_
4	Depreciation on assets placed in service after 1986 (difference between regular tax and AMT)	14		_
5	Passive activities (difference between AMT and regular tax income or loss)	15	V	
6	Loss limitations (difference between AMT and regular tax income or loss)	16		-
7	Circulation costs (difference between regular tax and AMT)	17		_
8	Long-term contracts (difference between AMT and regular tax income)	18		_
9	Mining costs (difference between regular tax and AMT)	19		
0	Research and experimental costs (difference between regular tax and AMT)	20		
1	Income from certain installment sales before January 1, 1987	21 (
2	Intangible drilling costs preference	22		
3	Other adjustments, including income-based related adjustments	23		
4	Alternative tax net operating loss deduction (See the instructions for the limitation that applies.)	24 (
5	Adjusted alternative minimum taxable income. Combine lines 1 through 24	25		-
	Note: Complete Part II below before going to line 26.			
6	Income distribution deduction from Part II, line 44			
7	Estate tax deduction (from page 1, line 19)			
8	Add lines 26 and 27	28		
9	Estate's or trust's share of alternative minimum taxable income. Subtract line 28 from line 25	29		
	If line 29 is:			
	• \$22,500 or less, stop here and enter -0- on Schedule G, line 1c. The estate or trust is not			
	liable for the alternative minimum tax.			
	 Over \$22,500, but less than \$165,000, go to line 45. 			
	• \$165,000 or more, enter the amount from line 29 on line 51 and go to line 52.			
	t II—Income Distribution Deduction on a Minimum Tax Basis			
aı				
	Adjusted alternative minimum taxable income (see page 34 of the instructions)	30		
0	,	30 31		
0	Adjusted alternative minimum taxable income (see page 34 of the instructions) Adjusted tax-exempt interest (other than amounts included on line 8)			
0	Adjusted tax-exempt interest (other than amounts included on line 8)	31		
0	Adjusted tax-exempt interest (other than amounts included on line 8)	31		
0 1 2 3	Adjusted tax-exempt interest (other than amounts included on line 8)	31		
0 1 2 3	Adjusted tax-exempt interest (other than amounts included on line 8)	31		
0 1 2 3 4	Adjusted tax-exempt interest (other than amounts included on line 8)	31 32 33		
0 1 2 3 4	Adjusted tax-exempt interest (other than amounts included on line 8)	31 32 33 34 35 (
0 1 2 3 4 5 6	Adjusted tax-exempt interest (other than amounts included on line 8)	31 32 33 34		
0 1 2 3 4 5 6	Adjusted tax-exempt interest (other than amounts included on line 8)	31 32 33 34 35 (36		
0 1 2 3 4 5 6 7	Adjusted tax-exempt interest (other than amounts included on line 8) Total net gain from Schedule D (Form 1041), line 15, column (1). If a loss, enter -0- Capital gains for the tax year allocated to corpus and paid or permanently set aside for charitable purposes (from Schedule A, line 4) Capital gains paid or permanently set aside for charitable purposes from gross income (see page 34 of the instructions) Capital gains computed on a minimum tax basis included on line 25 Capital losses computed on a minimum tax basis included on line 25. Enter as a positive amount Distributable net alternative minimum taxable income (DNAMTI). Combine lines 30 through 36. If zero or less, enter -0-	31 32 33 34 35 (36 37		
0 1 2 3 4 5 6 7	Adjusted tax-exempt interest (other than amounts included on line 8). Total net gain from Schedule D (Form 1041), line 15, column (1). If a loss, enter -0- Capital gains for the tax year allocated to corpus and paid or permanently set aside for charitable purposes (from Schedule A, line 4). Capital gains paid or permanently set aside for charitable purposes from gross income (see page 34 of the instructions). Capital gains computed on a minimum tax basis included on line 25. Capital losses computed on a minimum tax basis included on line 25. Enter as a positive amount Distributable net alternative minimum taxable income (DNAMTI). Combine lines 30 through 36. If zero or less, enter -0- Income required to be distributed currently (from Schedule B, line 9)	31 32 33 34 35 (36 37 38		
0 1 2 3 4 5 6 7 8 9	Adjusted tax-exempt interest (other than amounts included on line 8). Total net gain from Schedule D (Form 1041), line 15, column (1). If a loss, enter -0- Capital gains for the tax year allocated to corpus and paid or permanently set aside for charitable purposes (from Schedule A, line 4). Capital gains paid or permanently set aside for charitable purposes from gross income (see page 34 of the instructions). Capital gains computed on a minimum tax basis included on line 25. Capital losses computed on a minimum tax basis included on line 25. Enter as a positive amount Distributable net alternative minimum taxable income (DNAMTI). Combine lines 30 through 36. If zero or less, enter -0- Income required to be distributed currently (from Schedule B, line 9). Other amounts paid, credited, or otherwise required to be distributed (from Schedule B, line 10)	31 32 33 34 35 (36 37 38 39		
0 1 2 3 4 5 6 7 8 9 0	Adjusted tax-exempt interest (other than amounts included on line 8). Total net gain from Schedule D (Form 1041), line 15, column (1). If a loss, enter -0- Capital gains for the tax year allocated to corpus and paid or permanently set aside for charitable purposes (from Schedule A, line 4). Capital gains paid or permanently set aside for charitable purposes from gross income (see page 34 of the instructions). Capital gains computed on a minimum tax basis included on line 25. Capital losses computed on a minimum tax basis included on line 25. Enter as a positive amount Distributable net alternative minimum taxable income (DNAMTI). Combine lines 30 through 36. If zero or less, enter -0 Income required to be distributed currently (from Schedule B, line 9). Other amounts paid, credited, or otherwise required to be distributed (from Schedule B, line 10). Total distributions. Add lines 38 and 39.	31 32 33 34 35 (36 37 38 39 40		
0 1 2 3 4 5 6 7 8 9 0	Adjusted tax-exempt interest (other than amounts included on line 8) Total net gain from Schedule D (Form 1041), line 15, column (1). If a loss, enter -0- Capital gains for the tax year allocated to corpus and paid or permanently set aside for charitable purposes (from Schedule A, line 4) Capital gains paid or permanently set aside for charitable purposes from gross income (see page 34 of the instructions) Capital gains computed on a minimum tax basis included on line 25 Capital losses computed on a minimum tax basis included on line 25. Enter as a positive amount Distributable net alternative minimum taxable income (DNAMTI). Combine lines 30 through 36. If zero or less, enter -0- Income required to be distributed currently (from Schedule B, line 9) Other amounts paid, credited, or otherwise required to be distributed (from Schedule B, line 10) Total distributions. Add lines 38 and 39 Tax-exempt income included on line 40 (other than amounts included on line 8)	31 32 33 34 35 (36 37 38 39 40 41		
0 1 2 3 4 5 6 7 8 9 0 1 2	Adjusted tax-exempt interest (other than amounts included on line 8) Total net gain from Schedule D (Form 1041), line 15, column (1). If a loss, enter -0- Capital gains for the tax year allocated to corpus and paid or permanently set aside for charitable purposes (from Schedule A, line 4) Capital gains paid or permanently set aside for charitable purposes from gross income (see page 34 of the instructions) Capital gains computed on a minimum tax basis included on line 25 Capital losses computed on a minimum tax basis included on line 25. Enter as a positive amount Distributable net alternative minimum taxable income (DNAMTI). Combine lines 30 through 36. If zero or less, enter -0- Income required to be distributed currently (from Schedule B, line 9) Other amounts paid, credited, or otherwise required to be distributed (from Schedule B, line 10) Total distributions. Add lines 38 and 39 Tax-exempt income included on line 40 (other than amounts included on line 8) Tentative income distribution deduction on a minimum tax basis. Subtract line 41 from line 40	31 32 33 34 35 (36 37 38 39 40		
Par 30 31 32 33 34 35 36 37 38 39 40 41 42 43	Adjusted tax-exempt interest (other than amounts included on line 8). Total net gain from Schedule D (Form 1041), line 15, column (1). If a loss, enter -0- Capital gains for the tax year allocated to corpus and paid or permanently set aside for charitable purposes (from Schedule A, line 4). Capital gains paid or permanently set aside for charitable purposes from gross income (see page 34 of the instructions). Capital gains computed on a minimum tax basis included on line 25. Capital losses computed on a minimum tax basis included on line 25. Enter as a positive amount Distributable net alternative minimum taxable income (DNAMTI). Combine lines 30 through 36. If zero or less, enter -0 Income required to be distributed currently (from Schedule B, line 9). Other amounts paid, credited, or otherwise required to be distributed (from Schedule B, line 10). Total distributions. Add lines 38 and 39. Tax-exempt income included on line 40 (other than amounts included on line 8). Tentative income distribution deduction on a minimum tax basis. Subtract line 41 from line 40. Tentative income distribution deduction on a minimum tax basis. Subtract line 31 from line 37.	31 32 33 34 35 (36 37 38 39 40 41 42		
10 11 12 13 14 15 16 17 18 19 10 11 12	Adjusted tax-exempt interest (other than amounts included on line 8) Total net gain from Schedule D (Form 1041), line 15, column (1). If a loss, enter -0- Capital gains for the tax year allocated to corpus and paid or permanently set aside for charitable purposes (from Schedule A, line 4) Capital gains paid or permanently set aside for charitable purposes from gross income (see page 34 of the instructions) Capital gains computed on a minimum tax basis included on line 25 Capital losses computed on a minimum tax basis included on line 25. Enter as a positive amount Distributable net alternative minimum taxable income (DNAMTI). Combine lines 30 through 36. If zero or less, enter -0- Income required to be distributed currently (from Schedule B, line 9) Other amounts paid, credited, or otherwise required to be distributed (from Schedule B, line 10) Total distributions. Add lines 38 and 39 Tax-exempt income included on line 40 (other than amounts included on line 8) Tentative income distribution deduction on a minimum tax basis. Subtract line 41 from line 40	31 32 33 34 35 (36 37 38 39 40 41		

E Form 1041 (Continued)

	III—Alternative Minimum Tax	45	\$22,500	00
15 16	Exemption amount	43	422,000	100
17	Phase-out of exemption amount			
18	Subtract line 47 from line 46. If zero or less, enter -0-			
19	Multiply line 48 by 25% (.25)	49		
50	Subtract line 49 from line 45. If zero or less, enter -0-	50		_
51	Subtract line 50 from line 46	51		
52	Go to Part IV of Schedule I to figure line 52 if the estate or trust has qualified dividends or has	Mesto		
J.	a gain on lines 14a and 15 of column (2) of Schedule D (Form 1041) (as refigured for the AMT.			
	if necessary). Otherwise, if line 51 is—			
	• \$175,000 or less, multiply line 51 by 26% (.26).			
	 Over \$175,000, multiply line 51 by 28% (.28) and subtract \$3,500 from the result 	52		
53	Alternative minimum foreign tax credit (see page 35 of the instructions)	53		
54	Tentative minimum tax. Subtract line 53 from line 52	54		
55	Enter the tax from Schedule G, line 1a (minus any foreign tax credit from Schedule G, line 2a)	55		
56	Alternative minimum tax. Subtract line 55 from line 54. If zero or less, enter -0 Enter here and			1
	on Schedule G, line 1c	56		
Parl	IV—Line 52 Computation Using Maximum Capital Gains Rates			
	Caution: If you did not complete Part V of Schedule D (Form 1041), the Schedule D Tax Worksheet, or the Qualified Dividends Tax Worksheet, see page 36 of the instructions before completing this part.			
57	Enter the amount from line 51	57		
58	Enter the amount from Schedule D (Form 1041), line 22, line 13 of the			
	Schedule D Tax Worksheet, or line 4 of the Qualified Dividends Tax			
	Worksheet, whichever applies (as refigured for the AMT, if necessary) 58			
59	Enter the amount from Schedule D (Form 1041), line 14b, column (2)			
	(as refigured for the AMT, if necessary). If you did not complete			
	Schedule D for the regular tax or the AMT, enter -0			
60	If you did not complete a Schedule D Tax Worksheet for the regular tax			
	or the AMT, enter the amount from line 58. Otherwise, add lines 58 and			
	59 and enter the smaller of that result or the amount from line 10 of the Schedule D Tay Worksheet (as refigured for the AMT, if necessary) 60			
64	Schedule D Tax Worksheet (as refigured for the AMT, if necessary) Enter the smaller of line 57 or line 60	61		
61 62		62		_
	Subtract line 61 from line 57	02		
63	If line 62 is \$175,000 or less, multiply line 62 by 26% (.26). Otherwise, multiply line 62 by 28% (.28) and subtract \$3,500 from the result	63		
64	Maximum amount subject to the 5% rate			
65	Enter the amount from line 23 of Schedule D (Form 1041), line 14 of			
-	the Schedule D Tax Worksheet, or line 5 of the Qualified Dividends			
	Tax Worksheet, whichever applies (as figured for the regular tax). If you did not complete Schedule D or either worksheet for the regular			
	tax, enter -0			
66	Subtract line 65 from line 64. If zero or less, enter -0			
67	Enter the smaller of line 57 or line 58	(53)		
68	Enter the smaller of line 66 or line 67	CALC.		
69	Multiply line 68 by 5% (.05)	69		
70	Subtract line 68 from line 67			
71	Multiply line 70 by 15% (.15)	71		
	If line 59 is zero or blank, skip lines 72 and 73 and go to line 74. Otherwise, go to line 72.			
72	Subtract line 67 from line 61			
73	Multiply line 72 by 25% (.25) , , , , , , , , , , . , . , . , . , .	73		-
74	Add lines 63, 69, 71, and 73	74		-
75	If line 57 is \$175,000 or less, multiply line 57 by 26% (.26). Otherwise, multiply line 57 by			
7.0	28% (.28) and subtract \$3,500 from the result	75		+
76	Enter the smaller of line 74 or line 75 here and on line 52 , , , , , , , ,	76	Form 1041	

F Form 1065

Forn		CO	For colon	U.S. Return of Partnersh	•	20	00	7
	rtment of ti		rui caleii	See separate instruct		, 20	20	U/
A P	rincipal bu	siness activity	Use the	Name of partnership			D Employer ident	ification numb
B Pi	rincipal pro	duct or service	IRS label. Other-	Number, street, and room or suite no. If a P.O. box,	see the instructions.		E Date business	started
СВ	usiness co	ode number	wise, print	City or town, state, and ZIP code			F Total assets (see the
			or type.				instructions) \$	
G H J	Check a Number	pplicable box ccounting me of Schedules Schedule M-	thod: (1) K-1. Attac	h one for each person who was a partner at any	(3) Other (specif			
a	ution. In	clude only tr	ade or bu	siness income and expenses on lines 1a thro	ugh 22 below. See	the instructi	ions for more in	nformation.
	1a G	oss receipts	or sales		1a			
	100			ances	1b		1c	
ncome	2 C	ost of goods		2				
	3 G	ross profit. S		3				
00	4 0	rdinary incor	me (loss)	from other partnerships, estates, and trust	s (attach statemen	t)	4	
=	5 N	et farm profi	t (loss) (a	ttach Schedule F (Form 1040))			5	
	6 N	et gain (loss)	from Fo	rm 4797, Part II, line 17 (attach Form 4797)			6	
	7 0	ther income	(loss) (att	ach statement)			7	
_	8 To	tal income		8				
Sus)	9 S	alaries and v		9				
tat	10 G	uaranteed pa	ayments	to partners			10	
F	11 R	epairs and n	naintenan		11			
s fo	12 B	ad debts .					12	
tion	13 R	ent					13	
struc	14 Ta	exes and lice	enses .				14	
e ins	15 In	terest					15	
e th	16a D	epreciation (if require	d, attach Form 4562)	16a		100000	
Se se	b Le	ess depreciat	tion repor	ted on Schedule A and elsewhere on return	16b		16c	
Suc	1			uct oil and gas depletion.)			17	
Ħ	1						18	
Deductions (see the instructions for limitations)	1			rams			19	
ĕ				h statement)	for lines O the	-i oò · -	20	
_				the amounts shown in the far right column	n for lines 9 throug	gn 20 .	21	
	22 0			ome (loss). Subtract line 21 from line 8 .	ama a muina a ala adulas a		22	any lan avula da
	gn ere	and belief, it is on all informat	s true, corre	I declare that I have examined this return, including acc ct, and complete. Declaration of preparer (other than of preparer has any knowledge. partner or limited liability company member manager	peneral partner or limite	d liability com	May the IRS di with the preparer	nager) is base scuss this retur
	ч	Preparer's signature	o. general	Date	Check	if mployed ▶ [Preparer's SS	N or PTIN
Pai	u							
Pre	parer's Only	Firm's name (or vours		3611-61	EIN ►		

F Form 1065 (Continued)

Inventory at the planning of year 2 2 3 3 4 4 5 5 5 5 5 5 5 5		1065 (2007)	Page
2 Purchases less cost of items withdrawn for personal use 2	Sc		_
Additional section 253A costs (attach statement) Additional section 253A costs (attach statement) Additional section 253A costs (attach statement) Tother costs (attach statement) Tother costs (attach statement) Total Add lines 1 through 5 Total Cost of goods sold. Subtract line 7 from line 6. Enter here and on page 1, line 2 Total Cost of goods sold. Subtract line 7 from line 6. Enter here and on page 1, line 2 Total Cost of goods sold. Subtract line 7 from line 6. Enter here and on page 1, line 2 Total Cost of goods sold. Subtract line 7 from line 6. Enter here and on page 1, line 2 Total Cost of goods sold. Subtract line 7 from line 6. Enter here and on page 1, line 2 Total Cost of goods sold. Subtract line 1, line 1, line 1, line 1, line 2 Total Cost of goods sold. Subtract line 1, line 1, line 1, line 1, line 2 Total Cost of goods sold. Subtract line 1, line 1, line 1, line 1, line 2 Total Cost of goods sold. Subtract line 1, line 1, line 1, line 1, line 2 Total Cost line 1, line 1, line 1, line 1, line 1, line 2 Total Cost line 1, l		inventory at boginning or your	_
Additional section 283A costs (attach statement) Additional section 283A costs (attach statement) Total. Additional section 283A (attach statement) Total. Additional secti		Turoritation reads to the reads with drawn for personal about 1	-
So Other costs (strach statement) 5 5 6 7 1 1 1 1 1 1 1 1 1	300	0001011111001	+
Total. Add lines 1 through 5 7 Invertiory at end of year 8 Cost of goods sold. Subtract line 7 from line 6. Enter here and on page 1, line 2 8 Cost of goods sold. Subtract line 7 from line 6. Enter here and on page 1, line 2 8 Cost of goods sold. Subtract line 7 from line 6. Enter here and on page 1, line 2 8 Cost of goods sold. Subtract line 7 from line 6. Enter here and on page 1, line 2 8 Cost of goods sold. Subtract line 7 from line 6. Enter here and on page 1, line 2 8 Cost of goods sold. Subtract line 7 from line 6. Enter here and on page 1, line 2 8 Cost of goods sold. Subtract line 7 from line 6. Enter here and on page 1, line 2 8 Cost of goods sold. Subtract line 7 from line 6. Enter here and on page 1, line 2 8 Cost of goods sold. Subtract line 7 from line 8 from l		Additional Section 2007 Gold (attack) Statementy	_
To inventiory at end of year To inventiory at end of year To sold goods sold. Subtract line 7 from line 6. Enter here and on page 1, line 2 So Check all methods used for valuing closing inventory: (i) □ Cost as described in Regulations section 1.471-3 (iii) □ Check of cost or market as described in Regulations section 1.471-4 (iii) □ Check of cost or market as described in Regulations section 1.471-4 (iii) □ Check of cost or market as described in Regulations section 1.471-4 (iii) □ Check this box if there was a writedown of "subnormal" goods as described in Regulations section 1.471-2(c) □ □ □ De Check this box if the LIFO inventory method was adopted this tax year for any goods (if checked, attach Form 970) □ □ Check this box if the LIFO inventory method was adopted this tax year for any goods (if checked, attach Form 970) □ □ Check this box if the LIFO inventory method was adopted this tax year for any goods (if checked, attach Form 970) □ □ Check this box if the LIFO inventory method was adopted this tax year for any goods (if checked, attach Form 970) □ □ Check this box if the LIFO inventory method was adopted this tax year for any goods (if checked, attach Form 970) □ □ □ Check this box if the LIFO inventory method was adopted this tax year for any goods (if checked, attach Form 970) □ □ □ □ □ □ □ □ □ □ □ □ □ □ □ □ □ □ □		Other costs fattaer statementy ,	-
Social of goods sold. Subtract line 7 from line 6. Enter here and on page 1, line 2 8 93 Check all methods used for valuing closing inventory: (i) ☐ Cost as described in Regulations section 1.471-3 (ii) ☐ Lower of cost or market as described in Regulations section 1.471-4 (iii) ☐ Other (Specify method used and attach explanation) ▶ Check this box if there was a writedown of "subnormal" goods as described in Regulations section 1.471-2(c) ▶ Check this box if the LIPO inventory method was adopted this tax year for any goods if checked, attach Form 970) ▶ Do the rules of section 263A ffor property produced or acquired for resale) apply to the partnership? ☐ Yes No Was there any change in determining quantities, cost, or valuations between opening and closing inventory? ☐ Yes No If "Yes," attach exchanation Schedule B Other Information 1 What type of entity is filing this return? Check the applicable box: a ☐ Domestic general partnership b ☐ Domestic limited liability pompany of ☐ Others Information 1 What type of entity is the partnership also partnerships of ☐ Others Information of Domestic invited liability partnership of Individual of Information of Domestic invited liability partnership of Individual of Information o		7000 700 11100 701000 701000 701000 701000 70100 70100 70100 70100 70100 70100 701000 70100 70100 7010000 70100 70100 70100 70100 70100 701000 70100 70100 70100 70100 70	
36 Check all methods used for valuing closing inventory: (i) ☐ Cost as described in Regulations section 1.471-3 (ii) ☐ Cower of cost or market as described in Regulations section 1.471-4 (iii) ☐ Check this box if ther was a writedown of "subnormal" goods as described in Regulations section 1.471-2(c) ▶ ☐ Check this box if ther LIPC inventory method was adopted this tax year for any goods if checked, attach Form 97() ▶ No Check this box if ther LIPC inventory method was adopted this tax year for any goods if checked, attach Form 97() ▶ No Was there any change in determining quantities, cost, or valuations between opening and closing inventory? ☐ Yes ☐ No Was there any change in determining quantities, cost, or valuations between opening and closing inventory? ☐ Yes ☐ No Was there any change in determining quantities, cost, or valuations between opening and closing inventory? ☐ Yes ☐ No Was there any change in determining quantities, cost, or valuations between opening and closing inventory? ☐ Yes ☐ No Was there any change in the IIPC Inventory ☐ Yes ☐ No Was there any change in determining quantities, cost, or valuations between opening and closing inventory? ☐ Yes ☐ No Was there any change in the IIPC Inventory ☐ Yes ☐ No Was there any change in the IIPC Inventory ☐ Yes ☐ No Was there any change in the IIPC Inventory ☐ Yes ☐ No Was a ☐ Domestic Ilmited partnership □ Domestic Ilmited partnership or in any foreign entity that was clieragarded as an entity separate from its owner under Regulations section 301.7701-2 and 301.7701-3? If Yes, See instructions for required attachment □ Dotte partnership is total partnership asset general partnership or in any foreign entity that was clieragarded as an entity separate from its owner under Regulations section 301.7701-3? If Yes, See Form 8893 for more details. □ Dose partnership is total assets at the end of the tax year were	9	involvery at one or year	_
(ii)		Cost of goods sold. Cubitast mile 7 from mile 8. Enter here and off page 1, mile 2	
(iii) Other (specify method used and attach explanation) Check this box if there was a writedown of "subnormal" goods as described in Regulations section 1.471-2(c) Check this box if the LIFO inventory method was adopted this tax year for any goods if checked, attach from 970 Check this box if the LIFO inventory method was adopted this tax year for any goods if checked, attach from 970 Check this box if the LIFO inventory method was adopted this tax year for any goods if checked, attach from 970 Check this box if the LIFO inventory method was adopted this tax year for any goods if checked, attach from 970 Check this box if the LIFO inventory method was adopted this tax year for any goods if checked, attach from 970 Check this box if the LIFO inventory method was adopted this tax year for any goods if checked, attach from 970 Check this tax the particle of the part	Ju	100 m (200 m)	
(iii) ☐ Other (specify method used and attach explanation) ► b Check this box if there was a writedown of "subnormal" goods as described in Regulations section 1.471-2(c)			
b. Check this box if the LIFO inventory method was adopted this tax year for any goods if checked, attach 7-2(c)		<u> 수입 시간 </u>	
C Check this box if the LIFO inventory method was adopted this tax year for any goods (if checked, attach Form 970)	b	맞을 보다는 물 및 이 1.000mm에 됐다면 하는 아이들이 아이들이 아이들이 아이들이 있다면 말이 아이들이 있었다면 모든 아이들이 있었다면 하는 아이들이 아이들이 아이들이 아이들이 아이들이 아이들이 아이들이 아이들]
e Was there any change in determining quantities, cost, or valuations between opening and closing inventory?			
What type of entity is filing this return? Check the applicable box:	d	Do the rules of section 263A (for property produced or acquired for resale) apply to the partnership?	No
1 What type of entity is filing this return? Check the applicable box: a □ Domestic general partnership b □ Domestic limited partnership c □ Domestic limited liability company d □ Domestic limited liability partnership c □ Domestic limited liability company d □ Domestic limited liability partnership c □ Poreign partnership 2 Are any partners in this partnership also partnerships? 3 During the partnership's tax year, did the partnership own any interest in another partnership or in any foreign entity that was disregarded as an entity separate from its owner under Regulations section 301.7701-2 and 301.7701-3? If "Yes," see instructions for required attachment 4 Did the partnership file Form 8893, Election of Partnership Level Tax Treatment, or an election statement under section 6231(a)(1)(B)(ii) for partnership-level tax treatment, that is in effect for this tax year? See Form 8893 for more details. 5 Does this partnership meet all three of the following requirements? a The partnership's total assets at the end of the tax year were less than \$600,000; and c Schedules K-1 are filed with the return and furnished to the partners on or before the due date (including extensions) for the partnership return if "Yes," the partnership have any foreign partners? If "Yes," the partnership may have to file Form 8804, 8805 and 8813. See the instructions. 7 Is this partnership have any foreign partners? If "Yes," the partnership may have to file Forms 8804, 8805 and 8813. See the instructions. 8 Is this partnership highed, or is it required to file, a return under section 6111 to provide information on any reportable transaction? 9 At any time during calendar year 2007, did the partnership have an interest in or a signature or other financial account? See the instructions or exceptions and filing requirements for Form TD F 90-22.1. If "Yes," enter the name of the foreign country. For the partnership has a nitrerest in or a signature or other manufactorial to the partnership in the statement described under Elections Made	е	Was there any change in determining quantities, cost, or valuations between opening and closing inventory?	No
1 What type of entity is filling this return? Check the applicable box: a □ Domestic general partnership b □ Domestic limited partnership c □ Domestic limited liability company d □ Domestic limited partnership e □ Foreign partnership also partnerships for Domestic limited liability partnership e □ Foreign partnership also partnerships own any interest in another partnership or in any foreign entity that was disregarded as an entity separate from its owner under Regulations section 301.7701-2 and 301.7701-3! If "Yes," see instructions for required attachment Did the partnership file Form 8893, Election of Partnership Level Tax Treatment, or an election statement under section 623 (a)(1)(B)(I) for partnership-level tax treatment, that is in effect for this tax year? See Form 8893 for more details. Does this partnership bereat all three of the following requirements? The partnership's total assets at the end of the tax year were less than \$500,000; and constructions of the partnership is not required to complete Schedules L, M-1, and M-2; Item F on page 1 of Form 1065; or Item L on Schedule K-1. Does this partnership have any foreign partners? If "Yes," the partnership may have to file Forms 8804, 8805 and 8813. See the instructions Is this partnership apublicity traded partnership as defined in section 469(k)(2)? Be that his partnership filed, or is it required to file, a return under section 6111 to provide information on any reportable transaction? At any time during calendar year 2007, did the partnership are in interest in or a signature or other authority over a financial account in a foreign country (such as a bank account, securities account, or other financial accountry.) Usuring the tax year, did the partnership receive a distribution from, or was it the grantor of, or transferor to, a foreign trust? If "Yes," you may elect to adjust the basis of the partnership's assets under section 754 by attaching the statement described under Elections Made By the Partnership Was there a distribution of pro	400		
a ☐ Domestic general partnership	Sc	No. of the Control of	
c ☐ Domestic limited liability company e ☐ Foreign partnership f ☐ Other ► Are any partners in this partnership also partnerships? During the partnership's tax year, did the partnership own any interest in another partnership or in any foreign entity that was disregarded as an entity separate from its owner under Regulations section 301.7701-2 and 301.7701-3? If "Yes," see instructions for required attachment Did the partnership file Form 8893, Election of Partnership Level Tax Treatment, or an election statement under section 6231(a)(T)(8)(in or partnership-level tax treatment, that is in effect for this tax year? See Form 8893 for more details. Does this partnership meet all three of the following requirements? The partnership's total assets at the end of the tax year were less than \$600,000; and Schedules K-1 are filed with the return and furnished to the partners on or before the due date (including extensions) for the partnership return If "Yes," the partnership is not required to complete Schedules L, M-1, and M-2; Item F on page 1 of Form 1065; or Item L on Schedule K-1. Does this partnership have any foreign partners? If "Yes," the partnership may have to file Forms 8804, 8805 and 8813. See the instructions. Is this partnership paublicly traded partnership as defined in section 469(k)(2)? Has this partnership file, or is it required to file, a return under section 6111 to provide information on any reportable transaction? At any time during calendar year 2007, did the partnership have an interest in or a signature or other authority over a financial account in a foreign country (such as a bank account, securities account, or other financial account in a foreign country (such as a bank account, securities account or other financial accountry.) During the tax year, did the partnership receive a distribution from, or was it the grantor of, or transferor to, a foreign trust? If "Yes," the partnership may have to file Form 3520. See the instructions. During the tax year, did the partnership rece		what type of entity is filling this return. Oneck the applicable box.	s No
e ☐ Foreign partnership 2 Are any partners in this partnership also partnerships? 3 During the partnership's tax year, did the partnership own any interest in another partnership or in any foreign entity that was disregarded as an entity separate from its owner under Regulations section 301.7701-2 and 301.7701-3? If "Yes," see instructions for required attachment 4 Did the partnership file Form 8893, Election of Partnership Level Tax Treatment, or an election statement under section 6231(a)(1)(B)(ii) for partnership-level tax treatment, that is in effect for this tax year? See Form 8893 for more details. 5 Does this partnership neet all three of the following requirements? 3 The partnership's total receipts for the tax year were less than \$250,000; 4 The partnership's total assets at the end of the tax year were less than \$600,000; and conditions of the partnership shape the state of the tax year were less than \$600,000; and conditions of the partnership is not required to complete Schedules L, M-1, and M-2; Item F on page 1 of Form 1065; or Item L on Schedule K-1. 5 Does this partnership have any foreign partners? If "Yes," the partnership may have to file Forms 8804, 8805 and 8813. See the instructions. 8 Is this partnership have any foreign partners? If "Yes," the partnership may have to file Forms 8804, 8805 and 8813. See the instructions. 9 At any time during calendar year 2007, did the partnership have an interest in or a signature or other authority over a financial account in a foreign country (such as a bank account, securities account, or other financial account? See the instructions for exceptions and filing requirements for Form TD F 90-22.1. If "Yes," enter the name of the foreign country. • During the tax year, did the partnership may have to file Form 3520. See the instructions. 10 During the tax year, did the partnership may have to file Form 3520. See the instructions. 11 Was there a distribution of property or a transfer (for example, by sale or death) of a partnership interest du			
2 Are any partners in this partnership also partnerships or any interest in another partnership or in any foreign entity that was disregarded as an entity separate from its owner under Regulations section 301.7701-2 and 301.7701-3? If "Yes," see instructions for required attachment 4 Did the partnership file Form 8893, Election of Partnership Level Tax Treatment, or an election statement under section 6231(a)(1)(6)(i) for partnership level tax treatment, that is in effect for this tax year? See Form 8893 for more details. 5 Does this partnership meet all three of the following requirements? a The partnership's total receipts for the tax year were less than \$250,000; b The partnership's total assets at the end of the tax year were less than \$600,000; and c Schedules K-1 are filed with the return and furnished to the partners on or before the due date (including extensions) for the partnership return If "Yes," the partnership is not required to complete Schedules L, M-1, and M-2; Item F on page 1 of Form 1065; or Item L on Schedule K-1. 6 Does this partnership have any foreign partners? If "Yes," the partnership may have to file Forms 8804, 8805 and 8813. See the instructions. 7 Is this partnership a publicity traded partnership as defined in section 469(k)(2)? 8 Has this partnership filed, or is it required to file, a return under section 6111 to provide information on any reportable transaction? 9 At any time during calendar year 2007, did the partnership have an interest in or a signature or other authority over a financial account in a foreign country (such as a bank account, securities account, or other financial account)? See the instructions for exceptions and filing requirements for Form TD F 90-22.1. If "Yes," enter the name of the foreign country. ▶ 10 During the tax year? If "Yes," you may elect to adjust the basis of the partnership's assets under section 754 by attaching the statement described under <i>Elections Made By the Partnership</i> in the instructions 11 Was there a distribution of property o			
3 During the partnership's tax year, did the partnership own any interest in another partnership or in any foreign entity that was disregarded as an entity separate from its owner under Regulations section 301.7701-2 and 301.7701-3? If "Yes," see instructions for required attachment 4 Did the partnership file Form 8893, Election of Partnership Level Tax Treatment, or an election statement under section 6231(a)(1)(B)(ii) for partnership-level tax treatment, that is in effect for this tax year? See Form 8893 for more details. 5 Does this partnership meet all three of the following requirements? a The partnership's total receipts for the tax year were less than \$250,000; b The partnership's total assets at the end of the tax year were less than \$600,000; and c Schedules K-1 are filed with the return and furnished to the partners on or before the due date (including extensions) for the partnership is not required to complete Schedules L, M-1, and M-2; Item F on page 1 of Form 1065; or Item L on Schedule K-1. Does this partnership have any foreign partners? If "Yes," the partnership may have to file Forms 8804, 8805 and 8813. See the instructions. Is this partnership a publicly traded partnership as defined in section 469(k)(2)? Has this partnership filed, or is it required to file, a return under section 6111 to provide information on any reportable transaction? At any time during calendar year 2007, did the partnership have an interest in or a signature or other authority over a financial account in a foreign country (such as a bank account, securities account, or other financial account)? See the instructions for exceptions and filing requirements for Form TD F 90-22.1. If "Yes," enter the name of the foreign country. During the tax year, did the partnership may have to file Form 3520. See the instruction for the partnership interest during the tax year? If "Yes," the partnership may have to file Form 3520. See the instructions 10 During the tax year, did the partnership may have to file Form 3520. See			SEE PRODE
entity that was disregarded as an entity separate from its owner under Regulations section 301.7701-2 and 301.7701-3 [f "Yes," see instructions for required attachment. Did the partnership file Form 8893, Election of Partnership Level Tax Treatment, or an election statement under section 6231(a)(1)(B)(ii) for partnership-level tax treatment, that is in effect for this tax year? See Form 8893 for more details. Does this partnership meet all three of the following requirements? The partnership's total receipts for the tax year were less than \$500,000; The partnership's total assets at the end of the tax year were less than \$600,000; and Schedules K-1 are filed with the return and furnished to the partners on or before the due date (including extensions) for the partnership return If "Yes," the partnership is not required to complete Schedules L, M-1, and M-2; Item F on page 1 of Form 1065; or Item L on Schedule K-1. Does this partnership have any foreign partners? If "Yes," the partnership may have to file Forms 8804, 8805 and 8813. See the instructions. Is this partnership a publicly traded partnership as defined in section 469(k)(2)? Hat this partnership filed, or is it required to file, a return under section 6111 to provide information on any reportable transaction? At any time during calendar year 2007, did the partnership have an interest in or a signature or other authority over a financial account in a foreign country (such as a bank account, securities account, or other financial account)? See the instructions for exceptions and filing requirements for Form TD F 90-22.1. If "Yes," enter the name of the foreign country. During the tax year, did the partnership receive a distribution from, or was it the grantor of, or transferor to, a foreign trust? If "Yes," you may elect to adjust the basis of the partnership's assets under section 754 by attaching the statement described under Elections Made By the Partnership in the instructions. Lidentifying number of Forms 8865, Return of U.S. Persons Wit			_
301.7701-3? If "Yes," see instructions for required attachment 4 Did the partnership file Form 8893, Election of Partnership Level Tax Treatment, or an election statement under section 6231(a)(1)(B)(ii) for partnership-level tax treatment, that is in effect for this tax year? See Form 8893 for more details. 5 Does this partnership meet all three of the following requirements? a The partnership's total receipts for the tax year were less than \$250,000; b The partnership's total assets at the end of the tax year were less than \$600,000; and c Schedules K-1 are filed with the return and furnished to the partners on or before the due date (including extensions) for the partnership return If "Yes," the partnership is not required to complete Schedules L, M-1, and M-2; Item F on page 1 of Form 1065; or Item L on Schedule K-1. 6 Does this partnership have any foreign partners? If "Yes," the partnership may have to file Forms 8804, 8805 and 8813. See the instructions 7 Is this partnership a publicly traded partnership as defined in section 469(k)(2)? 8 Has this partnership filed, or is it required to file, a return under section 6111 to provide information on any reportable transaction? 9 At any time during calendar year 2007, did the partnership have an interest in or a signature or other authority over a financial account in a foreign country (such as a bank account, securities account, or other financial accounty? See the instructions for exceptions and filling requirements for Form TD F 90-22.1. If "Yes," enter the name of the foreign country. 10 During the tax year, did the partnership may have to file Form 3520. See the instructions 11 Was there a distribution of property or a transfer (for example, by sale or death) of a partnership interest during the tax year? If "Yes," the partnership may have to file Form 3520. See the instructions 12 Enter the number of Forms 8865, Return of U.S. Persons With Respect to Certain Foreign Partnerships, attached to this return Name of designated 14 Identifying nu	J		
Did the partnership file Form 8893, Election of Partnership Level Tax Treatment, or an election statement under section 6231(a)(1)(B)(ii) for partnership-level tax treatment, that is in effect for this tax year? See Form 8893 for more details. Does this partnership meet all three of the following requirements? The partnership's total receipts for the tax year were less than \$500,000; The partnership's total assets at the end of the tax year were less than \$600,000; and conductions of the partnership return and furnished to the partners on or before the due date (including extensions) for the partnership is not required to complete Schedules L, M-1, and M-2; Item F on page 1 of Form 1065; or Item L on Schedule K-1. Does this partnership have any foreign partners? If "Yes," the partnership may have to file Forms 8804, 8805 and 8813. See the instructions. Is this partnership a publicly traded partnership as defined in section 469(k)(2)? Has this partnership filed, or is it required to file, a return under section 6111 to provide information on any reportable transaction? At any time during calendar year 2007, did the partnership have an interest in or a signature or other financial account; or other financial account in a foreign country (such as a bank account, securities account, or other financial account)? See the instructions for exceptions and filling requirements for Form TD F 90-22.1. If "Yes," enter the name of the foreign country. During the tax year, did the partnership receive a distribution from, or was it the grantor of, or transferor to, a foreign trust? If "Yes," the partnership may have to file Form 3520. See the instructions. Was there a distribution of property or a transfer (for example, by sale or death) of a partnership interest during the tax year? If "Yes," the partnership in the instructions. Enter the number of Forms 8865, Return of U.S. Persons With Respect to Certain Foreign Partnerships, attached to this return. Name of designated Address of deventions and the fact that wat			
5 Does this partnership meet all three of the following requirements? a The partnership's total receipts for the tax year were less than \$250,000; b The partnership's total assets at the end of the tax year were less than \$600,000; and c Schedules K-1 are filed with the return and furnished to the partners on or before the due date (including extensions) for the partnership is not required to complete Schedules L, M-1, and M-2; Item F on page 1 of Form 1065; or Item L on Schedule K-1. 6 Does this partnership have any foreign partners? If "Yes," the partnership may have to file Forms 8804, 8805 and 8813. See the instructions. 1s this partnership a publicly traded partnership as defined in section 469(k)(2)? Has this partnership filed, or is it required to file, a return under section 6111 to provide information on any reportable transaction? 4 At any time during calendar year 2007, did the partnership have an interest in or a signature or other financial account? See the instructions for exceptions and filing requirements for Form TD F 90-22.1. If "Yes," enter the name of the foreign country. ► 10 During the tax year, did the partnership receive a distribution from, or was it the grantor of, or transferor to, a foreign trust? If "Yes," the partnership may have to file Form 3520. See the instructions. 11 Was there a distribution of property or a transfer (for example, by sale or death) of a partnership interest during the tax year? If "Yes," vou may elect to adjust the basis of the partnership's assets under section 754 by attaching the statement described under <i>Elections Made By the Partnership</i> in the instructions. 12 Enter the number of Forms 8865, Return of U.S. Persons With Respect to Certain Foreign Partnerships, attached to this return Foreign Partner (see the instructions) 1a Identifying number of the form 1 of 1 miles of 1 miles of 1 miles 1	4		
a The partnership's total receipts for the tax year were less than \$250,000; b The partnership's total assets at the end of the tax year were less than \$600,000; and c Schedules K-1 are filed with the return and furnished to the partners on or before the due date (including extensions) for the partnership return If "Yes," the partnership is not required to complete Schedules L, M-1, and M-2; Item F on page 1 of Form 1065; or Item L on Schedule K-1. 6 Does this partnership have any foreign partners? If "Yes," the partnership may have to file Forms 8804, 8805 and 8813. See the instructions. 7 Is this partnership filed, or is it required to file, a return under section 6111 to provide information on any reportable transaction? At any time during calendar year 2007, did the partnership have an interest in or a signature or other authority over a financial account in a foreign country (such as a bank account, securities account, or other financial account? See the instructions for exceptions and filing requirements for Form TD F 90-22.1. If "Yes," enter the name of the foreign country. ▶ 10 During the tax year, did the partnership receive a distribution from, or was it the grantor of, or transferor to, a foreign trust? If "Yes," the partnership receive a distribution from, or was it the grantor of, or transferor to, a foreign trust? If "Yes," the partnership receive a distribution from, or was it the grantor of, or transferor to, a foreign trust? If "Yes," un may elect to adjust the basis of the partnership's assets under section 754 by attaching the statement described under <i>Elections Made By the Partnership</i> in the instructions. 12 Enter the number of Forms 8865, Return of U.S. Persons With Respect to Certain Foreign Partnerships, attached to this return ▶ 13 Identifying number of TMP 14 Address of designated A			
a The partnership's total receipts for the tax year were less than \$250,000; b The partnership's total assets at the end of the tax year were less than \$600,000; and c Schedules K-1 are filed with the return and furnished to the partners on or before the due date (including extensions) for the partnership return If "Yes," the partnership is not required to complete Schedules L, M-1, and M-2; Item F on page 1 of Form 1065; or Item L on Schedule K-1. 6 Does this partnership have any foreign partners? If "Yes," the partnership may have to file Forms 8804, 8805 and 8813. See the instructions. 7 Is this partnership filed, or is it required to file, a return under section 6111 to provide information on any reportable transaction? At any time during calendar year 2007, did the partnership have an interest in or a signature or other authority over a financial account in a foreign country (such as a bank account, securities account, or other financial account? See the instructions for exceptions and filing requirements for Form TD F 90-22.1. If "Yes," enter the name of the foreign country. ▶ 10 During the tax year, did the partnership receive a distribution from, or was it the grantor of, or transferor to, a foreign trust? If "Yes," the partnership receive a distribution from, or was it the grantor of, or transferor to, a foreign trust? If "Yes," the partnership receive a distribution from, or was it the grantor of, or transferor to, a foreign trust? If "Yes," un may elect to adjust the basis of the partnership's assets under section 754 by attaching the statement described under <i>Elections Made By the Partnership</i> in the instructions. 12 Enter the number of Forms 8865, Return of U.S. Persons With Respect to Certain Foreign Partnerships, attached to this return ▶ 13 Identifying number of TMP 14 Address of designated A	5	Does this partnership meet all three of the following requirements?	
b The partnership's total assets at the end of the tax year were less than \$600,000; and c Schedules K-1 are filed with the return and furnished to the partners on or before the due date (including extensions) for the partnership return If "Yes," the partnership is not required to complete Schedules L, M-1, and M-2; Item F on page 1 of Form 1065; or Item L on Schedule K-1. 6 Does this partnership have any foreign partners? If "Yes," the partnership may have to file Forms 8804, 8805 and 8813. See the instructions. Is this partnership a publicly traded partnership as defined in section 469(k)(2)? Has this partnership filed, or is it required to file, a return under section 6111 to provide information on any reportable transaction? At any time during calendar year 2007, did the partnership have an interest in or a signature or other authority over a financial account in a foreign country (such as a bank account, securities account, or other financial account)? See the instructions for exceptions and filing requirements for Form TD F 90-22.1. If "Yes," enter the name of the foreign country. ▶ 10 During the tax year, did the partnership receive a distribution from, or was it the grantor of, or transferor to, a foreign trust? If "Yes," the partnership may have to file Form 3520. See the instructions. 11 Was there a distribution of property or a transfer (for example, by sale or death) of a partnership interest during the tax year? If "Yes," you may elect to adjust the basis of the partnership's assets under section 754 by attaching the statement described under <i>Elections Made By the Partnership</i> in the instructions. 12 Enter the number of Forms 8865, Return of U.S. Persons With Respect to Certain Foreign Partnerships, attached to this return ▶ 13 Identifying number of Tax Matters Partner (see the instructions) 14 Interest designated as the tax matters partner (TMP) for the tax year of this return:			
c Schedules K-1 are filed with the return and furnished to the partners on or before the due date (including extensions) for the partnership return If "Yes," the partnership is not required to complete Schedules L, M-1, and M-2; Item F on page 1 of Form 1065; or Item L on Schedule K-1. Does this partnership have any foreign partners? If "Yes," the partnership may have to file Forms 8804, 8805 and 8813. See the instructions. Is this partnership a publicly traded partnership as defined in section 469(k)(2)? Has this partnership filed, or is it required to file, a return under section 6111 to provide information on any reportable transaction? At any time during calendar year 2007, did the partnership have an interest in or a signature or other authority over a financial account in a foreign country (such as a bank account, securities account, or other financial account)? See the instructions for exceptions and filing requirements for Form TD F 90-22.1. If "Yes," enter the name of the foreign country. During the tax year, did the partnership may have to file Form 3520. See the instructions. Was there a distribution of property or a transfer (for example, by sale or death) of a partnership interest during the tax year? If "Yes," you may elect to adjust the basis of the partnership's assets under section 754 by attaching the statement described under Elections Made By the Partnership in the instructions. Letter the number of Forms 8865, Return of U.S. Persons With Respect to Certain Foreign Partnerships, attached to this return. Letter the number of Forms 8865, Return of U.S. Persons With Respect to Certain Foreign Partnerships, attached to this return. Letter below the general partner designated as the tax matters partner (TMP) for the tax year of this return:			
If "Yes," the partnership is not required to complete Schedules L, M-1, and M-2; Item F on page 1 of Form 1065; or Item L on Schedule K-1. Does this partnership have any foreign partners? If "Yes," the partnership may have to file Forms 8804, 8805 and 8813. See the instructions. Is this partnership a publicly traded partnership as defined in section 469(k)(2)? Has this partnership filed, or is it required to file, a return under section 6111 to provide information on any reportable transaction? At any time during calendar year 2007, did the partnership have an interest in or a signature or other authority over a financial account in a foreign country (such as a bank account, securities account, or other financial account)? See the instructions for exceptions and filing requirements for Form TD F 90-22.1. If "Yes," enter the name of the foreign country. ▶ 10 During the tax year, did the partnership receive a distribution from, or was it the grantor of, or transferor to, a foreign trust? If "Yes," the partnership may have to file Form 3520. See the instructions. 11 Was there a distribution of property or a transfer (for example, by sale or death) of a partnership interest during the tax year? If "Yes," you may elect to adjust the basis of the partnership's assets under section 754 by attaching the statement described under <i>Elections Made By the Partnership</i> in the instructions. 12 Enter the number of Forms 8865, Return of U.S. Persons With Respect to Certain Foreign Partnerships, attached to this return. Name of designated designated as the tax matters partner (TMP) for the tax year of this return:			
or Item L on Schedule K-1. Does this partnership have any foreign partners? If "Yes," the partnership may have to file Forms 8804, 8805 and 8813. See the instructions. Is this partnership a publicly traded partnership as defined in section 469(k)(2)? Has this partnership filed, or is it required to file, a return under section 6111 to provide information on any reportable transaction? At any time during calendar year 2007, did the partnership have an interest in or a signature or other authority over a financial account in a foreign country (such as a bank account, securities account, or other financial account;? See the instructions for exceptions and filing requirements for Form TD F 90-22.1. If "Yes," enter the name of the foreign country. During the tax year, did the partnership receive a distribution from, or was it the grantor of, or transferor to, a foreign trust? If "Yes," the partnership may have to file Form 3520. See the instructions. Was there a distribution of property or a transfer (for example, by sale or death) of a partnership interest during the tax year? If "Yes," you may elect to adjust the basis of the partnership's assets under section 754 by attaching the statement described under Elections Made By the Partnership in the instructions. Enter the number of Forms 8865, Return of U.S. Persons With Respect to Certain Foreign Partnerships, attached to this return. Partner of TMP Name of designated the designated as the tax matters partner (TMP) for the tax year of this return:			
Does this partnership have any foreign partners? If "Yes," the partnership may have to file Forms 8804, 8805 and 8813. See the instructions. Is this partnership a publicly traded partnership as defined in section 469(k)(2)? Has this partnership filed, or is it required to file, a return under section 6111 to provide information on any reportable transaction? At any time during calendar year 2007, did the partnership have an interest in or a signature or other authority over a financial account in a foreign country (such as a bank account, securities account, or other financial account)? See the instructions for exceptions and filing requirements for Form TD F 90-22.1. If "Yes," enter the name of the foreign country. During the tax year, did the partnership receive a distribution from, or was it the grantor of, or transferor to, a foreign trust? If "Yes," the partnership may have to file Form 3520. See the instructions. Was there a distribution of property or a transfer (for example, by sale or death) of a partnership interest during the tax year? If "Yes," you may elect to adjust the basis of the partnership's assets under section 754 by attaching the statement described under Elections Made By the Partnership in the instructions. Lenter the number of Forms 8865, Return of U.S. Persons With Respect to Certain Foreign Partnerships, attached to this return. Lesignation of Tax Matters Partner (see the instructions) Inter below the general partner designated as the tax matters partner (TMP) for the tax year of this return: Name of designated Address of designated		If "Yes," the partnership is not required to complete Schedules L, M-1, and M-2; Item F on page 1 of Form 1065;	
8813. See the instructions. 7 Is this partnership a publicly traded partnership as defined in section 469(k)(2)? 8 Has this partnership filed, or is it required to file, a return under section 6111 to provide information on any reportable transaction? 9 At any time during calendar year 2007, did the partnership have an interest in or a signature or other authority over a financial account in a foreign country (such as a bank account, securities account, or other financial account)? See the instructions for exceptions and filing requirements for Form TD F 90-22.1. If "Yes," enter the name of the foreign country. 10 During the tax year, did the partnership receive a distribution from, or was it the grantor of, or transferor to, a foreign trust? If "Yes," the partnership may have to file Form 3520. See the instructions. 11 Was there a distribution of property or a transfer (for example, by sale or death) of a partnership interest during the tax year? If "Yes," you may elect to adjust the basis of the partnership's assets under section 754 by attaching the statement described under Elections Made By the Partnership in the instructions. 12 Enter the number of Forms 8865, Return of U.S. Persons With Respect to Certain Foreign Partnerships, attached to this return. 13 Identifying number of TMP 14 Identifying number of TMP 15 Identifying number of TMP		or Item L on Schedule K-1.	
Has this partnership filed, or is it required to file, a return under section 6111 to provide information on any reportable transaction? At any time during calendar year 2007, did the partnership have an interest in or a signature or other authority over a financial account in a foreign country (such as a bank account, securities account, or other financial account)? See the instructions for exceptions and filing requirements for Form TD F 90-22.1. If "Yes," enter the name of the foreign country. During the tax year, did the partnership receive a distribution from, or was it the grantor of, or transferor to, a foreign trust? If "Yes," the partnership may have to file Form 3520. See the instructions. 11 Was there a distribution of property or a transfer (for example, by sale or death) of a partnership interest during the tax year? If "Yes," you may elect to adjust the basis of the partnership's assets under section 754 by attaching the statement described under Elections Made By the Partnership in the instructions. 12 Enter the number of Forms 8865, Return of U.S. Persons With Respect to Certain Foreign Partnerships, attached to this return Pagination of Tax Matters Partner (see the instructions) interest below the general partner designated as the tax matters partner (TMP) for the tax year of this return: Name of designated d	6		
At any time during calendar year 2007, did the partnership have an interest in or a signature or other authority over a financial account in a foreign country (such as a bank account, securities account, or other financial account)? See the instructions for exceptions and filing requirements for Form TD F 90-22.1. If "Yes," enter the name of the foreign country. 10 During the tax year, did the partnership receive a distribution from, or was it the grantor of, or transferor to, a foreign trust? If "Yes," the partnership may have to file Form 3520. See the instructions. 11 Was there a distribution of property or a transfer (for example, by sale or death) of a partnership interest during the tax year? If "Yes," you may elect to adjust the basis of the partnership's assets under section 754 by attaching the statement described under <i>Elections Made By the Partnership</i> in the instructions. 12 Enter the number of Forms 8865, Return of U.S. Persons With Respect to Certain Foreign Partnerships, attached to this return. 13 Identifying number of Tax Matters Partner (see the instructions) 14 Interest in or a signature or other financial account, securities account, or other financial account, or other financial account, securities account, or other financial account, or other financial account, securities account, or other financial account, securities account, or other financial account, securities account, or other financial accou	7	Is this partnership a publicly traded partnership as defined in section 469(k)(2)?	
over a financial account in a foreign country (such as a bank account, securities account, or other financial account)? See the instructions for exceptions and filing requirements for Form TD F 90-22.1. If "Yes," enter the name of the foreign country. 10 During the tax year, did the partnership receive a distribution from, or was it the grantor of, or transferor to, a foreign trust? If "Yes," the partnership may have to file Form 3520. See the instructions. 11 Was there a distribution of property or a transfer (for example, by sale or death) of a partnership interest during the tax year? If "Yes," you may elect to adjust the basis of the partnership's assets under section 754 by attaching the statement described under Elections Made By the Partnership in the instructions. 12 Enter the number of Forms 8865, Return of U.S. Persons With Respect to Certain Foreign Partnerships, attached to this return. 13 Enter the number of Forms 8865, Return of U.S. Persons With Respect to Certain Foreign Partnerships, attached to this return. 14 Identifying number of TMP 15 Address of designated designated as the tax matters partner (TMP) for the tax year of this return:	8	Has this partnership filed, or is it required to file, a return under section 6111 to provide information on any reportable transaction?	
account)? See the instructions for exceptions and filing requirements for Form TD F 90-22.1. If "Yes," enter the name of the foreign country. 10 During the tax year, did the partnership receive a distribution from, or was it the grantor of, or transfer to, a foreign trust? If "Yes," the partnership may have to file Form 3520. See the instructions. 11 Was there a distribution of property or a transfer (for example, by sale or death) of a partnership interest during the tax year? If "Yes," you may elect to adjust the basis of the partnership's assets under section 754 by attaching the statement described under Elections Made By the Partnership in the instructions. 12 Enter the number of Forms 8865, Return of U.S. Persons With Respect to Certain Foreign Partnerships, attached to this return. 13 Identifying number of the designated as the tax matters partner (TMP) for the tax year of this return: 14 Identifying number of TMP 15 Address of designated as the designated design	9		
name of the foreign country. During the tax year, did the partnership receive a distribution from, or was it the grantor of, or transferor to, a foreign trust? If "Yes," the partnership may have to file Form 3520. See the instructions. 11 Was there a distribution of property or a transfer (for example, by sale or death) of a partnership interest during the tax year? If "Yes," you may elect to adjust the basis of the partnership's assets under section 754 by attaching the statement described under Elections Made By the Partnership in the instructions. 12 Enter the number of Forms 8865, Return of U.S. Persons With Respect to Certain Foreign Partnerships, attached to this return. 13 Identifying number of Tax Matters Partner (see the instructions) 14 Identifying number of TIMP 15 Identifying number of TIMP 16 Identifying number of TIMP			
During the tax year, did the partnership receive a distribution from, or was it the grantor of, or transferor to, a foreign trust? If "Yes," the partnership may have to file Form 3520. See the instructions. Was there a distribution of property or a transfer (for example, by sale or death) of a partnership interest during the tax year? If "Yes," you may elect to adjust the basis of the partnership's assets under section 754 by attaching the statement described under <i>Elections Made By the Partnership</i> in the instructions. It is the partnership of the instructions of the partnership of the instructions of the partnership of the instructions. It is the partnership of th			
foreign trust? If "Yes," the partnership may have to file Form 3520. See the instructions. Was there a distribution of property or a transfer (for example, by sale or death) of a partnership interest during the tax year? If "Yes," you may elect to adjust the basis of the partnership's assets under section 754 by attaching the statement described under Elections Made By the Partnership in the instructions. 12 Enter the number of Forms 8865, Return of U.S. Persons With Respect to Certain Foreign Partnerships, attached to this return. 13 Lidentifying number of Tax Matters Partner (see the instructions) 14 Identifying number of TMP 15 Address of designated as the tax matters partner (TMP) for the tax year of this return:			_
the tax year? If "Yes," you may elect to adjust the basis of the partnership's assets under section 754 by attaching the statement described under <i>Elections Made By the Partnership</i> in the instructions	10	foreign trust? If "Yes," the partnership may have to file Form 3520. See the instructions	
12 Enter the number of Forms 8865, Return of U.S. Persons With Respect to Certain Foreign Partnerships, attached to this return Designation of Tax Matters Partner (see the instructions) inter below the general partner designated as the tax matters partner (TMP) for the tax year of this return: Name of designated designated TMP Address of designated designated TMP	11	the tax year? If "Yes," you may elect to adjust the basis of the partnership's assets under section 754 by at-	
lesignation of Tax Matters Partner (see the instructions) Inter below the general partner designated as the tax matters partner (TMP) for the tax year of this return: Identifying number of TMP	12	Enter the number of Forms 8865, Return of U.S. Persons With Respect to Certain Foreign Partnerships, attached	
Name of designated TMP Identifying number of TMP Address of designated	Desi	the tax year? If "Yes," you may elect to adjust the basis of the partnership's assets under section 754 by attaching the statement described under <i>Elections Made By the Partnership</i> in the instructions. Enter the number of Forms 8865, Return of U.S. Persons With Respect to Certain Foreign Partnerships, attached to this return	
designated TMP of TMP of TMP			
TMP Address of designated	des	signated of TMP	
designated	TM	p Of TWIP	
	des	ignated	

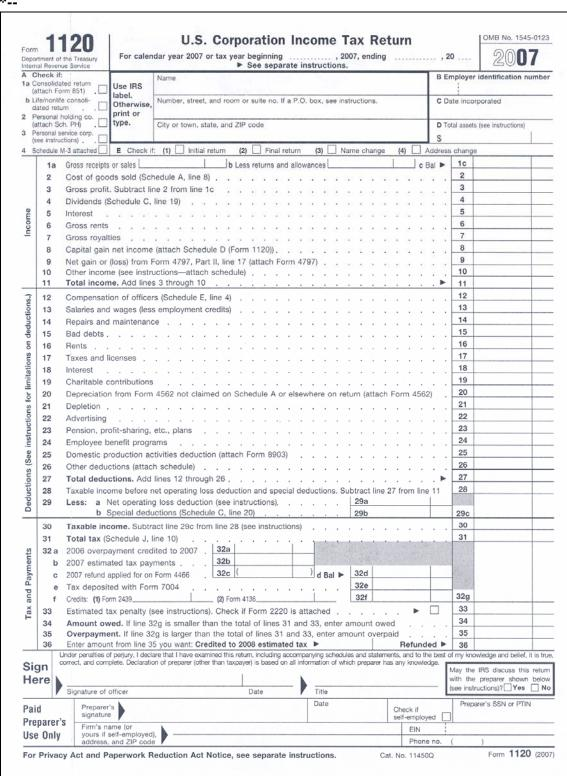
F Form 1065 (Continued)

Colocal	COLUMN TO			Total amount
Sched			1	Total amount
		Ordinary business income (loss) (page 1, line 22)	2	
		Net rental real estate income (loss) (attach Form 8825) , , , ,	-	100
	3a	Other gross rental income (loss)		
		Expenses from other rental activities (attach statement)	3c	
~		Other net rental income (loss). Subtract line 3b from line 3a	4	
Income (Loss)		Guaranteed payments		
L _C		Interest income , , , , , ,	5	
0	6	Dividends: a Ordinary dividends	6a	
E		b Qualified dividends , , , ,	200	
20		Royalties , , ,	7	
=		Net short-term capital gain (loss) (attach Schedule D (Form 1065))	8	
		Net long-term capital gain (loss) (attach Schedule D (Form 1065))	9a	
	b	Collectibles (28%) gain (loss) 9b		
	C	Unrecaptured section 1250 gain (attach statement) 9c	SIEED!	
	10	Net section 1231 gain (loss) (attach Form 4797)	10	
	11	Other income (loss) (see instructions) Type ▶	11	
JIS	12	Section 179 deduction (attach Form 4562)	12	
Deductions		Contributions	13a	
2	b	Investment interest expense	13b	
pe	С	Section 59(e)(2) expenditures: (1) Type ▶	13c(2)	
		Other deductions (see instructions) Type ▶	13d	
Self- Employ- ment		Net earnings (loss) from self-employment	14a	
- 음=		Gross farming or fishing income	14b	
E E		Gross nonfarm income	14c	
		Low-income housing credit (section 42(j)(5))	15a	
			15b	
its		Low-income housing credit (other)	15c	
Credits		Qualified rehabilitation expenditures (rental real estate) (attach Form 3468)	15d	
ပ်		Other rental real estate credits (see instructions) Other rental gradits (see instructions) Type >	15a	
		Other rental credits (see instructions) Other credits (see instructions) Type ▶ Type ▶	15e	
			101	
		Name of country or U.S. possession ▶	46h	
Suc		Gross income from all sources	16b	
tic		Gross income sourced at partner level , , , , ,	16c	
Foreign Transactions		Foreign gross income sourced at partnership level	101	
IUS	d	Passive category ► e General category ► f Other ►	16f	
Ta		Deductions allocated and apportioned at partner level	33636	
2	g	Interest expense ▶	16h	
<u>d</u>		Deductions allocated and apportioned at partnership level to foreign source income		
ore		Passive category ► j General category ► k Other ►	16k	
Ľ.		Total foreign taxes (check one): ▶ Paid ☐ Accrued ☐	161	
	m	Reduction in taxes available for credit (attach statement)	16m	
		Other foreign tax information (attach statement)		
XX s	17a	Post-1986 depreciation adjustment	17a	
3 11 E		Adjusted gain or loss	17b	
in Ite		Depletion (other than oil and gas)	17c	
Alternativ Minimum (AMT) Itel		Oil, gas, and geothermal properties—gross income	17d	
N in the		Oil, gas, and geothermal properties—gloss income	17e	
ح≅≥		Other AMT items (attach statement)	17f	
			18a	
Other Information		Tax-exempt interest income	18b	
at		Other tax-exempt income	18c	
E		Nondeductible expenses	19a	
ıfo		Distributions of cash and marketable securities		
드	b	Distributions of other property	19b	
Jer		Investment income	20a	
¥		Investment expenses	20b	
0		Other items and amounts (attach statement)	12,72,0	

F Form 1065 (Continued)

orm 1065 (2007)	")					Page
nalysis of Net Inco						
 Net income (loss). Schedule K, lines 1. 		1 161			sum of 1	
2 Analysis by partner type:	(notive)		(iii) Individu (passive)	al (iv) Partnership	(v) Exempt organization	(vi) Nominee/Oth
a General partners						
b Limited partners						
Schedule L B	alance Sheets p	per Books		ng of tax year	End	of tax year
	Assets		(a)	(b)	(c)	(d)
1 Cash		🕮				
2a Trade notes and a				ALESS LESS AND LESS		
b Less allowance for		26 273 270 273 277 278	gorbon Market Color			
3 Inventories		1820				
4 U.S. government of		NA 976 90 90 5000 BRIDE				-
5 Tax-exempt securi						-
6 Other current asse						
7 Mortgage and real						-
8 Other investments			WATER STREET	ENGRESSE	Contract of Contra	Shirt in the second
9a Buildings and other b Less accumulated				STATE OF STREET		and the second second second
0a Depletable assets						The second second
b Less accumulated						SOCIAL COM CONTRACTOR
1 Land (net of any a		10.7%				
2a Intangible assets (
b Less accumulated						
3 Other assets (attac		0.8529				
4 Total assets						
	ties and Capital					
5 Accounts payable						
6 Mortgages, notes, b	onds payable in les	s than 1 year.				
7 Other current liabil	ities (attach stater	ment)				
8 All nonrecourse los						
9 Mortgages, notes, b		1000				
Other liabilities (att						-
Partners' capital a Total liabilities and	ccounts , , ,			-		-
) per Books	With Income (Los	s) per Beturn	
NAME AND ADDRESS OF THE OWNER, WHEN PERSON ASSESSED.				chedule M-1 (see ins		
1 Net income (loss)	per books		6 Inc	ome recorded on books	this year not inclu	ıded
2 Income included on			on	Schedule K, lines 1 thr	ough 11 (itemize):	
5, 6a, 7, 8, 9a, 10,			a Ta	x-exempt interest \$.		
books this year (iten	,					
3 Guaranteed paym	,			ductions included on		
insurance)				ough 13d, and 16l, r		inst
4 Expenses recorded				ok income this year (it		
included on Sched		ough	a De	preciation \$		
13d, and 16l (itemi						
a Depreciation \$			0 1			
b Travel and enterta				d lines 6 and 7		
5 Add lines 1 through	ah 4		9 Inc	ome (loss) (Analysis o e 1). Subtract line 8 fro	m line 5	, ,
	nalysis of Partr			THE CONTRACT WITH COME		
Balance at beginn				stributions: a Cash		
2 Capital contribute			0 01		rty	
_ 04p.141 0011110010	b Property .		7 Ot	ner decreases (itemiz	,	
3 Net income (loss)				ici decreases (iterniz	,	
4 Other increases (i						
				d lines 6 and 7 , ,		

G Form 1120



G Form 1120 (Continued)

-	nedule A Cost of Goods So	Id (ean instructions)							Page
annuae	Control of the Contro					Tat			
1	Inventory at beginning of year			5.5	8 5 5 5	1			-
2	Purchases, , , , , , , .				* *	2			_
3	Cost of labor					3			-
4	Additional section 263A costs (attach	AND AND DESIGNATION TO AN OLD UP AN AD-		0.00		4			
5	Other costs (attach schedule) ,					. 5			
ô	Total. Add lines 1 through 5			0.00	8 8 8	6			_
7	Inventory at end of year					. 7			_
3	Cost of goods sold. Subtract line 7 for		on page 1, line	2		. 8			
a	Check all methods used for valuing cl	osing inventory:							
	(i) Cost								
	(ii) Lower of cost or market	4 10 4							
	(iii) Other (Specify method used a								
	Check if there was a writedown of sul								Name of the last
	Check if the LIFO inventory method w					rm 970)			
d	If the LIFO inventory method was use					0.4			
	inventory computed under LIFO					9d		_	
	If property is produced or acquired fo							Yes	□ N
f	Was there any change in determining attach explanation							Yes	Пи
ck	nedule C Dividends and Spe								
C,	bividends and Spe	ciai Deductions (Se	e instructions	'	(a) Divide receive		(b) %	(c) Specia (a)	I deduction × (b)
								, , ,	
	Dividends from less-than-20%-owned						70		
	stock)						70		
2	Dividends from 20%-or-more-owned						80		
	stock)						see instructions		
3	Dividends on debt-financed stock of o						instructions 42		
1	Dividends on certain preferred stock of less-than-20%-owned public utilities								
5	Dividends on certain preferred stock of 20%-or-more-owned public utilities								
3	Dividends from less-than-20%-owned						70	-	
7	Dividends from 20%-or-more-owned						80	-	
3	Dividends from wholly owned foreign			200		7.00.00	100	-	
9	Total. Add lines 1 through 8. See inst	ructions for limitation,		198				-	
)	Dividends from domestic corporation						100		
	company operating under the Small						100		
	Dividends from affiliated group members ,						100		
2	Dividends from certain FSCs , , , .						100		Sec. 10.10
3	Dividends from foreign corporations n								
1	Income from controlled foreign corpor	ations under subpart F (a	ttach Form(s) 547	71)					
5	Foreign dividend gross-up								
9	IC-DISC and former DISC dividends in			55 K K K - 150 K	-71				
7	Other dividends			1.000		AUTOMIS		DOM: NO	
3	Deduction for dividends paid on certa							SOCIAL STATE OF THE STATE OF TH	SACATORIS
)	Total dividends. Add lines 1 through				not		CALIFORNIA PROPERTY.	III HAVE SE	SHELFER
	Total special deductions. Add lines the dule E Compensation of	Officers (see instruc							
101		e E only if total receipts (I				o 11 pro 1	5500 000 or	more	
_	Note: Complete Scriedu.	C L orny ir total receipts (ii	(c) Percent of	Perce	nt of corporal		000,000 01	more.	
	(a) Name of officer	(b) Social security number	time devoted to	S	tock owned		(f) Amou	nt of comp	ensation
			business	(d) Comm		referred			
1	7		%		%	%			
_			%		%	%			
			%	1,	%	%			
_			%		%	%			
	SETUTE 124 1 1965 4172000		%		%	%			
2	Total compensation of officers								
3	Compensation of officers claimed on								
1	Subtract line 3 from line 2. Enter the I	esuit here and on page 1	, line 12						

G Form 1120 (Continued)

	hedule J Tax Computation (see instructions				hadula 0 (Farm 1100))		_
1	Check if the corporation is a member of a controlled grou						
3	Income tax. Check if a qualified personal service corporal Alternative minimum tax (attach Form 4626)				Jones 19 1 1 1 1 1 1 1 1 1 1 1 1 1 1 1 1 1 1	+	
4							_
5a	Add lines 2 and 3						
b	Credits from Forms 5735 and 8834				Santa		
	General business credit. Check applicable box(es): Form						
	☐ Form 6478 ☐ Form 8835, Section B ☐ Form				1000000		
d	Credit for prior year minimum tax (attach Form 8827) .				5d		
е	Bond credits from: Form 8860 Form 891:						
6	Total credits. Add lines 5a through 5e	14	\mathcal{C}			-	_
7	Subtract line 6 from line 4					+	_
8	Personal holding company tax (attach Schedule PH (Form					+	_
9	Other taxes. Check if from: Form 4255				1. C.		
0	Total tax. Add lines 7 through 9. Enter here and on page				Other (attach schedule)	+	_
	hedule K Other Information (see instruction		ine c	, ,		-	_
	Check accounting method: a Cash		No			Yes	No
1	b Accrual c Other (specify) ▶	3.50	Yes.	7	At any time during the tax year, did one foreign person own,		
2	See the instructions and enter the:				directly or indirectly, at least 25% of (a) the total voting		
a	Business activity code no. ▶				power of all classes of stock of the corporation entitled to vote or (b) the total value of all classes of stock of the		
b	Business activity ▶				corporation?		
С	Product or service ▶				If "Yes," enter: (a) Percentage owned ▶		100
3	At the end of the tax year, did the corporation own,				and (b) Owner's country ▶		
	directly or indirectly, 50% or more of the voting stock			c	The corporation may have to file Form 5472, Information		
	of a domestic corporation? (For rules of attribution, see				Return of a 25% Foreign-Owned U.S. Corporation or a		100
	section 267(c).)	B100000	V.0.00		Foreign Corporation Engaged in a U.S. Trade or Business.		165
	If "Yes," attach a schedule showing: (a) name and				Enter number of Forms 5472 attached ▶		
	employer identification number (EIN), (b) percentage owned, and (c) taxable income or (loss) before NOL and			8	the second secon		
	special deduction of such corporation for the tax year				debt instruments with original issue discount, . ▶ 🗆		
	ending with or within your tax year.				If checked, the corporation may have to file Form 8281,		
4	Is the corporation a subsidiary in an affiliated group or a parent-subsidiary controlled group?	Enerotic .	1055.00		Information Return for Publicly Offered Original Issue Discount Instruments.		
	If "Yes," enter name and EIN of the parent						
	corporation			9	Enter the amount of tax-exempt interest received or accrued during the tax year ▶ \$		
				10	Enter the number of shareholders at the end of the tax year		100
5	At the end of the tax year, did any individual,				(if 100 or fewer)		
5	partnership, corporation, estate, or trust own, directly			11	If the corporation has an NOL for the tax year and is electing	VIII.	
	or indirectly, 50% or more of the corporation's voting		32		to forego the carryback period, check here >		100
	stock? (For rules of attribution, see section 267(c).) .	SEALON.	I I I I I I I I I I I I I I I I I I I		If the corporation is filing a consolidated return, the		
	If "Yes," attach a schedule showing name and				statement required by Regulations section 1.1502-21(b)(3)		
	identifying number. (Do not include any information		Fig.		must be attached or the election will not be valid.		
	already entered in 4 above.) Enter percentage			12	Enter the available NOL carryover from prior tax years		
	owned -				(Do not reduce it by any deduction on line	65	N. S.
6	During this tax year, did the corporation pay dividends	100		4.5	29a.) ▶ \$		1
	(other than stock dividends and distributions in	1975	1	13	Are the corporation's total receipts (line 1a plus lines 4	916	15
	exchange for stock) in excess of the corporation's current and accumulated earnings and profits? (See		He		through 10 on page 1) for the tax year and its total assets at the end of the tax year less than \$250,000?		Г
	sections 301 and 316.)				If "Yes," the corporation is not required to complete	1	
	If "Yes," file Form 5452, Corporate Report of		1		Schedules L, M-1, and M-2 on page 4. Instead, enter the	358	1
	Nondividend Distributions.	100	1388		total amount of cash distributions and the book value of	350	100
	If this is a consolidated return, answer here for the	1	PRI		property distributions (other than cash) made during the tax		18
	parent corporation and on Form 851, Affiliations				year. ▶\$	100	
	Schedule, for each subsidiary.		825				

G Form 1120 (Continued)

Scl	hedule L Balance Sheets per Books	Beginning	of tax year	End of ta	ax year
	Assets	(a)	(b)	(c)	(d)
1	Cash				
2a	Trade notes and accounts receivable			Q .	
b	Less allowance for bad debts	()		()	
3	Inventories				
	U.S. government obligations				
4	- 1 - 1 - 1 - 1 - 1 - 1 - 1 - 1 - 1 - 1				
5	Tax-exempt securities (see instructions)				
6	Other current assets (attach schedule)				
7	Loans to shareholders				-
8	Mortgage and real estate loans				
9	Other investments (attach schedule)			THE RESERVE THE PROPERTY OF THE PARTY OF THE	
10a	Buildings and other depreciable assets	/		/	NAME OF TAXABLE PARTY.
ь	Less accumulated depreciation , , , .	()	
11a	Depletable assets	/	ECONO CONTRACTOR DE LA	/	A CONTRACTOR OF THE PARTY OF TH
b	Less accumulated depletion				
12	Land (net of any amortization)				1240.00
13a	Intangible assets (amortizable only)	7		100	
Ь	Less accumulated amortization , , , ,				
14	Other assets (attach schedule) , , , ,	Elong.			
15	Total assets				
	Liabilities and Shareholders' Equity				NEW AND A CONTRACT OF THE PARTY
16	Accounts payable				
17	Mortgages, notes, bonds payable in less than 1 year				
18	Other current liabilities (attach schedule) .				
19	Loans from shareholders				
20	Mortgages, notes, bonds payable in 1 year or more				
21	Other liabilities (attach schedule)			CANCEL STREET	
22	Capital stock: a Preferred stock				
	b Common stock				
23	Additional paid-in capital				
24	Retained earnings—Appropriated (attach schedule)				
25	Retained earnings—Unappropriated , , ,				
26	Adjustments to shareholders' equity (attach schedule)				
27	Less cost of treasury stock		(<u>)</u>	(
28	Total liabilities and shareholders' equity				
Sc	hedule M-1 Reconciliation of Incom Note: Schedule M-3 required				instructions
1	Net income (loss) per books		7 Income recorde	ed on books this year not	
2	Federal income tax per books , , , ,		included on this	하고 있는 경영에 살아가면 하면 아니는 사람들이 되었다면 하다 하나 되었다.	
3	Excess of capital losses over capital gains ,			erest \$	
4	Income subject to tax not recorded on books				
	this year (itemize):				
	110 / 041 (1011120)			this return not charged	
5	Expenses recorded on books this year not			come this year (itemize):	
	deducted on this return (itemize):		a Depreciation	\$	
а	Depreciation \$			ributions \$	
b	Charitable contributions \$			indutions &	
c	Travel and entertainment \$				
•	Traver and entertainment \$			18	89
6	Add lines 1 through 5 , , , , ,	A line		line 28)—line 6 less line 9	
NAME OF TAXABLE PARTY.	hedule M-2 Analysis of Unappropr	iated Retained E			le L)
1	Balance at beginning of year		5 Distributions:	a Cash	
2	Net income (loss) per books		C DIGUIDATIONS.	b Stock	
3	Other increases (itemize):			c Property	
0	Other increases (itemize).		6 Other decrease	s (itemize):	
			7 Add lines 5 and		
	Add lines 1, 2, and 3			of year (line 4 less line 7)	

Review of Payments to Individuals Identified as Deceased Report (RPT-I-00-CM-08-1)

State and County Offices shall report findings and actions taken in the following format.

*__

(RI	(RPT-I-00-CM-08-1) Payments to Individuals Identified as Deceased																	
		ayme		Last	ID	Producer	Date Of Death	Last	ID	Payee Name	Program	D. N	Payment	Program	Payment	and Actions	Overpay- ment	Reason
St	tate		County	4	Type	Name (SCIMS)	(DMF)	4	Type	(N & A)	Code	Program Name	Date	Year	Amount	Completed	Amount	Code
00	ZZ	001	Xxxxxxx	1111	S	XXX XXXXXXX	03-04-2006	1212	S	xxxxxxxxxx	6740	DIRECT PAYMENTS	2008-02-02	2006	\$188.00			30
00	zz	003	Xxxxxxx	2222	S	xxxxx xxxxxxx	07-24-2006	2121	S	xxxxxxxxxx	3101	CONSERVATION RESERVE PROGRAM - ANNU	2007-10-11	1999	\$216.00		216.00	26
00	ZZ	003	Xxxxxxx	3333	S	xxxx xxxxxxxx	09-22-2006	1313	S	xxxxxx xxxxx	6740	DIRECT PAYMENTS	2008-10-11	2006	\$325.00		325.00	24
00	zz	003	Xxxxxxx	4444	S	xxxxxx xxxxxxxx	09-22-2006	3131	S	xxxxx xxxxxxxx	3101	CONSERVATION RESERVE PROGRAM - ANNU	2007-10-11	1999	\$412.00		412.00	26
00	ZZ	003	Xxxxxxx	5555	S	xx x xxxxxxxx	12-31-2004	2323	S	xx x xxxxxxxxx	6012	PIGFORD SETTLEMENT - CCC	2007-10-05		\$3000.00			30

Explanations and actions completed include, but are **not** limited to:

- handbook procedure that was reviewed
- legal documents authenticating producer's TIN
- other records that may have been reviewed
- date receivable established.

Notes: "Program Year" column will be **blank** for Crop Disaster Program, dishonored check, ECP, interest penalty, Livestock Compensation Program, LIP, Local Deposit Bank, National Payment Service refund, refund repayment, and settlements under *Pigford*.

"Overpayment Amount" column is the monetary amount producer is overpaid, if applicable.

"Reason Code" column is the numerical code that best describes the condition or situation.--*

•••		