

U.S. Department of Agriculture Natural Resources Conservation Service

National Resources Inventory

Customer Satisfaction Survey

Final Report April 2007








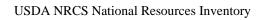


Table of Contents

	Page
Introduction	3
Overview of ACSI Methodology	3
Data Collection	4
Respondent Background	5
ACSI Results	6
Customer Satisfaction Model	7
Drivers of Customer Satisfaction	9
Outcomes of Customer Satisfaction	15
Summary and Recommendations	16
Appendix A: Survey Questionnaire	19
Appendix B: Customer Background	27
Appendix C: Attribute Tables	31
Appendix D: Verbatim Comments	45



Customer Satisfaction Study

This page intentionally left blank.

Final Report 2 2007

Introduction

This report is about customer perceptions of services from the National Resources Inventory of the U.S. Department of Agriculture Natural Resources Conservation Service. This report was produced by CFI Group in collaboration with the University of Michigan. If you have any questions regarding this report, please contact CFI Group at 734-930-9090.

Overview of ACSI Methodology

ACSI is produced by the University of Michigan in partnership with CFI Group, and the American Society for Quality. The American Customer Satisfaction Index (ACSI) is the national indicator of customer evaluations of the quality of goods and services available to U.S. residents. It is the only uniform, cross-industry/government measure of Customer Satisfaction. Since 1994, the ACSI has measured satisfaction, its causes, and its effects, for seven economic sectors, 41 industries and more than 200 private sector companies. ACSI has measured more than 100 programs of federal government agencies since 1999. This allows benchmarking between the public and private sectors and provides information unique to each agency on how its activities that interface with the public affect the satisfaction of customers. The effects of satisfaction are estimated, in turn, on specific objectives (such as public trust).

Additional information can be found in the appendices of this report.

Appendix A: Questionnaire

The questionnaire used in the study was developed through a collaborative effort between CFI Group and the USDA National Resources Inventory. The questionnaire is shown in Appendix A in the back of this report.

Appendix B: Respondent Background

The USDA Natural Resources Conservation Service provided respondent sample of National Resources Inventory customers. Information about the respondents' backgrounds and responses to other similar questions such as organization and position can be found in Appendix B.

Appendix C: Attribute Score Tables

Respondents were asked to evaluate items on a 1 to 10 scale. Results to these questions are reported on a scale of 0 to 100 and are included in Appendix C: Attribute Tables. Aggregate scores are included in these tables as well as comparisons of scores by segments, such as organization, position, 'enough local information available versus not', etc.

Appendix D: Verbatims

Verbatim comments from all open-ended responses are included in Appendix D.

Final Report 3 2007

Data Collection

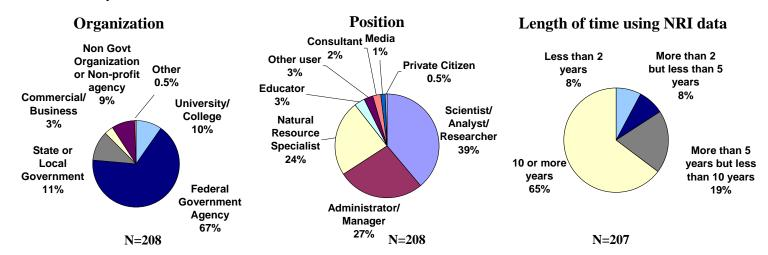
Interviews were conducted between November 28 and December 19, 2006 by the professional interviewers of Discovery Research Group working under monitored supervision according to specifications from CFI Group. Interviewers used CATI (computer-assisted-telephone-interviewing) terminals programmed for the specific questionnaire. The National Resources Inventory provided CFI Group with customer names of those who had participated in the program. A total of 209 responses were collected, of which 208 were valid for modeling purposes. Respondent cooperation, participation among those who were qualified and successfully contacted was 90.5%. The response rate that also accounts for non-interview events, where a respondent could not be reached (e.g., busy, answering machine, voice mail) was 54.9%.

ACSI	Definition	n
Code		
U	UNIVERSE OF SAMPLED TELEPHONE NUMBERS	402
	Interviews	
l	Total completed interviews	209
Р	Partial interviews	0
I+P	Total interviews	209
	Eligible cases that are not interviewed (Non-respondents)	
	Break-offs	0
	Refusal, qualified cases	22
RQ	Total qualified cases refusals	22
	Cases of unknown eligibility (Unknown eligibility/No contact—Non-interview)	
	Cases of unknown eligibility (Unknown eligibility/No contact—Non-interview)	123
	Foreign language/hard of hearing	1
UE	Total unknown eligibility	124
	Cases that are not eligible (Non-eligible Respondents)	
	Disconnect/out of service	16
	Computer/FAX	5
	Wrong number	23
	Filter	0
	Other Non-eligible respondent	3
NER	Total Non-eligible Respondents	47
	Quota Filled so respondent not eligible for interview	
	Case of quota-filled subgroup	0
	Scheduled for callback, but subgroup quota filled or interview period ended	0
QF	Total Quota Filled Respondents	0
U	Universe of Sampled Numbers	402
NER	Less Non-eligible Respondents	47
QF	Less Quota Filled Respondents	0
EU	Universe of Eligible Numbers	355

COOPERATION RATE (AAPOR (2)) = I/(I+P)+RQ	90.5%
e = (I+P+RQ+QF)/(I+P+RQ+QF+NER)	83.1%
RESPONSE RATE (AAPOR RR(3)) = I+COOP(QF)/(I+P+RQ+QF+NER+e(UI	E)) 54.9%

Respondents' Backgrounds

Two-thirds of the respondents were from federal government agencies. Another 11% were from State or local government and 10% were from universities or colleges. With respect to respondents' positions, scientist/analyst/researcher was the most frequent (39%). Administrators/managers comprised just over one-quarter (27%) and natural resource specialists made up another quarter (24%). Additional information about the respondents' backgrounds and responses to other similar questions are included in Appendix B: Customer Background. Most respondents have been using NRI data for a considerable length of time. Two-thirds (65%) have been using the data for ten years or more and another 19% have been using NRI data for at least five years.



Additional information about the respondents' backgrounds and responses to other similar questions are included in Appendix B: Customer Background.

Most of the questions in the survey asked the respondent to rate items on a 1 to 10 scale. Results to these questions are reported on a scale of 0 to 100 and are included in Appendix C: Attribute Tables. Aggregate scores are included in these tables as well as comparisons of scores by segments, such as outcome, findings, case resolved in favor of customer or not, etc.

Open-ended questions were also included in the questionnaire. All responses to open-ended questions are included in Appendix D: Verbatim Comments.

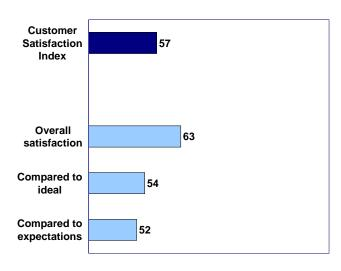
Final Report 5 2007

Customer Satisfaction (ACSI)

The **Customer Satisfaction Index (CSI)** is a weighted average of the three ACSI benchmark questions in the questionnaires in Appendix A. The questions are answered on 1-10 scale and converted to a 0-100 scale for reporting purposes. The three questions measure: Overall satisfaction; Satisfaction compared to expectations; and Satisfaction compared to an 'ideal' organization. The model assigns the weights to each question in a way that maximizes the ability of the index to predict changes in agency outcomes.

The 2006 Customer Satisfaction Index (CSI) for the National Resources Inventory is 57 on a 0-100 scale. This score is below the Federal Government's Customer Satisfaction Index for 2006 (72).

Customer Satisfaction Index



N=208

Customer Satisfaction Model

The National Resources Inventory Customer Satisfaction model illustrated on the following page should be viewed as a cause and effect model that moves from left to right. The rectangles are multi-variable components that are measured by survey questions. The numbers in the lower right corners of the rectangles represent the strength of the effect of the component on the left to the one to which the arrow points on the right. These values represent "impacts." The larger the impact value, the more effect the component on the left has on the component on the right.

The NRCS National Resources Inventory can use the scores (in ovals) and impacts (in rectangles) from the model shown on the next page to target areas for improvement that will have the greatest leverage on Customer Satisfaction.

Attribute scores are the mean (average) respondent scores to each individual question that was asked in the survey. Respondents are asked to rate each item on a 1-10 scale with "1" being "poor" and "10" being "excellent." CFI Group converts the mean responses to these items to a 0-100 scale for reporting purposes. It is important to note that these scores are averages, not percentages. The score is best thought of as an index, with "0" meaning "poor" and "100" meaning "excellent."

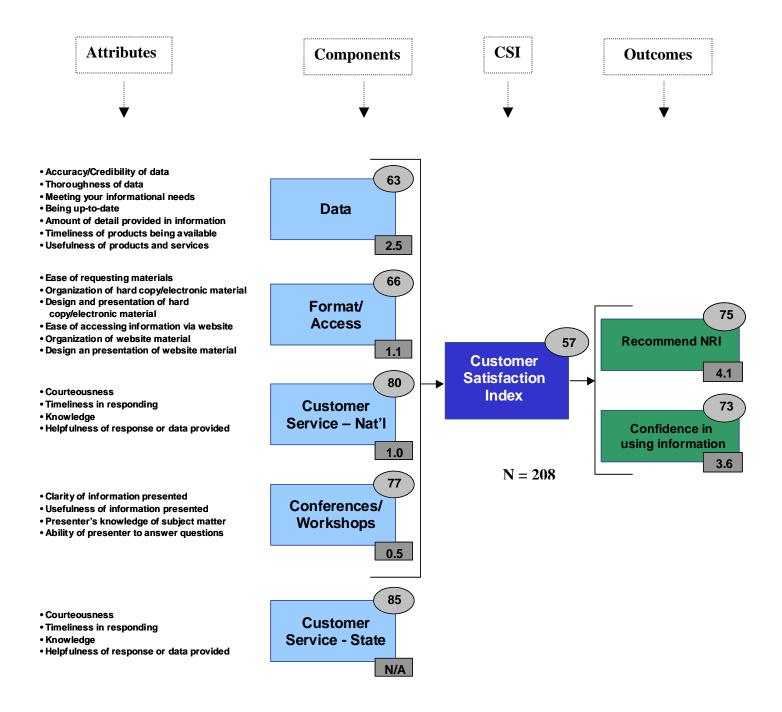
A component score in the ovals in the upper right corners is the weighted average of the individual attribute ratings given by each respondent to the questions presented in the survey. A score is a relative measure of performance for a component, as given for a particular set of respondents. In the model illustrated on the following page, scores for attributes such as 'Courtesy, 'Knowledge' and the others listed are combined to create the component score for 'Customer Service.'

Impacts should be read as the effect on the subsequent component if the initial driver (component) were to be improved or decreased by five points. For example, if the score for Customer Service Representative increased by five points (80 to 85), Customer Satisfaction would increase by the amount of its impact, 1.0 point, (from 57 to 58). If the driver increases by less than or more than five points, the resulting change in the subsequent component would be the corresponding fraction of the original impact. Impacts are additive. Thus, if multiple areas were to each improve by five points the related improvement in satisfaction will be the sum of the impacts. Similarly, if the Customer Satisfaction Index were to increase by five points, outcomes such as 'Recommending' or 'Confidence in using information' would increase by the amount of their impact. In the case of Recommending, the likelihood to recommend would increase by 4.1 points with a five-point increase in satisfaction.

As with scores, impacts are also relative to one another. A low impact does not mean a component is unimportant. Rather, it means that a five-point change in that one component is unlikely to result in much improvement in Satisfaction at this time. Therefore, components with higher impacts are generally recommended for improvement first, especially if scores are lower for those components.

Final Report 7 2007

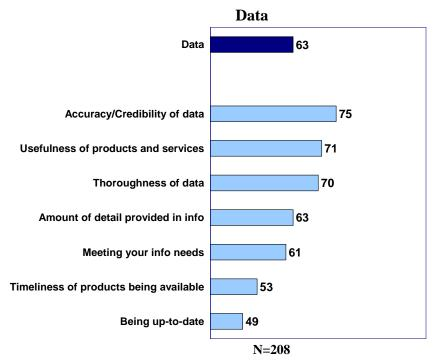
USDA NRCS National Resources Inventory Customer Satisfaction Model



Drivers of Customer Satisfaction

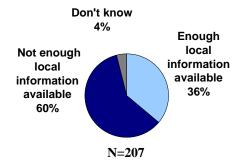
Data Impact 2.5

Data respondents received from that National Resources Inventory were the key driver of Customer Satisfaction. While respondents gave solid scores to the accuracy/credibility of the data and its thoroughness, data were not seen as up-to-date or available in a timely manner. Respondents' scores also indicated that they wanted more detail in the data and data could be improved to better meet their information needs. Improving the data products of NRI is a key opportunity to increase overall satisfaction with NRI. Data has a sizable impact on satisfaction, as every two-point increase in the performance of this area will result in a subsequent one-point increase in Customer Satisfaction.



Having enough local information was an issue for many of the respondents, as 60% indicated there was not enough local information. These respondents not only scored Data significantly lower than those who thought there was enough local data (57 versus 73), they were also far less satisfied overall with NRI (Customer Satisfaction Index of 50 versus 67). Attribute Table 'Enough local information available' in Appendix C compares all scores between these two groups.

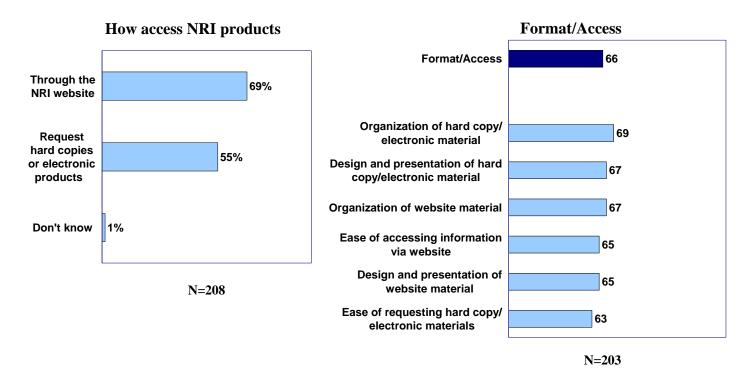
Amount of local information available



Format/Access

Impact 1.1


A majority of respondents (69%) access NRI products through the NRI website and over half (55%) mentioned requesting hard copies or electronic products. The area of Format/Access has a sizable impact on satisfaction with an impact of 1.1.



Respondents felt there was opportunity to improve all items related to access and format with scores in the 60s for all items in this area. Access to materials was found to be somewhat difficult for those requesting materials (either electronic or hard copy) or accessing website information. The design and presentation of materials and organization of materials (both web and hard copy) also provide opportunities to improve.

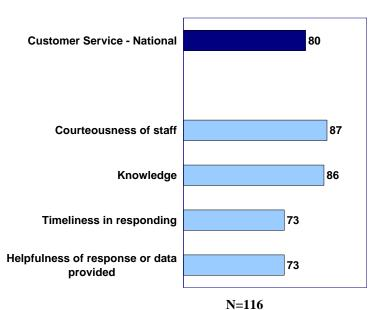
Customer Service - National *Impact 1.0*

Most respondents had directly contacted the NRI staff for information or some type of assistance. Forty-four percent contacted NRI at the National level, while 29% did so at the State level and 26% contacted at both National and State levels. Customer service staff was viewed as a strength of NRI.



Customer Service at the National level has an impact of 1.0 on Customer Satisfaction. (*Note: There was no impact reported for local customer service due to the smaller sample and high degree of colinearity with the National level component.*) Respondents gave positive ratings to customer service overall. In particular customers found the staff to be courteous and knowledgeable. However, scores indicate that they would like the National staff to be timelier in responding and provide a more helpful response (or data).

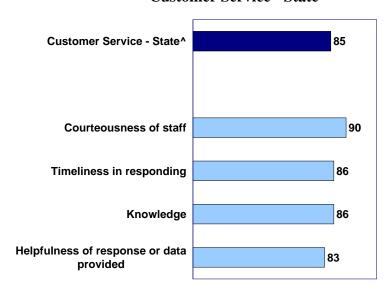
Customer Service - National



Customer Service - State Impact -N/A

Those respondents who contacted NRI at the State level gave customer service high ratings. Respondents found the staff to be courteous and knowledgeable. However, compared to the National level customers found the states to be timely in responding and providing helpful responses or data (with scores thirteen points and ten points higher at the State level respectively). These differences are significant at a 90% level of confidence). In evaluating State level and National level customer service, the same questions were used and results produced a high degree of colinearity between State and National customer service thus only National level impacts are reported.

Customer Service - State

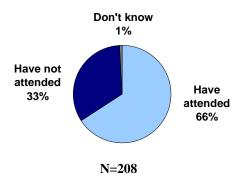


N=93

Conferences/Workshops *Impact 0.5*

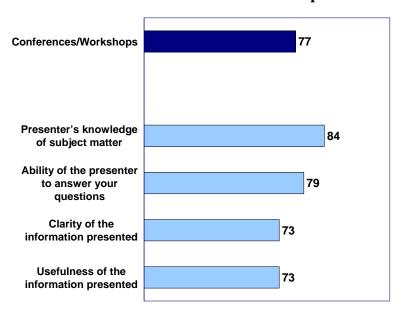
Two-thirds of respondents had attended a conference or workshop or other type of meeting where NRI estimates and results were presented or discussed.

Attended a conference or workshop



Respondents found the presenters at the conferences to be knowledgeable of subject matter and gave a favorable rating to their ability to answer questions (79). Areas for improvement in conferences and workshops include presenting information in a clearer manner and providing information more useful to the attendees.

Conferences/Workshops



N=134

Organizational Change

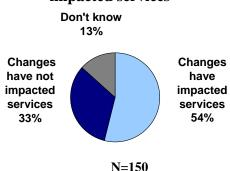
Respondents were asked about NRI's organizational change. Respondents were asked 'Are you aware that NRI has gone through some recent program organizational changes?' and 'Do you feel that NRI's recent organizational changes have impacted the availability and use of services that you require?'

Almost three-quarters (73%) of the respondents were aware of the organizational change. Of those who were aware of the organizational change, over half (54%) believed that the changes impacted the availability and use of services they required. Those without knowledge of the organizational change may be slightly more satisfied with NRI as there is a five-point gap in satisfaction between those who are aware of the organizational change and those who are not. However, the difference is not statistically significant at a 90% level of confidence but it is at a less stringent 80% confidence interval. Appendix C provides a table comparing the two groups. There is a significant difference in the Data ratings given by the two groups with those not aware of the organizational change giving higher scores.

Aware of organizational change



Believe organizational change has impacted services



Outcomes of Customer Satisfaction

In addition to determining drivers of Customer Satisfaction, two outcome behaviors were measured as well. Respondents were asked about their likelihood to recommend the National Resources Inventory to others and about their confidence in using the information from the National Resources Inventory.

Likelihood to recommend

Respondents are somewhat likely to recommend the National Resources Inventory to others. Likelihood to recommend was rated 75. Customer Satisfaction has an impact of 4.1 on the likelihood to recommend NRI. Thus, if satisfaction were to improve by five points, customers likelihood to recommend NRI would increase by 4.1 points.

Confidence in Information

Confidence in using the information from National Resources Inventory was rated 73. Satisfaction's impact on confidence in information similar to the impact it has on likelihood to recommend with an impact of 3.6.

Final Report 15 2007

Summary and Recommendations

Respondents rated their satisfaction with the National Resources Inventory (57) significantly lower than the Federal Government average or other USDA benchmarks. However, respondents did give positive evaluations to the Customer Service, both at National and State level, and conferences and workshops available through NRI.

Respondents were mostly (Federal) Government agency employees and have been long-time users of NRI data.

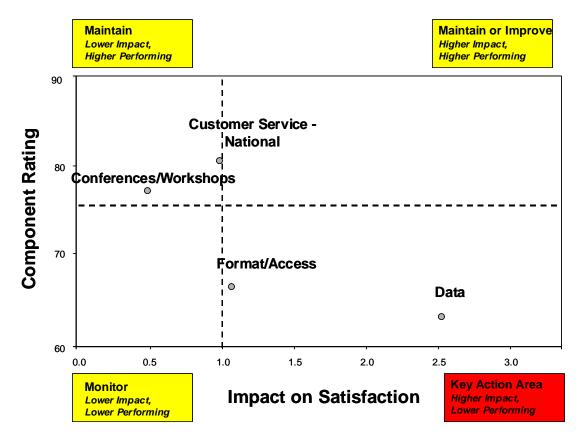
Data, which was the key Customer Satisfaction driver, received the lowest ratings of the areas evaluated. Three-fifths of respondents felt that there was not enough local information available. A sizeable and statistically significant 17-point gap in satisfaction exists between those who feel there is enough local information and those who do not feel local information is adequate. Timeliness and data being-up-to date were the most critical issues. Respondents mostly felt that the information was accurate, useful and thorough. The accessibility of data and its format were also viewed as areas, which could be improved. Respondents scored items such as organization, design and presentation and ease of access in the 60s, indicating opportunity for improvement exists in these areas as well.

Customer service both at the National and State level was viewed as a strength of NRI. Staff was found to be courteous and knowledgeable. States did score significantly higher in timeliness of response and helpfulness of response than National NRI did.

About two-thirds of respondents attended a conference or workshop where NRI estimates and results were presented or discussed. Workshops also received a positive rating. Presenters were viewed as knowledgeable and received relatively strong scores for their ability to answer questions.

About three-quarters of respondents were aware of NRI's organizational change and a majority of these respondents felt that it had impacted the availability and use of services.


In order to improve Customer Satisfaction it is recommended to focus on improving the high-impact, low-performing areas first. Data should be the highest priority.



In particular, to boost satisfaction provide customers with up-to-date data in a timelier manner. Customers would also like to have more localized data at State and local levels with more detail. Addressing the data needs will leverage the high-impact this area has on Customer Satisfaction.

Improving the accessibility of data would be a second area of focus. Customers would like better access to data either when they access it themselves via the website or when they request data from NRI. Improving the format of the data in its presentation and organization is also an opportunity to increase Customer Satisfaction.

Customer service and conferences and workshops are higher performing, lower impact areas where maintaining status quo should be the objective.



This page intentionally left blank.

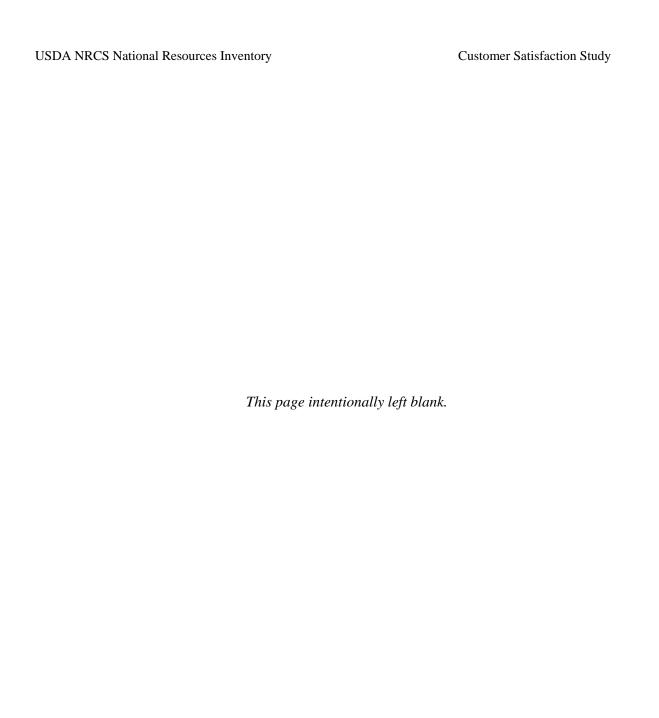
Customer Satisfaction Study

USDA NRCS	National	Resources	Inventor

Customer Satisfaction Study

APPENDIX A : SURVEY QUESTIONNAIRE

Final Report 19 2007



Final Report 20 2007

USDA NRCS - National Resources Inventory Customer Satisfaction Survey

Verify Respondent
Intro1. Hello. The US Department of Agriculture (USDA) Natural Resources Conservation Service (NRCS) has hired my company, [Data Collection Company], to call on their behalf to conduct a brief survey about their National Resources Inventory Program. My name is May I please speak with?
WAIT FOR RESPONSE 1. Correct Person on Phone (GO TO INTRO) 2. Not correct person, but Person is available (HOLD UNTIL RESPONDENT ANSWERS AND READ BELOW)
Intro2. Hello. The National Resources Inventory (NRI) program of the US Department of Agriculture (USDA) Natural Resources Conservation Service (NRCS) has hired my company, [Data Collection Company], to call on their behalf. My name is (GO TO INTRO)
 If Person not available (Schedule a call back) If No Such Person "Thank you and have a nice day!" Refusal/Hung Up
Intro

IF SPEAKING WITH CORRECT PERSON CONTINUE BELOW

The National Resources Inventory (NRI) program of the US Department of Agriculture (USDA) Natural Resources Conservation Service (NRCS) would like your feedback about its program to ensure that they deliver the services that meet your needs.

Intro3. ARE YOU FAMILIAR WITH THE NATIONAL RESOURCES INVENTORY (NRI) PROGRAM FROM THE NATURAL RESOURCE CONSERVATION SERVICE (NRCS)?

- 1. Yes (Skip to Into 4)
- 2. No/Don't Know (IF NO/DON'T KNOW PLEASE READ BELOW IN BOLD)

The Natural Resources Conservation Service (NRCS) administers several programs in order to provide technical assistance and financial incentives to enable owners and managers of privately owned land to make sound natural resource decisions and to promote conservation.

The National Resources Inventory (NRI) program is one of these programs.

Specifically, The National Resources Inventory (NRI) program:

The National Resources Inventory (NRI) is a statistical survey designed to help gauge natural resource status, conditions and trends on the Nation's nonfederal land. The NRI provides nationally consistent statistical data on how these lands are used and on changes in land use patterns for the time period of 1982 to 2003. NRI information is utilized by a number of public and private entities interested in natural resource issues and related policy concerns.

Final Report 21 2007

Intro4. We ask on behalf of the National Resources Inventory (NRI) program for your participation in a short survey that asks about your satisfaction with the services it provides.

This survey will take approximately 8-10 minutes of your time. This survey is authorized by the U.S. Office of Management and Budget Control No. 1505-0191.

(NOTE TO INTERVIEWER: IF THE RESPONDENT HAS ANY QUESTIONS ABOUT THE SURVEY PLEASE RECORD THE NATURE OF THEIR QUESTION AND HAVE THEM CONTACT MAGGIE RHODES)

Just to confirm, have you used products from the National Resources Inventory (NRI) program of the Natural Resources Conservation Service (NRCS)?

- 1. Yes (Continue)
- 2. No (Terminate)
- 3. Don't Know (Terminate)

Intro5. Is now a good time?

- 1. Yes (Continue)
- 2. No "Can we schedule a time that is more convenient for you?"

(For all questions, please include choices 98 = Don't Know and 99 = Refused/Hung Up)

Demographics

Demo1. Which of the following best describes your organization?

- 1. University/College
- 2. Federal Government agency
- 3. State or Local Government
- 4. Commercial/Business
- 5. Non Government Organization or Non-profit agency
- 6. Other (Specify)

Demo2. Which of the following best describes your position?

- 1. Scientist/Analyst/Researcher
- 2. Consultant
- 3. Educator
- 4. The Media
- 5. Administrator/Manager
- 6. Private Citizen
- 7. Natural Resource Specialist
- 8. Other user

Demo3. How long have you been using data from National Resources Inventory (NRI)?

- 1. Less than 2 years
- 2. More than 2 but less than 5 years
- 3. More than 5 years but less than 10 years
- 4. 10 or more years

Demo4. How do you access information from National Resources Inventory (NRI)? (Select all that apply)

- 1. Request Hard Copies or electronic products through email (ASK Q1 Q3)
- 2. Through the NRI website (ASK Q4-Q6)
- 3. Don't Know/Do not access NRI info (SKIP TO Q13)

Format/Access Hard Copies or Electronic Products

Thinking about the information from National Resources Inventory (NRI) that you use, on a scale from 1 to 10, where "1" is "Poor" and "10" is "Excellent" please rate the information on the following:

- Q1. Ease of requesting materials
- Q2. Organization of material
- Q3. Design and presentation of material

Format/Access Website

Thinking about the information from National Resources Inventory (NRI) that you use, on a scale from 1 to 10, where "1" is "Poor" and "10" is "Excellent" please rate the information on the following:

- Q4. Ease of accessing information via website
- Q5. Organization of material
- Q6. Design and presentation of material

Data

Thinking about the data that you receive from National Resources Inventory (NRI), on a scale from 1 to 10, where "1" is "Poor" and "10" is "Excellent" please rate the data on the following:

- Q7. Accuracy/Credibility of data
- Q8. Thoroughness of the data
- Q9. Meeting your informational needs
- Q10. Being up-to-date
- Q11. Amount of detail provided in information
- Q12. Is there enough local information available from National Resources Inventory (NRI) to meet your needs?
 - 1. Yes
 - 2. No
 - 3. Don't Know

Customer Service

- Q13. Have you directly contacted National Resources Inventory (NRI) staff for information or some other type of assistance?
 - 1. Yes (ASK Q14)
 - 2. No (SKIP TO Q23)
 - 3. Don't Know (SKIP TO Q23)
- Q14. Did you contact National Resources Inventory (NRI) staff at the State-level, national-level or both?
 - 1. State (ASK Q15-18)
 - 2. National (ASK Q19-22)
 - 3. Both (ASK Q15-22)
 - 4. Don't Know (SKIP TO Q23)

(ASK ONLY IF Q14=1 STATE)

Please rate the STATE-LEVEL NRI staff that helped you on the following. Use a scale from 1 to 10, where 1 means "Poor" and 10 means "Excellent."

- Q15. Courteousness of staff
- Q16. Timeliness in responding
- Q17. Knowledge
- Q18. Helpfulness of response or data provided

(ASK ONLY IF Q14=2 NATIONAL)

Please rate the NATIONAL-LEVEL NRI staff that helped you on the following. Use a scale from 1 to 10, where 1 means "Poor" and 10 means "Excellent."

- Q19. Courteousness of staff
- Q20. Timeliness in responding
- Q21. Knowledge
- Q22. Helpfulness of response or data provided

Product Delivery

Please think about the delivery of NRI products and their availability. Use a scale from 1 to 10, where 1 means "Poor" and 10 means "Excellent."

- Q23. Please rate the timeliness of the NRI products being available. Use a scale from 1 to 10, where 1 means "Poor" and 10 means "Excellent."
- Q24. Please rate the usefulness of the products and services of NRI program. Use a scale from 1 to 10, where 1 means "Not very useful" and 10 means "Very useful."
- Q25. Are you aware that NRI has gone through some recent program organizational changes?
 - 1. Yes
 - 2. No (SKIP TO Q28)

- Q26. Do you feel that NRI's recent organizational changes have impacted the availability and use of services that you require?
 - 1. Yes (ASK Q27)
 - 2. No (SKIP TO Q28)
 - 3. Don't Know (SKIP TO Q28)
- Q27. How have the recent changes to the delivery of NRI products and services affected you?

Conferences/Workshops

- Q28. Have you attended any conferences, workshops, forums or other type of meeting where NRI estimates and results were presented or discussed?
 - 1. Yes (ASK Q29-32)
 - 2. No (SKIP TO Q33)
 - 3. Don't Know (SKIP TO Q33)

Please rate the National Resources Inventory (NRI) conferences, workshops, forums or other type of meeting on the following. Use a scale from 1 to 10, where 1 means "Poor" and 10 means "Excellent."

- Q29. Clarity of the information presented
- Q30. Usefulness of the information presented
- Q31. Presenter's knowledge of subject matter
- Q32. Ability of the presenter to answer your questions

ACSI Benchmark Questions

Now we are going to ask you to please consider your experiences with the National Resources Inventory (NRI) and its data products and services in answering the following.

- Q33. First, please consider all your experiences to date with the National Resources Inventory (NRI). Using a 10-point scale on which "1" means "Very dissatisfied" and "10" means "Very satisfied," how satisfied are you with NRI?
- Q34. To what extent has the National Resources Inventory (NRI) fallen short of your expectations or exceeded your expectations? Please use a 10-point scale on which "1" now means "Falls short of your expectations" and "10" means "Exceeds your expectations."
- Q35. Forget about the National Resources Inventory (NRI) program for a moment. Now, imagine the ideal data provider. How well do you think the NRI data provider compares with the ideal? Please use a 10-point scale on which "1" means "Not very close to the ideal" and "10" means "Very close to the ideal."

Outcomes

- Q36. How likely are you to recommend the products and services of the National Resources Inventory (NRI) to your colleagues? Please use a scale from 1 to 10, where "1" means "not very likely" and "10" means "very likely."
- Q37. How confident are you in using the information provided by the National Resources Inventory (NRI) for your needs? Please use a scale from 1 to 10, where "1" means "not very confident" and "10" means "very confident."

Final Report 25 2007

Open-End


Q38. How could the USDA NRCS National Resources Inventory better serve the needs of its customers?

Closing

The USDA Natural Resources Conservation Service (NRCS) National Resources Inventory (NRI) program would like to thank you for your time and participation today. Your feedback is greatly appreciated.

APPENDIX B: CUSTOMER BACKGROUND/ NON-MODELED QUESTIONS

Final Report 27 2007

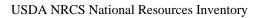


This page intentionally left blank.

Customer Satisfaction Study

	Percent of
	Respondents
Organization	•
University/College	10%
Federal Government Agency	67%
State or Local Government	11%
Commercial/Business	3%
Non Government Organization or Non-profit agency	9%
Other	0%
Number of Respondents	208
Position	
Scientist/Analyst/Researcher	39%
Consultant	2%
Educator	3%
The Media	1%
Administrator/Manager	27%
Private Citizen	0%
Natural Resource Specialist	24%
Other user	3%
Number of Respondents	208
Length of time using data from NRI	
Less than 2 years	8%
More than 2 but less than 5 years	8%
•	19%
More than 5 years but less than 10 years	
10 or more years	65% 207
Number of Respondents	207
Method for accessing information from National Resources Inventory (NRI)*	F50/
Request hard copies or electronic products through email	55%
Through the NRI website	69%
Don't know/Do not access NRI info	1%
Number of Respondents	208
Enough local information available	/
Yes	36%
No	60%
Don't know	4%
Number of Respondents	205
Directly contacted NRI staff	
Yes	81%
No .	19%
Number of Respondents	208
Contacted NRI staff at the State-level, national-level or both	
State	29%
National	44%
Both	26%
Don't know	1%
Number of Respondents	169


	Percent of Respondents
Aware of recent program organizational changes	
Yes	73%
No	27%
Number of Respondents	205
Recent changes impacted availability and use of services	
Yes	54%
No	33%
Don't know	13%
Number of Respondents	150
Attended any conferences, workshops, forums or other type of meeting	
Yes	66%
No	33%
Don't know	1%
Number of Respondents	208



Customer Satisfaction Study

APPENDIX C: ATTRIBUTE TABLES

Final Report 31 2007



This page intentionally left blank.

Customer Satisfaction Study

Final Report 32 2007

Attribute Table - Aggregate

	Score	Total Impact
Format/Access	66	1.1
Ease of requesting hard copy/electronic materials	63	
Organization of hard copy/electronic material	69	
Design and presentation of hard copy/electronic material	67	
Ease of accessing information via website	65	
Organization of website material	67	
Design and presentation of website material	65	
Data	63	2.5
Accuracy/Credibility of data	75	2.0
Thoroughness of the data	70	
Meeting your informational needs	61	
Being up-to-date	49	
Amount of detail provided in information	63	
Timeliness of the NRI products being available	53	
Usefulness of the products and services	71	
Customer Service - State [^]	85	
Courteousness of staff	90	
Timeliness in responding	86	
Knowledge	86	
Helpfulness of response or data provided	83	
Customer Service - National	80	1.0
Courteousness of staff	87	
Timeliness in responding	73	
Knowledge	86	
Helpfulness of response or data provided	73	
		0.5
Conferences/Workshops	77	0.5
Clarity of the information presented	73	
Usefulness of the information presented	73	
Presenter's knowledge of subject matter	84 79	
Ability of the presenter to answer your questions	19	
Customer Satisfaction Index	57	
Overall satisfaction	63	
Compared to expectations	52	
Compared to ideal	54	
Likelihood to recommend NRI	75	4.1
Likelihood to recommend NRI	75	
Confidence in using the information provided by the NRI	73	3.6
Confidence in using the information provided by the NRI	73	
Number of Respondents	208	
italisor of troopoliuolito	200	

Attribute Table - Organization

	University/ College *	Federal Government Agency	State or Local Government [*]	Non Government Organization or Non-profit agency
Format/Access	71	66	69	63
Ease of requesting hard copy/electronic materials	65	62	73	74
Organization of hard copy/electronic material	76	68	71	69
Design and presentation of hard copy/electronic material	64	67	68	75
Ease of accessing information via website	62	65	68	61
Organization of website material	69	67	73	62
Design and presentation of website material	67	64	69	65
Data	73	61	67	68
Accuracy/Credibility of data	86	73	73	80
Thoroughness of the data	77	67	72	78
Meeting your informational needs	71	58	66	70
Being up-to-date	61	45	57	56
Amount of detail provided in information	74	62	69	63
Timeliness of the NRI products being available	62	51	60	54
Usefulness of the products and services	79	69	71	78
Customer Service - State^	70	86	86	90
Courteousness of staff	92	89	90	95
Timeliness in responding	73	87	85	84
Knowledge	92	85	87	90
Helpfulness of response or data provided	69	83	79	90
Customer Service - National	87	80	84	77 *
Courteousness of staff	89	88	87	80
Timeliness in responding	81	73	81	71
Knowledge	87	87	91	84
Helpfulness of response or data provided	88	71	78	71
Conferences/Workshops	81	76	80	84
Clarity of the information presented	80	72	74	80
Usefulness of the information presented	80	72	72	83
Presenter's knowledge of subject matter	84	84	88	88
Ability of the presenter to answer your questions	81	78	89	79
Customer Setisfaction Index	CC		C4	CO
Customer Satisfaction Index	66 74	55 61	61 67	60 65
Overall satisfaction				
Compared to expectations Compared to ideal	62 57	49 52	57 60	60 52
Likelihood to recommend NRI		73	76	
Likelihood to recommend NRI	81	73	7 6 76	80
Confidence in using the information provided by the NRI	81 81	73 72	76 72	80 75
Confidence in using the information provided by the NRI	81	72	72	75 75
	•			
Number of Respondents	20 *	139	23 *	18 *

^{*} Low sample size

Attribute Table - Position

	Scientist/ Analyst/ Researcher	Administrator/ Manager	Natural Resource Specialist
Format/Access	66	64	71
Ease of requesting hard copy/electronic materials	61	62	72
Organization of hard copy/electronic material	68	65	74
Design and presentation of hard copy/electronic material	67	66	72
Ease of accessing information via website	66	62	68
Organization of website material	67	66	71
Design and presentation of website material	67	65	63
Data	65	63	61
Accuracy/Credibility of data	77	73	73
Thoroughness of the data	68	71	69
Meeting your informational needs	61	61	59
Being up-to-date	52	48	41
Amount of detail provided in information	65	64	62
Timeliness of the NRI products being available	54	52	54
Usefulness of the products and services	75	69	68
Containing of the products and convices	10	00	
Customer Service - State^	85	81	91
Courteousness of staff	92	81	95
Timeliness in responding	86	82	91
Knowledge	84	81	92
Helpfulness of response or data provided	80	81	87
Customer Service - National	79	79	85
Courteousness of staff	87	84	92
Timeliness in responding	70	73	80
Knowledge	85	87	90
Helpfulness of response or data provided	73	70	77
Conferences/Workshops	77	74	81
Clarity of the information presented	73	71	76
Usefulness of the information presented	75	68	76
Presenter's knowledge of subject matter	83	83	90
Ability of the presenter to answer your questions	79	76	83
Customer Satisfaction Index	57	55	59
Overall satisfaction	64	62	64
Compared to expectations	53	50	53
Compared to ideal	53	52	58
Likelihood to recommend NRI	78	75	73
Likelihood to recommend NRI	78	75	73
Confidence in using the information provided by the NRI	75	71	73
Confidence in using the information provided by the NRI	75	71	73
Number of Respondents	81	56	49
Manuser of Meshonacius	01	30	77

Attribute Table – Have recent changes impacted services

	Recent changes impacted availability and use of services	Recent changes have not impacted availability and use of services	Don't know
Format/Access	64	67	65
Ease of requesting hard copy/electronic materials	60	67	61
Organization of hard copy/electronic material	66	67	72
Design and presentation of hard copy/electronic material	65	68	66
Ease of accessing information via website	64	66	57
Organization of website material	66	69	62
Design and presentation of website material	63	66	62
Data	57	64	65
Accuracy/Credibility of data	72	74	74
Thoroughness of the data	65	67	73
Meeting your informational needs	53	60	66
Being up-to-date	35	54	55
Amount of detail provided in information	58	63	64
Timeliness of the NRI products being available	44	60	57
Usefulness of the products and services	67	71	68
Customer Service - State^	86	84	73
		-	_
Courteousness of staff	87	90	92
Timeliness in responding	87	85	74
Knowledge Helpfulness of response or data provided	86 83	81 82	81 75
Helpfulliess of response of data provided	- 00	0Z	73
Customer Service - National	79	84	84
Courteousness of staff	87	88	94
Timeliness in responding	70	80	81
Knowledge	87	87	88
Helpfulness of response or data provided	71	79	73
Conferences/Workshops	77	76	77
Clarity of the information presented	71	71	78
Usefulness of the information presented	73	71	73
Presenter's knowledge of subject matter	87	81	87
Ability of the presenter to answer your questions	79	80	74
Customer Satisfaction Index	53	58	58
Overall satisfaction	59	66	62
Compared to expectations	48	53	55
Compared to ideal	50	56	52
Likelihood to recommend NRI	75	74	68
Likelihood to recommend NRI	75	74	68
Confidence in using the information provided by the NRI	72	74	70
Confidence in using the information provided by the NRI	72	74	70
Number of Bernardente	24	40	
Number of Respondents	81	49	20*

Attribute Table – Contacted NRI at State, National or Both

Ease of requesting hard copy/electronic materials Format/Access Ease of requesting hard copy/electronic material Organization of hard copy/electronic material Design and presentation of hard copy/electronic material Ease of accessing information via website Organization of website material 71 Design and presentation of website material 72 Accuracy/Credibility of data 75 Accuracy/Credibility of data 76 Accuracy/Credibility of data 77 Meeting your informational needs 77 Amount of detail provided in information 67 Timeliness of the NRI products being available 62 Usefulness of the products and services 63 Customer Service - State^ Courteousness of staff Timeliness in responding Knowledge Helpfulness of response or data provided 63 Customer Service - National Courteousness of staff Timeliness in responding Knowledge Helpfulness of response or data provided 64 Conferences/Workshops Clarity of the information presented 76 Presenter's knowledge of subject matter Ability of the presenter to answer your questions 81 Customer Satisfaction Index Overall satisfaction Index Compared to ideal Likelihood to recommend NRI Likelihood to recommend NRI	ate National	l Both
Ease of requesting hard copy/electronic materials Organization of hard copy/electronic material Design and presentation of hard copy/electronic material Ease of accessing information via website Gorganization of website material Organization of website material Tobesign and presentation Tobesign and presentation of website material Tobesign and presentation of the presenter o	2 67	62
Organization of hard copy/electronic material Design and presentation of hard copy/electronic material Ease of accessing information via website Organization of website material 71 Design and presentation of website material 71 Design and presentation of website material 71 Design and presentation of website material 71 Accuracy/Credibility of data 75 Accuracy/Credibility of data 76 Accuracy/Credibility of data 77 Meeting your informational needs 76 Being up-to-date 77 Amount of detail provided in information 77 Timeliness of the NRI products being available 62 Usefulness of the products and services 77 Customer Service - State^ 78 Courteousness of staff 79 Knowledge 79 Helpfulness of response or data provided 85 Customer Service - National Courteousness of staff 79 Courteousness of staff 79 Customer Service - National Courteousness of response or data provided 70 Customer Service - National Courteousness of staff 70 Curleousness of staff 71 Timeliness in responding 72 Courteousness of staff 73 Courteousness of staff 74 Courteousness of staff 75 Customer Service - National Courteousness of staff 76 Customer Service - National Courteousness of staff 77 Courteousness of staff 78 Customer Service - National Courteousness of staff 79 Customer Service - National Customer Service - National Customer Service - National Custom		58
Design and presentation of hard copy/electronic material Ease of accessing information via website Organization of website material Design and presentation of website material 71 Design and presentation of website material 72 Accuracy/Credibility of data 75 Accuracy/Credibility of data 76 Meeting your informational needs 86 Being up-to-date 77 Amount of detail provided in information 77 Timeliness of the NRI products being available 97 Usefulness of the products and services 77 Sustomer Service - State^ Courteousness of staff 78 Timeliness in responding 79 Knowledge 79 Helpfulness of response or data provided 85 Sustomer Service - National Courteousness of staff 79 Timeliness in responding 79 Knowledge 70 Helpfulness of response or data provided 71 Sustomer Service - National Courteousness of staff 71 Timeliness in responding 72 Knowledge 73 Helpfulness of response or data provided 74 Usefulness of response or data provided 75 Conferences/Workshops 76 Clarity of the information presented 77 Presenter's knowledge of subject matter 78 Ability of the presenter to answer your questions 79 Sustomer Satisfaction Index 79 Overall satisfaction 79 Likelihood to recommend NRI 79 Likelihood to recommend NRI 79 Likelihood to recommend NRI 79		61
Ease of accessing information via website Organization of website material Design and presentation of website material 71 Design and presentation of website material 71 Thoroughness of the data 76 Accuracy/Credibility of data 77 Thoroughness of the data 78 Meeting your informational needs 79 Amount of detail provided in information 79 Amount of detail provided in information 70 Timeliness of the NRI products being available 70 Usefulness of the products and services 70 Timeliness of the products and services 71 Timeliness in responding 72 Knowledge 73 Helpfulness of response or data provided 74 Usefulness of response or data provided 75 Usefulness of response or data provided 76 Usefulness of response or data provided 77 Usefulness of response or data provided 78 Clarity of the information presented 79 Usefulness of the information presented 70 Usefulness of the information presented 71 Usefulness of the information presented 72 Usefulness of the information presented 73 Usefulness of the information presented 74 Usefulness of the information presented 75 Presenter's knowledge of subject matter 76 Ability of the presenter to answer your questions 78 Sustomer Satisfaction Index 79 Overall satisfaction 79 Compared to expectations 79 Compared to expectations 79 Likelihood to recommend NRI 79 Likelihood to recommend NRI 79		59
Organization of website material Design and presentation of website material 71 Design and presentation of website material 71 Tata Accuracy/Credibility of data Accuracy/Credibility of data Thoroughness of the data Meeting your informational needs Being up-to-date Amount of detail provided in information Timeliness of the NRI products being available Usefulness of the products and services 77 Fustomer Service - State^ Courteousness of staff Timeliness in responding Knowledge Helpfulness of response or data provided Sustomer Service - National Courteousness of staff Timeliness in responding Knowledge Helpfulness of response or data provided Sustomer Service - National Courteousness of staff Timeliness in responding Knowledge Helpfulness of response or data provided Courteousness of staff Timeliness of the information presented Timeliness of the information presented 74 Usefulness of the information presented 75 Presenter's knowledge of subject matter Ability of the presenter to answer your questions 81 Sustomer Satisfaction Index Overall satisfaction Compared to expectations Compared to expectations Compared to ideal Ikelihood to recommend NRI Likelihood to recommend NRI Likelihood to recommend NRI		66
Accuracy/Credibility of data Thoroughness of the data Temporational needs Temporationa		66
Accuracy/Credibility of data Thoroughness of the data Thoroughness of the data Meeting your informational needs To Being up-to-date Amount of detail provided in information Timeliness of the NRI products being available Usefulness of the products and services To Usefulness of the products and services Ustomer Service - State^ Courteousness of staff Timeliness in responding Knowledge Helpfulness of response or data provided Ustomer Service - National Courteousness of staff Timeliness in responding Knowledge Helpfulness of response or data provided Courteousness of staff Timeliness in responding Knowledge Helpfulness of response or data provided Courteousness of staff Timeliness in responding Frowledge Helpfulness of response or data provided Courteousness of staff Timeliness in responding Frowledge Helpfulness of response or data provided Courteousness of staff Timeliness in responding Frowledge Helpfulness of response or data provided Courteousness of staff Timeliness in responding Frowledge Helpfulness of response or data provided Courteousness of staff To Usefulness of the information presented To Compared to expectations Compared to expectations Compared to expectations Compared to ideal Experimental MRI To Usefulness of the total		65
Accuracy/Credibility of data Thoroughness of the data Thoroughness of the data Meeting your informational needs Together Service - State^ Courteousness of staff Timeliness of response or data provided Timeliness of response or data provided Courteousness of staff Timeliness of response or data provided Courteousness of staff Timeliness in responding Timeliness of response or data provided Courteousness of staff Timeliness of response or data provided Courteousness of staff Timeliness in responding Timeliness of response or data provided Courteousness of staff Timeliness of response or data provided Courteousness of staff Timeliness in responding Timeliness of response or data provided Courteousness of staff Timeliness of response or data provided Courteousness of staff Timeliness in responding Timeliness of response or data provided Courteousness of staff Timeliness in responding Timeliness of response or data provided Courteousness of staff Timeliness in responding Timeliness in respondent in the respondent in the responding Timeliness in respondent in the respondent in the respondent in the	1 03	00
Thoroughness of the data Meeting your informational needs Being up-to-date Amount of detail provided in information Timeliness of the NRI products being available Usefulness of the products and services Total ustomer Service - State^ Courteousness of staff Timeliness in responding Knowledge Helpfulness of response or data provided State of the products and services Total ustomer Service - National Courteousness of staff Timeliness in responding Knowledge Helpfulness of response or data provided Timeliness in responding Knowledge Helpfulness of response or data provided Timeliness in responding Courteousness of staff Timeliness in responding Final in the information of the information presented Courteousness of the information presented Total Usefulness of the information presented Total	9 60	60
Thoroughness of the data Meeting your informational needs Being up-to-date Amount of detail provided in information Timeliness of the NRI products being available Usefulness of the products and services Total ustomer Service - State^ Courteousness of staff Timeliness in responding Knowledge Helpfulness of response or data provided State of the products and services Total ustomer Service - National Courteousness of staff Timeliness in responding Knowledge Helpfulness of response or data provided Timeliness in responding Knowledge Helpfulness of response or data provided Timeliness in responding Courteousness of staff Timeliness in responding From the information of the information of the information presented Total usefulness of the information	5 75	73
Meeting your informational needs Being up-to-date Seing up-to-date S70 Being up-to-date S71 Amount of detail provided in information S71 Timeliness of the NRI products being available Usefulness of the products and services S71 Wastomer Service - State^ Courteousness of staff Timeliness in responding Knowledge Helpfulness of response or data provided Wastomer Service - National Courteousness of staff Timeliness in responding Courteousness of staff Timeliness in responding Courteousness of staff Timeliness in responding Finally in the information presented Finally of the information presented Courteousness of the information presented T80 Clarity of the information presented T81 Presenter's knowledge of subject matter Ability of the presenter to answer your questions Wastomer Satisfaction Index Overall satisfaction Compared to expectations Compared to ideal Wastomer Overall satisfaction Compared to ideal Courteousness of the information presented Compared to ideal Compared to ideal Compared to ideal Compared to recommend NRI	6 66	68
Being up-to-date Amount of detail provided in information Timeliness of the NRI products being available Usefulness of the products and services 77 ustomer Service - State^ Courteousness of staff Timeliness in responding Knowledge Helpfulness of response or data provided ustomer Service - National Courteousness of staff Timeliness in responding Knowledge Helpfulness of response or data provided Courteousness of staff Timeliness in responding Courteousness of staff Timeliness in responding Finally and the information presented Courteousness of the information presented Tesenter's knowledge of subject matter Ability of the presenter to answer your questions ustomer Satisfaction Index Overall satisfaction Compared to expectations Compared to ideal Elelihood to recommend NRI Likelihood to recommend NRI		53
Amount of detail provided in information Timeliness of the NRI products being available Usefulness of the products and services 77 ustomer Service - State^ Courteousness of staff Timeliness in responding Knowledge Helpfulness of response or data provided ustomer Service - National Courteousness of staff Timeliness in responding Knowledge Helpfulness of response or data provided Courteousness of staff Timeliness in responding Knowledge Helpfulness of response or data provided Courteousness of staff Timeliness in responding Knowledge Helpfulness of response or data provided Onferences/Workshops Clarity of the information presented Typesenter's knowledge of subject matter Ability of the presenter to answer your questions 10 ustomer Satisfaction Index Overall satisfaction Compared to expectations Compared to ideal ikelihood to recommend NRI Likelihood to recommend NRI		44
Timeliness of the NRI products being available Usefulness of the products and services 77 ustomer Service - State^ Courteousness of staff Timeliness in responding Knowledge Helpfulness of response or data provided ustomer Service - National Courteousness of staff Timeliness in responding Knowledge Helpfulness of response or data provided Courteousness of staff Timeliness in responding Knowledge Helpfulness of response or data provided Clarity of the information presented Usefulness of the information presented 74 Usefulness of the information presented 75 Presenter's knowledge of subject matter Ability of the presenter to answer your questions 81 ustomer Satisfaction Index Overall satisfaction Compared to expectations Compared to ideal ikelihood to recommend NRI Likelihood to recommend NRI		60
Usefulness of the products and services 77 ustomer Service - State^ Courteousness of staff Timeliness in responding Knowledge Helpfulness of response or data provided 85 ustomer Service - National Courteousness of staff Timeliness in responding Knowledge Helpfulness or responding Findeliness in responding Courteousness of staff Timeliness in responding Clarity of the information presented Usefulness of the information presented 74 Usefulness of the information presented 75 Presenter's knowledge of subject matter Ability of the presenter to answer your questions 81 ustomer Satisfaction Index Overall satisfaction Compared to expectations Compared to ideal ikelihood to recommend NRI Likelihood to recommend NRI		50
ustomer Service - State^ Courteousness of staff Timeliness in responding Knowledge Helpfulness of response or data provided stomer Service - National Courteousness of staff Timeliness in responding Courteousness of staff Timeliness in responding Final Helpfulness of response or data provided Conferences/Workshops Clarity of the information presented Usefulness of the information presented Tyesenter's knowledge of subject matter Ability of the presenter to answer your questions ustomer Satisfaction Index Overall satisfaction Compared to expectations Compared to ideal ikelihood to recommend NRI Likelihood to recommend NRI		68
Courteousness of staff Timeliness in responding Knowledge Helpfulness of response or data provided Statomer Service - National Courteousness of staff Timeliness in responding Knowledge Helpfulness of response or data provided Knowledge Helpfulness of response or data provided Conferences/Workshops Clarity of the information presented Tydesfulness of the	. 00	- 00
Timeliness in responding Knowledge Helpfulness of response or data provided stomer Service - National Courteousness of staff Timeliness in responding Knowledge Helpfulness of response or data provided Onferences/Workshops Clarity of the information presented Usefulness of the information presented 75 Presenter's knowledge of subject matter Ability of the presenter to answer your questions stomer Satisfaction Index Overall satisfaction Compared to expectations Compared to ideal ikelihood to recommend NRI Likelihood to recommend NRI 55 Stomer Satisfaction Index Stomer Satisfa	8	83
Knowledge 90 Helpfulness of response or data provided 85 ustomer Service - National Courteousness of staff Timeliness in responding Knowledge Helpfulness of response or data provided onferences/Workshops 78 Clarity of the information presented 74 Usefulness of the information presented 75 Presenter's knowledge of subject matter 85 Ability of the presenter to answer your questions 81 ustomer Satisfaction Index 63 Overall satisfaction 68 Compared to expectations 60 Compared to ideal 60 ikelihood to recommend NRI 79 Likelihood to recommend NRI 79	9	91
Helpfulness of response or data provided stomer Service - National Courteousness of staff Timeliness in responding Knowledge Helpfulness of response or data provided onferences/Workshops Clarity of the information presented Usefulness of the information presented 74 Usefulness of the information presented 75 Presenter's knowledge of subject matter Ability of the presenter to answer your questions stomer Satisfaction Index Overall satisfaction Compared to expectations Compared to ideal ikelihood to recommend NRI Likelihood to recommend NRI	7	84
ustomer Service - National Courteousness of staff Timeliness in responding Knowledge Helpfulness of response or data provided onferences/Workshops 78 Clarity of the information presented 74 Usefulness of the information presented 75 Presenter's knowledge of subject matter 85 Ability of the presenter to answer your questions 81 ustomer Satisfaction Index 63 Overall satisfaction Index 63 Compared to expectations 66 Compared to ideal 60 ikelihood to recommend NRI 79 Likelihood to recommend NRI 79	0	82
Courteousness of staff Timeliness in responding Knowledge Helpfulness of response or data provided onferences/Workshops 78 Clarity of the information presented 74 Usefulness of the information presented 75 Presenter's knowledge of subject matter 85 Ability of the presenter to answer your questions 81 ustomer Satisfaction Index 63 Overall satisfaction 68 Compared to expectations 60 Compared to ideal 60 ikelihood to recommend NRI 79 Likelihood to recommend NRI 79	5	79
Courteousness of staff Timeliness in responding Knowledge Helpfulness of response or data provided Conferences/Workshops Clarity of the information presented Usefulness of the information presented 75 Presenter's knowledge of subject matter Ability of the presenter to answer your questions Customer Satisfaction Index Overall satisfaction Compared to expectations Compared to ideal ikelihood to recommend NRI Likelihood to recommend NRI 75 78 78 78 78 78 78 78 78 7	- 82	77
Timeliness in responding Knowledge Helpfulness of response or data provided Conferences/Workshops 78 Clarity of the information presented 74 Usefulness of the information presented 75 Presenter's knowledge of subject matter 85 Ability of the presenter to answer your questions 81 Customer Satisfaction Index 63 Overall satisfaction 68 Compared to expectations 60 Compared to ideal 60 Likelihood to recommend NRI 79 Likelihood to recommend NRI 79		83
Knowledge Helpfulness of response or data provided Fonferences/Workshops 78 Clarity of the information presented 74 Usefulness of the information presented 75 Presenter's knowledge of subject matter 85 Ability of the presenter to answer your questions 81 Fustomer Satisfaction Index 63 Compared to expectations 66 Compared to ideal 60 Compared to ideal 79 Likelihood to recommend NRI 79		
Helpfulness of response or data provided Conferences/Workshops Clarity of the information presented Usefulness of the information presented Presenter's knowledge of subject matter Ability of the presenter to answer your questions Customer Satisfaction Index Overall satisfaction Compared to expectations Compared to ideal ikelihood to recommend NRI Likelihood to recommend NRI 78 78 78 78 78 78 78 78 7	7.0	70
Conferences/Workshops Clarity of the information presented Usefulness of the information presented 75 Presenter's knowledge of subject matter Ability of the presenter to answer your questions 81 Sustomer Satisfaction Index Overall satisfaction Compared to expectations Compared to ideal ikelihood to recommend NRI Classification Compared to ideal Compared to ideal Compared to ideal Compared to ideal Compared to recommend NRI Compare		83
Clarity of the information presented 74 Usefulness of the information presented 75 Presenter's knowledge of subject matter 85 Ability of the presenter to answer your questions 81 Sustomer Satisfaction Index 63 Overall satisfaction 66 Compared to expectations 60 Compared to ideal 60 ikelihood to recommend NRI 79 Likelihood to recommend NRI 79	- 74	71
Usefulness of the information presented 75 Presenter's knowledge of subject matter 85 Ability of the presenter to answer your questions 81 Sustomer Satisfaction Index 63 Overall satisfaction 68 Compared to expectations 60 Compared to ideal 60 ikelihood to recommend NRI 79 Likelihood to recommend NRI 79	8 78	76
Usefulness of the information presented 75 Presenter's knowledge of subject matter 85 Ability of the presenter to answer your questions 81 Sustomer Satisfaction Index 63 Overall satisfaction 68 Compared to expectations 60 Compared to ideal 60 ikelihood to recommend NRI 79 Likelihood to recommend NRI 79	4 73	71
Presenter's knowledge of subject matter Ability of the presenter to answer your questions Sustomer Satisfaction Index Overall satisfaction Compared to expectations Compared to ideal ikelihood to recommend NRI Likelihood to recommend NRI 79	5 73	69
Ability of the presenter to answer your questions ustomer Satisfaction Index Overall satisfaction Compared to expectations Compared to ideal ikelihood to recommend NRI Likelihood to recommend NRI 79		84
Overall satisfaction 68 Compared to expectations 60 Compared to ideal 60 ikelihood to recommend NRI 79 Likelihood to recommend NRI 79		80
Overall satisfaction 68 Compared to expectations 60 Compared to ideal 60 ikelihood to recommend NRI 79 Likelihood to recommend NRI 79		- 50
Compared to expectations 60 Compared to ideal 60 ikelihood to recommend NRI 79 Likelihood to recommend NRI 79		52
Compared to ideal 60 ikelihood to recommend NRI 79 Likelihood to recommend NRI 79		60
kelihood to recommend NRI79Likelihood to recommend NRI79		48
Likelihood to recommend NRI 79		46
		72
		72
onfidence in using the information provided by the NRI 76		68
Confidence in using the information provided by the NRI 76	6 76	68
umber of Respondents 49	9 74	44

Final Report 37 2007

Attribute Table – Length of time using NRI data

	Less than 2 years*	More than 2 but less than 5 years*	More than 5 years but less than 10 years	10 or more years
Format/Access	70	65	62	68
Ease of requesting hard copy/electronic materials	65	69	64	64
Organization of hard copy/electronic material	75	89	67	68
Design and presentation of hard copy/electronic material	70	75	64	67
Ease of accessing information via website	60	56	53	69
Organization of website material	70	59	60	69
Design and presentation of website material	73	58	60	66
Data	73	61	63	63
Accuracy/Credibility of data	84	76	76	74
Thoroughness of the data	74	66	71	69
Meeting your informational needs	72	57	64	60
Being up-to-date	62	47	51	47
Amount of detail provided in information	78	63	61	63
Timeliness of the NRI products being available	67	54	54	52
Usefulness of the products and services	82	65	69	71
Customer Service - State^	89	82	80	87
Courteousness of staff	89	89	89	90
Timeliness in responding	. 91	81	79	88
Knowledge	* 87	81	85	87
Helpfulness of response or data provided	89	78	80	83
Customer Service - National	72	83	81	81
Courteousness of staff	78	91	87	89
Timeliness in responding	73	73	77	73
Knowledge	81	84	83	89
Helpfulness of response or data provided	52	83	78	73
Conferences/Workshops	75	74	78	77
Clarity of the information presented	76	71	76	72
Usefulness of the information presented	73	68	76 76	72
Presenter's knowledge of subject matter	78	83	83	85
Ability of the presenter to answer your questions	70	78	74	81
Thanky of the presenter to answer your questions	10	70	7-7	01
Customer Satisfaction Index	67	58	55	56
Overall satisfaction	75	65	62	63
Compared to expectations	65	53	50	52
Compared to ideal	63	55	52	53
Likelihood to recommend NRI	84	76	72	75
Likelihood to recommend NRI	84	76	73	75
Confidence in using the information provided by the NRI	84	70	71	73
Confidence in using the information provided by the NRI	84	70	71	73
Number of Respondents	16*	17 *	40	134

^{*} Low sample size

Attribute Table – Attended conferences, workshops, forums, etc.

	Attended conferences, workshops, forums, or other types of meetings	Did not attend conferences, workshops, forums, or other types of meetings	Significant Difference
Format/Access	69	62	✓
Ease of requesting hard copy/electronic materials	65	61	
Organization of hard copy/electronic material	70	68	
Design and presentation of hard copy/electronic material	69	60	✓
Ease of accessing information via website	68	60	
Organization of website material	71	62	✓
Design and presentation of website material	67	63	
Data	65	60	
Accuracy/Credibility of data	75	75	
Thoroughness of the data	69	70	
Meeting your informational needs	63	58	
Being up-to-date	51	44	
Amount of detail provided in information	65	60	
Timeliness of the NRI products being available	55	50	
Usefulness of the products and services	73	67	
Customer Service - State^	85	86	
Courteousness of staff	89	92	
Timeliness in responding	85	86	
Knowledge	86	85	
Helpfulness of response or data provided	85	77	
Trespended of data provided	00	11	
Customer Service - National	82	77	
Courteousness of staff	88	85	
Timeliness in responding	76	68	
Knowledge	88	81	
Helpfulness of response or data provided	74	70	
0 (0)			
Conferences/Workshops	77		
Clarity of the information presented Usefulness of the information presented	73		
,	73 84		
Presenter's knowledge of subject matter	79		
Ability of the presenter to answer your questions	79		
Customer Satisfaction Index	58	54	
Overall satisfaction	65	61	
Compared to expectations	53	51	
Compared to ideal	56	50	
Likelihood to recommend NRI	78	71	
Likelihood to recommend NRI	78	71	
Confidence in using the information provided by the NRI	75	71	
Confidence in using the information provided by the NRI	75	71	
Number of Borney dente	407	00	
Number of Respondents	137	69	

Final Report 39 2007

Attribute Table – Aware of recent program organizational changes

Ease of requesting hard copy/electronic materials 62 66		Aware of recent program organizational	Not aware of recent program organizational	Significant Difference
Ease of requesting hard copy/electronic materials Organization of hard copy/electronic material Organization of hard copy/electronic material Design and presentation of hard copy/electronic material Ease of accessing information via website Organization of website material Ease of accessing information via website Organization of website material Ease of accessing information via website Design and presentation of website material Ease of accessing information of the product of the data for 72 Accuracy/Credibility of data Thoroughness of the data Ease of accessing information of a for 73 Ease of accessing information and a for 73 Ease of accessing information and a for 73 Ease of accessing information and a for 73 Ease of accessing a for 73 Ease of accessing a for 84 Ease of accessing a for 85 Ease of 85	F	changes	changes	
Organization of hard copy/electronic material			-	
Design and presentation of hard copy/electronic material 66 67 Ease of accessing information via website 64 70 Organization of website material 66 72 Design and presentation of website material 64 72 Accuracy/Credibility of data 73 83 Thoroughness of the data 67 78 Meeting your informational needs 57 72 Meeting your information and the distance of the National needs 57 72 Amount of detail provided in information 60 72 ✓ Amount of detail provided in information 60 72 ✓ Usefulness of the NRI products being available 51 60 ✓ Usefulness of the products and services 68 77 ✓ Customer Service - State^ 84 90 ✓ Customer Service - State^ 84 90 ✓ Customer Service - National 85 88 8 Knowledge 84 93 ✓ Customer Service - National 81 78<				
Ease of accessing information via website Organization of website material Organization of website material 66 72 Design and presentation of website material 66 72 ✓ Accuracy/Credibility of data 73 83 √ Thoroughness of the data 67 78 ✓ Meeting your informational needs 57 72 ✓ Being up-to-date 44 61 ✓ Amount of detail provided in information 60 72 ✓ Immeliness of the NRI products being available Usefulness of the products and services 68 77 ✓ Customer Service - State^ 84 90 ✓ Customer Service - Statef 1 89 93 Timeliness in responding 1 85 88 Knowledge 1 84 93 ✓ Helpfulness of response or data provided 1 88 84 84 Customer Service - National 2 81 78 Customer Service - National 3 81 78 Customer Service - National 4 72 Knowledge 8 84 84 Customer Service of staff 8 87 81 Courteousness of staff 8 88 84 Customer Service of the products of the provided of the presenter of the presenter of answer your questions of the information presented of the presenter of answer your questions of the presenter of the presenter of answer your questions of the presenter of the presenter of answer your questions of the presenter of the presenter of answer your questions of the presenter of t				
Organization of website material 66 72 Design and presentation of website material 64 72 ✓ Data 60 71 ✓ ✓ Accuracy/Credibility of data 73 83 ✓ ✓ Thoroughness of the data 67 78 ✓ ✓ Meeting your information needs 57 72 ✓ ✓ Meeting your information needs 57 72 ✓ ✓ Meeting your information needs 57 72 ✓ ✓ ✓ Meeting your information needs 57 72 ✓ ✓ ✓ Meeting your information needs 57 72 ✓ ✓ ✓ Meeting your information needs 57 72 ✓ ✓ ✓ Meeting your information needs 57 72 ✓ ✓ ✓ Meeting your information needs 57 72 ✓ ✓ ✓ ✓ ✓ ✓ ✓ ✓ ✓ ✓ ✓ ✓ ✓ ✓ ✓ ✓ ✓ ✓ <td></td> <td></td> <td></td> <td></td>				
Design and presentation of website material 64 72 ✓ Data 60 71 ✓ Accuracy/Credibility of data 73 83 ✓ Thoroughness of the data 67 78 ✓ Meeting your informational needs 57 72 ✓ Being up-to-date 44 61 ✓ Amount of detail provided in information 60 72 ✓ Timeliness of the NRI products being available 51 60 ✓ Usefulness of the Products and services 68 77 ✓ Customer Service - State^* 84 90 ✓ Customer Service - Statef 89 93 Timeliness in responding 85 88 Knowledge 84 93 ✓ Helpfulness of response or data provided 82 84 93 Customer Service - National 81 78 81 Customer Service - National 81 78 81 Knowledge 84				
Data 60 71 ✓ Accuracy/Credibility of data 73 83 ✓ Thoroughness of the data 67 78 ✓ Meeting your informational needs 57 72 ✓ Being up-to-date 44 61 ✓ Amount of detail provided in information 60 72 ✓ Amount of detail provided in information 60 72 ✓ Amount of detail provided in information 60 72 ✓ Amount of detail provided in information 60 72 ✓ Amount of detail provided in information 60 √ ✓ Usefulness of the NRI products being available 51 60 ✓ Usefulness of the NRI products being available 51 60 ✓ Usefulness of the PNRI products and services 68 77 ✓ Customer Service - State* 84 90 ✓ Customer Service - State* 84 90 ✓ Customer Service - State* 84 93 ✓				
Accuracy/Credibility of data 73 83 ✓ Thoroughness of the data 67 78 ✓ Meeting your informational needs 57 72 ✓ Being up-to-date 44 61 ✓ Amount of detail provided in information 60 72 ✓ Timeliness of the NRI products being available 51 60 ✓ Usefulness of the products and services 68 77 ✓ Customer Service - State^ 84 90 ✓ Courteousness of staff 89 93 Timeliness in responding 85 88 Knowledge 84 93 ✓ Helpfulness of response or data provided 82 84 Courteousness of staff 88 88 84 Courteousness of staff 88 84 93 ✓ Customer Service - National 87 78 Courteousness of staff 88 84 93 ✓ Courteousness of staff 89 73 71 Customer Service - National 81 78 Courteousness of staff 88 84 84 Courteousness of staff 88 85 84 Courteousness of staff 88 86 84 Courteousness of staff 88 86 84 Courteousness of response or data provided 74 72 Knowledge 87 81 Helpfulness of response or data provided 79 71 Conferences/Workshops 76 79 Clarity of the information presented 72 76 Presenter's knowledge of subject matter 85 82 Ability of the presenter to answer your questions 79 80 Customer Satisfaction Index 0 Verall satisfaction 1 62 68 Compared to expectations 51 57 Compared to ideal Likelihood to recommend NRI Confidence in using the information provided by the NRI Confidence in using the information provided by the NRI	Design and presentation of website material	64	72	V
Accuracy/Credibility of data 73 83 ✓ Thoroughness of the data 67 78 ✓ Meeting your informational needs 57 72 ✓ Being up-to-date 44 61 ✓ Amount of detail provided in information 60 72 ✓ Timeliness of the NRI products being available 51 60 ✓ Usefulness of the products and services 68 77 ✓ Customer Service - State^ 84 90 ✓ Courteousness of staff 89 93 Timeliness in responding 85 88 Knowledge 84 93 ✓ Helpfulness of response or data provided 82 84 Courteousness of staff 88 88 84 Courteousness of staff 88 84 93 ✓ Customer Service - National 87 78 Courteousness of staff 88 84 93 ✓ Courteousness of staff 89 73 71 Customer Service - National 81 78 Courteousness of staff 88 84 84 Courteousness of staff 88 85 84 Courteousness of staff 88 86 84 Courteousness of staff 88 86 84 Courteousness of response or data provided 74 72 Knowledge 87 81 Helpfulness of response or data provided 79 71 Conferences/Workshops 76 79 Clarity of the information presented 72 76 Presenter's knowledge of subject matter 85 82 Ability of the presenter to answer your questions 79 80 Customer Satisfaction Index 0 Verall satisfaction 1 62 68 Compared to expectations 51 57 Compared to ideal Likelihood to recommend NRI Confidence in using the information provided by the NRI Confidence in using the information provided by the NRI	Data	60	71	✓
Thoroughness of the data				✓
Meeting your informational needs 57 72 ✓ Being up-to-date 44 61 ✓ Amount of detail provided in information 60 72 ✓ Timeliness of the NRI products being available 51 60 ✓ Usefulness of the products and services 68 77 ✓ Customer Service - State^ 84 90 ✓ Customer Service - State^ 84 90 ✓ Customer Service - State^ 85 88 8 Knowledge 84 93 ✓ Helpfulness of responding 81 78 8 Customer Service - National 81 78 78 Customer Service - National 81 78 8 Currecousness of staff 88 84 4 Timeliness in responding 74 72 76 Knowledge 87 81 88 84 Timeliness in responding 74 72 76 79 Clarity of the information				✓
Being up-to-date				✓
Amount of detail provided in information 60 72 ✓ Timeliness of the NRI products being available 51 60 ✓ Usefulness of the Products and services 68 77 ✓ Customer Service - State^ 84 90 ✓ Courteousness of staff 89 93 ✓ Timeliness in responding 85 88 ✓ Knowledge 84 93 ✓ Helpfulness of response or data provided 82 84 ✓ Customer Service - National 81 78 ✓	- ·		61	✓
Timeliness of the NRI products being available 51 60 ✓ Usefulness of the products and services 68 77 ✓ Customer Service - State^ 84 90 ✓ Courteousness of staff 89 93 Trimeliness in responding 85 88 Knowledge 84 93 ✓ Helpfulness of response or data provided 82 84 Customer Service - National 81 78 Courteousness of staff 88 84 Timeliness in responding 74 72 Knowledge 87 81 Helpfulness of response or data provided 73 71 Conferences/Workshops 76 79 Clarity of the information presented 72 76 Usefulness of the information presented 72 76 Usefulness of the information presented 72 76 Presenter's knowledge of subject matter 85 82 Ability of the presenter to answer your questions 79 80 Customer Satisfaction Index<		60		✓
Usefulness of the products and services Customer Service - State^ Courteousness of staff Service - Statef		51	60	✓
Courteousness of staff 89 93 Timeliness in responding 85 88 Knowledge 84 93 ✓ Helpfulness of response or data provided 82 84 Customer Service - National 81 78 Courteousness of staff 88 84 Timeliness in responding 74 72 Knowledge 87 81 Helpfulness of response or data provided 73 71 Conferences/Workshops 76 79 Clarity of the information presented 72 76 Usefulness of the information presented 72 76 Presenter's knowledge of subject matter 85 82 Ability of the presenter to answer your questions 79 80 Customer Satisfaction Index 55 61 Overall satisfaction 62 68 Compared to expectations 51 57 Compared to ideal 52 58 Likelihood to recommend NRI 74 78 Likelihood to recommend		68	77	✓
Courteousness of staff 89 93 Timeliness in responding 85 88 Knowledge 84 93 ✓ Helpfulness of response or data provided 82 84 Customer Service - National 81 78 Courteousness of staff 88 84 Timeliness in responding 74 72 Knowledge 87 81 Helpfulness of response or data provided 73 71 Conferences/Workshops 76 79 Clarity of the information presented 72 76 Usefulness of the information presented 72 76 Presenter's knowledge of subject matter 85 82 Ability of the presenter to answer your questions 79 80 Customer Satisfaction Index 55 61 Overall satisfaction 62 68 Compared to expectations 51 57 Compared to ideal 52 58 Likelihood to recommend NRI 74 78 Likelihood to recommend				
Timeliness in responding 85 88 Knowledge 84 93 ✓ Helpfulness of response or data provided 82 84 Customer Service - National 81 78 Courteousness of staff 88 84 Timeliness in responding 74 72 Knowledge 87 81 Helpfulness of response or data provided 73 71 Conferences/Workshops 76 79 Clarity of the information presented 72 76 Usefulness of the information presented 72 76 Presenter's knowledge of subject matter 85 82 Ability of the presenter to answer your questions 79 80 Customer Satisfaction Index 55 61 Overall satisfaction 62 68 Compared to expectations 51 57 Compared to ideal 52 58 Likelihood to recommend NRI 74 78 Likelihood to recommend NRI 74 78 Confidence in using the information provided by the NRI 72 78 <td></td> <td></td> <td></td> <td>✓</td>				✓
Knowledge 84 93 ✓ Helpfulness of response or data provided 82 84 Customer Service - National 81 78 Courteousness of staff 88 84 Timeliness in responding 74 72 Knowledge 87 81 Helpfulness of response or data provided 73 71 Conferences/Workshops 76 79 Clarity of the information presented 72 76 Usefulness of the information presented 72 76 Presenter's knowledge of subject matter 85 82 Ability of the presenter to answer your questions 79 80 Customer Satisfaction Index 55 61 Overall satisfaction 62 68 Compared to expectations 51 57 Compared to ideal 52 58 Likelihood to recommend NRI 74 78 Likelihood to recommend NRI 74 78 Confidence in using the information provided by the NRI 72 78				
Helpfulness of response or data provided 82				
Customer Service - National 81 78 Courteousness of staff 88 84 Timeliness in responding 74 72 Knowledge 87 81 Helpfulness of response or data provided 73 71 Conferences/Workshops 76 79 Clarity of the information presented 72 76 Usefulness of the information presented 72 76 Presenter's knowledge of subject matter 85 82 Ability of the presenter to answer your questions 79 80 Customer Satisfaction Index 55 61 Overall satisfaction 62 68 Compared to expectations 51 57 Compared to ideal 52 58 Likelihood to recommend NRI 74 78 Likelihood to recommend NRI 74 78 Confidence in using the information provided by the NRI 72 78	ž .			✓
Courteousness of staff 88 84 Timeliness in responding 74 72 Knowledge 87 81 Helpfulness of response or data provided 73 71 Conferences/Workshops 76 79 Clarity of the information presented 72 76 Usefulness of the information presented 72 76 Presenter's knowledge of subject matter 85 82 Ability of the presenter to answer your questions 79 80 Customer Satisfaction Index 55 61 Overall satisfaction 62 68 Compared to expectations 51 57 Compared to ideal 52 58 Likelihood to recommend NRI 74 78 Likelihood to recommend NRI 74 78 Confidence in using the information provided by the NRI 72 78 Confidence in using the information provided by the NRI 72 78	Helpfulness of response or data provided	82	84	
Courteousness of staff 88 84 Timeliness in responding 74 72 Knowledge 87 81 Helpfulness of response or data provided 73 71 Conferences/Workshops 76 79 Clarity of the information presented 72 76 Usefulness of the information presented 72 76 Presenter's knowledge of subject matter 85 82 Ability of the presenter to answer your questions 79 80 Customer Satisfaction Index 55 61 Overall satisfaction 62 68 Compared to expectations 51 57 Compared to ideal 52 58 Likelihood to recommend NRI 74 78 Likelihood to recommend NRI 74 78 Confidence in using the information provided by the NRI 72 78 Confidence in using the information provided by the NRI 72 78	Customer Service - National	81	78	
Timeliness in responding 74 72 Knowledge 87 81 Helpfulness of response or data provided 73 71 Conferences/Workshops 76 79 Clarity of the information presented 72 76 Usefulness of the information presented 72 76 Presenter's knowledge of subject matter 85 82 Ability of the presenter to answer your questions 79 80 Customer Satisfaction Index 55 61 Overall satisfaction 62 68 Compared to expectations 51 57 Compared to ideal 52 58 Likelihood to recommend NRI 74 78 Likelihood to recommend NRI 74 78 Confidence in using the information provided by the NRI 72 78 Confidence in using the information provided by the NRI 72 78				
Knowledge 87 81 Helpfulness of response or data provided 73 71 Conferences/Workshops 76 79 Clarity of the information presented 72 76 Usefulness of the information presented 72 76 Presenter's knowledge of subject matter 85 82 Ability of the presenter to answer your questions 79 80 Customer Satisfaction Index 55 61 Overall satisfaction 62 68 Compared to expectations 51 57 Compared to ideal 52 58 Likelihood to recommend NRI 74 78 Likelihood to recommend NRI 74 78 Confidence in using the information provided by the NRI 72 78 Confidence in using the information provided by the NRI 72 78				
Helpfulness of response or data provided 73 71 Conferences/Workshops Clarity of the information presented 72 76 Usefulness of the information presented 72 76 Presenter's knowledge of subject matter 85 82 Ability of the presenter to answer your questions 79 80 Customer Satisfaction Index 55 61 Overall satisfaction 62 68 Compared to expectations 51 57 Compared to ideal 52 58 Likelihood to recommend NRI Likelihood to recommend NRI 74 78 Likelihood to recommend NRI 75 78 Confidence in using the information provided by the NRI 76 77 77 78 Confidence in using the information provided by the NRI				
Conferences/Workshops7679Clarity of the information presented7276Usefulness of the information presented7276Presenter's knowledge of subject matter8582Ability of the presenter to answer your questions7980Customer Satisfaction Index5561Overall satisfaction6268Compared to expectations5157Compared to ideal5258Likelihood to recommend NRI7478Likelihood to recommend NRI7478Confidence in using the information provided by the NRI7278Confidence in using the information provided by the NRI7278	U			
Clarity of the information presented Usefulness of the information presented Presenter's knowledge of subject matter Ability of the presenter to answer your questions Customer Satisfaction Index Overall satisfaction Compared to expectations Compared to ideal Likelihood to recommend NRI Likelihood to recommend NRI Confidence in using the information provided by the NRI Confidence in using the information provided by the NRI 72 75 76 76 78 85 82 82 87 80 80 80 80 80 80 80 80 80		'		
Usefulness of the information presented 72 76 Presenter's knowledge of subject matter 85 82 Ability of the presenter to answer your questions 79 80 Customer Satisfaction Index 55 61 Overall satisfaction 62 68 Compared to expectations 51 57 Compared to ideal 52 58 Likelihood to recommend NRI 74 78 Likelihood to recommend NRI 74 78 Confidence in using the information provided by the NRI 72 78 Confidence in using the information provided by the NRI 72 78	Conferences/Workshops			
Presenter's knowledge of subject matter Ability of the presenter to answer your questions 79 80 Customer Satisfaction Index Overall satisfaction 62 68 Compared to expectations 51 57 Compared to ideal 52 58 Likelihood to recommend NRI Likelihood to recommend NRI Confidence in using the information provided by the NRI 72 78 Confidence in using the information provided by the NRI 72 78				
Ability of the presenter to answer your questions 79 80 Customer Satisfaction Index 55 61 Overall satisfaction 62 68 Compared to expectations 51 57 Compared to ideal 52 58 Likelihood to recommend NRI 74 Likelihood to recommend NRI 75 Confidence in using the information provided by the NRI 72 78 Confidence in using the information provided by the NRI 72 78				
Customer Satisfaction Index Overall satisfaction Compared to expectations Compared to ideal Compared to ideal Likelihood to recommend NRI Likelihood to recommend NRI Confidence in using the information provided by the NRI Confidence in using the information provided by the NRI Confidence in using the information provided by the NRI 72 78				
Overall satisfaction 62 68 Compared to expectations 51 57 Compared to ideal 52 58 Likelihood to recommend NRI 74 78 Likelihood to recommend NRI 74 78 Confidence in using the information provided by the NRI 72 78 Confidence in using the information provided by the NRI 72 78	Ability of the presenter to answer your questions	79	80	
Overall satisfaction 62 68 Compared to expectations 51 57 Compared to ideal 52 58 Likelihood to recommend NRI 74 78 Likelihood to recommend NRI 74 78 Confidence in using the information provided by the NRI 72 78 Confidence in using the information provided by the NRI 72 78	Customer Satisfaction Index	55	61	
Compared to expectations Compared to ideal Likelihood to recommend NRI Likelihood to recommend NRI Tonfidence in using the information provided by the NRI Confidence in using the information provided by the NRI Tonfidence in using the information provided by the NRI Tonfidence in using the information provided by the NRI Tonfidence in using the information provided by the NRI				
Compared to ideal 52 58 Likelihood to recommend NRI 74 78 Likelihood to recommend NRI 74 78 Confidence in using the information provided by the NRI 72 78 Confidence in using the information provided by the NRI 72 78				
Likelihood to recommend NRI Likelihood to recommend NRI Confidence in using the information provided by the NRI Confidence in using the information provided by the NRI 74 78 78 78 78 78				
Likelihood to recommend NRI Confidence in using the information provided by the NRI Confidence in using the information provided by the NRI 72 78 78 78				
Confidence in using the information provided by the NRI 72 78 Confidence in using the information provided by the NRI 72 78				
Confidence in using the information provided by the NRI 72 78				
	•			
Number of Respondents 150 55	22	, , , ,		
	Number of Respondents	150	55	

Attribute Table – Directly contacted NRI staff

	Directly contacted NRI staff	Did not directly contact NRI staff	Significant Difference
Format/Access	67	63	
Ease of requesting hard copy/electronic materials	63	63	
Organization of hard copy/electronic material	70	65	
Design and presentation of hard copy/electronic material	67	67	
Ease of accessing information via website	65	63	
Organization of website material	68	65	
Design and presentation of website material	66	62	
Data	63	65	
Accuracy/Credibility of data	75	79	
Thoroughness of the data	70	68	
Meeting your informational needs	60	64	
Being up-to-date	47	56	
Amount of detail provided in information	63	65	
Timeliness of the NRI products being available	53	55	
Usefulness of the products and services	71	70	
Customer Service - State^	85		
Courteousness of staff	90		
Timeliness in responding	86		
Knowledge	86		
Helpfulness of response or data provided	83		
ricipiumess of response of data provided	00		
Customer Service - National	80		
Courteousness of staff	87		
Timeliness in responding	73		
Knowledge	86		
Helpfulness of response or data provided	73		
Conferences/Workshops	77	74	
Clarity of the information presented	73	73	
Usefulness of the information presented	73	73	
Presenter's knowledge of subject matter	86	74	✓
Ability of the presenter to answer your questions	80	73	
Customer Satisfaction Index	57	57	
Overall satisfaction	63	64	
Compared to expectations	53	51	
Compared to ideal	53	54	
Likelihood to recommend NRI	76	71	
Likelihood to recommend NRI	76	71	
Confidence in using the information provided by the NRI	74	72	
Confidence in using the information provided by the NRI	74	72	
Number of Respondents	169	39	

Final Report 41 2007

Attribute Table – Enough local information available

Ease of requesting hard copy/electronic materials Organization of hard copy/electronic material Design and presentation of hard copy/electronic material Ease of accessing information via website Organization of website material Design and presentation of website material Design and presentation of website material Design and presentation of website material Design and presentation of website material Data Accuracy/Credibility of data Thoroughness of the data Meeting your informational needs Being up-to-date Amount of detail provided in information Timeliness of the NRI products being available Usefulness of the products and services Customer Service - State^ Courteousness of staff Timeliness in responding Knowledge Helpfulness of response or data provided Customer Service - National Courteousness of staff	74 69 75 75 71 75 75 75 75 76 77 76	61 59 64 60 62 64 60 57 72	✓ ✓ ✓ ✓ ✓
Organization of hard copy/electronic material Design and presentation of hard copy/electronic material Ease of accessing information via website Organization of website material Design and presentation of website material Design and presentation of website material Data Accuracy/Credibility of data Thoroughness of the data Meeting your informational needs Being up-to-date Amount of detail provided in information Timeliness of the NRI products being available Usefulness of the products and services Customer Service - State^ Courteousness of staff Timeliness in responding Knowledge Helpfulness of response or data provided	75 75 71 75 75 75 73 80 76	64 60 62 64 60 57 72	\frac{}{}
Design and presentation of hard copy/electronic material Ease of accessing information via website Organization of website material Design and presentation of website material Design and presentation of website material Data Accuracy/Credibility of data Thoroughness of the data Meeting your informational needs Being up-to-date Amount of detail provided in information Timeliness of the NRI products being available Usefulness of the products and services Customer Service - State^ Courteousness of staff Timeliness in responding Knowledge Helpfulness of response or data provided Customer Service - National	75 71 75 75 75 73 80 76	60 62 64 60 57 72	<i>' ' ' ' '</i>
Ease of accessing information via website Organization of website material Design and presentation of website material Design and presentation of website material Data Accuracy/Credibility of data Thoroughness of the data Meeting your informational needs Being up-to-date Amount of detail provided in information Timeliness of the NRI products being available Usefulness of the products and services Customer Service - State^ Courteousness of staff Timeliness in responding Knowledge Helpfulness of response or data provided Customer Service - National	71 75 75 75 73 80 76	62 64 60 57 72	✓ ✓ ✓
Organization of website material Design and presentation of website material Data Accuracy/Credibility of data Thoroughness of the data Meeting your informational needs Being up-to-date Amount of detail provided in information Timeliness of the NRI products being available Usefulness of the products and services Customer Service - State^ Courteousness of staff Timeliness in responding Knowledge Helpfulness of response or data provided Customer Service - National	75 75 73 80 76	64 60 57 72	√ √
Data Accuracy/Credibility of data Thoroughness of the data Meeting your informational needs Being up-to-date Amount of detail provided in information Timeliness of the NRI products being available Usefulness of the products and services Customer Service - State^ Courteousness of staff Timeliness in responding Knowledge Helpfulness of response or data provided Customer Service - National	75 73 80 76	60 57 72	✓ ✓
Data Accuracy/Credibility of data Thoroughness of the data Meeting your informational needs Being up-to-date Amount of detail provided in information Timeliness of the NRI products being available Usefulness of the products and services Customer Service - State^ Courteousness of staff Timeliness in responding Knowledge Helpfulness of response or data provided Customer Service - National	73 80 76	57 72	✓
Accuracy/Credibility of data Thoroughness of the data Meeting your informational needs Being up-to-date Amount of detail provided in information Timeliness of the NRI products being available Usefulness of the products and services Customer Service - State^ Courteousness of staff Timeliness in responding Knowledge Helpfulness of response or data provided Customer Service - National	80 76	72	
Thoroughness of the data Meeting your informational needs Being up-to-date Amount of detail provided in information Timeliness of the NRI products being available Usefulness of the products and services Customer Service - State^ Courteousness of staff Timeliness in responding Knowledge Helpfulness of response or data provided Customer Service - National	80 76	72	
Thoroughness of the data Meeting your informational needs Being up-to-date Amount of detail provided in information Timeliness of the NRI products being available Usefulness of the products and services Customer Service - State^ Courteousness of staff Timeliness in responding Knowledge Helpfulness of response or data provided Customer Service - National	76		✓
Meeting your informational needs Being up-to-date Amount of detail provided in information Timeliness of the NRI products being available Usefulness of the products and services Customer Service - State^ Courteousness of staff Timeliness in responding Knowledge Helpfulness of response or data provided Customer Service - National		65	✓
Being up-to-date Amount of detail provided in information Timeliness of the NRI products being available Usefulness of the products and services Customer Service - State^ Courteousness of staff Timeliness in responding Knowledge Helpfulness of response or data provided Customer Service - National	73	54	✓
Amount of detail provided in information Timeliness of the NRI products being available Usefulness of the products and services Customer Service - State^ Courteousness of staff Timeliness in responding Knowledge Helpfulness of response or data provided Customer Service - National	60	41	✓
Timeliness of the NRI products being available Usefulness of the products and services Customer Service - State^ Courteousness of staff Timeliness in responding Knowledge Helpfulness of response or data provided Customer Service - National	75	55	✓
Usefulness of the products and services Customer Service - State^ Courteousness of staff Timeliness in responding Knowledge Helpfulness of response or data provided Customer Service - National	67	45	✓
Courteousness of staff Timeliness in responding Knowledge Helpfulness of response or data provided Customer Service - National	80	65	✓
Courteousness of staff Timeliness in responding Knowledge Helpfulness of response or data provided Customer Service - National	90	82	✓
Timeliness in responding Knowledge Helpfulness of response or data provided Customer Service - National	91	89	•
Knowledge Helpfulness of response or data provided Customer Service - National	90	83	✓
Helpfulness of response or data provided Customer Service - National	90	83	√
Customer Service - National	89	77	√
	69	11	•
Courteousness of staff	86	77	✓
	89	86	
Timeliness in responding	81	70	✓
Knowledge	90	85	
Helpfulness of response or data provided	84	66	✓
Conferences/Workshops	80	75	✓
Clarity of the information presented	78	71	✓
Usefulness of the information presented	77	70	✓
Presenter's knowledge of subject matter	85	84	
Ability of the presenter to answer your questions	83	76	✓
Customer Satisfaction Index	67	50	✓
Overall satisfaction	74	57	· ✓
Compared to expectations	64	45	· ✓
Compared to ideal	62	49	· ✓
Likelihood to recommend NRI	84	69	· ✓
Likelihood to recommend NRI	84	69	<i>√</i>
Confidence in using the information provided by the NRI	79	69	√
Confidence in using the information provided by the NRI	79	69	✓
Number of Respondents	74	123	

Final Report 42 2007

Attribute Table – How access information

	Request hard copies or electronic products through email	Through the NRI website	Significant Difference
Format/Access	66	66	
Ease of requesting hard copy/electronic materials	63	63	
Organization of hard copy/electronic material	69	69	
Design and presentation of hard copy/electronic material	67	66	
Ease of accessing information via website	63	65	
Organization of website material	67	67	
Design and presentation of website material	66	65	
Data	65	62	
Accuracy/Credibility of data	75	76	
Thoroughness of the data	70	69	
Meeting your informational needs	64	59	
Being up-to-date	50	48	
Amount of detail provided in information	64	63	
Timeliness of the NRI products being available	57	51	
Usefulness of the products and services	74	69	
Customer Service - State^	86	85	
Courteousness of staff	89	91	
Timeliness in responding	85	85	
Knowledge	88	86	
Helpfulness of response or data provided	85	82	
Customer Service - National	80	80	
Courteousness of staff	88	87	
Timeliness in responding	73	73	
Knowledge	84	87	
Helpfulness of response or data provided	72	71	
Conferences/Workshops	77	77	
Clarity of the information presented	74	73	
Usefulness of the information presented	73	72	
Presenter's knowledge of subject matter	84	85	
Ability of the presenter to answer your questions	78	80	
Customer Satisfaction Index	E-7	56	
	57		
Overall satisfaction	64	62	
Compared to expectations	51	52	
Compared to ideal	53	54	
Likelihood to recommend NRI	76	75	
Likelihood to recommend NRI	76	75 - 4	
Confidence in using the information provided by the NRI	73	74	
Confidence in using the information provided by the NRI	73	74	
Number of Respondents	115	144	

Final Report 43 2007

Attribute Table – Federal Agency and Natural Resource Specialist

	Score
Format/Access	71
Ease of requesting hard copy/electronic materials	70*
Organization of hard copy/electronic material	71*
Design and presentation of hard copy/electronic material	71*
Ease of accessing information via website	71*
Organization of website material	72*
Design and presentation of website material	62*
Data	60
Accuracy/Credibility of data	74
Thoroughness of the data	67
Meeting your informational needs	58
Being up-to-date	39
Amount of detail provided in information	61
Timeliness of the NRI products being available	55
Usefulness of the products and services	68
Customer Service - State^	90*
Courteousness of staff	94*
Timeliness in responding	89*
Knowledge	91*
Helpfulness of response or data provided	87*
Customer Service - National	84*
Courteousness of staff	91*
Timeliness in responding	79*
Knowledge	89*
Helpfulness of response or data provided	75*
Conferences/Workshops	80*
Clarity of the information presented	76*
Usefulness of the information presented	76*
Presenter's knowledge of subject matter	89*
Ability of the presenter to answer your questions	82*
rising or the processor to another your quotient	<u> </u>
Customer Satisfaction Index	59
Overall satisfaction	64
Compared to expectations	53
Compared to ideal	59
Likelihood to recommend NRI	74
Likelihood to recommend NRI	74
Confidence in using the information provided by the NRI	74
Confidence in using the information provided by the NRI	74
Number of Respondents	36
tumber of Nespondents	30

^{*} Low Sample

USDA NRCS National Resources Inventory	Customer Satisfaction Study
A DDENININ D. MEDDA	THE COMPARISON
APPENDIX D: VERBA	TIM COMMENTS

Final Report 45 2007

Q27. How have the recent changes to the delivery of NRI products and services affected vou?

Availability of data (20 comments)

Data not available any more.

Decreased availability. Reorganization of program has decreased efficiency and less local availability. Give us back our data.

Delayed availability of more current data.

Delayed the availability of current info.

I can't figure out how to get information. It's a great resource but not being made available.

I think it destroyed it. I don't get anything.

Less information available and it takes longer to get it.

Less timely and less information.

Local access is the big thing.

Lot of confusion of what is available or when it will be available. Data availability after 1997 at scales of the national level. Helpful on there website would be more in formation on data.

Negatively. Local area estimates are not available.

No state level estimates available.

The data from the latest inventory is not available.

The data we use daily is not available. Has had drastic effect. The last data provided was 1997 at a state level on land conversion and is needed in at least five year intervals.

There really has been no data available at state level is current. Last data current was 1997 so you haven't (been) able to deliver the products at the state level to your customers and have lost a lot of customers who relied on NRI data.

There's no state level info given to me.

They made it impossible to do trend analysis. There is no local information for almost ten years.

We only have 97 data available. The outsourcing of NRI has reduced the availability and the quality of the data. The current process of collecting new data is inefficient. We need more data collection points to make the data usable at a county level. That's all.

We're not getting the level of data like we have in the past.

What little data has been offered has been out of date by time made available.

Cycle is different/Data Consistency (3 comments)

The delivery cycles is not consistent with the previous.

They took away the timeline when they went from five year snapshot to annual. Used to be five year cycle.

We don't have consistent data. We have missed years putting out erosion reports.

Data not up-to-date/Delayed (27 comments)

Affected currency of data. Data is not as current now. It is understandable due to the organizational changes. Hopefully they will soon be back on track. I think there's too much reliance on techniques and not enough field visit. Data not county reliable and should have resources to do that. I would also suggest that dedicated staff work on NRI and hire position to work with NRI. Some useful data has been eliminated. More input from the conservation field office staff.

Data is dated and not up-to-date. I have not been able to get updated data. I have had a change and updated data not available.

Data less current, not collecting data yet and it has been four years and has definitely interrupted process. I would like to see them go back to posting to MLRA or small watershed.

Delayed the accuracy of data.

I am not able to update the 1997 data. The forest land area, like I use to be able to do. The timeliness is not very useful anymore.

I think it has delayed it and the detail of the data.

I think it has slowed down and stopped collection and reduce accuracy.

Information has been delayed.

It has slowed down data collection. So basically the data is 10 years old at the state level.

Its slowed or postponed the data collection.

Keep getting requests from other agencies and the most I can provide is 1997.

Negatively and delayed.

Since I'm responsible, it has taken longer to get information to public. Due to funding, it is not immediately available.

Slow down process immensely and less local expertise available. I doubt it is going to be more efficient or accurate.

Slow time line. Its slow to get, just data is too old. That's all.

The biggest problem with NRI data is that it so old at the state.

The data is not being here fast enough. Without the data, it's not very good. Nothing more.

The info is not up-to-date. Its not as good as 5 years ago. Nothing.

The reorg has not helped provide timely information. The data on the web are too old to be of much use any more.

The service is now less timely.

The survey has not released any information since 1997.

The time of getting the data.

They haven't collected any data since 2003.

They're not as kindly. Products are not up-to-date.

They're not timely.

Things are going a little slow right now but hopefully once they get up and running things will be better.

We are still using 1999. We should be looking at 2002 data and we are not. They should bring ue up-to-date.

Improved/Positive Comment (15 comments)

Better accessibility.

I have not accessed that info since the reorganization. I know others who have and they feel the info is good.

I think it has just made things better. Nothing else.

I think the data is good.

It has probably made it a little easier to get the data.

It hasn't been negative. It has been very positive. I am good response from them.

It will be good.

Management of the data that I use has been expedited. Development of the data has been enhanced.

The info is now more reliable.

The information is now available quicker.

The information will be more useful.

They make the data and delivery more timely. They're doing surveys every year.

Time is good. The data will be more timely but it's delay of data.

Timeliness when it goes to the changes, it will be better.

Well it's made it a little more timely and is easier to access. They are still in the process of the whole organization getting fully staffed. We are looking forward to when they do.

Other (16 comments)

Harder to get in contact with people. You need to get questions answered. (it) would be nice to get (the) right person. Lines of communication needs some improvement to get right person to answer questions.

I have no control over the how the data is put up.

I think they are very light coming out and there not set up to get it out fast.

It has taken out the extra piece. The local people had prior knowledge.

Negatively (3)

Nothing in the last year. It was 2003 when I got that.

On the job, work-related change.

The way it is packaged and delivered.

They have not affected me.

We're helping NRCS look for other sources of information.

Yes (3)

Yes, they have

Q38. How could the USDA NRCS National Resources Inventory better serve the needs of its customers?

Accuracy (3 comments)

By putting data collectors in the field to verify data.

Greater accuracy.

It is totally dependent on the date entry. If someone doesn't enter the right data, for instance we're trying to enter the crop information data and if someone doesn't enter the correct data information then we are not going to get the right information.

Better access (8 comments)

Being able to access information more easily for persons that are not computer savvy.

By performing the inventory in less than five year intervals and making it more available in terms of the public ability to query and manipulate data for specific uses. For the individual usage. Probably to publicize the data to a more diverse and wider audience of recipients.

By providing better access locally to the data. Program needs to support the local NRI coordinators.

It could provide more data on website as an entire database.

Make the data available. Be specific about the actual data and not the summaries.

Making data more easily available. Providing faster delivery of segments to be analyzed each year.

Publish information, advertisement its availability. Utilize data richness of NRI.

Raw data needs to be more available.

Communication (5 comments)

Especially during the current period of changes, communicate more about what data is available and what data is being planned and when. Make more analysis products available. Explain how to interrupt and use the data.

Find out what the customer wants.

I guess more publication of the uses on information. At least more publication of type of information available.

I would say complete the reorganization, communicate better with local staff, and collect data in a timely manner, analyze in timely and provide product to the customers in a timely manner and also provide the tools needed to collect the data at the local level.

They could do a better job of sitting down with the users and determining what questions need to be answered and policy issues at the state level need to be addressed.

Format (2 comments)

Availability and making information in a more usual format. Final data more readily accessible. The lands that are surveyed are not uniformed, so you don't get a real outlook of land.

Bottom line it needs to get data out in a much consistence routine matter. We rely on the increments that we use. It is not getting out that way. I have lost a lot in the last change over. It is one of the finest tools of policy makers. A great tool keep up-to-date and not push it to back burner.

Larger samples (7 comments)

Greater number of samples so you can draw conclusions of land cover and land use change within smaller areas.

Have more datapoints so you have more consistent data. No.

Higher frequency of data collection and greater density of sampling so it can be used in local scale projections.

In a perfect world, the data could be connected in a little more detail. We need a little more detail at the local area. More sampling points.

More data points.

More primary sample points. More frequent sampling.

More sample points. More local analysis.

More current data/Timeliness (64 comments)

Be more timely, that's it.

Be more up-to-date and inclusive. We need soils info for all ecological sites in the state.

Being more timely with more recent data with a national database. Including more data elements, expand vision of what is included in database.

By providing information earlier.

By providing more recently updated data.

Get current with the data being provided.

Getting data out in a timely fashion. To have some of the data collection manuals easier available.

Give us timely data. The data that we use is over five years old.

Have more up-to-date data.

Have state updates faster. Give for state level studies faster. Maintain fully relation base. For state level, nothing else.

I guess timing of getting the data out. There is a couple of years lapse. It has to do with reports and amount of data collected.

I think it just needs to be more timely. I think it's too old.

I think they need to bring the data faster. They need to have things on hard copy and web. That's it.

I want access to the raw data and inventory point locations. More timely release of information.

If it were more timely and useful at a larger scale.

In getting official results out quicker.

In the states, we spend a lot of time collecting data and it doesn't become available for years. A timeliness issue of making the data available.

It could be much more timely and if we could access the raw data that would be very helpful rather than relying on the published data.

It needs to make its requests for data early enough in the year and give enough time for data collection in order to insure better data quality. I think that is it.

It should have current data up-to-date.

It would be the updated data.

Just more timely data. We have no information for the last few years. There has been a lag there.

Keep the data up-to-date. Nothing.

Keep the NRI data up-to-date, more up-to-date makes it better (than) it is.

Keep up kindly updates. Keep improving the data.

Make the data more timely to meet our resource needs.

Make timeliness overriding importance.

Making the data here faster. That's it. Nothing else.

More current information. There is a long time lag between the day the data is collected and when it is available.

More frequency cycle data.

More responsive and daily results comes out on a yearly basis.

More timely as it is developed and released time. Shorter turnaround.

More timely data.

More timely release of data and expansion of data collected.

More timely release of data and making more information available the way it used to be done.

Newer data.

Present more information. Some of the products I use is very old and lastly if there is a software package where you can do your data.

Provide more current data.

Provide more frequent update and datas that are available, and when the user can expect the update the basis. Pentental of the database often not clear of what data are not clear.

Final Report 52 2007

Provide shorter time frames. More comparison with landscape level indicators. Add more data points.

Provide the information more timely. More datapoints.

Provide timely information that is reflective of the Natural Resource Inventory for a period of no greater than three years. Info needs to be state and county specific. That should do it.

Provide up-to-date data. We dwell in data from two to three years ago and our customers request up-to-date information. That is all I have to comment on.

Provided info in a timely manner.

Providing more up-to-date data.

Put it out in timely matter.

Really, timeliness is key. Data not as current as it should be.

Release data more quickly.

The data needs to be accessible in a more timely manner. If I go to look for the data, the most recent available is almost 10 years old. (it) needs to be more current.

The main is the timeliness of releasing the information. It seems like it is three or four years before that information is available.

The one I used needs to be updated. I wish they did the complete update the way they used to.

They can bring the data out in a more timely manner.

They could be more timely in data that we get.

They need to be better organized and get their data out quicker. They're not very organized out there level.

They need to get data collection done and do a better job of publishing the data.

Timeliness. The data. Its years before it comes out. The data doesn't adequately for years.

Timely reports and journal reports.

To update data. Make it more updated. To me that's all. Nothing else.

Update data after 1997. That would make a big different in my answers.

Update data. Timeliness of data.

Update faster. The underline data is very slow in getting to us.

Update sample. That is a problem. They are very slow in the new data. It's been years for final it.

Update the data. We are using 1997 data. That's not good. Its been 5 years we have it.

Update the information more than they do. I use it more often. Most of the time it's not updated.

More local and state data (56 comments)

Add more local data instead of national and faster service as far as getting the data out. We are still using 1997 data.

By collecting data at the county level. That's it.

By making more data available down to local level.

By providing data on Federal lands, the data does not produce on non-federal lands. Only includes Federal lands.

Consistent state-level data is a necessity for most state researchers. If annual data is collected it must be available quickly or within a reasonable time frame or it is useless.

County-level data for all counties within a state.

Dedicating staff for support at local level. Data analysis as well. In as much the same way as conservation work. To do county reliable inventory. Reinstitute some previous certain facts that have been eliminated. Since there is only three locations for multiple states, there needs to be career track for this. Collect data in orderly way. Hire data specialists to eliminate problem.

Faster turnaround of data being collected. More county-specific information.

Focus on the data collected being more orientated to say a county. Work on the timeliness of the info.

Frequency of updates. More localized information.

Have a much quicker turnaround time on release of data. Release state-wide data instead of regional data on a more regular basis. Depend more on local expertise.

Have information that you could extract to the local level. More frequent updates. Nice to have something more recent.

Having more current data and more accurate data down to the county level. Specialty server don't (see) to the state level.

Having more GIS so the results can be presented more graphically on local basis.

Having most up-to-date and current information. Statistical reliability below the state level. More information is needed that is not presently being provided.

I like to see the data be reliable on a county basis.

I'd like to see better data at the county level. Better county data.

Increase the amount of local info available. The data needs to be more frequently updated.

It needs a higher density of the information of the sub county location. Better ID below county.

It would be helpful if there was web access that enabled query down to a more local level, like a multi-county level. If one could pick several counties and wanted to query the system rather than having to call a NRI staff person to query it would work better.

It would be more relevant if they made it reliable at the count-level if possible and use more field determination samples. That's all.

Make local data more available.

Final Report 54 2007

Make the data up-to-date. Bring it down to county-level. That's it.

Making the data more local. Updating more frequently.

Making the information more readily available on (the) web site. Cleared description of data. Localized data sets.

More county level data.

More data for all the counties available.

More detail and timeliness and currentness of data. Very good resource information on broad scale and definitely on state info. County info is not as detailed as we would like to see. Area wide it is good.

More detailed date and reliable at the local level.

More frequently dated information on state and sub-state levels.

More intense sampling so we can have more local data.

More local data, county base data.

More local data, that's all.

More local data.

More spatially explicit.

More state and local data.

More state level data more up-to-date. Nothing else.

More timely data by state level. Nothing.

More timely delivery of the products. They need to produce more smaller scale data.

Needs to provide more local levels at county or smaller levels.

Provide county level data.

Provide local data.

Provide more local data.

Provide more timely and localized data. I guess provide an easy to use searchable database and maybe provide training on using the NRI products.

Provide timely info on local.

Providing information in a more timely manner. Probably making it more local rather than just statewide information. We get requests for specific county information and we are not really able to provide that at this time.

Providing state data or count data.

Release the data sooner, make the data more applicable at a county and state level. That's good.

Supply more timely data. Increase data at a more local level.

The data could be more statistically sound at the county level.

The land use information needs to be county-to-county.

The need local data, MLRA at state level. That's it. More up-to-date data.

They need more timely data, faster turnaround, and more localized.

To try and make it more useful locally. Seems like it's more for national use. (it) would be better if more for local use.

Update data for the county scale. That's it.

You need to make available hydrologic unit level. Also needs to be available at county level.

Yearly data/More frequent updates (4 comments)

Be back on schedule so current data is no more than three or five years old. Need current data. Something needs to be done quickly to get information on land conversion data. Collect data on a year-to-year basis.

Conduct annual surveys and report data with in twelve months. Shift from periodic process every five years to an annual process. Improve the sample coverage in suburban areas and in unimproved range land.

Do the update more of the time.

Either put out an annual summary of data or go back to a five year inventory. 1997 was last of full data provided.

Other (34 comments)

Cause of the major changes. They fall behind and would like access to the datafiles, and more detail.

Collect broader spectrum information. More encompassing resource data. Widen the spectrum.

Doing alright, make it better, getting back to us.

Don't do any more reorganization of NRI. (It) will take (time for) new system to work it's way through but I have confidence that it will be done but (it) will take time.

Estimation of conservation treatment needs inclusion of management data from landowners.

Expansion of staff to develop additional resources.

Have the National Ag Statistic Service do the product; take over the projects.

I like these state tech servers we can call- so the resource team is important.

I think it could have more data collection and data release.

I think that they need to have permanent plots.

I think the biology of the NRI.

I think they could provide a NRI trend data for 2007, so we can analyze data from 1982 on.

I would say providing more special information to specific points.

Include irrigation induced erosion, make the data relevant to the 8-digit HUC level.

Increase application of standardized QA/QC protocols in data collection and analysis and provide QA/QC information to users. Increase precision of NRI estimates by integrating field and aerial indicators.

Make as much data as possible available.

Making the new point-level data available. NRI used to do 5-year survey but now does annual and the annual data is not available.

More friendly.

More funding.

More funding. Put in conservation account.

More knowledgeable staff on how data collected. Frequency of collection. Knowledge of what is in the study, what's included and not included. Better definitions of land types.

Provide a more focused approach to data collection.

Provide custom analysis.

Scalable sample based estimate of natural resources that meshes seamlessly with the Natural Resources Inventory of other USDA agencies.

Some cases two things not reliable to the data. Second, a lot of the customer don't know that is there.

Start to inventory through the United States.

The biggest weakness is information on wetlands.

The one thing that NRI could do is put data on public land as well as private available.

The range data. Get the last 4-5 years of data compiled so that it's available to compare.

There are some states that are missing data. Get data for those states, like Alaska. Have how many acres need treatment.

They need higher resolution on the East Coast.

Two ways. One - better information on NRI, giving more in-depth information. Second and this depend on appropriate funding - keeping up with expectations of managers, etc.

Work more closely with other entities to better utilize information.

You only have limitation on so many things.

Don't Know (22 comments)

He says no opinion. He'd have to think about it.

I am not familiar enough with all there methods to give and answer so would prefer to say I don't know.

I am not sure that there should be any changes. I had a great experience.

I am satisfied.

I don't know (4).

I don't know how to answer that. I wish I had an answer.

I don't really know what to give you on that. Its given the best way it can be. I don't really have an answer now. Nothing more.

I have nothing to say about that or we would be here all night.

I would have to think about it a little more.

No comment (2)

No. It has been a good program.

Not applicable.

Not at this time.

Not right now.

Nothing comes to mind right now. I think they are doing a pretty good job.

Nothing comes to mind.

Nothing.

There isn't anything that I can think of because its satisfies my needs.