# CDC/ATSDR FY 2007 Resource Allocations: American Indian/Alaska Native Programs

#### February 28, 2008

Author: Johanna L. Mausolf, CDC/OCOO/FMO

Presenter: Bill Nichols, Director, CDC/OCOO/FMO

















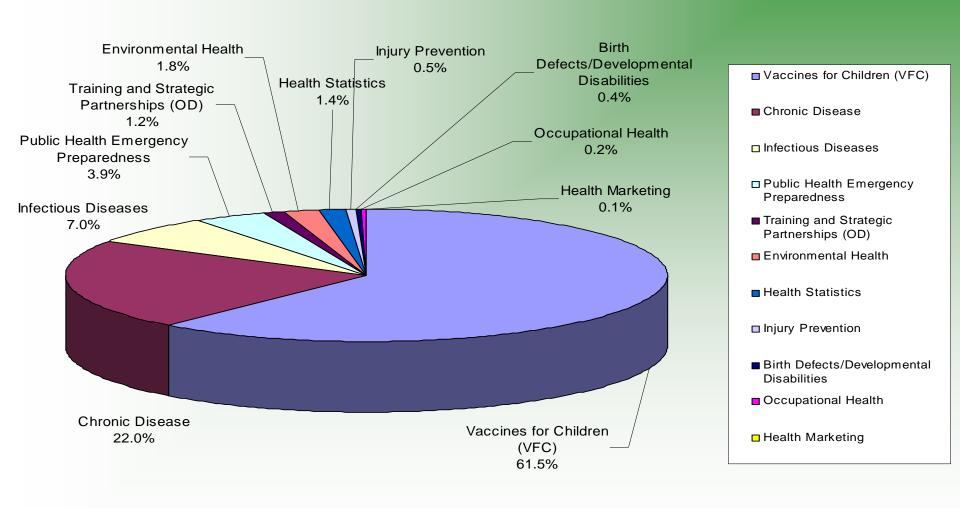
#### Introduction

The following tables represent CDC resources committed to programs that benefit AI/AN populations and communities. Fiscal information is summarized according to organizational and disease-specific programs, and by defined funding allocation categories. Grants and cooperative agreements awarded directly to Tribes and Tribal organizations are highlighted.

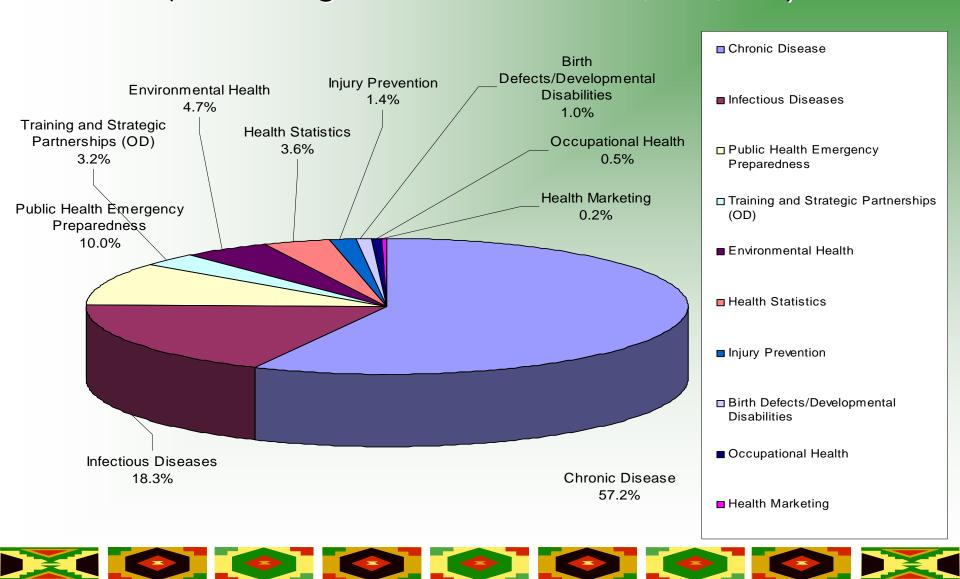


### Total CDC Al/AN Funding for FY 2007

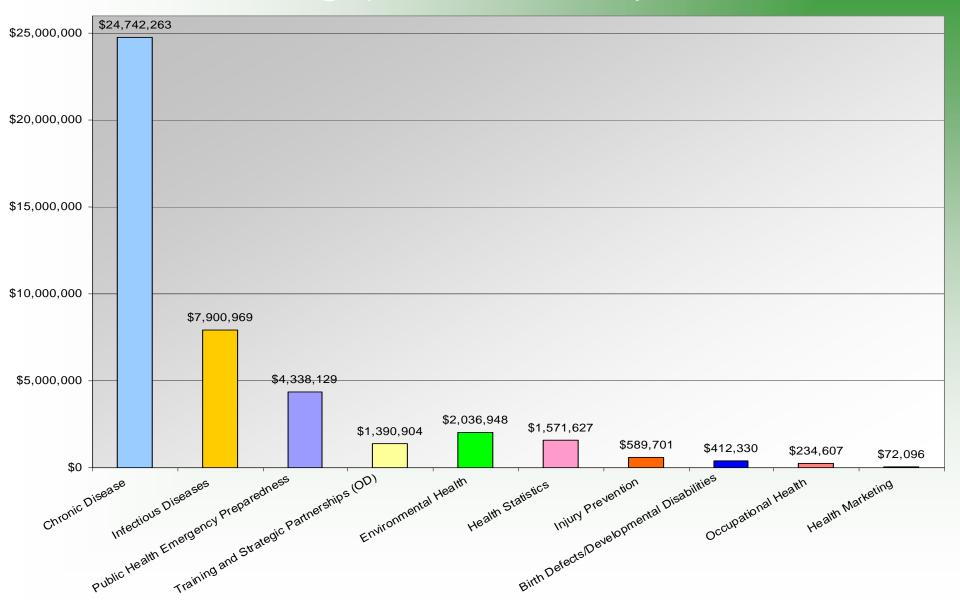
(Total of \$112,436,428)



# Total CDC Al/AN Funding for FY 2007 (Excluding VFC, Total of \$43,289,574)



#### Total Funding (without VFC) for FY 2007



AI/AN PROGRAM CATEGORY	FUNDING LEVEL, FY 2007		
Vaccines for Children (VFC)	\$69,146,854		
Chronic Disease Prevention and Health Promotion	\$24,742,263		
Cancer	\$10,607,210		
Cross-cutting Programs	\$7,844,902		
Diabetes	\$2,836,118		
Tobacco	\$1,621,568		
Heart Disease and Stroke Prevention	\$1,321,398		
Maternal and Child Health	\$436,067		
Adolescent and School Health	\$75,000		
Infectious Diseases	\$7,900,969		
Infectious Diseases in Alaska Natives	\$3,117,469		
HIV/AIDS	\$3,148,903		
STDs	\$639,763		
Vaccine-preventable diseases (non-VFC funds)	\$441,810		
Viral Hepatitis	\$410,009		
Other	\$143,015		
Public Health Emergency Preparedness	\$4,338,129		
Training and Strategic Partnerships (OD)	\$1,390,954		
Environmental Health	\$2,036,948		
ATSDR	\$1,394,620		
Environmental Public Health Services/Research	\$642,328		
Health Statistics	\$1,571,627		
Injury Prevention	\$589,701		
Unintentional Injuries	\$446,670		
Violence Prevention	\$143,031		
Birth Defects/Developmental Disabilities	\$412,330		
Occupational Health	\$234,607		
Health Marketing	\$72,096		





## Various Funding Types

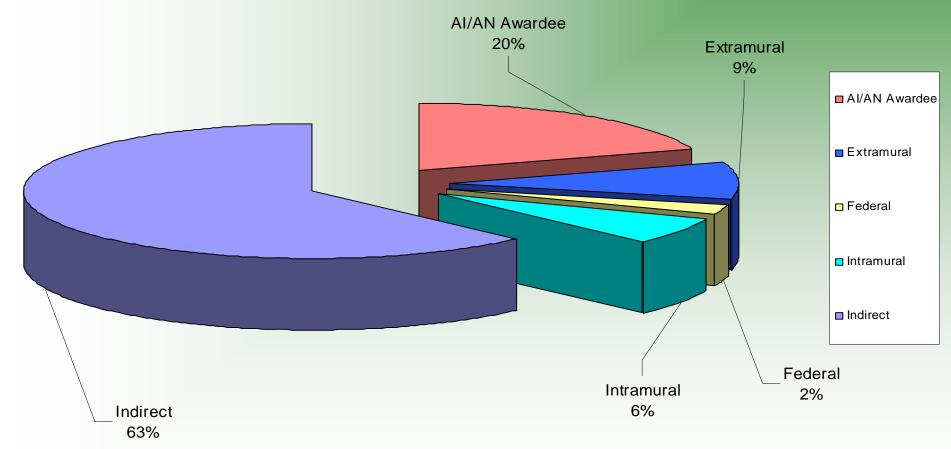
- 1. **Direct Al/AN Awardee:** Competitively awarded programs (i.e., grants, cooperative agreements) where the awardee is a tribe/tribal government, tribal organization, Alaska Native organization, tribal college or university, or urban Indian Health program.
- 2. Intramural AI/AN: Intramural programs whose purpose is to primarily or substantially benefit AI/ANs
  - \*This category would include costs [salary, fringe, travel, etc.] associated with CDC staff or contractors whose time/effort primarily or substantially benefit Al/ANs.
- 3. Extramural Al/AN benefit: Competitively awarded programs where the purpose of the award is to primarily or substantially benefit Al/ANs.
- **Federal Al/AN benefit:** Federal Intra-Agency Agreements where the purpose of the agreement is to primarily or substantially benefit Al/ANs
- 5. Indirect Al/AN: Service programs where funding for Al/ANs can reasonably be estimated from available data on the number of Al/ANs served
  - \*This category applies only to the Vaccines for Children program and to NCHS.





#### Comparison of AI/AN Categorical Funding

(Including VFC Funds)

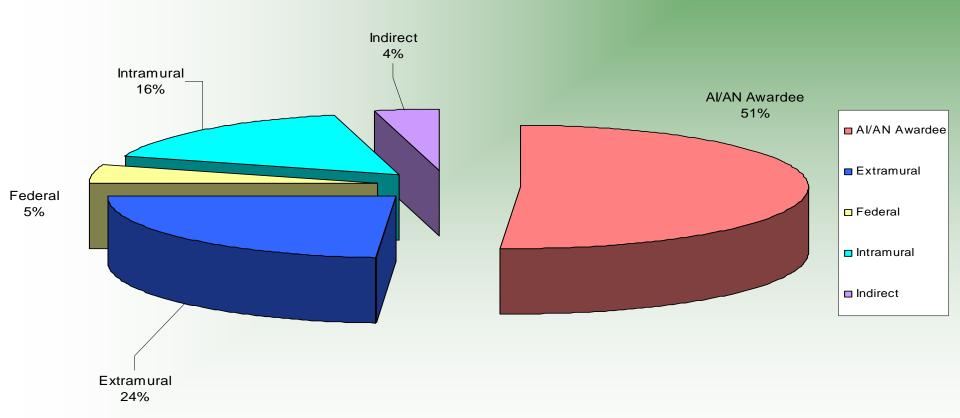






#### Comparison of AI/AN Categorical Funding

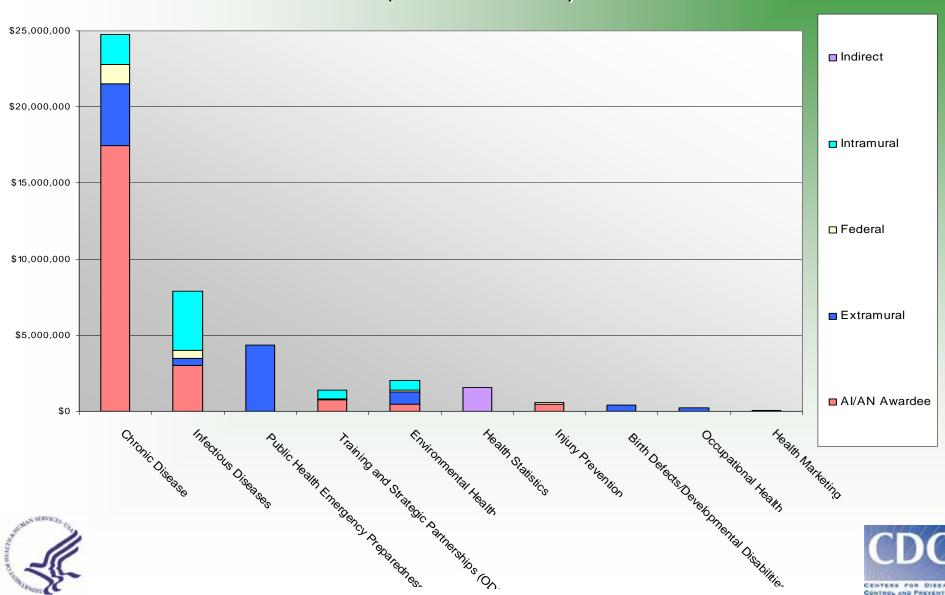
(Not Including VFC Funding)



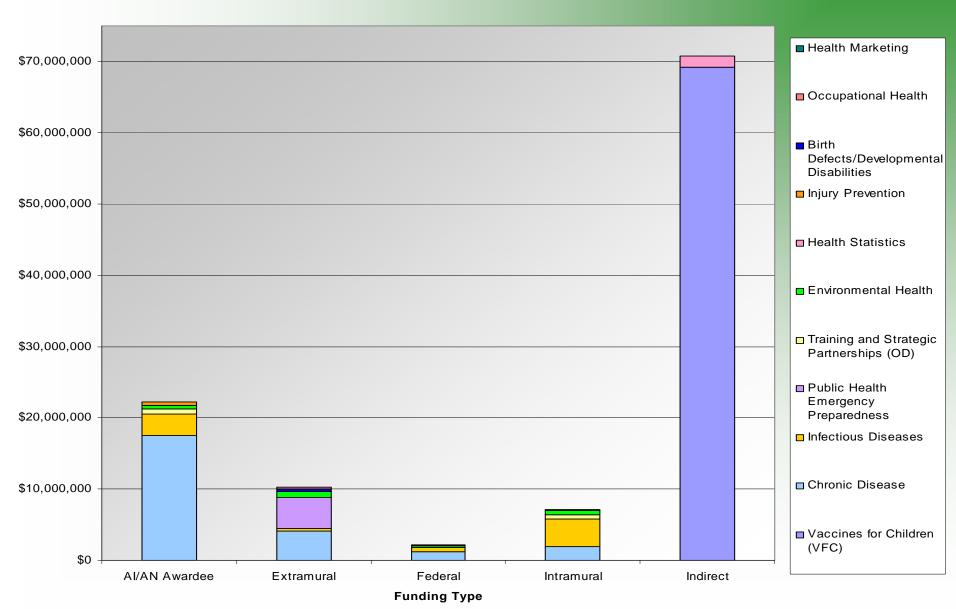




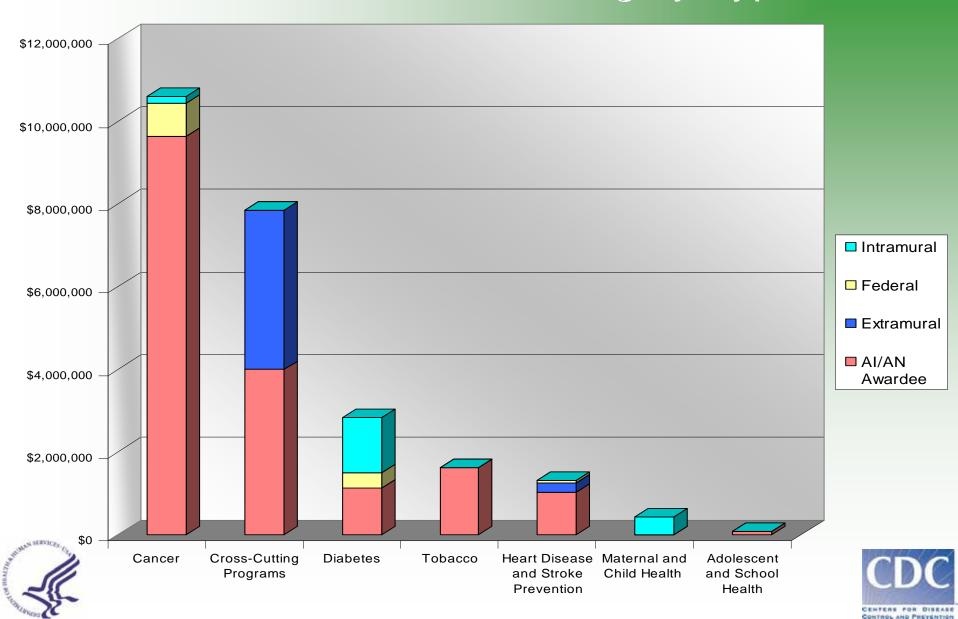
## Program Categories Broken Down by Funding Type (without VFC)



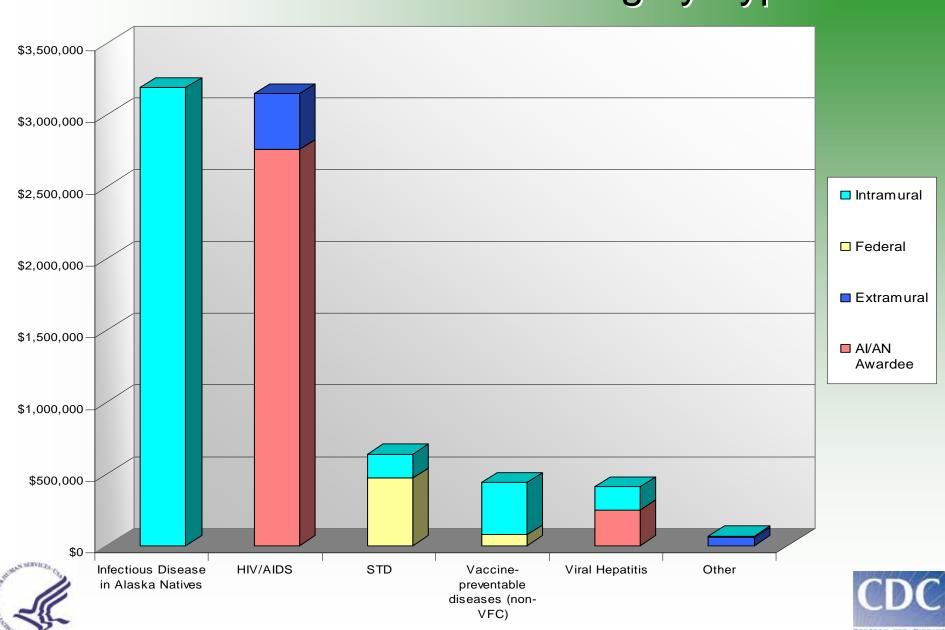
#### Type of Funding by Disease Category



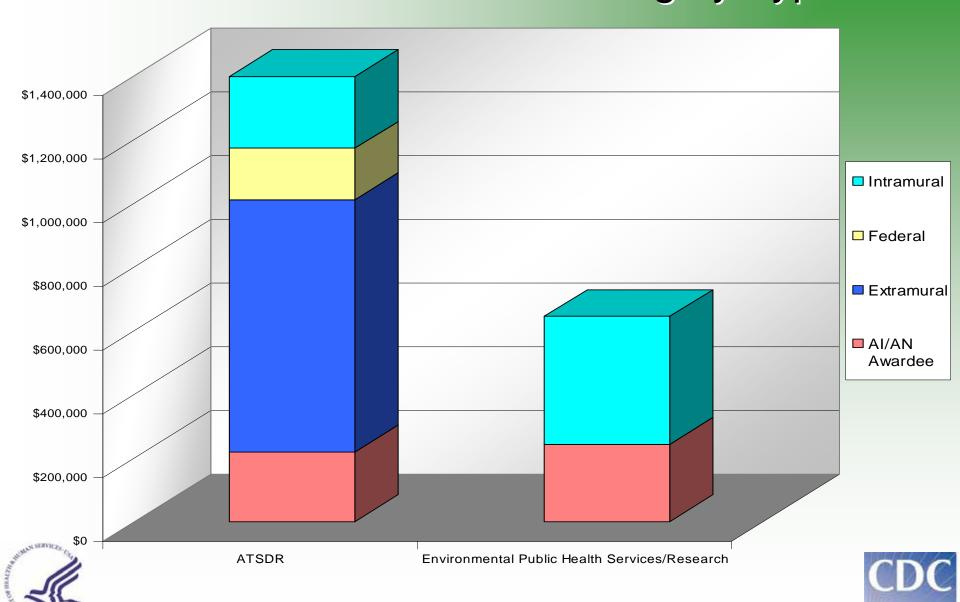
#### Chronic Disease Funding by Type



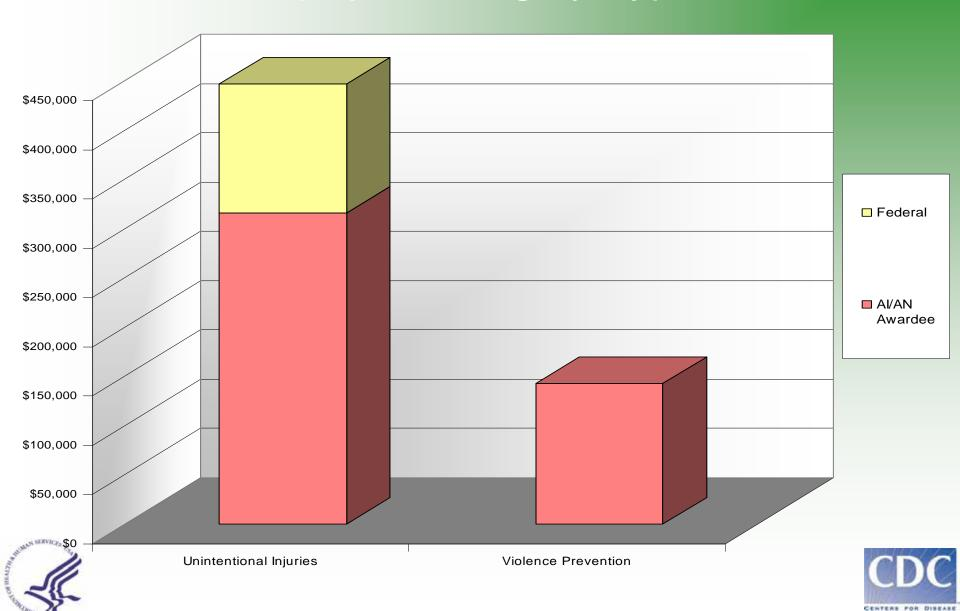
#### Infectious Disease Funding by Type



#### Environmental Health Funding by Type



#### Injury Funding by Type



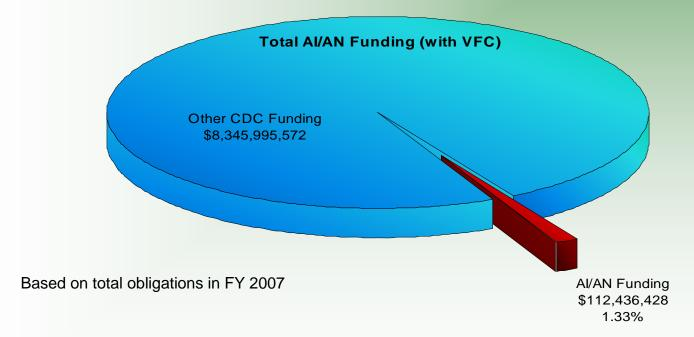


PROGRAM CATEGORY	Awardee				
Vaccines for Children (VFC)					\$69,146,854
Chronic Disease Prevention and Health Promotion	\$17,469,858	\$1,944,547	\$4,074,428	\$1,253,430	
Infectious Diseases	\$3,010,869	\$3,890,637	\$448,496	\$550,967	
Public Health Emergency Preparedness		\$7,000	\$4,331,129		
Training and Strategic Partnerships (OD)	\$766,169	\$713,628		\$28,250	
Environmental Health	\$461,016	\$624,832	\$790,550	\$160,550	
Health Statistics					\$1,571,627
Injury Prevention	\$458,951			\$130,750	
Birth Defects and Developmental Disabilities			\$412,330		
Occupational Health			\$234,607		
Health Marketing		\$72,096			





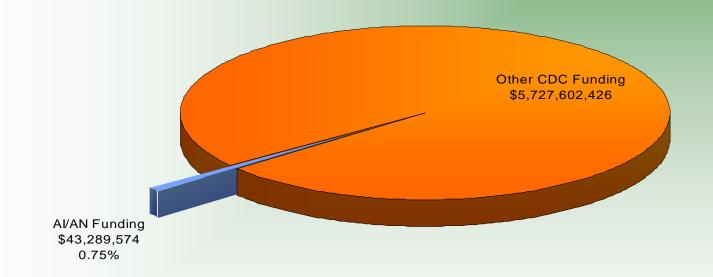


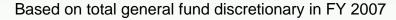








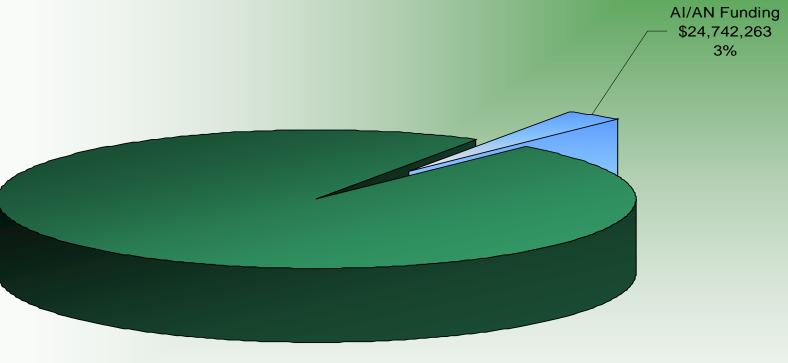


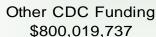






# Comparing Al/AN Chronic Disease Funding to Total CDC Chronic Funding

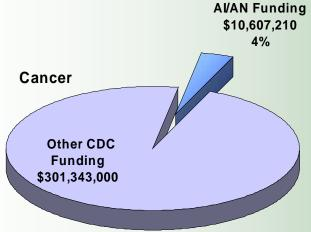


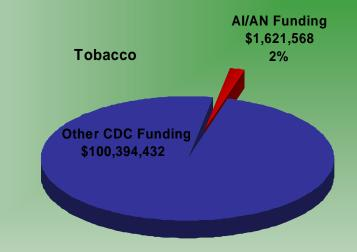


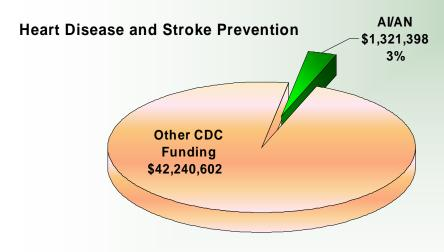


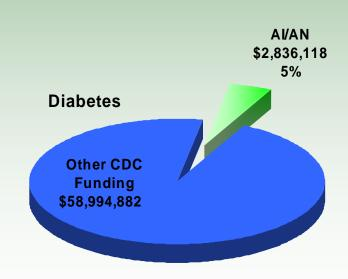








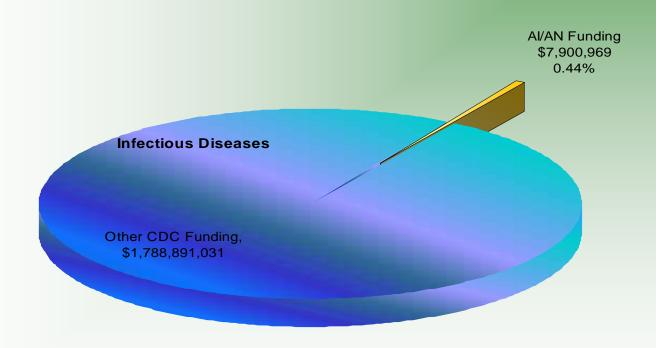






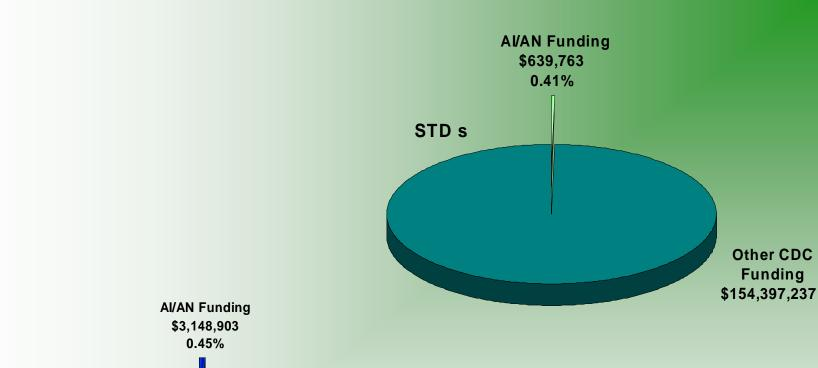


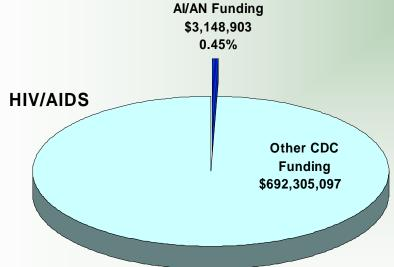
## Comparing AI/AN Infectious Disease Funding to Total CDC Infectious Disease Funding









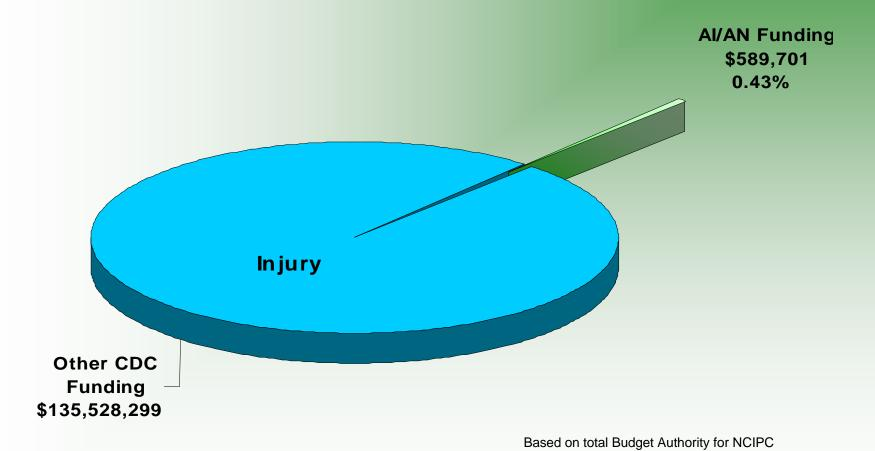


Based on Disease Line Funding within NCHHSTP





# Comparing AI/AN Injury Funding to Total CDC Injury Funding








# Comparing Al/AN Environmental Health Funding to Total CDC Environmental Health Funding

Also includes ATSDR funding.







# Thank you for your time and attention!

Author: Johanna L. Mausolf, CDC/OCOO/FMO

Presenter: Bill Nichols, Director, CDC/OCOO/FMO





## Data for the following 2 maps was provided and cleared by: CDC's Financial Management Office (FMO)

The 2 maps were prepared by:

James L. Tobias, GISP, Bearing Point Contract

National Center for Public Health Informatics (NCPHI)