# State Injury Profile for West Virginia

## **The CDC State Injury Profiles**

Gathering and sharing reliable data about the broad range of public health problems is among the many ways the Centers for Disease Control and Prevention protect the safety and health of Americans.

Policy makers and health care workers need access to the best, most current data available so they can make informed decisions about where to allocate limited resources to prevent diseases and injuries. Yet, many people find statistics difficult to understand and interpret. This State Injury Profile offers an easier way to look at statistics. Through maps and graphs, the Profile clearly shows how this state compares with others in the nation and what injury problems are most pressing.

CDC's National Center for Injury Prevention and Control gathers data about a broad range of intentional and unintentional injuries or what many people call 'violence' and 'accidents.' Injuries affect everyone. Injury is the leading cause of death for all Americans ages one to 34, and injury remains one of the leading causes of death, no matter how long someone may live.

Maps and graphs in this State Injury Profile show this state's death rates from in falls, poisoning, drowning, suffocation, fires and burns, suicide, homicide, traumatic brain injury and injuries related to firearms. The graphics show how this state compares with others and with mortality rates in the United States as a whole. You will also find a table showing the Ten Leading Causes of Death for the United States and for this state. **New this year** is a county-by-county map showing locations with higher death rates for each type of injury.

In addition to injury data, you'll also find a list of all CDC-funded injury prevention and research programs in this state for 2001.

#### DEPARTMENT OF HEALTH AND HUMAN SERVICES

Centers for Disease Control and Prevention National Center for Injury Prevention and Control

#### To learn more

After you page through the State Injury Profile, if you want to know more, CDC has made it easy for you to find additional information about any injury and public health. Simply visit **www.cdc.gov/ncipc**. Or call the CDC National Center for Injury Prevention and Control, Office of Planning, Evaluation and Legislation at 1-770-488-4936.

These other resources offered or funded by the CDC may also interest you:

### General information about injury in America

Customized data reports, www.cdc.gov/ncipc/wisqars

Consumer facts and tip sheets, **www.cdc.gov/ncipc/safeusa** or call the SafeUSA hotline toll free at 1-800-252-7751.

### **Intentional Injury**

National Resource Center on Domestic Violence, 1-800-537-2238

National Sexual Violence Resource Center, **www.nsvrc.org**, or call 1-877-739-3895

National Violence Against Women Prevention Research Center, www.violenceagainstwomen.org, or call 1-843-792-2945

National Youth Violence Prevention Resource Center, **www.safeyouth.org**, or call 1-866-SAFEYOUTH (723-3968)

Violence Against Women Electronic Network (VAWnet), www.vawnet.org, or call 1-800-537-2238

### **Unintentional Injury**

National Program for Playground Safety, **www.uni.edu/playground**, or call 1-800-554-PLAY (7529)

National Resource Center on Aging and Injury, www.nrcai.org or call 1-619-594-0986

## State Injury Profile for West Virginia 1989-1998

SAFER·HEALTHIER·PEOPLE™

## United States 10 Leading Causes of Deaths by Age Group: 1996-1998

	Age Groups										
Rank	<1	1-4	5-9	10-14	15-24	25-34	35-44	45-54	55-64	65+	Total
1	Congenital Anomalies 18,771	Unintentional Injuries 6,087	Unintentional Injuries 4,666	Unintentional Injuries 5,392	Unintentional Injuries 40,525	Unintentional Injuries 37,468	Malignant Neoplasms 51,170	Malignant Neoplasms 135,803	Malignant Neoplasms 260,166	Heart Disease 1,824,785	Heart Disease 2,185,194
2	Short Gestation 11,928	Congenital Anomalies 1,791	Malignant Neoplasms 1,557	Malignant Neoplasms 1,514	Homicide 18,200	Suicide 16,898	Unintentional Injuries 43,925	Heart Disease 105,367	Heart Disease 198,361	Malignant Neoplasms 1,150,087	Malignant Neoplasms 1,620,642
3	SIDS 8,863	Malignant Neoplasms 1,227	Congenital Anomalies 662	Suicide 918	Suicide 12,679	Homicide 15,068	Heart Disease 40,037	Unintentional Injuries 31,208	Bronchitis Emphysema Asthma 30,317	Cerebro- vascular 419,998	Cerebro- vascular 478,181
4	Respiratory Distress Synd. 3,958	Homicide 1,194	Homicide 523	Homicide 908	Malignant Neoplasms 4,976	HIV 14,953	HIV 26,456	Cerebro- vascular 17,196	Cerebro- vascular 29,005	Bronchitis Emphysema Asthma 283,777	Bronchitis Emphysema Asthma 327,640
5	Maternal Complications 3,836	Heart Disease 643	Heart Disease 413	Congenital Anomalies 613	Heart Disease 3,124	Malignant Neoplasms 13,837	Suicide 20,308	Liver Disease 16,797	Diabetes 25,504	Pneumonia & Influenza 235,529	Unintentional Injuries 288,427
6	Placenta Cord Membranes 2,870	Pneumonia & Influenza 494	Pneumonia & Influenza 218	Heart Disease 560	Congenital Anomalies 1,252	Heart Disease 9,843	Homicide 11,138	Suicide 14,916	Unintentional Injuries 21,316	Diabetes 142,639	Pneumonia & Influenza 262,047
7	Perinatal Infections 2,348	Septicemia 245	HIV 194	Bronchitis Emphysema Asthma 287	HIV 883	Cerebro- vascular 2,068	Liver Disease 10,518	Diabetes 12,979	Liver Disease 15,844	Unintentional Injuries 95,191	Diabetes 189,154
8	Unintentional Injuries 2,323	HIV 233	Bronchitis Emphysema Asthma 159	Pneumonia & Influenza 180	Bronchitis Emphysema Asthma 677	Diabetes 1,903	Cerebro- vascular 8,159	HIV 12,892	Pneumonia & Influenza 11,228	Alzheimer's Disease 65,647	Suicide 92,013
9	Pneumonia & Influenza 1,358	Perinatal Period 210	Benign Neoplasms 134	Cerebro- vascular 140	Pneumonia & Influenza 638	Pneumonia & Influenza 1,633	Diabetes 5,622	Bronchitis Emphysema Asthma 8,467	Suicide 8,834	Nephritis 65,296	Nephritis 75,817
10	Intrauterine Hypoxia 1,341	Benign Neoplasms 188	Cerebro- vascular 102	HIV 139	Cerebro- vascular 533	Liver Disease 1,592	Pneumonia & Influenza 4,255	Pneumonia & Influenza 6,493	Septicemia 5,704	Septicemia 54,428	Liver Disease 75,414

### United States Total Number of Injury Deaths

Cause	<b>Deaths</b>	Percent
Unintentional Injury	288,427	65.6%
Intentional	<u>151,102</u>	34.4%
Total (1996-1998)	439,529	100.0%

Average Number of Injury Deaths per Year In the United States = 146,510

## West Virginia 10 Leading Causes of Deaths by Age Group: 1996-1998

	Age Groups										
Rank	<1	1-4	5-9	10-14	15-24	25-34	35-44	45-54	55-64	65+	Total
1	Congenital Anomalies 130	Unintentional Injuries 32	Unintentional Injuries 35	Unintentional Injuries 56	Unintentional Injuries 332	Unintentional Injuries 319	Malignant Neoplasms 408	Malignant Neoplasms 1,121	Malignant Neoplasms 2,257	Heart Disease 17,237	Heart Disease 20,862
2	SIDS 94	Malignant Neoplasms 15	Homicide 6	Malignant Neoplasms 6	Suicide 108	Suicide 131	Heart Disease 386	Heart Disease 1,021	Heart Disease 2,076	Malignant Neoplasms 10,196	Malignant Neoplasms 14,154
3	Short Gestation 44	Congenital Anomalies 6	Congenital Anomalies 5	Congenital Anomalies 5	Malignant Neoplasms 48	Malignant Neoplasms 97	Unintentional Injuries 302	Unintentional Injuries 271	Bronchitis Emphysema Asthma 336	Cerebro- vascular 3,252	Cerebro- vascular 3,671
4	Respiratory Distress Synd. 23	Homicide 6	Heart Disease 5	Heart Disease 5	Homicide 48	Heart Disease 94	Suicide 143	Diabetes 148	Diabetes 260	Bronchitis Emphysema Asthma 2,943	Bronchitis Emphysema Asthma 3,385
5	Maternal Complications 20	Heart Disease 3	Malignant Neoplasms 5	Suicide 4	Heart Disease 20	Homicide 62	Homicide 74	Liver Disease 131	Cerebro- vascular 241	Pneumonia & Influenza 1,838	Unintentional Injuries 2,405
6	Placenta Cord Membranes 20	Perinatal Period 2	Pneumonia & Influenza 2	Homicide 4	Congenital Anomalies 16	HIV 37	Liver Disease 65	Suicide 126	Unintentional Injuries 172	Diabetes 1,604	Diabetes 2,074
7	Perinatal Infections 16	5 Tied	Anemias 1	Cerebro- vascular 2	Pneumonia & Influenza 5	Cerebro- vascular 15	Diabetes 46	Cerebro- vascular 109	Liver Disease 131	Unintentional Injuries 878	Pneumonia & Influenza 2,020
8	Pneumonia & Influenza 11	5 Tied	Bronchitis 1	5 Tied	Septicemia 5	Diabetes 15	HIV 43	Bronchitis Emphysema Asthma 76	Pneumonia & Influenza 94	Nephritis 721	Nephritis 812
9	Intrauterine Hypoxia 10	5 Tied	Septicemia 1	5 Tied	Cerebro- vascular 4	Congenital Anomalies 12	Cerebro- vascular 41	Homicide 40	Suicide 89	Septicemia 545	Suicide 773
10	Unintentional Injuries 8	5 Tied		5 Tied	Bronchitis Emphysema Asthma 3	Septicemia 9	Pneumonia & Influenza 24	Pneumonia & Influenza 36	Nephritis 43	Alzheimer's Disease 533	Septicemia 654

West Virginia Total Number of Injury Deaths					
Cause	<b>Deaths</b>	Percent			
Unintentional Injury	2,405	69.7%			
Intentional Injury	1,047	30.3%			
Total (1996-1998) 3,452 100.0%					

Average Number of Injury Deaths per Year In West Virginia = 1,151

## 1996-1998 Leading Causes of Death

## **Unintentional Injury**

	United States Unintentional Injury			West Virginia Only Unintentional Injury
Cause	<u>Deaths</u>	Percent	Cause	Deaths
MV Traffic	127,053	44.1%	MV Traffic	1,049
Fall	35,745	12.4%	Fall	333
Poisoning	30,474	10.6%	Suffocation	148
Suffocation	13,325	4.6%	Fire/Burn	121
Drowning	12,416	4.3%	Drowning	98
Fire/Burn	10,809	3.7%	Other Causes	656
Other Causes	<u>58,605</u> 288,427	<u>   20.3%</u> <b>100.0%</b>		2,405

## **Intentional Injury**

	United States Suicide	
<u>Cause</u> Firearm Suffocation Poisoning Other Causes	Deaths 53,156 16,469 15,280 <u>7,108</u> 92,013	Percent 57.8% 17.9% 16.6% <u>7.7%</u> <b>100.0%</b>

١	West Virginia Only Suicide	
<u>Cause</u> Firearm Poisoning	<u>Deaths</u> 543 102	Percent 70.2% 13.2%
Suffocation Other Causes	85 <u>43</u> <b>773</b>	13.2% 11.0% <u>5.6%</u> <b>100.0%</b>

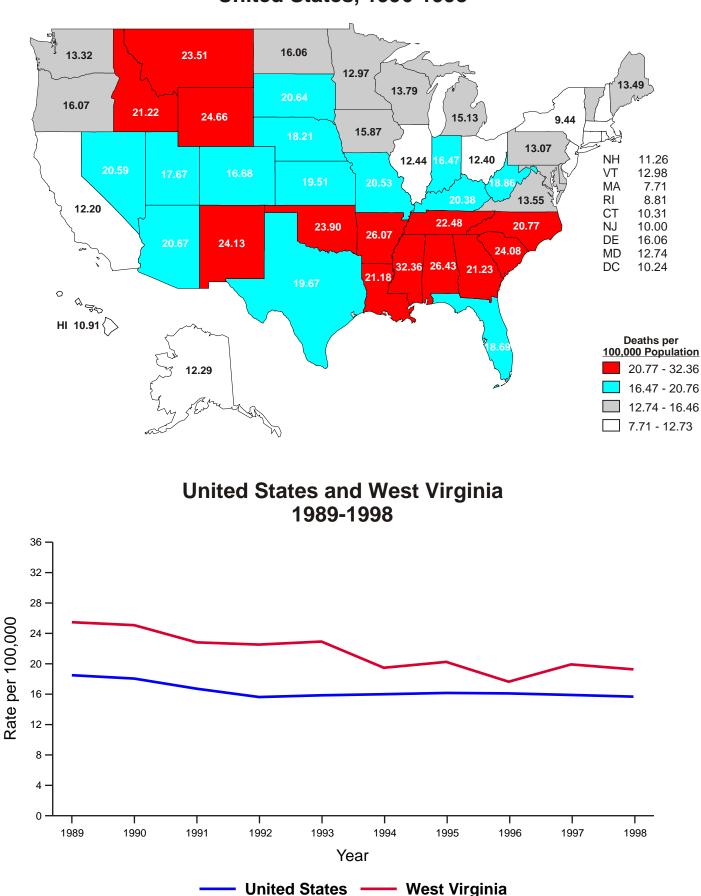
Percent 43.6% 13.8% 6.2% 5.0% 4.1% 27.3% 100.0%

### United States Homicide and Legal Intervention

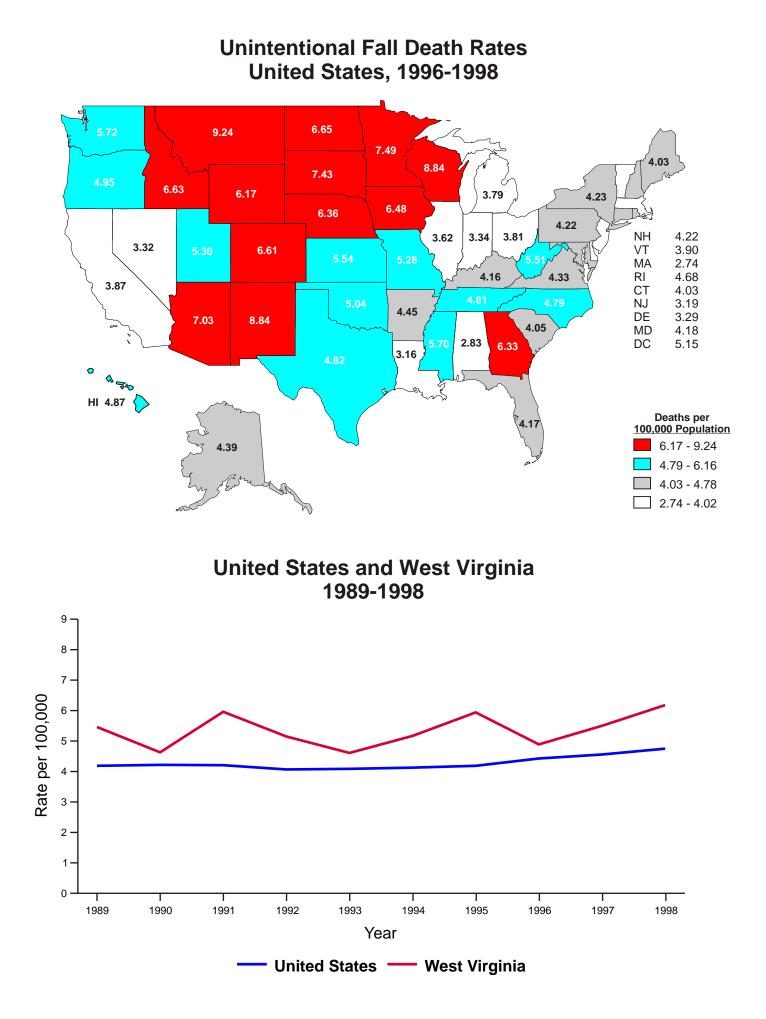
<u>Cause</u>	Deaths	Percent
Firearm	39,951	67.6%
Cut/Pierce	6,955	11.8%
Suffocation	2,147	3.6%
Other Causes	10,036	17.0%
	59,089	100.0%

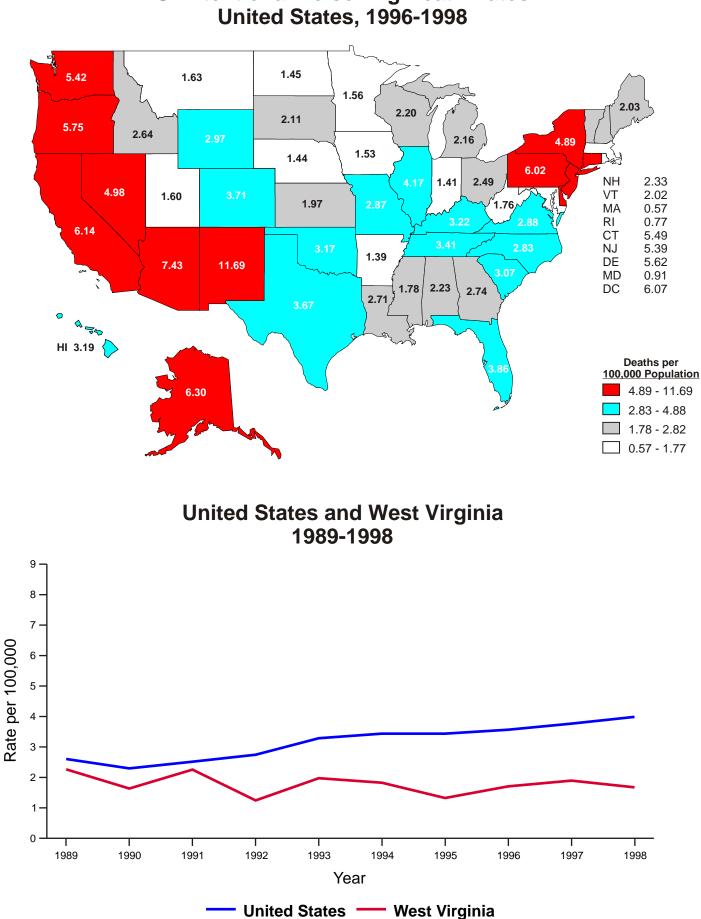
### West Virginia Only Homicide and Legal Intervention

<u>Cause</u>	Deaths	Percent
Firearm	182	66.4%
Cut/Pierce	28	10.2%
Suffocation	7	2.6%
Other Causes	_57	20.8%
	274	100.0%

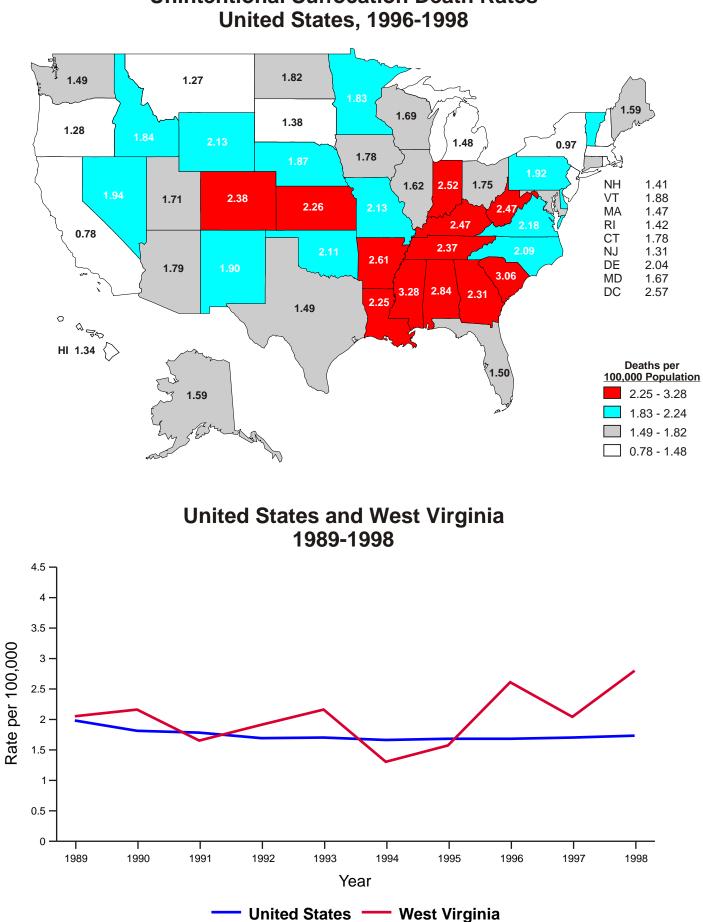


## Unintentional Motor Vehicle, Traffic-Related Death Rates United States, 1996-1998

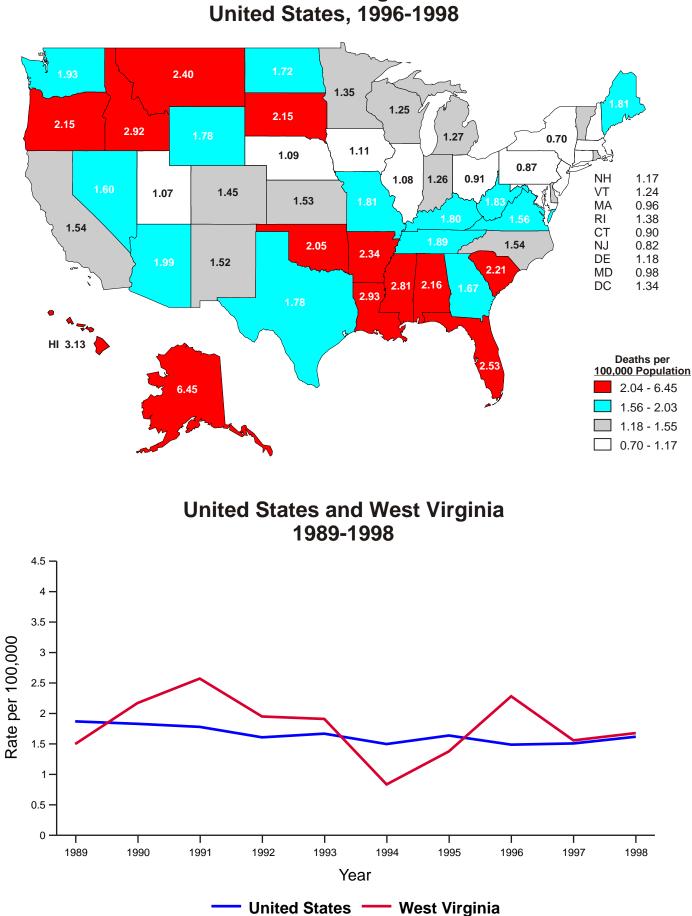




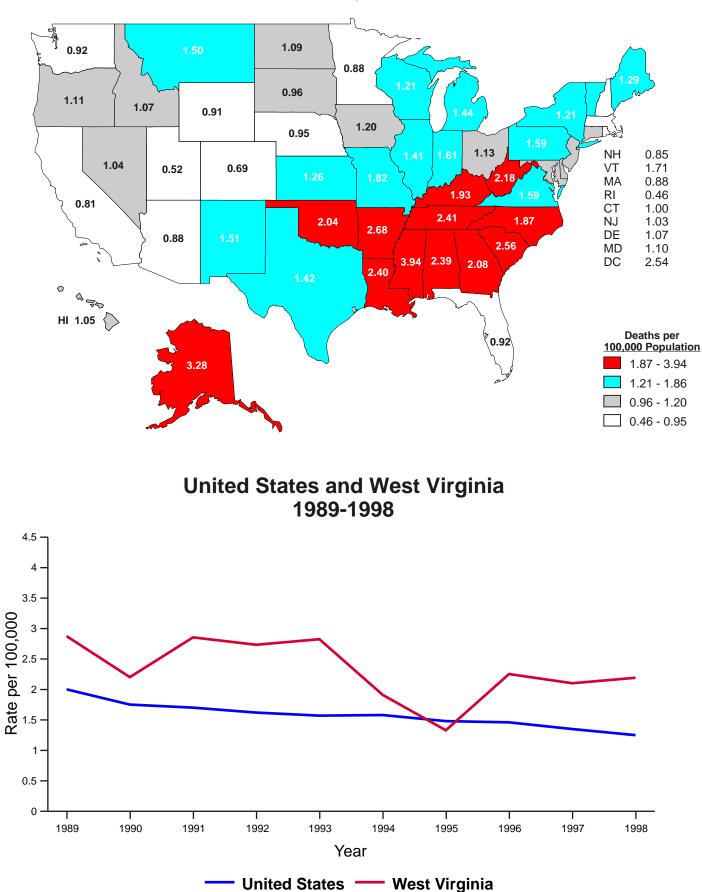
## **Unintentional Poisoning Death Rates**



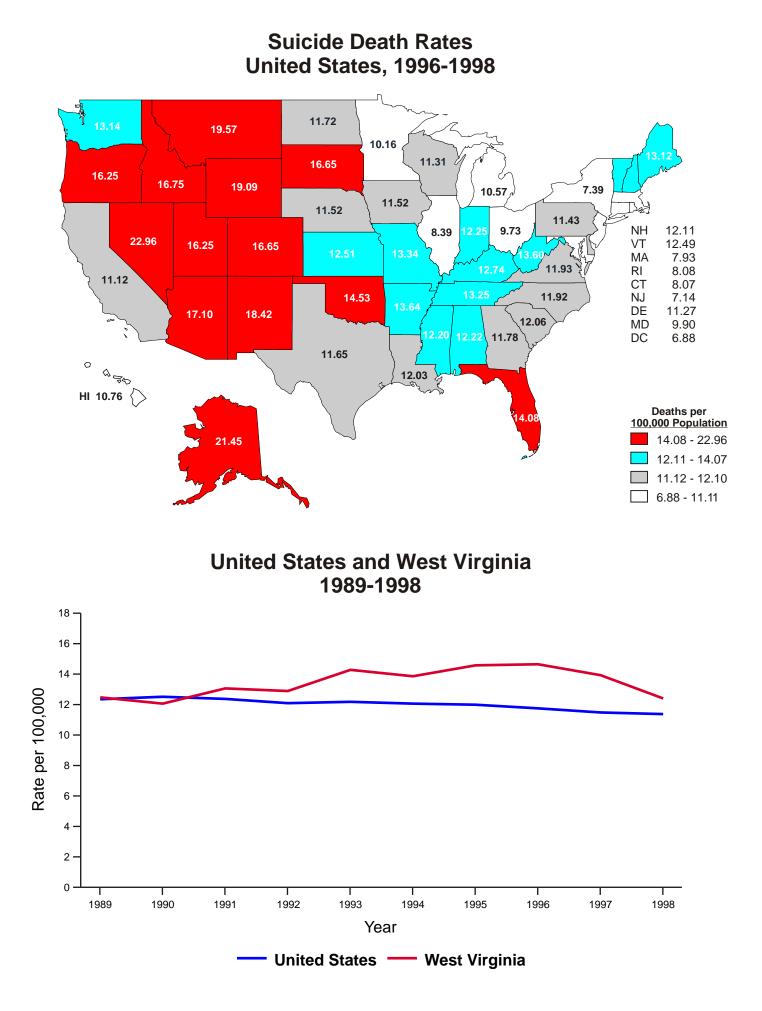
## **Unintentional Suffocation Death Rates**

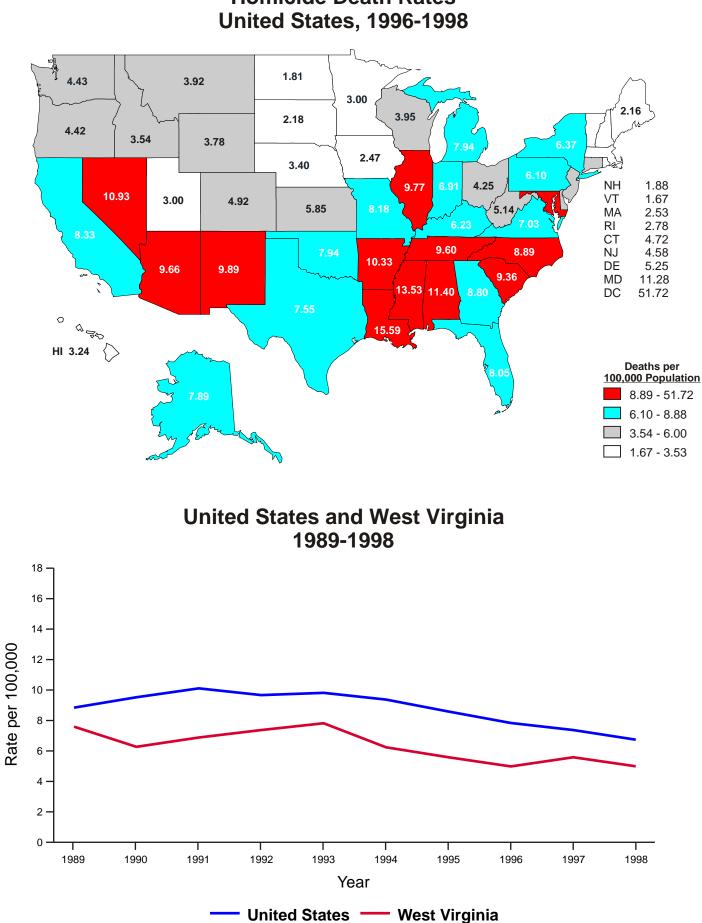


### Unintentional Drowning Death Rates United States, 1996-1998

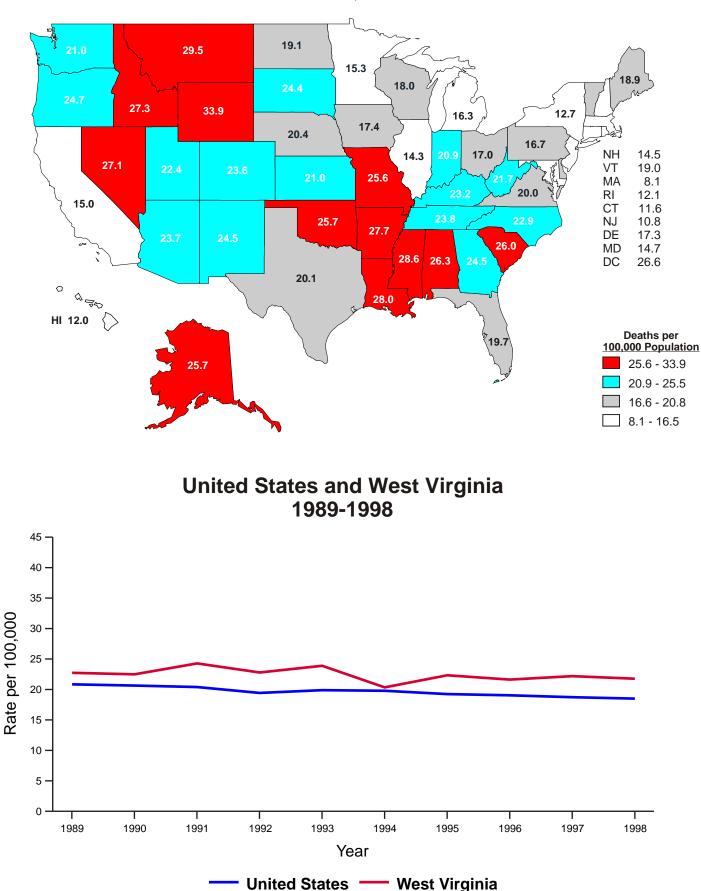


## Unintentional Fire and Burn-Related Death Rates United States, 1996-1998



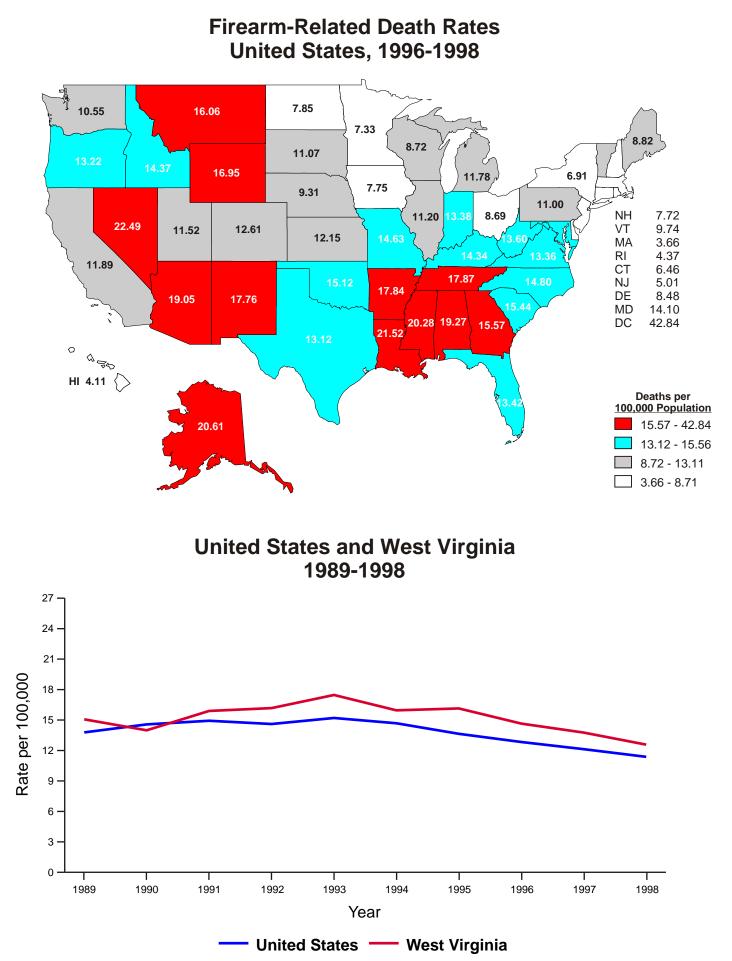


**Homicide Death Rates** 



\* Includes unintentional and intentional deaths from motor vehicles, firearms, falls, and other causes (of determined and undetermined intent).

## Traumatic Brain Injury-Related Death Rates\* United States, 1996-1998



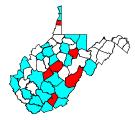
\* Includes deaths from firearm suicide, firearm homicide, unintentional firearm-related deaths, and firearm-related deaths of undetermined intent.

## West Virginia 1989-1998

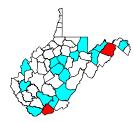


Motor Vehicle 398 Deaths/Year U.S. 16.4 WV 21.5 Excess Deaths/Year 93

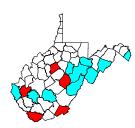




Falls 103 Deaths/Year U.S. 4.3 WV 5.3 Excess Deaths/Year 19



Suicides 251 Deaths/Year U.S. 12.0 WV 13.4 Excess Deaths/Year 26



Fires/Burns 44 Deaths/Year U.S. 1.6 WV 2.4 Excess Deaths/Year 14



Firearms 282 Deaths/Year U.S. 13.7 WV 15.2 Excess Deaths/Year 26



Drownings 32 Deaths/Year U.S. 1.7 WV 1.8 Excess Deaths/Year 2



Traumatic Brain Injury 346 Deaths/Year U.S. 18.5 WV 18.6 Excess Deaths/Year 2

### Legend



At or above the 90th NATIONAL percentile

At or above the 75th but less than the 90th NATIONAL percentile



Poisonings33 Deaths/YearU.S.3.2WV1.8

## CDC-Funded Injury Control Projects

SAFER·HEALTHIER·PEOPLE™

## CDC-Funded Injury Control Projects in WEST VIRGINIA

CDC's National Center for Injury Prevention and Control (NCIPC) funds three programs in West Virginia to build the state's ability to keep its citizens safe.

### **Core Injury Programs**

### State-Based Core Injury Surveillance and Program Development

West Virginia is one of 23 states in which CDC funding helps establish a point of coordination for injury control efforts, assess injury data and surveillance resources within the state, and develop a state injury control plan. A core injury development program is a cooperative effort to develop or strengthen the capacity of state public health agencies to prevent and control injuries. These programs possess some combination of these features and tools:

- 1) injury prevention coordinator;
- 2) up-to-date profile of injuries within the state from existing data sources;
- 3) advisory structure to facilitate collaboration with public and private sector groups;
- 4) relationships with organizations, agencies, and individuals interested or experienced in injury prevention or control; and
- 5) a current plan for injury prevention and control based on the state's priorities.
- (West Virginia Department of Health and Human Resources)

### Training and Demonstration Project

An Injury Control Training and Demonstration Center will coordinate statewide training and research to improve the health of the people in rural West Virginia. (*West Virginia University*)

### **Intentional Injury**

### **Rape Prevention and Education**

A nationwide grant program providing resources to states for rape prevention and education programs conducted by rape crisis centers, State sexual assault coalitions, and other public and private nonprofit entities for:

- 1) educational seminars;
- 2) operation of hotlines;
- 3) raining programs for professionals;
- 4) preparation of informational material;
- 5) education and training programs for students and campus personnel designed to reduce the incidence of sexual assault at colleges and universities;
- 6) education and training to increase awareness about drugs to facilitate rapes or sexual assaults; and
- 7) other efforts to increase awareness about, or to help prevent, sexual assault, including efforts to increase awareness in underserved communities and awareness among individuals with disabilities.

(West Virginia Department of Health and Human Resources)

Notes

Notes

Notes