State Injury Profile for Kansas

The CDC State Injury Profiles

Gathering and sharing reliable data about the broad range of public health problems is among the many ways the Centers for Disease Control and Prevention protect the safety and health of Americans.

Policy makers and health care workers need access to the best, most current data available so they can make informed decisions about where to allocate limited resources to prevent diseases and injuries. Yet, many people find statistics difficult to understand and interpret. This State Injury Profile offers an easier way to look at statistics. Through maps and graphs, the Profile clearly shows how this state compares with others in the nation and what injury problems are most pressing.

CDC's National Center for Injury Prevention and Control gathers data about a broad range of intentional and unintentional injuries or what many people call 'violence' and 'accidents.' Injuries affect everyone. Injury is the leading cause of death for all Americans ages one to 34, and injury remains one of the leading causes of death, no matter how long someone may live.

Maps and graphs in this State Injury Profile show this state's death rates from in falls, poisoning, drowning, suffocation, fires and burns, suicide, homicide, traumatic brain injury and injuries related to firearms. The graphics show how this state compares with others and with mortality rates in the United States as a whole. You will also find a table showing the Ten Leading Causes of Death for the United States and for this state. **New this year** is a county-by-county map showing locations with higher death rates for each type of injury.

In addition to injury data, you'll also find a list of all CDC-funded injury prevention and research programs in this state for 2001.

DEPARTMENT OF HEALTH AND HUMAN SERVICES

Centers for Disease Control and Prevention National Center for Injury Prevention and Control

To learn more

After you page through the State Injury Profile, if you want to know more, CDC has made it easy for you to find additional information about any injury and public health. Simply visit **www.cdc.gov/ncipc**. Or call the CDC National Center for Injury Prevention and Control, Office of Planning, Evaluation and Legislation at 1-770-488-4936.

These other resources offered or funded by the CDC may also interest you:

General information about injury in America

Customized data reports, www.cdc.gov/ncipc/wisqars

Consumer facts and tip sheets, **www.cdc.gov/ncipc/safeusa** or call the SafeUSA hotline toll free at 1-800-252-7751.

Intentional Injury

National Resource Center on Domestic Violence, 1-800-537-2238

National Sexual Violence Resource Center, **www.nsvrc.org**, or call 1-877-739-3895

National Violence Against Women Prevention Research Center, www.violenceagainstwomen.org, or call 1-843-792-2945

National Youth Violence Prevention Resource Center, **www.safeyouth.org**, or call 1-866-SAFEYOUTH (723-3968)

Violence Against Women Electronic Network (VAWnet), www.vawnet.org, or call 1-800-537-2238

,

Unintentional Injury

National Program for Playground Safety, **www.uni.edu/playground**, or call 1-800-554-PLAY (7529)

National Resource Center on Aging and Injury, www.nrcai.org or call 1-619-594-0986

State Injury Profile for Kansas 1989-1998

SAFER·HEALTHIER·PEOPLE™

United States 10 Leading Causes of Deaths by Age Group: 1996-1998

	Age Groups										
Rank	<1	1-4	5-9	10-14	15-24	25-34	35-44	45-54	55-64	65+	Total
1	Congenital Anomalies 18,771	Unintentional Injuries 6,087	Unintentional Injuries 4,666	Unintentional Injuries 5,392	Unintentional Injuries 40,525	Unintentional Injuries 37,468	Malignant Neoplasms 51,170	Malignant Neoplasms 135,803	Malignant Neoplasms 260,166	Heart Disease 1,824,785	Heart Disease 2,185,194
2	Short Gestation 11,928	Congenital Anomalies 1,791	Malignant Neoplasms 1,557	Malignant Neoplasms 1,514	Homicide 18,200	Suicide 16,898	Unintentional Injuries 43,925	Heart Disease 105,367	Heart Disease 198,361	Malignant Neoplasms 1,150,087	Malignant Neoplasms 1,620,642
3	SIDS 8,863	Malignant Neoplasms 1,227	Congenital Anomalies 662	Suicide 918	Suicide 12,679	Homicide 15,068	Heart Disease 40,037	Unintentional Injuries 31,208	Bronchitis Emphysema Asthma 30,317	Cerebro- vascular 419,998	Cerebro- vascular 478,181
4	Respiratory Distress Synd. 3,958	Homicide 1,194	Homicide 523	Homicide 908	Malignant Neoplasms 4,976	HIV 14,953	HIV 26,456	Cerebro- vascular 17,196	Cerebro- vascular 29,005	Bronchitis Emphysema Asthma 283,777	Bronchitis Emphysema Asthma 327,640
5	Maternal Complications 3,836	Heart Disease 643	Heart Disease 413	Congenital Anomalies 613	Heart Disease 3,124	Malignant Neoplasms 13,837	Suicide 20,308	Liver Disease 16,797	Diabetes 25,504	Pneumonia & Influenza 235,529	Unintentional Injuries 288,427
6	Placenta Cord Membranes 2,870	Pneumonia & Influenza 494	Pneumonia & Influenza 218	Heart Disease 560	Congenital Anomalies 1,252	Heart Disease 9,843	Homicide 11,138	Suicide 14,916	Unintentional Injuries 21,316	Diabetes 142,639	Pneumonia & Influenza 262,047
7	Perinatal Infections 2,348	Septicemia 245	HIV 194	Bronchitis Emphysema Asthma 287	HIV 883	Cerebro- vascular 2,068	Liver Disease 10,518	Diabetes 12,979	Liver Disease 15,844	Unintentional Injuries 95,191	Diabetes 189,154
8	Unintentional Injuries 2,323	HIV 233	Bronchitis Emphysema Asthma 159	Pneumonia & Influenza 180	Bronchitis Emphysema Asthma 677	Diabetes 1,903	Cerebro- vascular 8,159	HIV 12,892	Pneumonia & Influenza 11,228	Alzheimer's Disease 65,647	Suicide 92,013
9	Pneumonia & Influenza 1,358	Perinatal Period 210	Benign Neoplasms 134	Cerebro- vascular 140	Pneumonia & Influenza 638	Pneumonia & Influenza 1,633	Diabetes 5,622	Bronchitis Emphysema Asthma 8,467	Suicide 8,834	Nephritis 65,296	Nephritis 75,817
10	Intrauterine Hypoxia 1,341	Benign Neoplasms 188	Cerebro- vascular 102	HIV 139	Cerebro- vascular 533	Liver Disease 1,592	Pneumonia & Influenza 4,255	Pneumonia & Influenza 6,493	Septicemia 5,704	Septicemia 54,428	Liver Disease 75,414

United States Total Number of Injury Deaths

Cause	Deaths	Percent
Unintentional Injury	288,427	65.6%
Intentional	<u>151,102</u>	34.4%
Total (1996-1998)	439,529	100.0%

Average Number of Injury Deaths per Year In the United States = 146,510

Kansas 10 Leading Causes of Deaths by Age Group: 1996-1998

	Age Groups										
Rank	<1	1-4	5-9	10-14	15-24	25-34	35-44	45-54	55-64	65+	Total
1	Congenital Anomalies 221	Unintentional Injuries 77	Unintentional Injuries 53	Unintentional Injuries 69	Unintentional Injuries 526	Unintentional Injuries 376	Malignant Neoplasms 455	Malignant Neoplasms 1,074	Malignant Neoplasms 2,299	Heart Disease 18,793	Heart Disease 21,721
2	Short Gestation 118	Homicide 22	Malignant Neoplasms 21	Suicide 19	Suicide 171	Suicide 181	Unintentional Injuries 398	Heart Disease 856	Heart Disease 1,621	Malignant Neoplasms 11,614	Malignant Neoplasms 15,673
3	SIDS 108	Malignant Neoplasms 18	Congenital Anomalies 5	Malignant Neoplasms 17	Homicide 167	Malignant Neoplasms 108	Heart Disease 322	Unintentional Injuries 270	Bronchitis Emphysema Asthma 343	Cerebro- vascular 4,961	Cerebro- vascular 5,426
4	Maternal Complications 60	Congenital Anomalies 17	Heart Disease 3	Congenital Anomalies 8	Malignant Neoplasms 61	Homicide 104	Suicide 224	Suicide 135	Cerebro- vascular 255	Bronchitis Emphysema Asthma 3,129	Bronchitis Emphysema Asthma 3,601
5	Placenta Cord Membranes 26	Heart Disease 4	Homicide 3	Homicide 7	Heart Disease 27	Heart Disease 75	Homicide 88	Cerebro- vascular 125	Diabetes 226	Pneumonia & Influenza 2,688	Unintentional Injuries 3,238
6	Unintentional Injuries 25	Septicemia 4	Benign Neoplasms 2	Heart Disease 4	Bronchitis Emphysema Asthma 8	HIV 62	HIV 63	Liver Disease 111	Unintentional Injuries 218	Diabetes 1,425	Pneumonia & Influenza 2,884
7	Respiratory Distress Synd. 24	Anemias 3	Bronchitis Emphysema Asthma 2	Cerebro- vascular 3	Congenital Anomalies 7	Congenital Anomalies 19	Liver Disease 63	Diabetes 109	Liver Disease 115	Unintentional Injuries 1,226	Diabetes 1,822
8	Neonatal Hemorrhage 20	Pneumonia & Influenza 3	Cerebro- vascular 2	Pneumonia & Influenza 3	Pneumonia & Influenza 7	Diabetes 16	Cerebro- vascular 58	Bronchitis Emphysema Asthma 84	Pneumonia & Influenza 90	Nephritis 908	Nephritis 1,006
9	Perinatal Infections 17	9 Tied	5 Tied	Hernia 2	Benign Neoplasms 4	Cerebro- vascular 15	Diabetes 42	Pneumonia & Influenza 39	Suicide 71	Athero- sclerosis 807	Suicide 979
10	Intrauterine Hypoxia 10	9 Tied	5 Tied	4 Tied	Nephritis 4	Liver Disease 12	Pneumonia & Influenza 36	Homicide 38	Nephritis 49	Alzheimer's Disease 752	Athero- sclerosis 818

Kansas Total Number of Injury Deaths						
<u>Cause</u>	Deaths	Percent				
Unintentional Injury	3,238	69.2%				
Intentional Injury	<u>1,440</u>	<u>30.8%</u>				
Total (1996-1998)	4,678	100.0%				

Average Number of Injury Deaths per Year In Kansas = 1,559 1996-1998 Leading Causes of Death

Unintentional Injury

United States Unintentional Injury	,	Kansas Only Unintentional Injury			
Deaths 127,053	Percent 44.1%	Cause MV Traffic	<u>Deaths</u> 1,545	Percent 47.7%	
30,474	12.4% 10.6% 4.6%	Suffocation	486 190 155	15.0% 5.9% 4.8%	
12,416 10,809 <u>58,605</u>	4.3% 3.7% _20.3%	Drowning Other Causes	120 <u>742</u> 3,238	3.7% <u>22.9%</u> 100.0%	
	Deaths 127,053 35,745 30,474 13,325 12,416 10,809 58,605	Deaths Percent 127,053 44.1% 35,745 12.4% 30,474 10.6% 12,416 4.3% 10,809 3.7% 58,605 20.3%	Deaths Percent Cause 127,053 44.1% MV Traffic 35,745 12.4% Fall 30,474 10.6% Suffocation 13,325 4.6% Poisoning 12,416 4.3% Drowning 10,809 3.7% Other Causes	Dintentional Injury Unintentional Injury Deaths Percent Cause Deaths 127,053 44.1% MV Traffic 1,545 35,745 12.4% Fall 486 30,474 10.6% Suffocation 190 13,325 4.6% Poisoning 155 12,416 4.3% Drowning 120 10,809 3.7% Other Causes 742 58,605 20.3% 3,238	

Intentional Injury

	United States Suicide	
Cause Firearm Suffocation Poisoning Other Causes	Deaths 53,156 16,469 15,280 7,108 92,013	Percent 57.8% 17.9% 16.6% <u>7.7%</u> 100.0%

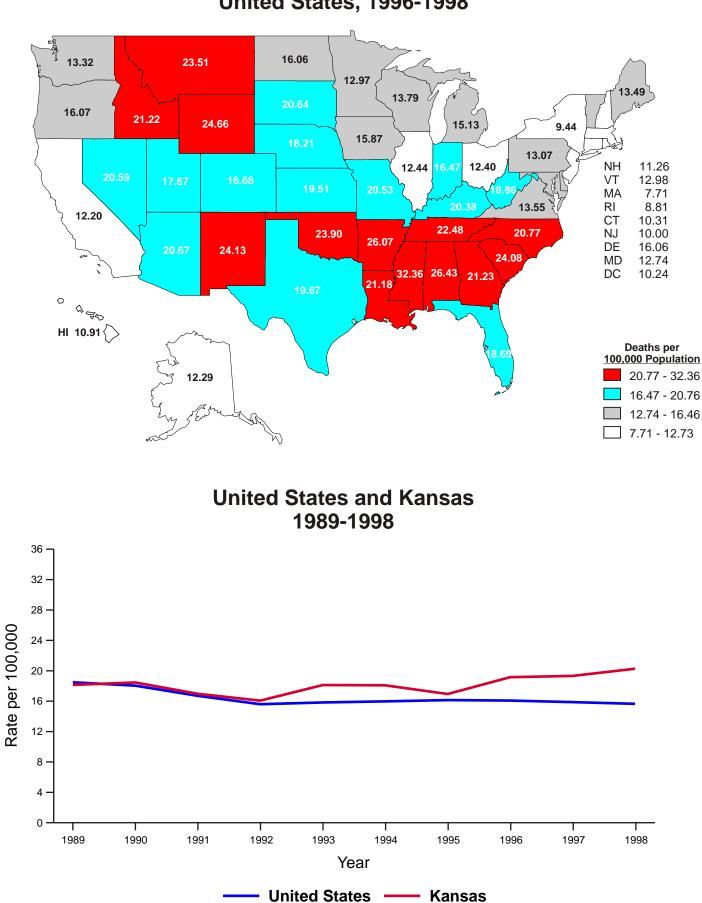
	Kansas Only Suicide	
Cause	Deaths	Percent
Firearm	590	60.3%
Poisoning	170	17.4%
Suffocation	168	17.2%
Other Causes	<u>51</u>	<u> </u>
	979	100.1%

United States Homicide and Legal Intervention

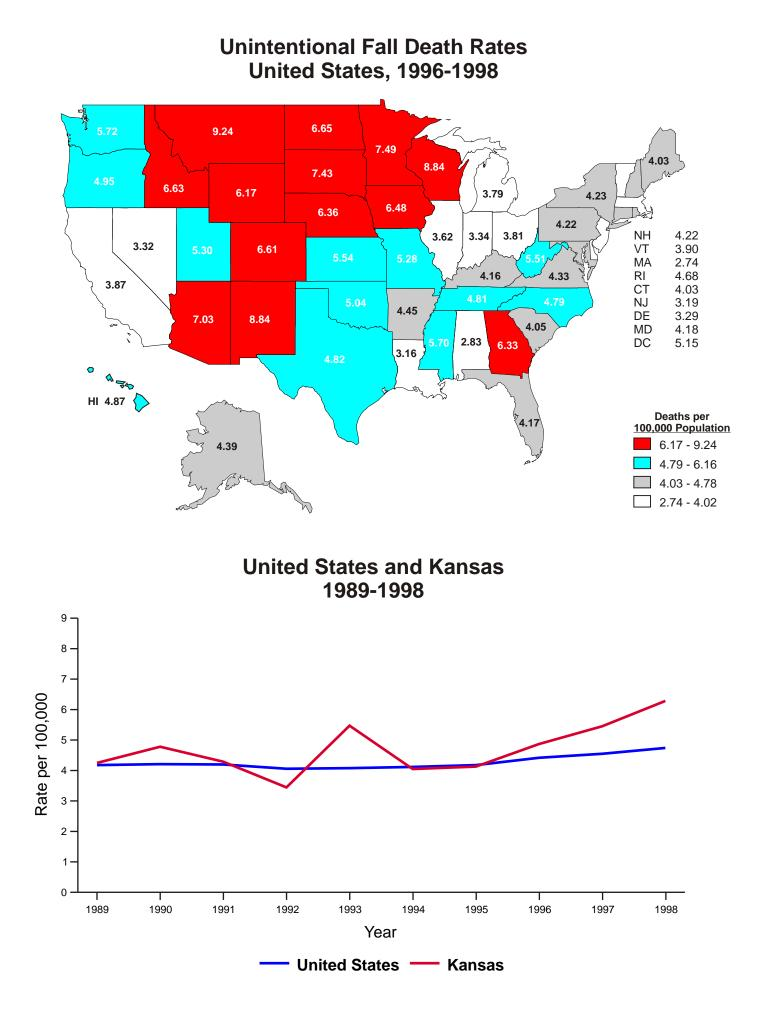
<u>Cause</u>	Deaths	Percent
Firearm	39,951	67.6%
Cut/Pierce	6,955	11.8%
Suffocation	2,147	3.6%
Other Causes	<u> 10,036</u> 59,089	<u> 17.0%</u> 100.0%

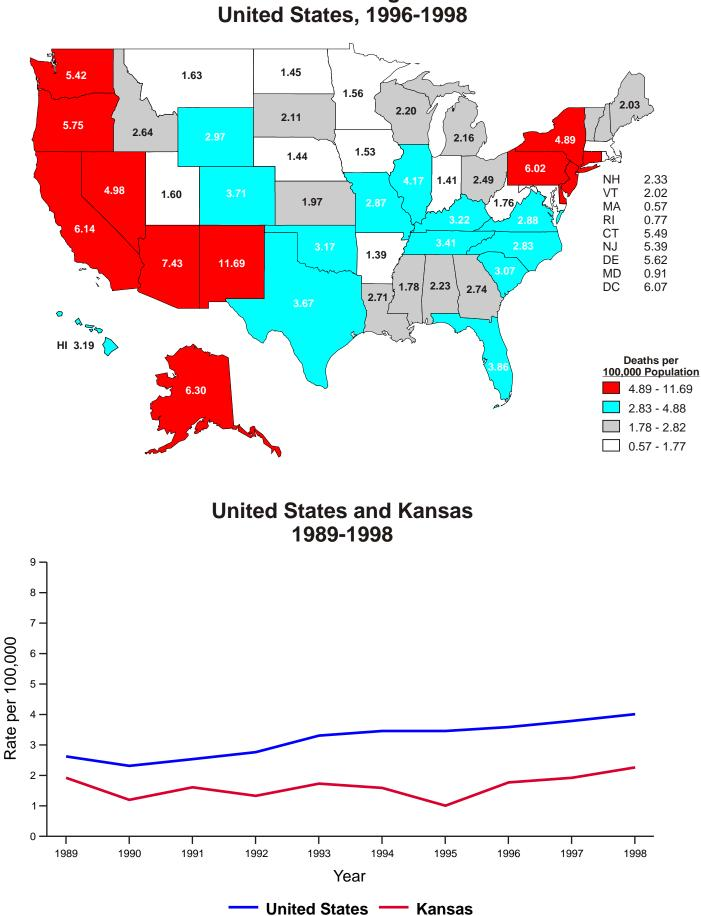
Kansas Only Homicide and Legal Intervention

<u>Cause</u>	Deaths	Percent
Firearm	320	69.4%
Cut/Pierce	42	9.1%
Suffocation	25	5.4%
Other Causes	_74	16.1%
	461	100.0%

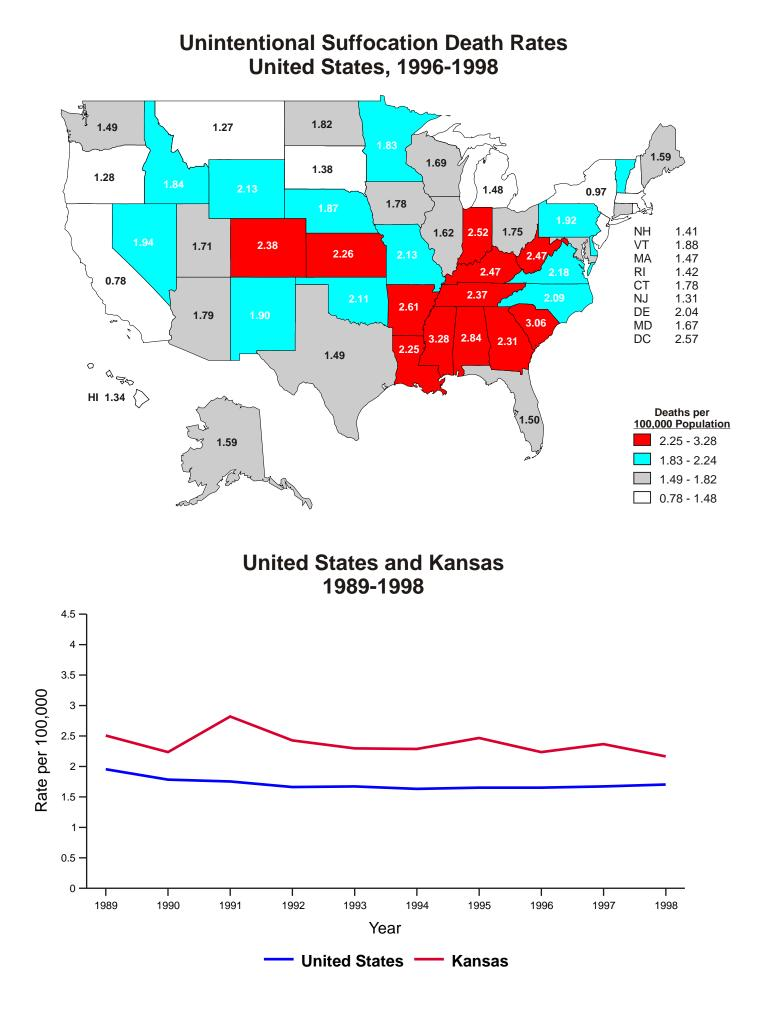


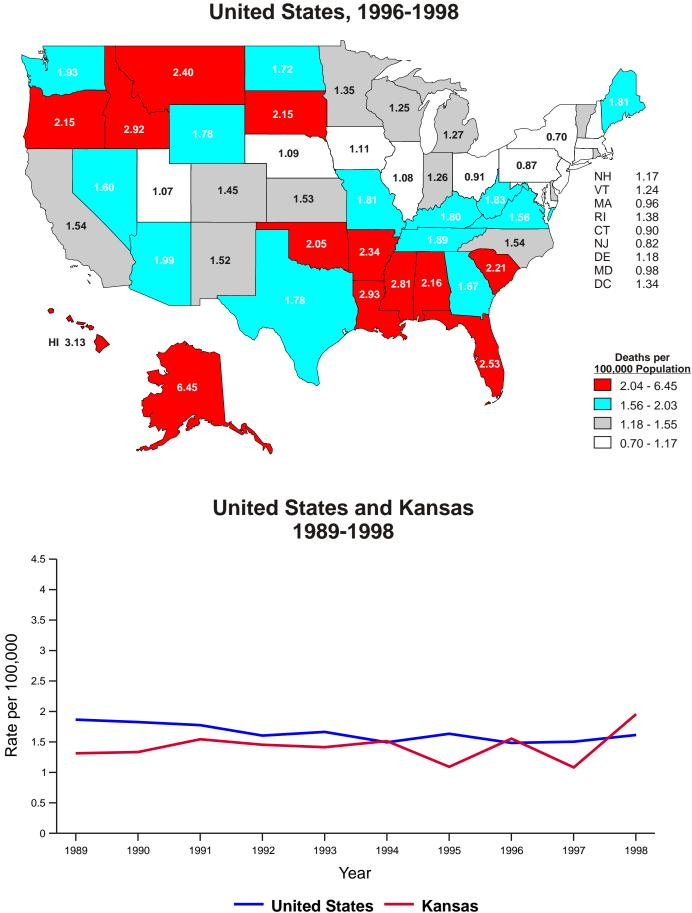
Unintentional Motor Vehicle, Traffic-Related Death Rates United States, 1996-1998



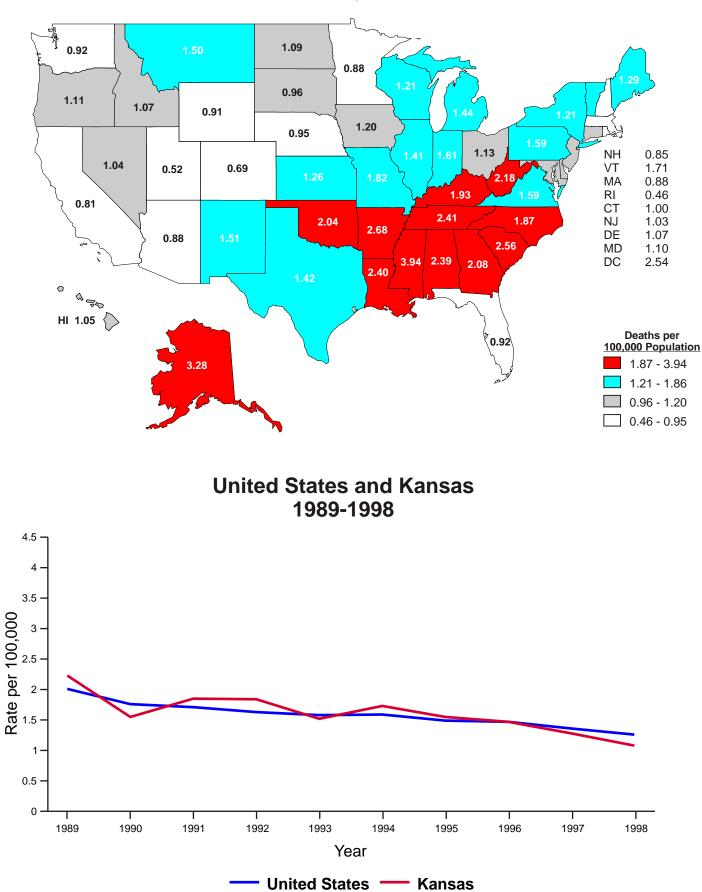


Unintentional Poisoning Death Rates

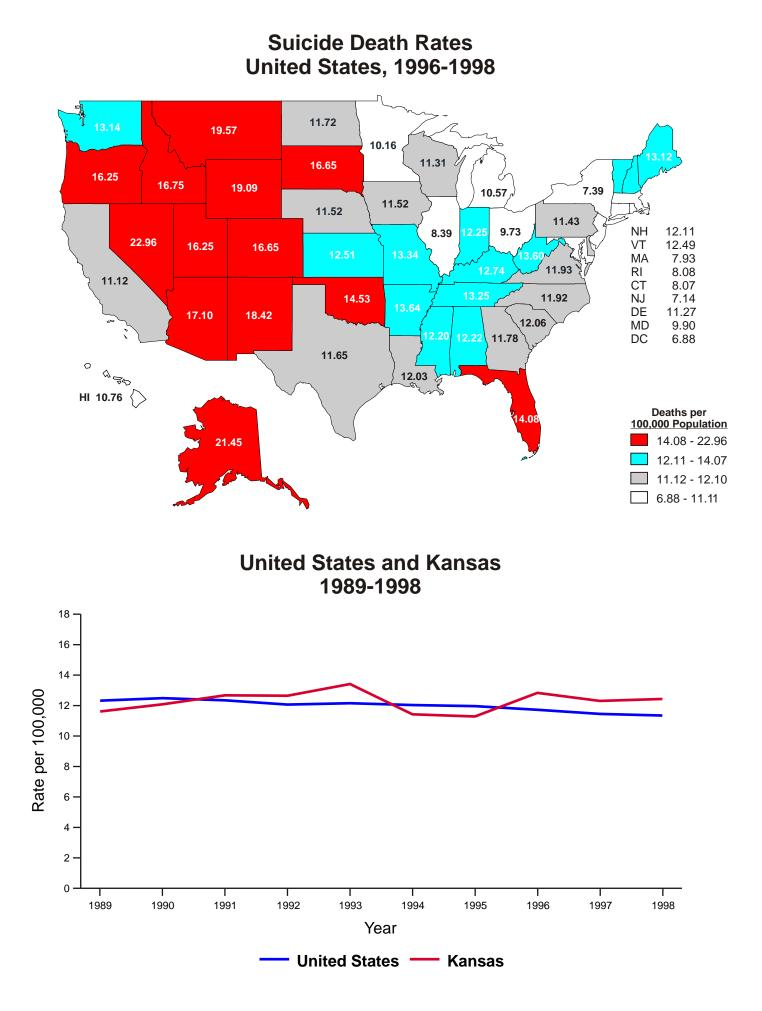


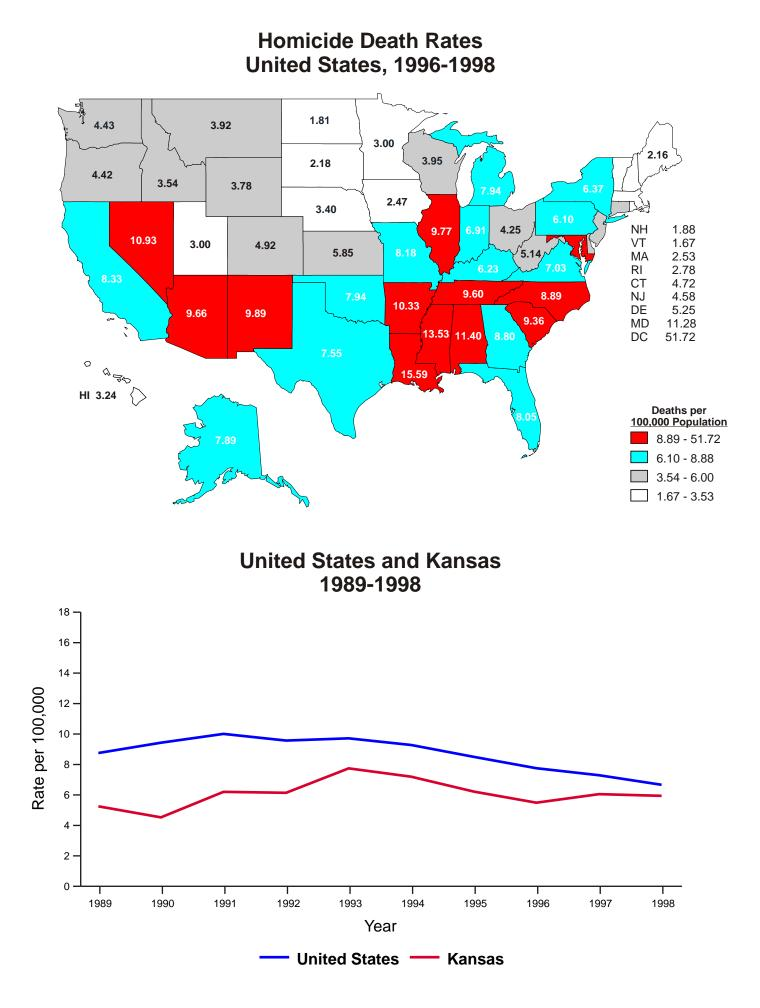


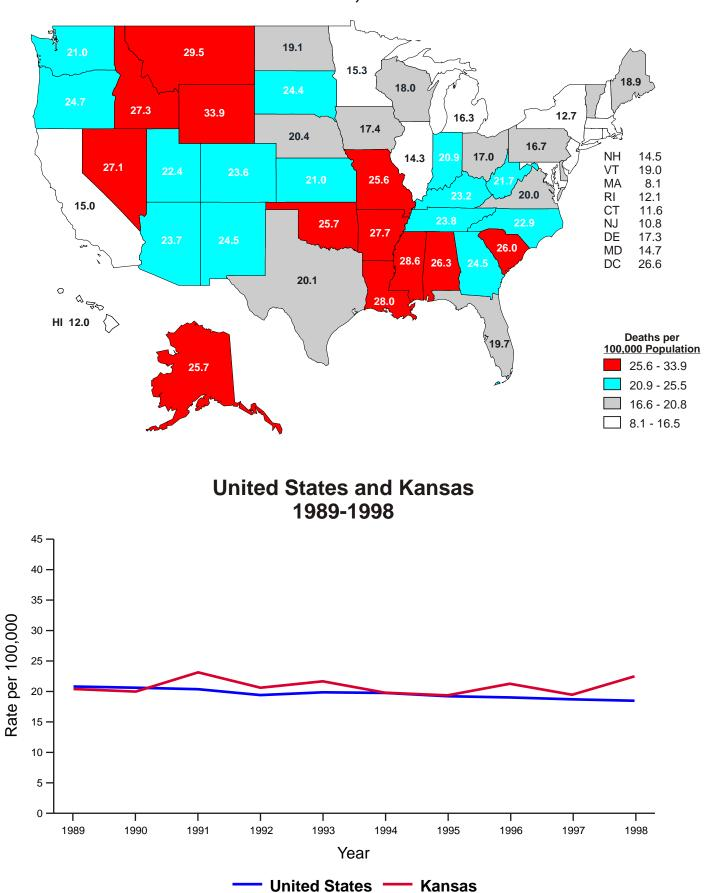
Unintentional Drowning Death Rates United States, 1996-1998



Unintentional Fire and Burn-Related Death Rates United States, 1996-1998

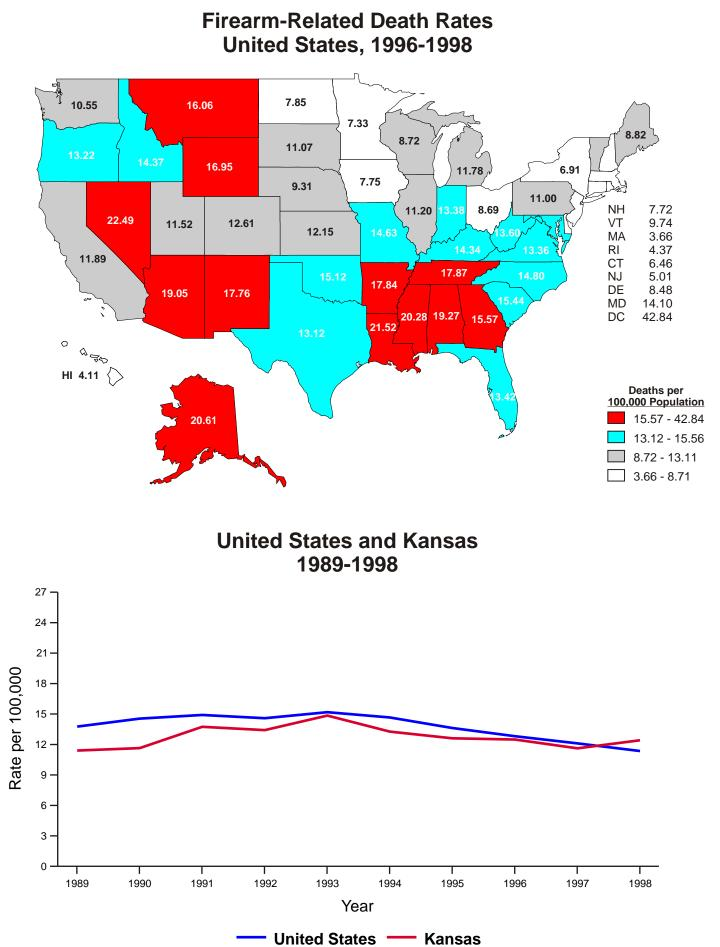






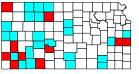
Traumatic Brain Injury-Related Death Rates* United States, 1996-1998

* Includes unintentional and intentional deaths from motor vehicles, firearms, falls, and other causes (of determined and undetermined intent).



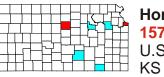
* Includes deaths from firearm suicide, firearm homicide, unintentional firearm-related deaths, and firearm-related deaths of undetermined intent.

Kansas 1989-1998



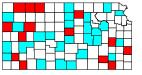
Motor Vehicle

466 Deaths/Year U.S. 16.4 KS 18.1 Excess Deaths/Year **44**

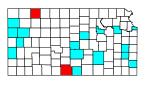


Homicides 157 Deaths/Year U.S. 8.7

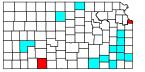
6.1



Falls131 Deaths/YearU.S.4.3KS4.8Excess Deaths/Year12

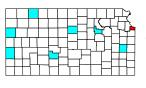


Suicides 310 Deaths/Year U.S. 12.0 KS 12.3 Excess Deaths/Year 7

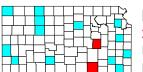


Fires/Burns

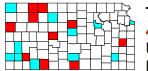
44 Deaths/Year U.S. 1.6 KS 1.7 Excess Deaths/Year 2



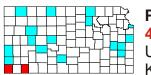
Firearms					
325 Deaths/Year					
U.S.	13.7				
KS	12.7				



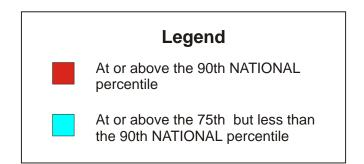
Drownings					
37 Dea	ths/Year				
U.S.	1.7				
KS	1.4				



Traumatic Brain Injury 475 Deaths/Year U.S. 18.5 KS 18.4



Poisonings42 Deaths/YearU.S.3.2KS1.6



CDC-Funded Injury Control Projects

SAFER·HEALTHIER·PEOPLE™

CDC-Funded Injury Control Projects in KANSAS

CDC's National Center for Injury Prevention and Control (NCIPC) funds three programs in Kansas to build the state's ability to keep its citizens safe. All are managed by the state health department.

Core Injury Programs

State-Based Core Injury Program Development

Kansas is one of 23 states receiving CDC funding to establish a point of coordination for injury control efforts, assess injury data and surveillance resources within the state, and develop a state injury control plan. A core injury development program is a cooperative effort to develop or strengthen the capacity of state public health agencies to prevent and control injuries. These programs possess some combination of these features and tools:

- 1) injury prevention coordinator;
- 2) up-to-date profile of injuries within the state from existing data sources;
- 3) advisory structure to facilitate collaboration with public and private sector groups;
- 4) relationships with organizations, agencies, and individuals interested or experienced in injury prevention or control; and
- 5) a current plan for injury prevention and control based on the state's priorities.

The enhanced program will evaluate and strengthen the Kansas Injury Prevention Program's capacity in both programs and surveillance. (*Kansas Department of Health and Environment*)

Unintentional Injury

Prevention of Fire-Related Injuries

Staff from the Healthy Start Program, Parents as Teachers, and Home Health Care Services will implement an in-home intervention to increase the number of homes with adequate smoke alarm coverage and to increase residents' abilities to prevent fire-related injuries. Together with the American Red Cross, Boy Scouts of America, Southern Baptist Ministries, and local fire departments, these groups will also provide fire safety education addressing proper placement and maintenance of smoke alarms and the importance of developing and practicing an escape plan. In addition, local coalitions will examine the fire prevention needs of the entire community and of specific groups within the community. (*Kansas Department of Health and Environment*)

Intentional Injury

Rape Prevention and Education

A nationwide grant program providing resources to states for rape prevention and education programs conducted by rape crisis centers, State sexual assault coalitions, and other public and private nonprofit entities for:

- 1) educational seminars;
- 2) operation of hotlines;

- 3) training programs for professionals;
- 4) preparation of informational material;
- 5) education and training programs for students and campus personnel designed to reduce the incidence of sexual assault at colleges and universities;
- 6) education and training to increase awareness about drugs to facilitate rapes or sexual assaults; and
- 7) other efforts to increase awareness about, or to help prevent, sexual assault, including efforts to increase awareness in underserved communities and awareness among individuals with disabilities.

(Kansas Department of Health and Environment)

Notes

Notes