Summary of Water Supply Conditions as of 02/28/07

(Click on hyperlinks to view information graphically.)

Precipitation averages 8.15 inches for February on the Northern Sierra Eight Station Index. The water year average is 50 inches. January was only 15 percent of its monthly average. This month, 13.21 inches were recorded, which is approximately 162 percent of the monthly average. The percent of water year average has nearly doubled since January. The Snow Pack in the Northern and Central Sierra is 63 and 57 percent of the April 1st average, but 71 and 60 percent of the average to date, respectively.

Reservoir Storage is above the 15-year averages for all facilities, except for San Luis, which is at 85 percent. Gains were made at all reservoirs with Shasta accumulating the most inflow since the end of last month. Folsom and New Melones are slightly encroached into flood control space, but that is likely to remain while conditions stay dry.

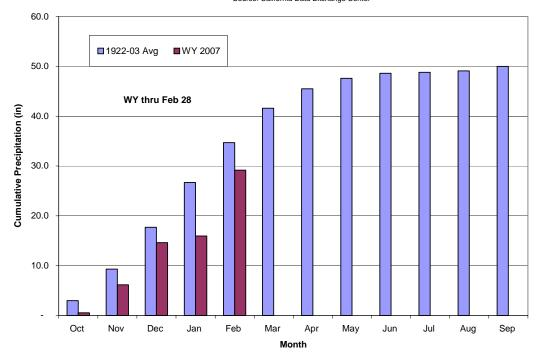
River Releases are above their 15-year medians for the Stanislaus, but below for Trinity, Sacramento and American.

Water Supply Forecasts for the Sacramento River Index, Water Year 2007 were updated March 8th based upon March 1st conditions. The precipitation received at the end of February, shows in the revised forecasts. The 50 percent or "most likely" forecast went from 10.6 (57 percent of average) to 12.1 (65 percent of average). The 90 percent or "dry" forecast went from 7.5 (40 percent of average) to 9.8 (53 percent of average). Still, conditions remain dry.

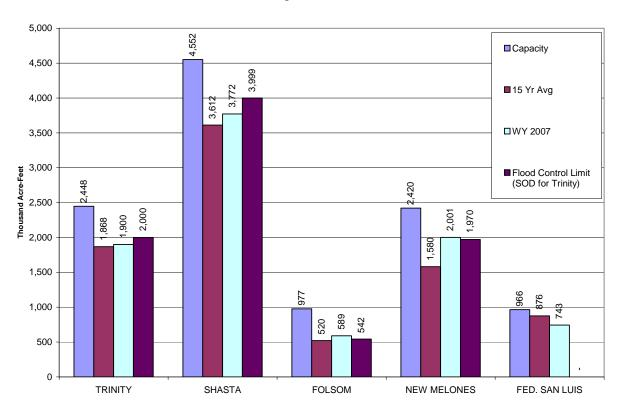
			02/28/07	01/31/07	Change
8 Station Index	(% of WY Avg to Date)		59%	32%	27%
Snow Pack -		North	63%	39%	24%
(Percent of April 1 Average) Central		57%	35%	22%	
			02/28/07	01/31/07	Change
River Releases -	Trinity		289	301	(12)
(Mean Daily cfs)	Sacramento		4,529	4,983	(454)
	American		1,753	1,674	79
	Stanislaus		1,505	876	629
			02/28/07	01/31/07	Change
Reservoir Storage -	Trinity		1,900	1,801	99
(Thousand AF)	Shasta		3,772	3,374	398
	Folsom		589	468	121
	New Melones		2,001	1,977	24
	Federal San Luis		743	778	(35)
			02/28/07	01/31/07	Change
Reservoir Inflow -	Trinity		311	193	118
(WY to Date in TAF)	Shasta		1,984	1,354	630
	Folsom		611	383	228
	New Melones		262	197	65
			02/28/07	01/31/07	Change
Precipitation	Trinity at Fish Hatchery		17.13	13.03	4.10
(accumulated in.)	Sacramento at Shasta D	am	32.78	20.04	12.74
	American at Blue Canyo	n	42.67	23.50	19.17
	Stanislaus at New Melon	ies	15.44	8.26	7.18

Northern Sierra Eight Station Index Mt Shasta City, Shasta Dam, Mineral, Brush Creek RS Quincy, Sierraville RS, Pacific House, Blue Canyon

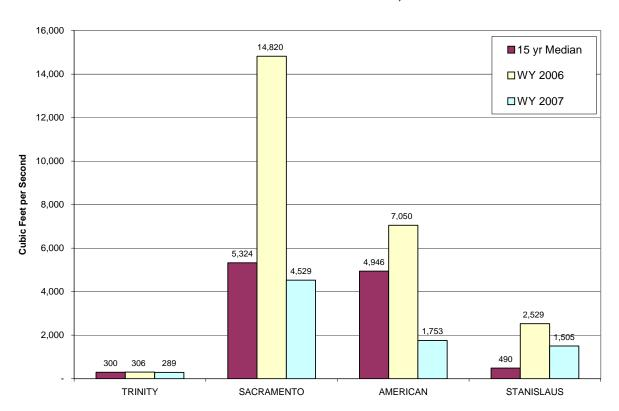
Source: California Data Exchange Center



Reservoir Storage as of FEBRUARY 28, 2007



River Releases as of FEBRUARY 28, 2007



WY 2007
SACRAMENTO RIVER UNIMPAIRED RUNOFF
(SACRAMENTO RIVER INDEX)

