

A Guide to Federal Government ACH Payments and Collections






Table of Contents

Enrollment	1-1	new PDF
ACH Payment Processing	2-1	new PDF
Nonreceipt	3-1	new PDF
Returns	4-1	new PDF
Reclamations	5-1	
Notification of Change	6-1	new PDF
Collections	7-1	new PDF
Contacts	8-1	new PDF
Glossary	9-1	new PDF

Introduction

elcome to the Green Book — a comprehensive guide for financial institutions that receive ACH payments from the Federal government, and send payments (i.e. collections) to the Federal government.

Today, the vast majority of Federal payments and collections are made via the ACH. With very few exceptions, Federal government ACH transactions continue to be subject to the same rules as private industry ACH payments. As a result, the Green Book continues to get smaller in size and is designed to deal primarily with exceptions or issues unique to Federal government operations.

Federal agency contact information is included and, since so much information is available via the Internet, web site addresses are included where appropriate. The Green Book continues to be available on the Internet at www.fms.treas.gov/greenbook and chapters can be printed as Portable Display Format (PDF) documents. We no longer print and mail hard copies. So, we encourage you to visit the web site for updates and news relevant to Federal government ACH transactions.

The ACH regulation, 31 CFR 210, provides the basis for most of the information contained in the Green Book. However, there are other regulations that impact Federal government ACH payments. The following table summarizes these regulations:

Regulation	Governs	Developed and maintained by:
31 CFR Part 210	Federal Government Participation in the Automated Clearing House	Financial Management Service
31 CFR Part 208	Management of Federal Agency Disbursements	Financial Management Service
31 CFR Part 203	Payment of Federal Taxes and the Treasury Tax and Loan Program	Financial Management Service
31 CFR Part 370	Electronic Transactions and Funds Transfers Relating to United States Securities	Bureau of the Public Debt

We still occasionally get asked, "Why green?" It is really simple. The first publication issued in 1975 dealing with the Direct Deposit of Federal government payments, when the ACH network was in its infancy, had a green cover. More than thirty years later, the world of Federal government payments has changed, but the Green Book is still green! We hope you incorporate the Green Book into your daily operations and visit us frequently.

Department of the Treasury Financial Management Service August 2007

1 Enrollment for Federal Payments

Overview

Financial Institutions can play a key role in assisting recipients of federal payments to enroll in Direct Deposit with their paying agency. This chapter is a guide to the various enrollment methods available for both consumer and corporate recipients. Institutions who choose to process their own enrollments electronically may do so through the Automated Clearing House (ACH) system. Through the use of the ENR code in the ACH system, Financial institutions expedite the processing and transfer of the enrollment information to governmental paying agencies. There are several enrollment options:

- 1. Enroll customers in lobby, batch and submit ENR enrollments through ACH from the Financial Institution
- 2. Financial Institution can enroll on the *Go Direct!*® website to enter enrollments for customers
- 3. Financial Institution can call the *Go Direct* 800 number for immediate enrollment of customers
- 4. Enrollment using FMS Form 1200 for SSA/SSI, RRB, and OPM payments and Direct Deposit Sign Up Form SF 1199A for other Federal payments, or the ACH Vendor/Miscellaneous Payment Enrollment Form SF 3881 for corporate vendor payments)

Errors in the Direct Deposit enrollment process are the primary cause of misdirected payments. Financial institutions will be held liable for providing incorrect enrollment information and should, therefore, carefully review all Direct Deposit enrollment procedures.

In this Chapter...

A.	Automated Enrollment/ENR	
	Payment Cycling	
B.	Simplified Enrollment	1-5
	Telephone Enrollment	1-5
	Paper Form Enrollment	1-5
	Enrollment Methods for Specific Payments	1-6
	Allotments, Federal Salary, and Federal Employment Related Payments	1-8
	When Should Direct Deposit Begin Once it has been Initiated?	1-8
	Simplified Enrollment for IRS Tax Refunds	1-9
	Railroad Retirement Board	1-10
	Social Security Administration	1-10
	Office of Personnel Management	1-10
	TreasuryDirect (Bureau of the Public Debt)	1-11
	H/HH Savings Bonds Interest Payments	1-11
	Veterans Affairs Direct Deposit (VA)	1-12
C.	Paper Enrollment Methods	1-13
	FMS Form 1200	
	Sample Form 1200	1-17
	SSA Single Payee Example	1-19
	SSA Representative Payee Example	1-20
D.	Direct Deposit Sign-Up Form (SF 1199A)	1-21
	How to Complete the SF 1199A	1-21
	Section 1	1-21
	Claim Number Prefix	1-21
	Claim Number	1-21
	Claim Number Suffix	1-21
	Claim/Payroll ID Table	1-22
	When Using Witnesses	1-24
	Power-of-Attorney	1-24
	Section 2	1-24
	Section 3	1-24
	What Actions Should Be Taken Before Filing the SF 1199A?	1-24
	Important Information for New Direct Deposit Recipients	1-25
	How Are Forms Distributed?	1-26

	What to do if Direct Deposit does not Begin	1-26
	Direct Deposit Sign-Up Form (SF 1199A) Sample	1-27
	SF 1199A Examples	1-28
E.	Federal Financial EDI (FEDI) Payments/Vendor Payments	1-29
	Overview	1-29
	Delivery of Remittance Information	1-29
	Enrollment	1-30
	Enrollment Checklist	1-30
	How to Complete the Enrollment Form	1-31
	Agency Information	1-31
	Payee/Company Information	1-31
	Financial Institution Information	1-31
	Form Distribution	1-31
	Pointers for Completing SF 3881 Form	1-32
	Sample ACH/Vendor Miscellaneous Payment Enrollment Form (SF 3881)	1-33
F.	Enrollment Desktop Guide	1-35
	ENR Tips and Information Checklist	
	Federal Agency Addresses and Phone Numbers	
G.	Automated Standard Application for Payments (ASAP)	1-56
	General Information	1-56
	Financial Institution Role	1-56
H.	Termination of Enrollment	1-56
	Termination by the Recipient	1-57
	Courtesy Notice	1-57
	Termination by the Financial Institution	1-57
	Recipient Notice to the Federal Agency	1-57

A. Automated Enrollment (ENR)

Automated enrollment is a convenient method for financial institutions to use the Automated Clearing House (ACH) network to transmit Direct Deposit enrollment information directly to Federal agencies for benefit payments. An ENR entry is a non-dollar entry sent through the ACH by any Receiving Depository Financial Institution (RDFI) to a Federal government agency participating in the ENR program.

ENR is the enrollment method preferred by Federal benefit agencies. The ENR reduces errors in the enrollment process and allows Direct Deposit payments to begin sooner than paper enrollment methods.

An ENR should be used when the recipient is executing a new authorization. This may represent a first-time sign-up for Direct Deposit or a change in financial institutions. The ENR should not be used for changes to existing Direct Deposit enrollments. To change financial institution data for an existing Direct Deposit enrollment, you must use a Notification of Change (NOC). An NOC represents a correction in account information within the existing authorization. (Refer to Chapter 6 for more information on NOCs.)

Enrollments received and accepted by the paying agency at least 10 business days prior the customer's next scheduled payment date will generally allow the recipient's next month's payment by Direct Deposit.



Note: Please refer to your current NACHA ACH Rules for formats and instructions.

Go Direct Online Enrollment Option for Financial Institutions

In addition to the Automated ENR option, Financial Institutions can also choose to take advantage of enrollment via the Go Direct website, <u>www.GoDirect.org</u>. The Go Direct campaign is a national campaign sponsored by the U.S. Treasury and the Federal Reserve that is aimed at increasing the use of Direct Deposit for Federal benefit check recipients. By utilizing the Go Direct website, Financial Institutions can create a secure UserID/password (profile) that will allow for repeated enrollments for customers to be completed very easily. Please review the Go Direct User Guide for Financial Institutions (https://www.godirect.gov/

SignUp/Org/UserGuide/Go%20Direct%20User%20Guide%20Fl.pdf).

Enrollments submitted through the Go Direct enrollment site will be verified and submitted to the respective paying agencies by the Go Direct Processing Center. The Go Direct Processing Center is housed and operated in a secure Federal Reserve facility. Financial Institution customers who are enrolled through the web site and successfully verified against paying agency records will receive a Confirmation Notice, by USPS, from the Go Direct Processing Center once the enrollment is ready to be transmitted to their paying agency. Financial Institution customers whose enrollments can not be verified or processed will be contacted by the Go Direct Processing Center via letter delivered by USPS.

All reject or return item processing for these items is handled by the Research Division of the Processing Center. Financial institutions electing to submit enrollments electronically through Go Direct are relieved of the obligation of processing ENR return items (refer to: Appendix - Enrollments - Return Items).

SSA Payment Cycling

Since June 1997, the payment date for newly enrolled Social Security beneficiaries is either the second, third, or fourth Wednesday of the month. These additional payment days alleviate the workload peaks for SSA, FMS, and the financial and business communities. However, in instances where the beneficiary receives both SSA and SSI payments, the payments are issued on the standard 1st and 3rd schedule.

B. Simplified Enrollment

There are a variety of ways for Federal payment recipients to enroll for Direct Deposit without visiting a financial institution.

Telephone Enrollment

As part of the U.S. Treasury sponsored Go Direct program, recipients can be enrolled by calling 1-800-333-1795 (English)/1-800-333-1792 (Spanish), or by visiting www.GoDirect.org, or by completing FMS Form 1200. The Go Direct call center hours of operation are 8:00 am - 8:00 pm ET, Monday through Friday excluding Federal holidays.

NOTICE: Benefit recipients can enroll individually by calling Go Direct at the numbers listed above.

Financial institution representatives (i.e.: new accounts, customer service, etc.) can also assist their customers (recipient's) who wish to enroll by phone. However, when doing so, the benefit recipient - or their representative - must be present when the phone call is made. Go Direct personnel will ask to speak to the recipient or their representative and obtain approval for the 3rd party banking representative to provide their enrollment information. Financial institutions that elect to capture enrollment information on paper or through other means and process after hours or in a back-office environment may not use Go Direct telephone enrollment on behalf of their customer.

Paper Form Enrollment

Recipients who elect to complete FMS paper form 1200 should complete on their own or with assistance of a Financial Institution representative (for the RTN and account number) and mail to:

GoDirect Processing Center U.S.Department of Treasury P.O. Box 650527 Dallas, Texas 75265-0527

The table below shows the Simplified Enrollment procedures for specific payment types.

Enrollment Methods for Specific Payments

Payment Type	Recipient	
Allotments Federal Salary Federal Employment-Related Payments (i.e., Travel Reimbursement, Uniform Allowance, etc.)	Completes an approved form at his/her Federal agency personnel office (e.g., FMS Form 2231, FastStart Direct Deposit). Some Federal employees are able to make changes to Direct Deposit information via telephone using <i>Employee Express</i> . Recipients should contact their servicing personnel	
	office for more information.	
IRS Tax Refunds	Completes the financial institution information section of the IRS Form 1040 during tax preparation.	
	For paper filing completes a U.S. Individual Income Tax Declaration (IRS Form 8453). For electronic filing via IRS <i>e-file</i> completes an 8453OL.	
	Recipients should contact the IRS at 1-800-829-1040 or visit <u>www.irs.gov</u> for more details.	
Railroad Retirement Board (RRB)	As part of the U.S. Treasury sponsored <i>Go Direct</i> program, Financial Institutions can enroll their customers and/or recipients can enroll individually by calling 1-800-333-1795 (English)/ 1-800-333-1792 (Spanish), or by visiting <i>www.GoDirect.org</i> , or by completing FMS Form 1200. The <i>Go Direct</i> call center hours of operation are 8:00 am – 8:00 pm ET, Monday through Friday, excluding Federal Holidays.	
	Additionally, Financial Institutions and/or recipients can contact the nearest RRB field office for more details.	
Social Security (SSA) and Supplemental Security Income (SSI)	As part of the U.S. Treasury sponsored <i>Go Direct</i> program, Financial Institutions can enroll their customers and/or recipients can enroll individually by calling 1-800-333-1795 (English)/ 1-800-333-1792 (Spanish), or by visiting <i>www.GoDirect.org</i> , or by completing FMS Form 1200. The <i>Go Direct</i> call center hours of operation are 8:00 am – 8:00 pm ET, Monday through Friday, excluding Federal Holidays. Additionally, Financial Institutions and/or recipients can enroll by contacting the SSA at 1-800-SSA-1213 (1-800-772-1213).	

Simplified Enrollment Methods (continued)

Payment Type	Recipient	
Office of Personnel Management (OPM) Form	As part of the U.S. Treasury sponsored <i>Go Direct</i> program, Financial Institutions can enroll their customer and/or recipients can enroll individually by calling 1-800-333-1795 (English)/1-800-333-1792 (Spanish), or by visiting <i>www.GoDirect.org</i> , or by completing FMS 1200. The <i>Go Direct</i> call center hours of operation are 8:00 am – 8:00 pm ET, Monday through Friday, excluding Federal Holidays.	
Note: OPM does not allow ENR enrollments for representative payees.	Additionally, Financial Institutions and/or recipients can call OPM at 1 (888) 767-6738 or (202) 606-0500 in the Washington, DC area,or visit www.opm.gov/retire for details.	
Bureau of the Public Debt TreasuryDirect	Enrolls automatically when he/she establishes a <i>TreasuryDirect</i> account for purchasing Treasury bills, notes, and bonds. Allows for the Direct Deposit of principal and interest payments. Investors use Form PD F 5182, New Account Request, to establish a <i>TreasuryDirect</i> account and to provide Direct Deposit information. Investors use Form PD F 5178, Transaction Request, to change Direct Deposit information. Recipients should contact a designated <i>TreasuryDirect</i> Servicing Office or visit <i>www.treasurydirect.gov</i> for forms	
Veterans Compensation and Pension	and other information. Enrolls at the same time he/she applies for benefits at the VA or at any time after he/she begins receiving benefits.	
<i>Note:</i> VA does not allow ENR enrollments for representative payees.	Recipients should contact the VA National Direct Deposit EFT line at 1 (800) 827-1000 or visit www.vba.va.gov/ro/.muskogee for further details.	
Veterans Education (MGIB)	Enrolls at the same time he/she applies for benefits at the VA or at any time after he/she begins receiving benefits.	
Note: VA does not allow ENR enrollments for representative payees.	Recipients should contact the VA National Direct Deposit EFT line at 1 (800) 827-1000 or visit www.vba.va.gov/ro/.muskogee for further details.	

(continued next page)

Simplified Enrollment Methods (continued)

Payment Type	Recipient
Veterans Life Insurance	Enrolls at the same time he/she applies for benefits at the VA or at any time after he/she begins receiving benefits.
<i>Note:</i> VA does not allow ENR enrollments for representative payees.	Recipients should contact the VA Insurance office at 1 (800) 669-8477 or visit <u>www.insurance.va.gov</u> for further details.

Allotments, Federal Salary, and Federal Employment Related Payments

Recipients who are current Federal employees complete an approved form at their agency personnel office, for military members, servicing pay office. This form may be an SF 1199A or an FMS Form 2231 (*FastStart* Direct Deposit Sign Up) or a similar form used by the employee's agency. The Direct Deposit payments may be for Federal salaries, allotments, or for employment related payments for travel reimbursement or uniform allowance.

It is not necessary for the Federal employee to bring the form to the financial institution for verification of the banking information. However, some may do so if unfamiliar with the account number or the routing number.

When Should Direct Deposit Begin Once it Has Been Initiated?

Use the table below to determine when Direct Deposit should begin once the enrollment form is forwarded to the Federal agency.

IF the payment type is	THEN Direct Deposit should begin within
Federal salary Military civilian pay Military active duty Allotments	2-3 pay periods
Recurring benefit Military retirement/annuity	60-90 days.

Details of Each Payment Type IRS Tax Refunds

The Internal Revenue Service (IRS) offers the Direct Deposit of IRS Form 1040 tax refunds for both paper and electronically filed returns.

For IRS Form 1040 paper returns, taxpayers receiving refunds and electing Direct Deposit simply complete the financial institution information section of the form and mail the form to the IRS.

For electronically filed returns using an authorized IRS *e-file* provider, the taxpayer will complete a U.S. Individual Income Tax Declaration for Electronic Filing (IRS Form 8453) for refunds by Direct Deposit. This form authorizes the tax preparer to transmit the return and allows the choice of having the refund deposited into a checking or savings account.

Taxpayers preparing returns on a personal computer using commercial tax preparation software or the IRS Free Online Filing and transmitting the information via modem to the IRS complete Form 8453-OL, U.S. Individual Income Tax Declaration for On-Line Filing. This form allows the taxpayer to choose Direct Deposit for the refund. The financial institution will not receive copies of these forms.

The financial institution should be aware of the following:

- 1. Enrollment in Direct Deposit for income tax refunds is not a permanent election by the taxpayer. Taxpayers must elect Direct Deposit each filing year.
- 2. Payments must be returned when they cannot be properly posted by the financial institution. NOCs cannot be used to correct any information. In the instance where a Direct Deposit IRS tax refund is unpostable and returned, taxpayers will receive a check in place of a Direct Deposit payment.
- 3. The financial institution's responsibility is to post the Direct Deposit payment to the account indicated on the ACH record. As long as the financial institution posts the payment to the account indicated, it has met its responsibility. If the funds are posted to a valid account that turns out to be the wrong account, the financial institution is not liable to the Government for the return of the funds. If the taxpayer or the taxpayer's agent gave the incorrect account information, neither FMS nor the IRS will assist the taxpayer with recovering the funds, and the taxpayer is free to pursue civil actions. If, however, the IRS made the error, it will make the taxpayer whole

For further information, contact the IRS at **1 (800) 829-1040**; contact the local IRS District Office; or visit <u>www.irs.gov</u>.

For IRS tax refund status, the recipient should call the IRS automated refund service at **1 (800) 829-4477**. (Recipients must supply the Social Security Number, filing status, and amount of the refund.)

Railroad Retirement Board

Financial Institutions can enroll their customers and/or recipients can enroll individually by:

- Calling 1-800-333-1795 (English)/1-800-333-1792 (Spanish), or by visiting www.GoDirect.org, or by completing FMS Form 1200 (The call center hours of operation are 8:00 am – 8:00 pm ET, Monday through Friday, excluding Federal Holidays), or
- 2. Calling the nearest Railroad Retirement Board office. The telephone numbers for the Railroad Retirement Board are listed in the local telephone book, or may be obtained either by calling **1** (800) 808-0772 or by visiting www.rrb.gov; or
- 3. Sending a written request to enroll in Direct Deposit to the local Railroad Retirement Board field office. The letter should include the recipient's name and the following:
 - A. Account number,
 - B. Account type (checking or savings).
 - C. Routing number of the financial institution used to receive ACH items.

Social Security Administration

Financial Institutions can enroll their customers and/or recipients can enroll individually by calling **1-800-333-1795** (English)/**1-800-333-1792** (Spanish), or by visiting www.GoDirect.org, or by completing **FMS Form 1200**. The call center hours of operation are 8:00 am – 8:00 pm ET, Monday through Friday, excluding Federal Holidays

Additionally recipients already receiving Social Security and Supplemental Security Income benefits by check may enroll in Direct Deposit by calling the telephone number listed for Social Security in the local telephone book, or **1 (800) SSA-1213 (1-800-772-1213)**.

SSA's toll-free telephone service is available from 7:00 a.m. to 7:00 p.m. Eastern time, Monday through Friday. Due to the high volume of calls, the best times to telephone are in the early morning and during the latter parts of the week and month.

The financial institution may make the call on behalf of the recipient and may provide the enrollment information; however, SSA will request to speak to the recipient to verify his/her identity.

Office of Personnel Management

Financial Institutions can enroll their customers and/or recipients can enroll individually by calling **1-800-333-1795** (English)/**1-800-333-1792** (Spanish), or by visiting www.GoDirect.org, or by completing **FMS Form 1200**. The call center hours of operation are 8:00 am – 8:00 pm ET, Monday through Friday, excluding Federal Holidays.

Additionally, new retirees, annuitants, and survivor annuitants may enroll in Direct Deposit by calling the toll-free customer service number at **1 (888) 767-6738**. Those in the Washington, DC area are encouraged to call **(202) 606-050 0**. Recipients may also visit www.opm.gov/retire for instructions on how to change their payment address on-line.

NOTE: The Office of Personnel Management do not allow ENR enrollments for representative payees,



TreasuryDirect (Bureau of the Public Debt)

TreasuryDirect is a book-entry securities system in which investors' accounts of book-entry Treasury marketable securities are maintained. TreasuryDirect is designed for investors who purchase Treasury securities and intend to hold them until maturity. Investors can establish a TreasuryDirect account and hold all their bills, notes, and bonds in one TreasuryDirect account showing the same ownership for all their securities or they can establish multiple accounts reflecting different ownership. Investors will receive a TreasuryDirect Statement of Account when they open a new account, when the par amount changes, upon request, or if they have not received one during the calendar year.

TreasuryDirect principal and interest payments are made electronically by Direct Deposit to a checking or savings account at a financial institution designated by the investor. When establishing a TreasuryDirect account, investors will complete Form PD F 5182, New Account Request, and will include Direct Deposit information. Investors are not required to fill out an SF 1199A. Investors can also establish an account when they complete Form PD F 5381, Treasury Bill, Note & Bond Tender to purchase a security. Investors use Form PD F 5178, Transaction Request, to change Direct Deposit information for the TreasuryDirect account. Financial institutions may be asked by customers to furnish the account number, routing transit number, account type, and/or the financial institution's name. The investor should contact a designated TreasuryDirect Servicing Office or visit www.treasurydirect.gov for forms and other information.

Simplified Enrollment for Series H/HH Savings Bond Interest Payments (Bureau of the Public Debt)

Series H/HH savings bonds are current income securities that pay interest semiannually. Interest on bonds issued October 1989 to the present must be paid by Direct Deposit. Unless a recipient claims that it will cause a hardship, interest on bonds issued prior to October 1989 must also be paid by Direct Deposit.

To enroll in Direct Deposit or to change their enrollment, recipients may:

- 1. Download PD F 5396 from <u>www.savingsbonds.gov</u>, complete and mail the form as instructed, or
- 2. Send a letter to the Current Income Bond Branch, Bureau of the Public Debt, Parkersburg, WV 26106-2186. The letter should include the following:
 - A. Recipient's name

- B. Social security number
- C. Account number
- D. Account type (checking or savings)
- E. Routing number of the financial institution.

Department of Veterans Affairs Direct Deposit

Veterans Compensation and Pension and Veterans Education (MGIB) recipients already receiving benefits may enroll in Direct Deposit by calling **1 (800) 827-1000**. A Direct Deposit enrollment form and further details are also available by visiting www.vba.va.gov/ro/muskogee or by writing to:

Department of Veterans Affairs 125 South Main Street, Suite B Muskogee, OK 74401-7004

New recipients should provide Direct Deposit information at the time of application.

Veterans Life Insurance recipients may enroll in Direct Deposit by calling **1 (800) 669-8477**. A Direct Deposit Enrollment form and further details are also available by visiting *www.insurance.va.gov* or by writing to:

VAROIC - DD P.O. Box 7208 Philadelphia, PA 19101-7208

New recipients should provide Direct Deposit information at the time of application.



Note: The Department of Veterans Affairs does not allow ENR enrollments for representative payees.

C. Paper Enrollment Methods

FMS Form 1200

The table below identifies those agencies and payment types where the FMS FORM 1200 should be used for paper enrollment:

Agency/Payment Type	Recipient	
Social Security Administration	Recipients should complete FMS Form 1200 and send completed forms to: Go Direct Processing Center U.S. Department of Treasury P.O. Box 650527 Dallas, TX 75265-0527	
Agency/Payment Type	Recipient	
 Office of Personnel Management Annuity Retirement Annuity or Survivor Annuity 	Recipients should complete FMS Form 1200 and send completed forms to: Go Direct Processing Center U.S. Department of Treasury P.O. Box 650527 Dallas, TX 75265-0527	
Railroad Retirement Board • Railroad Retirement Annuity Benefit • Railroad Retirement Unemployment/Sickness	Recipients should complete FMS Form 1200 and send completed forms to: Go Direct Processing Center U.S. Department of Treasury P.O. Box 650527 Dallas, TX 75265-0527	

Direct Deposit Sign-Up Form (FMS Form 1200)

How to Complete the FMS Form 1200:

Payee must complete boxes A,B,C,D,E and F.

Please clearly print all information. Provide name(s) and address exactly as they appear on the Federal benefit recipient's benefit check.

Federal Benefit Recipient Information

Name of person entitled to government benefits (beneficiary).

If there is more than one person named on the check, such as a parent and a minor child, this will be the name of the minor child.

Representative Payee? Check appropriate box Yes or No.

If yes, enter Name of Representative Payee.

A representative payee is a person or institution that is legally entitled to receive payments on behalf of a beneficiary who has been deemed incapable of handling his/her own financial affairs. The majority of benefit recipients do not have representative payees. When a representative payee is present, both names will appear on the benefit check. Minor children receiving federal benefits should always have a representative payee. An example of representative check payee is: Mary Smith for Jane R. Doe

Provide name(s) and address exactly as they appear on the most recent benefit check.

Daytime Telephone Number of the person to contact if there are questions regarding the enrollment information provided on the form.

Social Security number of person entitled to government benefits (beneficiary).

If the benefits are for a minor child this will be the child's SSN. **This is never the representative payee's SSN.**

Bank or Credit Union Information

Depositor's Account Title – Name(s) as they appear on the bank account deposit will be made to.

The account title must include the name of the person authorized to receive the payment. (e.g. representative payee if applicable).

Indicate account type either Checking or Savings.

9-digit routing number. This is a 9-digit number used to denote which financial institution will receive the deposit. This number can be found in the bottom left hand corner of personal checks drawn upon that institution.

Account Number – this represents the account where the funds will be deposited. This may be up to 17 characters long. It may contain both numeric 0-9 and alphabetic characters A to Z.

Type of Payment (check only one box)

The appropriate box should be checked. Refer to the examples that follow to determine how to identify the appropriate payment type.

NOTE: You must use a separate form for each payment type or individual that is being enrolled.



For payment types not listed on the FORM 1200 please refer to the next section, Direct Deposit Sign-up Form (SF1199 A) for instructions on submitting enrollments for other payment types.

Claim Number or Check Number. One of these two items is required.

Claim number is an identifying number assigned by the paying agency to the benefit recipient. In many cases, this is the social security number the benefits are drawn upon followed by a series of letters or letters and numbers. For some agencies this may be a unique number that does not use the SSN. Claim numbers can typically be found on award letters issued by the paying agency, correspondence sent by the agency, or year end tax statements.

Check Number is the 12-digit check number of the recipient's most recent benefit payment.

The check number is located in the upper right hand corner of the check. It is formatted as 4-digits a space and then 8-digits. (example: 2053 87654321).

Dollar amount of most recent benefit payment. This value is required. Indicate the dollar amount in dollars and cents of the most recent benefit payment which was received.

When Using Witnesses

When witnesses are used, they should sign to the right of the mark "X", and print the word "Witness" above their signature.

Power-of-Attorney

A person appointed as a power-of-attorney by the court cannot sign the FMS Form 1200 for the payee. The FMS Form 1200 is, in effect, a power-of-attorney and one power-of-attorney cannot execute a second power-of-attorney. The FMS Form 1200 can only be signed by the designated recipient or a representative payee. Questions regarding this item should be directed to the appropriate Federal Agency.

Agency/Payment Type	Recipient
Federal Housing Administration Debentures (Bureau of the Public Debt)	The Federal Housing Administration (FHA) issues these debentures in settlement of defaulted mortgages. The Federal Reserve Bank of Philadelphia maintains the system. Payments are made by Direct Deposit. For more information, recipients should contact Housing and Urban Development at (202) 708-3423, or write to HUD at 451 7th Street, SW, Washington, DC 20410, Attention: multi-family or single family claims.
Series H/HH Savings Bond Interest Payments (Bureau of the Public Debt)	Completes PD F 5396. Recipients should contact the Current Income Bond Branch, Bureau of the Public Debt, Parkersburg, WV 26102-2186 or visit <u>www.savingsbonds.gov</u> to download the form.



Only send completed SF1199A forms to the Federal Agency responsible for issuing the payment. The **Go Direct** Processing Center is unable to process the SF1199A form and will be forced to reject them.

Sample SF 1200, Front

GO Direct De	posit	or call Go Direct * toll t	online today at www.GoDirect.org free at 1 (800) 333-1795
® of Federal Benefit FMS Form 1200 (January 2008) OI	Payments MB No. 1510-0007	(for social security, railroad retirement payments or VA	retirement board, civil (non-military) only).
DIRECTIONS			
Please read the information on page 2 before composition of the following types of federal benefits: social seretirement, or VA (compensation or pension on this form. Please refer to page 2 for further inst A. FEDERAL BENEFIT RECIPIENT INFO	it if you are an individ ecurity, supplementa ly). If you currently in ructions.	ual, or a representative payee of all security income, railroad refreceive your payment by direction.	of an individual, who receives checks etirement, civil (non-military)
(print name[s] and address exactly as they appear of NAME OF PERSON ENTITLED TO GOVERNMENT BENEFITS (BENE	n your benefit check)	DEPOSITOR ACCOUNT TITLE (name	e[s] an account)
REPRESENTATIVE PAYEE? Yes Visus, erder No	Ē	ACCOUNTTYPE Checking Savings	** 9-DIGIT ROUTING NUMBER (see sample check below)
ADDRESS (street, route, P.O. box, apartment number)	70,000		
CITY (or APO/FPO) STATE	ZIP CODE	ACCOUNT NOMBER (see sample of	check below; do not include check number)
DAYTIME TELEPHONE NUMBER		** You may also attach a voided person.	al check. If you are depositing into a savings account, you
SOCIAL SECURITY NUMBER OF PERSON ENTITLED TO GOVERNI (BENEFICIARY)	MENT BENEFITS		tution to obtain the routing and account numbers.
Market resistant	1		
		: 111999087 i: 9	2876554321 10001
SAMPLE CHECK (L	bottom left corner)		2876554321 # 0001
	6 37	ROUTING NUMBER	ACCOUNT NUMBER CHECK NUMBER
C. TYPE OF PAYMENT (check only one) Yo	ou must complete a se	ROUTING NUMBER parate form for each type of fede	ACCOUNT NUMBER CHECK NUMBER cral payment.
C. TYPE OF PAYMENT (check only one) You SOCIAL SECURITY Supplemental SECURITY IN For military, federal salary, veterans benefits or other not available through Go Direct, please contact	ou must complete a se	ROUTING NUMBER	ACCOUNT NUMBER CHECK NUMBER eral payment. NT CIVIL (NON-MILITARY) RETIREMENT (specify below) yment Steffement Survivor
C. TYPE OF PAYMENT (check only one) You SUPPLEMENTAL SECURITY IN For military, federal salary, veterans benefitor or to available through Go Direct, please contact (see page 2 for a partial list of paying a	ou must complete a se	PARAMETER NUMBER ROUTING NUMBER PARAMETER NUMBER RAILROAD RETIREME! (specify below) Annuity Unemplo benefit Unemplo	ACCOUNT NUMBER CHECK NUMBER eral payment. NT CIVIL (NON-MILITARY) RETIREMENT (specify below) yment Steffement Survivor
C. TYPE OF PAYMENT (check only one) You SOCIAL SECURITY SUPPLEMENTAL SECURITY IN For military, federal salary, veterans benefits or other not available through Go Direct, please contact (see page 2 for a partial list of paying a D. IDENTIFICATION CLAIM NUMBER	ou must complete a se COME VA (COMP/P) The federal payments the paying agency gencies).	PARAMETER PROUTING NUMBER PARAMETER PROUTING NUMBER ROUTING NUMBER RAILROAD RETIREME! (specify below) Annuity Unemplo benefit Survivor benefit	ACCOUNT NUMBER CHECK NUMBER eral payment. NT CIVIL (NON-MILITARY) RETIREMENT (specify below) yment Retirement Survivor annuity E. PAYMENT VERIFICATION
C. TYPE OF PAYMENT (check only one) You SOCIAL SECURITY SUPPLEMENTAL SECURITY IN For military, federal salary, veterans benefits or othe not available through Go Direct, please contact (see page 2 for a partial list of paying a D. IDENTIFICATION	Du must complete a second VA (COMP/Piner federal payments the paying agency gencies). In order to process y number (found on do	ROUTING NUMBER parate form for each type of fede ENSION ONLY) RAILROAD RETIREME! (specify bellow) Annuity Unemplo benefit Unemplo benefit universe	ACCOUNT NUMBER CHECK NUMBER eral payment. NT CIVIL (NON-MILITARY) RETIREMENT (specify below) yment Retirement Survivor annuity annuity
C. TYPE OF PAYMENT (check only one) You SOCIAL SECURITY SUPPLEMENTAL SECURITY IN For military, federal salary, veterans benefits or oth not available through Go Direct, please contact (see page 2 for a partial list of paying a D. IDENTIFICATION CLAIM NUMBER	ou must complete a se COME VA (COMP)PPI ther federal payments the paying agency gencies). In order to process ye number (found on do agency) or the check payment (found in the	ROUTING NUMBER parate form for each type of fede ENSION ONLY) RAILROAD RETIREME! (specify below) Annuity Denefit Unemplotement Survivor to the claim	ACCOUNT NUMBER CHECK NUMBER aral payment. NT CIVIL (NON-MILITARY) RETIREMENT (specify below) yment Retirement annuity annuity E. PAYMENT VERIFICATION You must also enter the amount
C. TYPE OF PAYMENT (check only one) SOCIAL SECURITY SUPPLEMENTAL SECURITY IN For military, federal salary, veterans benefits or other interval and available through Go Direct, please contact (see page 2 for a partial list of paying a pay	ou must complete a se COME VA (COMP)PPI ther federal payments the paying agency gencies). In order to process ye number (found on do agency) or the check payment (found in the	ROUTING NUMBER parate form for each type of fede ENSION ONLY) RAIL ROAD RETIREMEI (specify below) Annuity Unemplor benefit Survivor to the common survivor to	ACCOUNT NUMBER CHECK NUMBER aral payment. NT CIVIL (NON-MILITARY) RETIREMENT (specify below) yment Referement annuity annuity E. PAYMENT VERIFICATION You must also enter the amount of your last benefit payment. AMOUNT OF YOUR MOST RECENT PAYMENT.
C. TYPE OF PAYMENT (check only one) SOCIAL SECURITY SUPPLEMENTAL SECURITY IN For military, federal salary, veterans benefits or oft not available through Go Direct, please contact (see page 2 for a partial list of paying a D. IDENTIFICATION CLAIM NUMBER OR CHECK NUMBER (YOUR MOST RECENT PAYMENT)	ou must complete a se COME VA (COMPIPI mer federal payments the paying agency gencies). In order to process y number (found on do agency) or the check payment (found in the of your Treasury check	ROUTING NUMBER parate form for each type of fede ENSION ONLY) RAILROAD RETIREMEI (specify bellow) Annuity Unemplo benefit Unemplo benefit Unemplo survivor b our request, either the claim cuments from your paying number from your paying e upper right-hand comer ck) must be entered at left.	ACCOUNT NUMBER CHECK NUMBER eral payment. NT CIVIL (NON-MILITARY) RETIREMENT (specify below) yment Retirement Survivor annuity E. PAYMENT VERIFICATION You must also enter the amount of your last benefit payment. AMOUNT OF YOUR MOST RECENT PAYMENT \$
C. TYPE OF PAYMENT (check only one) SOCIAL SECURITY SUPPLEMENTAL SECURITY IN For military, federal salary, veterans benefits or other not available through Go Direct, please contact (see page 2 for a partial list of paying a partial number of the contact of paying a paying	ou must complete a se COME VA (COMP)P) In order to process ye number (found on do agency) or the check payment (found in the of your Treasury check above, and that I have rm, I authorize this	ROUTING NUMBER parate form for each type of fede ENSION ONLY) RAIL ROAD RETIREMEI (specify below) Annuity Unemplor benefit universe to be survivor to be	ACCOUNT NUMBER CHECK NUMBER eral payment. NT CIVIL (NON-MILITARY) RETIREMENT (specify below) yment Retirement Survivor annuity E. PAYMENT VERIFICATION You must also enter the amount of your last benefit payment. AMOUNT OF YOUR MOST RECENT PAYMENT \$ JUNT HOLDERS PECIAL NOTICE TO JOINT ACCOUNT
C. TYPE OF PAYMENT (check only one) SOCIAL SECURITY SUPPLEMENTAL SECURITY IN For military, federal salary, veterans benefits or other one available through Go Direct, please contact (see page 2 for a partial list of paying the payment identified a read and understand the back of this form. In signing this for payment to be sent to the financial institution named in Partial deposited into the account above.	ou must complete a se COME VA (COMP)P) In order to process ye number (found on do agency) or the check payment (found in the of your Treasury check above, and that I have rm, I authorize this	ROUTING NUMBER parate form for each type of fede ENSION ONLY) RAILROAD RETIREMEI (specify bellow) Annuity Dour request, either the claim cuments from your paying number from your paying number from your last e upper right-hand comer ck) must be entered at left. FOR JOINT ACCOL	ACCOUNT NUMBER CHECK NUMBER eral payment. NT CIVIL (NON-MILITARY) RETIREMENT (specify below) yment Retirement Survivor annuity E. PAYMENT VERIFICATION You must also enter the amount of your last benefit payment. AMOUNT OF YOUR MOST RECENT PAYMENT \$ JUNT HOLDERS PECIAL NOTICE TO JOINT ACCOUNT
C. TYPE OF PAYMENT (check only one) SOCIAL SECURITY SUPPLEMENTAL SECURITY IN For military, federal salary, veterans benefits or other onto available through Go Direct, please contact (see page 2 for a partial list of paying the payment identified a read and understand the back of this form. In signing this for payment to be sent to the financial institution named in Participal paying a paying the	In order to process ye number (found on the payment (found on the payment) of your Treasury check of your Treasury	ROUTING NUMBER parate form for each type of fede ENSION ONLY) RAIL ROAD RETIREMEI (specify below) Annuity Unemplor benefit Unemplor benefit univer to unrequest, either the claim cuments from your paying number from your last e upper right-hand comer ck) must be entered at left. FOR JOINT ACCOL I certify that I have read the SF HOLDERS on the back of this	ACCOUNT NUMBER CHECK NUMBER aral payment. NT CIVIL (NON-MILITARY) RETIREMENT (specify below) yment Referement Survivor annuity E. PAYMENT VERIFICATION You must also enter the amount of your last benefit payment. AMOUNT OF YOUR MOST RECENT PAYMENT \$ JUNT HOLDERS PECIAL NOTICE TO JOINT ACCOUNT form.
C. TYPE OF PAYMENT (check only one) SOCIAL SECURITY SUPPLEMENTAL SECURITY IN For military, federal salary, veterans benefits or other one available through Go Direct, please contact (see page 2 for a partial list of paying the payment identified a read and understand the back of this form. In signing this for payment to be sent to the financial institution named in Partial deposited into the account above.	ou must complete a se COME VA (COMPIPI The federal payments the paying agency gencies). In order to process y number (found on do agency) or the check payment (found in the of your Treasury check above, and that I have om, I authorize this B above, to be ATE	ROUTING NUMBER parate form for each type of fede ENSION ONLY) RAILROAD RETIREMEI (specify below) Annuity Dour request, either the claim cuments from your paying number from your paying number from your last e upper right-hand corner ck) must be entered at left. FOR JOINT ACCOL I certify that I have read the SF HOLDERS on the back of this SIGNATURE be used for switching from check p	ACCOUNT NUMBER CHECK NUMBER aral payment. NT CIVIL (NON-MILITARY) RETIREMENT (specify below) yment Referement Survivor annuity E. PAYMENT VERIFICATION You must also enter the amount of your last benefit payment. AMOUNT OF YOUR MOST RECENT PAYMENT \$ JUNT HOLDERS PECIAL NOTICE TO JOINT ACCOUNT form.

Sample SF 1200, Back

PLEASE READ THIS CAREFULLY

PRIVACY ACT NOTICE

Your social security number and the other information requested will allow the federal government to make payments to you by direct deposit. This collection of information is authorized by Title 31 of the United States Code, Section 3332(g). Also, Executive Order 9397, November 22, 1943, authorizes the use of your social security number. Your social security number is requested to ensure the accurate identification and retention of records pertaining to you and to distinguish you from other recipients of federal payments.

This information will be disclosed to the Department of the Treasury or another disbursing official to process federal payments to you by direct deposit. This information may also be disclosed to a court, congressional committee or another government agency as authorized or required by federal law and to your financial institution to verify receipt of your federal payments. Although providing the requested information is voluntary, your direct deposit payment may be delayed or Treasury may be unable to send it if you fail to provide the information.

SPECIAL NOTICE TO JOINT ACCOUNT HOLDERS

If your account is a joint account and receives direct deposit benefit payments, you must inform the federal agency and the financial institution of the death of a beneficiary. Payments sent by direct deposit after the date of death or ineligibility of a beneficiary (except for salary payments) must be returned to the federal agency. The federal agency will then determine if the survivor is eligible for benefits.

CANCELLATION

Your payment will be sent by direct deposit until the federal agency that issues the payments is notified to cancel, such as in the case of death or legal incapacity of the person receiving the payment.

Your financial institution may cancel your direct deposit authorization. Your financial institution is required to give you written notice 30 days in advance of the cancellation date. If this occurs, you must notify the federal agency that the direct deposit authorization was cancelled.

Please contact your paying agency to:

- Update your name or address
- Change your account information if you already receive your payment by direct deposit, or
- Sign up for direct deposit for military, federal salary, veterans benefits, or other federal payments not processed by Go Direct

Department of Veterans Affairs

(877) 838-2778 (800) 827-1000 (800) 829-4833 TDD Railroad Retirement Board (Automated System) (800) 808-0772 (312) 751-4701 TTY

Social Security Administration

(800) 772-1213 (800) 325-0778 TTY Office of Personnel Management

(888) 767-6738 (800) 878-5707 TDD

BURDEN ESTIMATE STATEMENT

The estimated average time (burden hours) associated with filling out this paperwork is 10 minutes per respondent or recordkeeper, depending on individual circumstances. Comments concerning the accuracy of this time estimate and suggestions for reducing the burden should be directed to the Financial Management Service, Administrative Programs Division, Records and Information Management Program, 3700 East-West Highway, Room 135, Hyattsville, MD 20782. THIS ADDRESS SHOULD ONLY BE USED FOR COMMENTS AND/OR SUGGESTIONS CONCERNING THE AMOUNT OF TIME SPENT COLLECTING THE DATA. DO NOT SEND THE COMPLETED PAPERWORK TO THE ADDRESS ABOVE FOR PROCESSING.

(2)

SF 1200 Examples

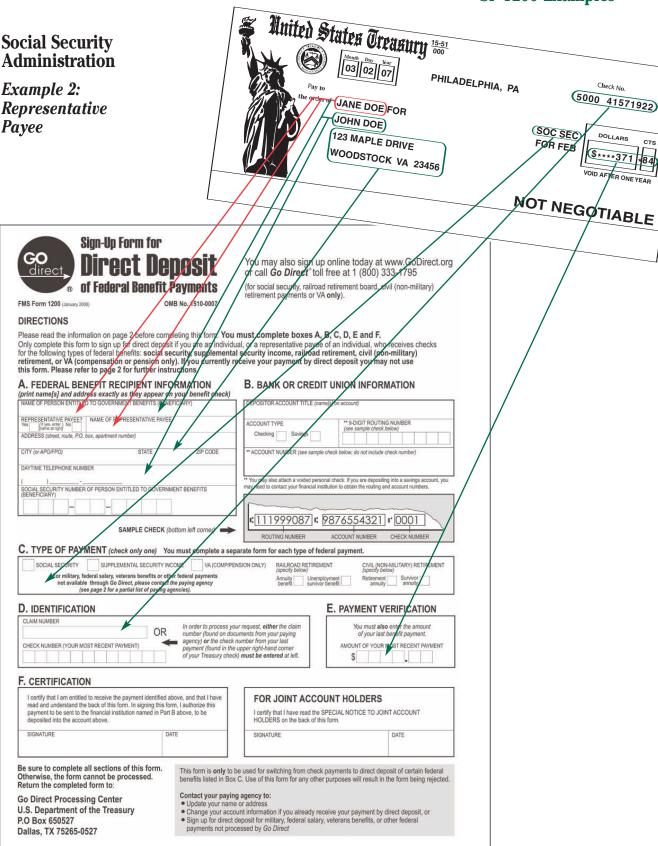
United States Treasury 15-51 **Social Security** Month Day Year | 03 | 01 | 07 Administration PHILADELPHIA, PA Check No. Example 1: 5000 41571922 (JOHN DOE) Single Payee 123 MAPLE DRIVE SOC SEC WOODSTOCK VA 23456 FOR FER CTS \$****371 | *84 R ONE YEAR MOT NEGOTIABLE Sign-Up Form for **Direct Denosit** You may also sign up online today at www.26Direct.org or call **Go Direct** toll free at 1 (800) 333 1795 (for social security, railroad retirement board civil (non-military retirement payments or VA only). DIRECTIONS Please read the information on page 2 before corp pleting his form. You must complete boxes A, B, C, D, E and F. Only complete this form to sign up for direct deposit if you are an individual, or a representative payee of an individual, who receives checks for the following types of federal benefits: social security, supplemental security income, railroad retirement, civil non-military) retirement, or VA (compensation or pension only). If you currently receive your payment by direct deposit you may not use this form. Please refer to page 2 for further instructions. A. FEDERAL BENEFIT RECIPIENT INFORMATION B. BANK OR CREDIT UNION INFORMATION (print name[s] and address exactly as they approximate of person entitled to government benefits REPRESENTATIVE PAYEE? NAME OF REPRESENTATIVE PAYEE? VS [If yes, enter | No | name at right | No | ADDRESS (street, route, P.O. box, apartment number) CITY (or APO/FPO) P CODE DAYTIME TELEPHONE NUMBER may also attach a voided personal check. If you are depositing into a savings account, you led to contact your financial institution to obtain the routing and account numbers. SOCIAL SECURITY NUMBER OF PERSON ENTITLED TO OVERNMENT BENEFITS [:111999087]: 9876554321]: 0001 SAMPLE CHECK (bottom left co C. TYPE OF PAYMENT (check only one) You must complete a separate form for each type of federal payment. SUPPLEMENTAL SECURITY INCOME VA (COMP/PENSION ONLY) CIVIL (NON-MILITARY) RETIREN RAILROAD RETIREMENT for military, federal salary, veterans benefits or other federal payments not available through Go Direct, please confact the paying agency (see page 2 for a partial list of paying agencies). Annuity Unemployment survivor benefit Retirement Survivo annuity D. IDENTIFICATION E. PAYMENT VERIFICATION In order to process your request, either the claim number (found on documents from your paying agency) or the cheek number from your last payment (found in the upper right-hand comer of your Treasury check) must be entered at left. You must also ente OR F. CERTIFICATION I certify that I am entitled to receive the payment identified above, and that I have read and understand the back of this form. In signing this form, I authorize this payment to be sent to the financial institution named in Part B above, to be deposited into the account above. FOR JOINT ACCOUNT HOLDERS I certify that I have read the SPECIAL NOTICE TO JOINT ACCOUNT HOLDERS on the back of this form. SIGNATURE DATE Be sure to complete all sections of this form. Otherwise, the form cannot be processed. This form is **only** to be used for switching from check payments to direct deposit of certain federal benefits listed in Box C. Use of this form for any other purposes will result in the form being rejected. Return the completed form to: Contact your paying agency to: Go Direct Processing Center U.S. Department of the Treasury Change your account information if you already receive your payment by direct deposit, or Sign up for direct deposit for military, federal salary, veterans benefits, or other federal payments not processed by Go Direct

P.O Box 650527 Dallas, TX 75265-0527

SF 1200 Examples

Social Security

Example 2: Payee



D. Direct Deposit Sign-Up Form (SF 1199A)

How to Complete the SF 1199A:

Section 1- To be completed by the payee

The financial institution should verify that all information on this portion of the form is correct.

The financial institution needs to be aware of the following special items:

Name of Person(s) Entitled to Payment (Box B)

In most cases, this will be the name of the payee. Refer to the appropriate Federal agency examples to determine what information to enter for recurring benefit payments.

Claim or Payroll ID Number (Box C)

Payment claim numbers are generally not printed on a recipient's check. Claim numbers may be found on other documents provided by the recipient's paying agency(s) such as: award letters, yearly tax statements or other general correspondence.

Claim Number Prefix

A prefix is one or more letters preceding the claim number. These characters indicate the type of claim for which benefits are being paid. For an explanation of the meaning of a pre-fix, contact the Federal agency authorizing the payment.

Claim Number

A number that identifies the recipient's records at the Federal agency that authorizes the payment: usually a Social Security number or an equivalent identification number.

Claim Number Suffix

A suffix is one or more characters (letters or numbers) following a claim number. These characters indicate the payment type or the payee's relationship to the individual who the benefits are being drawn. For a full explanation of a suffix, contact the Federal agency authorizing the payment.

Example:

VA Compensation, Pension and Education . .123-45-6789 00

Note: The claim number suffix for VA Compensation, Pension and Education benefit payments reflects the entitlement status of the beneficiary. For example, suffix '00' means the veteran, and '10' means the spouse of the veteran.



Claim/Payroll ID Table

The table below shows what to enter on the SF 1199A for the Claim or Payroll ID number (Box $\rm C$) for the various payment types.

Payment Type	Prefix	Claim Number	Suffix
Allotments (Savings and Discretionary)	Leave blank	Social Security Number or Payroll ID Number	Leave blank
Black Lung (Department of Labor)	Leave Blank	Social Security Number	2 characters following the Social Security Number
Central Intelligence Agency/annuity	Leave blank	Social Security Number	Leave blank
Federal Employee Workers' Compen- sation (Department of Labor)	Leave blank	Case number assigned by the Federal agency	Leave Blank
Federal Salary/Military Civilian Pay	Leave blank	Social Security Number or Payroll ID Number	Leave blank
Longshore and Harbor Worker's Compensation Department of Labor	Leave Blank	File number assigned by the Federal agency	Leave Blank
Military Active Duty and Allotments	Leave Blank	Social Security Number	Leave Blank
Military Retirement and Annuity	Leave Blank	Social Security Number	Leave Blank
Miner's Benefit (Department of Labor)	Leave Blank	Social Security Number	1-or 2-digit number following the Social Security Number
Savings Bond Agency's Fee (Bureau of the Public Debt)	Leave blank	Issuing or paying agency code assigned to the financial institution	Leave blank
Series H/HH Savings Bond Interest Pay- ments (Bureau of the Public Debt)	Leave Blank	Social Security Number	Leave Blank

Claim/Payroll ID Table (continued)

Payment Type	Prefix	Claim Number	Suffix
Veterans Compensation, Pension or Education (MGIB)	Leave Blank	8-digit number or 9-digit Social Security Number	Always a 2-digit number
Veterans Life Insurance	1 to 2 letters	4-to 8-digit number	None or a 2-digit number

Depositor Account Number (Box E)

- If account numbers are not used, then insert name or other identification in the box.
- Use only letters of the alphabet, digits 0-9.
- Use up to 17 characters.

Type of Payment (Box F)

The appropriate box should be checked.

If the payment type is not included in the list, then check "Other" and enter the payment type in the blank.

For military payments, enter the name of the military branch in the blank next to the payment type checked.

Payee/Joint Payee Certification

IF	THEN
there is only one payee, who could be a representative payee*	only his/her signature is required.
joint payees complete the form	both must sign the form.
the payee's signature is made by a mark "X"	it must be witnessed by two persons who sign and date the form.

^{*} See Glossary, Chapter 9

Joint Account Holders' Certification (optional)

Federal agencies do not require signatures in this block; however, some financial institutions do.

If the signature is made by a mark "X", it must be witnessed by two persons who sign and date the form.

When Using Witnesses

When witnesses are used, they should sign to the right of the mark "X", and print the word "Witness" above their signature.

Power-of-Attorney

A person appointed as a power-of-attorney by the court cannot sign the SF 1199A for the payee. The SF 1199A is, in effect, a power-of-attorney and one power-of-attorney cannot execute a second power-of-attorney. The SF 1199A can only be signed by the designated recipient or a representative payee. Questions regarding this item should be directed to the appropriate Federal Agency.

Section 2 - To Be Completed by the Payee or the Financial Institution

The financial institution should verify that the name and address of the Federal agency that authorized the payment is used.

For a listing of addresses, refer to Chapter 8, Contacts.



Note: Do not send enrollment forms to the Financial Management Service (FMS). The FMS does not process enrollment forms except for its own employees.

Section 3 - To Be Completed by the Financial Institution

ENTER the...

- financial institution's name and address
- financial institution's Routing Number
- depositor's account title
 (This title must include the name of the person authorized to receive the payment.)
- financial institution representative's name, signature, telephone number, and current date.

What Actions Should Take Place Before Filing the SF 1199A?

This checklist can be used to verify that all information entered on the enrollment form is complete and accurate.

Verify	CHECK V
Name of person(s) entitled to payment*	
Claim or payroll ID number. Refer to CLAIM OR PAYROLL ID NUMBER*	
Type of depositor account	
Depositor account number	
Type of payment	
Proper signatures	



Note: Make sure the Federal agency that authorizes the payment is entered, not the Financial Management Service. The Financial Management Service does not process enrollment forms, except for its own employees.

Note: Items marked with an asterisk (*) are where most errors occur.

Important Information for New Direct Deposit Recipients

- The financial institution should inform the recipient that he/she will continue to receive
 checks or deposits at his/her current payment address of record until the Direct Deposit
 enrollment is processed.
- 2. The financial institution should inform the recipient on how to verify receipt of a Direct Deposit payment.
- 3. The financial institution should inform the recipient to notify the Federal agency of any address changes after Direct Deposit begins, since important information about the payment will be sent to the individual's home address. Some Federal agencies are required to stop payments if mail to the home address is returned and the recipient or beneficiary cannot be located.
- 4. The financial institution should inform the recipient that it is important to notify both the Federal agency and the financial institution if the recipient or beneficiary dies or becomes legally incapacitated.
- 5. The financial institution should inform the recipient that if he/she is changing financial institutions, his/her old account should not be closed until Direct Deposit begins into the new account. Make sure the recipient understands that changing financial institutions requires filling out a new Direct Deposit enrollment.

How Are Forms Distributed?

Government Agency Copy Delivered by the employee to his/her pay- roll office, or mailed to the Federal agency that authorizes the payment.	DO NOT SEND THE FORM TO THE FINANCIAL MANAGEMENT SERVICE (See Appendix 2 at the end of this chapter for agency addresses and phone numbers.)
Financial Institution Copy Held by the financial institution.	There is no official retention period for the SF 1199A. It is recommended that financial institutions retain this form at least until receipt of the first payment.
Payee(s) Copy	

Held by the recipient.

What to do if Direct Deposit does not begin

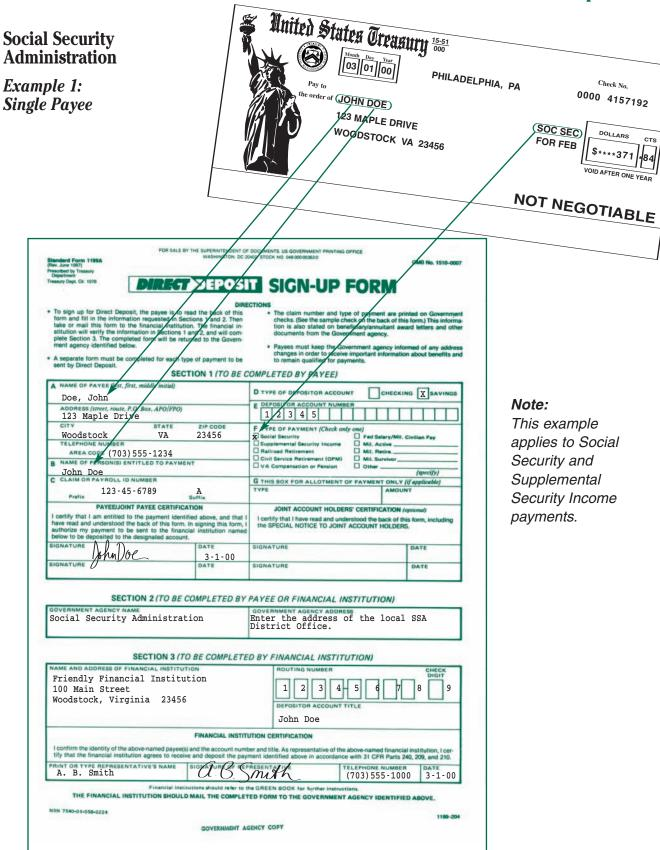
Follow these steps if Direct Deposit does not begin within the specified time period.

Step	Action
1	Ask recipient(s) if the enrollment authorization has been revoked. If yes, no further action is required. If no, and Direct Deposit is still desired, go to Step 2.
2	Make a copy of the completed enrollment form from the financial institution's file copy. Note: Verify that all information on the form is correct.
3	Send a copy of the form and a letter stating that the recipient still wants to receive Direct Deposit to the Federal agency that authorizes the payment.
4	Remind recipient(s) that checks will continue to be sent to his/her home address of record until Direct Deposit begins.

Sample SF 1199A, front

tandard Form 1199A lev. June 1987) rescribed by Treasury Department		OMB No. 1510-0
reasury Dept. Cir. 1076	DEPOS	SIGN-UP FORM
		- SIGH OF TORIN
To sign up for Direct Deposit, the payee		The claim number and type of payment are printed on Government
form and fill in the information requested take or mail this form to the financial is stitution will verify the information in Sec plete Section 3. The completed form will ment agency identified below. A separate form must be completed for event by Direct Deposit.	d in Sections 1 and 2. Then institution. The financial intions 1 and 2, and will combe returned to the Govern-	checks. (See the sample check on the back of this form.) This infortion is also stated on beneficiary/annuitant award letters and of documents from the Government agency. Payees must keep the Government agency informed of any addrohanges in order to receive important information about benefits to remain qualified for payments.
sent by birect beposit.	SECTION 1 (TO BE	COMPLETED BY PAYEE)
A NAME OF PAYEE (last, first, middle init	ial)	D TYPE OF DEPOSITOR ACCOUNT CHECKING SAVING
ADDRESS (street, route, P.O. Box, APO)	FPO)	E DEPOSITOR ACCOUNT NUMBER
CITY STAT	ZIP CODE	F TYPE OF PAYMENT (Check only one) Social Security Fed Salary/Mil. Civilian Pay
TELEPHONE NUMBER		Supplemental Security Income Mil. Active
AREA CODE		☐ Railroad Retirement ☐ Mil. Retire ☐ Civil Service Retirement (OPM) ☐ Mil. Survivor
B NAME OF PERSON(S) ENTITLED TO F	AYMENT	□ VA Compensation or Pension □ Other(specify)
C CLAIM OR PAYROLL ID NUMBER		G THIS BOX FOR ALLOTMENT OF PAYMENT ONLY (if applicable)
Prefix	Contain	TYPE AMOUNT
PAYEE/JOINT PAYEE CER	Suffix	JOINT ACCOUNT HOLDERS' CERTIFICATION (optional)
I certify that I am entitled to the paymen have read and understood the back of this authorize my payment to be sent to the below to be deposited to the designated a	s form. In signing this form, I financial institution named account.	the SPECIAL NOTICE TO JOINT ACCOUNT HOLDERS
SIGNATURE	DATE	SIGNATURE DATE
SIGNATURE	DATE	SIGNATURE
SECTION 2/TO	DE COMPLETED BY	PAYEE OR FINANCIAL INSTITUTION)
GOVERNMENT AGENCY NAME	BE COMPLETED BY	GOVERNMENT AGENCY ADDRESS
		SOVERIMENT AGENCY ADDRESS
	0 /TO DE COMO, ET	ED BY FINANCIAL INSTITUTION)
SECTION	3 110 BE COMPLETE	
	The state of the s	ROUTING NUMBER CHECK
	The state of the s	ROUTING NUMBER CHECK DIGIT
	The state of the s	DIGIT
SECTION NAME AND ADDRESS OF FINANCIAL IN:	The state of the s	DIGIT
	STITUTION	DIGIT DIGIT
NAME AND ADDRESS OF FINANCIAL IN:	FINANCIAL INSTIT	DEPOSITOR ACCOUNT TITLE TUTION CERTIFICATION The above named financial institution. Loss
NAME AND ADDRESS OF FINANCIAL IN: I confirm the identity of the above-named partify that the financial institution agrees to	FINANCIAL INSTIT	DEPOSITOR ACCOUNT TITLE TUTION CERTIFICATION ther and title. As representative of the above-named financial institution, I cervment identified above in accordance with 31 CFR Parts 240, 209, and 210.
I confirm the identity of the above-named partify that the financial institution agrees to PRINT OR TYPE REPRESENTATIVE'S NA	FINANCIAL INSTIT Dayee(s) and the account num o receive and deposit the pay ME SIGNATURE OF REI	DEPOSITOR ACCOUNT TITLE TUTION CERTIFICATION aber and title. As representative of the above-named financial institution, I ceryment identified above in accordance with 31 CFR Parts 240, 209, and 210. PRESENTATIVE TELEPHONE NUMBER DATE
I confirm the identity of the above-named a tify that the financial institution agrees to PRINT OR TYPE REPRESENTATIVE'S NA	FINANCIAL INSTIT Dayee(s) and the account num of receive and deposit the pay ME SIGNATURE OF REI lial institutions should refer to the	DEPOSITOR ACCOUNT TITLE TUTION CERTIFICATION ther and title. As representative of the above-named financial institution, I cervment identified above in accordance with 31 CFR Parts 240, 209, and 210.
I confirm the identity of the above-named a tify that the financial institution agrees to PRINT OR TYPE REPRESENTATIVE'S NA	FINANCIAL INSTIT Dayee(s) and the account num of receive and deposit the pay ME SIGNATURE OF REI lial institutions should refer to the	DEPOSITOR ACCOUNT TITLE DEPOSITOR ACCOUNT TIT

SF 1199A Examples



E. Federal Financial EDI (FEDI) Payments/Vendor Payments Overview

EDI is defined as the computer to computer transmission of routine business information in a standard format. Federal payments made using Financial EDI or FEDI refers to the electronic transfer of funds and payment-related information. The Federal government uses FEDI for payments it makes to businesses, which provide goods and services to Federal agencies, and other payment recipients, such as State/local governments and educational institutions. For more information, see http://fms.treas.gov/pdf/ffedigui.pdf.

Provisions of the Debt Collection Improvement Act of 1996 require that the majority of Federal payments be made by EFT. These payments include corporate payments to companies providing goods or services to the Federal government. This requirement impacts every Federal government vendor regardless of the size of the company or the goods or services provided.

The Federal government currently uses the two NACHA corporate payment formats for vendor payments. These formats are:

- **CCD+** for single invoice payments. Contains one 80-character addenda record for transmitting the invoice information.
- CTX for single or multiple payments. Allows for 9,999 addenda records for the consolidation of multiple invoices in one payment.

Delivery of Remittance (Addenda) Information

The NACHA Operating Rules address the delivery of remittance information contained in the addenda record. At the recipient's request, financial institutions must provide the remittance information by the opening of business on the second banking day following the settlement date of the entry. This impacts all financial institutions processing ACH payments. The remittance information may be provided via a paper report, fax, e-mail, electronic transmission, or any other means negotiated between the recipient and the financial institution.

To perform this key role, it is imperative that the financial institution work closely with its corporate customers who may have business relationships with the Federal government. The following issues should be discussed with your corporate customers:

- How to deliver the remittance information to the customer
- When to deliver the remittance information to the customer
- What specific information to provide to the customer
- What fees, if any, are associated with this service.

Enrollment

The ACH Vendor/Miscellaneous Payment Enrollment Form (SF 3881) is an optional three-part form that Federal agencies may use to enroll their vendors in the FEDI program (similar agency-specific forms or abbreviated check insert forms are also used). Federal agencies will stock the form and provide the form to vendors to initiate the enrollment process. Federal agencies will also discuss with the vendor the ACH payment format (CCD+ or CTX) to be used to transmit the payment. Also, the Federal agency and the vendor will determine the remittance information (e.g., invoice number, discount terms) to be included in the addenda record.

The ACH Vendor/Miscellaneous Payment Enrollment Form (SF 3881) is available at http://fms.treas.gov/pdf/3881.pdf .

Enrollment Checklist

The table below is a checklist to assist the financial institution in enrolling the vendor in the FEDI program.

Action CHECK V

Verify that the ACH format selected in the Agency Information section

Agree on HOW and WHEN remittance information (e.g., invoice number) provided by the Federal agency in the addenda record will be passed to the vendor once it is received by the financial institution.

on the SF 3881 can be accepted and processed by the financial institution.



Note: The agreement is reached by analyzing recipient requirements and comparing those requirements against the level of support the institution can provide.

Provide an example of how the addenda information will appear; or,

Explain what type(s) of information to look for when the addenda information is received.



Note: The vendor must be able to understand the information to properly identify the payment.

Complete the Financial Institution Information section of the SF 3881.

How to Complete the SF 3881

Agency Information

The Agency Information section of the form is completed by the Federal agency.

Payee/Company Information

The Payee/Company Information section of the form is completed by the vendor or the financial institution, as appropriate.

Financial Institution Information

We suggest that the Financial Institution Information section of the form be completed by the financial institution as follows:

- the name and address of the financial institution
- the name and telephone number of the ACH contact
- the Routing Number used to receive ACH payments
- the depositor account title
- the depositor account number, lockbox number (if applicable)
- an "X" in the appropriate type of account box
- the signature, title, and telephone number of the financial institution representative

Form Distribution

The vendor will return the original SF 3881 to the Federal agency. The financial institution and the vendor each keep one copy of the form.

Pointers for Completing SF 3881 Form

To answer the questions that vendors and agencies have raised when completing the vendor enrollment form and prevent some of the mistakes that have occurred, the FMS presents these additional pointers:

- The Federal Agency initiates the SF 3881 form to enroll its vendors to receive payment by electronic funds transfer.
- A vendor must complete a separate enrollment form (SF 3881) for each agency with which it does business.
- In the Agency Information Section, the term "AGENCY IDENTIFIER" means the acronym by which the agency is known. For example, the "AGENCY IDENTIFIER" for the Financial Management Service is FMS.
- In the Payee/Company Information Section, it should be noted that the "TAXPAYER ID NO." may be used by the government to collect and report on any delinquent amounts arising out of the offerer's relationship with the government (31 U.S.C. 7701 (c) (3)).
- The financial institution and the vendor should each keep a copy of the completed form.
- The vendor should return the completed SF 3881 to the agency that initiated the form.

Sample SF 3881, Front

ACH VENDOR/MISCELLANEOUS PAYMENT ENROLLMENT FORM

OMB No. 1510-0056 Expiration Date 01/31/2000

This form is used for Automated Clearing House (ACH) payments with an addendum record that contains payment-related information processed through the Vendor Express Program. Recipients of these payments should bring this information to the attention of their financial institution when presenting this form for completion.

PRIVACY ACT STATEMENT

The following information is provided to comply with the Privacy Act of 1974 (P.L. 93-579). All information collected on this form is required under the provisions of 31 U.S.C. 3322 and 31 CFR 210. This information will be used by the Treasury Department to transmit payment data, by electronic means to vendor's financial institution. Failure to provide the requested information may delay or prevent the receipt of payments through the Automated Clearing House Payment System.

	AGENCY INFORMAT	ION
FEDERAL PROGRAM AGENCY		
AGENCY IDENTIFIER:	AGENCY LOCATION CODE (ALC):	ACH FORMAT:
		□ ccb+ □ ctx
DDRESS:	The second secon	
CONTACT PERSON NAME:		TELEPHONE NUMBER:
		()
DDITIONAL INFORMATION:		
	PAYEE/COMPANY INFOR	
NAME		SSN NO. OR TAXPAYER ID NO.
ADDRESS		
CONTACT PERSON NAME:		TELEPHONE NUMBER:
	TWILL HE SHELL HELL THE STEEL	
12	FINANCIAL INSTITUTION IN	FORMATION
NAME: ADDRESS: ACH COORDINATOR NAME:	FINANCIAL INSTITUTION IN	FORMATION TELEPHONE NUMBER:
ADDRESS: ACH COORDINATOR NAME:		
ADDRESS: ACH COORDINATOR NAME:		
ADDRESS: ACH COORDINATOR NAME: NINE-DIGIT ROUTING TRANSI	IT NUMBER:	
ADDRESS: ACH COORDINATOR NAME: NINE-DIGIT ROUTING TRANSI DEPOSITOR ACCOUNT TITLE:	IT NUMBER:	
ADDRESS: ACH COORDINATOR NAME: NINE-DIGIT ROUTING TRANSI DEPOSITOR ACCOUNT TITLE: DEPOSITOR ACCOUNT NUMB	IT NUMBER:	TELEPHONE NUMBER:
ADDRESS: ACH COORDINATOR NAME: NINE-DIGIT ROUTING TRANSI DEPOSITOR ACCOUNT TITLE: DEPOSITOR ACCOUNT NUMB	IT NUMBER: : ER: CHECKING SAVINGS LO	TELEPHONE NUMBER: { } LOCKBOX NUMBER:
ADDRESS:	IT NUMBER: : DER: CHECKING SAVINGS LO UTHORIZED OFFICIAL:	TELEPHONE NUMBER: () LOCKBOX NUMBER:

Sample SF 3881, back

Instructions for Completing SF 3881 Form

- Agency Information Section Federal agency prints or types the name and address of the Federal program agency originating the vendor/miscellaneous payment, agency identifier, agency location code, contact person name and telephone number of the agency. Also, the appropriate box for ACH format is checked.
- 2. Payee/Company Information Section Payee prints or types the name of the payee/company and address that will receive ACH vendor/miscellaneous payments, social security or taxpayer ID number, and contact person name and telephone number of the payee/company. Payee also verifies depositor account number, account title, and type of account entered by your financial institution in the Financial Institution Information Section.
- 3. Financial Institution Information Section Financial institution prints or types the name and address of the payee/company's financial institution who will receive the ACH payment, ACH coordinator name and telephone number, nine-digit routing transit number, depositor (payee/company) account title and account number. Also, the box for type of account is checked, and the signature, title, and telephone number of the appropriate financial institution official are included.

Burden Estimate Statement

The estimated average burden associated with this collection of information is 15 minutes per respondent or recordkeeper, depending on individual circumstances. Comments concerning the accuracy of this burden estimate and suggestions for reducing this burden should be directed to the Financial Management Service, Facilities Management Division, Property and Supply Branch, Room B-101, 3700 East West Highway, Hyattsville, MD 20782 and the Office of Management and Budget, Paperwork Reduction Project (1510-0056), Washington, DC 20503.



F. Enrollment Desktop Guide

This appendix to the Green Book should be helpful to Financial Institutions who are trying to understand the differences between the traditional NACHA rules and the rules specifically for government payments. Use this desktop guide in conjunction with using the ACH entry class code ENR to enroll recipients of Federal benefit payments for Direct Deposit. It can be used for the following payments: Social Security; Supplemental Security Income; Railroad Retirement annuity and unemployment/sickness benefits; Veterans Affairs compensation and pension, education MGIB, education/selected reserve, life insurance and vocational rehabilitation and employment benefits; and Civil Service retirement and survivor annuity.

Service

Using the ACH entry class code ENR is an enrollment process that allows financial institutions to use the ACH to begin Direct Deposit payments fast. Enrollments received and accepted by the paying agency at least 10 business days prior the customer's next scheduled payment date will generally allow the recipient's next month's payment by Direct Deposit.

A unique Standard Entry Class Code, Automated Enrollment (ENR) is used for enrollments where customers are converting their payment from paper check to direct deposit. ENR is not to be used to transfer existing direct deposit enrollments from one financial institution to another or changing an existing direct deposit relationship between accounts at the current institution.

The ENR Standard Entry Class is a non-dollar transaction. It must contain at least one addenda record, and may contain as many as 9,999 addenda records. There are two conditions that must exist for multiple addenda to be included with one ENR.

- 1 All Direct Deposit enrollments must be for the same Federal agency benefit program. For example, do not mix enrollments for Veterans benefits with Social Security benefits.
- 2 Third-party processors that transmit ENR entries on behalf of financial institutions must make a discrete batch transmission for each financial institution. Addenda records pertaining to one financial institution should not be included under the same ENR entry as addenda records pertaining to another financial institution's Direct Deposit enrollments.

The ENR is to be used for enrolling payment recipients who currently receive paper checks in the Direct Deposit Program. It is not to be used in place of the Notification of Change (NOC) process to change the routing or account numbers for existing records. Financial institutions should remind customers of the importance of reporting address changes to the benefit program agency.



Required Enrollment Information

The following information is required to effect the enrollment of a recipient in Direct Deposit using the entry class code ENR. This information will be transmitted in the entry detail and the addenda record of an ENR transaction. This page may be duplicated and used for data collection. DO NOT mail this sheet to the agency. All information collected must refer to the individual who receives the federal benefit payment.

Information obtained from the customer (payment rec	ipient) for inclusion in	the entry detail record.
Type of payment: (Social Security; SSI; Veterans compensation and life insurance and vocational rehabilitation and e annuity; Railroad Retirement annuity and unemp	mployment benefits; Civil Ser	ducation/selected reserve, rvice retirement and survivor
Information obtained from the customer regarding the Addenda record.	e payment recipient for	inclusion in the
Benefit Recipient's social security number (SSN)	SSN	in the addenda record.)
The recipient's own SSN may or may not be the SSN on which the ber recipient's SSN will always be included on the addenda record. In cas the CHILD's SSN and not that of the adult account holder named on the country of the statement of the state	ses such as minor children the	SSN will always be
Benefit Recipient's Name		
Last name (up to 15 positions)	First name (up to 7	7 positions)
Last name: This is the recipient's last name excluding any suffixes sucthe fully hyphenated name up to 17 characters is submitted.	ch as Jr., Sr., II, III, etc If the	ne last name is hyphenated,
If the last name is comprised of two or more 'parts,' generally, the first The last name would be submitted as "PUBLIC" and the Doe would be		(i.e. MaryJane S Public Doe)
First name: This is the recipient's first name excluding any prefixes su	uch as Dr., Mrs., Miss, etc	
Middle initials are not submitted in this field. Middle initials are drop part of the first name. (i.e. Mary J Doe would be submitted as Mary,		
The 'parsed' name will always be submitted exactly as the parsed secti incorrectly spelt or spaced items will be submitted as they appear on the Example: Janie Ann Doe is trying to enroll; however, her check is pricas "JANE" and "DOE".	ne check and not as they should	ld be legally spelt.
Representative Payee indication (See section on Representative Payee, page 1-38.)	No (0)(Zero) Yes	(1)
Information obtained at the financial institution.		
Depository Financial Institution routing number	RTN	Check Digit
Depositor Account Number	(Up to 17 positions)	
Transaction Type: Checking (Type Code 22)	Savings (Type Co	ode 32)

For questions about submitting ENRs for a specific benefit payment, please call the corresponding Federal program agency:

Federal Agency	Telephone No.
Social Security Administration	_
(for SSA and SSI payments)	. (215) 597-1134
Office of Personnel Management	. (202) 606-0540
Railroad Retirement Board	. (312) 751-4704
Department of Veterans Affairs	. (918) 687-2532



ENR (Automated Enrollment) Entry Detail Record

Field	1	2	3	4	5	6	7	8	9	10	11	12	13
Data Element Name	Record Type Code	Transaction Code	Receiving DFI Identification	Check Digit	DFI Account Number	Amount	Identification Number	No. of Addenda Records	Receiving Company Name/I.D.	Reserved	Discretionary Data	Addenda Record Indicator	Trace Number
Field Inclusion Requirement	М	М	М	М	R	М	0	М	R	N/A	0	М	М
Contents	'6'	(numeric)*		/	(blanks)	(all zeros)	(blanks)	(numeric)	\	(blanks)	(blanks)	(numeric)	(numeric)
Length	1	2	8	1	17	10	15	4	16	2	2	1	15
Position	01-01	02-03	04-11	12-12	13-29	30-39	40-54	55-58	59-74	75-76	77-78	79-79	80-94

^{*}Use either 23 or 33 in Field 2.

Program Payment	Field 3 Receiving DFI Identification	Field 4 Check Digit	Field 9 Receiving Company Name/l.D.	
The following program payments are eligible for the enrollment service	Use the following DFI Identification number for the corresponding program payment	Use the following number for the corresponding program payment	Use the following codes for the corresponding program for which the recipient is enrolling for Direct Deposit	
Social Security	65506004	2	SOCIALbSECURITYb	
Supplemental Security Income	65506004	2	SUPPbSECURITYbbb	
Veterans Compensation and Pension	11173699	1	VAbCOMP/PENSION	
Veterans Education MGIB	11173699	1	VAbEDUCATNbMGIB	
Veterans Education/Selected Reserve	11173699	1	VAbEDUCbMGIB/SR	
Veterans Life Insurance	11173699	1	VAbLIFEbINSUR	
Veterans Vocational Rehabilitation and Employment Benefits	11173699	1	VAbVOCbREHABbEMP	
Civil Service Retirement/Annuity	11173699	1	CIVILbSERVbCSAbb	
Civil Service Survivor/Annuity 11173699		1	CIVILbSERVbCSFbb	
Railroad Retirement/Annuity 11173699 (*)		1 (*)	RAILROADbRETbBDb	
Railroad Unemployment/Sickness	11173699 (*)	1 (*)	RAILROADbUISIbbb	

NOTE: In the codes, the letter "b" indicates a blank space.

ENR Addenda Record

Field	1	2	3	4	5
Data Element Name	Record Type Code	Addenda Type Code	Payment Related Information	Addenda Sequence Number	Entry Detail Sequence Number
Field Inclusion Requirement	М	М	R	М	М
Contents	'7'	'05'	'22*12200004*3*123987654321*77777777*DOE*JOHN*0\'	(numeric)	(numeric)
Length	1	2	80	4	7
Position	01-01	02-03	04-83	84-87	88-94
					1

Field 3 - Payment Related Information

The following uses sample information to illustrate the required information to be included in the Addenda record to effect the automated enrollment for Direct Deposit. The standard for submission of ENR records is for all alphabetic characters anywhere in the file to be submitted in UPPER CASE. Failure to do so may result in the submission to be returned by the paying agency. Refer to page 1-38 Return Reasons Codes.

22 = Checking Acct. 32 = Savings Acct.	*	12200004	3	123987654321	77777777	DOE	JOHN	0 = No Rep. Payee 1 = Rep. Payee	\
Transaction Code	Delimiter	Receiver's DFI Routing Number	Check Digit	Receiver's Acct. No. at Financial Institution (Up to 17 positions)	Receiver's Own Social Security No.	Receiver's Surname (Up to 15		Representative Payee Indicator	Termina- tor



Representative Payee

A representative payee is a person or institution that is legally entitled to receive payments on behalf of a beneficiary who has been deemed incapable of handling his/her own financial affairs. The majority of benefit recipients do not have representative payees. When a representative payee is present, both names will appear on the benefit check Minor children receiving federal benefits should always have a representative payee. Some examples of representative check payee styles are:

Mary Smith for Jane R. Doe Harry D. Doe, Guardian for John Q. Public Admin Sunnyvale Nursing Home for Mary T. Resident

Questions regarding the styling of Representative payee names by a particular paying agency should be directed to that specific agency.

In processing an enrollment, it is important for the processing financial institution and enrolling benefit agency to know that the enrollment originated from the proper authority. In cases where there is a representative payee, a "1" will be entered as the last data element in Field 3 of the addenda. In instances where there is no representative payee, a "0" (zero) will be entered into this position.

The Federal Government requires that the title of accounts receiving Direct Deposit payments bear the name of the payment recipient. Accounts established for representative payee payments reflect fiduciary interest of the representative payee on behalf of the beneficiary. (Example of an account title: John Doe for Mary Smith.) This same regulation applies to institutional representative payees. **The Department of Veterans Affairs and the Office of Personnel Management do not allow ENR enrollments for representative payees.**

Return Reason Codes

If it is necessary for a Federal agency to return an ENR entry to the financial institution as unprocessable, one of the following codes will be indicated on the return:

R40 Non-Participant in ENR Program — The Federal program agency is not a participant in the ENR automated enrollment program.

R41 Invalid Transaction Code — An incorrect or inappropriate transaction code is used in Field 3 of the Addenda record.

R42 Routing Number/Check Digit Error — The Routing Number and/or the Check Digit included in Field 3 of the Addenda record is incorrect.

R43 Invalid DFI Account Number — The receiver's account number at the DFI is either missing, exceeds 17 positions, or contains invalid characters.

R44 Invalid Individual ID Number — The receiver's SSN provided in Field 3 of the Addenda record does not match a corresponding SSN in the benefit agency's records.

R45 Invalid Individual Name — The name of the receiver provided in Field 3 of the Addenda record either does not match a corresponding name in the benefit agency's records or fails to include at least one alphanumeric character.

R46 Invalid Representative Payee Indicator — The representative payee indicator code included in Field 3 of the Addenda record has been omitted <u>or</u> it is not consistent with the benefit agency's records.

R47 Duplicate Enrollment — The Federal agency has received duplicate Automated Enrollment entries from the same DFI.

For more complete information concerning return reason codes and their interpretation, refer to the *National Automated Clearing House Association ACH Operating Rules*.

NOTE: At least one paying agency requires that any alphabetic data in an ENR record must be submitted in all UPPER CASE. Therefore, the de facto standard for submission of ENR records is for all alphabetic characters located anywhere in the file to be submitted in UPPER CASE. Failure to do so may result in the submission to be returned as an R44/R45 item even though all information is correct.

ENR Tips and Information Checklist

General Questions/Information:

- 1. Are you currently receiving direct deposit?
 - If yes, you will need to contact your paying agency to change any existing banking information.

The Social Security Administration 1-800-772-1213
 The Office Of personnel Management 1-888-767-6738
 The Railroad Retirement Board 1-800-808-0772

- If no, do you have or have you opened a checking or savings account?
- 2. If you are unable to open a regular checking or savings account and are interested in an Electronic Transfer Account (ETA), you can call toll free 1-888-382-3311. A representative would be happy to assist you in finding a bank that offers an ETA account (a low cost account).
- 3. The benefit recipient or representative payee must be present in order to sign up for direct deposit in person. If by phone, recipient or representative payee must be present to give permission.
- 4. Is the federal benefit check in the customer's name only? If no, determine whether there is a representative payee relationship or not.

Benefit Recipient Information

- 5. Benefit recipient the person who receives the federal benefit payment.
- 6. Representative payee the benefit comes in their name or on behalf of someone else.
- 7. "In C/O" the benefit comes to the benefit recipient "in care of" someone else. That does not mean the person the check is in care of is the representative payee. The benefit recipient must be present to enroll.
- 8. If the customer has Power of Attorney for the benefit recipient, they must go to the local office of the paying agency to sign up for direct deposit. If the benefit recipient is not present, customer will need to take all legal documents with them to a regional office of the paying agency. The paying agency does not accept enrollments based solely on a Power of Attorney.
- 9. If the customer is the guardian of the benefit recipient and his/her name is on the benefit check as guardian for the benefit recipient then the F.I. would treat them as a representative payee. If his/her name is not on the benefit check he/she must go to the local paying agency office with all legal documents.

Information Needed for Direct Deposit Enrollment

The following information is needed to enroll SSA/SSI, RRB, and OPM payments for direct deposit through the U.S. Treasury's Go Direct program.

- 10. The social security number of the benefit recipient. This is always the individual benefit recipient's SSN. This is never the representative payee's or anyone else's SSN.
- 11. The routing and account number of the checking or savings account.

If Enrolling through the Go Direct Call Center or via FMS Form 1200

- 12. The benefit recipients claim number or check number of the most recent federal benefit check received and the payment amount.
 - The claim number can be located on any correspondence the benefit recipient has received from the paying agency. If it is a Social Security payment, the claim number can be found on the Medicare Card if applicable.
 - If the payment is Supplemental Security Income (SSI), the claim number is the benefit recipient's social security number.
 - If the payment is Railroad Retirement, we need the most recent check number the claim number will not process.
 - If the payment is Civil Service (Office of Personnel Management), we need the most recent check number the claim number will not process.
- 13. The federal benefit check numbers are located in the top right hand corner of the federal benefit check. The check numbers are 12 digits long. It will start with 4 digits then a space and 8 more digits. All 12 numbers must be entered with no spaces and no dashes.
- 14. The claim number must be entered with no spaces or dashes. All numbers and letters must be entered side by side.

Payment Type

- 15. If the customer normally receives a payment on the 1st day of the month, it is either a SSI payment, a civil service payment, or a railroad retirement payment.
- 16. If the customer normally receives a payment on the 3rd day of the month, the 2nd, 3rd or 4th Wednesday, it is a social security payment.
- 17. If the customer has their benefit check in hand, payment type is printed to the left of the dollar amount on the check.
- 18. If benefit checks come in blue envelopes they are Supplement Security Income (SSI) payments.

Helpful Numbers and Web Sites

19. For SSA/SSI, RRB, and OPM enrollments please enroll through either:

Go Direct web enrollment: http://www.godirect.org

 $\hbox{Go Direct Call Center: } 1\text{-}800\text{-}333\text{-}1795 \ (English)/1\text{-}800\text{-}333\text{-}1792 \ (Spanish) \\$

8:00am – 8:00pm ET, Monday – Friday, excluding Federal Holidays.

- 20. Department of Defense (DOD) or Black Lung payments can not be set up through ENR.
 - Contact information:

Veterans Affairs 1-800-827-1000
 DOD <u>www.mypay.gov</u>

• Black Lung http://www.dol.gov/esa/contacts/owep/blcontac.htm



Paperwork Reduction Act Statement

This information collection meets the requirements of 44 U.S.C. § 3507, as amended by section 2 of the Paperwork Reduction Act of 1995. You do not need to answer these questions unless we display a valid Office of Management and Budget control number. The OMB control number for this collection is 0960-0564. We estimate that it will take about 3 minutes to read the instructions, gather the facts, and answer the questions. You may send comments on our time estimate above to: SSA, 1338 Annex Building, Baltimore, MD 21235-0001. Send only comments relating to our time estimate to this address, not the completed form.

Federal Agency Addresses and Phone Numbers

These are the Federal agency addresses where you should send the completed SF 1199A, and/or telephone numbers if you need assistance. If a telephone number is not listed and further assistance is needed, please contact the Financial Management Service Customer Assistance Staff in your region.

Note: As with any listing of this type, contact information will frequently change. Should you find out-of-date information, please let us know by e-mail at: greenbook@fms.treas.gov.



Air Force Active Duty/Reserves

Recipient should deliver the completed SF 1199A to his/her payroll office.

Questions: (303) 676-7213

Air National Guard

Recipient should deliver the completed SF 1199A to his/her payroll office.

Retirement/Annuity

DFAS-CL

U.S. Military Retirement and Annuitant Pay

1240 E. Ninth Street

Cleveland, Ohio 44199-2055

Retirement/Annuity: 1 (800) 321-1080

Allotments: (216) 522-5553

Army Active Duty/Reserves/National Guard

Recipient must mail or deliver the completed SF 1199A

to his/her payroll office. Questions: (317) 510-2800

Retirement/Annuity

DFAS-CL

U.S. Military Retirement and Annuitant Pay

1240 E. Ninth Street

Cleveland, Ohio 44199-2055

Retirement/Annuity: 1 (800) 321-1080

Bureau of the Public Debt

Federal Housing Administration Debenture Payments

Special Investments Branch

P.O. Box 396

Parkersburg, WV 26106-0396

Questions: (304) 480-5299

Savings Bond Agent's Fee Payments

Bureau of the Public Debt Accounts and Reports Section Parkersburg, WV 26106-1328

Questions: 1-800-722-2678

Series H/HH Savings Bond Interest Payments

Bureau of the Public Debt Current Income Bond Branch Parkersburg, WV 26106-1328

Questions: (304) 480-6112

State and Local Government Payments

Bureau of Public Debt

State and Local Government Payments

Parkersburg, WV 26106-1328

Questions: (304) 480-5299

Central Intelligence Agency

Send completed forms to... Central Intelligence Agency

Washington, DC 20505

Attn: Compensation Division

Office of Finance

Coast Guard

Active Duty/Reserves

Mail or have the recipient deliver the completed SF 1199A

form to his/her payroll office.

Retirement

Coast Guard (RPD)

Commanding Officer USGC-PPC

Pay and Personnel Office 444 SE Quincy Street Topeka, KS 66683

Department of Labor	Black Lung	Send all completed SF 1199As to the district offices listed below.
		Questions? Call toll-free: 1-800-638-7072 or see the Department of Labor website: www.dol.gov/esa/regs/compliance/owcp/bltable.htm or contact your district office listed below.
	Johnstown, PA	U.S. Department of Labor ESA/OWCP/DCMWC 319 Washington Street, 2nd Floor Johnstown, PA 15901 (800) 347-3754 (814) 533-4323
	Greensburg, PA	U.S. Department of Labor ESA/OWCP/DCMWC 1225 S. Main Street, Suite 405 Greensburg, PA 15601 (800) 347-3753 (724) 836-7230
	Wilkes-Barre, PA	U.S. Department of Labor ESA/OWCP/DCMWC 100 N. Wilkes-Barre Blvd. Room 300 A Wilkes-Barre, PA 18702 (800) 347-3755 (570) 826-6457
	Charleston, WV	U.S. Department of Labor ESA/OWCP/DCMWC Charleston Federal Center, Suite 110 500 Quarrier Street Charleston, WV 25301 (800) 347-3749 (304) 347-7100
	Parkersburg, WV	U.S. Department of Labor ESA/OWCP/DCMWC 425 Juliana Street, Suite 3116 Parkersburg, WV 26101 (800) 347-3751 (304) 420-6385

Department	Pikeville, K	U.S. Department of Labor
of Labor—		ESA/OWCP/DCMWC
Black Lung		164 Main Street, Suite 508
(continued)		Pikeville, KY 41501
		(800) 366-4599
		(606) 432-0116
	Manual Charling VV	U.C. Domonton and of Lohan
	Mount Sterling, KY	U.S. Department of Labor
		ESA/OWCP/DCMWC
		402 Campbell Way
		Mount Sterling, KY 40353
		(800) 366-4628
		(859) 498-9700
	Columbus, OH	U.S. Department of Labor
		ESA/OWCP/DCMWC
		1160 Dublin Road, Suite 300
		Columbus, OH 43215
		(800) 347-3771
		(614) 469-5227
	D 00	HCD
	Denver, CO	U.S. Department of Labor
		ESA/OWCP/DC
		1999 Broadway, Suite 690
		P.O. Box 46550
		Denver, CO 80201-6550
		(800) 366-4612
		(720) 264-3100
	If the district office	is unknown, mail the completed SF 1199A form to:
		Department of Labor
		Black Lung Program
		P.O. Box 37227
		Washington, DC 20013
Department	Federal Employee	Send all completed SF 1199As to
of Labor	Workers'	U.S. Department of Labor
JI LUDUI	Compensation	Division of Federal Employees' Compensation
	Compensation	Central Mail Room
		P.O. Box 8300
		London, KY 40742
		London, KY 40742

contact your district office listed below.

Department	BOSTON	For CT, ME, MA, NH, RI, VT
of Labor– FEWC	District 1	(617) 624-6600
(continued)	NEW YORK District 2	For NJ, NY, PR, VI (646) 264-3000
	PHILADELPHIA District 3	For DE, PA, WV (215) 861-5481*, 5482 *The Interactive Voice Response System can also be accessed from this number.
	JACKSONVILLE District 6	For AL, FL, GA, KY, MS, NC, SC, TN (904) 357-4777, 4778* *The Interactive Voice Response System can also be accessed from this number.
	CLEVELAND District 9	For IN, MI, OH (216) 357-5100
	CHICAGO District 10	For IL, MN, WI (312) 596-7157* *The Interactive Voice Response System can also be accessed from this number.
	KANSAS CITY District 11	For IA, MO, NE; DOL employees (816) 502-0301
	DENVER District 12	For CO, MT, ND, SD, UT, WY (720) 264-3000* *The Interactive Voice Response System can also be accessed from this number.
	SAN FRANCISCO District 13	For AZ, CA, HI, NV (415) 848-6700
	SEATTLE District 14	For AK, ID, OR, WA (206) 398-8100
	DALLAS District 16	For AR, LA, NM, OK, TX (972) 850-2300
	WASHINGTON, DC, District 25	for DC, MD, VA; outside U.S. and its possessions; special claims (202) 513-6800* *The Interactive Voice Response System can also be accessed from this number.

Department of Labor	Longshore and Harbor Workers' Compensation	Send all completed SF 1199As to U.S. Department of Labor ESA/OWCP/DLHWC Frances Perkins Building Room C4315 200 Constitution Avenue, NW Washington, DC 20210 Questions: (202) 693-0925
Department of		Mail the completed SF 1199A form
Veterans Affairs	S	to the office that maintains the veteran's records.
	ALABAMA	Alabama VA Regional Office 345 Perry Hill Road Montgomery, AL 36104 Questions: 1 (800) 827-1000
	ALASKA	Anchorage VA Regional Office 2925 DeBarr Road Anchorage, AK 99508-2989
	ARIZONA	Arizona VA Regional Office 3225 N. Central Avenue Phoenix, AZ 85012
	ARKANSAS	North Little Rock VA Regional Office Building 65, Fort Roots P.O. Box 1280 North Little Rock, AR 72115
	CALIFORNIA	Los Angeles VA Regional Office Federal Building 11000 Wilshire Boulevard Los Angeles, CA 90024
		San Diego VA Regional Office 8810 Rio San Diego Drive San Diego, CA 92108
		Oakland VA Regional Office Oakland Federal Building 1301 Clay Street, Room 1300N

Oakland, CA 94612

Department of Veterans Affairs (continued)	COLORADO	Denver VA Regional Office 155 Van Gordon Street Lakewood, CO 80228
	CONNECTICUT	Hartford VA Regional Office 450 Main Street Hartford, CT 06103
	DELAWARE	Wilmington VA Regional Center 1601 Kirkwood Highway Wilmington, DE 19805
	DISTRICT OF COLUMBIA	Washington DC VA Regional Office 1120 Vermont Avenue, NW Washington, DC 20421
	FLORIDA	St. Petersburg VA Regional Office 9500 Bay Pines Boulevard Bay Pines, FL 33708
	GEORGIA	Atlanta VA Regional Office 1700 Clairmont Road Decatur, GA 30033
	HAWAII	Honolulu VA Regional Office 459 Patterson Road, E-Wing Honolulu, HI 96819-1522
	IDAHO	Boise VA Regional Office 805 W. Franklin Street Boise, ID 83702
	ILLINOIS	Chicago VA Regional Office 536 S. Clark Street Chicago, Il 60605-1523
	INDIANA	Indianapolis VA Regional Office 575 N. Pennsylvania Street Indianapolis, IN 46204 Questions: (317) 226-7860
	IOWA	Des Moines VA Regional Office 210 Walnut Street Des Moines, IA 50309

Department of Veterans Affairs (continued)	KANSAS	Wichita VA Regional Center 5500 E. Kellogg Wichita, KS 67211
(continueu)	KENTUCKY	Louisville VA Regional Office 545 S. Third Street Louisville, KY 40202
	LOUISIANA	New Orleans VA Regional Office 701 Loyola Avenue New Orleans, LA 70113
	MAINE	Togus Center One VA Center Togus, ME 04330
	MARYLAND	Baltimore VA Regional Office Federal Building 31 Hopkins Plaza Baltimore, MD 21201
	MASSACHUSETTS	Boston VA Regional Office John Fitzgerald Kennedy Federal Building Government Center Boston, MA 02114
	MICHIGAN	Detroit VA Regional Office Patrick V. McNamara Federal Building 477 Michigan Avenue Detroit, MI 48226
	MINNESOTA	St. Paul VA Regional Center One Federal Drive, Fort Snelling St. Paul, MN 55111-4050
	MISSISSIPPI	Jackson VA Regional Office 1600 E. Woodrow Wilson Avenue Jackson, MS 39216
	MISSOURI	St. Louis VA Regional Office Federal Building 400 S. 18th Street St. Louis, MO 63103

Department of Veterans	MONTANA	Fort Harrison Medical & Regional Center William Street off Highway
Affairs		Fort Harrison, MT 59636
(continued)		
	NEBRASKA	Lincoln VA Regional Office
		5631 S. 48th Street
		Lincoln, NE 68516
	NEVADA	Reno VA Regional Office
		1201 Terminal Way
		Reno, NV 89520
	NEW HAMPSHIRE	Manchester VA Regional Office
		Norris Cotton Federal Building
		275 Chestnut Street
		Manchester, NH 03101
	NEW JERSEY	New Jersey VA Regional Office
		20 Washington Place
		Newark, NJ 07102
	NEW MEXICO	Albuquerque VA Regional Office
		Davis Chavez Federal Building
		500 Gold Avenue, SW
		Albuquerque, NM 87102
	NEW YORK	Buffalo VA Regional Office
		Federal Building
		111 W. Huron Street
		Buffalo, NY 14202
		New York VA Regional Office
		245 W. Houston Street
		New York, NY 10014
	NORTH	Winston-Salem VA Regional Office
	CAROLINA	Federal Building
		251 N. Main Street
		Winston-Salem, NC 27155
	NORTH	Fargo VA Medical/Regional Office Center
	DAKOTA	2101 Elm Street
		Fargo, ND 58102
		Questions: (701) 232-3241

Department of Veterans Affairs (continued)	OHIO	Cleveland VA Regional Office Anthony J. Celebrezze Federal Building 1240 E. Ninth Street Cleveland, OH 44199
	OKLAHOMA	Muskogee VA Regional Office Federal Building 125 S. Main Street Muskogee, OK 74401
	OREGON	Portland VA Regional Office Federal Building 1220 SW 3rd Avenue Portland, OR 97204 Questions: (503) 326-2511
	PENNSYLVANIA	Philadelphia VA Center 5000 Wissahickon Avenue Philadelphia, PA 19101
		Pittsburgh VA Regional Office 1000 Liberty Avenue Pittsburgh, PA 15222
	RHODE ISLAND	Providence VA Regional Office 380 Westminster Mall Providence, RI 02903
	SOUTH CAROLINA	Columbia VA Regional Office 1801 Assembly Street Columbia, SC 29201
	SOUTH DAKOTA	Sioux Falls VA Center P.O. Box 5046, 2501 W. 22nd Street Sioux Falls, SD 57117
	TENNESSEE	Nashville VA Regional Office 110 9th Avenue, South Nashville, TN 37203
	TEXAS	Houston VA Regional Office 6900 Almeda Road Houston, TX 77030

Department of Veterans Affairs (continued)	TEXAS	Waco VA Regional Office One Veterans Plaza 701 Clay Avenue Waco, TX 76799
	UTAH	Salt Lake City VA Regional Office 550 Foothill Drive Salt Lake City, UT 84158
	VERMONT	White River Junction VA Medical & Regional Office Center 215 N. Main Street White River Junction, VT 05009
	WASHINGTON	Seattle VA Regional Office Federal Building 915 Second Avenue Seattle, WA 98174
	WEST VIRGINIA	Huntington VA Regional Office 640 Fourth Avenue Huntington, WV 25701
	WISCONSIN	Milwaukee VA Regional Office 5000 W. National Avenue Milwaukee, WI 53295
	WYOMING	Cheyenne VA Medical/Regional Center 2360 E. Pershing Boulevard Cheyenne, WY 82001
	GUAM	Guam Vet Center 222 Chanlan Santo Papast Reflection Center, Suite 102 Agana, GU 96910 Questions: (705) 475-7161
	PHILIPPINES	Manila Regional Office 1131 Roxas Boulevard, Ermita 0930 Manila, PL 96440 Questions: (011) (632) 528-2500
	PUERTO RICO	San Juan VA Center 150 Carlos Chardon Avenue Hato Rey, PR 00918

Department	VIRGIN ISLANDS	Saint Croix Vet Center
of Veterans		Box 12, R.R. 02, Village Mall, #113Affairs
Affairs		Saint Croix, VI 00850
(continued)		Questions: 1 (809) 778-5553
		Saint Thomas Vet Center
		Buccaneer Mall
		Saint Thomas, VI 00801
		Questions: 1 (809) 774-6674
Federal Salary	The employee shou	ıld mail or deliver the completed SF 1199A form to
	his/her payroll offic	ce.
Marine Corps	Active Duty/Reserv	ves
_	Director	
	DFAS – Kansas City	
	Kansas City, MO 64	4197-0001
	Questions: (816) 92	26-7673
	Retirement/Annuit	ty
	DFAS-CL	
		ment and Annuitant Pay
	1240 E. Ninth Street	
	Cleveland, OH 4419	99-2055
	Questions: 1 (800)	321-1080
Navy	Active Duty/Reserv	
		cipient deliver the completed SF 1199A form to
	his/her payroll offic	
	Questions: 1 (800)	255-0974
	Retirement/Annuit	ty
	DFAS-CL	
		ment and Annuitant Pay
	1240 E. Ninth Street	
	Cleveland, OH 4419	
	Questions: 1 (800)	321-1080
Office of	Send completed for	
Personnel	Office of Personnel	<u> </u>
Management	Change-of-Address	
(Civil Service	Retirement and Ins	urance Group
Annuity)	P.O. Box 440	14.40
	Boyers, PA 16017-0	
	Questions: (202) 60	U0-U0UU

Railroad Retirement **Board**

Send completed forms to...

- the local Railroad Retirement Board as listed in the telephone directory; or,
- if you cannot obtain the address of the local office, mail to:

U.S. Railroad Retirement Board

P.O. Box 10792 844 N. Rush Street Chicago, IL 60611

Attn: Direct Deposit Coordinator ORSP

Questions: (312) 751-4500 or (312) 751-4707

Social Security Send completed form to...

- **Administration** the local Social Security District Office; or,
 - the address Social Security has specified for your financial institution.

G. Automated Standard Application for Payments (ASAP)

General Information

The Automated Standard Application for Payments (ASAP) system is a recipient-initiated payment and information system, designed to provide a single point of contact for the request and delivery of Federal funds. ASAP provides timely delivery of Federal funds to coincide with the outlays of recipient organizations to meet program needs.

A payment requestor in ASAP is an organization authorized to draw Federal funds for use by one or more recipient organizations. In some instances a recipient organization has the authority to draw its own Federal funds, in which case that organization is both a payment requestor and a recipient organization in ASAP.

Federal agencies, payment requesters, and recipient organizations enroll one time to use ASAP. Federal agencies establish and maintain accounts in ASAP to control the flow of funds to recipient organizations. Payment requesters initiate payment requests via ASAP to meet the cash needs of recipient organizations. Approved requests are paid either the same day via the Federal Reserve's Fedwire System or on a date up to 32 days from the request date via the Federal Reserve's Automated Clearing House (ACH) system.

ASAP payments made through ACH use the CTX format. The CTX allows payment requestor/recipient organizations to receive a single payment for multiple requests for funds against various ASAP accounts.

Financial Institution Role

The financial institution plays a key role in the ASAP program by providing the financial institution link between ASAP and the payment requestor/recipient organization. Financial institutions must provide the payment related information contained in the addenda to the recipient organization in compliance with NACHA Operating Rules. It is important that the financial institution work closely with the payment requestor/recipient organization.

The ASAP Payment Requestor Bank Information Form is used to specify the financial institution and account number to which ASAP payments are to be directed. The customer may request the financial institution to verify banking information, including the ABA and Account number. Upon receipt of the form, the Government Disbursing Office will only issue a prenote prior to processing any drawdown requests. For more information, please contact the FMS Customer Assistance Staff (See Chapter 8, Contacts).

H. Termination of Enrollment

The ACH enrollment authorization may be revoked by the recipient or, under certain circumstances, by the financial institution.

Termination by the Recipient

The recipient may revoke the enrollment authorization at any time by notifying the Federal agency, or by authorizing a new enrollment with another financial institution.

Social Security or Supplemental Security Income recipients should call **1 (800) SSA-1213** or write their local Social Security District Office to revoke the enrollment authorization.

Railroad Retirement Board annuitants may either write or call the local Railroad Retirement Board Field Office to revoke the enrollment authorization.

Series H/HH savings bond owners who are required to receive interest payments by Direct Deposit may revoke the enrollment authorization. However, this will result in suspension of payments. Payments will resume when the recipient authorizes a new enrollment.

OPM Annuitants may either write or call **1 (888) 767-6738** to revoke the enrollment authorization. They may also visit <u>www.opm.gov/retire</u> to terminate and make changes on-line.

The enrollment authorization will be terminated due to the recipient's or beneficiary's death or legal incapacity.

Courtesy Notice

The recipient or beneficiary is not required to inform the financial institution if he/she revokes or transfers his/her enrollment authorization. As a courtesy, the recipient should be encouraged to inform the financial institution of any changes.

Termination by the Financial Institution

Financial institutions may close an account to which benefit payments are currently being sent thereby revoking the enrollment authorization by providing a 30-day written notice to the recipient prior to closing the account. In cases involving fraud, accounts may be closed immediately. The financial institution cannot revoke the enrollment authorization by notifying the Federal agency and not the recipient.

The 30-day written notice should remind the recipient to make other arrangements for the handling of his/her payments. The financial institution must credit to the recipient's account any payments received during the 30-day notice period. The financial institution must also immediately return to the Federal government all payments received after the 30-day notice period. A financial institution that closes the account without properly terminating the enrollment must make the funds available to the recipient until proper notice is provided.

Recipient Notice to the Federal Agency

The recipient or beneficiary must immediately advise the Federal agency if the enrollment authorization is revoked by the financial institution.

2 ACH Payment Processing

Overview

This chapter provides information about how Federal government ACH payments are processed. It also contains valuable information on payment dates and information to assist in identifying Treasury disbursed payments.

In this Chapter...

A.	Financial Organization Master File (FOMF)	2-3
	Purpose	2-3
	Financial Institution Responsibility	2-3
	Changes to Financial Institution Name and Mailing Address	2-3
	Changes to Routing Numbers	2-3
	New Depository Institutions	2-4
В.	Federal Government ACH Processing	2-4
	General Flow	2-4
	Prenotification	2-4
	Payment Formats	2-4
	Account Requirements	2-4
	Payment Posting	2-5
	Availability of Funds	2-5
	Electronic Transfer Account (ETA)	2-5
C.	Federal ACH Payment Schedule	2-6
D.	Identifying Treasury Disbursed Payments	2-6
	Regional Financial Center/Routing Number Table	2-7
	Consumer Payment Formats	2-8
	Standard Entry Class Code	2-8
	Payment Types	2-9
	Identifying the Paying Agency/Payment Type for Treasury Disbursed Payments	2-9
	Identifying the Payee for Treasury Disbursed Payments	2-10

E.	Identifying Non-Treasury Disbursed Payments	2-11
	Identifying the Paying Agency/Payment Type for Non-Treasury Disbursed Payments	2-11
	Identifying the Pavee for Non-Treasury Disbursed Payments	2-12

A. Financial Organization Master File (FOMF)

The Financial Organization Master File (FOMF) is a Department of the Treasury master list of financial institutions receiving Federal government Automated Clearing House (ACH) payments. It contains Routing Numbers (RTN) and a single financial institution name and mailing address for each RTN.

The FOMF is derived from the Federal Reserve Bank's (FRB's) ACH Customer Directory (ACD), which contains the RTNs and related information of all valid ACH participants. The FOMF is updated on a monthly basis using information from the most current ACD file.

Purpose

The Financial Management Service (FMS) relies on the FOMF data to validate RTNs used to originate payments and to send financial institutions the following:

- reclamation notices
- · trace inquiries
- marketing materials

Financial Institution Responsibility

Changes to Financial Institution Name and Mailing Address

Financial institutions are responsible for keeping their name and mailing address for each RTN up to date with the FRB. Any changes to RTN data should be provided to the FRB as soon as possible so that the ACD and FOMF contain current data. If the financial institution fails to notify the FRB, it may be held liable for information (e.g., reclamation notices) mailed to obsolete addresses.

Changes to Routing Numbers

If a financial institution changes RTNs (e.g., due to merger), it must notify its servicing FRB's ACH Department as soon as possible to have the old RTN to have the ACH reflect the Financial Institution's active ACH routing numbers. Updates to the ACD will update the FOMF. Additionally, financial institutions should send a notification of change (NOC) to each originating Federal agency from which it receives payments affected by the routing number changes.

The following steps should be taken in updating the ACD routing number data:

Confirm that no activity is being received on the obsolete RTN prior to deletion. Allow at least three months after the update to the ACD before deleting an obsolete RTN. Delete an obsolete RTN only after all activity has been transferred to the surviving RTN.

New Depository Institutions

Because the FOMF is updated on a monthly basis, a new depository institution may not receive government ACH transactions for up to 30 days after being entered into the Federal Reserve Bank's ACD.

B. Federal Government ACH Processing

General Flow

Federal government ACH payments are initiated by the authorizing Federal agency to a Government Disbursing Office. These include the FMS, Department of Defense Disbursing Offices, and the Bureau of the Public Debt (for TreasuryDirectpayments). The Federal Reserve is the Federal government's ACH Operator.

Prenotification

The Federal government prenotification process is handled in accordance with NACHA Operating Rules. Social Security originates prenotifications for all new Direct Deposit enrollments.

Payment Formats

Federal government ACH payments are originated in the Prearranged Payment and Deposit (PPD) with or without addenda, Corporate Debit or Credit (CCD) with or without addenda, or Corporate Trade Exchange (CTX) formats. Refer to the NACHA Operating Rules for details on payment record formats.

Account Requirements

All Federal government benefit payment enrollments must be established for a deposit account at the financial institution that is in the name of the recipient or beneficiary with the following exceptions:

- Where authorized payment agent has been selected.
- Where the payment is to be deposited into an investment account established through a
 securities broker or dealer registered with the Securities and Exchange Commission, or
 an investment account established through an investment company registered under the
 Investment Company Act of 1940 or its transfer agent. The payment may be deposited
 into an account designated by the broker or dealer, investment company, or transfer
 agent.
- Where Treasury has granted a waiver.

Misdirected Payments

On rare occasions, a Federal payment is directed to an account number other than that owned by the entitled payee. These payments may be unpostable, or they may be directed to a valid account owned by someone other than the entitled payee. Financial institutions (FI) may conduct a manual search of their unpostable ACH payments to determine if the payment can be posted. In some cases, the owner of an account to which a Federal payment was erroneously delivered brings the error to the attention of the RDFI. Also, if an RDFI becomes aware that an agency has originated an ACH credit entry to an account that is not owned by the payee whose name appears in the ACH payment information, the RDFI shall promptly notify the agency as required by Code 31 CFR Part 210. If the payee's account number is different from what is contained in the ACH entry, but the FI can identify the correct receiver, the FI may post the payment to the correct account, as long as there is no change in the title of the account or in the interest of the recipient or beneficiary in the account. The FI does this at its own risk and may be liable to the issuing agency if the FI is incorrect and there is a resulting loss by the agency. If the FI does post the payment to an account other than that identified in the transaction, then an appropriate NOC with the correct account number should be sent to the agency. Please see Chapter 6, NOCs, for more information. Alternatively, the FI may return the payment to the agency with an appropriate reason code, rather than deposit it to an account other than that which it believes to be correct.

If a payment cannot be credited to an account, the payment must be returned to the agency with the appropriate return reason code. Please see Chapter 4, Returns, for instructions on returning Federal payments.

Availability of Funds

In accordance with NACHA Operating Rules, consumer payments (i.e., Federal salary and travel payments, benefit payments) must be made available for withdrawal no later than the opening of business on the settlement date (provided the entries are made available to the Receiving Depositary Financial Institution (RDFI) by its ACH operator no later than 5:00 p.m. on the business day prior to the settlement date). Corporate payments (i.e., vendor payments, non-benefit payments) must be made available for withdrawal on the settlement date.

Electronic Transfer Account (ETASM)

The ETA is a low-cost account designed by Treasury to provide individuals who receive Federal benefit, wage, salary, or retirement payments the ability to receive their payments electronically. Any individual who receives a Federal benefit, wage, salary, or retirement payment is eligible to open an ETA. Financial institutions that choose to offer ETAs (ETA Providers) will enter into a Financial Agency Agreement with Treasury, outlining the duties of the financial institution.

C. Federal ACH Payment Schedule

FMS publishes the Federal ACH Payment Schedule annually in NACHA's "ACH Rules: A Complete Guide to Rules and Regulations Governing the ACH Network." This listing provides the actual payment date for recurring Federal payments. The payment date equals the ACH settlement date. This listing is also available for viewing/download on the FMS website: www.fms.treas.gov/greenbook/achpay.html.

D. Identifying Treasury Disbursed Payments

Treasury disbursed payments can be identified using information contained in the Company/Batch Header Record. The Regional Financial Center (RFC)/Routing Number Table on pages 2-7 to 2-8 lists the appropriate information for each FMS RFC. You can identify a payment by locating the following information:

RFC Symbol Number

Field 3, Company Name, of the Company/Batch Header Record

Routing Number

Field 12, Originating DFI Identification, of the Company/Batch Header Record

Sample Company/Batch Header Record (with identifying information highlighted)

101 111111111 22222222229812151924B094101DALLAS FRB AUSTIN DISB CTR FEDSA001 5220DOJ TREAS **220** 333333333CCDMISC PAY 121698981216 2444444444000001

RFC Symbol Number: 220 (Austin RFC), 310 (Kansas City RFC), 303 (Philadelphia RFC), and 312 (San Francisco RFCO.

Routing Number: for Vendor/Miscellaneous Payments



Note: A '2' in field 11 of the Company/Batch Header Record identifies the Originator as a Federal government entity or agency.

Ouestions? Contact the nearest FMS Customer Assistance Staff:

Austin	(512)	342-7300
Kansas City	(816)	414-2100
Philadelphia	(215)	516-8015
San Francisco	(510)	594-7300

Regional Financial Center/Routing Number Table

The table below lists the specific payments distributed by the Regional Financial Centers (RFC).

RFC	Symbol	Class of Payment
Austin Questions? Contact the Austin Customer Assistance Staff: (512) 342-730		VA Retro (Adjustment) VA Benefit VA EDUCATION CHAPTER 30 VA EDUC CHAP 1606 VA SPINA BIFIDA/CHAPTER 18 VA Public Law Chapt 31 VA INSURANCE (RESERVED) VA (RESERVED) Federal Salary Travel Vendor/Miscellaneous IRS IMF (Tax)
Birmingham: Debt Management Operations Center Questions? Contact Birmingham (205) 912-6181	449 n:	Treasury Control System (offset payments) Vendor/Miscellaneous Tax Refund OPM Monthly Annually
Kansas City Questions? Contact the Kansas City Customer Assistance Staff: (816) 414-2100	310	SSA PMA (Adjustment) SSA CMA/Recurring SSA CMA/Recurring Preauthorized Debits Prime Pay PAD Federal Salary Travel Thrift Savings Plan Annuity Vendor/Miscellaneous IDD SSI Monthly SSI Daily

Regional Financial Center/Routing Number Table (cont.)

RFC	Symbol	Class of Payment
Philadelphia Questions? Contact the Philadelphia Customer Assistance Staff: (215) 516-8015	303	SSA PMA (Adjustment) SSA CMA/Recurring SSA CMA/Recurring Federal Salary Travel Vendor/Miscellaneous SSA (CMA Recurring/INT'L) SSA (PMA/INT'L) Branch II Payments SSA/CMA Recurring Cycling SSA/CMA Recurring Cycling SSA/CMA Recurring Cycling RRB Daily (Adjustment) RRB UISI RRB Monthly BPD Pensions
San Francisco Questions? Contact the San Francisco Customer Assistant Staff: (415) 817-730		SSA PMA (Adjustment) SSA CMA/Recurring Federal Salary Travel Vendor/Miscellaneous OPM Daily (Adjustment) OPM Monthly



Note: Current Month Accrual (CMA), Prior Month Accrual (PMA)

Consumer Payment Formats

Consumer payments are designated for deposit into an individual's account. They are identified by the Standard Entry Class Code (SEC) to be used for consumer entries which is found in the Company/Batch Header Record (Field 6) of the payment file data.

Standard Entry Class Code

The Prearranged Payment and Deposit (PPD) is the SEC code used for identifying Federal agency consumer payments. The payment entries may be accompanied by a PPD addenda record (PPD+) which further identifies the reason for the payment.

Payment Types

Types of payments that utilize fall into the PPD standard entry class category include the following:

- benefit
- annuity
- travel
- salary
- allotment
- IRS tax refund
- Public Debt payments.

Identifying the Paying Agency/Payment Type for Treasury Disbursed Payments

Field 7 "Company Entry Description" (Company/Batch Header Record)

Paying Agency/Payment Type	Field 7 Contents
Bureau of the Public Debt/TreasuryDirect Federal Housing Administration Debenture Payr Marketable Securities (Bills, Notes, and Bonds) Savings Bond Agent's Fee Payments	PAR_AMOUNT PAR_&_INT_ INTEREST REFUND
Savings Bond Interest Payments Government Series Security Payments	
Central Intelligence Agency CIA Annuity	CIARDSANNU
Department of Veterans Affairs Compensation and Pension	VA_BENEFIT
Federal Salary	FED_SALARY
Federal Travel Payments	FED_TRAVEL
Office of Personnel Management Civil Service Retirement (Annuity)	CIVIL_SERV
Railroad Retirement Board Railroad Retirement/Annuity	
Social Security Administration Social Security	

Identifying the Payee for Treasury Disbursed Payments

Field 7 Contents (Entry Detail Record)

	THEN Field 7 (Individual ID field)
IF the payment type is	contents identify the payee by

IF the payment type is	contents identify the payee by
Bureau of the Public Debt/ <i>TreasuryDirect</i> Marketable Securities (Bills, Notes,	
and Bonds)	Account Number
Central Intelligence Agency	
CIA Annuity	
	Positions 1-6 of the agency location code
Federal Salary	. Individual's SSN or Employee's Identification
	Number and agency location code
Federal Travel	Individual's SSN or Employee's Identification
	Number and agency location code
Office of Personnel Management	
Civil Service Retirement (Annuity)	File Type = A or F
	Blank
	Claim Number
	Claim Number Suffix
	Type of Payment
Railroad Retirement Board	
Railroad Retirement/Annuity	Beneficiary Symbol
	Beneficiary Prefix
	Claim Number
	Blank
	Payee Code
Railroad Unemployment/Sickness	Social Security Number
Social Security Administration	
Social Security	Claim Number
Supplemental Security Income	Claim Number
Department of Veterans Affairs	
VA Compensation and Pension	Claim Number
	Payee Code
Department of Labor	
Miners Benefit/Black Lung	Type of Payment

E. Identifying Non-Treasury Disbursed Payments

Identifying the Paying Agency/Payment Type for Non-Treasury Disbursed Payments

Field 7 "Company Entry Description" (Company/Batch Header Record)

Paying Agency/Payment Type	Field 7 Contents
Air Force Active Duty. Active Duty Allotments. Annuity. Retirement Retirement Pay Allotments	. AF_MP_ALLT . AF_RET_PAY . AF_RET_PAY
Army Active Duty Annuity Reserve Retirement	. ARMY_BEN . ARMY_RC
Marine Corps Active Duty. Active Duty Allotments. Annuity. Retirement Retirement Pay Allotments Reserve.	. MCACTALLOT . MarCorAnn_ . MarCorRet_ . MCRETALLOT
Navy Active Duty. Active Duty Allotments. Annuity. Retirement Retirement Pay Allotments Reserve Drill Pay.	. NAVY_ALT . NAVY_ANN . NAVY_RET . NAVY_RPA

Identifying the Payee for Non-Treasury Disbursed Payments

IF the payment type is	identify the payee by
Air Force Active Duty Active Duty Allotment Annuity Reserve Retirement Retirement Pay Allotment	Individual's SSN
Army Active Duty Annuity Reserve Retirement	Individual's SSN
Marine Corps Active Duty	. Letters "KR" Individual's SSN
Navy Active Duty Active Duty Allotment Annuity Retirement Retirement Pay Allotment Reserve	Individual's SSN

3 Nonreceipt

Overview

This chapter describes the role(s) of the Financial Institution in resolving a claim of non-receipt for a Federal payment.

In this Chapter ...

A.	General Information on Nonreceipt Claims	3-2
	RDFI Role in customer inquiry of Direct Deposit	
В.	Initiating a Claim of Nonreceipt	
C.	Nonreceipt Process	
	Legal References	
	Tele-TRACE Claim Process	3-5
	Sample FMS Form 150.2	3-6
	FMS Form 150.2	3-6
	Sample FMS Form 150.1	3-7
	FMS Form150.1	3-8

A. General Information on Nonreceipt Claims

NACHA Operating Rules require consumer payments (including Federal salary, travel payments, and benefit payments) be made available for withdrawal by the recipient no later than the opening of business on the settlement date (provided the entries are made available to the Receiving Depository Financial Institution (RDFI) by its ACH operator no later than 5 p.m. on the banking day prior to the settlement date). It is imperative that RDFIs review procedures for posting payments and funds availability to ensure compliance with 31 CFR Part 210 and NACHA Operating Rules. Any RDFI can be held liable for ACH payments not processed timely or correctly. If the Federal government sustains a loss as a result of a financial institution's improper handling of an entry, the financial institution is liable to the Federal government for the loss, up to the amount of the entry.

It is extremely important that all RDFI personnel, especially branch, teller, and customer service representatives are properly trained to locate payments, specifically those which are "memo posted" or post prior to the settlement date. Close to 65 percent of "missing" Federal payments are at the RDFI when the recipient calls to inquire. Thorough research will limit misinformation and subsequent unnecessary nonreceipt claims and simultaneously increase confidence in Direct Deposit as a payment method.

If it is ultimately determined that the RDFI did not receive a payment, the benefit recipient may contact the issuing agency to open a claim of nonreceipt. The issuing agency in turn notifies the Department of Treasury, Financial Management Service (FMS). FMS will initiate contact with the RDFI in an attempt to locate or resolve a claim of non-receipt. It is in the interest of the intended beneficiary and banking customer that the RDFI and FMS work together.

RDFI role in response to customer inquiry on the status of a Direct Deposit Federal Payment

RDFIs should be aware of the following situations that often result in unnecessary nonreceipt claims. The RDFI should make every reasonable attempt to locate a payment prior to redirecting a recipient to the authorizing Federal agency. RDFI employees should be educated on the numerous scenarios and various posting techniques utilized to better assist customers who are concerned with the status of a direct deposit

Determine if the payment was posted late

RDFI should be able to explain why there was a delay.

Determine if the payment was memo posted

RDFI customer service personnel aresometimes unaware of, or do not check for 'memo
posted' items. 'Memo-posting' are a temporary post added to a payee account
throughout the day. Memo-posted transactions are finalized in the RDFIs nightly batch
processing.

Determine if the payment was posted early

• Due to volume and processing considerations the RDFI frequently receives ACH payment files a couple of days prior to their settlement date. 'Early posting' occurs when an RDFI posts a payment to a recipient's account prior to settlement date.

Determine if a third party processor is used, confirm funds availability through the processor

• RDFI should confirm if the funds were made available to the recipient.

Determine if the payment was an exception item

• The RDFI should be aware that the payment could have been posted incorrectly, manually posted, or returned due to incorrect account information.

In some instances the RDFI may never receive a payment for the recipient. Ask the recipient if he/she has:

- · Changed financial institutions
- Revoked the Direct Deposit authorization
- Verified entitlement with the authorizing Federal agency

Note: The RDFI should process an NOC entry if they are responsible for the change information. The RDFI may request the benefit recipient update their information with the issuing agency if the customer has a closed account, new account, etc.



Title 31 CFR 210.8(b)(2) specifically addresses the liability placed on RDFIs for the correct preparation of ENRs and NOCs. RDFIs should review procedures for the preparation of ENRs and NOCs and ensure all employees responsible for these transactions are aware of the procedures and the implications for the RDFI.

B. Initiating a formal claim of Nonreceipt

If all efforts to locate the payment(s) have failed, the RDFI should instruct the recipient to file a nonreceipt claim directly with the authorizing Federal agency by telephone, in person, or in writing. The table below lists Federal agencies by types of payments.

Type of Payment	Action
Federal Salary and allotments (including military and civilian pay) Military Active Duty and allotments	Advise recipient to contact his/her payroll office. <i>Note:</i> Coast Guard Active Duty and Allotments (785) 339-3506.
Military Retirement/Annuity/Allotments	Advise recipient to contact the appropriate military branch. Refer to Contacts, Chapter 8.
Travel payments	Advise recipient to contact his/her finance/travel office.
	continued next page>

Type of Payment	Action	
TreasuryDirect	Refer to Contacts, Chapter 8.	
Vendor and Miscellaneous	Advise recipient to contact the Federal agency that authorized the payment.	
All other payment types	Advise recipient to contact the Federal agency that authorized the payment. Refer to Contacts, Chapter 8.	

C. Nonreceipt Process

Upon notification from the recipient that a payment has not been received, the authorizing Federal agency will notify the Financial Management Service (FMS). FMS will research the claim either via the Tele-TRACE process or traditional FMS form 150.2 and 150.1 to determine the status of the claim.

Note: The RDFI is encouraged to input an NOC or return any payment(s) submitted with improper information

Legal References Supporting Treasury Non-Receipt Investigation

1. 12 USC 3413(k): Right to Financial Privacy Act of 1978

Specifically, the Right to Financial Privacy Act of 1978 states that: "Nothing in this title shall apply to the disclosure by the financial institution of the name and address of any customer to the Department of the Treasury, the Social Security Administration, or the Railroad Retirement Board, where the disclosure of such information is necessary to, and such information is used solely for the purpose of, the proper administration of section 1441 of the Internal Revenue Code of 1954, title II of the Social Security Act, or the Railroad Retirement Act of 1974."

2. 31 CFR Part 210.3(c): Federal Government Participation in the Automated Clearing House (ACH)

Specifically, 31 CFR Part 210.3(c) provides: "Any person or entity that originates or receives a Government entry agrees to be bound by this part and to comply with all instructions and procedures issued by the Service under this part including the Treasury Financial Manual and the Green Book." The Green Book can be downloaded at the Financial Management Service's web site at http://www.fms.treas.gov/greenbook.

3. Green Book, Chapter 4 Returns

The Green Book Section on Returns states that: "Un-postable payments must be returned so that they are received by the Government Disbursing Office (ODFI) no later than the opening of business on the second banking day following the settlement date of the original entry. Under no circumstances should a financial institution hold payments indefinitely in a suspense account, or by any other means, nor should payments otherwise

be held if any of the conditions apply on when to return a payment. Holding payments may constitute a breach of the financial institution's warranty for the handling of federal government ACH payments under regulations codified in 31 CFR Part 210."

Tele-TRACE Nonreceipt Claims Process

FMS has partnered with several Federal agencies to research Direct Deposit nonreceipt claims via telephone (Tele-TRACE). FMS representatives from the Kansas City Financial Center (KFC) and/or Philadelphia Financial Center (PFC) will call the RDFI directly to resolve claims of nonreceipt. FMS has access to all of the payment information and will seek assistance in identifying a checklist of items:

1. Verification of payment status (posted, funds held, returned, etc.)

Question: Did the item in question post to the account number provided on the date of payment?

2. Verification that the intended payee received the payment

Question: Does the payee name appear on the account?

3. Situations where the recipient's name is not on the account (If it is determined that an item has posted to an improper account FMS will make a request for the return of those funds subject to availability.)

Question: Can you provide the date the funds were returned and the reason code used? Do you require an R06 (Returned per ODFI Request) letter from Treasury to return these funds?

4. Situations where the recipient did not receive the payment on settlement date

Question: Were the funds posted early or late, can the RDFI provide a reasonable explanation as to why?

5. Payments posted manually, due to account closure or invalid account information

RDFIs should originate a Notification of Change (NOC) entry if corrections are needed for future payments. See Chapter 6, Notification of Change and the NACHA Operating Rules for detailed instructions.

Note: For VA, RRB and certain SSA payments FMS may also request the name and mailing address of the improper recipient under the authority of 12 USC 3413(k) (Right to Financial Privacy Act of 1978).



Once the reason for nonreceipt has been determined, FMS will telephone the recipient to inform him/her of the resolution. FMS will mail a letter if unable to reach the recipient by telephone.

Keep in mind that RDFIs can be held liable for ACH payments not processed timely or correctly. If the Federal government sustains a loss as a result of a financial institution's improper handling of an entry, the financial institution is liable to the Federal government for the loss, up to the amount of the entry.

Payment Trace Requests: Manual Nonreceipt Claims Process FMS 150.2

This is a sample of form FMS 150.2

DATE	TRACE	REQUEST	DIR	ECT DEPOSIT
TRACE NUMBER	ROUTING NUMBER	CUSTOMER'S NAME		AMOUNT
		CUSTOMER'S CLAIM	NUMBER	PAYMENT DATE
		DEPOSITOR ACCOUN	T NUMBER	TYPE OF ACCOUNT
		TYPE OF PAYMENT	DISCRETIONARY DATA	
FMS FORM 150.2 For Paperwork Reductio and Burden Estimate Sta Reverse Side "Financial	itement See			

The FMS 150.2 is used to trace payments dated the current month or previous month. Upon receipt of the FMS 150.2, the RDFI should follow these steps:

- 1. Verify the status of the payment in question by making all attempts to locate the payment at the RDFI.
- 2. Credit the payment immediately if the payment was not previously credited or returned.
- 3. Return the payment by ACH if it cannot be credited for any reason.
- 4. Use the recipient's copy of the FMS 150.2 to notify the recipient of the disposition of the payment.
- 5. Originate an NOC entry if corrections are needed for future payments. See Chapter 6, Notification of Change and the NACHA Operating Rules for detailed instructions.
- 6. The RDFI should inform the recipient of the payment status.

Note: For VA, RRB and certain SSA payments FMS may also request the name and mailing address of the improper recipient under the authority of 12 USC 3413(k) (Right to Financial Privacy Act of 1978). This does not apply to miscellaneous payments such as IRS refund payments

This is a sample of form FMS 150.1.

rse Side "Financial Organization Copy"		
	DEPARTMENT OF THE TREASL	
	FINANCIAL MANAGEMENT SERVICE REGIONAL FINANCIAL CENTER	
	REGIONAL PINANCIAL CENTER	<u> </u>
DIRECT DEPOSIT COORDINATOR		DATE OF REQUEST
		☐ SECOND REQUEST
		DATE OF ORIGINAL REQUEST
SUBJECT: TRACE REQUEST FOR ELECTR	ONIC FUNDS TRANSFER PAYN	MENT
Dear Sir:		
One of your customers has filed a claim for no authorized the payment indicated below to be sent to		yment has not been credited to their account. Your customer easury's Direct Deposit Program.
TRACE NO.		PAYMENT DATE
RECEIVING FINANCIAL ORGANIZATION ROUT	ING NO.	TYPE OF PAYMENT
INDIVIDUAL (Customer's Name)		AMOUNT
	FACCOUNT	DISCRETIONARY DATE
2 10 10 10 10 10 10 10 10 10 10 10 10 10	UFFIX	
PREFIX INDIVIDUAL ID (Customer's Claim No.) S Treasury's records show that the payment wa Please research your records, mark the block	as authorized and sent to your financia	I organization through the Federal Reserve Banking System. N ACTION SECTION below that describes the action taken ava to:
PREFIX INDIVIDUAL ID (Customer's Claim No.) S Treasury's records show that the payment wa Please research your records, mark the block by your financial organization, sign the FINANCIAL E	as authorized and sent to your financia	N ACTION SECTION below that describes the action taken
PREFIX INDIVIDUAL ID (Customer's Claim No.) S Treasury's records show that the payment wa Please research your records, mark the block by your financial organization, sign the FINANCIAL E	as authorized and sent to your financial in the FINANCIAL ORGANIZATION. CENTER COPY and return within 3 diversity of the Treasury Financial Management Service Regional Financial Center	N ACTION SECTION below that describes the action taken
PREFIX INDIVIDUAL ID (Customer's Claim No.) S Treasury's records show that the payment wa Please research your records, mark the block by your financial organization, sign the FINANCIAL C F F F	as authorized and sent to your financial in the FINANCIAL ORGANIZATION. CENTER COPY and return within 3 diversity of the Treasury Financial Management Service Regional Financial Center	N ACTION SECTION below that describes the action taken ays to:
PREFIX INDIVIDUAL ID (Customer's Claim No.) S Treasury's records show that the payment wa Please research your records, mark the block by your financial organization, sign the FINANCIAL E F F F F F F F F F F F F F F F F F F	is authorized and sent to your financial in the FINANCIAL ORGANIZATION. CENTER COPY and return within 3 department of the Treasury Financial Management Service Regional Financial Center P.O. Box	N ACTION SECTION below that describes the action taken ays to:
PREFIX INDIVIDUAL ID (Customer's Claim No.) S Treasury's records show that the payment wa Please research your records, mark the block by your financial organization, sign the FINANCIAL FINANCIAL ORGANIZATION ACTION The payment described above was credited COPY of this form was completed and force	is authorized and sent to your financial in the FINANCIAL ORGANIZATION. CENTER COPY and return within 3 department of the Treasury Financial Management Service Regional Financial Center P.O. Box	N ACTION SECTION below that describes the action taken ays to: DIRECTOR, REGIONAL FINANCIAL CENTER The CUSTOMER'S
PREFIX INDIVIDUAL ID (Customer's Claim No.) S Treasury's records show that the payment wa Please research your records, mark the block by your financial organization, sign the FINANCIAL FINANCIAL ORGANIZATION ACTION The payment described above was credited COPY of this form was completed and for	is authorized and sent to your financial in the FINANCIAL ORGANIZATION. CENTER COPY and return within 3 described by the comment of the Treasury financial Management Service degional Financial Center P.O. Box	DIRECTOR, REGIONAL FINANCIAL CENTER The CUSTOMER'S ederal Reserve on a Preauthorized Return Item Credit Form
PREFIX INDIVIDUAL ID (Customer's Claim No.) S Treasury's records show that the payment wa Please research your records, mark the block by your financial organization, sign the FINANCIAL FINANCIAL ORGANIZATION ACTION The payment described above was credited COPY of this form was completed and force We received the above described payment on (Date)	is authorized and sent to your financial in the FINANCIAL ORGANIZATION. CENTER COPY and return within 3 de Department of the Treasury Financial Management Service Regional Financial Center P.O. Box	DIRECTOR, REGIONAL FINANCIAL CENTER The CUSTOMER'S ederal Reserve on a Preauthorized Return Item Credit Form
PREFIX INDIVIDUAL ID (Customer's Claim No.) S Treasury's records show that the payment was Please research your records, mark the block by your financial organization, sign the FINANCIAL DEFINANCIAL ORGANIZATION ACTION The payment described above was credited COPY of this form was completed and forward was received the above described payment on (Date) We have the above described payment but Form on this date. We are attaching a copy	is authorized and sent to your financial in the FINANCIAL ORGANIZATION. CENTER COPY and return within 3 de Department of the Treasury Financial Management Service Regional Financial Center P.O. Box	DIRECTOR, REGIONAL FINANCIAL CENTER The CUSTOMER'S ederal Reserve on a Preauthorized Return Item Credit Form e return item form.
PREFIX INDIVIDUAL ID (Customer's Claim No.) S Treasury's records show that the payment wa Please research your records, mark the block by your financial organization, sign the FINANCIAL D FINANCIAL ORGANIZATION ACTION The payment described above was credited COPY of this form was completed and form We received the above described payment on (Date) We have the above described payment but	is authorized and sent to your financial in the FINANCIAL ORGANIZATION. CENTER COPY and return within 3 de Department of the Treasury Financial Management Service Regional Financial Center P.O. Box	DIRECTOR, REGIONAL FINANCIAL CENTER The CUSTOMER'S ederal Reserve on a Preauthorized Return Item Credit Form e return item form.
PREFIX INDIVIDUAL ID (Customer's Claim No.) S Treasury's records show that the payment was Please research your records, mark the block by your financial organization, sign the FINANCIAL DEFINANCIAL ORGANIZATION ACTION The payment described above was credited COPY of this form was completed and forward was received the above described payment on (Date) We have the above described payment but Form on this date. We are attaching a copy	to the customer's account on (Date) warded to the customer on (Date) to the customer was returned to the first opportunity of the returning it to of the return item form.	DIRECTOR, REGIONAL FINANCIAL CENTER The CUSTOMER'S ederal Reserve on a Preauthorized Return Item Credit Form e return item form.
PREFIX INDIVIDUAL ID (Customer's Claim No.) S Treasury's records show that the payment wa Please research your records, mark the block by your financial organization, sign the FINANCIAL FINANCIAL ORGANIZATION ACTION The payment described above was credited COPY of this form was completed and forw We received the above described payment on (Date) We have the above described payment but Form on this date. We are attaching a copy ADDITIONAL REMARKS PAPERWORK REDUCTION ACT AND PRIVANT This information is provided in compliance with (P.L. 93—5791). All requested information is m USC, 301, 31 USC 391, and 31 CFR Part 210. This	is authorized and sent to your financial in the FINANCIAL ORGANIZATION. CENTER COPY and return within 3 department of the Treasury Financial Management Service Regional Financial Center P.O. Box In to the customer's account on (Date) warded to the customer on (Date) warded to the customer on (Date). The payment was returned to the Financial Center in the payment was returned to the customer on	DIRECTOR, REGIONAL FINANCIAL CENTER The CUSTOMER'S ederal Reserve on a Preauthorized Return Item Credit Form e return item form. The Federal Reserve on a Preauthorized Return Item Credit
PREFIX INDIVIDUAL ID (Customer's Claim No.) S Treasury's records show that the payment wa Please research your records, mark the block by your financial organization, sign the FINANCIAL D FINANCIAL ORGANIZATION ACTION The payment described above was credited COPY of this form was completed and for we received the above described payment on (Date) We have the above described payment but Form on this date. We are attaching a copy ADDITIONAL REMARKS PAPERWORK REDUCTION ACT AND PRIVAT This information is provided in compliance with (P.L. 93–5791). All requested information is m USC, 301, 31 USC 391, and 31 CFR Part 210. This to determine if payments are being credited prope tions. Failure to provide the requested information settlement of claims for non-receipt of payment to	is authorized and sent to your financial in the FINANCIAL ORGANIZATION. CENTER COPY and return within 3 department of the Treasury Financial Management Service Regional Financial Center P.O. Box It to the customer's account on (Date) warded to the customer on (Date) to the payment was returned to the Fig. We are attaching a copy of the treatment of the return item form. CY ACT STATEMENT the Privacy Act of 1974 and atory by authority of sinformation will be used arrly by financial organizamay delay or prevent the	DIRECTOR, REGIONAL FINANCIAL CENTER
PREFIX INDIVIDUAL ID (Customer's Claim No.) S Treasury's records show that the payment wa Please research your records, mark the block by your financial organization, sign the FINANCIAL FINANCIAL ORGANIZATION ACTION The payment described above was credited COPY of this form was completed and forw We received the above described payment on (Date) We have the above described payment but Form on this date. We are attaching a copy ADDITIONAL REMARKS PAPERWORK REDUCTION ACT AND PRIVAN This information is provided in compliance with (P.L. 93—5791). All requested information is m USC, 301, 31 USC 391, and 31 CFR Part 210. This to determine if payments are being credited propretions. Failure to provide the requested information	is authorized and sent to your financial in the FINANCIAL ORGANIZATION. CENTER COPY and return within 3 department of the Treasury Financial Management Service Regional Financial Center P.O. Box It to the customer's account on (Date) warded to the customer on (Date) to the payment was returned to the Fig. We are attaching a copy of the treatment of the return item form. CY ACT STATEMENT the Privacy Act of 1974 and atory by authority of sinformation will be used arrly by financial organizamay delay or prevent the	DIRECTOR, REGIONAL FINANCIAL CENTER The CUSTOMER'S ederal Reserve on a Preauthorized Return Item Credit Form e return item form. The Federal Reserve on a Preauthorized Return Item Credit

The FMS 150.1 is used to trace payments with an issue date two (2) months or older, or as a follow-up notice for previous trace requests, issued on an FMS form 150.2. Upon receipt of an FMS 150.1, the RDFI should follow these steps:

- 1. Verify the status of the payment in question by making all attempts to locate the payment at the RDFI.
- 2. Credit the payment immediately if the payment was not previously credited or returned.
- 3. Return the payment by ACH if it cannot be credited for any reason.
- 4. Complete the **FINANCIAL INSTITUTION ACTION** section within three (3) business days of receipt of the form by the RDFI.
- 5. Return the **DISBURSING OFFICE COPY** to the Government Disbursing Office identified on the form.
- 6. Use the recipient's copy to notify the recipient of the disposition of the payment.

The RDFI must respond to FMS within three business days by completing and returning the FMS 150.1 to the FMS Regional Financial Center indicated on the form. FMS will verify acceptance of the return.

- If no reply is received, FMS calls the FI and will pursue the case until it is resolved. If still no reply a letter will be sent to the President of the RDFI
- The authorizing Federal agency may also contact the RDFI to resolve payment problems.



Note: For VA, RRB and certain SSA payments FMS may also request the name and mailing address of the improper recipient under the authority of 12 USC 3413(k) (Right to Financial Privacy Act of 1978). This does not apply to miscellaneous payments such as IRS refund payments.

Keep in mind that RDFIs can be held liable for ACH payments not processed timely or correctly. If the Federal government sustains a loss as a result of a financial institution's improper handling of an entry, the financial institution is liable to the Federal government for the loss, up to the amount of the entry.

4 Returns

Overview

This chapter describes the return process for Federal payments.

In this Chapter...

A.	General Information on Returns4-2
	Return Reason Codes
	Death Notification Entry
	Problems Resulting from Incomplete/Improper "Flagging" 4-3
	Effect of Returning a Payment4-3
	Notice of Misdirected Payment4-3
	Manual Posting of Payments
	Holding Payments in Suspense Accounts
	Recipients Without Current Accounts
В.	Returning Payments Through the ACH4-4
	Correct Preparation of Returns
	Claim Number Structure Table
C.	Returning Partial Payments in Response to Notices of Reclamation 4-6
	Action Steps
D.	Dishonored Returns
	Most Common Errors
E.	Obtaining a Refund from the Government
	What to do if a Payment was Returned in Error4-7
	TreasuryDirect Payments Made in Error/Duplicate
	SSA Program Service Centers
	What to do if There are Duplicate Returns
	Restoring Funds

A. General Information on Returns

All ACH payments must be returned in accordance with NACHA Operating Rules. An ACH payment must be returned if:

- An enrollment has been terminated and a new enrollment for the same recipient has not been completed.
- The financial institution has actual or constructive knowledge of the death or legal incapacity of a recipient, including a representative payee.
- The financial institution is honoring a Death Notification Entry (DNE) or other notification of death from a Federal agency.
- The account has been closed by the recipient, or the financial institution has closed the account after giving the recipient 30 days' written notice (except where fraud is suspected; then the account may be closed immediately).
- There is no current account for the recipient.
- For any other reason the financial institution is unable to credit the payment to the account

Return Reason Codes (ACH Credits)

The government is able to accept all NACHA-approved return reason codes. Following is a list of some of the more common return reason codes that RDFI's use to return Government credits:

- R02 Account Closed
- R03 No Account/Unable to Locate Account
- R04 Invalid Account Number
- R06 Returned per ODFI's Request
- R14 Representative Payee Deceased or Unable to Continue in that Capacity
- R15 Beneficiary or Account Holder (Other Than a Representative Payee) Deceased
- R16 Account Frozen
- R17 File Record Edit Criteria (Specify)

RDFIs that learn of the death of a recipient from a source other than the agency are encouraged to use reason code R15 (Beneficiary or Account Holder Deceased) or R14 (Representative Payee Deceased) to notify government agencies of the death. By using these return codes, the RDFI will satisfy both the requirement to return post-death payments and the requirement to notify the agency of the death of the recipient.

If you must return a Federal payment for any reason not listed (i.e., credit sent to a non-transaction account), use reason code "R03" on the return.

Death Notification Entry

The Death Notification Entry (DNE) allows Federal agencies to notify financial institutions of a benefit recipient's death. Only an agency of the Federal Government may originate a DNE. Currently, SSA, OPM, and RRB originate DNEs. Other Federal benefit agencies may originate DNEs at a future date. The DNE is a zero dollar entry with an addenda record. The addenda record contains the date of death, the deceased individual's Social Security Number (SSN), and the amount of the next scheduled benefit payment. Upon receipt of a DNE, the financial institution is encouraged to "flag" the deceased recipient's account to prevent accepting further post-death Federal benefit payments.

Problems Resulting from Incomplete/Improper "Flagging"

Example 1: Joint Accounts

A husband and wife own a joint account. The husband dies. A DNE is sent from the Federal benefit agency to the RDFI. The RDFI receives the DNE and the account is "flagged." The wife becomes eligible for widow's benefits, and a benefit payment is sent to the joint account. Since the account is "flagged," the RDFI improperly returns the widow's benefits with a reason code of R15 (beneficiary or account holder deceased). The agency receives the returned benefit and processes an improper death termination for the widow. The agency also sends an improper DNE for the widow to the RDFI.

Solution: To protect joint account holders, the account should be "flagged" with another piece of identifying information (i.e., deceased name, SSN). This allows the joint account holder to continue receiving his/her own payments. If this is not possible, a new account with a new Direct Deposit authorization should be established.

Example 2: Erroneous DNE

A recipient is receiving benefits. An improper report of death is received by the Federal benefit agency for the recipient. A DNE is sent from the agency to the RDFI and the account is "flagged." The recipient discovers the problem and presents proof to the agency and the RDFI of the error in the fact of death. The agency resends the benefit payment to the recipient's account, which is still "flagged." The RDFI improperly returns benefits with a reason code for death of R15 (beneficiary or account holder deceased) to the agency. The agency receives the returned benefit and re-processes the death termination. The agency sends an improper DNE once again to the RDFI.

Solution: Always remember to remove any "flags" on an account when a report of death proves to be erroneous.

Effect of Returning a Payment

Any returned payment automatically revokes the Direct Deposit authorization and may stop further payments from the Federal agency to a recipient's account. The recipient should contact the authorizing Federal agency to resume payments.

Notice of Misdirected Payment

In accordance with Code 31 CFR Part 210. If an RDFI becomes aware that an agency has originated an ACH credit entry to an account that is not owned by the payee whose name appears in the ACH payment information, the RDFI shall promptly notify the agency. An RDFI that originates a Notification of Change (NOC) entry with the correct account and/or Routing and Transit Number information, or returns the original ACH credit entry to the agency with the appropriate return reason code, shall be deemed to have satisfied this requirement.

Manual Posting of Payments

Financial institutions may conduct a manual search of their unpostable ACH payments to determine if the payment can be posted.

RDFI's may be held liable for ACH payments not processed timely or correctly. If the Federal government sustains a loss as a result of a financial institution's improper handling of an entry, the financial institution is liable to the Federal government for the loss, up to the amount of the entry.

Holding Payments in Suspense Accounts

Under no circumstances should a financial institution hold payments indefinitely in a suspense account, or by any other means, nor should payments otherwise be held if any of the conditions apply on when to return a payment. Holding payments may constitute a breach of the financial institution's warranty for the handling of Federal government ACH payments under regulations codified in 31 CFR Part 210.

Recipients Without Current Accounts

A financial institution should not open a new account in response to an unpostable payment. If a recipient's account has been closed, the financial institution must return any subsequent payments made by the Federal agency to the account. If the recipient closes the account and opens a new account the recipient must establish a new Direct Deposit authorization.

B. Returning Payments Through the ACH

ACH Correct preparation of Returns

It is essential that RDFI employees preparing returns have access to data in the original item originated by the Government Disbursing Office. If a processor is used, RDFIs should be sure that the return entry is properly formatted to include the data from the original entry.

"When an Automated Return Entry is prepared, the original Company/Batch Header Record, the original Entry Detail Record, and the Company/Batch Control Record are copied for return to the Originator." (NACHA Operating Rules) If accurate data is not provided in the return entry, the Government Disbursing Office will dishonor the return.

The following four fields must be identical to the original payment data:

- 1. Trace number (provided in the entry detail record)
- 2. Effective entry date
- 3. Amount of payment
- 4. Individual ID number (i.e., claim number. See Table below)

Note: Financial institutions using data processors could receive reformatted data which may contain errors or omissions. **The original payment information must be used in its exact format to avoid rejections.**



Financial institutions should carefully track returned benefit payments to ensure that the returns are not dishonored. This could create an additional liability for the financial institution in a reclamation case.

Claim Number Structure Table

The following table represents correct claim number structures used in formatting returns.

Agency	Claim Number Structure	Example
Social Security	99999999XX	123456789C1
Administration	99999999X	123456789A
	99999999	123456789
Office of Personnel	Xb999999bXb	F_1234567_W_
Management	Xb999999b9b	A_1234567_0_
Department of Veterans	99999999b99b99	162306890_10_01
Affairs	9999999b99b99	12345678_00_06
Railroad Retirement Board		
Retirement/Annuity	XXX999999999b9b	WCA123456789_7_
	Xbb999999bbbb9b	A1234561_
	XXbZZZZZ9bbbb9b	WD_0000068_
Unemployment/Sickness	bbb99999999	123456789
Department of Labor	99999999XXbXXb	123456789LW_MB_

Key: X = alphanumeric, 9 = numeric, b = blank, Z = zero filled, _ = space

C. Returning Partial Payments in Response to Notices of Reclamation

If a partial payment is being returned in response to a Notice of Reclamation, it must be returned by check. *In no other case should ACH returns be made by check.* Please refer to Chapter 5, Reclamations, for more information.



Note: If the original payment data has been discarded, a financial institution may be forced to return an ACH payment by check. The financial institution will receive credit. However, in these cases, credit will be delayed due to manual processing. Note that under NACHA Operating Rules, records of all entries including return and adjustment entries must be retained for six years from the date the entry was transmitted.

The table below shows how to return a partial payment by check in response to a Notice of Reclamation.

Step Action

- Send the Government Disbursing Office a check payable as indicated on item C-3b on the Notice of Reclamation.
 - DO NOT SEND THE CHECK TO THE ORIGINATING FEDERAL AGENCY.
- Attach a cover letter listing the following information for each payment subject to return:
 - · effective entry date
 - amount of payment
 - individual ID number (i.e., SSN/claim number)
 - reason for return

If not available, provide the following information:

- recipient's name
- recipient's SSN or other applicable Federal Government ID number Federal government ID number
- · date of death
- name of originating Federal agency

The cover letter must always include:

- recipient's name
- name of originating Federal agency

Provide the name, address, and telephone number of the financial institution contact.

D. Dishonored Returns

ACH return items will be dishonored by the Government Disbursing Office if discrepancies exist between the data on the return item and the data on the original payment.

Most Common Errors

For Treasury-disbursed payments, four fields are read on return items. If any one of these four fields is not identical to the original payment data, Treasury's system will dishonor the return.

- 1. trace number (provided in addenda record)
- 2. effective entry date (i.e., payment date)
- 3. amount of payment
- 4. individual ID number (i.e., claim number)

The discretionary data field on the return item should be left blank ONLY if it was blank in the original ACH entry. Some financial institutions may have to make an additional "dump run" for the discretionary data. If the field contains data in the original entry, the data must be included in the return entry.

Note that a VA claim number may be an 8-digit number with a blank in the leading space of the individual ID field. If the space is ignored and the number is left-justified, the return will be dishonored. (See the claim number structure table on page 4-5.)

If a financial institution receives a dishonored return, the information in the return should be corrected and a new return should be originated in accordance with NACHA Operating Rules.

Dishonored Return Codes:

- R61 Misrouted Return
- R67 Duplicate Return
- R68 Untimely Return
- R69 Field Errors (The error(s) will be identified in the addendum record on the dishonored file positions 59-79. The two-digit code, separated by an asterisk, will be written for each error found.)
 - 01 Return Contains Incorrect DFI Account Number
 - 02 Return Contains Incorrect Original Entry Trace Number
 - 03 Return Contains Incorrect Dollar Amount
 - 04 Return Contains Incorrect Individual Identification Number/Identification Number
 - 05 Return Contains Incorrect Transaction Code
 - 06 Return Contains Incorrect Company Identification Number
 - 07 Return Contains an Invalid Effective Entry Date*
 - *Effective September 21, 2007
- R70 Permissible Return Entry Not Accepted

E. Obtaining a Refund due from the Government, including Payments Returned in Error

If you are due a refund from the government under ACH, regardless of whether you have returned too much, or returned the wrong item(s), or the government debited you too much (e.g., on an ACH reclamation), follow these instructions to claim your refund.



Note: Any payment returned for "death" will cancel both the Direct Deposit authorization and the recipient's entitlement to that payment.

Please also note: An RDFI is not required to advance credit to the recipient for a payment returned in error. However, if it did advance credit, the RDFI should state this in any communication with the Federal Government.

Action Steps

1. Contact the Federal agency that authorized the payment. Do not contact the Government Disbursing Office, e.g., the Treasury Department

Payment Type	Contact
OPM Annuity (formerly Civil Service Retirement) "CIVIL SERV"	U.S. Office of Personnel Management P.O. Box 45 Boyers, PA 16017 (724) 794-2005
Social Security "SOC SEC"	SSA Program Service Center (Refer to p.4-9 and 4-10 for appropriate addresses).
Supplemental Security Income "SUPP SEC"	Social Security Administration Certification and Accounting Branch, Analyst Room 3-A-2 East High Rise Building 6401 Security Boulevard Baltimore, MD 21235 (410) 966-5353
Bureau of the Public Debt "TreasuryDirect"	Bureau of the Public Debt Customer Assistance Branch P.O. Box 426 Parkersburg, WV 26102-0426 (304) 480-7591 Note: Include with your letter a debit advice, Return Item-Credit Form, and any other documents that confirm the duplicate or erroneous return.
VA Compensation or Pension "VA BENEFIT"	None. Note: Returned VA payments cannot be recalled. They will be reissued to the recipient's home address.
Railroad Retirement Board	Railroad Retirement Board Direct Deposit Coordinator (312) 751-4704.
For all other payment types	The Federal agency's local office listed in the telephone directory.

2. Promptly notify the recipient of the error.

If you erroneously reported death on the ACH return, advise the recipient to contact the originating Federal agency immediately to reactivate payments.

Advise the recipient that the returned payment may be sent via check to his/her home. The recipient should contact the Federal agency to ensure his/her current home address is on record and that payments are handled properly.

3. Be aware that your incorrect notification of death to a Federal authorizing agency (OPM, SSA, RRB), may result in a DNE being sent by the agency.

If a DNE is received, be sure to remove any electronic indicator or flag that would automatically return future payments to the account.

4. Initiate a new enrollment to reactivate ACH payments. Please see Chapter 1, Enrollment, for more information.



Note: The financial institution's copy of the original enrollment form may be photocopied and sent to the Federal agency if all the information is still correct.

Additional Information on TreasuryDirect Payments made in Error/Duplicate

If a payment is made in error, or if a duplicate payment is made, the financial institution will receive either a written or electronic notice from *TreasuryDirect* that will include the following:

- deposit account name
- · deposit account number
- date of the improper payment
- amount of the improper payment

SSA Program Service Centers



Note: All SSA cycled payments (dated the 2nd, 3rd, and 4th Wednesday of the month), regardless of the Social Security number, are disbursed by the Philadelphia Treasury RFC.

SSA Program Service Center	SSN Range	Treasury RFC
Social Security Administration Northeastern Program Service Center 1 Jamaica Center Jamaica, NY 11432-3830	001-134	Philadelphia
Social Security Administration Mid-Atlantic Program Service Center 300 Spring Garden Street Philadelphia, PA 19123	135-222 232-236 577-584 596-599 691-699	Philadelphia

continued next page >

SSA Program Service Center	SSN Range	Treasury RFC
Social Security Administration Southeastern Program Service Center 2001 Twelfth Ave., North Birmingham, AL 35285	223-231 237-267 400-428 587-595 654-658 667-675 681-690 752-763	Philadelphia
Social Security Administration Great Lakes Program Service Center 600 West Madison Street Chicago, IL 60661	268-302 316-399 700-799	Kansas City
Social Security Administration Mid-America Program Service Center 601 East 12th Street Kansas City, MO 64106	303-315 429-500 505-515 525,585 627-645 648-649 659-665 676-679	Kansas City
Social Security Administration Western Program Service Center P.O. Box 2000 Richmond, CA 94802	501-504 516-524 526-576 586 600-626	San Francisco

What to do if there are Duplicate Returns

The table below shows what to do if there are duplicate returns.

IF	THEN	AND
two identical ACH returns are made for the same payment	the Government Disbursing Office will automatically return the duplicate return	no further action is required by the financial institution.
an ACH return was sent and the same payment was returned by check	the financial institution should promptly write a letter of explanation to the Federal agency that authorized the	the financial institution awaits further notification from the authorizing Federal agency.
the financial institution has been debited (TFS, Notice of Debit) for a payment that was already returned	 payment and include copies of the following: financial institution's claim for a refund debit advice other documentation that confirms the duplicate return/debit action. 	Note: Only the Federal agency that authorized the payment can make a refund.

Restoring Funds

The authorizing Federal agency will restore the funds after researching and verifying the request. The restoration will be made, via the appropriate method, as mutually agreed by the Federal agency, the financial institution, and the recipient.

5 Reclamations

Overview

Section 1 defines reclamation and provides some background information on the subject. Section 2 covers an RDFI's liability in the reclamation process. Topics include full and limited liability, calculating the limited liability amount, and exceptions to the liability rule. Section 3 gives RDFIs guidance on processing reclamations and provides an updated contact list for individuals needing additional information/assistance with reclamations.

Se	ction I. Background	5-3
	ction 2: Liability of a Receiving Depository nancial Institution (RDFI)	5-5
A.	Full Liability	
В.	Limiting Liability	5-5
C.	Calculating the Limited Liability Amount	5-6 5-6
Se	ction 3: Reclamation Procedures	5-8
A.	Notification of Death Applicable Federal Regulation 31 CFR 210 What to do upon Notification of Death Holding Payments Repayment by Survivors Handling Survivor Requests	5-8 5-9 5-10 5-10
В.	Notice of Reclamation	5-11

	General Reclamation Guidelines	. 5-16
	Incomplete or Inadequate RDFI Replies	. 5-16
	How to Respond to the Notice of Reclamation	. 5-17
	Steps to Take Under Full Liability	. 5-17
	Steps to Take Under Limited Liability	. 5-18
	Time Limits for Federal Reclamations	. 5-20
	Follow-up to the Notice of Reclamation (FMS-2942)	. 5-20
	Federal Agency Collection from Withdrawers	. 5-21
	Debit of the RDFI's Account (FMS-135)	. 5-21
	Sample (FMS-2942)	. 5-22
	Sample (FMS-135)	. 5-23
	How to Prevent or Limit the Amount of a Debit to the Federal Reserve Account .	. 5-24
C.	Errors in Death	. 5-24
	If the Person did not Die	
	Types of Evidence	. 5-24
	Accepting the Proof	
	Rejecting the Proof	
	Restarting Payments	. 5-25
	If the Date of Death is Wrong	
	Day of the Month is Wrong	. 5-26
	Month or Year is Wrong	. 5-26
	Learning of an Error After Completing a Reclamation	. 5-27
	Worksheet for Adjusting the Outstanding Total if the Date of Death is Wrong	. 5-28
D.	Subsequent Reclamations	. 5-28
	What to do	
	Previous Debit	
E.	Contacts	5-29

Section 1: Background

Reclamation is a procedure used by the Federal government (government) to recover benefit payments made through the Automated Clearing House (ACH) to the account of a recipient who died or became legally incapacitated or a beneficiary who died before the date of the payment(s).

The government's right to reclaim funds is established in Title 31 of the Code of Federal Regulations Part 210, Subpart B, Section 210.10(a). The government's reclamation process is found in 31 CFR 210.9 through 210.14. The reclamation provisions of 31 CFR 210 completely preempt the reclamation provisions of the NACHA Operating Rules with respect to Federal benefit payments.

By accepting a recurring benefit payment from the government, a receiving depository financial institution (RDFI) agrees to the provisions of 31 CFR 210, including the reclamation actions and debiting of the RDFI's Federal Reserve Bank account for any reclamation for which it is liable. This liability provision of the Federal reclamation regulations is part of the contract between the government and the RDFI. The two parties thereby agree to share liability for post-death payments. This contract is renewed by the RDFI each time it accepts an ACH enrollment and is agreed to by reference each time it credits an ACH payment on behalf of a depositor.

Note: In this chapter, "death" always means the death or legal incapacity of a recipient or the death of a beneficiary. And "government" always means the Federal government.



Payments Subject to Reclamation

Only government benefit payments are subject to reclamation.

Payments Subject to Reclamations

Social Security benefit or disability (SSA) Supplemental Security Income (SSI) Black Lung disability (Dept. of Labor) Military and Coast Guard retirement, including allotments from military retired pay (DFAS)

Civil Service annuity (OPM)
Veterans benefits (VA)
Railroad retirement annuity (RRB)
Central Intelligence Agency annuity (CIA)
Worker's compensation (FECA)
Longshoremen's and Harbor Workers'
Compensation Act (Dept. of Labor)
Any other Federal retirement or annuity

Payments not Subject to Reclamations

Federal salary, allotments, and travel payments U.S. savings bond payments Vendor/miscellaneous payments IRS tax refunds
Discretionary allotments
Public Debt payments (*TreasuryDirect*)
Other types of Federal ACH payments

For post-death payments not affected by reclamation, adjustments are made only between the authorizing Federal agency and the recipient's survivors or estate.

Agencies that initiate reclamations must do so within 120 calendar days after the date that the agency receives notification of the death.

An RDFI is not liable for any post-death payments made more than six years prior to the date of the notice of reclamation, except under the following circumstance:

"If the account balance at the time the RDFI receives the notice of reclamation exceeds the total amount of all post-death or post-incapacity payments made by the agency during such six-year period, this limitation shall not apply and the RDFI shall be liable for the total amount of all payments made, up to the amount in the account at the time the RDFI receives the notice of reclamation and has had a reasonable opportunity (not to exceed one business day) to act on the notice." [31 CFR Part 210.10(d)]

RDFI REACTION TIME: The RDFI, upon receipt of the government's Notice of Reclamation, has UP TO ONE BUSINESS DAY to react to that Reclamation by determining the account balance, and by preventing any further withdrawls of post-death Government benefit payments from the account, if possible under the terms of the contract with the account holder.

RDFI RESPONSE DEADLINE: The RDFI has up to 60 days from the issue date of the Reclamation to provide a full and accurate response to the proper Government Disbursing Office. Failure to respond timely may result in a debit to the RDFI's Federal Reserve account or the account of its correspondent for the total amount of the Reclamation. This debit action will be final.

It is important that RDFI's understand the reclamation process and the associated liabilities. RDFI liability is discussed in Section 2. Section 3 provides RDFI guidance on processing reclamations



Note: Recipients may be receiving multiple benefit payments from the same or different Federal agencies.

Section 2: Liability of a Receiving Depository Financial Institution (RDFI)

A. Full Liability

An RDFI is liable for **ALL** benefit payments received after the death or legal incapacity of a recipient or death of a beneficiary unless the RDFI meets the qualifications for limiting its liability (see below).

An RDFI has no right to limit its liability with respect to post-death benefit payments received after it knows of the death or incapacity of a recipient or the death of a beneficiary and has had a reasonable opportunity (i.e., one business day) to act on that knowledge.

The RDFI must immediately notify the paying agency(s) if the RDFI learns of the death from a source other than notice from that agency. An RDFI must immediately return any post-death benefit payment received after learning of the death, regardless of how the death was discovered. An ACH return using reason code R15 or R14 constitutes proper notification to the Federal agency.

Note: If no post-death payment has been received at the time the RDFI learns of the death, the RDFI may also contact the paying agency (see Contacts, Chapter 8).



B. Limiting Liability

An RDFI may qualify to limit its liability by full compliance with the regulations if it:

- had no actual or constructive knowledge* of the death at the time of the deposit of any post-death benefit payments.
- returns all post-death benefit payments it receives after it learns of the death.
- responds to the Notice of Reclamation (reclamation) so that it is received by the Government Disbursing Office within 60 days of the date on the reclamation.

*Note: In this chapter "constructive knowledge" of the death means that the RDFI would have learned of the death if it had followed commercially reasonable business practices. for example, receiving notice of death in the mail demonstrates "constructive knowledge," even if the RDFI fails to open the notice received.



Exception to Liability Rule

An RDFI is not liable for post-death benefit payments sent to a recipient acting as a representative payee or fiduciary on behalf of a beneficiary, if the beneficiary was deceased at the time the authorization (Direct Deposit enrollment) was executed and the RDFI did not have actual or constructive knowledge of the death of the beneficiary.

C. Calculating the Limited Liability Amount

If an RDFI qualifies for **limited liability**, the amount for which an RDFI can be debited is the amount of the account balance (see Note below) at the time the RDFI first receives notice of death (which could be the Notice of Reclamation) plus the **45-day amount**.

The **45-day amount** is the dollar amount of the post-death benefit payments received within 45 calendar days following the death.



Note: The limited liability amount may not exceed the outstanding total. The outstanding total is the total of all the unreturned post-death payments.

Table 2-A Calculating the Limited Liability Amount

Example 1: Four payments of \$200 each were received after death. The first payment was received within 45 days after the date of death (i.e., 45-day amount = \$200). The RDFI had no actual or constructive knowledge at the time the post-death payments were received or withdrawn. No additional payments were received after the RDFI had knowledge.²

	Ex. 1	Ex. 2	Ex. 3	Ex. 4	Ex. 5
Total Amount of post-death payments on the Notice of Reclamation	\$ 800	\$ 800	\$ 800	\$800	\$800
Amount of the Account Balance paid by RDFI in response to the Notice of Reclamation ³	\$ 300	\$ 300	\$ 750	\$ 0	\$800
Amount due from withdrawers	\$ 500	\$ 500	\$ 50	\$800	\$ 0
Amount collected by government from withdrawers	\$ 250	\$ 500	\$ 0	\$ 0	\$ 0
Outstanding total	\$ 250	\$ 0	\$ 50	\$800	\$ 0
Amount to be debited from the RDFI's Federal Reserve account = (lesser of Outstanding Total or 45-day amount)	\$ 200	\$ 0	\$ 50	\$200	\$ 0

¹ RDFI had no actual or constructive knowledge of the death at the time of deposit or withdrawal of any post-death benefit payments.

² RDFI returns all post-death benefit payments it receives after it learns of the death.

RDFI accurately responds to the Notice of Reclamation so that the appropriate amount is received by the Government Disbursing Office within 60 days of the date on the Notice.

Example 2: Four payments of \$200 each were received after death. Three of the payments were received before the RDFI had actual or constructive knowledge of the death. The 4th payment was received by the RDFI after it had received a DNE and the RDFI promptly returned the payment using an R15 return reason code. The 1st and 2nd payments were received within 45 days following the date of death (4th payment will not be listed on the Notice of Reclamation since it was promptly returned by the RDFI).

	Ex. 1	Ex. 2	Ex. 3	Ex. 4	Ex. 5
Total Amount of post-death payments on the Notice of Reclamation	\$ 600	\$ 600	\$ 600	\$ 600	\$ 600
Amount of the Account Balance paid by RDFI in response to the Notice of Reclamation ³	\$ 300	\$ 300	\$ 550	\$ 0	\$ 600
Amount due from withdrawers	\$ 300	\$ 300	\$ 50	\$ 600	\$ 0
Amount collected by government from withdrawers	\$ 50	\$ 300	\$ 0	\$ 0	\$ 0
Outstanding total	\$ 250	\$ 0	\$ 50	\$ 600	\$ 0
Amount to be debited from the RDFI's Federal Reserve account = (lesser of Outstanding Total or 45-day amount)	\$ 250	\$ 0	\$ 50	\$ 400	\$ 0

¹ RDFI had no actual or constructive knowledge of the death at the time of deposit or withdrawal of any post-death benefit payments.

² RDFI returns all post-death benefit payments it receives after it learns of the death.

³ RDFI accurately responds to the Notice of Reclamation so that the appropriate amount is received by the Government Disbursing Office within 60 days of the date on the Notice.

Section 3: Reclamation Procedures

A. Notification of Death

Notification of death by any source constitutes notification for all Federal benefit payments received by the recipient. This includes notification of death by survivors, executors, or Federal agencies. The following are some of the ways that RDFIs may learn of the death of their account holders:

- Receipt of a Death Notification Entry (DNE) an ACH notice of death from an originating government agency [e.g., SSA, RRB, or OPM] to the RDFI.
- Receipt of a government Notice of Reclamation.
- Any contact from or reference to an Estate, or an Executor, Administrator, Public Administrator, Personal Representative, or other representative of such Estate.
- A pertinent reference to or from a Probate Court, a funeral home, or Letters Testamentary.*
- Any oral or written report of death.
- Any death information obtained by the RDFI's inquiry into a dormant account, or through other RDFI internal screening processes.
- Any personal awareness of the death by the RDFI's staff.

Applicable Federal Regulation 31 CFR 210

This regulation defines when an RDFI has actual or constructive knowledge of the death:

An RDFI has actual knowledge of the death or legal incapacity of a recipient or the death of a beneficiary when it receives information, through whatever means, that the recipient has died and has had a reasonable opportunity to act on such information. An RDFI has constructive knowledge if the institution would have learned of the death if it had followed commercially reasonable business practices. [31 CFR Part 210.2(b)]

The phrase "commercially reasonable business practices" is a flexible concept since, for example, what is a commercially reasonable practice for a large bank may not be commercially reasonable for a small rural bank, and vice versa.

^{*} A document which names the executor or administrator of a deceased person's estate and is issued by a court. A certified copy of the Letters Testamentary must contain a raised seal or stamp from the clerk or court issuing the letter.

What to do upon Notification of Death with Payments Already Posted and Subsequent Payments

When an RDFI receives actual or constructive knowledge of the death, it may decide to await a Notice of Reclamation before returning the already credited post-death payment(s). However, the RDFI must immediately return all subsequent (i.e., subsequent to receiving notice of death) post-death benefit payments to the Government Disbursing Office. The RDFI also must notify the sending agency of the recipient's death, which it may do by using "death" as the return reason code on the returned payment.

When returning payments, the RDFI must be careful to use the correct return reason code:

R15 Beneficiary Deceased

The beneficiary is the person entitled to the benefits. In this case, there is no representative payee or guardian involved, or they are still alive.

R14 Representative Payee (or Guardian) Deceased or Incapacitated

The representative payee (or guardian) is the person who receives benefit payments on behalf of the (underaged or incapacitated) beneficiary. E.g., payment is payable to "John Doe, for [another person]". In any event, the beneficiary is not deceased.

Note: See Chapter 4, Returns, for more information on DNEs. Care should be taken when "flagging" accounts in response to DNEs, specifically when the account is a joint account.



Any information of the death received by the RDFI or any of its employees, from whatever source, establishes the full legal liability for ALL SUBSEQUENT post-death Federal benefit payments *from all agencies*, as well as any post-death benefits in the account, which the RDFI then allows to be withdrawn.

This includes post-death funds withdrawn by executors or other representatives of the deceased person's estate. Any release to an executor or other party clearly acting on behalf of the deceased person or his/her estate will be deemed by the government to have demonstrated the RDFI's knowledge of the death.

If the RDFI fails to return one or more payments it receives after it has actual or constructive knowledge of death, the RDFI will not be able to limit its liability as to those payments. If the RDFI returns any post-death benefit payments to the government before it receives a Notice of Reclamation, we suggest, but do not require, that the RDFI notify the account owners as a courtesy.

If at the time the RDFI first receives information of death, all or part of the post-death benefit payments have already been withdrawn from the account, the government does not authorize the RDFI to try to recover the funds from the withdrawer. If the RDFI does so, it acts under its own authority in terms of its contract with its depositor or under state law.

Holding Payments

Under no circumstances should an RDFI hold payments indefinitely in a suspense account, or by any other means, nor should payments otherwise be held if any of the conditions apply on when to return a payment. Holding payments may constitute a breach of the RDFI's warranty for the handling of Federal government ACH payments under 31 CFR 210 and could result in an RDFI's inability to limit its liability.

Repayment by Survivors

If the survivors or other withdrawers state that the withdrawn post-death payments have already been repaid to the Federal agency, the RDFI should obtain a written confirmation from those persons, including a copy of the front and the back of the check(s).

If all post-death payments have been repaid by the survivor(s), the RDFI should not receive a Notice of Reclamation. If a Notice of Reclamation is received, the RDFI must return it to the Government Disbursing Office that issued it, attaching an explanation and any other documentation it has. The RDFI will not be held liable for any post-death payments that have already been repaid to the originating agency.

Handling Survivor Requests not to Return Post-death Benefit Payments

The RDFI may be asked by the survivor(s) not to return post-death benefit payments because the survivor is still entitled to all or part of the payments. In such cases, the RDFI should still return the payment and advise the survivor to contact the appropriate Federal benefit agency with any questions.

B. Notice of Reclamation

The Notice of Reclamation (FMS-133), initiates the recovery of post-death benefit payments that have not been returned to the government.

The Notice of Reclamation is mailed to the RDFI by the Government Disbursing Office upon instructions from the authorizing Federal agency.

The Notice of Reclamation is mailed to the RDFI's address listed on the Treasury's Master File for that routing number. Each RDFI is responsible for updating any address changes needed to Treasury's Master File (see Chapter 2, page 2-2, Financial Organization Master File). Failure to do so may result in a debit to the RDFI's Federal Reserve account because the Notice of Reclamation was mailed to an obsolete address.

Table 3-A Notice of Reclamation (Form FMS-133)

The Notice of Reclamation advises the RDFI of...

the date of death or legal incapacity;

the amount of post-death payment(s) for which the RDFI may be liable;

the identity of each payment(s) in question, including:

- 1. name of the recipient
- 2. individual ID or claim #
- 3. date of the payment(s)
- 4. Federal agency that authorized the payment(s) and the type of payment(s)
- 5. payment trace number(s)
- 6. type of account (checking/savings) to which the payment(s) was made
- 7. depositor account number
- 8. amount of the payment(s).

The FMS-133 consists of six parts:

- Part 1- Program Agency Copy
- Part 2- Program Agency File Copy
- Part 3- RDFI Copy
- Part 4- Disbursing Office Copy
- Part 5- Notice to Account Owners Copy
- Part 6- Disbursing Office Pending Copy (RDFI does not receive Part 6)

Note: RDFIs will receive Parts 1 through 5.



Notice of Reclamation (FMS-133), FRONT

Sample: Parts 1-4 The following sample is the same for the Program Agency Copy, Program Agency File Copy, RDFI Copy and Disbursing Office Copy.

and Burden	ork Reduction Act Statement Estimate Statement See Reverse e to Account Owners" Copy				IB NO.: 1510-0043 iration Date: 02/28/20
DR	G DEPOSI	T	FROM:		
	ONIC FUNDS TRANSFER L RECURRING PAYMENT				
	NOTICE OF RECL	AMATION			
			DATE:		
RECIPIENT	AND/OR BENEFICIARY NAMI	E	CLAIM NUM	BER	DATE OF DEATH
DATE (AGENCY OF AND/OR NT TYPE OF PAYMENT	TRACE NUMBER	TYPE OF ACCOUNT	DEPOSITOR ACCOUNT NUMBER	AMOUNT
AMOUNT	OF PAYMENTS RECEIVED			OUTSTANDING TOTAL	
WITHIN 4	5 DAYS				
▲ Immed	lately mail NOTICE TO ACCOL	JNT OWNERS (last co	opy of this form) to co	urrent address of the account or	wner, Inform the accou
A Immed owner(s	lately mail NOTICE TO ACCOL	stitution has taken or inte	ends to take. Sign Certi	urrent address of the account or fication No. 1 on the back of the DI	wner. Inform the accou SBURSING OFFICE COP
A Immed owner(s	liately mail NOTICE TO ACCOUS) of any actions your financial ins	of death and/or outstand	ends to take. Sign Certi	urrent address of the account or fication No. 1 on the back of the DI	wner. Inform the accou SBURSING OFFICE COP
A Immed owner(s B Correct C Take, a	iniately mail NOTICE TO ACCOL s) of any actions your financial ins at any error in the fact of death, date as appropriate, one of the four steps	of death and/or outstand s below: susty returned to the Gov	ends to take. Sign Certi ding total on the back of the	urrent address of the account or fication No. 1 on the back of the DI	SBURSING OFFICE COP
A Immed owner(st	isiately mail NOTICE TO ACCOU, s) of any actions your financial inst tany error in the fact of death, date as appropriate, one of the four steps if the outstanding total was previous payment was returned by ACH. Pro	of death and/or outstands s below: usly returned to the Gooceed with step D below ual to or exceeds the ou	ends to take. Sign Certifing total on the back of the vernment, attach copies to take the copies of	urrent address of the account or fication No. 1 on the back of the DI he DISBURSING OFFICE COPY. of the front and back of the cancelled one ACH return for each full payment.	SBURSING OFFICE COP
A Immed owner(s B Correct C Take, a 1	isiately mail NOTICE TO ACCOU, s) of any actions your financial inst tany error in the fact of death, date as appropriate, one of the four steps of the outstanding total was previous payment was returned by ACH. Profif the amount in the account is equificant of the account is equificant.	of death and/or outstands s below: usly returned to the Gooceed with step D below ual to or exceeds the oued when returning one or	ands to take. Sign Certifying total on the back of the vernment, attach copies of the tatach copies of tatach copies of the tatach copies of tata	urrent address of the account or fication No. 1 on the back of the DI he DISBURSING OFFICE COPY. of the front and back of the cancelled one ACH return for each full payment.	SBURSING OFFICE COP
A Immed owner(s B Correct C Take, a 1	isiately mail NOTICE TO ACCOU. s) of any actions your financial instance are appropriate, one of the four steps if the outstanding total was previously may be a count in the account is equently and the account is less a.(1) only one payment listed a.(2) more than one payment	of death and/or outstand of death and/or outstand is below: susty returned to the Gov oceed with step D below ual to or exceeds the outed when returning one out is sthan the outstanding of above, then return the pulsted above, then prepar	vernment, attach copies of the transfer of the	urrent address of the account or fleation No. 1 on the back of the Di the DISBURSING OFFICE COPY. of the front and back of the cancelled one ACH return for each full payment occeed with step D below.	checks and/or proof that the described above. The AC
A Immed owner(s B Correct C Take, a 1 2	isiately mail NOTICE TO ACCOU. s) of any actions your financial instany error in the fact of death, date as appropriate, one of the four steps. If the outstanding total was previous payment was returned by ACH. Profit the amount in the account is equerturn method should always be use if the amount in the account is less a.(1) only one payment listed more than one payment to equal a full payment b. Prepare a check made	of death and/or outstands below: susty returned to the Goodeed with step D below ual to or exceeds the oued when returning one or set above, then return the pilisted above, then prepart must be returned by ch	vernment, attach copies of the transfer more full payments. Prototal, and there is partial payment by check re ACH return(s) for amoueck. (See 3b).	urrent address of the account or fleation No. 1 on the back of the Di the DISBURSING OFFICE COPY. of the front and back of the cancelled one ACH return for each full payment occed with step D below. (See 3b).	checks and/or proof that the described above. The AC
A Immed owner(s B Correct C Take, a 1 2	isiately mail NOTICE TO ACCOUS) of any actions your financial instance as appropriate, one of the four steps of the four	of death and/or outstands below: susty returned to the Govoceed with step D below ual to or exceeds the oued when returning one of the thing of the country	vernment, attach copies of the transfer of the	urrent address of the account or fleation No. 1 on the back of the Di the DISBURSING OFFICE COPY. of the front and back of the cancelled one ACH return for each full payment sceed with step D below. (See 3b). int(s) equal to each full payment. Any or made after the receipt of this NOTICE.	checks and/or proof that the described above. The AC remaining amount that doese.
A Immed owner(s B Correct C Take, a 1 2	isiately mail NOTICE TO ACCOUS) of any actions your financial instance as appropriate, one of the four steps of the four	of death and/or outstands below: susty returned to the Goodeed with step D below und to or exceeds the oued when returning one or as than the outstanding of above, then return the pulstand below to be successed by the preparat must be returned by chipayable to: S LESS THAN ONE FUL until includes any addition isses of the withdrawers or interest of the sustant and the success of the withdrawers or interest of the success of the withdrawers or interest or interest or interest.	wernment, attach copies of the transfer full payments. Prototal, and there is partial payments of the ACH return(s) for amounter. (See 3b). LPAYMENT. Inst to the account balance to the back of the DISBUR:	urrent address of the account or fication No. 1 on the back of the DI he DISBURSING OFFICE COPY. of the front and back of the cancelled one ACH return for each full payment occeed with step D below. (See 3b). int(s) equal to each full payment. Any made after the receipt of this NOTIC SING OFFICE COPY. If it is a true state of the property of the state of the payment of the supplementation of the payment.	checks and/or proof that the described above. The AC remaining amount that doese.
A Immed owner(s B Correct C Take, a 1 2	isiately mail NOTICE TO ACCOUS) of any actions your financial instance as appropriate, one of the four steps of the four	of death and/or outstands below: susty returned to the Goodeed with step D below ual to or exceeds the oued when returning one or as than the outstanding of above, then return the price is than the outstanding of above, then prepart must be returned by chipayable to: substant None Full untincludes any addition uses of the withdrawers or or the DISBURSING OFFER or and no funds are averaged.	vernment, attach copies a tatach copies a tata	urrent address of the account or fication No. 1 on the back of the DI he DISBURSING OFFICE COPY. of the front and back of the cancelled one ACH return for each full payment occeed with step D below. (See 3b). int(s) equal to each full payment. Any made after the receipt of this NOTIC SING OFFICE COPY. If it is a true state of the property of the state of the payment of the supplementation of the payment.	checks and/or proof that the described above. The AC remaining amount that doese.
A Immed owner(s B Correct C Take, a 1 2 3	isiately mail NOTICE TO ACCOU. s) of any actions your financial instance are appropriate, one of the four steps of the f	of death and/or outstands below: susly returned to the Goodeed with step D below und to or exceeds the outed when returning one or as than the outstanding d above, then return the pulsited above, then prepart must be returned by chipayable to: S LESS THAN ONE FUL until includes any addition sees of the withdrawers or of the DISBURSING OFForm and no funds are averance. ACH within 45 days of the ACH within 45 days of the Within 45 days of the Within 45 days of the ACH within 45 da	vernment, attach copies of the vernment of the ver	urrent address of the account or fleation No. 1 on the back of the Di the DISBURSING OFFICE COPY. of the front and back of the cancelled one ACH return for each full payment sceed with step D below. (See 3b). int(s) equal to each full payment. Any interest and a full payment below. The made after the receipt of this NOTIC SING OFFICE COPY. If it is a true state the step D below. Determent, provide the names and a set sign Certification No. 2 on the back.	checks and/or proof that the described above. The AC remaining amount that doese. E.) ement of fact, you must signed divideses of the withdrawer of the DISBURSING OFFICE.
A Immed owner(state of the content o	isiately mail NOTICE TO ACCOUS) of any actions your financial instance in any error in the fact of death, date as appropriate, one of the four steps of the outstanding total was previously payment was returned by ACH. Professional of the account is equivalent to the account in the account is less a.(1) only one payment listed a.(2) only one payment listed a.(2) only one payment listed on the account is account in the accou	of death and/or outstands below: susly returned to the Goodeed with step D below und to or exceeds the oued when returning one or as than the outstanding d above, then returning one or as than the outstanding d above, then prepait triust be returned by oth payable to: s LESS THAN ONE FUL until includes any addition is see of the withdrawers or or of the DISBURSING OFfero and no funds are averaged. ACH within 45 days of the shown in the upper right. THE GOVERNMENT FOR 15 CEIPIENT OR THE DEATH C	wernment, attach copies of the standing total on the back of the standing total, prepare r more full payments. Prototal, and there is partial payment by check re ACH return(s) for amounteck. (See 3b). L. PAYMENT. The back of the DISBUR: FICE COPY. Proceed will payment by the standing to the stand	urrent address of the account or fleation No. 1 on the back of the Di the DISBURSING OFFICE COPY. of the front and back of the cancelled one ACH return for each full payment sceed with step D below. (See 3b). int(s) equal to each full payment. Any interest and a full payment below. The made after the receipt of this NOTIC SING OFFICE COPY. If it is a true state the step D below. Determent, provide the names and a set sign Certification No. 2 on the back.	checks and/or proof that the described above. The AC remaining amount that does the control of the DISBURSING OFFICE COPIES COPIES TAKE THE APPROPRIATE COPIES TAKE THE APPROPRIATE COPIES TAKE THE APPROPRIATE COPIES TAKE THE APPROPRIATE COPIES COPIES TAKE THE APPROPRIATE COPIES COPIES TAKE THE APPROPRIATE COPIES COPI
A Immed owner(state of the content o	isiately mail NOTICE TO ACCOUS) of any actions your financial instance as appropriate, one of the four steps of the outstanding total was previously many and the account is equivalent to the amount in the account is less a.(1) only one payment listed a.(2) only one payment listed a.(2) only one payment listed not equal a full payment b. Prepare a check made ONLY FOR AMOUNTS (Note: The amount in the account is Zeonthe back of the DISBURSING OI COPY. Proceed with Step D below the outstanding total is returned by orm to the disbursing office address VANCIAL INSTITUTION IS LIABLE TO THOR LEGAL INCAPACITY OF THE REJUNINED IN A THROUGH D ABOVE A tor detailed instructions.)	of death and/or outstands below: susly returned to the Goodeed with step D below und to or exceeds the oued when returning one or as than the outstanding of above, then preparent must be returned by chapyable to: SLESS THAN ONE FUL until includes any addition until includes any addition see of the DISBURSING OF or and no funds are averaged. ACH within 45 days of the shown in the upper rigit THE GOVERNMENT FOR THE DEATH CAND IN THE GREEN BOOK	vernment, attach copies of the standing total on the back of the vernment, attach copies of the standing total, prepare in more full payments. Prototal, and there is partial payment by check or ACH return(s) for amou	urrent address of the account or fication No. 1 on the back of the DI he DISBURSING OFFICE COPY. of the front and back of the cancelled one ACH return for each full payment occed with step D below. (See 3b). int(s) equal to each full payment. Any or the cancelled one ACH return for each full payment occed with step D below. Int(s) equal to each full payment. Any or the cancel of this NOTIC SING OFFICE COPY. If it is a true state the step D below. Interpretation of the names and a strength of the cancel of the	checks and/or proof that the described above. The AC remaining amount that doese. The AC remaining amount that the AC remaining amount that the AC remaining amount that doese. The AC remaining amount that doese
A Immed owner(s B Correct C Take, a 1	isiately mail NOTICE TO ACCOUS) of any actions your financial instance and adverse as appropriate, one of the four steps	of death and/or outstands below: susly returned to the Goodeed with step D below und to or exceeds the oued when returning one or as than the outstanding of above, then preparent must be returned by chapyable to: SLESS THAN ONE FUL until includes any addition until includes any addition see of the DISBURSING OF or and no funds are averaged. ACH within 45 days of the shown in the upper rigit THE GOVERNMENT FOR THE DEATH CAND IN THE GREEN BOOK	vernment, attach copies of the standing total on the back of the vernment, attach copies of the standing total, prepare in more full payments. Prototal, and there is partial payment by check or ACH return(s) for amou	urrent address of the account or fication No. 1 on the back of the DI he DISBURSING OFFICE COPY. of the front and back of the cancelled one ACH return for each full payment occed with step D below. (See 3b). nt(s) equal to each full payment. Any or made after the receipt of this NOTIC SING OFFICE COPY. If it is a true state the step D below. overnment, provide the names and a set sign Certification No. 2 on the back turn the PROGRAM AGENCY and DIS no. NAD FOR ALL GOVERNMENT BENEFIT ET FORTH IN 31 CFR PART 210. YOU MR TO LIMIT YOUR LIABILITY. (See GREST, YOU WILL NOT LIMIT YOUR LIABILITY.)	checks and/or proof that the described above. The AC remaining amount that does remaining amount that
A Immed owner(s B Correct C Take, a 1	isiately mail NOTICE TO ACCOUS s) of any actions your financial instance and any error in the fact of death, date as appropriate, one of the four steps if the outstanding total was previo payment was returned by ACH. Pro if the amount in the account is equivalent to the amount in the account is less a.(1) only one payment listed a.(2) more than one payment not equal a full payment b. Prepare a check made ONLY FOR AMOUNTS (Note: The amount in the account returned by the first one of the payment certification No. 2 on the back if the amount in the account is ze on the back of the DISBURSING OI COPY. Proceed with Step D below the outstanding total is returned by, orm to the disbursing office address tancial. INSTITUTION IS LIABLE TO THOR LEGAL INCAPACITY OF THE RE JULINED IN A THROUGH D ABOVE A tor detailed instructions.) NOT RESPOND APPROPRIATELY WI COUNT OR THE ACCOUNT OF YOUR (2)	of death and/or outstands below: susly returned to the Goodeed with step D below und to or exceeds the oued when returning one or as than the outstanding of above, then preparent must be returned by chapyable to: SLESS THAN ONE FUL until includes any addition until includes any addition see of the DISBURSING OF or and no funds are averaged. ACH within 45 days of the shown in the upper rigit THE GOVERNMENT FOR THE DEATH CAND IN THE GREEN BOOK	vernment, attach copies of the standing total on the back of the vernment, attach copies of the standing total, prepare in more full payments. Prototal, and there is partial payment by check or ACH return(s) for amou	urrent address of the account or fication No. 1 on the back of the DI he DISBURSING OFFICE COPY. of the front and back of the cancelled one ACH return for each full payment occed with step D below. (See 3b). or made after the receipt of this NOTIC SING OFFICE COPY. If it is a true state the step D below. overnment, provide the names and a st sign Certification No. 2 on the back turn the PROGRAM AGENCY and DIST. sunD FOR ALL GOVERNMENT BENEFIT ET FORTH IN 31 CFR PART 210. YOU MER TO LIMIT YOUR LIABILITY. (See GREST, YOU WILL NOT LIMIT YOUR LIABILITY.)	checks and/or proof that the checks and/or proof that the described above. The AC remaining amount that does the control of the Control of the DISBURSING OFFICE COPIES TAKE THE APPROPRIATION TO THE CONTROL OF THE CON
A Immed owner(s B Correct C Take, a 1	isiately mail NOTICE TO ACCOUS) of any actions your financial instance and any error in the fact of death, date as appropriate, one of the four steps of the	of death and/or outstands below: susly returned to the Goodeed with step D below und to or exceeds the oued when returning one or as than the outstanding of above, then preparent must be returned by chapyable to: SLESS THAN ONE FUL until includes any addition until includes any addition see of the DISBURSING OF or and no funds are averaged. ACH within 45 days of the shown in the upper rigit THE GOVERNMENT FOR THE DEATH CAND IN THE GREEN BOOK	vernment, attach copies of the standing total on the back of the vernment, attach copies of the standing total, prepare in more full payments. Prototal, and there is partial payment by check or ACH return(s) for amou	urrent address of the account or fleation No. 1 on the back of the Dise Disbursing Office Copy. of the front and back of the cancelled one ACH return for each full payment sceed with step D below. (See 3b). int(s) equal to each full payment. Any made after the receipt of this NOTIC SING OFFICE COPY. If it is a true state the step D below. overnment, provide the names and a set sign Certification No. 2 on the back. The properties of the	checks and/or proof that the described above. The AC remaining amount that does remaining amount that
A Immed owner(s B Correct C Take, a 1	isiately mail NOTICE TO ACCOUS) of any actions your financial instance and any error in the fact of death, date as appropriate, one of the four steps of the	of death and/or outstands below: susly returned to the Goodeed with step D below und to or exceeds the oued when returning one or as than the outstanding of above, then preparent must be returned by chapyable to: SLESS THAN ONE FUL until includes any addition until includes any addition see of the DISBURSING OF or and no funds are averaged. ACH within 45 days of the shown in the upper rigit THE GOVERNMENT FOR THE DEATH CAND IN THE GREEN BOOK	vernment, attach copies of the standing total on the back of the vernment, attach copies of the standing total, prepare in more full payments. Prototal, and there is partial payment by check or ACH return(s) for amou	urrent address of the account or fleation No. 1 on the back of the Dise Disbursing Office Copy. of the front and back of the cancelled one ACH return for each full payment sceed with step D below. (See 3b). int(s) equal to each full payment. Any made after the receipt of this NOTIC SING OFFICE COPY. If it is a true state the step D below. overnment, provide the names and a set sign Certification No. 2 on the back. The properties of the	checks and/or proof that the described above. The AC remaining amount that doese. The AC remaining amount to Recover that the AC remaining amount the AC remai

Notice of Reclamation (FMS-133), BACK

Sample: Parts 1-4 The following sample is the same for the Program Agency Copy, Program Agency File Copy, RDFI Copy and Disbursing Office Copy.

A. Notice of Reclamation	
I. Total Amount DueTotal Amount F	To Be Recovered RefundedBy Agency
II. The amount of \$ was deposited for cr	
Certificate of Deposit No	
DR. 4.20 Confirmed Deposits	
Trust Fund or Appropriation Symbol	DISBURSING OFFICER
B. Further Action	DATE
☐ No further action being taken. ☐ Request for Debit for \$ forwarded to	FRB on
	ANCIAL INSTITUTION USE
If information on the face of this form is WRONG, check appropria	ate box, and enter the corrections below:
☐ Recipient/beneficiary did not die; financial institution will no	ot take further action.
$\hfill\square$ Date of death is wrong. Date of death from death certificat	te is
 Adjusted Outstanding Total (total of payments received after (The Adjusted Outstanding Total is used by the financial shown on the face of the form.); 	al institution if it is less than the OUTSTANDING TOTAL
(The Adjusted Outstanding Total is used by the financial shown on the face of the form.): \$	al institution if it is less than the OUTSTANDING TOTAL
(The Adjusted Outstanding Total is used by the financial shown on the face of the form.): \$	al institution if it is less than the OUTSTANDING TOTAL on face of this form. (See Green Book for detailed instructions.) OVIDE THE NAMES AND ADDRESSES OF THE PERSONS WHO
(The Adjusted Outstanding Total is used by the financial shown on the face of the form.): \$	al institution if it is less than the OUTSTANDING TOTAL on face of this form. (See Green Book for detailed instructions.) OVIDE THE NAMES AND ADDRESSES OF THE PERSONS WHO
(The Adjusted Outstanding Total is used by the financial shown on the face of the form.): \$	al institution if it is less than the OUTSTANDING TOTAL on face of this form. (See Green Book for detailed instructions.) OVIDE THE NAMES AND ADDRESSES OF THE PERSONS WHO
(The Adjusted Outstanding Total is used by the financia shown on the face of the form.): \$ Adjusted outstanding total is greater than outstanding total IF LESS THAN THE OUTSTANDING TOTAL IS BEING PAID, PROWITHDREW FROM THIS ACCOUNT: (If the names of withdrawers cannot be determined, provide name why names of withdrawers cannot be provided.)	on face of this form. (See Green Book for detailed instructions.) OVIDE THE NAMES AND ADDRESSES OF THE PERSONS WHO
(The Adjusted Outstanding Total is used by the financia shown on the face of the form.): \$ Adjusted outstanding total is greater than outstanding total IF LESS THAN THE OUTSTANDING TOTAL IS BEING PAID, PROWITHDREW FROM THIS ACCOUNT: (If the names of withdrawers cannot be determined, provide name why names of withdrawers cannot be provided.) CERTIFICATION NO. 1 This certifies that the Notice to Account Owners form was mailed to the owners of the account at the addresses on the records of	on face of this form. (See Green Book for detailed instructions.) OVIDE THE NAMES AND ADDRESSES OF THE PERSONS WHO es of co-owners or persons with access to the account and explain CERTIFICATION NO. 2 In accordance with 31 CFR 210, this certifies that this financial institution received the Notice of Reclamation on
(The Adjusted Outstanding Total is used by the financial shown on the face of the form.): \$	on face of this form. (See Green Book for detailed instructions.) OVIDE THE NAMES AND ADDRESSES OF THE PERSONS WHO es of co-owners or persons with access to the account and explain CERTIFICATION NO. 2 In accordance with 31 CFR 210, this certifies that this financial
(The Adjusted Outstanding Total is used by the financia shown on the face of the form.): \$ Adjusted outstanding total is greater than outstanding total IF LESS THAN THE OUTSTANDING TOTAL IS BEING PAID, PROWITHDREW FROM THIS ACCOUNT: (If the names of withdrawers cannot be determined, provide name why names of withdrawers cannot be provided.) CERTIFICATION NO. 1 This certifies that the Notice to Account Owners form was mailed to the owners of the account at the addresses on the records of this financial institution on	on face of this form. (See Green Book for detailed instructions.) OVIDE THE NAMES AND ADDRESSES OF THE PERSONS WHO es of co-owners or persons with access to the account and explain CERTIFICATION NO. 2 In accordance with 31 CFR 210, this certifies that this financial institution received the Notice of Reclamation on and first learned of the death on The financial institution had no knowledge of the death or legal incapacity of the recipient or death of the beneficiary at the time any of the payments listed were credited to or withdrawn from the account. An amount equal to the amount remaining in the account, including any additions to the account balance since the receipt
(The Adjusted Outstanding Total is used by the financial shown on the face of the form.): \$ Adjusted outstanding total is greater than outstanding total IF LESS THAN THE OUTSTANDING TOTAL IS BEING PAID, PROWITHDREW FROM THIS ACCOUNT: (If the names of withdrawers cannot be determined, provide name why names of withdrawers cannot be provided.) CERTIFICATION NO. 1 This certifies that the Notice to Account Owners form was mailed to the owners of the account at the addresses on the records of this financial institution on If a correction has been made to the fact or date of death, this certifies that the date of death entered above is correct and that this financial institution took prudent measures to assure that the person is alive or that the date of death was erroneous.	on face of this form. (See Green Book for detailed instructions.) OVIDE THE NAMES AND ADDRESSES OF THE PERSONS WHO es of co-owners or persons with access to the account and explain CERTIFICATION NO. 2 In accordance with 31 CFR 210, this certifies that this financial institution received the Notice of Reclamation on and first learned of the death on

Notice of Reclamation (FMS-133), FRONT

Sample: Part 5 Below is a sample of Part 5, Notice to Account Owners, of the FMS-133.

and Burden Estimat Side "Notice to Acc	uction Act Statement e Statement See Reverse ount Owners" Copy	i			OMB NO.: 1510-0043 Expiration Date: 02/28/2000
	DEPOS		FROM:		
	FUNDS TRANSFE CURRING PAYMEN	9.6			
NO.	TICE OF REC	LAMATION			
			DATE:		
RECIPIENT AND/	OR BENEFICIARY NA	ME	CLAIM NUM	BER	DATE OF DEATH
DATE OF PAYMENT	AGENCY AND/OR TYPE OF PAYMENT	TRACE NUMBER	TYPE OF ACCOUNT	DEPOSITOR ACCOUNT NUMBER	AMOUNT

NOTICE TO ACCOUNT OWNERS FROM THE GOVERNMENT

The Government has received information that the person named on this notice is deceased. The purpose of this notice is to inform you that by law entitlement to Government benefits for this person ended at death. Therefore, the Government must recover all payments made after the date of death. If there has been an error and this person is not deceased, or if the date of death is wrong, this notice explains how to correct the mistake. If you do not understand this notice, please get help from either your financial institution or the Government agency that was making payments.

PAYMENTS TO THIS PERSON HAVE BEEN STOPPED

Your financial institution has been asked to return the payments shown on this notice to the Government because they were issued in error. The Government has asked your financial institution to send this notice to you, the account owner. Your financial institution must notify you if it has taken action to recover these funds from the account. Contact your financial institution immediately if you do not understand its actions. If the Government is unable to collect from the financial institution the full amount of the payments made after death, you may be contacted by the agency which made the payments.

IF THE PERSON IS NOT DECEASED

If the person is not deceased, immediately contact both your financial institution and the agency that made the payments to correct the error. The Government regrets any inconvenience this error may cause. Your financial institution can correct the collection action if it is given satisfactory proof that the person is alive. NOTE: YOU MUST CONTACT THE AGENCY THAT MADE THE PAYMENTS BECAUSE THIS ERROR HAS STOPPED FURTHER PAYMENTS. ONLY THE AGENCY CAN RESTART THE PAYMENTS.

NOTICE TO ACCOUNT OWNERS

Notice of Reclamation (FMS-133), BACK

Sample: Part 5 Below is a sample of Part 5, Notice to Account Owners, of the FMS-133.

IF THE DATE OF DEATH IS WRONG

If the date of death shown is wrong, immediately show your financial institution a copy of the death certificate which will permit it to make any needed adjustment to the amount it must return to the Government. If it is inconvenient to go to the financial institution, bring this notice and a death certificate to the agency that made the payments so correction may be made. The agency that made the payments is shown using these abbreviations:

SOCIAL SECURITY ADMINISTRATION: RSI-SSA; DIB-SSA; RSI-SSI
DEPARTMENT OF VETERANS AFFAIRS: VA
OFFICE OF PERSONNEL MANAGEMENT: OPM
RAILROAD RETIREMENT BOARD: RRB

OTHER AGENCY ABBREVIATIONS: AF RET PAY; ARMY RET; ARMY BEN; MarCorRet; MarCorAnn; NAVYRET; NAVY ANN; CIADSANNU

SURVIVOR BENEFITS

Persons related to the deceased may qualify for survivor payments. Survivors should contact the agency that made payments to determine whether they are eligible.

NOTICE FOR FINANCIAL INSTITUTION ONLY

Paperwork Reduction Act and Privacy Act Statement

By authority of 5 USC 301, 12 USC 391, and Title 31, Code of Federal Regulations, Part 210, the information requested on these forms is mandatory in order for Treasury to recover from your organization one or more Electronic Funds Transfer payments which the recipient or beneficiary named was not entitled to receive. Failure to provide all the required information and to return an amount equal to the amount in the account (up to the total being reclaimed) before the deadline may cause Treasury to contact your Federal Reserve bank to automatically debit your account (or that of your correspondent).

Burden Estimate Statement

The estimated average time (burden hours) associated with filling out this paperwork is 12 minutes per respondent or recordkeeper, depending on individual circumstances. Comments concerning the accuracy of this time estimate and suggestions for reducing the burden associated with the time spent collecting this information should be directed to the Financial Management Service, Facilities Management Division, Property & Supply Section, 3361-L 75th Avenue, Landover, MD. 20785 and the Office of Management and Budget, Paperwork Reduction Project (1510-0043), Washington, D.C. 20503. THIS ADDRESS SHOULD ONLY BE USED FOR COMMENTS AND/OR SUGGESTIONS CONCERNING THE AMOUNT OF TIME SPENT TO COLLECT THIS DATA. DO NOT SEND THE COMPLETED PAPERWORK TO THE ADDRESS ABOVE FOR PROCESSING.

General Reclamation Guidelines:

- 1. The ACH return method must be used when returning a full payment in response to a Notice of Reclamation. (By doing so, the RDFI will obtain automated, precise, complete, and permanent credit for what it returns. Such a credit will then also prevent any further claims for the same payment.) When returning a partial payment (i.e., any amount less than a full ACH payment), you must use a check and attach a copy of the relevant Notice of Reclamation with the total of the partial payment listed on the reverse of the Notice of Reclamation.
- 2. When responding to the Notice of Reclamation, the RDFI only needs to sign the required Certifications (as long as they are correct statements of fact) on the Disbursing Office copy of the form. There is no need to sign multiple pages or copies of the same form. The RDFI must return three (3) copies of the form—keeping its own copy, and forwarding the Notice to Account Owners.
- 3. The RDFI signature must be in black or dark blue ink. No other ink colors, pencil, rubber-stamped, or other reproduced signatures will be accepted. The signature must include at least the signer's first initial and last name. The signer's title and the date signed (in the signature block) may be rubber-stamped or reproduced.
- 4. When returning the Notice of Reclamation, or writing the government about the reclamation before the deadline, the RDFI must use the address of the Government Disbursing Office found at the top right corner of the reclamation. Only the Government Disbursing Office has the files on this case. Replying to any other address may risk full liability for the RDFI if the deadline expires.

Incomplete or Inadequate RDFI Replies:

The government may reject an incomplete or inadequate reclamation reply back to the RDFI only one time, clearly indicating what is lacking. If the RDFI's subsequent reply is still incomplete or inadequate, the government will not reject it again. Instead, the government will proceed to a full debit action.

Also, if an inadequate reclamation reply is received by the government two (2) business days or less before the Reclamation's deadline, the government will not reject it, due to lack of time. Instead, the government will proceed to a full debit action.

Table 3-B How to Respond to the Notice of Reclamation

- 1. Immediately determine the account balance amount. While not required under 31 CFR 210, it is in the RDFI's interest to protect the funds or return immediately any remaining balance up to the amount of the Reclamation. This minimizes the risk of incurring liability for the withdrawal of any post-death benefit payments.
- Check for other types of Federal benefit payments that the deceased may have been receiving and take steps to ensure prompt return of all subsequent post-death benefit payments.
 - If the account remains open and additional Federal benefit payments on this case are credited to the account before the RDFI replies, then those deposits become part of the amount that must be paid in response to the Notice of Reclamation, not to exceed the outstanding total.
- 3. Promptly mail the Notice to Account Owners* (Part 5) to the last known address(es) of the account owner(s).
- 4. Notify the account owner(s) of any action that the RDFI has taken or plans to take against the account.
- 5. If you have met the criteria listed in steps 1 4 and have also complied with the <u>Limiting Liability section</u>, then proceed to <u>5b and then 6</u>. If not, proceed only to 5a.

5a. Steps to take Under Full Liability

Respond to the Notice of Reclamation so that it is received by the Government Disbursing Office within 60 days from the date of the Notice.

If the RDFI fails to meet the qualifications for limiting its liability, it is liable for all benefit payments received after the death or legal incapacity of a recipient or death of a beneficiary. The RDFI must return all post-death payments listed on the reclamation and any subsequent benefit payments received after receipt of the reclamation, so that payments are received by the Government Disbursing Office within 60 days of the date on the reclamation.

This is the final action RDFIs take under full liability.

continued next page >

-

^{*} Some withdrawers may wish to restore all or part of the withdrawn post-death payments to the account upon receipt of a Notice of Reclamation to Account Owners. Repayment to the account by the withdrawer upon receipt of the Notice of Reclamation is not required or requested by the government.

5b. Steps to take Under **Limited Liability**

<u>Table 3-B</u> How to Respond to the Notice of Reclamation (continued)

Respond to the Notice of Reclamation so to Office within 60 days from the date on the	hat it is received by the Government Disbursing Notice.
IF the outstanding total** was	THEN

Office within 60 days from the date on the Notice.			
THEN			
The RDFI's obligation to the Federal government has been satisfied and the RDFI must return the Notice of Reclamation, attaching proof of the repayment, so that it is received by the Government Disbursing Office within 60 days of the date on the Notice. (See Types of Evidence).			
THEN			
The RDFI must return the full amount listed on the Notice of Reclamation by ACH, not to exceed the outstanding total, within 60 days of the date on the Notice. The RDFI must also return the Notice of Reclamation so that it is received by the Government Disbursing Office within 60 days of the date on the Notice. Complete and sign Certification #1*** and, if the RDFI had no knowledge of the death at the time the payment(s) was received or with drawn, also sign. Certification #2**** on the back of the Disbursing Office copy of the Notice of Reclamation. Original signatures are			
Return an amount equal to the account balance. Complete and sign Certification #1*** and, if the RDFI had no knowledge of the death at the continued next page>			

The Outstanding Total is the sum of all Federal benefit payments received after death or legal incapacity, minus any amount returned to or recovered by the government.

A Guide to Federal Government ACH Payments and Collections JULY 2004

Certification #1 on the back of the Disbursing Office copy of the Notice of Reclamation certifies that: the Notice to Account Owners was sent; account owners were notified of any action the RDFI has taken or plans to take against the account; and the RDFI took proper corrective action regarding any error in date of or fact of death.

Certification #2 on the back of the Disbursing Office copy of the Notice of Reclamation, certifies that the RDFI had no actual or constructive knowledge of the death at the time of deposit or withdrawal of any of the postdeath payments; and, that the RDFI has returned the amount of the account balance to the government.

(continued from previous page)

time the payment(s) was received or withdrawn, also sign <u>Certification #2****</u> on the back of the Disbursing Office copy of the Notice of Reclamation. Original signatures are required.

If the Notice of Reclamation is incorrect due to error in fact or date of death, see <u>Learning of an Error</u> (page 5-27). In the case of payments for Social Security Federal Old-Age, Survivors, and Disability Insurance (SSA) or benefit payments certified by the Railroad Retirement Board or the Department of Veterans Affairs (VA)*****, provide the Government Disbursing Office the following information:

- Name(s) and most current address(es) of: the recipient and any co-owner(s) of the recipient's account; all other persons authorized to withdraw funds from the recipient's account; and all other persons who withdrew funds from the account after the death or legal incapacity of the recipient or death of the beneficiary. If this is impossible, explain in writing why this information cannot be furnished.
- If that is impossible, give the names and addresses of all co-owners and other authorized signers on this account.
- If some or all of the withdrawals were by ATM, debit card, or by fraudulent means, then state that in the response, and list names and addresses of all persons authorized to use the ATM or debit cards, in addition to the names and addresses of account co-holders.
- If all of the above requirements are impossible to fulfill, then the RDFI must certify that no such information is available and explain why; AND, as a last resort, provide the last known address of the deceased recipient.

Acceptable proof of payment can be...

- a statement of the date of return, if returned by ACH; or
- copies of canceled checks used to return any partial payments (include front and back of check).

If the Government Disbursing Office rejects the proof, it will send the RDFI a Reject Notice (FMS-2940).

The Disbursing Office or authorizing Federal agency will verify whether the ACH returns were accepted. If all ACH returns were not accepted or if only a partial amount was repaid, the RDFI is still liable for the balance and the reclamation process continues.

Note: Retain your copy of the Notice of Reclamation, including your reply, and any returns for your records.



^{******} In the case of payments for other than SSA, RRB or VA, RDFI's are prohibited by the Financial Privacy Act from releasing information about individuals other than the payment recipient. Even though the RDFI cannot provide the information, they still can limit their liability by complying with the procedures defined in this chapter.

Time Limits for Federal Reclamations

- 1. INITIATION OF RECLAMATION: The authorizing Federal agency must initiate the reclamation within 120 days after the date that the agency receives notice of the death or legal incapacity of the recipient.
- 2. SCOPE OF RECLAMATION: An RDFI is not liable for any post-death benefit payments made more than six years prior to the date of the notice of reclamation, except under the following circumstance:

"If the account balance at the time the RDFI receives the notice of reclamation exceeds the total amount of all post-death or post-incapacity payments made by the agency during such six-year period, this limitation shall not apply and the RDFI shall be liable for the total amount of all payments made, up to the amount in the account at the time the RDFI receives the Notice of Reclamation and has had a reasonable opportunity (not to exceed one business day) to act on the notice." [31 CFR Part 210.10(d)]

- 3. COINCIDING WITH DATE OF DEATH: An RDFI is not liable for any benefit payment dated (whose effective date is) the same as the date of death..
- 4. RDFI REACTION TIME: The RDFI, upon receipt of the government's Notice of reclamation, has UP TO ONE BUSINESS DAY to react to that reclamation by determining the account balance, and by preventing any further withdrawals of post-death government benefit payments from the account, if possible under the terms of the contract with the account holder.
- 5. RDFI RESPONSE DEADLINE: The RDFI has up to 60 days from the issue date of the reclamation to provide a full and accurate response to the proper Government Disbursing Office. Failure to respond timely may result in a debit to the RDFI's Federal Reserve account or the account of its correspondent for the total amount of the reclamation. This debit action will be final.



Note: If the Reclamation deadline is imminent, the RDFI should consider using overnight mail or some similar means to be sure to meet the government's deadline. If the RDFI wants proof it met the deadline, it should consider using Certified "return receipt" mail or similar means for a signed receipt.

Follow-up to the Notice of Reclamation (FMS-2942)

A Follow-Up Notice is sent if the Government Disbursing Office failed to receive any response within 30 days of the Notice of Reclamation; or if the RDFI's response to the Notice of Reclamation was incomplete or inaccurate.

A Follow-Up Notice is a reminder to the RDFI that a response must be received by the Government Disbursing Office in no later than 30 days or the RDFI will forfeit the right to limit its liability.

A copy of the original Notice of Reclamation is attached to the Follow-Up Notice. Any questions regarding this matter should be directed to the Government Disbursing Office shown in the upper right corner of the Notice of Reclamation.

Federal Agency Collection from Withdrawers

If all or part of the post-death payments have been withdrawn from the account before the RDFI learns of the death, and the RDFI properly responds to the Reclamation and is qualified to limit its liability, the authorizing Federal agency will then attempt to collect the outstanding total from the withdrawer(s).

If the authorizing Federal agency is unsuccessful in collecting all of the outstanding total from the withdrawer(s), the RDFI's remaining liability (the 45-day amount) will be collected by debiting the RDFI's or its correspondent's Federal Reserve account.

Debit of the RDFI's Account (FMS-135)

If the RDFI fails to respond completely and accurately to a Notice of Reclamation by the due date, the Government Disbursing Office will send the Request for Debit (FMS-135) to the Federal Reserve to debit the RDFI's Federal Reserve or its correspondent account for the full amount of its outstanding liability. This debit action is final.

The table below shows when the authorizing Federal agency can exercise its authority to have an RDFI's Federal Reserve account debited.

Table 3-C If the RDFI:	Then its (or its correspondent's) reserve account:
Fails to respond accurately and completely to the Notice of Reclamation	will be debited for the outstanding total.
Fails to respond within the 60-day time limit of the Notice of Reclamation	
Responds accurately, completely, and timely, (i.e., limited its liability) but the authorizing Federal agency cannot collect the outstanding total from the withdrawers	will be debited for the 45-day amount not to exceed the outstanding total.

Sample FMS-2942, Follow-up Notice

	DEPOSIT	FROM:		
ELECTRONIC FUN FEDERAL RECUR				
N	FOLLOW-UP TO OTICE OF RECLAMATION	DATE:	#	я
REFERENCE:	NOTICE OF RECLAMATION DA	NTED:		(Copy Attached)
FOR:	(Name)	(Claim Numi	ber)	
CFR Part 210. your correspor	institution did not properly re In order to avoid the possib ident, a properly completed No	ility of a debit to your Fe	ederal Reserve acco	ount or the account of
CFR Part 210.	In order to avoid the possib ident, a properly completed No	ility of a debit to your Fe	ederal Reserve acco	ount or the account of
CFR Part 210. your correspor	In order to avoid the possib ident, a properly completed No	ility of a debit to your Fe	ederal Reserve acco	ount or the account of
CFR Part 210. your correspor	In order to avoid the possib ident, a properly completed No	ility of a debit to your Fe	ederal Reserve acco	ount or the account of
CFR Part 210. your correspor	In order to avoid the possib ident, a properly completed No of this notice.	ility of a debit to your Fe	ederal Reserve acco	ount or the account of
CFR Part 210, your correspor from the date of the date	In order to avoid the possib ident, a properly completed No of this notice.	ility of a debit to your Fe	ederal Reserve acco	ount or the account of

Sample FMS-135, Request for Debit of the RDFI's Account

FMS FORM 135 EDITION OF 3-89 IS OBSOLETE DEPARTMENT OF THE TREASURY	REQUEST FOR DEBIT ELECTRONIC FUNDS TRANSFER
FINANCIAL MANAGEMENT SERVICE	FEDERAL RECURRING PAYMENTS
TO: FEDERAL RESERVE BANK	ROUTING NO. OF FINANCIAL INSTITUTION
	AMOUNT TO BE DEBITED
	CLAIM NUMBER
FROM: DEPARTMENT OF THE TREASURY	NAME OF REPRESENTATIVE PAYEE AND/OR BENEFICIARY
	DEPOSITOR ACCOUNT NUMBER
AUTHORIZED BY:	TYPE OF ACCOUNT
Please debit the appropriate accour amount which represents liability to the non-entitlement due to the death or legar Please complete the attached SF-21s above financial institution, make the appropriate accourage and the second sec	5, Certificate of Deposit, debit the appropriate account for the propriate entry on the Treasury's daily transcript, and complete
Please debit the appropriate accour amount which represents liability to the non-entitlement due to the death or legated above financial institution, make the appetite information below on all copies of the The original and D copy of the Regabove financial institution. The A & I	ne Government for recurring payments issued after the date of I incapacity for the individual shown. 5, Certificate of Deposit, debit the appropriate account for the propriate entry on the Treasury's daily transcript, and complete he Request for Debit. Quest for Debit and the attachments should be forwarded to the B copies of the Request for Debit should be returned to the
Please debit the appropriate accour amount which represents liability to the non-entitlement due to the death or legath of the second please complete the attached SF-21 above financial institution, make the appearance of the information below on all copies of the The original and D copy of the Regabove financial institution. The A & I Treasury Financial Center above. The C	ne Government for recurring payments issued after the date of I incapacity for the individual shown. 5, Certificate of Deposit, debit the appropriate account for the propriate entry on the Treasury's daily transcript, and complete he Request for Debit. Quest for Debit and the attachments should be forwarded to the B copies of the Request for Debit should be returned to the
Please debit the appropriate accour amount which represents liability to the non-entitlement due to the death or legated above financial institution, make the appetite information below on all copies of the The original and D copy of the Recabove financial institution. The A & Treasury Financial Center above. The Cenclosure	ne Government for recurring payments issued after the date of I incapacity for the individual shown. 5, Certificate of Deposit, debit the appropriate account for the propriate entry on the Treasury's daily transcript, and complete ne Request for Debit. quest for Debit and the attachments should be forwarded to the B copies of the Request for Debit should be returned to the copy is for your records.
Please debit the appropriate accour amount which represents liability to the non-entitlement due to the death or legated above financial institution, make the appetite information below on all copies of the The original and D copy of the Recabove financial institution. The A & Treasury Financial Center above. The Cenclosure	ne Government for recurring payments issued after the date of I incapacity for the individual shown. 5, Certificate of Deposit, debit the appropriate account for the propriate entry on the Treasury's daily transcript, and complete he Request for Debit. Quest for Debit and the attachments should be forwarded to the B copies of the Request for Debit should be returned to the
amount which represents liability to the non-entitlement due to the death or legated. Please complete the attached SF-21st above financial institution, make the appropriate information below on all copies of the The original and D copy of the Regabove financial institution. The A & I	ne Government for recurring payments issued after the date of I incapacity for the individual shown. 5, Certificate of Deposit, debit the appropriate account for the propriate entry on the Treasury's daily transcript, and complete ne Request for Debit. quest for Debit and the attachments should be forwarded to the B copies of the Request for Debit should be returned to the copy is for your records.
Please debit the appropriate accour amount which represents liability to the non-entitlement due to the death or legated above financial institution, make the appetite information below on all copies of the The original and D copy of the Recabove financial institution. The A & Treasury Financial Center above. The Cenclosure	ne Government for recurring payments issued after the date of I incapacity for the individual shown. 5, Certificate of Deposit, debit the appropriate account for the propriate entry on the Treasury's daily transcript, and complete ne Request for Debit. quest for Debit and the attachments should be forwarded to the B copies of the Request for Debit should be returned to the copy is for your records.
Please debit the appropriate accour amount which represents liability to the non-entitlement due to the death or legated above financial institution, make the appetite information below on all copies of the The original and D copy of the Recabove financial institution. The A & Treasury Financial Center above. The Cenclosure	ne Government for recurring payments issued after the date of I incapacity for the individual shown. 5, Certificate of Deposit, debit the appropriate account for the propriate entry on the Treasury's daily transcript, and complete ne Request for Debit. quest for Debit and the attachments should be forwarded to the B copies of the Request for Debit should be returned to the copy is for your records.

How to Prevent or Limit the Amount of a Debit to the RDFI's Federal Reserve Account

RDFIs should make certain that their processing of government Reclamations is carefully controlled and monitored, and that all employees responsible for handling Reclamations are thoroughly familiar with the rules and procedures.

- As soon as any RDFI employee learns of a death, he/she must immediately pass the information to RDFI employees responsible for handling Federal benefit payments. The RDFI has one business day to act on such information.
- Notify all paying benefit agencies of the death.
- Return immediately, by ACH, any subsequent post-death benefit payments to the Government Disbursing Office.
- Respond to the Notice of Reclamation accurately, completely, and promptly.
- Anything an RDFI can do to learn of the death of recipients sooner will help to minimize the chances of a debit action.



Note: ACH Return Reason Code R15 constitutes proper notification to the Federal Agency.

C. Errors in Death

If the Person did not Die

The RDFI is authorized by the government to terminate the reclamation if it obtains satisfactory proof that the recipient or beneficiary is alive.

In such cases, the RDFI must still return the Notice of Reclamation on time. Failure to respond to the Notice of Reclamation so that it is received by the Government Disbursing Office within 60 days from the date of the Notice, will result in a debit to the RDFI's or its correspondent's account at the Federal Reserve for the outstanding total. Such debits can be restored only after a verification process by the authorizing Federal agency.

Types of Evidence

The following are acceptable types of proof for verifying that the person did not die:

- Driver's license, picture ID or other evidence similar to that required for cashing a check, if the recipient or beneficiary appears at the RDFI.
- A signed, dated, and notarized statement attesting to the fact that the recipient or beneficiary is alive if, he/she is unable to appear at the RDFI.
- A written statement from the authorizing Federal agency verifying that the recipient or beneficiary is alive.

The RDFI is not obligated to accept the proof or to contact the authorizing Federal agency if any disagreements or questions arise with the person presenting the proof. Prudence is

required, as the action taken by the RDFI may affect its liability. Disagreements will be adjudicated by the authorizing Federal agency after it has been contacted by the person presenting the proof.

Accepting the Proof

The table below shows what actions the RDFI must take if it accepts the proof that the person did not die.

Table 3-D Step Action

Step	Action
1	Correct the error in the fact of death on the Disbursing Office Copy of the Notice of Reclamation.
2	Sign Certification #1 on the back of the Disbursing Office Copy of the Reclamation, certifying that a correction has been made.
3	Timely return the Notice of Reclamation with a copy of proof of error in fact of death to the Government Disbursing Office.
4	Advise the recipient to contact the authorizing Federal agency to restart payments.

Rejecting the Proof

The table below shows the actions the RDFI must take if it rejects the proof that the person did not die.

Table 3-E

Step Action

- 1 Continue to process the Notice of Reclamation, which includes sending the Notice of Reclamation to Account Owners.
- 2 Refer the person presenting the proof to the Federal agency.
- Notify the account owner(s) to provide a written statement from the Federal agency verifying that the recipient or beneficiary is alive, or the reclamation process will continue.

Restarting Payments

Once a reclamation has been processed, all further benefit payments will be stopped. Presenting acceptable proof that the death report was in error and stopping the reclamation process does not restart the payments. The recipient or beneficiary must contact the authorizing Federal agency to restart the payments and to re-enroll for Direct Deposit.

If the Date of Death is Wrong

The RDFI is authorized to adjust the outstanding total, provided it obtains acceptable proof that the date of death shown on the Notice of Reclamation is wrong.



Note: RDFIs are only authorized to make adjustments to the outstanding total if there is an error in the month or year of death.

The only acceptable proof of an error in the date of death is a copy of the death certificate.

Day of the Month is Wrong

The table below shows the actions the RDFI needs to take if the day of the month is wrong.

Table 3-F

IF	THEN	AND
only the day of the month of death is wrong	The RDFI must provide a copy of the death certificate with the correct day of death in its response because this could affect the calculation of the limited liability amount.	The RDFI must respond timely to the Notice of Reclamation.
	Note: DO NOT make any adjustments to the outstanding total.	

Month or Year is Wrong

The table below shows the actions the RDFI must take if the month or the year is wrong.

Table 3-G

Step	Action
Enter the correct date of death on the back Reclamation.	ck of the Disbursing Office Copy of the Notice of
2. IF the correct date of death is	THEN
Later than the reported date of death	go to Step 3.
Earlier than the reported date of death	the RDFI must Inform the account owners of the error; and check the appropriate box on the back of the Disbursing Office Copy of the Notice of
	continued next page >

(continued from previous page)

Reclamation; and pay the amount listed on the Notice of Reclamation.

Note: Additional payments will be collected by a subsequent reclamation. However, if the RDFI is aware of any additional post-death benefit payments, it is in its best interest to return them immediately. Refer to Subsequent Reclamations, page 5-28. Go to step 6.

- 3. Sign Certification #1 on the back of the Disbursing Office Copy of the Notice of Reclamation.
- 4. Complete the worksheet for adjusting the outstanding total. Refer to page 5-28.
- 5. Pay the appropriate amount using the adjusted outstanding total. If the amount returned is less than the adjusted outstanding total...
 - sign Certification #2 on the back of the Disbursing Office Copy of the Notice of Reclamation; and
 - list by name and address all withdrawers, co-owners, and authorized signers, as described in Step 6 (except as stated in Table 3B, page 5-19.
- 6. Return the completed Notice of Reclamation so it is received by the Government Disbursing Office within 60 days of the date on the Notice.

Note: If the outstanding total was adjusted, a copy of the worksheet or a brief explanation of the adjustment must be included with the Notice of Reclamation.



Learning of an Error After Completing a Reclamation

If the RDFI learns of an error in the date of death after returning a completed Notice of Reclamation and it has already satisfied its liability, it should contact the authorizing Federal agency (based on the payment type listed on the Notice of Reclamation) to make the appropriate adjustment.

If the RDFI is due a refund, the RDFI must provide supporting documentation to the authorizing Federal agency.

Note: Only the authorizing Federal agency can make adjustments at this stage. Do not contact the Government Disbursing Office.



Worksheet for Adjusting the Outstanding Total if the Date of Death is Wrong

The worksheet must be used by the RDFI to calculate the adjusted total if there is an error in the date of death. When an RDFI needs to make an adjustment, it must photocopy the worksheet (Table 3-H), and return it with the Notice of Reclamation.

Table 3-H

	PMT 1	PMT 2	PMT 3	PMT 4
List the month/day/year of each payment shown on the Reclamation form.				
For each payment (shown on the Reclamation) did the person die before the date of the payment? (Enter "yes" or "no")				
For each "yes", enter the dollar amount of the payment. (Do not enter the dollar amount if "no.")				
Total all "yes" payments \$ (This is the adjusted outstanding total to use on the No.	otice of Red	clamation)		



Note: The RDFI must photocopy the worksheet and return with the Notice of Reclamation. If the worksheet is not completed and returned, it may delay the process and/or cause the Notice of Reclamation to reject.

D. Subsequent Notice of Reclamation

The government may issue a subsequent Notice of Reclamation if the original Notice of Reclamation did not list all post-death benefit payments.

A subsequent Reclamation <u>will</u> be issued if the date of death was earlier than shown on the original Notice of Reclamation, resulting in additional post-death payments that should be recovered.

What to do

The table below shows what actions the RDFI must take if it receives a subsequent r reclamation:

Table 3-I

Step Action

- 1 Respond as it would to an original Notice of Reclamation (See Table 3-B, p. 5-17).
- Attach a brief cover letter, indicating that this is a subsequent Notice of Reclamation and cite the date of the original Notice of Reclamation.

Previous debit

If the RDFI has already been debited on a reclamation case, it will not be debited for an additional 45-day amount on a subsequent Reclamation on the same case, provided it qualified to limit its liability in response to the original Notice of Reclamation. However, the RDFI is still required to respond to all official Notices of Reclamation in order to maintain its limited liability.

E. Contacts

Regional Financial Centers Claims Telephone Numbers

Center	Telephone
Philadelphia Financial Center	. (215) 516-8154
Kansas City Financial Center	. (816) 414-2150
Austin Financial Center	. (512) 342-7261
San Francisco Financial Center	. (415) 817-7183
Birmingham Debt Management Center	. (205) 912-6181

6 Federal Government Notification of Change

Overview

Notification of Change (NOC) is used to change and/or correct account information for Federal government transactions processed through the Automated Clearing House (ACH). Although the Federal government basically follows NACHA Operating Rules for NOCs, some of the data requirements for Federal government NOCs are not the same as those for commercial NOCs. The procedures contained in this chapter apply only to Federal government NOCs.

In this Chapter...

A.	Introduction to Notification of Change	. 6-2
	When to use NOCs	
	When not to use NOCs	. 6-2
	Processing Timeframes	. 6-3
	If an Agency does not Respond to an NOC	. 6-3
	Change Reason Codes	. 6-3
	Claim Number Structure	. 6-4
	Claim Number Structure Table	. 6-5
В.	Other Change Methods	. 6-5
	Financial Institution Actions	
C.	Refused Notification of Change	. 6-8
	Federal Agencies Using Refused NOCs	
	Processing Timeframes	
	Refused NOC Codes	. 6-8

A. Introduction to Notification of Change

Notification of Change (NOC) is a method used by a financial institution to notify a Federal agency to correct or change account information in an entry the Federal agency processed through the ACH. Refer to the NACHA Operating Rules for formats and instructions.



Note: ENRs should not be used in place of NOCs to correct account information, unless the recipient is initiating a new Direct Deposit authorization or changing financial institutions.

When to use NOCs

NOCs are used for Federal government (both civilian and military) payments that are made on a recurring basis. Examples are:

Benefit Payments

- Department of Veterans Affairs
- Office of Personnel Management
- Railroad Retirement Board
- Social Security Administration
- Supplemental Security Income

Other Payment Types

- Federal salary
- TreasuryDirect
- Vendor and miscellaneous

When NOT to use NOCs

To change	Recipient must
Title/ownership of account	1
Interest of the recipient or beneficiary in the account	_Complete a new enrollment (ENR)
From one financial institution to another	Zoompiete a new emounterit (ENT)
Account information for one-time payments (e.g., IRS Electronic Tax Refunds)	
Name of recipient (e.g. following marriage)	Contact the Federal agency that authorized the payment.

Processing Timeframes

Generally, NOCs will be processed for the next ACH transaction. (Due to operational limitations, it may take two payment cycles for some NOCs to be processed.

What to do if an agency does not respond to an NOC within two payment cycles

- Verify that the NOC was properly formatted. Make sure that the NOC contained the correct original RDFI routing number.
- If the NOC was correctly formatted, contact your FMS Regional Financial Center (RFC). See Contact information below. The RFC will work with the agency for resolution.
- Make sure that rejected NOCs are acknowledged and resolved. (See below)

Questions? Contact the nearest FMS Regional Financial Center (RFC):

Austin
Kansas City (816) 414-2100
Philadelphia(215) 516-8015
San Francisco

Change Reason Codes

Change

The Federal government's disbursing systems is only able to process the following six authorized NOC/Change codes: C01, C02, C03, C05, C06 and C07. The Federal agencies will not process any others.

The following table shows when to use the Change Reason Codes.

Reason Code	Change Reason	When to Use
C01	Incorrect Account Number	Correct data entry errors in the account information.
		Issue a new number to an existing account.
		Modify the account numbering system (e.g., to drop a branch code).
C02	Incorrect Routing Number (RTN)	Accommodate a merger or system consolidation.
		Change the RTN to the preferred RTN

for the financial institution.

continued next page >

When to use the Change Reason Codes (continued)

Change

Reason Code	Change Reason	When to Use
C03	Incorrect RTN and Incorrect Account Number	Accommodate a merger or system consolidation.
C05	Incorrect Transaction Code	Change from checking to savings or savings to checking.
C06	Incorrect Account Number and Incorrect Transaction Code	Correct a data entry error in the account information, and change from checking to a savings or savings to checking.
		Issue a new account number and transaction code.
C07	Incorrect RTN, Incorrect Account Number and Incorrect Transaction Code	Accommodate a merger or system consolidation.



Note: The only Transaction Codes recognized by the Federal government for NOCs are:

For checking (demand)	<u>For savings</u>	For General Ledger
22 (credit)	32 (credit)	42 (credit)
27 (debit)	37 (debit)	

Claim Number Structure

Federal agencies have special structures for their claim numbers (Individual ID number). The claim number is important to identifying the payment recipient whose payment information must be changed.

Accurate formatting of the claim number is critical for processing changes. Note that pattern differences exist between Federal agencies. These claim numbers must include all spaces, hyphens, prefixes, suffixes, alphanumeric characters, and trailing or leading zeros that accompanied the original payment information.

Claim Number Structure Table

The following table represents correct claim number structures used in formatting NOCs

Agency	Claim Number Structure	Example
Social Security	99999999XX	123456789C1
Administration	99999999X	123456789A
	99999999	123456789
Office of Personnel	Xb999999bXb	F_1234567_W_
Management	Xb9999999b9b	A_1234567_0_
Department of Veterans	999999999b99b99	162306890_10_01
Affairs	9999999b99b99	12345678_00_06
Railroad Retirement Board		
Retirement/Annuity	XXX999999999b9b	WCA123456789_7_
	Xbb99999bbbb9b	A1234561_
	XXbZZZZZ9bbbb9b	WD_0000068_
Unemployment/Sickness	bbb99999999	123456789
Department of Labor	99999999XXbXXb	123456789LW_MB_

Key: X = alphanumeric, 9 = numeric, b = blank, Z = zero filled, _ = space

B. Other Change Methods

Financial institutions not using NOCs may continue to submit:

- corrected Direct Deposit Sign-Up Forms (SF 1199As) to Federal agencies, or
- letters to Federal agencies requesting changes

Financial Institution Actions

The table below contains instructions for financial institutions not using NOCs.

Fewer than 100 payments, SUBMIT corrected photocopies of SF 1199As or letters to:		More than 100 payments, CONTACT
Air Force		
Active Duty Reserve	Defense Finance and	
Air National Guard	Accounting Service	(303) 676-4323
	Building 444/JMS 6760 E. Irvington Place	
Active Duty Allotments	Denver, CO 80279-3000	(303) 676-7213
Army		
Active Duty Reserve	DFAS-Indianapolis Center	(888) 332-7411
Active Duty Allotments	8899 E. 56th Street	
	Indianapolis, IN 46249-2801	continued next page >

Instructions for financial institutions not using NOCs (continued)

Type of Payment	Fewer than 100 payments, SUBMIT corrected photocopies of SF 1199As or letters to:	More than 100 payments, CONTACT
Bureau of the Public Debt		
Federal Housing Administration Debenture Payments	Bureau of the Public Debt Special Investments Branch P.O. Box 396 Parkersburg, WV 26106-0396	(304) 480-5299
TreasuryDirect	Bureau of the Public Debt Customer Assistance Branch P.O. Box 426 Parkersburg, WV 26102-0426	(800) 722-2678
	Note: Financial institutions should submit systemwide changes to TreasuryDirect with the understanding that they agree to pay the Treasury and security owners for any losses resulting from errors made by the institution. (31 CFR Part 370.12)	
Savings Bonds	Federal Reserve Bank of Pittsburgh P.O. Box 299 Pittsburgh, PA 15230-0299	(800) 322-1909
State and Local Government Series Securities Payments	Bureau of the Public Debt Special Investments Branch P.O. Box 396	(304) 480-5299
United States Mortgage Guaranty Insurance Company Tax and Loss Bonds Payments	Parkersburg, WV 26106-0396	

continued next page >

Instructions for financial institutions not using NOCs (continued)

Type of Payment	Fewer than 100 payments, SUBMIT corrected photocopies of SF 1199As or letters to:	More than 100 payments, CONTACT
Coast Guard Active Duty	Commanding Officer (Code PS) US Coast Guard Pay and Personnel Center 444 SE Quincy Street Topeka, KS 66683-3591	(785) 339-3506
Reserves	Commanding Officer (Code RES) US Coast Guard Pay and Personnel Center 444 SE Quincy Street Topeka, KS 66683-3591	(785) 339-3506
Retired	Commanding Officer (Code RPD) US Coast Guard Pay and Personnel Center 444 SE Quincy Street Topeka, KS 66683-3591	(785) 339-3416
Department of Veterans Affairs Veterans Compensation, Pension or Education (MGIB)	VA Regional Office that maintains the veteran's records	(877) 838-2778
Veterans Life Insurance		(215) 842-2000 ext. 14270
Federal Salary and Allotment payments (including payments by the military to civilian employees)(FED SALARY)	Federal employing agency authorizing the payment (address where original SF 1199As were mailed). If address is unknown, contact recipient/member.	
Marine Corps Active Duty/Reserve Active Duty Allotments	DFAS - Kansas City Center 1500 E. 95th Street Kansas City, MO 64197-0001	(888) 332-7411

continued next page >

Instructions for financial institutions not using NOCs (continued)

Type of Payment	Fewer than 100 payments, SUBMIT corrected photocopies of SF 1199As or letters to:	More than 100 payments, CONTACT
Navy		
Active Duty Reserve	DFAS - Cleveland Center/JFECA 1240 East Ninth Street Cleveland, OH 44199-2055	(216) 522-5855
Retirement Pay Army, Air Force, Navy, and Marine Corps	DFAS - Cleveland Center Retired Pay Operations P.O. Box 99191 Cleveland, OH 44199-1126	(800) 321-1080 fax: (800) 469-6559 Washington, DC Metro area ONLY: (202) 606-0500
Office of Personnel Management	t	
Civil Service Retirement (Annuity) (CIVIL SERVE)	Office of Personnel Management Retirement Operations Center P.O. Box 45 Boyers, PA 16017	(888) 767-6738 fax: (724) 794-6633
Railroad Retirement Board		
Railroad Retirement (RR RET)	Railroad Retirement Board Direct Deposit Coordinator 844 North Rush Street Chicago, IL 60611	(312) 751-4704

C. Refused Notification of Change

Refused NOC is an automated method used by a Federal agency to notify the originating depository financial institution that the NOC information initiated cannot be processed.

Federal Agencies Using Refused NOCs

The Social Security Administration (SSA), the Railroad Retirement Board (RRB), and the Office of Personnel Management (OPM) are the only Federal agencies processing Refused NOCs at this time.

Processing Timeframes

NOCs that cannot be processed are usually refused to the financial institution before the next payment is submitted.

Refused NOC Codes

There are six refused NOC codes authorized for Federal government ACH entries: C64, C65, C66, C67, C68, C69.

The table below shows the refused NOC code and the reason why the original NOC was refused. $\,$

Code	Reason
C64	Incorrect individual identification
C65	Incorrectly formatted corrected data
C66	Incorrect discretionary data
C67	Routing Number not from original Entry Detail Record
C68	DFI Account Number not from original Entry Detail Record
C69	Incorrect Transaction Code

7 Collections

Overview

This chapter provides information about Federal government tax and non-tax collections through the ACH.

In this Chapter ...

A.	Federal Tax Collections	. 7-2
	EFTPS Overview	. 7-2
	EFTPS Enrollment	. 7-2
	Prenotification	. 7-2
	EFTPS Payment Methods	. 7-2
	EFTPS-Direct (ACH Debit)	. 7-2
	Format	. 7-3
	Reversals	. 7-3
	EFTPS-Through a Financial Institution (ACH Credit)	. 7-3
	Format	. 7-3
	Returns and Reversals	. 7-3
	Same Day Payments	. 7-3
	EFTPS Assistance	. 7-4
В.	Federal Non-Tax Collections	. 7-4
	Direct Payment (Preauthorized Debit)	. 7-4
	PAD Authorization Form (SF 5510)	. 7-5
	FMS Lockbox Network Financial Institutions	. 7-6
	FMS Regional Financial Center	. 7-6
	Assistance	. 7-6
	ACH Credits	. 7-6
	FMS Lockbox Network Financial Institutions	. 7-7
	Remittance Express (REX)	. 7-7
	Assistance	. 7-7
	Pay.gov	. 7-8
C.	Paper Check Conversions	. 7-8
	Paper check conversion	
	Customer notification	
	What financial institutions should know	. 7-9
	If the ACH debit can't be processed	. 7-9
	The physical check	. 7-9
	Electronic Check Processing (ECP)	. 7-10
	Paper Check Conversion Over-The-Counter (PCC OTC)	. 7-10
	PCC OTC Assistance	. 7-10

A. Federal Tax Collections Electronic Federal Tax Payment System (EFTPS)

Overview

The Electronic Federal Tax Payment System (EFTPS) is a free service offered by the U.S. Department of the Treasury for business and individual taxpayers to initiate all Federal tax payments. The system enables taxpayers and tax professionals to schedule payments over the phone or online (www.eftps.gov) 24 hours a day, 7 days a week.

Any business or individual taxpayer can use EFTPS. Some business taxpayers are required to use EFTPS because total deposits of designated federal taxes during a calendar year exceed \$200,000. If this is the case, a business is required to use EFTPS beginning in the second succeeding calendar year. Once a business is required to use EFTPS, the requirement remains in subsequent years even if annual tax deposits fall below \$200,000.

EFTPS Enrollment

Taxpayers using EFTPS to make their Federal tax payments must complete an enrollment process prior to making their first payment. An enrollment may be completed online at www.eftps.gov or by a paper enrollment form. Paper enrollment forms can be obtained by calling EFTPS Customer Service. (See EFTPS Assistance at end of this section.)

Pre-notification

Unless the taxpayer elects to bypass the bank account verification process, EFTPS will originate a pre-notification entry to the taxpayer's account as part of the EFTPS enrollment process. It is the responsibility of the RDFI to review the prenotification entry and respond accordingly. A financial institution may be assessed late fees by Treasury where the RDFI failed to respond to a prenotification entry containing incorrect information.

EFTPS Payment Methods

EFTPS offers taxpayers two primary payment methods: EFTPS-Direct (ACH Debit) and EFTPS-Through a Financial Institution (ACH Credit). A Same Day Payment mechanism is also available through Fedwire or the Fedline Taxpayer Deposit Application.

EFTPS-Direct (ACH Debit)

A taxpayer may access EFTPS directly—by the Internet or by phone—to make a tax payment. At the completion of the tax payment, the taxpayer will receive an EFT Acknowledgement Number as a receipt confirming that the payment instructions have been received. If the payment has been initiated at least one calendar day before the tax due date, the payment will be debited against the taxpayer's account on the due date.

Format

EFTPS originates ACH debit entries using the Corporate Credit or Debit (CCD) format for business taxpayers and the Prearranged Payment and Deposit (PPD) format for individual taxpayers.

Reversals

EFTPS-Direct follows the NACHA Operating Rules for reversal entries.

EFTPS-Through a Financial Institution (ACH Credit)

With EFTPS–Through a Financial Institution taxpayers must first make sure that their financial institution offers a tax payment service and that the taxpayer is eligible to use that service. Institution deadlines and fees may apply. Financial institutions are strongly encouraged to originate a zero dollar entry prior to the first ACH Credit payment. Taxpayers can use EFTPS-OnLine (www.eftps.gov) to check on payments or access payment history, but they cannot make or cancel a payment through EFTPS–OnLine if EFTPS–Through a Financial Institution is selected during enrollment.

Format

EFTPS requires financial institutions to originate the ACH Credit tax payment in the Corporate Credit or Debit +, Tax Payment Addenda Record (CCD+TXP) format. The format is contained in the taxpayer's enrollment confirmation package, and financial institutions should refer to the NACHA Operating Rules for additional information regarding the TXP record format.

Returns and Reversals

EFTPS follows the NACHA Operating Rules for returns and reversals.

Same Day Payments

Same Day Payments can be used by enrolled taxpayers as a back-up to the ACH Debit or Credit payment options or as a primary payment mechanism. Taxpayers are automatically enrolled for Same Day Payments when they submit their enrollment form.

For more information, please contact your Fedwire operations area or your local Federal Reserve Bank Operations Area.

EFTPS Assistance

Taxpayer Customer Service	1	(800)	555-4477	(Business),
	1	(800)	316-6541	(Individual)
Financial Institution Customer Service	. 1	(800)	605-9876	

B. Federal Non-Tax Collections

Direct Payment (Preauthorized Debit)

General

Direct Payment/ACH debit is an electronic transfer of funds via the ACH system from the remitter's account to the agency's account. The remitter (consumer or corporation) gives advance written authorization to the agency to process the ACH debit against the remitter's account at a financial institution.

Examples of Direct Payment applications include:

Loan payments Grant repayments License fees

Enrollment

The Federal agency receiving payments from remitters by means of a debit must obtain a completed SF 5510 (Authorization Agreement for Preauthorized Payments) or other approved authorization form from the remitter. This authorization allows the agency to process a debit against the remitter's bank account. The agency must advise the remitter of the amount and frequency of the debits and any changes to the amount or frequency unless the remitter has specifically waived the right to this notice.

There are two types of debit applications that the Federal agency may use: (1) recurring and (2) single debit.

Recurring Debits

Recurring debits are authorized by the remitter in writing, in advance, to occur at regular intervals. For the life of the agreement with the remitter, only one authorization is needed unless the terms of the agreement change.

Single Debits

Single debits allow a remitter the opportunity to maintain control over his/her funds by a separate authorization for each payment.

Establishing a Direct Payment (ACH Debit) Application

Prior to initiating ACH Debit items, an agency must obtain an authorization from its remitters. See PAD Authorization Form (SF 5510) below.

PAD Authorization Form (SF 5510)

	(A	GENCY NAME)					
Paperwork Reduction Act/Privacy	Act Statement						
The information requested on this 31 CFR 202 and 206, for the purp electronically collect payments fro agency with those of the financial from your account may be transact voluntary, however, failure to furn the Automated Clearing House. YOMB control number. The valid Owill take approximately 15 minute	oose of authorizing the orn your account. The institution to direct you sted unless a signed an pick this information manager ou are not required to IMB control number for	e Department of information will our payments to uthorization form ay delay or pre- prespond to a co or this collection	Treasury I be used the point is receivent the e	to designate to match the to match the to match the to match the total to match the total	financial inst records of the. No electring g this information of a pa unless it dis-	itutions to ne governo onic collect nation is syment the plays a va	nent ction rough
CHECK ONE:	START	CHAN	IGE	∏sто	P		
	INDIVIDUAL/	COMPANY INFO	RMATIO	N			
IDIVIDUAL/ORGANIZATION NAME (PLEASE P	PRINT)						
TREET ADDRESS							
TY/STATE:				ZIP CODE:			
				2.000			
REA CODE:	TELEPHONE NUME	JER:					
OUR AGENCY ACCOUNT IDENTIFICATION NU	IMBER:			TYPE OF P.	AYMENT:		
hereby authorize the initiation of a d nderstand I will be notified if the det ave the right to stop automatic payn harged.	oit amount needs to be	e adjusted, eithe	r to be in	creased or de- ing three days	reased. La	iso unders time my	tand that I
IGHA I OIL.							
	FINANCIAL IN	ISTITUTION INF	OHMATIC	in .			
NANCIAL INSTITUTION NAME:							
INANCIAL INSTITUTION NAME: TREET ADDRESS ITY/STATE:				ZIP CODE:			
TREET ADDRESS	IG TRANSIT NUMBER:			ZIP CODE:			
TREET ADDRESS ITY/STATE: NINE-DIGIT ROUTIN	IG TRANSIT NUMBER	· • •		ZIP CODE:			
TREET ADDRESS ITY/STATE: NINE-DIGIT ROUTIN CCOUNT TITLE	IG TRANSIT NUMBER			ZIP CODE:			
TREET ADORESS	IG TRANSIT NUMBER		HECKING	ZIP CODE:			
TREET ADDRESS TY/STATE: NINE-DIGIT ROUTIN	IG TRANSIT NUMBER		AVINGS		DATE		

FMS Lockbox Network Financial Institutions

The FMS General Lockbox Network financial institutions provide a wide range of lockbox services to Federal agencies including ACH collections. One of these banks may serve as the agency's ODFI processing both recurring and single debits.

FMS Regional Financial Center

The Kansas City Regional Financial Center (RFC) of the Department of the Treasury, Financial Management Service, can serve as an ODFI, for recurring debit programs on behalf of Federal agencies.

Summary of ACH Debit Products

Mechanism	ACH Method	Type of Payment	Remitter Base
General Lockbox Network (Electronic Lockbox)	Debit	Recurring/Single Constant/Varying amount	Individuals and Corporations
Kansas City Financial Center	Debit	Recurring Constant/Varying amount	Individuals and Corporations

Assistance

For further information, contact the Customer Assistance Staff for your area of the country.

You may also contact the Financial Management Service-General Revenue Collection Division:

Lockbox Program Manager (202) 874-6577 Lockbox Program Specialist (202) 874-7026

ACH Credit Collection

An ACH credit allows the remitter to originate an ACH transaction for payment to an agency through his/her financial institution (FI). The remitter initiates the payment by requesting the FI to send a credit to the agency's designated ACH receiving point (the RDFI). This allows the remitter to maintain control over both the timing and the amount of the payment.

The agency notifies the remitter of the amount of the obligation due the government. At this time, or by prior agreement, the agency advises the remitter of the banking information required to properly credit the payment to the agency's account, the information necessary to properly identify the payment, and the acceptable formats to use. (For specific format information, see the NACHA Operating Rules.)

Prior to receiving ACH credit items, an agency must initiate an agreement with FMS and the RDFI. The FMS provides Federal agencies with two RDFI service options to allow agencies to choose the level of service which best fits their needs.

FMS Lockbox Network Financial Institutions

The lockbox financial institutions can serve as the RDFI for the agency and process and receive ACH credits. The banks have the capacity to receive information from the agency, from the remitter, or directly from the ACH system.

Remittance Express

Remittance Express (REX) is a program which allows the Federal government to receive ACH credits directly from the private sector, for payment to the agency by receiving ACH credit transactions at a unique routing number at the Federal Reserve Bank of Richmond.

Types of REX Applications

REX applications are well suited for credit type transactions, where a private sector remitter initiates a payment to the Government, such as...

- Medical care recovery cost from insurance companies,
- Various types of fees, e.g., Electrical Power User Fees, Petroleum Reserve Fees, etc.,
- Energy sales,
- · Pollution payments, and
- Medical payments.

REX Enrollments

To enroll in the REX program a Federal agency must first sign a Memorandum of Understanding (MOU) with the FMS and complete a REX Agency Account Set-up Form.

Format

REX accepts the Corporate Credit or Debit Plus Addendum (CCD+) and the Corporate Trade Exchange (CTX) ACH formats.

Summary of ACH Credit Products

Mechanism	ACH Method	Type of Payment	Remitter Base
General Lockbox Network (Electronic Lockbox)	Credit	Recurring/Single Constant/Varying amount	Individuals and Corporations
Remittance Express	Credit	Recurring Constant/Varying amount	Corporations

Assistance

For questions concerning REX, contact the Customer Assistance Staff for your area of the country or call:

General Revenue Collection Division (202) 874-7026

Pay.gov

Pay.gov is a free service offered by the U.S. Department of the Treasury for businesses and individuals to initiate various Federal payments online (www.pay.gov) 24 hours a day, 7 days a week.

Pay.gov Registration

A registration may be completed online at www.pay.gov. It allows for convenient access and payment, but is not required.

Pay.gov Payment Methods

Pay.gov offers two primary payment methods: ACH Debit and credit/debit card transactions.

Pay.gov may be accessed via the Internet to make a federal payment. At the completion of the payment, a Tracking Number is provided as a receipt confirming that the payment instructions have been received.

Format

Pay.gov originates ACH debit entries using the Corporate Credit or Debit (CCD) format for businesses and the Internet-Initiated Entries (WEB) format for individuals.

ACH Debit Reversals

Pay.gov follows the NACHA Operating Rules for reversal entries.

Credit/Debit Card Reversals

Pay.gov follows the Credit Card Association Rules for reversals.

Pay.gov Assistance

If there is an issue regarding Pay.gov, the help desk can be contacted via phone or email at: Hours (EST): 6:00 AM – 7:00 PM, 800-624-1373 (Option #2), pay.gov.clev@clev.frb.org

C. Paper Check Conversions

Paper check conversion is the process of converting personal and business checks into electronic funds transfers at the point of sale (POS), in a back office environment, or in a lockbox environment. These ACH transactions can be Point of Purchase (POP), Back Office Conversion (BOC), and accounts receivable/lockbox (ARC). Business check transactions, which utilize the Auxiliary On-Us field in the check MICR line, are converted to an image of the check, consistent with Check21 formats, and presented to the paying bank either electronically or via a paper substitute check.

Customers are notified that their checks will be converted into an ACH debit

Processing agencies are responsible for notifying their customers that the conversion of the check payment to an EFT entry may occur. This notice may be by mail or physical postings at drop box or point-of-purchase locations. This notification, combined with the customer going forward with the transaction, constitute authorization for conversion of the check payment to an EFT entry.

What Financial institutions should know

- Checks presented for payment will either be converted to an Automated Clearing House (ACH) entry or converted to a check image and presented via Check21 formats within the check processing system.
- The originating ABA routing numbers identifying Treasury paper check conversion ACH transactions are 041736126 and 041015672.
- For fraud or legal questions, Treasury will provide an image of the check.

If an ACH debit can not be processed

- The use of cash management tools at the financial institution such as account debit blocks or positive pay verification may prohibit the account to be debited via ACH.
- For deposit accounts that use cash management entry filtering tools, the customer may request that their financial institution allow debits coming from a specific originating ID to be deducted from the account. It is recommended that companies allow electronic debits originated by Treasury with Treasury's ACH ID to be debited from the company account.
- Customers may contact the processing agency for alternative payment options.
- If the debit cannot be processed electronically, a paper copy of the check will be presented through the check processing system.

The Physical Check

Checks received at accounts receivable/lockbox locations are imaged. The original check is destroyed within 14 days of the settlement date, and the image is retained for seven years. Consumer checks presented at points-of-purchase are voided and returned to the customer.

Electronic Check Processing

Electronic Check Processing (ECP) is a Treasury application providing Federal Agencies with a single conversion process for payments made to the Government by paper checks mailed into a lockbox. The checks mailed into a lockbox are imaged by financial agents (commercial banks) within the FMS General Lockbox Network and transmitted to the ECP application. The ECP application supplies the check information and images to the collection application, which will either convert the check to an ACH debit or truncate it under Check 21 and present it via an image cash letter or as a substitute check. Federal Agencies can access transactions, query reports and view images securely on-line.

Paper Check Conversion Over-The-Counter

Paper Check Conversion Over-the-Counter (PCC OTC) is a Treasury application providing Federal Agencies with a single conversion process for payments made to the Government by paper checks received over the counter or through the mail at agencies offices. The checks are imaged by the Federal Agencies and transmitted to the PCC OTC application. The PCC OTC application supplies the check information and images to the collection application, which will either convert the check to an ACH debit or truncate it under Check 21 and present it via an image cash letter or as a substitute check. Federal Agencies can access transactions, query reports and view images securely on-line.

PCC OTC Assistance/Further Information

More detailed information may be found at: <u>www.fms.treas.gov/pccotc</u>, or <u>www.pccotc.gov/pccotc/index.htm</u>.

8 Contacts

Overview

This chapter includes addresses and/or phone numbers of ACH contacts. These contacts are provided to handle any problems or questions that you may have concerning ACH payments and collections.

In this Chapter...

A.	FMS Regional Financial Centers (RFCs)	8-2
В.	FMS ACH Liaison	8-2
C.	EFTPS Assistance	8-2
D.	Major Paying Agency Contact Information	8-3
E.	Defense Finance and Accounting Service (DFAS) Contacts	8-3
F.	Go Direct Contact Information	8-3

A. FMS Regional Financial Centers (RFCs)

For assistance with a payment issued by Treasury (see DFAS section for contact information for payments issued by the Department of Defense), please contact the Treasury's Austin, TX Regional Financial Center (RFC) Help Desk OR other servicing Treasury RFC. Their telephone numbers are:

Austin, TX RFC Help Desk(512) 342-7300
Kansas City, MO RFC
Philadelphia, PA RFC
San Francisco, CA RFC

B. FMS ACH Liaison

For general ACH questions, please contact:

C. EFTPS Assistance

If a taxpayer is initiating Federal tax payments using EFTPS—Through a Financial Institution (ACH Credit) see below for the appropriate customer service helplines.

Routing Number	.061036000
Account Number	.23401009
Taxpayer Enrollment/Helpline	.1 (800) 555-4477 (Businesses)
	1 (800) 316-6541 (Individuals)
Financial Institution Helpline	.1 (800) 605-9876

D. Major Paying Agency Contacts

Agency	Contact
Social Security Administration	. 1 (800) SSA-1213 or <u>www.socialsecurity.gov</u>
Office of Personnel Management	.1 (888) 767-6738 or <u>www.opm.gov/retire</u>
Railroad Retirement Board	.(312) 751-4704 or <u>www.rrb.gov</u>
Department of Veterans Affairs Veterans Compensation,	.1 (800) 827-1000 or <u>www.va.gov</u>
Pension & Education	,
	www.vba.va.gov/ro/muskogee
Veterans Life Insurance	
	www.insurance.va.gov
Bureau of the Public Debt	<u>www.publicdebt.treas.gov</u> 1 (800) 943-6864 or <u>www.treasurydirect.gov</u>
Internal Revenue Service	1 (800) 829-1040 or <u>www.irs.ustreas.gov</u>
Department of Labor Black Lung	. 1 (800) 638-7072 or www.dol.gov/esa/regs/compliance/owcp/bltable.htm See also Chapter 1, Appendix 2
Federal Employee	
Workers' Compensation	See Chapter 1, Appendix 2, and/or www.dol.gov/esa/contacts/owcp/fecacont.htm
Longshore and Harbor Workers'	
Compensation	. (202) 693-0925
	For address, see Chapter 1, Appendix 2, or www.dol.gov/esa/owcp/dlhwc/lstable.htm

E. Defense Finance and Accounting Service (DFAS) Contacts

For information about military retirement and annuitant payments, please contact 1-800-321-1080. For additional information about payments disbursed by the military, please visit <u>www.dfas.mil</u>.

F. Go Direct Contact Information

For information about Go Direct, please contact 1 (800) 333-1795 (English) or 1 (800) 333-1792 (Spanish) or visit <u>www.godirect.org</u>.

9 Glossary

ACH Rules

The Operating Rules and the Operating Guidelines published by the National Automated Clearing House Association (NACHA), a national association of regional member clearing house associations, ACH Operators and participating financial institutions located in the United States.

Actual or Constructive Knowledge

When used in reference to an RDFI's knowledge of the death or legal incapacity of a recipient or death of a beneficiary; actual or constructive knowledge means that the RDFI received information, by whatever means, of the death or incapacity and has had a reasonable opportunity to act on such information or that the RDFI would have learned of the death or incapacity if it had followed commercially reasonable business practices.

Agency

Any department, agency, or instrumentality of the United States Government, or a corporation owned or controlled by the Government of the United States. The term agency does not include a Federal Reserve Bank.

Annuitant

A retired Federal employee or his/her survivor who is receiving payments from the Office of Personnel Management; a retired railroad employee, his/her spouse, or his/her survivor who is receiving payments from the Railroad Retirement Board; a retired military service person, his/her spouse or his/her survivor who is receiving payments from a military service.

Annuity

A recurring payment made to a retired individual, his/her survivor or spouse.

Automated Clearing House (ACH)

A funds transfer system governed by the NACHA Operating Rules which provides for the interbank clearing of electronic entries for participating financial institutions.

Automated Standard Application for Payments (ASAP)

A recipient-initiated payment and information system, designed to provide a single point of contact for the request and delivery of Federal funds.

Authorizing Agency

The Federal agency that authorized the initiation of the payment.

Banking Day

With reference to a financial institution, any day on which such financial institution is open to the public during any part of such day for carrying on substantially all of its banking functions, and, with reference to an ACH Operator, any day on which the appropriate facility of such ACH Operator is being operated.

Beneficiary

A natural person who is entitled to receive all or part of a benefit payment. The beneficiary may or may not be the recipient.

Benefit Payment

A payment for a Federal entitlement program or for an annuity, including, but not limited to, payments for Social Security, Supplemental Security Income, Black Lung, Civil Service Retirement, Railroad Retirement annuity and Railroad Unemployment and Sickness benefits, Department of Veterans Affairs Compensation and Pension, and Worker's Compensation.

Business Day

A calendar day other than a Saturday, Sunday, or a Federal holiday.

Cash Concentration or Disbursement (CCD)

A corporate ACH format consisting of one detailed payment record and one addenda record. The Financial Management Service primarily uses this format to process vendor payments.

CA\$HLINK

A cash concentration and information system used to manage the collection of Federal government funds. It also provides agencies with financial information to verify bank deposits, ACH transfers, wire transfers, as well as information to reconcile their accounts.

Claim Number

A number which identifies the recipient's or beneficiary's records at the Federal agency that authorizes the payment; usually a Social Security Number or an equivalent identification number.

Claim Number Prefix

One or more alpha character(s) that precedes a claim number. These letters indicate the type of claim for which benefits are being paid.

Claim Number Suffix

A one or two alphanumeric character that follows the claim number. These characters indicate the type of claim for which benefits are being paid.

Corporate Trade Exchange (CTX)

A corporate ACH format consisting of one detailed payment record with up to 9,999 addenda records. The CTX format is used to transmit information in the ANSI X12 electronic data interchange (EDI) syntax.

Correspondent Bank

A bank that provides settlement with the Federal Reserve and/or processing services for another financial institution.

Customer Assistance Staff

A component of the Financial Management Service, Regional Financial Center that provides customer assistance to other government entities, the Federal Reserve Banks, financial institutions, and the public.

Death Notification Entry (DNE)

A notice to a Receiving Depository Financial Institution (RDFI) of the death of a Receiver. Only a Federal government agency may originate a DNE entry.

Direct Deposit

A Federal Government payment program for consumers who authorize the deposit of payments automatically into a checking or savings account via the ACH.

Direct Payment

An electronic transfer of funds authorized in advance by the remitter, permitting a Federal agency to collect payments automatically on a predetermined date. It is sometimes referred to as a preauthorized debit (PAD).

Discretionary Allotment

An amount permitted by the employing Federal agency to be deducted from a Federal government employee's net salary amount and paid to a recipient. The amount of discretionary allotments may not exceed the net pay due the employee for each pay period after all deductions required by law are subtracted.

Effective Entry Date

The date specified by the originator (authorizing agency) on which it intends a batch of entries to be settled. For credit entries, the effective entry date is one or two banking days following the processing date. For debit entries, the effective entry date is one banking day following the processing date.

Electronic Federal Tax Payment System (EFTPS)

A system through which taxpayers remit Federal tax payments electronically.

Enrollment (Automated) ENR

An ENR entry is a non-dollar entry sent through the ACH by any Receiving Depository Financial Institution (RDFI) to a Federal government agency participating in the ENR program for the purpose of transmitting Direct Deposit enrollment information. Sometimes referred to as Quick\$tart™.

Electronic Transfer Account (ETASM)

A low cost account designed by Treasury to provide individuals who receive Federal benefit, wage, salary, or retirement payments the ability to receive their payments electronically. Any individual who receives a Federal benefit, wage, salary, or retirement payment is eligible to open an ETA.

ETA Provider

Financial institutions that choose to offer ETAs. They must enter into a Financial Agency Agreement with the Treasury Department.

FastStart

An abbreviated SF 1199A form used to enroll and/or make changes to Direct Deposit information.

Federal Payment

Any payment made by an agency. The term includes, but is not limited to: (1) Federal wage, salary, and retirement payments; (2) vendor and expense reimbursement payments; (3) benefit payments; and (4) miscellaneous payments including, but not limited to, interagency payments; grants; loans; fees; principal, interest, and other payments related to United States marketable and nonmarketable securities, overpayment reimbursements; and payments under Federal insurance or guarantee programs for loans.

Federal Reserve Bank

Serves as the nation's central bank and the Federal government's fiscal agent. It processes electronic payments, including ACH, for the Federal government, handling Federal government deposits and checks, and supervising and regulating Federally chartered financial institutions.

Financial Agency Agreement

Agreement between Treasury and financial institutions who offer ETAs. Outlines the duties of the financial institution.

Financial Institution

A bank, savings bank, savings and loan association, credit union or similar institution.

Flagging

The automated marker on an account indicating that one or more account holders is deceased, and that all future Federal payments for that account should be returned.

Financial Organization Master File (FOMF)

A master list of financial institutions receiving Federal government Automated Clearing House (ACH) payments. It contains Routing Numbers (RTNs) and a single financial institution name and mailing address for each RTN.

45-Day Amount

The dollar amount of all the ACH payments received within 45 calendar days following the death or legal incapacity of a recipient or the death of a beneficiary.

Government Disbursing Office

A Federal government office which issues payments on behalf of an authorizing Federal agency.

Legal Incapacity

A legal declaration that an individual is unable to manage his/her affairs properly.

Limited Liability Amount

The sum of the account balance and the 45-day amount. The limited liability amount is the financial institution's liability for benefit payments if funds have been withdrawn from the account after the death and the financial institution meets all requirements for limiting its liability. This amount may not exceed the outstanding total.

Lockbox (paper)

A post office box established by a financial institution for the purpose of receiving paper-based payments to an agency.

Lockbox (electronic)

An account established by a financial institution for the purpose of receiving ACH payments to an agency.

NACHA - The Electronic Payments Association

The trade association which sets automated payment standards that govern the ACH system for financial institutions nationwide.

Notice of Reclamation

A Notice sent by electronic, paper, or other means by the Federal government to an RDFI which identifies the benefit payments that should have been returned by the RDFI because of the death or legal incapacity of a recipient or death of a beneficiary.

Originating Depository Financial Institution (ODFI)

The financial institution which delivers ACH entries directly or indirectly through a third party to its ACH operator.

Outstanding Total

The sum of all benefit payments received by an RDFI from an agency after the death or legal incapacity of a recipient or the death of a beneficiary, minus any amount returned to, or recovered by, the Federal government.

Prearranged Payment and Deposit (PPD)

The ACH format used by the Federal government for consumer payments.

Preauthorized Debit (PAD)

See Direct Payment.

Ouick\$tart™

See Enrollment (Automated) ENR.

Reclamation

A procedure to recover Federal government recurring benefit payments that were paid through ACH after the death or legal incapacity of a recipient or the death of a beneficiary.

Receiving Depository Financial Institution (RDFI)

For the purposes of the Green Book, the RDFI is the financial institution that receives the payment.

Recipient

A natural person, corporation, or other public or private entity that is authorized to receive a Federal payment from an agency.

Regional Financial Center (RFC)

The Financial Management Service regional centers that act as the Government Disbursing Office for Treasury disbursed payments.

Remittance Express (REX)

Remittance Express is a program designed to improve and streamline the process by which private sector remitters initiate payments (ACH credits) to the Federal government. REX allows a Federal agency to use the ACH network to receive payments from its remitters.

Representative Payee

A person or institution authorized by an authorizing Federal agency to accept payments for the benefit of one or more other persons, such as legally incapacitated adults or dependent children.

Tele-TRACE

A research method where a Government Disbursing Office representative will contact a financial institution, *by telephone*, to resolve a payee's claim that he/she did not receive a ACH payment.

Trace Number

A fifteen-digit number assigned to identify each ACH item by the issuing Government Disbursing Office. The first eight digits are the Disbursing Office's routing number and the last seven digits are the trace item number. It is also part of the original payment data forwarded to the financial institution and is included in each Entry Detail, Corporate Entry Detail, and Entry Detail Addenda Record.

Trace Request (FMS 150.1 or FMS 150.2)

A form sent by the Government Disbursing Office to a financial institution reporting a nonreceipt claim by a payee for an ACH payment.

TreasuryDirect

TreasuryDirect is a book-entry securities system in which investors' accounts of book-entry Treasury marketable securities are maintained. It is designed for investors who purchase Treasury securities and intend to hold them until maturity.

Treasury Financial Manual

The manual issued by the Financial Management Service containing procedures to be observed by all agencies, Federal Reserve Banks, and financial institutions with respect to payments, collections, central accounting, financial reporting, and other government-wide fiscal responsibilities of the Treasury.

Third Party Processor

A company that receives and processes ACH transaction data for a financial institution.

Vendor Payment

The electronic transfer of funds and payment-related information used by the Federal government for payments to businesses that provide goods and services to Federal agencies and other payment recipients, such as State/local governments and educational institutions.