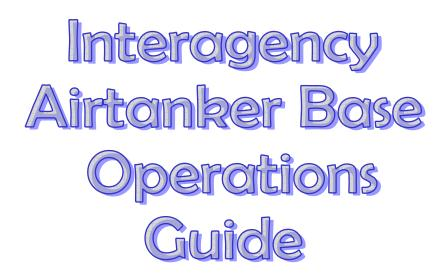


Sponsored by:

National Interagency Fire and Aviation Executive Board



#### **NFES 2271**

May 2007





#### National Interagency Aviation Council 3833 South Development Avenue Boise, Idaho 83705

June 20, 2007

To: Users of the Interagency Airtanker Base Operations Guide

From: National Interagency Aviation Council (NIAC)

Subject: Approval of the 2007 Interagency Airtanker Base Operations Guide

The 2007 Interagency Airtanker Base Operations Guide is approved for publication and use. Revisions were discussed and agreed upon within the Interagency Airtanker Base Operations Steering Committee.

Hteland

Dave Dash Chairman, NIAC

## **MASTER REVISION LOG**

REVISION NUMBER	DATE OF ISSUE	REVISIONS

## INTERAGENCY AIRTANKER BASE OPERATIONS GUIDE

This guide is updated and published biennially by the Interagency Airtanker Base Operations Guide Steering Committee. Suggestions and comments should be directed to the Steering Committee Chair.

The content was developed by the Interagency Airtanker Base Operations Steering Committee consisting of representatives from:

- US-Forest Service
- DOI Bureau of Land Management
- MN Department of Natural Resources
- ➤ CA CAL-FIRE
- AK Alaska Division of Forestry

#### **IABOG Steering Committee**

Don Cavin, Committee Chair	USFS / R6	dcavin@fs.fed.us	(541) 883-6853
Rance Irwin	USFS / R3		
Bob Madill	USFS / R3		
Dave Edwards	Minnesota DNR		
John Richardson	CAL-FIRE		
Dale Alter	Alaska Division of	Forestry	
Pat Basch	USFS / R5		
Glenn Spargur	USFS / R6		
Bob Barnes	BLM / Idaho		
Mark Bickham	BLM / WO		
Bob Kuhn, Advisor	USFS / R4		
Kathy Allred, Advisor	USFS / WO		

# **Table of Contents**

### **Table of Contents**

I.	INTRODUCTION				
			jectives		
	В.	Au	thority	1	
	C.	Re	visions	1	
	D.	Dis	stribution	2	
	Ε.	Ba	se Supplements	2	
		1.	Local Airtanker Base Operations Guide Supplement	2	
		2.	Pilot Orientation Briefing	2	
	F.		eragency Airtanker Base Directory		
			eragency Retardant Base Planning Guide		
II.			NKËR BÁSE PERSONNEL		
			neral		
	В.	Air	tanker Base Personnel: Duties and Responsibilities	5	
			Airtanker Base Manager (ATBM)		
			Airtanker Base Technician		
		3.	Fixed Wing Base Manager (FWBM)		
		4.	Ramp Manager (RAMP)		
		5.	Parking Tender (FWPT)		
		6.	Aircraft Base Radio Operator (ABRO)		
		7.	Aircraft Timekeeper (ATIM)		
		8.	Retardant Mixmaster (MXMS)		
		9.	Retardant Mixing Crew		
		10.	Retardant Loading Crew		
			Determining Casual Hire Pay Rates for Airtanker Base Positions		
	C.		alifications and Training		
	•.		Qualifications		
			Certification / Evaluation		
		3.			
		4.	NIMS IS-700 / NRP IS-800		
		5.	Training		
ш		MIN	IISTRATION		
			roduction		
			neral Procedures		
			ntract Administration		
	0.		Joint Responsibility		
		2.	Types of Contracts		
			Authority of Government Personnel		
		4.	•		
	D		neric Duties and Responsibilities		
	5.		Contracting Officer (CO) or Administrative Contracting Officer (ACO)		
		2.	Contracting Officer's Technical Representative (COTR)		
		3.			
		4.			
	Ε.		ministrative Payment Forms and Instructions		
		1.			
		2.			
		2.	31	••	
		3	Other U.S. Department of the Interior Agencies	32	
	F		ident Cost Reporting		
			nding Fees		
IV			FACILITIES, OPERATIONS, AND DISPATCH		
			cilities		
	Π.	га 1.	Minimum Equipment Needs		
		2.	Communications		
		z. 3.	Lighting		
		з. 4.	Electrical System		
		4. 5.			
		5. 6.	Safety Equipment		
		υ.			

			Flight Crew Accommodations	
			Reference Library	
	В.		erations	
		1.	General	
		2.	Environmental Concerns	
		3.	Retardant Operations	
		4.	Parking	46
		5.	Pre-flight Checks	46
		6.	Retardant Metering	46
		7.	Loading	47
		8.	Fueling	.47
		9.	Starting the Aircraft Engines	
		10.	Releasing the Aircraft	
			Miscellaneous	
	C.		patch Procedures	
			Pre-Dispatch Briefings and Orientation	
		2.	Dispatch/Reaction Times	
		3.	Standard Flight Resource Order Information	
		4.	Communications	
		5.	Sterile Cockpit Procedures	
		6.	Dispatch Rotation and Priority of Large Federally Contracted Airtankers.	
		7.	Airtanker Dispatch Limitations	
	D.	Sin	gle Engine Airtankers (SEAT's)	
٧.			Ÿ	
	Α.	Saf	ety Briefings	58
	В.	Air	tanker Base Evaluations	58
		1.	Use of the Evaluation	58
		2.	Evaluation Team	59
	C.	Ae	rial Hazard Maps	59
	D.	Air	space Coordination	59
	Ε.	Cra	sh-Rescue Planning and Equipment	60
		1.	Aircraft Incident/Accident (Emergency Response) Action Plans	60
		2.	Crash-Rescue Equipment	60
			Local Crash-Rescue Organization	
			zard, Incident, and Accident Reporting	
			ficiency Flights	
	Н.	Lar	nding With Full or Partial Load	63
	Ι.	Bas	se Safety Requirements	63
	J.	Per	sonal Protective Equipment	64
		1.	Ramp Personnel	64
		2.	Parking Tender	
		3.	Audio Levels	
	Κ.		el Spills	
		1.	Prevention	
		2.	Mitigation and Procedures in the Event of a Spill	67
			Fuel Spillage on Personnel	
VI.			y	
	Α.	Sec	curity Planning:	.72
	В.		cal Unit and Regional LEO Input	
			Work with Unit LEO and Regional LEO to develop the following:	
			Washington Office Coordination:	
			VELOP AND MAINTAIN A CONTACT LIST:	
Ар	Appendix A: Discussion of Hand Signals for Airtanker Base Ramp Operations			
			cussion of Hand Signals for Airtanker Base Ramp Operations	
Ар			B: Administration Forms and Reports	
			oduction	
_			plicability	
Ap			C: Emergency Response and SAFECOM Reporting1	
	Α.	Inti	oduction1	10

B. Emergency Response Preparedness Plan	
1. Local Unit Responsibility	110
2. Airtanker Base Manager Responsibility	
C. Emergency Response Procedures	
1. Local Unit responsibility	
D. Incident, Hazard and Accident Reporting	
1. Definitions	
2. Procedure for Utilizing Agency Forms	114
Appendix D: Minimum Equipment Required or Recommended at an Airtanker Base	
Appendix E: Retardant Hot-Loading Procedures	
A. Objectives	
B. Definition	
C. Purpose	
D. Applicability	
E. Responsibility	
F. Procedures	
1. Initial Shut-Down	
2. Procedures Common to Airtanker Hot Loading	
2. Parking Tender Action	
3. Loading of Retardant	
4. Releasing the Aircraft	
5. Emergency Procedures	
6. Safety Awareness	
7. Safety Equipment	
8. Aircraft Description and Specifications	
Appendix F: Airtanker Base Fire Readiness Review	
Appendix G: Airtanker Identification	
A. Douglas DC-7	
B. Douglas DC-6	
C. Douglas DC-4	
D. Lockheed C-130 "Hercules"	
E. Lockheed P2V "Neptune"	
F. Lockheed P3A "ORION"	
G. Grumman S-2 "TRACKER"	
H. Marsh S-2F3AT "Turbine Tracker"	
Appendix H: Recommended Outline for a Local Supplement to the IABOG	
Appendix I: OSHA and Hazardous Material Compliance Information	
Appendix J: Daily Aviation, Tactical and Safety Briefings	
B. Formats:	
Appendix K: Portable Bases	
A. General Appendix L: Pilot Briefing and Orientation	

# **Table of Exhibits**

### Table of Exhibits

Exhibit II- 1 Airtanker Base Organization	4
Exhibit III- 1 U.S. Department of Agriculture-Forest Service Contract Administration	
Exhibit III- 2 U.S. Department of the Interior Contract Administration	34
Exhibit IV- 1 Aerial Supervision Limitations	53
Exhibit V- 1 Audio Levels	65
Exhibit B- 1: Example of Form ATB-1	
Exhibit B- 2: Example of Form ATB-2	
Exhibit B- 3: Example of a Resource Order-Aircraft Form ICS-259-1	90
Exhibit B- 4: Example for Form ATB-3	92
Exhibit B- 5: Example for Form ATB-3a	93
Exhibit B- 6: Example of Form ATB-4: Individual Airtanker Flight Record	94
Exhibit B- 7: Example of Form ATB-4a	95
Exhibit B- 8: Example of Form ATB-5	
Exhibit B- 9: Example Form ATB-6	97
Exhibit B- 10: Example of Form ATB-7	
Exhibit B- 11: Example Form ATB-8	99
Exhibit B- 12: Example of Form ATB-9	
Exhibit B- 13: Example of FS 6300-49	
Exhibit B- 14: Aircraft Contract Daily Diary	103
Exhibit B- 15: SAFECOM	104
Exhibit B- 16: Aircraft Mishap (OAS-77/FS 5700-28)x	107
Exhibit F- 1	134
Exhibit J- 1	178
Exhibit J- 2	180
Exhibit J- 3	181
Exhibit J- 4	183

# I. Introduction

### I. INTRODUCTION

#### A. Objectives

Define and standardize national interagency operating procedures at all Airtanker Bases to ensure safe and efficient operations.

Support fire policy through interagency coordination.

Facilitate the exchange of personnel from all wildland fire suppression agencies during periods of high fire activity through standardization.

Provide a common, interagency approach in the State, Federal, and Tribal Government's contract related responsibilities.

Provide common forms, checklists, orientations outlines, and special instructions for both contractor employees (retardant supplier personnel, pilots, mechanics) and government employees at Airtanker Bases.

Provide a framework, which allows each Airtanker Base to provide a local base supplement with site specific guidance.

#### B. Authority

The Interagency Airtanker Base Operations Guide is published through the authority of the National Aviation and Fire Executive Board with the oversight of the National Interagency Aviation Council. Agencies may incorporate the Interagency Airtanker Base Operations Guide into their manual directives system by reference.

#### C. <u>Revisions</u>

Revisions are the responsibility of the National Aviation Operations Officer (FS/BLM) and the Interagency Airtanker Base Operations Guide Steering Committee by charter. The Steering Committee shall be responsible for maintaining the content of the Airtanker Base Operations Guide in accordance with current and accepted standards of interagency procedures.

The committee shall solicit changes from field managers, review, and revise the guide; facilitate the publications and implementation to the guide; and maintain communication with appropriate Federal and State agency program managers for concurrence with proposed changes.

At the biennial National Airtanker Base Workshop, Airtanker Base Managers will meet and recommend updates for this guide. These recommendations will be circulated for comment among state, area, regional, and geographic representatives and submitted to the Airtanker Base Operations Guide Steering committee for review and approval.

#### D. Distribution

The Interagency Airtanker Base Operations Guide cache order number is:

#### NFES # 2271

Revisions are ordered through the Great Basin Cache at the National Interagency Fire Center (NIFC).

#### National Interagency Fire Center

Attention: Great Basin Cache Supply Office 3833 S. Development Avenue

Boise, ID 83705

http://www.fs.fed.us/fire/aviation/av\_library/

#### E. Base Supplements

#### 1. Local Airtanker Base Operations Guide Supplement

- a) Each Airtanker Base *shall develop and annually update* an Airtanker Base Operations Guide Supplement. The Supplement *should not repeat* policy and procedures contained in this guide, agency manuals or handbooks; but should provide local operational procedures and information.
- b) To achieve the objectives of standardization and interagency support of non-local personnel during periods of high activity, the local Airtanker Base Operations Guide Supplement and this guide shall be incorporated into each airtanker base organization and operation. Appendix H provides an outline of a local area supplement.

#### 2. Pilot Orientation Briefing

The Base Supplement shall be included as part of the Pilot Briefing and Orientation Guide for aircrews.

#### F. Interagency Airtanker Base Directory

The Interagency Airtanker Base Directory, NFES # 2537 is updated and published annually by:

US Forest Service, National Aviation Office

3833 S. Development Avenue

Boise, ID 83705

#### G. Interagency Retardant Base Planning Guide

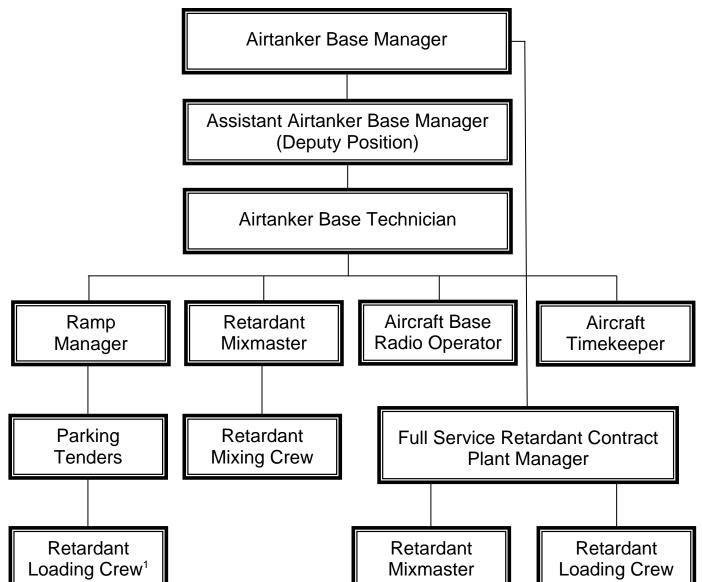
This guide is updated and published by the US Forest Service, NFES # 1259.

# II. Airtanker Base Personnel

### **II. AIRTANKER BASE PERSONNEL**

#### A. <u>General</u>

Personnel working at an Airtanker Base shall receive training in base operations and specific training for the position(s) to which they are assigned. Exhibit II-1 depicts the various positions within the Airtanker Base Organization. During periods of high fire activity this organization should be expanded as required to meet the expected activity level.



**Exhibit II-1 Airtanker Base Organization** 

<sup>&</sup>lt;sup>1</sup> May be one and the same as Mixing Crew, **but** supervision changes. The Mixmaster supervises the Mixing Crew during mixing operations. Once the Crew commences loading operations, supervision is by the Parking Tender.

- Personnel may be assigned to more than one position in the base organization dependant on the level of activity. This does **not** relieve the managing agency from ensuring that the individual is both trained and qualified to fill the position(s) to which he/she is assigned. Airtanker Base Managers must anticipate the need for and request additional personnel during periods of high activity and/or complexity. When an airtanker is present at the base a minimum of two qualified personnel are required.
- 2. The Assistant Airtanker Base Manager position is to assist the Airtanker Base Manager and to serve as their Acting when the Base Manager is away from the base. Under the deputy concept, the assistant must serve with full authority as the Acting Base Manager and be fully qualified and accepted by the agency in the capacity in which they serve. This also applies to reload and temporary bases when active.

#### B. Airtanker Base Personnel: Duties and Responsibilities

#### 1. Airtanker Base Manager (ATBM)

#### a) Introduction

The Airtanker Base Manager is a technical specialist functioning under coordination and support. The ATBM may report to an Air Support Group Supervisor, Air Center Manager, Fire Management Officer or other appropriate Aviation Manager.

#### b) Major Duties

- 1. Obtains mobilization information, reports to and obtains briefing from appropriate supervisor.
- 2. Conducts initial and daily or more frequent briefings with pilots, contract personnel and agency employees assigned to the base.
- 3. Develops and/or implements local airtanker base operations plans providing for and enforcing accountability, safety and security measures for personnel and resources.
- 4. Maintains and updates reference library. Consults agency policies and guidance such as the Interagency Airtanker Base Operations Guide in decision making and planning.
- 5. Ensures adequate staffing of all positions at the base by trained and qualified individuals. Supervises and assigns specific duties to assigned base personnel.

- 6. Ensures that all personnel have been trained in their positions and in specific operations that are conducted at the base including procedures such as retardant hot loading, single engine airtankers operations etc.
- 7. Documents all training in the OSHA format (received/given/signed for) for base personnel and identifies training to correct deficiencies.
- 8. Orders, secures, and maintains all necessary ground facilities, communications, supplies and services required at the base. Ensures pilot and aircraft needs are met.
- 9. Serves as liaison to the agency with airport management, federal, state and local officials, the military, aircraft vendors, and fixed based operators (FBO).
- 10. Obtains accurate information and maintains records on all aircraft and aircrews assigned to the base. Verifies agency pilot and aircraft mission approvals.
- 11. Secures a priority list of air missions and flight schedules. Coordinates with dispatch to receive overhead, crews and supplies and verify arrangements for transportation to destination.
- 12. Ensures all personnel are adequately supported and arranges for transportation and accommodations of transient flight crews.
- 13. Coordinates all tactical aircraft missions with local dispatch, the Air Tactical Group Supervisor, Airtanker Coordinator, and/or the Air Support Group Supervisor. Obtains daily or more frequent briefings from one or all of these positions regarding mission priorities, operational and tactical briefings, quality of retardant, and performance issues.
- 14. Coordinates with Incident management team aviation operations staff during large incidents to facilitate duty start-up time, costs, and safety issues.
- 15. Keeps informed on predicted weather, fire behavior, and incident action plans to ensure an adequate supply of mixed and concentrate, or bulk retardant is available.
- 16. Plans and regulates movement of assigned aircraft, motor vehicles and personnel on the airbase.
- 17. Ensures that fire, medical, emergency and security procedures and equipment are provided.
- 18. Is thoroughly familiar with and enforces compliance with all agency, local, and state health safety requirements of the operation. Responsible for the maintenance and update of the Base Safety, Emergency, Security, Crash-Rescue, and Incident/Accident Actions Plans. Requests and receives updated aerial hazard maps from the area Forest District, Unit,

or Land Managers. Submits agency Incident/Accident Reports and SAFECOMs in a timely manner.

- 19. In conjunction with the agency representative, establishes and maintains base and retardant plant safety plans, and serves as the "Plant Manager" who is responsible for compliance with OSHA regulations and the Federal and EPA regulations, as they pertain to the base. Oversees the Mixmaster responsibility of training and implementation of OSHA plans such as lock out tag out, confined space, hazardous energy, hazard communication, PPE, and the documentation of training in the OSHA format.
- 20. Maintains time and use records on aircraft, equipment, retardant, and personnel assigned to the base. Provides aircraft use and cost information to the using unit, Incident Command Teams, and dispatch organization.
- 21. Understands and administers aircraft, retardant and other base operation contracts in order to assist the Contracting Officer's Representative, or to serve as the Contracting Officer's Representative (when qualified).
- 22. Ensures that IABOG, Occupational Safety and Health Administrations, Environmental Protection Agency (EPA) Reports, and agency forms and reports are completed according to agency requirements.
- 23. Supervises the demobilization of unit personnel, equipment and supplies.

#### 2. Airtanker Base Technician

#### a) Introduction

Generally on a day to day basis the positions listed at an airtanker base are not individually filled unless it's warranted by the amount of activity. The Airtanker base Manager and Assistant Airtanker Base Manager maintain proficiency in and perform the duties of multiple positions when activity is light.

An Airtanker Base Technician position is filled locally to provide an entry level position into the airtanker base organization and to assist in daily activities. The Airtanker Base Technician acquires the skills, experience and qualifications to perform the all the functions under the Base Manager.

There is no Incident Command System position code mnemonic for this position. The Airtanker Base Technician is essentially an Assistant Airtanker Base Manager Trainee. The Airbase Technician reports to the ATBM.

#### b) Major Duties

The duties and responsibilities of the Airtanker Base Technician may include all those listed in the positions under the Base Manager as directed or as qualified. Additional duties generally include:

- 1. Planning and conducting maintenance activities and projects at the base.
- 2. Operating tools as necessary in the upkeep of buildings, grounds and equipment systems
- 3. Assuring equipment is in proper condition and ready for use.
- 4. Informing the Base Manager of needed supplies, repairs or service.
- 5. Providing input in the development of base operational and safety planning.
- 6. Providing informational briefings and tours.
- 7. Taking appropriate actions to always assure safe operations at the base.

#### 3. Fixed Wing Base Manager (FWBM)

#### a) Introduction

The Fixed Wing Base Manager is a technical specialist functioning under Air Operations. At an airtanker base the FWBM reports to the ATBM.

#### b) Major Duties

- 1. Orders and secures all necessary ground facilities, supplies and services required at the operating base. Requests communications and operations support through the air support group supervisor.
- 2. Ensures adequate staffing, supervises and assigns specific duties to assigned base personnel including Ramp Manager, Parking Tenders, Drivers, and other base help.
- 3. Develops and implements accountability, safety and security measures for personnel and resources and is thoroughly familiar with and enforces all safety requirements for their work area.
- 4. Is responsible for compliance with agency and state safety and health requirements for the work area.
- 5. Serves as a liaison to airport management, federal, state, and local officials and fixed base operators.

- 6. Conducts briefings with base personnel and contractors.
- 7. Secures a priority list of air missions and schedule of flights.
- 8. Obtains information on each aircraft assigned to the base including Type, Owner, pilot, ETA and limitations.
- 9. Coordinates all flights with the Air Tactical Group Supervisor and Dispatch.
- 10. Maintains records on aircraft equipment and personnel assigned to the base
- 11. Receives overhead, crews, and supplies and verifies arrangements for transportations to assigned destination.
- 12. Regulates movement of assigned aircraft, motor vehicles, and personnel on the airfield.
- 13. Supervises the demobilization of Unit personnel equipment and supplies.

#### 4. Ramp Manager (RAMP)

#### a) Introduction

The RAMP is a technical specialist functioning under Air Operations. At an airtanker base the RAMP may report to the ATBM or FWBM.

#### b) Major Duties

- 1. Reports to the Fixed Wing or Airtanker Base Manager, who provides daily or more frequent briefings.
- 2. Supervises the Parking Tender(s).
- 3. Briefs pilots and fuel contractors on parking areas, movement on the ramp, etc.
- 4. Coordinates all movement on the ramp of airtankers, Air Attack, lead planes, other aircraft, vehicles, and personnel. Maintains the safety of ramp operations. If the base is approved for hot-loading of airtankers, ensures that all personnel have been trained in those procedures.
- 5. Coordinates eye/skin protection and PPE use. Participates in hearing conservation program.
- 6. Establishes emergency ramp procedures, trains personnel in these procedures and ensures that all personnel working on or around the ramp are trained and knowledgeable in these procedures. Ensures that

safety hazards are reported and corrective action taken. Reports all hazards and incidents/accidents immediately to supervisor.

- 7. Establishes fueling areas, loading pits, repair areas, overnight parking areas, day(s) off parking areas, and general parking areas. Ensures map detailing these areas is posted prominently.
- 8. Responsible for the cleanliness of the ramp. Reports all fuel and retardant spills and ensures that they are promptly cleaned according to established environmental and/or hazardous materials procedures. Monitors and ensures the safety of all fueling operations by requiring fuelers to adhere to established regulations and procedures.

#### 5. Parking Tender (FWPT)

#### a) Introduction:

The Fixed Wing Parking Tender is a technical specialist functioning under Air Operations. At an airtanker base the FWPT reports to the RAMP.

#### b) Major Duties:

- 1. Reports to the Ramp Manager, who provides daily or more frequent briefings.
- 2. Directs all movement within assigned area of all aircraft, vehicles, and personnel.
- 3. Verifies airtanker-loading restrictions for each aircraft in consultation with the captain.
- 4. Supervises the retardant loading crew in loading retardant into airtankers. If the base is approved for retardant hot-loading, is trained in hot-loading and ensures mixing crew follows appropriate procedures.
- 5. Knows and is proficient in the use of both hand signals (see Appendix A) and radio communications procedures in order to direct airtankers to their loading and parking areas safely. Maintains constant visual or audio communication with pilot(s). Has final responsibility for clearing the aircraft for taxi.
- 6. Observes and ensures the safety of both retardant loading and fueling operations. Keeps pit(s) clear of all non-essential personnel and vehicles. Directs retardant loading crew in maintaining the cleanliness of the ramp. Ensures that personnel stay clear of propellers and that propellers are not damaged by foreign objects (FOD) on the ramp. Ensures proper PPE use by ramp personnel and flight crews.

- Knows and ensures compliance with base emergency safety procedures and the use of required PPE, chock blocks, fire extinguishers, etc. Reports all hazards and incidents/accidents to the Ramp Manager; ensures that corrective action is taken.
- 8. Relays pilot needs (retardant, fuel, meals, rest, etc.) to appropriate personnel.

#### 6. Aircraft Base Radio Operator (ABRO)

#### a) Introduction:

The Aircraft Base Radio Operator is an Air Operations position. At an airtanker base the ABRO may report to the ATBM or FWBM.

#### b) Major Duties:

- 1. Reports to the ATBM or FWBM, who provides daily or more frequent briefings.
- Establishes communications needs at the base and ensures communications equipment is maintained and in working order. Verifies radio frequencies on a daily basis.
- 3. Answers the telephone and radio; receives and relays orders for dispatch of tactical aircraft. Relays messages, and logs calls.
- 4. Maintains communications with aircraft assigned to the base until takeoff and after landing. Notifies the Airtanker Base Manager immediately of any overdue or missing aircraft.
- 5. Notifies the Ramp Manager of incoming aircraft and relays pertinent information.
- 6. Maintains a log of all aircraft takeoffs and landings, estimated times of arrival (ETAs) and estimated times of departure (ETDs).
- 7. Establishes and enforces proper radio use procedures.
- 8. Trained in emergency procedures and incident/accident action plan; reports all hazards and incidents/accidents immediately to supervisor.

#### 7. Aircraft Timekeeper (ATIM)

#### a) Introduction

The Aircraft Timekeeper is a technical specialist position. At an airtanker base the ATIM may report to the ATBM or FWBM.

#### b) Major Duties:

- 1. Reports to the ATBM or FWBM, who provides daily or more frequent briefings.
- 2. Obtains information for aircraft assigned to the base. Distributes information (flight/load limits, etc.) to Airtanker Base personnel.
- 3. Records on/off times for tactical aircraft.
- 4. Ensures landing fees are properly documented.
- 5. Ensures retardant use is properly documented.
- 6. Records all timekeeping information for each Airtanker.
- 7. May enter Airtanker Base Log information to agency flight use reports for aircraft; relays information from Base Log to airtanker administrative bases. Responsible for documenting aircraft and retardant use to the proper incident(s) using appropriate agency coding.
- 8. Maintains and summarizes tactical aircraft use and cost information and relates this information daily to the incidents air operations staff.
- 9. Completes required agency reports and Aircraft Contract Daily Diary information after each operational period for airtanker and submits to the COR.

#### 8. Retardant Mixmaster (MXMS)

#### a) Introduction

The Retardant Mixmaster is a technical specialist functioning under coordination and support. The MXMS reports to the ATBM.

#### b) Major Duties:

1. Reports to the Airtanker Base Manager, who provides daily or more frequent briefings.

- 2. Supervises the mixing Crew during mixing operations. (See important note under Mixing Crew duties and responsibilities).
- 3. Ensures chemical fire retardants and suppressants are provided to airtanker(s) at the rate specified and for the expected duration.
- 4. Checks all accessory equipment such as valves, hoses, pumps, and tanks for operation and ensures agency and OSHA safety measures are in place (pump shaft guards, fan belt shields, splash guards, wiring integrity, sealed switch boxes, safety signs and placards, etc).
- 5. Takes immediate steps to obtain personnel and equipment to perform operations safely and efficiently.
- 6. Plans the specific layout of the plant to conduct operations; is responsible for the cleanliness of the plant area.
- 7. Maintains quality control program for the retardant.
- 8. Logs and reports pounds and gallons of retardant loaded to the Aircraft Timekeeper. Maintains retardant and equipment records.
- 9. Ensures the safety and welfare of personnel working around the plant.
- 10.Reports all hazards and incidents/accidents immediately to the Airtanker Base Manager who documents the event.
- 11. Maintains records of all equipment, replacement parts, catalogs, technical manuals, and Material Safety Data Sheets (MSDS).
- 12. Ensures OSHA regulations for plant safety are in place, properly documented, and monitored under the direction of the Airtanker Base Manager.
- 13. Ensures compliance with State and Federal EPA regulations for storage and handling of fire retardants, waste, and washwater under the direction of the Airtanker Base Manager.

#### 9. Retardant Mixing Crew

#### a) Introduction:

The retardant mixing crewmembers have no recognized mnemonic within the Incident Command System. They are technical specialists assigned to the airtanker base. The mixing crew reports to the MXMS.



**Note:** The Mixing Crew may be one and the same as the Retardant Loading Crew. The Mixmaster supervises the Mixing Crew during mixing operations. Once the loading operation commences, it is supervised by the Parking Tender.

#### b) Major Duties:

- 1. Reports to the Mixmaster during mixing operations, who provides daily or more frequent briefings.
- 2. Mixes retardant.
- 3. Maintains all retardant equipment.
- 4. Obtain samples of retardant for quality control.
- 5. Trained and knowledgeable in emergency crash-rescue and base safety procedures; reports all hazards and incidents/accidents immediately to supervisor.
- 6. Complies with OSHA plans and good housekeeping methodology.

#### **10. Retardant Loading Crew**

#### a) Introduction:

The retardant loading crew has no recognized mnemonic within the Incident Command System. They are technical specialists assigned to the airtanker base. The loading crew reports to the MXMS.



**Note:** The Mixing Crew may be one and the same as the Retardant Loading Crew. The Mixmaster supervises the Mixing Crew during mixing operations. Once the loading operation commences, supervision is by the Parking Tender

#### b) Major Duties:

- 1. Reports to the Mixmaster, who provides daily or more frequent briefings.
- Loads retardant into airtanker(s); reports pounds of retardant loaded from mass flow meter hose read-out to the Mixmaster after each load. If the base is approved for retardant hot-loading, must be trained in hotloading procedures.

- Verifies that the pounds of retardant loaded into the airtanker does not exceed the placarded maximum load weight on side of aircraft, current agency policy or downloaded weight as designated by the pilot in command.
- 4. Keeps ramp clean from all spilled retardant.
- 5. Knows the load limitation of the airtanker and ensures it is not exceeded.
- 6. Trained in emergency crash-rescue airport notification plans and base safety procedures. Reports all hazards and incidents/accidents immediately to supervisor.

#### 11. Determining Casual Hire Pay Rates for Airtanker Base Positions

For some positions, the duty and responsibility outlines listed above have been used by the National Wildfire Coordinating Group Incident Business Practices Working Team to establish national rates of pay for casual hires. In other cases the above outlines may be used to assist in determining rates of pay for casual hire "exception" positions.

#### C. Qualifications and Training

Airtanker base positions function to support wildland fire incidents. Whether the position is assigned locally or mobilized beyond the unit airtanker base personnel must always be certified in their position through their agencies incident qualifications review and certification process.

Airtanker base personnel must always meet the fire and aviation qualifications and training standards required by their respective agencies. Where no agency standard exists the Interagency Airtanker Base Operations Guide provides standards for airtanker base positions.

#### 1. Qualifications

There are three primary sources for policy regarding the qualification and certification standards for airtanker base positions.

#### a) Wildland Fire Qualifications System Guide PMS 310-1

All member agencies of the National Wildfire Coordinating Group adhere to the qualification standards outlined in the Wildland Fire Qualifications System Guide PMS-310-1. However, with the exception of Aircraft Base Radio Operator (ABRO), all airtanker base positions are technical specialists. NWCG maintains

no minimum qualifications for technical specialist positions. Agencies must establish standards for these positions.

#### b) Fire and Aviation Management Qualifications Handbook FSH 5109.17

The Forest Service does provide standards for technical specialist positions through the Fire and Aviation Management Qualifications Handbook FSH 5109.17. Forest Service personnel must meet the training and experience standards required in the handbook for the airtanker base positions covered.

#### c) Interagency Airtanker Base Operations Guide

Where no agency standards exist for an airtanker base position, the Interagency Airtanker Base Operations Guide, (IABOG), establishes the qualifications, training, certification and currency requirements for airtanker base positions for member agencies of the National Fire and Aviation Executive Board (NFAEB).

#### 2. Certification / Evaluation

The completion of a position task book is the primary criterion for qualification in a position for National Wildfire Coordinating Group participants. For positions which do not have a task book, qualification is based on evaluation. With the exception of (ABRO), there are no task books provided by or required by NWCG for airtanker base positions.

Some agencies provide and require task books for some airtanker base positions. Where they exist, follow your agencies policy on their use.

Where position task books do not exist, the Interagency Airtanker Base Operations Guide (IABOG), outlines the duties and responsibilities of airtanker base positions as well as the administrative, operational and safety requirements for successful performance in those positions. Evaluations of airtanker base personnel must be conducted based on the criteria within the IABOG.

#### 3. Position Requirements

The following are the interagency requirements for each airtanker base technical specialist position.

#### a) Airtanker Base Manager (ATBM)

#### **Required Training:**

#### Interagency Aviation Training Courses

A-103 FAA NOTAM System A-108 Preflight Checklist Briefing A-110 Aviation Transport of Hazardous Materials A-111 Flight Payment Document A-112 Mission Planning and Flight Request Process
A-114 Introduction to Human Factors
A-115 Automated Flight Following
A-200 Annual Mishap Review
A-201 Overview of Safety and Accident Prevention Programs
A-202 Interagency Aviation organizations
A-203 Basic Airspace
A-204 Aircraft Capabilities and Limitations
A-205 Risk Awareness
A-208 Aircraft and Pilot Approval

#### National Wildland Fire Coordinating Group Courses

I-200 Basic Incident Command System S-260 Interagency Incident Business Management

#### Other Training Which Supports Development of Knowledge and Skills:

Geographic Area Airtanker Base Manager Training Geographic Area Fixed Wing Base Manager Training Geographic Area Mixmaster Training Contracting Officer Representative training

#### **Required Experience:**

Desirable skills include familiarity with the National Airtanker Contract And Familiarity with the National Long Term Fire Retardant Contract And Satisfactory performance as a Ramp Manager (RAMP) And Successful performance as an Airtanker Base Manager (ATBM)

#### Physical Fitness:

None Required

#### **Other Position Assignments That Will Maintain Currency:**

Fixed Wing Base Manager (FWBM)



**Note:** Where no task book exists, use the criteria for this position in this guide for performance evaluation.

#### b) Fixed Wing Base Manager (FWBM)

**Required Training:** 

Interagency Aviation Training Courses A-103 FAA NOTAM System A-108 Preflight Checklist Briefing
A-110 Aviation Transport of Hazardous Materials
A-111 Flight Payment Document
A-112 Mission Planning and Flight Request Process
A-114 Introduction to Human Factors
A-115 Automated Flight Following
A-200 Annual Mishap Review
A-201 Overview of Safety and Accident Prevention Programs
A-202 Interagency Aviation organizations
A-203 Basic Airspace
A-204 Aircraft Capabilities and Limitations
A-205 Risk Awareness
A-208 Aircraft and Pilot Approval

#### National Wildland Fire Coordinating Group Courses

I-200 Basic Incident Command System S-260 Interagency Incident Business Management Other Training Which Supports Development of Knowledge and Skills:

Geographic Area Fixed Wing Base Manager Training Geographic Area Intermediate Air Operations

#### **Required Experience:**

Satisfactory performance as a Ramp Manager (RAMP) And Successful position performance as a Fixed Wing Base Manager (FWBM)

#### Physical Fitness:

None Required

#### **Other Position Assignments That Will Maintain Currency:**

Airtanker Base Manager (ATBM)



**Note:** Where no task book exists, use the criteria for this position in this guide for performance evaluation.

#### c) Ramp Manager (RAMP)

#### **Required Training:**

#### Interagency Aviation Training Courses

A-105 Aviation Life Support Equipment

- A-106 Aviation Mishap Reporting
- A-107 Aviation Policy and Regulations I

#### National Wildland Fire Coordinating Group Courses

S-270 Basic Air Operations

#### Other Training Which Supports Development of Knowledge and Skills:

A-110 Aviation Transport of Hazardous Materials A-204 Aircraft Capabilities and Limitations

#### Required Experience:

Satisfactory performance as a Fixed Wing Parking Tender (FWPT) And Successful position performance as a Ramp Manager (RAMP)

#### Physical Fitness:

None Required

#### Other Position Assignments That Will Maintain Currency:

Fixed Wing Base Manager (FWBM)



**Note:** Where no task book exists, use the criteria for this position in this guide for performance evaluation.

#### d) Fixed Wing Parking Tender (FWPT)

#### **Required Training:**

#### **Interagency Aviation Training Courses**

A-101 Aviation Safety A-104 Overview of Aircraft Capabilities and Limitations A-109 Aircraft Radio Use

National Wildland Fire Coordination Group Courses I-100 Introduction to the Incident Command System

#### Other Training Which Supports Development of Knowledge and Skills:

Local Ramp Orientation

#### Required Experience:

Successful position performance as a Fixed Wing Parking Tender (FWPT)

#### Physical Fitness:

None Required

Other Position Assignments That Will Maintain Currency: Ramp Manager (RAMP)



**Note:** Where no task book exists, use the criteria for this position in this guide for performance evaluation.

e) Aircraft Timekeeper (ATIM)

#### **Required Training:**

#### **Interagency Aviation Training Courses**

A-107 Aviation Policy and Regulations I A-111 Flight Payment Document

National Wildland Fire Coordination Group Courses I-100 Introduction to the Incident Command System

Other Training Which Supports Development of Knowledge and Skills: A-104 Overview of Aircraft Capabilities and Limitation

<u>Required Experience:</u> Successful position performance as an Aircraft Timekeeper

Physical Fitness: None Required

#### Other Position Assignments That Will Maintain Currency:

Helicopter Crewmember (HECM)



**Note:** Where no task book exists, use the criteria for this position in this guide for performance evaluation.

f) Mixmaster (MXMS)

#### **Required Training:**

National Wildland Fire Coordination Group Courses I-100 Introduction to the Incident Command System S-270 Basic Air Operations RT-130 Annual Fireline safety Refresher

Interagency Aviation Training Courses A-101 Aviation Safety A-104 Overview of Aircraft Capabilities and Limitation

Other Training Which Supports Development of Knowledge and Skills: Geographic Area Mixmaster Training

#### Required Experience:

Desirable skills include familiarity with the National Long Term Fire Retardant Contract

And

Successful position performance as a Mixmaster (MXMS)

#### Physical Fitness:

None Required

#### Other Position Assignments That Will Maintain Currency:

Airtanker Base Manager (ATBM)



**Note:** Where no task book exists, use the criteria for this position in this guide for performance evaluation.

#### g) Retardant Mixing Crewmember

#### **Required Training:**

National Wildland Fire Coordination Group Courses I-100 Introduction to the Incident Command System

#### **Interagency Aviation Training Courses**

A-101 Aviation Safety A-104 Overview of Aircraft Capabilities and Limitation

#### Other Training Which Supports Development of Knowledge and Skills:

Geographic Area Mixmaster Training

#### **Required Experience:**

Desirable skills include familiarity with the National Long Term Fire Retardant Contract And Successful position performance as a Retardant Mixing Crewmember

#### Physical Fitness:

None Required

Other Position Assignments That Will Maintain Currency: Mixmaster (MXMS)



**Note:** Where no task book exists, use the criteria for this position in this guide for performance evaluation.

h) Retardant Loader

#### Required Training:

**National Wildland Fire Coordination Group Courses** 

I-100 Introduction to the Incident Command System

**Interagency Aviation Training Courses** A-101 Aviation Safety A-104 Overview of Aircraft Capabilities and Limitation

Other Training Which Supports Development of Knowledge and Skills: Geographic Area Mixmaster Training

#### **Required Experience:**

Desirable skills include familiarity with the National Long Term Fire Retardant Contract

And

Successful position performance as a Retardant Loader

#### **Physical Fitness:**

None Required

#### Other Position Assignments That Will Maintain Currency:

Mixmaster (MXMS)



**Note:** Where no task book exists, use the criteria for this position in this guide for performance evaluation.

#### i) Aircraft Base Radio Operator (ABRO)

Aircraft Base Radio Operator is not a technical specialist position. The certification requirements for this position are located in the Wildland Fire Qualifications System Guide PMS 310-1 and the Forest Service Fire and Aviation Qualification Handbook 5109.17. They are not repeated or supplemented in this guide.

#### j) Assistant Airtanker Base Manager

The Assistant Airtanker Base Manager serves as a deputy and must meet the same training requirements as Airtanker Base Manager.

#### k) Airtanker Base Technician

The Airbase Technician position is a developmental position on the unit. The Airtanker Base Technician is striving to obtain certification in all positions at an airtanker base.

#### 4. NIMS IS-700 / NRP IS-800

The courses; National Incident Management System (NIMS), An Introduction (IS-700) and/or National Response plan (NRP) An Introduction (IS-800), may be required by your agency for incident qualification certification. Consult you agency policy.

#### 5. Training

The required training courses listed for above for each position represent the courses that are currently available from an interagency fire and aviation curriculum that are the most relevant to aviation safety and operations pertaining to airtanker bases.

Specialized course training in airtanker, fixed wing and retardant positions is occasionally offered and available on a local or geographic area level.

At present, the primary source of airtanker base training is training conducted on the job and documented locally.

## **III.** Administration

#### **III. ADMINISTRATION**

#### A. Introduction

Certain administrative procedures are common to all airtanker bases. They include general documentation for directory information, cost reporting, tracking and safety as well as aircraft and retardant contract administration. Standardization helps to encourage common procedures to meet safety, efficiency, fiscal management and contract administration objectives.

#### B. General Procedures

Refer to <u>Appendix (B)</u> for an outline of the common documentation requirements for airtankers bases including the specific information on the purpose, applicability, completion responsibility and instructions and routing.

A standardized set of forms applicable to each reporting or documentation procedure is also provided in <u>Appendix (B)</u>.

\*The general administrative procedures for airtanker base documentation and reporting are outlined in the table in <u>Appendix B</u>, Summary or Airtanker Base Forms and Reports Chart.

#### C. <u>Contract Administration</u>

#### 1. Joint Responsibility

Administration of the contract is a joint responsibility of the requesting unit and the office with contracting authority with the ultimate responsibility vested in the Contracting Officer. Administrative functions are generally delegated to a local level.

One party to any Government aircraft contract will be the United States of America, the sovereign political entity on behalf of which the contract is entered into. Contracts for aircraft and services for State agencies most likely list the State as political entity.

All airtanker base personnel must understand that only the Administrative Contracting Officer or Contracting Officer may alter the terms and conditions of the contract. In addition, Government employees must understand that the contractor and company employees are bound only by the conditions as outlined in the contract.

Base personnel should be familiar with all applicable aviation contracts, as well as the National Retardant Contract. Copies of these contracts should be maintained in the base Reference Library (see Chapter 4, Base Facilities, Operations and Dispatch). Airtanker bases which utilize California Department of Forestry and Fire Protection

(CDF) aircraft, or any other State entity contracting aircraft services, should maintain a current copy of the contract.

The Airtanker Base Manager is responsible for reviewing the contract with the pilot of each Federal and State airtanker assigned to the base. The Manager must be familiar with the contract as there may be conditions or modification items unique to a particular contractor or aircraft, which differs from standard contract provisions.



**Note:** The Contractor is only bound by the contract and operates on behalf of the contracting agency regardless of incident jurisdiction or land ownership.

Refer to the current Interagency Airtanker Base Directory; NFES# 2537 for COR contact information.

Personnel administering contracts within their delegated authority should document all actions taken with respect to the contract. The Aircraft Contract Daily Diary (see Exhibit B-14) can be used to provide this information. In addition, the other forms whose use is outlined in, appendix B Forms and Reports will provide an Airtanker Base Manager with the means to maintain an accurate record of airtanker base operations.

Each federal agency has a Contract Administration Guide that explains the use of various forms employed in contract administration by each agency. These guides should be part of each Airtanker Base reference library and kept current. In addition, appropriate state contract guides should be included in the reference library.

#### 2. Types of Contracts

Exclusive Use and Call When Needed contracts are those awarded for a specific time period (e.g., 30-day, 90 days etc.), during which the government has exclusive use of the aircraft and retardant services. States may have similar exclusive-use type contracts or agreements, which are unique to that entity. Consult with the appropriate state contract specialist for assistance. In addition, during periods of high incident activity aircraft from provinces in Canada may be used within the United States. Contacts for these contracts may be found in the "National Interagency Mobilization Guide," NFES# 2092.

#### 3. Authority of Government Personnel

Before any person takes an action on behalf of the United States, they need to ascertain whether authority to act has been delegated to them in writing. Consult with state agency representatives for their policy on contract administration.

#### 4. Disputes with Vendors

Disputes that cannot be readily resolved at the local level by the Project Inspector and/or COR will be referred to the Administrative Contracting Officer or Contracting Officer. Documentation of the resolution of actions taken in any dispute is important to assure that the interests of the government are maintained.

#### D. Generic Duties and Responsibilities

#### 1. Contracting Officer (CO) or Administrative Contracting Officer (ACO)

The Contracting Officer is responsible for all contracting actions including contracting procedures, contract legality with existing laws, regulations, contract administration, and termination. The CO may delegate certain contract administration functions to regional representatives (ACO). In the contract administrations function, decisions on claims and disputes are final and can only be appealed to the Board of Contract Appeals or Court of Claims. Consult with state agency representatives for assistance with state contracts. The Contracting Officer, (DOI/USFS) for all federal airtanker contracts is located in Boise, Idaho.



**Note:** The CO or ACO is the only individual who may modify or change a contract provision.

USFS Administrative Contracting Officers are usually located at the Regional /Geographic Area office, Refer to the current "Interagency Aviation Technical Assistance Directory", NFES# 2512, for additional information.

#### 2. Contracting Officer's Technical Representative (COTR)

The Contracting Officer's Technical Representative (COTR) is directly responsible to the Contracting Officer for assuring compliance with the *technical* provisions of the contract. The COTR conducts initial inspections and approves the Vendor's equipment, facilities, and personnel prior to, and periodically during the performance period.



**Note:** The COTR may discuss changes or modification in equipment or other requirements of the contract, but may not commit the Government to such changes, modifications, or adjustments without going through the Administrative Contracting Officer or Contracting Officer.

#### a) Interagency Technical Assistance

Generally speaking, COTRs from both DOI-AMD and USFS can assist with technical support for both agencies, particularly when dealing with maintenance issues and inspections.

#### 3. Contracting Officers Representative (COR DOI- AMD/USFS)

The Contracting Officers Representative (COR) is directly responsible to the Administrative Contracting Officer (ACO) or Contracting Officer (CO) for monitoring contract performance.

The COR is primarily responsible for assuring compliance with the provisions of the contract. The COR maintains communications with the vendor concerning day-to-day operation, though this may be further delegated to the project Inspector (see below). *The COR may represent the ACO of CO in making minor allowances which do not modify the price or other provisions of the contract.* 

The COR is responsible for verifying the work performed upon which payment is based. Refer to the "Interagency Airtanker Base Directory," NFES#2537 for specific personnel and telephone numbers. Consult with state agency representatives for personnel that may be assigned this responsibility.

#### a) Contract File

The Contracting Officers Representative should maintain a contract file. This file should consist at a minimum of the following:

- 1. A copy of the contract with all contract modifications
- 2. Delegations of authority
- 3. A bid price summary that specifies contract costs for all pay items
- 4. Copies of flight payment documents
- 5. Copies of all contract daily diaries
- 6. Correspondence to or from the CO/ACO/PI and vendor



**Note:** The COR may recommend to the ACO or CO proposed changes and adjustments to the contract in order to meet the demands of the work project. The COR may discuss changes or modifications in equipment or other requirements of the contract, but may not commit the Government to such changes, modifications, or adjustments without going through the Administrative Contracting Officer or Contracting Officer.

#### b) Assignment and/or Location

#### (1) U.S. Department of Agriculture-Forest Service

For Airtanker contracts, the Contracting Officers Representative is usually either the Forest Aviation Officer or the Airtanker Base Manager.

#### (2) U.S. Department of Interior

For all Airtanker contracts and, unless otherwise stated by agreement, the Contracting Officers Representative (COR) is assigned at the Bureau's or Office's option. For example, the State Aviation Manager in the Bureau of Land Management is usually the COR.

#### 4. Project Inspector (PI)

The PI is designated by the COR to assist in implementing the COR's instructions as required. Responsibilities of the PI generally include:

- a) Verifies services performed by the vendor
- b) Ensures vendor's compliance with the contractor specifications and provisions
- c) Discusses daily work assignments and ordering service within the contract provisions.
- d) Discusses problems that occur with the vendor and recommending proposed solutions to the COR.
- e) Maintains Daily Diary (see Exhibit B-14) with documentation of his/her administration of the contract. Any problems of a serious nature are brought immediately to the attention of the COR.

#### a) Assignment and/or Location

(1) U.S. Department of Agriculture-Forest Service

For all Airtanker contracts, the Project Inspector is usually assigned at the local (Forest or District) level to the Forest Aviation Officer, Airtanker Base Manager, or Assistant Airtanker Base Manager.

#### (2) U.S. Department of Interior

For all Airtanker contracts and, unless otherwise stated by agreement, the project Inspector is assigned at the Bureau's or Office's option. For example, the District Aviation Manager in the Bureau of Land Management is usually assigned Project Inspectors duties. These may also be delegated to the Airtanker Base Manager for day-to-day administration.

#### E. Administrative Payment Forms and Instructions

The proper completion of flight payment documents (e.g., OAS-23, USFS 6500-122) is critical to the correct and timely payment of vendors. Follow the processes and procedures outlined in the references listed below.

This information provides the means for agencies to meet the statutory requirements and federal policy of OMB Circular A-123 "Internal Control Review" and OMB Circular A-126, "Improving the Management and Use of Aircraft." Consult with state agency representatives for the appropriate payment forms and instructions for their contract aircraft.

#### 1. USFS/FS 6500-122, Flight Use Record Instructions for Completion

(See References – Available Websites)

#### a) Aviation Business System (ABS)

The **Aviation Business System (ABS)** is a web based application used by the Forest Service to electronically document and process all contract aviation costs currently documented on the FS-6500-122 Flight Use Invoice.

All Airtanker Base Managers must be familiar with and utilize the ABS application to record flight leg data and other pertinent cost information to the Contracting Officers Representative for airtankers working from their base. Information and training is located at: <u>http://www.fs.fed.us/business/abs/index.php</u>

### 2. DOI OAS-23, Aircraft Use Report and OAS-AR-59, Fuel and Oil Issue Record Instructions for Completion

(See References – Available Websites)

#### 3. Other U.S. Department of the Interior Agencies

Other DOI agencies may utilize the generic OAS-23

#### F. Incident Cost Reporting

Cost reporting is a significant congressionally mandated requirement for airtanker bases. Specific direction for local procedures should be addressed in the base supplement.

#### G. Landing Fees

When weight-based landing fee payments are required by an Airport Authority use the contract operating weight for the aircraft type listed in Exhibit B-9. Use the maximum gross landing weight if the contract operating weight exceeds it. Exhibit III-1 U.S. Department of Agriculture-Forest Service Contract Administration

#### **Table of Organization**

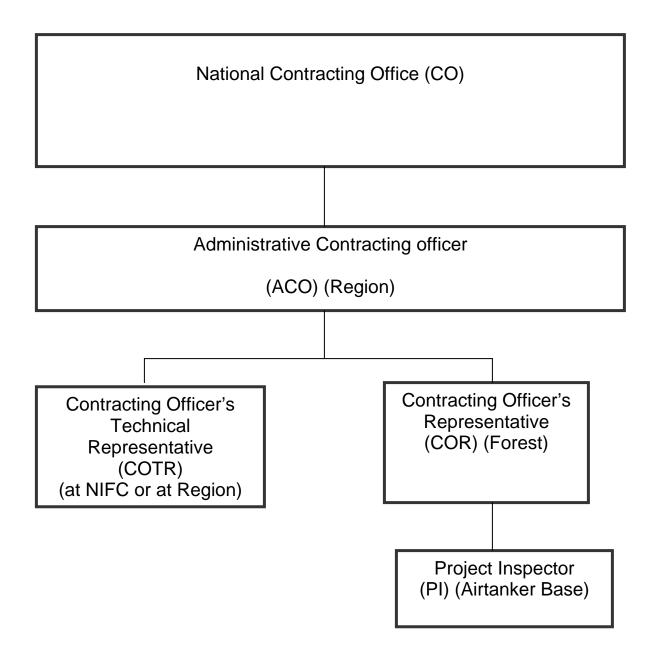
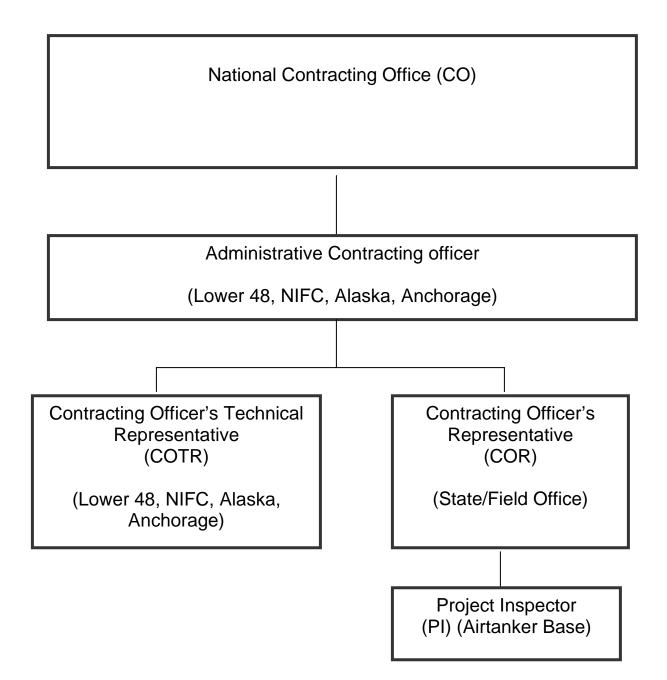


Exhibit III- 2 U.S. Department of the Interior Contract Administration

#### **Table of Organization**



# IV. Base Facilities, Operations, and Dispatch

#### **IV.BASE FACILITIES, OPERATIONS, AND DISPATCH**

#### A. Facilities

Airtanker Base Managers and other subject matter experts should be consulted concerning any construction of new facilities or improvements to existing ones.

See Interagency Retardant Base Planning guide, NFES # 2359 for additional information.



**Note:** National design standards exist for Forest Service Bases. Contact Washington Office Engineering Staff at San Dimas, California prior to any base remodeling, design work, or construction.

#### 1. Minimum Equipment Needs

Appendix D contains a list of minimum *required* and *recommended* equipment for airtanker bases and a list of recommended spare parts.

#### 2. Communications

#### a) Plan

A Communication Plan shall be displayed prominently at each base. All aircrews shall be briefed on communications procedures as contained in each base's supplement to this guide. Airtanker Base Managers are responsible for assuring that the information is current.

#### b) Frequencies

A separate channel on an appropriate and authorized frequency shall be established for communications with tactical aircraft both on the ramp and inbound/outbound. Agency radio networks and air network radios shall be in service at each airtanker base. Frequency 123.975 MHz has been established as the standard National Airtanker Base operating frequency west of the Mississippi River, but is subject to change. Annually verify the correct national frequency; local FCC or FAA restrictions may dictate a different frequency from the national standard. The correct frequencies for each airtanker base and administering agency can be found in the Interagency Airtanker Base Directory, NFES # 2537, which is updated annually. Airtanker Base Managers are responsible for assuring that frequency information is correct in the Directory.

#### c) Telephones

Commercial telephones shall be in service at each airtanker base. Primary airtanker bases (i.e., non-reload) must have a minimum of two telephone lines. Reload bases, used on an occasional basis, must have a minimum of one telephone however; local management should have a contingency plan for the timely expansion of phone capability during periods of heavy use.

#### d) Audio System

An outside audio system (public address type) shall be provided at each base.

#### e) Ramp Communications

The Ramp Manager and Parking Tender(s) must be furnished with communication head sets (push to talk or voice activated) with which they can communicate both directly with pilots and with the Airtanker Base Radio Operator on the local VHF-AM or VHF-FM frequency. These headsets shall meet the requirements of the `Base Agency/Occupational Safety and Health Administration (OSHA) Hearing Conservation Compliance Plan. (See Chapter 5, Safety).)

#### 3. Lighting

Lighting may be provided as necessary for normal base operations such as off loading, mixing, and site maintenance. Ramp lighting should be incorporated into base designs. In cases where ramp lights are not installed by the agency, the contractors will provide their own lighting kits and generator for night time aircraft maintenance.

#### 4. Electrical System

The electrical system at the base must provide adequate electrical power and outlets to meet both routine and emergency needs. This includes battery-powered radios, gas driven retardant pumps, or availability of electrical generators (rental source or owned). Outlets should be provided on the ramp/pit area. If fueling is done in this area the electrical service must be CLASS A EXPLOSION PROOF.

#### 5. OSHA and Hazardous Material Requirements

Agencies are responsible for assuring that facilities meet local, State, and Federal laws pertaining to workplace safety for employees and do not impact the welfare of the surrounding community.

Airtanker Base Managers (or "Plant Manager" as referred to by Environmental Protection Agency and OSHA) are responsible for implementing safe work

practices, procuring equipment, training, and *right to know* procedures for employees and contractors. Adherence to OSHA and hazardous material regulations are complex. Base Managers can utilize various sources to assist them in meeting regulations such as internal agency personnel trained in OSHA hazardous material compliance, private consultants, and regulating agencies that ``can provide assistance on request. In addition, there are commercial sources that provide compliance information, training materials, and equipment that meet regulations. Refer to <u>Appendix I</u> for information that pertains to OSHA hazardous material compliance.

#### 6. Safety Equipment

Refer to Chapter 5, Safety for safety equipment requirements.

#### 7. Flight Crew Accommodations

#### a) Transportation and Lodging

When aircrew(s) remain overnight, the Airtanker Base Manager shall arrange for transportation and lodging. The flight crew will pay lodging and meals; the Base Manager will coordinate arrangements for the flight crew (refer to the National Airtanker Contract).

#### b) Standby

Adequate standby facilities for retardant and aircrews must be provided to ensure a safe operation. **Use of FBO facilities/lounges for this purpose is not considered adequate.** (See Appendix F, *Airtanker Base Evaluation*). Base managers should also have a contingency plan that allows for expansion of the standby area during periods of high fire activity.

#### c) Food and Drink

The following is Federal Interagency Policy per contractual agreement. Consult with State agency manuals or directives for their respective policy. See specific agency contract.

 During days of high fire activity, when the agency deems it necessary to sustain operations, adequate meals, ice, and drink refreshments will be provided to (ALL) air crews, mechanics, and contract mixing/loading crews at the agency's expense. Base managers must ensure that the flight crew(s) has an opportunity to eat, which may include an authorized paid break away from the aircraft.

#### 8. Reference Library

In addition to the latest update of this guide, each airtanker base should have a Reference Library that includes the following publications. NFES numbers are provided for ease of ordering through the National Fire Cache System. Airtanker Base Managers are responsible for maintaining the most current versions of any of the documents listed. The most current Federal manuals and handbooks are the electronic versions maintained by the National Offices of the respective agency. They can be accessed through internal mail systems or the Internet.

- 1. 10 Principles of Retardant Application Cards, NFES # 2048
- 2. Aircraft Identification Guide, NFES #2393
- 3. Airport/Facility Directory, U.S. Department of Commerce, F.A.A.
- 4. Airtanker Washdown Systems
- 5. AMIS Users Guide (FS)
- 6. Applicable Drivers Operator Manual(s)
- 7. Aviation Fuel Handling Handbook DOI 351 DM 1
- 8. Aviation Management Manuals and Handbooks (all cooperators)
- 9. Call-When-Needed Fixed Wing Contracts
- 10. Contract Administration Manual or Guide for appropriate agency
- 11. Federal Aviation Regulations/Aeronautical Information Manual
- 12. Federal National Airtanker Contract
- 13. Fire Retardant Storage Tank Recirculation Systems Volume 1 and 2
- 14. Fireline Handbook, NFES # 0065
- 15. First Aid Treatment Guide
- 16. Five Steps to Safe Flight Card, NFES # 1399 (Maintain multiple copies for CWN Administrative Flights originating from Airtanker Bases)
- 17. Geographic Area Mobilization and local Plans from appropriate agencies
- 18. Health and Safety Codes for appropriate agency
- 19. Hearing Safety at Airtanker Bases 9957-1205-SDTDC

- 20. Hot Loading Video
- 21. Incident/Accident (Aircraft Emergency Response) Action Plan
- 22. Interagency Airspace Coordination Guide
- 23. Interagency Airtanker Base Directory, NFES #2537
- 24. Interagency ASM/Leadplane Operations Guide
- 25. Interagency Aviation Pocket User Guides, NFES # 1373 (Maintain multiple copies for use for Chief of Party CWN Administrative Flights originating from Airtanker Bases)
- 26.Interagency Aviation Technical Assistance Directory, NFES #2512 (http://www.aviation.fs.fed.us) (Library)
- 27. Interagency Call-When Needed Helicopter Contract, NFES #2168
- 28. Interagency Communications Frequency Guide, NFES # 0969
- 29.Interagency Helicopter Operations Guide, NFES # 1885, Forms, NFES #1887
- 30. Interagency Incident Fire Business Management Handbook, NFES # 2160
- 31. Interagency Retardant Base Planning Guide, NFES # 1259
- 32. Interagency Single Air Tanker Operational Procedures Handbook
- 33.Interagency Single Engine Airtanker Operations Guide, NFES # 1844, Forms Package, NFES # 1413
- 34. Interagency Standards for Fire and Aviation Operations NFES # 2724
- 35. Interagency Transport of Hazardous Materials Guide, NFES # 1068
- 36. Janes World Aircraft
- 37.Lessons Learned in Forest Service, Aviation, NFES #1216, Part I, NFES # 2576, Part II (Video)
- 38.Local Flight Hazard Maps
- 39.Lot Acceptance and Quality Assurance, and Field Quality Control for Retardant Chemicals, NFES # 1245
- 40. Material Safety Data Sheets

- 41. Military Use Handbook, NFES # 2175
- 42. National Interagency Mobilization Guide, NFES # 2092
- 43. National Long Term Retardant Contract
- 44. National Road Atlas
- 45. National/Regional/State/Unit Aviation Plans
- 46.NFPA 408 Standard for Aircraft Hand Portable Fire Extinguishers
- 47.NFPA 412 Standard for Evaluating Aircraft Rescue and Firefighting Foam Equipment
- 48.NFPA 422 Guide for Aircraft Accident Response
- 49.North American Emergency Response Guidebook
- 50.OSHA Field Guide, Manual, and Handbooks
- 51. Personal Protective Equipment, NFES # 2574 (Video)
- 52. Retardant Health Risk Assessment (MTDC)
- 53. Retardant Meter Manual
- 54. Standard for Aircraft Fuel Servicing NFPA 407
- 55. Training Course Material (including applicable videos)
- 56. Twelve Standard Aviation Questions that Shout Watch Out Cards, NFES #1129
- 57.US Forest Service MAFFS Guide
- 58. Winds, Wires, and Weight, NFES #1211 (Video)

#### B. Operations

#### 1. General

Good communications, daily briefings, on-the-job training, and a demonstrated concern for safety are key factors in ensuring the safety and efficiency of airtanker base operations. The following operational procedures should be followed at all airtanker bases.

#### 2. Environmental Concerns

#### a) Base Operations

Special precaution must be taken to contain potential spills while the airtankers operate on the ground. Retardant loading pits must have containment and treatment systems to handle leaks, spills, and/or wash down water used to wash aircraft that may contain metals from the aircraft, fuel, hydraulic fluid, and oils. Additionally, mixing and pump areas and storage tanks must have containment systems in place if spills or leaks will impact the surrounding airport environment, storm drains, or mineral soil.



**Note:** Assure that all aircraft are in compliance with environmental precautions and requirements as stated in aircraft contracts.

In areas where retardant deliveries are received, aircraft maintenance is performed, or on the tarmac where loaded airtankers are staged for dispatch, a containment system or barriers should be in place. At a minimum, storm drains should be sealed with commercial containment rubber mats or straw bales. Mineral soil surfaces should be protected from potential retardant releases, leaks or wash down water by concrete collection structures, curbing or temporary barriers. Spills in these areas must be collected and disposed of by an environmental hazardous waste disposal company.

**Warning:** Pre-season briefings with city or airport crash/rescue/fire units must be conducted and documented to inform them that fuel or retardant spills will not be washed into storm drains, wetlands, or Threatened and Endangered Species habitat. Spills must be contained.

In all areas, retardant; petro-hydrocarbons (fuels, oil, cleaning liquids, etc.) spills or waste must be cleaned up as soon as they occur. A pre-season contact should be established with a certified hazardous material disposal service to mitigate any spills on the airport. Many state and federal agencies already have national and local contracts in place that can be accessed through your agency engineering, environmental, or health and safety office. **Warning:** City and airport employees may consider spills, run-off, and wash down liquid are acceptable to the facility and can be dispersed into storm drains or sprinkled on the ground. However, federal/state regulations, and agency policies dictate that airtanker bases comply with proper spill prevention, collection, treatment, and disposal. For local procedures refer to the base supplement.

#### b) Retardant Dropping in Sensitive Areas

Follow guidelines indicating that retardant or foam should not be applied within 300 feet of a waterway or riparian area and provisions regarding compliance with the Threatened and Endangered Species Act. Reference the Interagency Standards for Fire and Aviation Operations Chapter 12 for additional guidance.

#### c) Retardant Jettison Areas

Establishing a retardant jettison area to accommodate the enhancement of an airtankers performance or ability to land is critical. Coordinate with the Unit Resource Advisor to determine acceptable locations of retardant jettison sites. Indicate the location of jettison sites on aerial hazard maps and include the latitude and longitude of the sites in base operations plans and the Interagency Airtanker Base Directory NFES #2537.

#### 3. Retardant Operations

#### a) References

Retardant operations shall be governed by those standard operating requirements and procedures found in:

- Lot Acceptance, Quality Assurance, and Field Quality Control for Fire Retardant Chemicals, NWCG Publication, PMS-444-1, May 2000, National Interagency Fire Center, NFES # 1245
- 2. NWCG Airtanker Base Planning Guide, NWCG Publication PMS-440-1 (Current Ed.), National Interagency Fire Center, NFES # 1259
- 3. Local Airtanker Base Supplements
- 4. Wildland Fire Chemical System

#### b) Retardant Testing

Follow direction given in Lot Acceptance, Quality Assurance, and Field Quality Control for Fire Retardant Chemicals as listed above.

#### 4. Parking

- a) The Airtanker Base Manager should assign the designated parking areas. Appropriate tie downs and chocks should be provided for aircraft.
- b) Provisions should be made with local authorities to obtain adequate parking space to accommodate additional aircraft during periods of high fire activity. Parking for out-of-service or days-off airtankers should also be identified.
- c) Nose wheel and/or main gear markings should be painted in loading positions for longest aircraft commonly in use. FAA standards for markings on the ramp shall be adopted. Regardless of whether markings are painted, the Parking Tender shall use standard hand signals (see Appendix A) to park aircraft.

#### 5. Pre-flight Checks

The flight crew is expected to conduct checks as appropriate. Run-up areas should be identified in the local base supplement.

#### 6. Retardant Metering

To ensure safety and efficiency while loading airtankers with retardant, knowing the actual weight of the retardant payload placed on an airtanker is critical. Mass flow metering equipment provides the actual weight of the retardant in pounds regardless of the mix ratio of the product. For this reason mass flow meters have been chosen as the most accurate means of measuring the payload placed on the aircraft.

Each airtanker load should be measured individually by a metering system to determine the precise weight placed on the aircraft. Loading more than one airtanker at a time through the same meter does not provide an accurate measurement of the weight of each aircrafts payload.

If the mass flow meter becomes inoperative, the airtanker can still be loaded using the visual indicators on the retardant tank coupled with close attention to the quality control procedures outlined for the product. This procedure should only be used temporarily until the meter can be repaired or replaced.



**Note:** A mass flow meter tutorial can be found at http://www.emersonprocess.com/micromotion/tutor/default.html

#### 7. Loading

a) Only the Loading Crew, Ramp Manager, Parking Tender(s), Base Manager, Flight Crews and other **authorized** personnel are **permitted** on the ramp during aircraft operations.

## WARNING: ALWAYS NOTIFY THE PILOT IF THE AIRCRAFT IS OVERLOADED WITH RETARDANT!

It is critical to flight safety that airtankers are not overloaded with out-ofspecification retardant that exceeds the per gallon weight limitations. Overloaded aircraft crash, it is that simple. Always determine the total weight in pounds (not gallons) loaded onto an airtanker. Always notify the pilot if you have verified, or even think the aircraft may be overloaded!

WARNING: LOADING HOSE SHOULD NOT BE CONNECTED TO THE LOADING PORT, ON THE AIRCRAFT, UNTIL THAT SPECIFIC AIRTANKER IS TO BE LOADED!

- b) During loading and fueling operations and prior to taxi, an overall visual safety check is to be conducted by mixing, loading, and parking personnel to identify anything out of the ordinary.
- c) Fueling crews shall be permitted on the ramp only prior to or after loading operations. Loading and fueling shall *NOT* be performed simultaneously.
- d) The Retardant Loading Crew shall wear appropriate personal protective equipment as outlined in OSHA regulation, local base supplements and job hazard analysis.
- e) Retardant loading with engines running shall **NOT** be permitted except when all personnel involved have been trained in the hot-loading procedures and an appropriate hot-loading plan is included in the base supplement.

#### 8. Fueling

The Airtanker Base Manager will ensure that all aircraft fueling operations comply with NFPA 407, Standard for Aircraft Fuel Servicing.

#### a) Visual Safety Check

During loading and fueling operations and prior to taxi, a visual safety check of the airtanker is to be conducted by loading and parking personnel.

#### b) Simultaneous Loading and Fueling

**The simultaneous fueling and loading of aircraft is prohibited.** One operation must be fully completed before the other operation commences because of the possibility of static electricity build-up. Fixed-base operators and other fuelers should be made aware of this restriction prior to the season start. This policy shall *not* be altered in any manner by any geographic area or airtanker base.

#### c) Hot Fueling

Certain aircraft operations may allow for hot fueling. Refer to agency guidelines, contracts, and local base supplement before commencing such operations.

#### d) Obtaining Fuel Services

The Airtanker Base Manager shall work with the vendor, airport officials, fixedbase operators, and local distributors to ensure the best possible fueling services. Managers should perform contingency planning for extreme, highactivity situations.

#### e) High-Density Operations

When working a large number of aircraft, consider using alternate bases for reloading/refueling aircraft. This will avoid congestion and resultant delays.

#### f) Bonding Procedure

Bonding procedures shall be enforced by all personnel. Bonding involved connecting two or more metallic objects together by means of a conductor that equalized the electrostatic potential between the objects. Bonding aircraft to the fuel nozzle prior to removing the fuel cap is a required safe practice.

**Warning:** Static electricity builds up on an aircraft as the aircraft moves through the air. Static electricity also builds up on the refueling equipment when the fuel is pumped through the hoses. The aircraft, fuel nozzle, and pump assembly must be bonded to prevent sparks and explosions. Static electricity buildup is greater in cold, dry air than in warm, moist air.

#### g) Wash-Down of Ramp

The Ramp Manager should ensure that all oil, fuel, and other material is washed from ramp areas according to environmental requirements and constraints on a daily, or as needed basis. Use of biodegradable or environmentally acceptable cleaners or solvents is required.

#### 9. Starting the Aircraft Engines

Do not start aircraft engines without the authorization of a Ramp Manager/Parking Tender.

#### **10. Releasing the Aircraft**

- a) The Parking Tender is responsible for releasing the aircraft.
- b) Before releasing aircraft, Parking Tender shall ensure retardant loading crew have installed retardant tank cap and overflow plug and have pulled loading hose completely clear of ramp.

#### 11. Miscellaneous

#### a) Vehicles

- 1. Vehicles in the ramp/pit area must be kept to the minimum necessary for the operations.
- 2. The Airtanker Base Manager shall determine which vehicles are authorized on the ramp.

#### b) Visitors

 Before being allowed onto the ramp, visitors must obtain permission from the Airtanker Base Manager or his/her representative and be given a safety briefing. Visitors shall be escorted by agency or contractor personnel. Where airport security requires it, visitors will be provided a visitor ramp pass.



Note: Follow agency security guidelines. Refer to base supplement.

- 2. Visitors will be provided appropriate safety equipment, including hearing protection.
- 3. If possible, members of the media shall be escorted by a Public Information Officer.
- 4. Visitors will remain clear of parking ramps, aircraft, pits, and retardant plant during aircraft operations.
- 5. Visitors and the public shall be directed to and confined to a secure designated public viewing area while visiting the base to observe operations.

#### C. <u>Dispatch Procedures</u>

#### 1. Pre-Dispatch Briefings and Orientation

Each Airtanker Base Supplement should address the areas outlined in Appendix H. The Airtanker Base Manager is responsible for covering these areas of safety.

#### 2. Dispatch/Reaction Times

Fifteen minutes is the standard reaction time as specified in the federal airtanker contract. The 15 minute standard is not applicable for delays caused by the agency, local air traffic, planning for extended dispatches, flights to be made under Instrument Flight Rules (IFR), and **other causes beyond the pilot's control**. Local, state, and regional procedures may further influence reaction times. For other aircraft follow local, regional contract procedures.

#### 3. Standard Flight Resource Order Information

All aircraft flights for fire and repositioning purposes will be supported by a resource order. Upon initial dispatch, tactical aircraft crews (airtanker, ASM/lead plane, and air attack pilots) will be provided with the following minimum required information from the resource request:

- Confirmed latitude and longitude/ distance and bearing
- Correct frequencies
- Known hazards
- Ground contact, if known
- Other aircraft

\*This information will be verified by Airtanker Base Manager.



**Note**: Pilot must have a hard copy of the information above, on **initial** dispatch. The dispatch office will provide this information to the Airtanker Base Manager or Radio Operator. Procedures should be reviewed with dispatch **prior to the start of each fire season.** Information from the dispatch form can be transmitted by radio in case of divert.

#### 4. Communications

- a) Appropriate frequencies will be monitored and used for initial dispatch, and for contact with airtankers, Airtanker bases, ASM/ leadplanes, air attack, Incident Commanders, and dispatchers.
- b) If available, Automated Flight Following (AFF) may be used according to approved procedures provided in the National and in Geographic Mobilization Guides
- c) When dispatched to a local incident, airtankers shall maintain positive communication with the Airtanker Coordinator, the Air Tactical Group Supervisor, airtanker base, FAA air traffic control, or dispatcher.
- d) Information on the Base Aircraft Communications Plan should be fully discussed at pre-dispatch briefings. Frequencies in use shall be clearly posted for both dispatcher and pilot reference. Frequency changes shall be relayed immediately to Flight Crews.

#### 5. Sterile Cockpit Procedures

a) Sterile cockpit procedures will be maintained at all times when within 5 mile radius of the airport. Airtanker bases, dispatch offices, or other personnel will initiate no radio or cockpit communication, which is not directly related to safe flight of the aircraft until after landing and clearing the runway.



**Note**: Sterile Cockpit Procedures means NO COMMUNICATIONS between an aircraft and the airtanker base, dispatch office, or ramp managers while the aircraft is in the Airport Traffic Area unless it involves the safety of flight. Fire dispatching or reload instructions are NOT emergencies.

#### 6. Dispatch Rotation and Priority of Large Federally Contracted Airtankers.

To ensure a fair and equitable rotation of airtankers, the following policy will be followed by airtanker bases when operating federally contracted large airtankers. This policy is to ensure that contractors are treated uniformly regardless of the work site (Federal, State of jointly operated airtanker bases). When assigned to incidents managed by other agencies or state cooperators, federally contracted aviation resources remain under the direction of the Federal Contracting Officer, and are bound only by their contract with the Forest Service. Hence, federally contracted aviation resources will be treated fairly and equitability during their assignment with other Federal or State agencies.

# a) Federal Airtanker Rotation Policy

All airtankers shall be dispatched in rotation (first in/first out), regardless of the location of the incident, except when:

- 1. The next airtanker in rotation has an operating restriction at the new base it is being reassigned to.
- 2. A *demonstrated* benefit to the agency would be realized by changing the rotation. Acceptable reasons for changing the rotation include but are not limited to:
  - Repositioning the contractor to a base where their maintenance crews or supplies are available.
- 3. MAFFS and Canadian Airtankers
  - MAFFS and Canadian airtankers brought on for the purpose of supplementing the commercial airtanker fleet shall begin rotation after the contracted airtanker(s) at the beginning of each day.



**Note:** Under the National Large Airtanker Services Contract there is no differentiation between Type I and Type II airtankers. Large airtankers under the contract are rotated fairly under this policy at the airtanker base regardless if they are Type I or II. Type III (such as the CDF S-2) and IV (SEATS) are not part of the Forest Service's National Large Airtanker Services Contract.

# b) Rotation of State Airtankers:

- Rotation of State resources on State incidents at a state airtanker base is established by their agency.
- In cases where State resources are operated in conjunction with federal contract items (large airtankers) on an incident primarily on federal lands, airtankers shall be rotated per the national policy with the State resources being added to the rotation after the Federal resources **at the beginning of each day.**

# 7. Airtanker Dispatch Limitations

To reduce the hazards of airtanker retardant drops in the early morning and late afternoon hours, comply with the limitations on times when airtankers may drop retardants on fires. The following limitations apply to the time the aircraft arrives over the fire to conduct the drop, not to the time the aircraft is dispatched from a base. Pilots, Aerial Supervision, and Airtanker Base Managers, are *mutually responsible* for ensuring these limitations are not exceeded. The following shall apply (refer to Exhibit IV-1).

# a) Start-up and Cut-off Limitations

Normally, airtankers are dispatched to arrive over a fire not earlier than 30 minutes after official sunrise (start-up) and not later than 30 minutes before official sunset (cut-off).

# b) Exceptions

Airtankers may arrive over a fire as early as 30 minutes prior to official sunrise and may drop as late as 30 minutes after official sunset provided that a qualified Air Tactical Group Supervisor (ATGS), Airtanker coordinator (ATC) or ASM/Leadplane Pilot is on the scene and has done the following.

- Determined with concurrence with the pilot in command that visibility and other safety factors are suitable for dropping retardant.
- Notifies the appropriate dispatcher of this determination

# c) Determination of Official Sunrise, Start-up, Cut-off, and Sunset Times

Each Airtanker Base and dispatch office shall have tables showing the official sunrise, start-up, cut-off, and sunset times at those locations.

#### d) Determinations for Airtanker Dispatch

Official sunrise should be used for each airtanker dispatch, start-up, cut-off, and sunset times of the airtanker base nearest the fire, and should comply with the limitations in the preceding paragraphs.

#### e) Internet Address:

http://aa.usno.navy.mil/aa/data

30 Minutes Prior to Sunrise	Until	30 Minutes After Sunrise	30 Minutes After Sunrise to 30 Minutes Prior to Sunset	30 Minutes Prior to Sunset	Until	30 Minutes After Sunset
ATGS or ASM		Normal Agency Policy on Supervision Applies			ATGS or ASM	
or					or	
ATC					ATC	
REQUIRED					REG	QUIRED

Exhibit IV-1 Aerial Supervision Limitations

# D. Single Engine Airtankers (SEAT's)

In general, the procedures for handling all fixed wing airtankers are similar regardless of size and number of engines. For specific guidance regarding SEAT's refer to the Interagency Single Engine Airtanker Operations Guide, NFES # 1844, for information necessary for local operations planning. <u>http://aviation.blm.gov/airops.htm</u>

When operated at larger bases in conjunction with Type-1 and Type-2 airtankers a few common considerations should be addressed.

- Adequate separation should always be considered between light and heavy aircraft. The lighter weight and smaller size of SEAT airtankers may increase the bases options for establishing operating areas.
- Loading the SEAT aircraft as close as possible to the retardant plant to help to ensure retardant quality may better accommodate smaller retardant loads. In addition pumping rates may need to be varied.
- The presence of a SEAT manager on site and additional vendor personnel make it important to establish roles and responsibilities early on.
- Additional vendor equipment may need to be considered in planning.
- A variety of factors may influence SEAT use and rotation with other airtankers at the airtanker base. Factors could include incident needs, distance to the fire, fuel types, etc

All airtanker bases will have an approved plan for operating SEAT's incorporated into the bases supplemental operations plan.

# V. Safety

# V. SAFETY

Safety at airtanker bases and around aircraft is a cooperative effort between pilots, mechanics, fixed-base operators, contract personnel, and government employees assigned to the base. Safety is also an individual responsibility for which each person is accountable. In *no* circumstance will safety be compromised.

# A. Safety Briefings

Safety briefings are conducted for the following reasons:

- Daily during periods of high fire activity.
- To address specific issues, such as previous day's activity or to convey or exchange

pertinent information.

- Tactical, prior to or during mission.
- After Action Review (AAR).



**Remember:** Any briefing or training must be documented or "it never happened". Documentation should include the Facilitator's Name, attendees PRINTED and SIGNED name, date and topics discussed.

\*More information and templates can be found in Appendix J.

#### B. Airtanker Base Evaluations

All Airtanker bases should be evaluated on an annual basis using the Airtanker Base Readiness Evaluation. (See Appendix F)

# 1. Use of the Evaluation

The Airtanker Base Readiness Evaluation is used for both pre-season and as needed spot evaluations of Airtanker Bases. The results of the inspection should be reviewed with the fire staff of the agency (ies) operating the airtanker base. Deficiencies in training should be corrected within a reasonable time frame. Deficiencies in critical areas of safety must be corrected immediately. Evaluations will be provided to Forest, State, and Regional Offices for review and line officer accountability.

# 2. Evaluation Team

Where possible, the evaluation team should be interagency in nature. Technical specialists with expertise in the areas of retardant operations and airtankers should be part of the team.

# C. <u>Aerial Hazard Maps</u>

Each airtanker base shall have a map noting "Known Aerial Hazards" within its zone of influence posted prominently for use by aircrews.

- 1. The map shall be updated annually and as needed with the last revision date indicated on the map.
- 2. The Hazard Map shall include the following:
  - Power lines and towers. If aeronautical charts are being used (e.g., Sectionals), then these hazards should be highlighted on these charts.
  - Wires and power lines not marked on standard aeronautical charts.
  - Military Training Routes (MTRs), Military Operation Areas, Restricted Areas, Sensitive Areas, and other Special-Use Airspace.
  - Identifiable areas of known turbulence.
  - Other known information including Threatened and Endangered Species habitats, dip sites, etc.
  - Additional hazards specific to your area such as hang-gliding, sky-diving, soaring, etc.
  - A key to identify the type of hazard; date of the map's last revision.
- 3. The Airtanker Base Manager is responsible for ensuring that briefings concerning local known hazards are posted daily for all assigned crews.

#### D. <u>Airspace Coordination</u>

Airtanker Base Managers and pilots shall ensure that operations are conducted in accordance with the <u>Interagency Airspace Coordination Guide</u>, a current copy of which must be maintained at each base. Refer to this guide for procedures, duties, and responsibilities.

Information about Temporary Flight Restrictions (TFRs) and Military Training Routes (MTRs), Notification to Airmen (NOTAM), Fire Traffic Area (FTA), and additional information may be found in the Interagency *Airspace Coordination Guide*, listed above. Web address can be found in the Reference section in the back of this guide.

# E. Crash-Rescue Planning and Equipment

# 1. Aircraft Incident/Accident (Emergency Response) Action Plans

- a) Each base shall develop and annually update an Incident/Accident Action Plan. Local airfields and community capability to respond to aircraft accidents and/or fuel fires should be built into the plan.
- b) The plan shall be prominently posted in the airtanker base office.
- c) Airtanker base personnel shall be familiar with and trained in how to contact emergency services in the event of an emergency on or off the airfield.

# 2. Crash-Rescue Equipment

# a) Fire Extinguishers

The purpose of portable fire extinguishers located on an aircraft ramp is to:

- 1. Provide "First Aid" firefighting only. The capability and knowledge to activate trained emergency response personnel quickly should be a top training priority.
- 2. Assist the crew at their exit point from the aircraft.
- 3. Extinguish any small fire on the exterior of the aircraft. This would typically be brake or engine fires. An external fire extinguisher should never be used on an engine fire while the engine is running. The pilot in command may elect to either blow out an exhaust stack fire, or extinguish an intake fire through the use of on-board aircraft system fire extinguishers. The Ramp Manager will signal the pilot when an engine fire occurs and standby with a fire extinguisher to be used only at the discretion of the pilot in command.

# b) National Fire Protection Association

The National Fire Protection Association (NFPA) has developed standards to establish reasonable minimum fire safety requirements for procedures, equipment, and installations for the protection of persons, aircraft, and other property during ground fuel servicing and basic operations that involve liquid petroleum fuels.

- 1. NFPA 10 is the 'Standard for Portable Fire Extinguishers" as it applies to the selection, installation, inspection maintenance and testing of portable extinguishers.
- 2. NFPA 407 is the "Standard for Aircraft Fuel Servicing" and includes fire extinguisher requirements during aircraft refueling operations.
- 3. NFPA 408 is the "Standard for Aircraft Hand Portable Fire Extinguishers"
- 4. NFPA 412 is the "Standard for Evaluating Aircraft Rescue and Fire Fighting Foam Equipment"
- 5. NFPA 410 is the "Standard on Aircraft Maintenance". Chapter 8 of NFPA 410 includes aircraft ramp operations and protection general requirements.

# c) Extinguisher Sizing

NFPA 407, 2-13.4 and NFPA 410, 8, 8-2 standards require each aircraft ramp have a wheeled fire extinguisher with a rating of not less that 80BC and a capacity of not less that 125 pounds (55kg) at intervals of 200 feet (61m).

# d) Training

The Occupational Safety and Health Administration (OSHA) under 29CFR 1910.157, Portable Fire Extinguishers, sets requirements for use, testing, and maintenance for fire extinguishers provided from employers to employees. The regulations include travel distances and the need for annual training for type to be operated which includes live-firing of aircraft size fire extinguisher. The NFPA, State, and local government have established additional training requirements. Base managers should arrange and budget for live-fire training exercises from their local fire extinguisher service company or airport fire department on annual basis or whenever a new employee is hired that may be required to operate a fire extinguisher.

#### e) Maintenance

NFPA sets inspection and maintenance standards. Extinguishers must receive visual inspections and annual maintenance based on the type and class. Typically, stored pressure type extinguishers are to be emptied, inspected, and recharged every 6 years, and hydrostatically tested every 12 years.

#### 3. Local Crash-Rescue Organization

Local crash-rescue equipment and procedures for activation shall be included in the Incident/Accident Action plan and in the local Base Supplement. The plan should

also address the responsibility and chain of command in the event of an on-field accident or fueling mishap.

Supplemental crash-rescue equipment, if not available on the airfield or if it is needed to supplement local fire departments, should be ordered through the dispatch system during periods of high activity. Local military base Aircraft Rescue and Fire Fighting (ARFF) Units can be ordered under the National Memorandum of Understanding with the military through the National Interagency Coordination Center (NICC). May also utilize emergency equipment rental agreement (EERA) through local fire agency. Place an order with your local dispatcher for an ARFF Unit whenever multiple airtankers operate from the base for extended periods of time.

# F. Hazard, Incident, and Accident Reporting

All occurrences shall be reported promptly per agency specific notification requirements. The SAFECOM system is the method for reporting. Refer to <u>Appendix</u> <u>C</u> and local base supplement.

The process for reporting aircraft accidents, incidents, or hazards is defined and outlined in the Forest Service Manual, FSM 5720, and in the Department of Interior, DOI DM 350-354.

Airtanker base personnel must remember that the hazard, incident, or accident is **officially reported** by the agency **with operational control** of the aircraft at the time of the occurrence.

There are situations when the agency with operational control of the incident and incident aircraft may not be aware that an incident or malfunction has occurred.



**EXAMPLE:** A Nevada BLM Airtanker flies on a USFS incident in California, makes a successful drop, but develops an engine malfunction when returning for another load. Since the USFS had operational control at the time of the aircraft incident, the report should be filed by the USFS utilizing the SAFECOM reporting form. However, the Forest Service may not be aware that a malfunction occurred, since it was reported upon arrival back to a BLM Airtanker Base. In this case, the BLM Nevada Airtanker Base Manager gathers the information using the SAFECOM and routes it to the appropriate Forest Service office.

If doubt exists as to whether or not an occurrence should be classified as an aircraft incident or accident, treat it as an accident. The final determination shall be made by the appropriate agency Aviation Safety Officer.

# G. Proficiency Flights

In order to maintain aircraft readiness for flight and crew proficiency during operation under the contract, the government may order flights in accordance with Forest Service Handbook 5709.16 or other agency policy. The applicable policy will be made available to the contractor for reference at the airtanker base. These flights will be paid as ordered flights when authorized by the government. These flights may include:

- 1. Water drops in an area designated by the managing agency.
- 2. Instrument proficiency (IFR approaches should be considered during proficiency flights when the airport has a published approach).

# H. Landing With Full or Partial Load

Reference the contracting agency's policy and airtanker contract. *The final decision on landing with a full or partial load will be made by the pilot-in-command.* 

#### I. <u>Base Safety Requirements</u>

Base requirements should be covered extensively during the inspection process. OSHA's "General Duty Clause" standards will be followed in all cases. These include, but are not limited to:

- 1. A permanent ladder and safety railings shall be on all walkways on tanks.
- 2. Skid-proof paint shall be applied to all walkways on tanks.
- 3. Pump shafts shall have guards.
- 4. All electrical equipment shall be properly grounded.
- 5. Cautionary signs (no smoking, hazardous area, no entry, etc.) shall be posted in appropriate places on the base and ramp.
- 6. Wash retardant off the ramp area as soon as possible after the aircraft has been loaded.
- 7. Eyewash and emergency shower facilities must be provided. The OSHA standard is within 50 feet of the hazard.

# J. Personal Protective Equipment

It is the Airtanker Base Manager's responsibility to train personnel in use of protective equipment. If respirators are used at a base during mixing operations, then an OSHA Respirator Plan must be in place.

# 1. Ramp Personnel

Personnel working on the ramp shall wear ear and eye protection, as well as highvisibility clothing differing in color from that of the Parking Tender. PPE for skin protection against sun burn, prop blast, and blowing rocks/sand should be worn. This is usually long sleeve, lightweight shirt or jump suit. Footwear with non-skid soles shall be worn while working on the ramp or in wet areas.

# 2. Parking Tender

The Parking Tender shall wear a high-visibility vest in addition to the abovementioned PPE.

# 3. Audio Levels

Audio levels in the base dispatch office and other office areas should be evaluated. If OSHA standards are exceeded, additional protective measures must be taken. See <u>Hearing Safety at Airtanker Bases</u>, US Forest Service, Technology and Development Center, San Dimas, California, 5700 Aviation September 1999-9957-1205 SDTDC.

See Chart 5-1: Audio Levels (next page)

Source of Sound and Noise	Level (dB)
Whispered Voice	20-30
Urban Home, Average Office	40-60
Average Male Conversation	60-65
Noisy Office, Low Traffic Street	60-80
Jet Transports (Cabins)	60-88
Small Propeller Plane (Cockpit)	70-90
Public Address (PA) Systems	90-100
Busy City Street	80-100
Single Rotor Helicopter (Cockpit)	80-102
Power Lawn Mower, Chainsaw	100-110
Snowmobile, Thunder	110-120
Rock Concert	115-120
Jet Engine (Proximity)	130-160

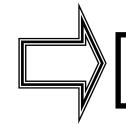
# Exhibit V-1 Audio Levels

Noise Level (dBA)	Exposure Limit (hours per day)		
90	8		
92	6		
95	4		
97	3		
100	2		
102	1.5		
105	1		
110	.5		
115	.25		

# K. <u>Fuel Spills</u>

The information in this section is consistent with NFPA Publication 407-90, *Aircraft Fuel Servicing*.

Fuel spills are often the result of improper or careless operation of fueling equipment, or due to a lack of preventive maintenance of the fueling equipment. Self-discipline on the part of every person responsible for fueling is required to prevent fuel spills. Personnel shall follow the guidelines listed below.



**Note:** Report all spills to appropriate authority (refer to local base supplement) immediately. *Do not* attempt to hide the fact that a spill occurred.

Procedures for handling fuel spills are subject to the regulations and procedures established by the authority having jurisdiction over airport operations.

Every fuel spill involves several variables: the size of the spill, terrain, equipment, weather conditions, flammable liquid, aircraft occupancy, and emergency equipment and personnel available. Therefore, each incident may be somewhat unique but certain general principles apply in all cases.

# 1. Prevention

- a) Devote full attention to the fueling operation.
- b) Never leave any fuel nozzle unattended.
- c) Never tie or wedge the nozzle trigger in an open position.
- d) Pumps, hand or power operated, shall be used when aircraft are fueled from drums.
- e) Kinks and short loops in fueling hose should be avoided.
- f) At remote refueling locations using portable fueling equipment, sandbags should be used to elevate the fitting to facilitate pre-operational checks and detection of fuel leaks.
- g) At remote refueling locations using portable fueling equipment, construct a berm around the fuel bladder to contain fuel in the event of a rupture for both temporary and semi-permanent systems.

#### 2. Mitigation and Procedures in the Event of a Spill

If a fuel leak develops or a fuel spill occurs during aircraft servicing, initiate the following emergency procedures *without delay.* 

**Warning:** During any spill or leak, extreme caution must be exercised to avoid actions that could provide ignition of the fuel vapors.

- Maintain, keep current, and post a spill contingency plan. The procedures outlined below, with the addition of local specific material, will be adequate.
- b) If the leak continues or the spill is a large one, all nonessential personnel should leave the area immediately until the hazard is neutralized, repairs are made, and the area is safe.
- c) Alert the airport fire crews or follow established emergency procedures applicable to a remote fueling operation.
- d) Stop the flow of fuel and the fueling operation immediately upon discovering leakage or spillage.
  - If fuel is leaking or spilling from a fuel servicing hose or equipment, the emergency fuel shut-off valve must be activated immediately.
  - If the fuel is leaking or spilling from an aircraft at the filler opening, vent line, or tank seam, fuel delivery must be stopped immediately.
- e) All electrical power to the aircraft should be shut down and the aircraft should be evacuated.
- f)Before the aircraft is put back into service it must be thoroughly checked for damage and flammable vapors that may have entered concealed wing or fuselage areas.
- g) Small spills involving an area less than 18 inches in any plane dimension normally involve minor danger. However, personnel staffing fire extinguishers during start-up procedures should stand by until the aircraft departs the area of the spills because engine exhaust could ignite the spill. These spills contain such a small amount of fuel that they may be absorbed, picked up, and place in an approved container.

**Warning:** Never operate an electric truck or cart near a fueling operation or fuel spill. The speed controller can be an ignition source. Cell phones should not be used near fueling operations.

 h) During small or medium static spills (not over 10 feet in any dimension nor over 50 square feet in area) a fire watch should be posted. The fire watch should have one or more fire extinguishers with at least a 20: BC rating. Local regulations and procedures must be followed. However, in most cases absorbent materials or emulsion compounds should be used to absorb the spilled fuel, especially if aviation gasoline (AvGas) or low flash point fuels are involved. The contaminated absorbent should be picked up and placed in an approved container to await disposal.



**Note:** Aircraft fuels will damage some types of ramp surfaces. Spilled fuel should be contained and picked up as quickly as possible. Keep in mind that the government is responsible for the collection and proper disposal of contaminated materials.

- i) Large spills (over 10 feet in any dimension or over 50 square feet in area) or smaller spills continuing to enlarge should be handled by the fire department, or if in a remote location, by a ground engine. Anyone in the area of a large spill should move upwind of the spill immediately.
- j) All fuel spills occurring as a result of a collision should be blanketed with foam to prevent ignition and to prevent damage to the aircraft or additional exposure.

# 3. Fuel Spillage on Personnel

If the fuel handler's clothing becomes wet with fuel, the individual should follow the instructions listed below.

- a) The individual affected should leave the refueling area immediately.
- b) The act of removing clothing creates static electricity; wet the clothes with water before removing. Use emergency eyewash/shower if available. If water is not available, they should hold onto a grounded grounding rod to prevent sparks when they remove their clothes.
- c) Wash fuel off skin with soap and water as soon as possible.
- d) Seek medical attention immediately.

**Warning:** Entering a warm room wearing fuel-soaked clothing can be dangerous. Chances of a fire starting because of static electricity are increased.

# **VI. Security**

# **VI.Security**

# A. Security Planning:

Airtanker Bases shall develop a plan based on information and direction regarding security measures and planning addressed within FSH 5709.16, Flight Operations Handbook Ch. 50 and TSA Security Guidelines for General Aviation Airports Information Publication A-001 and appropriate individual state guidelines. This program should reflect the needs of the geographic area and the type of operation in which you are engaged. Review with local Law Enforcement as needed.

# B. Local Unit and Regional LEO Input

# 1. Work with Unit LEO and Regional LEO to develop the following:

- Security breach response procedures if not outlined above
- Aircraft theft and hi-jack response procedures
- Incident reporting protocol
- Challenge procedures intruders/unauthorized personnel

# 2. Washington Office Coordination:

- Pre-use inspection procedures for chemicals, retardants, fuels etc...
- Use of color coded shirts, ID badges etc...

# C. DEVELOP AND MAINTAIN A CONTACT LIST:

This should be a 24 hour per day list of contact personnel and phone numbers so that in the event of actual incident the crew of the aircraft can be informed. Be aware of crew rest limitations when preparing this list. A minimum set of contacts is presented below:

- Dispatch
- FMO
- AFMO
- UAO
- Coordination Center
- State Aviation Manager
- RAO
- LEO
- Local Police
- FBI
- Military
- Other emergency points of contact

# **Appendix A:**

# Discussion of Hand Signals for Airtanker Base Ramp Operations

# Appendix A: Discussion of Hand Signals for Airtanker Base Ramp Operations

# A. Discussion of Hand Signals for Airtanker Base Ramp Operations

The Parking tender is **an essential position on the ramp**. The proper taxiing of aircraft by hand signals at an airtanker base is a critical element of safety and efficiency. If done properly hand signals provide personnel and aircraft safety on the ramp, ease of ground operations of all types of equipment on the ramp, and keep radio frequencies clear for emergency traffic.

All airtanker base personnel whose job description requires, or who **may** be required to taxi aircraft due to fluctuating personnel demands during operations, must be proficient at taxi direction signals. It is equally important that taxi signals be standard at all airtanker bases since pilots understand the same signals. Hand signals universally understood by pilots are those used by the military. There is a tendency to "personalize" signals. However, this must be avoided since it leads to confusion. See Exhibit A-1 for a depiction of all standard hand signals.

Parking tenders should be equipped appropriately for easy identification and safety. Chapter 5 specifies required personal protective equipment. Additional insert-in-ear plugs are also recommended for all those working around the ramp, since a radio headset/microphone may not be sufficient hearing protection from the noise levels generated by some turbine aircraft.


Due to the loss of depth perception at night, these signals should be the same for day and night taxiing, with the addition of lighted wands for night operations.

Make sure your signals are clear at all times. When one wishes to expedite the movement of an aircraft, one should speed up the motions described above. However, the movement of aircraft in close quarters usually dictates that an aircraft be moved slowly since they are hard to stop. Remember, until a pilot knows the difference between your "slow" and "fast" motions, keep motions slow and apply this to all pilots.



**Note:** If in doubt as to a pilot's intentions or understanding of your signals, or if the pilot does not follow your directions, *stop* the aircraft in position. If the pilot is unsure about your directions, he/she will stop the aircraft in position.

Communicate Through Accurate, Visible Hand Signals.



Park Facing Me



Two Parking Tenders During Towing, Congested Operations, Etc.



When aircraft needs to be directed to a particular parking spot, such as a loading pit or overnight parking spot, the Parking Tender will be stationed so that he/she faces the aircraft's final intended parking position indicating such as by pointing straight up to straight down with both arms at full extension slowly in the vertical plane towards the front of one's body.

If necessary, look over one's shoulder to ensure the pilot is continually proceeding to the parking spot and to maintain eye contact.

When taxiing aircraft, it is important that the Parking Tender establishes and maintains eye contact with the pilot. One must remember that as a "tall" aircraft approaches the Parking Tender, that person passes below the cockpit horizon. **Move back** as the aircraft gets closer so that eye contact is maintained.


Use of an additional Parking Tender to guide an aircraft to the parking spot is highly recommended when there is considerable moving traffic, a crowded ramp, extensive taxiing is required, visibility is restricted, this is the first visit for the aircraft at the particular base, or a towing operation is being conducted.

# Moving An Aircraft Straight Ahead



The hand signal for moving an aircraft straight ahead is the raising and lowering of both hands in the vertical plane at the same time, arms bending at the elbows, upper arms held parallel to the ground and pointed from the sides of one's body.

Slowing an aircraft's speed is done by moving one's hands up and down slowly, from shoulder height to hip height, palms held downwards, until the aircraft is moving slowly enough for one to safely direct. At night, palms held downwards are difficult to see so one must point the wands towards the ground while performing this signal. Slowing An Aircraft Down



# **Hot Brakes**



Brake (or Engine) Fire



ENGINE / BRAKE FIRE Describes a large ligure hight with one hand and points to the fire with the other hand



# **Emergency Stop**



Occasionally quick stops on the runway and/or fast taxiing to the ramp result in hot brakes which are indicated by brake squeal, smoke from the main landing gear wheel assembly, or flames in the same area. The last two indications *dictate that this aircraft not be moved into the pit* if there is a possibility of the aircraft being disabled in the pit.

Instead, direct the aircraft to a clear parking area. If the aircraft is to be taxied into the pit, be alert to fire and tire explosion danger. Indicate to the pilot the hot brake condition by pointing a hand/wand at the hot brake and fanning one's nose with the other hand/wand.

If the condition worsens and a fire results, point a hand or wand at the now burning brake assembly and wave large, quick figure "8" motions in front of one's chest. Be alert to any emergency. Stop the aircraft in position if necessary. Note that this indication is the same for any fire.

Taxi or parking guidelines delineating the normal path to a spot should be painted on the ramp. This is not always possible, requiring that the Parking Tender be able to turn the aircraft with hand signals. The signal for a turn is pointing with one hand/wand to one main landing gear wheel and moving the other hand/wand, arm bending at the elbow, upper arm held horizontally and to one's side, slowly in the vertical plane.

To turn the aircraft left, point to the left main landing gear wheel with the right arm and move the left hand as described above.

To turn the aircraft right, point to the right main landing gear wheel with the left arm and move the right arm as described above.



Normal Stop is indicated by crossed hands/wands overhead.

*Emergency Stop* should this be necessary, is indicated by the stop signal moved rapidly up and down in front of one's face and shoulders. At night, crossed wands mean stop. If the aircraft does not respond to the emergency stop signal, *evacuate* the immediate area expeditiously.

#### Cut Engines



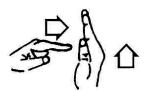
Insert Chocks



All Clear



**Connect APU** 



DISCONNECT APU



Start Engines

Upon stopping the aircraft in the desired spot, indicate to the pilot that he may shut down the engines by "cutting one's throat" with on hand/wand, the other hand/wand held behind one/s back.

Also indicate at this time that chocks are now or soon to be inserted under the wheels by moving the closed fist with thumb extended (hitchhiking signal)/wand pointing towards one's hips at hip height.

The "All Clear" signal will indicate to the pilot that the area is clear. Raise the right hand and hold steady above and out from the head.

When starting aircraft, an auxiliary power unit (APU) is sometimes required. To indicate APU connection, one points repeatedly with an index finger to a raised, flat palm of the other hand until the pilot acknowledges.

To indicate an APU disconnect at the end of the start sequence, one uses a fist with extended thumb (the hitchhiking signal) moving away from the raised, flat palm of the other hand. At night, pointing one wand and held vertically will be used for each respective signal.

The indicator to start engines is made by raising one hand above one's head at full extension and moving it in small circles slowly. The other arm is positioned behind one's back. At night a lighted wand will be raised and moved in small circles, the second wand held behind one's back. Pilots will acknowledge with a blinking taxi light or flashlight from the cockpit and starting will commence. To indicate clearance to start a particular engine, one points to an engine (it does not matter which one since the pilot will choose) and waves the other hand in small circles. The waving arm will be bent at the elbow with the upper arm held horizontally and to the side of one's body. Add a wand at night.

# **Appendix B**

# **Administration Forms and Reports**

# **Appendix B: Administration Forms and Reports**

# A. Introduction

This Appendix provides standardized Airtanker Base Operations Forms. Standardization helps to implement common procedures to meet safety, efficiency, fiscal management, and contract administration objectives. Standardized forms also provide a common basis for training development and presentation.

# B. Applicability

Forms described in this chapter are used to ensure uniformity of information for internal and external transmission. Select forms are for optional use (see Chart 3-1). For standardization between agencies, the mandatory forms should be used whenever they would benefit the agency or state in the compilation of information or when data or information will be transmitted to another office or agency.

These forms cover a broad range of contract administration and operational requirements relating to the management of an airtanker base and airtankers. The use and applicability of other contracting forms such as Contract Instruction, Notice to Proceed, etc., are discussed in agency contract administration guides.

Chart 3-1 summarized the ATB-series forms; the NFES number, and responsibility for completion and routing. The Airtanker Base Manager can use the chart as a quick-reference guide to form requirements.

The pages following Chart 3-1 provide specific information on the purpose, applicability, completion responsibility, instructions for completion, sources for inputs, and routing requirements.

It is recommended that Airtanker Base Managers obtain sets of all forms so that they may respond to different management requirements encountered.

# Summary of Airtanker Base Forms and Reports

# Requirements for Completion & Submission of Airtanker Base Management Forms Chart 3-1

Form Name	Purpose	NFES # IATBOG #	Individual Responsible for Completion	Frequency	Remarks
Airtanker Base Information Sheet	To provide information on each Airtanker base for inclusion in the Interagency Airtanker Base Directory	ATB-1	Airtanker Base Manager	Updated at end of each season	Forwarded to Regional, State, or Area Aviation Management for review and routing to project leader USFS Washington Office 11/1 annually. <b>Required</b> at NIFC to go to print on 12/1
Tactical Fixed-Wing Information Sheet	To provide Airtanker Base Managers with information concerning pilots and aircraft.	ATB-2	Airtanker Base Manager	Immediately after contract start. Multiple copies to Pilots for distribution to ATB Managers on arrival.	To be completed for all contract and agency- owned tactical aircraft (Airtankers, Air tactical, ASM/Leadplanes, Jumpships) at the start of the season. It should also be completed for transient aircraft and crews remaining overnight who have not previously supplied a copy to the Airtanker Base Manager.
Incident Information: Tactical Fixed-Wing	To allow the Airtanker Base Manager to document information relayed by Dispatch off ROSS/ Aircraft Resource Order, and to allow copies to be distributed to tactical aircraft pilots.	ATB-3	Airtanker Base Manager (usually by Radio Operator or Aircraft Timekeeper)	Upon dispatch of tactical Fixed- Wing aircraft	Information in the bold boxes (see ATB-3) to the pilot or aircraft manager prior to entry into the area of operations.

# Summary of Airtanker Base Forms and Reports Continued

# Requirements for Completion & Submission of Airtanker Base Management Forms Continued

Form	Durnaga	NFES # IATBOG	Individual	Frequency	Remarks
Form Name	Purpose	#	Responsible for		
Airtanker Crew Flight Record	To allow the Airtanker pilot to document on/off times for later reconciliation with the Airtanker Base Manager's record for the eventual entry onto the agency flight payment document.	ATB-3a	Completion Airtanker Pilot	Each time aircraft is on/off; Diverts to other incidents.	This form is the last part of the multiple-part set of Form ATB-3 Flight Resource Order: Tactical Fixed-Wing
Individual Airtanker Flight Record	To document departure and arrival times (on/off). The form is <i>hard card-</i> <i>stock</i> for entry of on/off times in <i>automatic-</i> <i>punch clocks.</i> The form is completed (manually from a UTC Clock or by Punch Clock) in its entirety. This information is <i>key</i> to maintaining accurate flight time and dispatch/reaction time records	ATB-4	Airtanker Base Manager (usually by Aircraft Timekeeper)	Each time aircraft is on/off.	One Flight Record is to be completed for each airtanker operating to and from the base. This form is used at bases utilizing a punch card clock and is supplemental to the Individual Airtanker Log.
Pilot Flight Time/Duty Day Cumulative Log	To provide the Airtanker Base Manager with a means of tracking pilot duty day and flight time, thus ensuring that limitations are not exceeded.	ATB-5	Airtanker Base Manager (usually by Aircraft Timekeeper)	Daily at end of operations	
Fixed-Wing Base Landing Fee Record	To summarize landings made by airtankers and is used to support payment made to airports by the Government.	ATB-6	Airtanker Base Manager (usually by Aircraft Timekeeper)	Each landing	Form should be completed from information contained on individual Airtanker Flight Record and/or the Airtanker Base Log, and/or flight payment documents.
Retardant Use Record	To provide the Airtanker Base Manager with a record of daily retardant use to support billing, payment and reporting documents.	ATB-7	Airtanker Base Manager (usually by Mixmaster)	Each load of retardant	Information is obtained from the Individual Airtanker Flight Record and/or Airtanker Base Log, and from automatic metering devices.

# Summary of Airtanker Base Forms and Reports Continued

# **Requirements for Completion & Submission of Airtanker Base Management Forms Continued**

Form Name	Purpose	NFES # IATBOG #	Individual Responsible for	Frequency	Remarks
Airtanker Base Log	To provide a summary of all Airtanker/Pilot Duty Day/Availability/Unavail -ability, Flight Time, Retardant Use, and applicable cost coding for later entry to flight and retardant payment documents. It also provides information for the Contract Daily Diary. Additionally, it is used to complete the Incident Fixed-Wing Base Daily Use and Cost Summary for individual fires.	ATB-8	<b>Completion</b> Airtanker Base Manager (usually by Radio Operator or Aircraft Timekeeper	As events, (dispatches, takeoff, landing and loading of retardant, etc.) occur	This form is the primary source document for information used to create most other forms. One copy is created for each airtanker working from the base. It is used to report information on airtanker use.
Incident Fixed-Wing Base Daily Use and Cost Summary	To fulfill reporting requirements of the Air Operations Branch on incidents to which a Type I or II Incident management Team has been assigned.	ATB-9	Airtanker Base Manager (usually by Aircraft timekeeper)	Nightly when base has been supporting a Type I or II Incident Management Team, or as requested.	Flight time costs are available off the Tactical Fixed-Wing Information Sheet(s) submitted by transient Airtanker pilots. Actual use is available from form ATB-4, Individual Airtanker Flight Record.
Airtanker Base Readiness evaluation	To identify and correct any safety or operational deficiencies related to the airtanker base or crew.	N/A.	Regional, Area, or State Aviation Management	Annually	Completed for all contract airtankers and crews stationed at permanent airtanker bases.
Agency Flight Payment Record	To document flight and other charges for payment to the vendor, or to document utilization of agency- owned aircraft.	OAS-23 or FS 6500- 122, or State Agency format	Airtanker Base Manager or Agency Pilot	Daily	

## Exhibit B-1: Example of Form ATB-1

## Airtanker Base Information Sheet – Base Name & FAA Identifier

	Base Name 8	<b>FAA Identifier</b>				
	Geographic Reg	ion and FS Region				
	Base	Address				
Fax Number						
	Email	Address				
County for Federal Travel Regulation						
BASE LOCATION ON FIELD – N, S, E, W, QUADRANT						
Base Operations		Phone Number at Airport				
Dispatch Office		Controlling Dispatch				
Manager		Airtanker Base Manager				
COR		Contracting Officers Rep				
Agency Contact F	requency	Agency FM frequency				
Airtanker Base Fr	equency	Base VHF Frequency				
	peration Authorized?	Large AT Ops plan in place?				
<b>SEAT Operations</b>	Authorized?	SEAT Ops plan in place?				
Hot Reloading Pro	ogram Authorized?	Agency Approved plan in	place?			
agreement limits - Facility directory r	<ul> <li>or – if the agency does no runway bearing strength.</li> </ul>	s section lists the agency ov t have an agreement, the pu	blished Airport			
Runway Weight	Runway Weight Limits	Pit Total	Parking Total			
Limits Single	Dual					
Known Hazards:	Self Explanatory					
Remarks: Self E	1 2					
Rev Date:		UPDATES OR CORRECTIONS				

#### Exhibit B-2: Example of Form ATB-2

# Interagency Airtanker Base Operations Guide **Tactical Fixed Wing Information Sheet**

Submit to Airtanker Base Manager Upon Arrival

# **ORDER INFORMATION**

Date		Make/Model	
Order No.		Ν	
Request No.		Т	

			Aircraft	Inforr	nation			
		Ту	be		-			Arrived
() Airtanker	( )	Leadplane	() Air Tac	tical	( ) Ot	her	( ) Lo	aded
							( ) Ur	loaded
Reg. Number	Cruis	se Speed	Fuel Type		Gross \	Veight	0	Contract Load
			Contract	Infor	mation			
Contractor				COR				
Phone					Phone			
Administrative B	ase			COR				
Agency				COR	Email			
			Cost Ir	form	ation			
Daily Avail.					t Hour Ra	ate		
Hour Av.					of Crew			
Ext. Av. Pilots				Subs	istence			
Ext. Av.				Othe	r Costs			
			Mainten	ance	ssues			
			Flight Cre	w Info	ormation			
				N	Iormal			Cumulative Flight
		Name	Duty Day		Hours	Da	ys Off	Time Last 5 Days
Pilo								
Co-Pilo								
Enginee								
Mechanic								
Othe								
Othe								
If RON, Pilots/M	lecha	anics Prefer:	( ) 1 Ro	om w	vith ( )	no. of b	eds	())Single rooms
			() Male	()	Female	() S	moking	() Non-Smoking
Crew Preferences and Remarks								

# Exhibit B- 3: Example of a Resource Order-Aircraft Form ICS-259-1

NUMBER		URC		DRDEF FT		2. INC	DENT/PRC	JECT NA	ME		3. INCIDE NUMBER	ENT/PROJ	ECT OR	DER	4. C	OFFICE REF	ERENC	E NUM	BER
DER					ONSE AREA	6. SE	C. TWN	N RN	IG Base	MDM	8. INCIDE	ENT BASE	/PHONE	NUMBER	9. J	URISDICTIO	ON/AGE	NCY	
TOR						7. MA	P REFEREN	ICE							10.	ORDERING	OFFIC	E	
ЪЕС	11. AIRCR	AFT INFO	ORMA			LAT.					LONG.								
RO.	BEARI			STANCE	BASE OR ON	NI All	R CONTACT	FRE(	QUENCY		d Contact	FREQU	JENCY	RELOAD BAS	E	OTHER A	IRCRAF	T HAZA	RDS
NCIDENT/PROJECT ORDER NUMBER																			
12. Reque	orderest Date		rom	Q T	RESOURCE R			Needed	Delive	То	Time	Agency	RES	OURCE ASSIGI		ETD	RELE	ASED	Time
Numbe			То	Ý			D	ate/Time	r To	From		ID	INLO			ETA	Date	То	ETA
				- 1					_										
										-									
				_					_										<u> </u>
									_										
				-															
										<u> </u>									<u>P</u>
				-					-		_								
13.		R RELA		1 1		ACT	ION TAKEN		1	1							N TAKE	N	
Req. N	No. Date	Time	e	To/From		AUI				Req. I	No. Da	ite Tin	ne T	o/From		70110			

13		RELAYED	)					RELAYED	1		
13. Req. No.	Date	Time	To/From	ACTION TAKE	N	Req. No.	Date	Time	To/From	ACTION	TAKEN
Request Number					R	EMARKS					
2. INCIDEN				IDENT PROJECT ORDER NO.						RDER COMPLETED BY	
2. INCIDEN	NI/PROJE		: 3. INC	IDENT PROJECT OKDER NO.	ESTIMATED COST				0		
								NITIALS		DATE	TIME

# Exhibit B- 4: Example for Form ATB-3

Incident Information Tactical Fixed-Wing								
Bold Boxes MUST B		eted Befo	ore Ai	rcraft Rel	ease			
		T		I				
Incident Name		Date		Time				
Order Number		P # or A	Ageno	y Billing I	Numl	oer		
Descriptive Location								
Response Area	/	Altimeter	Setti	ng		Base	Meridian	
Latitude								
Laulude								
Longitude								
Bearing	Distance	Э		From			Reload	
Air Contact				Frequence	су			
Ground Contact				Frequence	су			
Other A/C								
Hazards								
Request Numbers		А	4		А	8		
		А	5		А	9		
A 1 A 2 A 3		A	6		Α	0		
A 3		A	7					

Exhibit B- 5: Example for Form ATB-3a

# Crew Flight Time Log

On		On
Off		Off
	]	
On		On

On			
Off			

On	
Off	

On			
Off			

On		
Off		

On		
Off		

On	
Off	

On		
Off		

On		
Off		

On		
Off		

On		
Off		

On		
Off		

On		
Off		

## Exhibit B- 6: Example of Form ATB-4: Individual Airtanker Flight Record

Interagency Airtanker Base Operations Guide						Tanker No.		
Individual		r F	liaht R	ecord Ca	ard	-		
manada	Antanike		iigiitiit				Make/Model	
Airtanker Base	e and Agency							
Name	<u> </u>							
	Incident			Airport				Date and
Order No.	Project No.	Ga	llons	Identity	Time Flown			Time
						Cumula	tive	
Hourly Flight	Agency	0		<b>ET</b> .	Elapse Hours	Hours	1 ( 1	
Rate	Fire No.	Co	st-Gallon	From-To	(Hundredths)	(Hundre	eaths)	On and Off
\$								On Off
Φ								On
\$								Off
Ψ								On
\$								Off
<b>•</b>								On
\$								Off
								On
\$								Off
								On
\$								Off
								On
\$								Off
-								On
\$								Off
<u>_</u>								On Or
\$								Off
\$								On Off
φ								Off On
\$								Off
Ψ								On
\$								Off
- <del></del>								On
\$								Off
Remarks:	•							

# Exhibit B-7: Example of Form ATB-4a

Interagency	Interagency Airtanker Base Operations Guide Tanker No.									
					_					
Individu	al Airtan	ker Duty	Day and <i>I</i>	Availabili	ty Record	d l	Make/Model			
Airtanker Ba	Airtanker Base and Agency Name									
Date	Location	On Duty	Off Duty	Total Avail	Total EA	Tota	UA	Remarks		
		, í								
Remarks										

# Exhibit B- 8: Example of Form ATB-5 Crew Flight Time/Duty

Contract No.	Pilot Name	Make/Model	

Information From Last Log	Last Date(s) Off Duty	Cumulative Flight Hours Last 5 Consecutive Days on Duty

Insert Dates of Next 7 Days in Boxes at Right			
Actually On-Duty (Including Preflight)			
Add 14 Hours for Maximum Duty Day			
*Must Be Off-Duty at (On-Duty = 14 HRS)			
Actual Off-Duty Time (Including Debriefing)			
Add 10 Hours Mandatory Rest			
*Earliest Pilot Can Be On-Duty Tomorrow			
Cumulative Flight Time Previous 5 Days			
*Total Flight Time Today			
*Total Flight Time Last 6 Days (Including Preflight)			
Insert Dates of Next 7 Days in Boxes at Right			
Add 14 Hours for Maximum Duty Day			
Add 10 Hours Mandatory Rest			
*Earliest Pilot Can Be On-Duty Tomorrow			
Cumulative Flight Time Previous 5 Days			
*Total Flight Time Today			
Total Flight time Last 6 Days (Including Today)			

Flight Time	Duty Day	Rest	Days Off	Additional
8 Hours (Federal) 7 Hour (CDF)	14 Hours	10 Hours	2 in 14	A maximum of 42 hours flight time may be flown during any consecutive six-day period. When a pilot acquires 36 more flight hours in a consecutive six-day period, the pilot will be given the following 24 hour period off duty for rest, or in the continuous United States will be given the following full calendar day off for rest. Following any mandatory rest period, a new six-day cycle begins.

Exhibit B- 9:	Example Form ATB-6
---------------	--------------------

Interagency Airtanker Base Operations Guide

# **Fixed-Wing Based Landing Fee Record**

Approving	Agency Office:	Cigi					Duit
IUIAI		Sig	nature and	d Title			Date
Total							
				CL-215	43000 LBS		
				CL-415	43850 LBS		
				C130 (MAFFS)	97000 LBS		
				DC-7	102000 LBS		
				P3A	85000 LBS 95100 LBS		
				P2V DC-6	67000 LBS		
				S2-T	24800 LBS		
				DC-4	63000 LBS		
				S2F	24500 LBS		
#	Agency Billi	ng Code	Amount	Aircraft Operating			1000 LBS
	Account Su				S		
Date	Order No.	Billing	A/C	Landings	Landing	Total Cost	
	Incident			No. of	Cost of		
	Airtanker E	ncy	Page #				
	A interview D				Agreement # Payment #		

## Exhibit B- 10: Example of Form ATB-7

Interagency Airtanker Base Operations Guide

# **Retardant Use Record**

Airtanker Base Name and Agency     Date       Page     Name       Load     Time     Tanker     Order     Spec.       No.     No.     Code     Grav.     Refr.     LBS.     GAL.     Sheet     Comments       #     Incident     No.     Code     Grav.     Refr.     LBS.     GAL.     Sheet     Comments       #     Incident     No.     Incident     Grav.     Refr.     LBS.     GAL.     Sheet     Comments       #     Incident     Incident     Incident     Incident     Grav.     Refr.     LBS.     GAL.     Sheet     Comments       #     Incident     Incident     Incident     Incident     Incident     Incident     Incident       Incident     Incident     Incident     Incident     Incident <td< th=""><th>Netai</th><th>uant</th><th>JSE NEU</th><th>oru</th><th></th><th></th><th></th><th></th><th></th><th></th><th></th><th></th></td<>	Netai	uant	JSE NEU	oru								
Page         Image           Load         Time         Tanker         Order         Billing         Spec.         Refr.         LBS.         GAL.         Sheet         Comments           #         Image         Image <td></td> <td>/</td> <td>Airtanker</td> <td>Base Nan</td> <td>ne and Age</td> <td>ency</td> <td></td> <td></td> <td>Date</td> <td></td> <td></td> <td></td>		/	Airtanker	Base Nan	ne and Age	ency			Date			
Name       Name       Name       Name       Name       Name         Load       Time       Tanker       Order       Billing       Spec.       Refr.       LBS.       GAL.       Sheet       Comments         #       I									Page			
Load     Time     Tanker     Order     Billing     Spec.     Refr.     LBS.     GAL.     Sheet     Total     Comments       #     I <td< td=""><td></td><td></td><td></td><td></td><td></td><td></td><td></td><td></td><td>Name</td><td></td><td></td><td></td></td<>									Name			
Agency       Loads       Gallons       Comments         -<		Time		Order	Billing	Sp Gi	ec. av.	Refr.	LBS.	GAL.		Comments
Agency       Loads       Gallons       Comments         -<												
Agency       Loads       Gallons       Comments         -<												
Agency       Loads       Gallons       Comments         -<												
Agency       Loads       Gallons       Comments         -<												
Agency       Loads       Gallons       Comments         -<												
Agency       Loads       Gallons       Comments         -<												
Agency       Loads       Gallons       Comments         -<												
Agency       Loads       Gallons       Comments         -<												
Agency       Loads       Gallons       Comments         -<												
Agency       Loads       Gallons       Comments         -<												
Agency       Loads       Gallons       Comments         -<												
Agency       Loads       Gallons       Comments         -<												
Agency       Loads       Gallons       Comments         -<												
Agency       Loads       Gallons       Comments         -<												
Agency       Loads       Gallons       Comments         -<												
Agency       Loads       Gallons       Comments         -<												
Agency       Loads       Gallons       Comments         -<												
Agency       Loads       Gallons       Comments         -<												
Agency       Loads       Gallons       Comments         -<												
									· 	•	•	
Grand Total	Agenc	у			Loads		Gallo	ons	(	Comment	S	
Grand Total												
Grand Total												
Grand Total												
Grand Total												
Grand Total												
			Gra	nd Total								

Interagency Airtanker Base Operations Guide
Individual Aircraft Flight Log

<u>Airtanker</u>

Based At	Contractor	Date
Day Off	Pilot	Model
COR	Co-Pilot	Available Rate
Phone	Engineer	Flight Rate
Fax	Mechanic	Contract Gallons
Email	Reg. No.	

Leg	Incident	Order No.	Pay Code	From	То	Off	On	Time	Accum.	Cost	Gallons	Rate	Retardant

Available	Flight Time		Flight Cost
Unavailable	Retardant Gallons		Retardant Cost
Extended Standby	Landings	@	Landing Fees
RON	Other		Total Cost

Remarks for Diary	
Maintenance Performed	
Other Aircraft on Base	

## Exhibit B-12: Example of Form ATB-9

	DAII		ST SUM	MARY			Base Name and Agency					
Date												
Page												
Incident #1	ſ				Order No			Dhana				
Incident #1	ot				Order No. Pay Code			Phone Fax				
Incluent Contac					Fay Code			_rax				
				Flight	Retardant	Retardant	Landing	Extended				
Aircraft Ty	ре	Trips	Hours	Cost	Gallons	Cost	Fees	Standby	R.O.N.	A/C Total		
Totals												
						1	INCIDENT T	OTAL COST	-			
Incident #2					Order No.			Т. Г				
Incident #2	ct				Pay Code			Phone Fax				
					Fay Code			Fax				
				Flight	Retardant	Retardant	Landing	Extended				
Aircraft Ty	ре	Trips	Hours	Cost	Gallons	Cost	Fees	Standby	R.O.N.	A/C Total		
<b>├</b> ─── <b>│</b>												
Totals					1							
	L						INCIDENT TOTAL COST					

Notes:

US Forest Service	CUMU						
1. Forest/Unit	2. Base	(Reference	FSH 6308.11 3. Aircraft N		. Contract No., b	id item	
5. Contractor			6. Inclusive	dates this pay	yment period		
7. Availability Earnings							
a. Mandatory Period	Hou	rs At	\$	Total S	\$	_	
b. Pre/Post	Hou	rs At	\$		\$		
c. Optional Period	Hou	rs At	\$	Total S	\$	-	
d. Extended Standby	Hou	rs At	\$	Total S	\$	-	
e. Unavailable	Hou	rs					
8. Flight Hour Earnings							
Number of Hours		At	\$	Total S	\$	-	
9. Overnight Allowances for t	his period						
No. Crew-nights			\$	Total S	\$	-	
10. Other Contract Allowance							
Service Truck	Mile		\$		\$		
		At	\$	Total S	\$	-	
11. Deductions this period							
(excluding time discou	int)			- 9	\$	-	
				- (	\$	-	
12. TOTAL PAYMENTS THIS	INVOICE			9	<u> </u>	-	
13. Summary of Accumlated Totals To Date	Previous Total Hours	Previous Total Dollars	This Period Hours	This Period Dollars	Total Total	To Date Dollars	
	10013		110013	Dollars	Tiouis	Dollars	
a. AVAILABILITY (7)							
b. EXTENDED STANDBY (7) c. UNAVAILABILITY (7)							
d. FLIGHT (8)							
e. OVERNIGHT (9)							
f. MISC. ALLOWANCE (10)							
g. MISC. DEDUCTIONS (11)							
14. GROSS TOTAL PAID TO	DATE			\$	5		
15. Approved for the United State	s of America		16. Approved f			-	
Contracting Officer Represent			16. Approved for the Contractor Signature and Date (Optional)				
Previous edition is obsolete		(ove	۲)		FS	-6300-49 (3/1994)	

## Exhibit B- 13: Example of FS 6300-49

#### Interagency Airtanker Base Operations Guide Appendix B: Administration Forms and Reports

21. Flight Hour Information							22						
17.	18.	19.	20. Ex	Extended S			Fuel Price	Flight Photo Per Hr		22. Gal	23.	24. Remarks	
Mo.	Day	Avail.	Hours	Rate	Total	USFS	Other	Price	Per Hr (d)	Total	Retard	RON	2 I. Romano
			(a)	(b)	(c)	(a)	(b)	(c)	(u)	(e)			
											-		
<u> </u>													
<u> </u>													
<u> </u>													
<u> </u>													
25	. То	tal											
26. Summary Loc				ation	1	Hours Flo	own	Flight Arr	nount	1	Get Rstrd		
Region													
												. <u> </u>	
												. <u> </u>	
Other													
									<u> </u>			<u> </u>	
			тот	AL									

# Exhibit B-14: Aircraft Contract Daily Diary

			4 = -	20-	OT				Page	of	_
US Forest Service CONTRACT DAILY DIARY (Reference FSH 6309.11)			1. FC	JRE	:51						
			2. CO	ТИС	RACT NC	).					
3. PROJECT											
4. CONTRACTOR					5. CONT	RAC	TOR REPRE	SENTATIVE OF	N SITE		
6. GOVERNMENT OFFIC	CIALS ON SITE										
7. DATE	8. DAY OF WEEK	9. TIME ARRIV			IME		11. WEATH	HER			
			D	EPA	ARTED						
12. TEMPERATURE °F.	13. GROUND CONDITI	ON			14. CO	NTRA	CT TIME	15. DAYS USED	16. COMPLET	ION DATE	
Min. Max.											
17. TIME USED (%)	18. WORK COMPLETE	D (%) 19. WOR					CONTRACT		(X Appropriate Box acceptable - Exp		otive
21. CHANGE ORDERS/A	MENDMENTS ISSUED		20						SPEND/RESUME		
23. MATERIALS FURNISHE	D TO JOB SITE (Furnished F	By: G-Govt · C-Cont	··S-		24. LIST F		MENT ON SITE	- (Furnished by G	-Govt.; C-Cont.; S-Sı	ibcont.) > >	•
Subcont.) + +		<i>y.</i> e cov., e com	, 0		* *					Hours	1
				+	Туре		Contract	Item Number and	Location of Use	Used	+
											_
	MENTS DEDODTS CO			<u> </u>	26 WOE		S ON SITE			Num	hor
25. LIST CONTRACT PA	<u>em</u>	Prep	<u>Submi</u>		20. WUR	(NEK)	<u>Classific</u>	ation	PRIM		
27. GOVERNMENT PRO	VIDED SERVICES ADEC	QUATELY AND 1	TIMELY								
	NO - Explain in na	rrative									
28. NARRATIVE REPORT	Т										
29. SIGNATURE		30. T	ITLE						31. ADDTL SPAC	E NEEDED	
									(continued o	n 6300-21)	
Distribution: Original - C Previous editions of this		PROJ ENG							FS-	6300-20 (12/8	B5)

Exhibit B- 15: SAFECOM

# Safety Communiqué Form

				OAS-34 / FS 5700-14			
			REPORTE	ED BY: (optional)			
			Name:				
			E-Mail:				
	-		Phone:				
SAFECO	M 🎜		Cell Phone	<u>.</u>			
SALLOU			Pager:				
Aviation Safety Communi	que	Sectored.	Organizati	ion <sup>.</sup>			
			Organizati				
				nitted: mm/dd/yyyy			
EVENT			Dute Subh				
Date: mm/dd/yyyy	Local Tin	ne: hhmm In	uries: Y/N	Damage: Y/N			
State:	Location:			Duninger 1710			
State.		City. Lat/Long	or Fire Name)				
<b>Operational Control:</b>	(		, , , , , , , , , , , , , , , , , , , ,				
Agency:							
Region:							
Unit:							
MISSION (* see look-	up tables)						
Type: *		Other:					
Procurement: *		Other:					
Persons Onboard:		Special Use: Y/N Hazardous Materials: Y/N					
Departure Point:		Destination					
AIRCRAFT (* see look	k-up tables)						
Type: * Tail #		Manufacturer	she	Model:			
Owner/Operator:		Pilot:					
NARRATIVE: (A brie	n of the event	)					
			, 				
CORRECTIVE ACTION: (What was done to correct the problem)							

#### SAFECOM FORM INSTRUCTIONS

**The Aviation Safety Communique (SAFECOM) database** fulfills the Aviation Mishap Information System (AMIS) requirements for aviation mishap reporting for the Department of Interior agencies and the US Forest Service. Categories of reports include incidents, hazards, maintenance, and airspace. The system uses the SAFECOM Form OAS-34/FS-5700-14 to report any condition, observation, act, maintenance problem, or circumstance with personnel or aircraft that has the potential to cause an aviation-related mishap. The SAFECOM system is **not** intended for initiating punitive actions. Submitting a SAFECOM is **not** a substitute for "on-thespot" correction(s) to a safety concern. It is a tool used to identify, document, track and correct safety related issues. A SAFECOM **does not** replace the requirement for initiating an accident or incident report.

These instructions and helpful hints are intended to make the process of submitting a SAFECOM as easy as possible. If you need assistance, please don't hesitate to call the Forest Service at (208) 387-5285 or the Aviation Management Directorate, Aviation Safety (formerly OAS) at (208) 433-5070. After the completion and submission of your SAFECOM, your data will be stored in a central database that is shared on an interagency basis. Therefore, you only have to submit one SAFECOM per event.

The **REPORTED BY section** is associated with the person <u>submitting</u> the SAFECOM. All of these fields are optional. However, this contact information is extremely helpful if it becomes necessary to follow-up with the submitter on a particular issue. This section asks for the name of the person reporting the event, their contact information and the organization <u>they</u> work for. If you choose to submit your name or any other information in this section, it will not appear on the SAFECOM that is available to the general public.

The **EVENT** section asks for the "when" and "where" in addition to damage or injuries. Enter the **Date** in the **mm/dd/yyyy** format, and then enter the **Time** using the 24-hour time format **hhmm.** Note that the date is a required field and both the date and time fields will only accept numeric characters. Were there any **Injuries**? **Yes** or **No**. If you select **Yes**, please explain in the narrative. Was there any **Damage**? **Yes** or **No**. If you select **Yes**, please explain in the narrative. The next field in this section is the **State**, which applies to the state where the <u>event</u> occurred. Note that the **State** field is a required entry. In the **Location** field enter the airport, name of the fire or lat and long. The next three selections identify the Agency, Region or State for USDI and the Unit that had operational control of the mission at the time of the event. These selections determine which organization(s) will receive initial notification that a SAFECOM has been entered into the database. From the look-up table select the **Agency**. From the next lookup table select the **Region** for USFS or **State** for USDI. Next, select the **Unit** from the look-up table if it applies. See examples below:

Agency: Bureau of Land Mgt	Region: Alaska State Office	Unit: Glenallen FO
Agency: Forest Service	Region: Region 2	Unit: San Juan NF

The **MISSION** section asks for information that describes the mission at the time of the event. In the **Type** field, use the look-up table to make a selection that <u>best</u> describes the mission that was being performed. Use the **Other** field if you need to further identify the mission or if nothing is available from the look-up table that actually describes the mission. In the **Procurement** Field, enter how the aircraft you were utilizing was procured from the look-up table. Use the **Other** field to further identify procurement if necessary. Under **Persons**  **Onboard**, enter the total number of people on the aircraft, which includes the pilot(s), all flight crew personnel and passengers. Was the mission **Special Use**, **Yes** or **No?** Many of our missions are special use. In fact, almost all fire missions are considered special use as well as animal counting, herding, eradication, etc. Were there **Hazardous Materials** onboard, **Yes** or **No?** In **Departure Point**, enter where you departed from, an airport or helibase for example and under **Destination**, enter the intended destination, which could be an airport, fire name or helispot.

The **AIRCRAFT** Section generally applies to the aircraft you are utilizing. <u>However</u>, in the event of an airspace intrusion, conflict or near mid-air, enter as much information as possible about the <u>other</u> aircraft. If there are multiple aircraft involved, list the other aircraft in the narrative section. In the **Type** field, enter the aircraft type from the look-up table. In the **Tail** # field enter the tail number of the aircraft beginning with N for US Registered and C for Canadian Registered aircraft. Please do not enter the Tanker, Jumper or Helicopter number unless that is all you have. In the **Manufacturer** field, select the manufacturer from the look-up table. In the **Model** field, enter the model number without any spaces or hyphens for example, 206L3, DC6, PB4Y2. In the **Owner/Operator field**, enter the name of the agency if the aircraft is an agency fleet aircraft (ie USFS, USDI, etc) or the name of the vendor operating the aircraft if it is contracted. In the **Pilot** field enter the pilot's name, first name then last name.

In the **NARRATIVE** section give a brief description of the event with the facts and outcome of the event. Elaborate on any previous blocks above as necessary.

In the **CORRECTIVE ACTION** section give a brief description of the corrective action that was taken in an effort to prevent the event from reoccurring. Remember, submitting a SAFECOM is not a substitute for resolving the problem and taking on the spot corrective action. SAFECOMS are for tracking and trending purposes.

Accidents and Incidents-With-Potential (IWP) must be reported immediately via the most expeditious method in accordance with the Interagency Aviation Mishap Response Plan. A SAFECOM should be completed later, but it is not to be used as an initial notification method.

The SAFECOM should be routed through the local unit aviation officer or can be faxed to Aviation Management Directorate, Aviation Safety at (208) 433-5007 or USFS at (208) 387-5735 ATTN: SAFETY or entered directly on the internet at <u>www.safecom.gov</u>

#### Exhibit B-16: Aircraft Mishap (OAS-77/FS 5700-28)x

Interagency Airtanker Base Operations Guide

# **Initial Report of Aircraft Mishap**

Airtanker Base and Agency Name

If the aircraft mishap involves *damage* or *injury*, notify the appropriate DOI or USFS Aviation Safety Office (ASO) *Immediately* by the most expeditious means available.

#### DOI-USFS Hour Aircraft Accident Reporting Hot Line: 1-800-4Mishap or 1-888-464-7427

	Name of Person Making This Report					Title	Title		
1	Phone		Location	Location					
	Mishap Date			Time					
	Location								
2	Nearest		Hospital		Phone	Phone			
	Airport				•				
	Brief Description	of Mishap	)				·		
3									
		Occupa	ants		Employed E	By	Injuries		
	Pilot						Yes	No	
	Co-Pilot								
	Passenger								
	Passenger								
4	Passenger								
	Passenger								
	Passenger								
	Passenger								
	Passenger								
	Type Aircraft	No:							
5	Owner/Operator								
	Damage	Yes⊡	No 🗆						
6	6 Other Agencies Involved								
	Local Actions Taken - Planned								
7									

# Appendix C

# Emergency Response and SAFECOM Reporting

## Appendix C: Emergency Response and SAFECOM Reporting

#### A. Introduction

Time is an extremely critical factor in responding to overdue, missing, or downed aircraft. Personnel responsible for aircraft flight following cannot justify any delay in initiating emergency response procedures based on the possibility that a pilot has forgotten to perform a check-in. Immediate positive action is necessary; the longer the delay in locating the overdue or missing aircraft, the less chance the occupants have to survive an accident.



Warning: Someone's life may depend on your actions.

#### B. Emergency Response Preparedness Plan

#### 1. Local Unit Responsibility

Each local dispatch or other flight following office should have an Aircraft Accident Preparedness Plan or Aircraft Crash, Search, and Rescue Guide. Information in the plan or guide on emergency response procedures should be pre-completed in the event of a mishap.

#### a) Purpose

The purpose of the plan is to establish standard emergency response procedures that local line officers will follow in all cases when an aircraft meets applicable criteria of overdue, missing, or downed. (See Glossary)

#### b) Applicability

The plan will be used in situations where an aircraft meets overdue, missing or downed criteria.

#### c) Contents

Emergency response plans and guides may be formatted in a variety of ways, provided the individual making the initial response to the emergency can easily reference the appropriate situation and then follow a generic checklist of actions to be taken for that situation.

#### 2. Airtanker Base Manager Responsibility

The Airtanker Base Manager should annually review and update information in the unit's Emergency Response Plan or the local Aircraft Crash, Search, and Rescue Guide.

#### C. Emergency Response Procedures

#### 1. Local Unit responsibility

A "*Mayday Call*" indicates that the pilot of an aircraft is experiencing an in-flight emergency. The dispatcher or Aircraft Base Radio Operator must listen closely, since the pilot may be relaying location information essential to the dispatch of rescue services.

For this reason, a dispatcher or Base Radio Operator must always be on duty at the radio during mission-type flights. Fixed-wing base personnel should also closely and continuously track the aircraft's location so that accurate location information can be relayed in an emergency. A Flight Following Log, accomplishes this tracking. (Depending on the geographic area, type of mission and Mobilization Guide direction, flight following may be accomplished by other means such as an IFR flight or AFF).

After receiving a mayday call, the Radio Operator should attempt to contact the aircraft to determine the nature of the emergency. If the aircraft has landed safely and there is no need to order emergency services, then the responsible Unit Aviation Manager or Airtanker Base Manager should be contacted and appropriate action taken.



**Important Note:** During an emergency situation involving an overdue, missing, or downed aircraft, close coordination between the local unit dispatch office and the base is critical to the success of the search and rescue operation.

#### D. Incident, Hazard and Accident Reporting

#### 1. Definitions

These definitions supplement those found in the Glossary. These may vary slightly among agencies, but are generally applicable to all agencies.

#### a) Aviation Hazard

An aviation hazard is any condition, act, or set of circumstances that compromise the safety of personnel engaged in aviation activities. These hazards may address, *but are not limited to,* such areas as:

- Deviation from policies, procedures, regulations, and instructions as contained in Manual and Handbook releases, Interim Directives, standard operating guides, etc.
- Handling and/or transporting hazardous materials
- Flight following
- Deviation from planned operations, flight plan, type of use, (for example, general to special-use)
- Failure to utilize Personal Protective Equipment or Aviation Life Support Equipment.
- Inadequate training, or failure to meet training requirements
- Failure to utilize load calculation and/or manifests correctly
- Weather conditions
- Ground operations
- Pilot procedures
- Fuel contamination
- Unsafe actions by pilot, aircrew, passengers, or support personnel

#### b) Maintenance Deficiency

A maintenance deficiency is a defect or failure causing mechanical difficulties encountered in aircraft operations, not specifically identified as an incident or aviation hazard.

#### c) Aircraft Incident

An occurrence, other than an accident, associated with the operation of an aircraft that affects, or could affect, the safety of operations. Aircraft incidents are documented on Form FS-5700-14, SAFECOM: Aviation Safety Communique, which is also approved for interagency use. Examples of incidents are:

#### (1) Injury to Personnel

#### (2) Injury requiring only first aid

#### (3) Damage to Aircraft

The FAA has set criteria to determine whether damage to an aircraft is an accident or an incident. When in doubt, respond to the occurrence as if it were an accident. The accident investigators will determine whether the occurrence is classified as an incident or accident.

#### (4) Forced Landing

A landing necessitated by failure of engines, systems, or components, which makes continued flight impossible, and which may or may not result in damage or injury.

#### (5) Precautionary Landing

A landing necessitated by apparent impending failure of engines, systems, components, or incapacitation of the flight crew, which makes continued flight inadvisable.

#### (6) Aircraft Ground Mishap

A mishap in which there is no intent to fly; however, the power plants are in operation and damage incurred requiring replacement or repair of propellers, tires, wheels, wing tips, flaps, etc., or an injury requiring first aid.

#### (7) Ground Damage to Aircraft

A mishap not specifically addressed as an incident above, where the aircraft or component incurs damage requiring repair or replacement before flight. Power plants may or may not be in operation.

#### (8) Near Mid-Air Collision

When airborne aircraft encroaches within 500 feet of another airborne aircraft, or a pilot or crewmember determines that a collision hazard existed between two or more aircraft.

#### d) Accident

The accident definitions are lengthy and fairly technical. If in doubt as to whether the occurrence was an incident ("Damage to aircraft") or an accident, treat it as an accident. The investigation team will make the final determination as to classification. See FSM-5720.5

#### 2. Procedure for Utilizing Agency Forms

The agency with operational control of the aircraft at the time of the occurrence will complete a SAFECOM (incident/hazard form) and submit it through its agency channels. Use Form FS 5700-14 for USFS or DOI incidents, and applicable state and local formats.

a) SAFECOM Form and Instructions found in Appendix B, Exhibit B-15

# **Appendix D**

# Minimum Equipment Required or Recommended at an Airtanker Base

# Appendix D: Minimum Equipment Required or Recommended at an Airtanker Base

#### I. <u>Required Equipment</u>

QUANTITY	ITEM
-	Fire Extinguisher, aircraft type, NFPA 407, 2-13.4 and NFPA 410, 8, 8-2 standards require each aircraft ramp have a wheeled fire extinguisher with a rating not less than 80BC and a capacity of not less that 125 pounds (55kg) at intervals of 200 feet (61m). (One for each pit.)
1	Outside Audio System (public address)
1	Telephone System with a minimum of two lines – not required in Alaska
2	Handheld radios with headsets for ramp personnel – ANR or noise canceling
1	Dispatch radio system – VHF-AM and VHF-FM
1	Gasoline powered backup retardant pump
1	Chock blocks for each aircraft
1	First Aid Kit – 10 person minimum
2	Body Fluids Barrier Kit
2	High visibility vests for each Parking Tender
1	VCR/DVD with monitor for training
1	Organizational chart board
1	FAX machine – plain paper type
1	Computer and printer with Internet access to obtain critical safety information,
1	agency/incident mail, and SAFECOMs. Safety signs as required to meet OSHA/State regulations
1	OSHA and NFPA 30 certified flammable liquids storage cabinet
1	Labor/Civil Rights/OSHA poster to meet Federal/State regulations
1	Material Safety Data Sheets and binder to meet OSHA/State regulations
1	Wash down water/retardant collection containment or collection system
1	Spill containment kit for fuel and other chemical spills
1	Current Flight Hazard Map
1	Refractometer, labels, and packaging to meet NFES:# 1245 LA/QA for fire retardant

QUANTITY	ITEM
1	Copy machine*
1	Programmable scanner
1	Microwave oven*
1	Air compressor
1	Pressure washer
1	Forklift and/or hand truck
1	Refrigerator*
1	Vacuum Cleaner
1	Ice Maker (Forest Service may use bagged ice locker minimum 500 pounds)*
1	Large capacity coffee maker
1	Battery Charger
1	Ladder (6 foot minimum)*
1	Washer and dryer*
1	Erasable briefing board*
1	Easel and paper
1	Electrical outlets (for each loading pit). Class A installation or as required by
1	local code* Assorted automotive type tool kit
1	Bicycle
1	Lock out, tag out kit*
1	MSDS 'Right to Know' station*
1	Eye/Shower wash stations*
1	Mass flow meter for each loading pump with a LCD readout at each nozzle that reports in pounds and switches to turn the pump on and off.

## II. <u>Miscellaneous Parts and Supplies</u>

\_\_\_\_\_

QUANTITY	ITEM
1	Aircraft loading valve (3 inch camlock)
1	Pipe Wrench (36" aluminum)
6	3 inch Gaskets
6	4 inch Gaskets
2	3 inch female camlock-to-female thread fittings
2	3 inch female camlock-to-male thread fitting
2	3 inch male camlock-to-female thread fittings
2	4 inch female camlock-to-female thread fittings
2	4 inch female camlock-to-male thread fittings
2	4 inch male camlock-to-female thread fittings
2	4 inch female camlock-to-male thread fittings
2	3 inch sections of loading hose
1	4 inch Section hose (for non permanent plumbed bases)
1	Jar Petroleum Jelly
1	Spare refractometer
1	Banding tool kit
5	Hose carts

# **Appendix E**

# **Retardant Hot-Loading Procedures**

## Appendix E: Retardant Hot-Loading Procedures

#### A. Objectives

The objective to this Appendix is to provide safe and viable reference procedures for loading aircraft with fire retardant chemicals without fully shutting down all of the aircraft's engines.

#### B. Definition

Hot-loading is the loading of an aircraft with retardant with one or more engines running.

#### C. <u>Purpose</u>

The introduction of turboprop aircraft necessitated some fundamental changes in retardant loading procedures. Originally hot-loading was authorized as a procedure to load aircraft without shutting down all of the engines. The original intention was to prevent adverse impacts on aircraft systems, not to decrease response times.

The hot-loading procedure requires an approved base plan, trained personnel, and concurrence by both the flight crew and base personnel. If either the flight crew or base personnel elect not to hot-load, the procedure is not done. Hot-loading is an approved procedure, and if used must be done properly, safely, and addressed in the base supplement specific to the base that is performing the hot-loading. These procedures may be applied to the other aircraft listed below provided necessary authorizations are in place.

#### D. Applicability

In order for a specific airtanker to be hot-loaded, the local Base Supplement must contain an operations plan and authorization to do so from an appropriate level of an agency's aviation management.

#### E. <u>Responsibility</u>

Each agency's aviation staff remains responsible for implementing a safe and effective hot-loading procedure for each authorized airtanker. Responsibility for compliance with the requirements and procedures outlined within this plan rests with each agency, including the personnel in these procedures. Airtanker loading

operations are hazardous under normal conditions. Hot-loading intensifies the degree to which personnel must adhere to these procedures.

Training may be accomplished utilizing the *Turbine-Engine Aircraft Hot-Loading Video* along with the part of the Base Supplement that addresses hot-loading training and safety procedures.

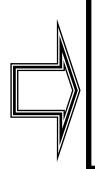
#### F. Procedures

This procedure should be used for all loading operations for approved airtankers. The Parking Tender/Engine Guard is not necessary during loading operations if **all** engines are shut down.

#### 1. Initial Shut-Down

The airtanker will be shut down for the first loading at an airtanker base from which this airtanker has not previously operated in the current season. At the discretion of the Base Manager airtankers may be required to shut down to train personnel unfamiliar with the aircraft or procedure. Flight crews will review procedures and equipment specific to that aircraft with the retardant ramp personnel including:

- Hot-loading procedures
- Ramp traffic flow
- Base safety considerations
- 2. Procedures Common to Airtanker Hot Loading
  - **Prior to the airtanker entering the loading area(s)**, the pilot will contact the Parking Tender/Ramp Manager on the appropriate Airtanker Ramp Frequency for loading pit assignment.
  - The Parking Tender will be properly equipped with a high-visibility vest, PPE, and a hand-held VHF radio. When radio communication is established with the airtanker pilot, the Parking tender/Ramp Manager will direct the aircraft to the appropriate loading pit.



**Note:** At contract retardant loading bases, the Ramp Manager/Parking Tender must be an agency employee trained in parking tender procedures, and *not* a retardant contractor employee.

There may be hot-loading situations where radio communications between the Pilot and Parking tender cannot be established. Hot-loading can be accomplished by the Parking Tender establishing eye contact with the Pilot and utilizing standardized hand signals (see Appendix A).

- Entry into the loading pit will be in full compliance with the applicable turning radius of the make/model of the airtanker being directed. Parking of the aircraft must include consideration for unloading the forces on tandem wheels and tires. For the C-130 / MAFFS, the final parking spot will provide room for the airtanker to pull straight ahead for at least ten feet.
- Flight Crew Parking Action. With the airtanker positioned in the loading pit, the pilot places the propellers in "ground idle" (flat pitch), then shuts down the two engines on the side from which the aircraft's being loaded.



**Note:** These actions apply to all aircraft approved for hot-loading. Both engines on the S2 remain running during hot-loading is so approved.

#### 2. Parking Tender Action

- The Parking Tender/Ramp Manager will take up a position to the front and side of the running engine(s) within a safe area in the vicinity of the running engine providing the maximum view of the engine(s) and cockpit, and will remain in communication (radio or hand signals) with the pilot.
- The Parking Tender/Ramp Manager must establish that the area is clear and receive a positive signal from the pilot to begin loading. The Parking Tender/Ramp Manager will then signal the reloading crew to begin. The signal may be given by an established hand signal, or by VHF radio on the appropriate ramp frequency.
- If personnel or equipment is observed approaching the running engines(s), the Parking tender/Ramp Manager will immediately instructs the pilot to shut down the engine(s).
- Loaders will remain clear of the aircraft until the Parking tender/Ramp Manager signal has been given to commence loading.

#### 3. Loading of Retardant

#### a) General

- Radio communications or eye-to-eye contact and hand signals between the pilot and Parking Tender/Ramp Manager will be maintained throughout the retardant loading operations.
- The Parking Tender/Ramp Manager *must not* allow anyone to approach the aircraft until after the props have stopped wind milling on the engines that are shutdown.
- Loaders will approach and depart the aircraft from the rear of the wing.

#### b) C-130 Specific Procedure

When loading aircraft with no external load indicators, a designated flight crew member will continuously monitor tank filling visually from inside the aircraft and will signal loaders to confirm tank capacity level has been reached or the total pounds delivered have been reached as recorded by a mass flow meter prior to the flight crewperson's signal from within the aircraft. With external quantity indicators installed, the loading crew will load to the desired number of pounds of retardant or if under weight, verify that the tank capacity has been reached.

#### c) S2-T Specific Procedures

The following are general procedures; refer to the California Department of Forestry and Fire Protection 8300 Aviation Handbook for more specific guidance.

- During loading, the ramp Manager/Parking Tender will remain on station near the left or right wing tip in full view of the Pilot and Loader.
- The Ramp Manager/Parking Tender obtains permission from the pilot to load when the aircraft is ready.
- The Ramp Manager/Parking Tender signals the Loader when ready, so that the Loader can activate loading port levels.
- When the load reaches within 200 gallons of the pilot's requested load or the warning horn sounds the loader reduces the flow if possible.
- The loader observes the loading lights at the tail of the aircraft and if a mass flow meter is present, monitors the total pounds.
- When the load weight is reached the top light illuminates, the aircraft is full and the loader stops the flow.

#### d) SEAT Specific Procedures

The following are general procedures. Refer to the Interagency Single Engine Airtanker Operations Guide for more specific information.

- The Pilot usually determines when the appropriate load has been reached and will indicate when to cease loading.
- The Pilot will report fuel on board to ATBM prior to each flight.

#### 4. Releasing the Aircraft

#### a) General

- After the loading pump is shut down the loading crew will close the loading valve, disconnect the loading hose, and move it and themselves to the designated safe area. Then the Loaders will signal that the hose is clear.
- The Parking Tender/Ramp Manager will notify the pilot by radio or hand signal when the hose and loading crew are clear of the aircraft.
- The Parking Tender/Ramp Manager will take up a position that will allow a view of both sides of the aircraft and be in clear view of the pilot. The Parking Tender/Ramp Manager will then either use hand signals or communicate by the VHF radio that the engines on the loading side are clear to start.
- The airtanker will be cleared to exit the loading pit after the Parking Tender/Ramp Manager has determined that all obstructions and hazards are clear of the aircraft and the loading crew is in the designated safe area free from propeller blast.

#### 5. Emergency Procedures

#### a) Fire

The Parking Tender will notify the pilot by radio that there is a fire. If the radio fails, the Parking Tender will face aircraft and point to the fire with one hand while drawing a figure-eight in the air with the other (see Appendix A). Fire extinguishers will be discharged to extinguish an engine fire only at the direction of the pilot or flight crewmember. If a fire persists, follow established base emergency procedures.

#### b) Communications Loss

The Parking Tender will secure eye-to-eye contact with the pilot and pat earphones followed by thumbs down signal. The Parking Tender will continue to use hand signals if no radio is available. If the aircraft radio is inoperable, the aircraft will be shut down until repairs are made.

#### c) Situation Requiring Engine Shut-Down

If a situation requiring engine shutdown occurs, the Parking Tender will notify the pilot by radio or hand signal drawing index finger across the throat.

#### 6. Safety Awareness

Airtanker base personnel have conducted safe and effective airtanker loading operations for many years; however, the very nature of this type of operation has created many safety hazards. The airtanker industry has undergone a transition into aircraft equipped with powerful, noisy turboprop engines creating new hazards and reasons for an updated Airtanker Ramp Safety Plan and Loading Procedures.

- Operating vehicles
- Aircraft and machinery
- Wet slippery surfaces due to retardant spills or wash down
- Obstructions such as hoses and tools on walkways and vehicle routes
- Congestion due to limited operating space
- Blowing dust
- Prop blast
- Very high noise levels

#### a) General Precautions

- Only qualified persons will perform aircraft and loading operational functions.
- Only essential personnel will be allowed in the loading area during hotloading procedures.
- No personnel are to be involved in activities on the side of the aircraft adjacent to the operating engines. This might require preplanning at bases with wing tip to wing tip loading pits.

- **Never** walk beneath, between, or in close proximity to aircraft propellers turning or stopped.
- **Do not** approach aircraft until the engines have been shut down on the loading side, and the Parking Tender/Ramp Manager has signaled the aircraft clear for loading.
- When possible *avoid* the area to the rear of the aircraft while the engines are running due to hazards such as propeller blast, dust, debris and fumes except for the S-2T.
- **Be aware** That fumes from raw fuel can ignite

#### b) P-3 Precautions

- The APU on a P-3 is located near the nose on the right side. Personnel should be careful not to approach that side of the cockpit.
- Ramp personnel must remember that aircraft length exceeds wingspan. Caution must be used when operating in tight spaces to prevent the swinging tail from striking objects cleared by the wing tip.
- Remember that this aircraft has a low wing. Personnel operating around the P-3 should use caution since the aircraft may settle during loading.
- Prop blast from departing aircraft may create flying debris.

#### c) S-2T Precautions

- Exhaust from running engines
- High noise levels
- Lack of prop blast
- Prop blast and flying debris when aircraft pulls out of the pit.
- Always stay behind the wing (except for ramp parking)

#### 7. Safety Equipment

The protective equipment outlined in the Interagency Airtanker Base Operations Guide will be worn at all times.

#### 8. Aircraft Description and Specifications

For further information concerning the airtankers discussed in this Appendix, see Appendix J, *Airtanker and Tank Systems.* 

Information concerning airtanker specifications is outlined in Appendix G Airtanker Identification.

## **Appendix F**

## **Airtanker Base Fire Readiness Review**

## Appendix F: Airtanker Base Fire Readiness Review

#### Exhibit F-1

Airtanker Base Fire Readiness Review							
Team Conducting this Evaluation							
Name	Agency	Phone / Email					

## Table of Contents

Section	Title	Pg. #
Α.	General	
В.	Base Facilities and Communications	
С.	Planning and Administration	
D.	Ramp Operations	
Ε.	Retardant Operations	
F.	Airtankers	
G.	Personnel	
Н.	Safety and Security	
Ι.	Summary	
J.	Evaluators Signatures	

Routing					
Title	Signature				
Forest Service FMO					
State FMO/Range Unit					
BLM FMO					
BLM State Aviation Manager					
Geographic Aviation Unit					
National FW Specialist					
Regional Airtanker Base Specialists					
State Airtanker Base Specialist					

Section: A. Genera	al	
Base Name: Managing Agency:	Types of Operations Conducted         Airtanker         SEAT         Helitanker         Air Tactical         Smokejumper         Other	
Has the information for this base been updated in the Interagency Airtanker Base Directory for this year?	Yes No	

Position	Name	Contact Number
FEDERAL AGENCY	USFS	
Airtanker Base Manager		
Asst. Airtanker Base Manager		
Airtanker Base Technician		
Airtanker Base Technician		
Federal Airtanker Contract COR		
Federal Airtanker Contract Inspector		
Retardant Contract COR		
Retardant Contract ACOR		
Retardant Contract Inspector		
Mixmaster		
Mixing Crew Member		
Ramp Manager		
Parking Tender		
Retardant Loader		
Aircraft Timekeeper		
Aircraft Base Radio Operator		
Other Position		
Unit Aviation Officer		
Unit Fire Management Officer		
STATE AGENCY		
Airtanker Base Manager		
Asst. Airtanker Base Manager		
Airtanker Base Technician		
State Airtanker Contract Inspector		
Mixmaster		
Mixing Crew Member		
Ramp Manager		
Parking Tender		
Retardant Loader		
Aircraft Timekeeper		
Aircraft Base Radio Operator		
Other Position		

## **Section: A General Continued**

Position	Name	Contact Number
RETARDANT VENDOR		
Base Foreman		
Asst. Foreman		
Mixing Crew		
Mixing Crew		
Loading Crew		
Loading Crew		
Loading Crew		
AIRTANKER VENDOR		
Pilot in Command		
Second in Command		
Relief Pilot in Command		
Engineer		
Relief Engineer		
Mechanic		
Relief Mechanic		
AIRTANKER VENDOR		
Pilot in Command		
Second in Command		
Relief Pilot in Command		
Relief Second in Command		
Engineer		
Relief Engineer		
Mechanic		
Relief Mechanic		
	NOTES	

Item	Evaluation Criteria	YES	NO	Remarks
A1	Does the base have on site staffing 7 days a week during fire season? If yes how many persons?			
A2	If the base is not normally staffed when an airtanker is not on site how much lead- time is needed to open the base?			
A3	Are there persons designated as "on call" to open the base? What options are planned if they cannot be contacted?			
A4	Does the base manager have collateral duties during fire season?			
A5	Is there an assistant base manager?			
	How is the base staffed when the base manager is away (days off, sick or vacation)			
A6	How are the Mixmaster and loader positions filled? Vendor or Agency?			
A7	How are the ramp oversight and timekeeping positions filled? CWN or day-to-day staff?			
A8	Are adequate personnel available to meet the requirements of base staffing per R6 letter?			
A9	Do detailers staff the management of the base?			
NOTE	ES			
┝────				

## **Section: B. Base Facilities and Communications**

Item #	Evaluation Item/Criteria	Yes	No	Remarks
B1	Does the base's operations area have adequate space for the number of personnel working there and for intended operations?			
B2	Does the operations area provide adequate visibility of arriving and departing aircraft?			
B3	Is the operations area well organized (materials and references accessible and labeled, maps on wall, etc.)?			
B4a	Is there a backup power system at the base for the operations office?			
B4b	Is there a backup power system for the retardant plant?			
B5	Is a Communications Plan posted in both Operations Office and Pilot Ready Room, and are frequencies (Initial Call-in, Airnet, Forest/Field office Net, Ramp) posted on this plan?			
B6	Does the base have VHF-AM equipment?			
B7	If VHF-AM frequencies are being used are appropriate, authorized frequencies assigned?			
B8	Does the radio operator know proper radio use procedures?			
B9	Is the telephone system adequate for intended activity (numbers of lines and phones)?			
B10	Are instructions for use of phone system posted, including warning on use of government phones for personal business?			
B11	Are appropriate phone numbers clearly posted (local dispatch, crash-rescue, FBO, etc.)?			
B12	Is there a public address system at the base?			
	Is the Pilot Ready Room Standby area adequate? (See below)			
	Air conditioning available?			
	Heating available?			
	Hot and cold potable water?			
	Shower?			
	Restroom facilities?			
B13	Lounge area?			
ыз	Adequate lighting?			
	Lockers?			
	Desks?		$\left  \right $	
	Telephone line/internet access?		$\left  \right $	
	Flight planning area? Eating facilities?		┨	
	Sleeping and resting facilities?		$\left  \right $	
	Refrigerator?			

easi Avia coop Con age Hea Curr Airc Guia Inte 1259 NFF Airc Inte Okla Geo from Lot Con Pub 1243 Inte Inte Inte Inte Inte Inte Inte Airc Carr Airc Carr Airc Carr Airc Carr Airc Carr Airc Carr Airc Carr Airc Carr Airc Inte Inte Inte Inte Inte Inte Inte Inte	th and Safety Codes for appropriate agency? ent Airtanker Contracts, USFS and <b>DOI</b> ? aft Communications Plan and Frequency Users le? agency Retardant Base Planning Guide – NFES # ?? A 407 Standards for Aircraft Fuel Servicing? aft Rescue and Fire Fighting, 3 <sup>rd</sup> Edition, national Fire Service Training Association, homa State University? graphic Area Mobilization Plans and Local Plans appropriate agencies? Acceptance, Quality Assurance, and Field Quality crol for Fire Retardant Chemicals, (NWCG ication, PMS-444-1, May 2000, NIFC, NFES #	Yes	No	Remarks
easi Avia coop Con age Hea Curr Airc Guia Inte 1259 NFF Airc Inte Okla Geo from Lot Con Pub 1243 Inte Inte Inte Inte Inte Inte Inte Airc Carr Airc Carr Airc Carr Airc Carr Airc Carr Airc Carr Airc Carr Airc Carr Airc Inte Inte Inte Inte Inte Inte Inte Inte	y accessible? tion Management Manuals and Handbooks (all perators)? tract Administration Manual or Guide for appropriate acy? th and Safety Codes for appropriate agency? ent Airtanker Contracts, USFS and <b>DOI</b> ? aft Communications Plan and Frequency Users le? agency Retardant Base Planning Guide – NFES # ? A 407 Standards for Aircraft Fuel Servicing? aft Rescue and Fire Fighting, 3 <sup>rd</sup> Edition, national Fire Service Training Association, homa State University? graphic Area Mobilization Plans and Local Plans appropriate agencies? Acceptance, Quality Assurance, and Field Quality trol for Fire Retardant Chemicals, (NWCG ication, PMS-444-1, May 2000, NIFC, NFES # 5?			
Avia coop Con age Hea Curr Airc Guia Inte 1255 NFF Airc Inte 1255 NFF Airc Inte Con From Lot Con Pub 1243 Inte Incio Plar Trai Inte Inte Inte Inte	tion Management Manuals and Handbooks (all berators)? cract Administration Manual or Guide for appropriate acy? th and Safety Codes for appropriate agency? ent Airtanker Contracts, USFS and <b>DOI</b> ? aft Communications Plan and Frequency Users le? agency Retardant Base Planning Guide – NFES # ?? A 407 Standards for Aircraft Fuel Servicing? aft Rescue and Fire Fighting, 3 <sup>rd</sup> Edition, national Fire Service Training Association, homa State University? graphic Area Mobilization Plans and Local Plans appropriate agencies? Acceptance, Quality Assurance, and Field Quality crol for Fire Retardant Chemicals, (NWCG ication, PMS-444-1, May 2000, NIFC, NFES # 5?			
Con age Hea Cur Airc Guid Inte 1255 NFF Airc Inte Inte Inte Inte Inte Inte Inte Inte	ract Administration Manual or Guide for appropriate hcy? th and Safety Codes for appropriate agency? ent Airtanker Contracts, USFS and <b>DOI</b> ? aft Communications Plan and Frequency Users le? agency Retardant Base Planning Guide – NFES # 0? A 407 Standards for Aircraft Fuel Servicing? aft Rescue and Fire Fighting, 3 <sup>rd</sup> Edition, national Fire Service Training Association, homa State University? graphic Area Mobilization Plans and Local Plans appropriate agencies? Acceptance, Quality Assurance, and Field Quality trol for Fire Retardant Chemicals, (NWCG ication, PMS-444-1, May 2000, NIFC, NFES # 5?			
age Hea Curr Airc Guid Inte 1255 NFF Airc Inte Okla Geo from Lot Con Pub 1243 Inte Inte Inte Inte Inte Inte Aeri Cas Sa	th and Safety Codes for appropriate agency? ent Airtanker Contracts, USFS and <b>DOI</b> ? aft Communications Plan and Frequency Users le? agency Retardant Base Planning Guide – NFES # ? A 407 Standards for Aircraft Fuel Servicing? aft Rescue and Fire Fighting, 3 <sup>rd</sup> Edition, national Fire Service Training Association, homa State University? graphic Area Mobilization Plans and Local Plans appropriate agencies? Acceptance, Quality Assurance, and Field Quality trol for Fire Retardant Chemicals, (NWCG ication, PMS-444-1, May 2000, NIFC, NFES # 5?			
Hea Curr Airc Guid Inter 1259 NFF Airc Inter Okla Geo from Lot Con Pub 1249 Inter Inter Inter Inter Inter Inter Inter Inter Inter Con Pub 1249 Inter I	th and Safety Codes for appropriate agency? ent Airtanker Contracts, USFS and <b>DOI</b> ? aft Communications Plan and Frequency Users le? agency Retardant Base Planning Guide – NFES # ?? A 407 Standards for Aircraft Fuel Servicing? aft Rescue and Fire Fighting, 3 <sup>rd</sup> Edition, national Fire Service Training Association, homa State University? graphic Area Mobilization Plans and Local Plans appropriate agencies? Acceptance, Quality Assurance, and Field Quality crol for Fire Retardant Chemicals, (NWCG ication, PMS-444-1, May 2000, NIFC, NFES # 5?			
Curr Airc Guid Inter 1259 Airc Inter 1 Okla Geo from Lot Con Pub 1249 Inter Inter Inter Inter Inter Aeri Oca Is th	ent Airtanker Contracts, USFS and DOI? aft Communications Plan and Frequency Users le? agency Retardant Base Planning Guide – NFES # ? A 407 Standards for Aircraft Fuel Servicing? aft Rescue and Fire Fighting, 3 <sup>rd</sup> Edition, national Fire Service Training Association, homa State University? graphic Area Mobilization Plans and Local Plans appropriate agencies? Acceptance, Quality Assurance, and Field Quality trol for Fire Retardant Chemicals, (NWCG ication, PMS-444-1, May 2000, NIFC, NFES # 5?			
Airc Guid Inte 1255 NFF Airc Inte Okla Geo from Lot Con Pub 1245 Inte Inte Inte Inte Inte Aeri Oca State Sta	aft Communications Plan and Frequency Users le? agency Retardant Base Planning Guide – NFES # ? A 407 Standards for Aircraft Fuel Servicing? aft Rescue and Fire Fighting, 3 <sup>rd</sup> Edition, national Fire Service Training Association, homa State University? graphic Area Mobilization Plans and Local Plans appropriate agencies? Acceptance, Quality Assurance, and Field Quality trol for Fire Retardant Chemicals, (NWCG ication, PMS-444-1, May 2000, NIFC, NFES # 5?			
GuidIntel1259NFFAircAircIntelOklaGeofromLot AConPub1243IntelIntelIntelIntelIntelIntelIntelIntelIntelIntelIntelIntelIntelIntelIntelIntelIs th	agency Retardant Base Planning Guide – NFES # A 407 Standards for Aircraft Fuel Servicing? aft Rescue and Fire Fighting, 3 <sup>rd</sup> Edition, national Fire Service Training Association, homa State University? graphic Area Mobilization Plans and Local Plans appropriate agencies? Acceptance, Quality Assurance, and Field Quality rol for Fire Retardant Chemicals, (NWCG ication, PMS-444-1, May 2000, NIFC, NFES # 5?			
Inter125NFFAircAircInterOklaGeofromLot JConPub124:InterInterInterInterInterInterInterInterInterInterInterInterInterInterIs th	agency Retardant Base Planning Guide – NFES # A 407 Standards for Aircraft Fuel Servicing? aft Rescue and Fire Fighting, 3 <sup>rd</sup> Edition, national Fire Service Training Association, homa State University? graphic Area Mobilization Plans and Local Plans appropriate agencies? Acceptance, Quality Assurance, and Field Quality trol for Fire Retardant Chemicals, (NWCG ication, PMS-444-1, May 2000, NIFC, NFES # 5?			
125NFFAircInterOklaGeofromLot IConPub124:InterInterInterInterInterInterInterInterInterInterInterInterIs th	A 407 Standards for Aircraft Fuel Servicing? aft Rescue and Fire Fighting, 3 <sup>rd</sup> Edition, national Fire Service Training Association, homa State University? graphic Area Mobilization Plans and Local Plans appropriate agencies? Acceptance, Quality Assurance, and Field Quality rrol for Fire Retardant Chemicals, (NWCG ication, PMS-444-1, May 2000, NIFC, NFES #			
Airc Inter Okla Geo from Lot Con Pub 124 Inter Inter Inter Inter Inter Aeri	aft Rescue and Fire Fighting, 3 <sup>rd</sup> Edition, national Fire Service Training Association, homa State University? graphic Area Mobilization Plans and Local Plans appropriate agencies? Acceptance, Quality Assurance, and Field Quality crol for Fire Retardant Chemicals, (NWCG ication, PMS-444-1, May 2000, NIFC, NFES #			
1 Inter Okla Geo from Lot Con Pub 124 Inter Inter Inter Inter Inter Aeri	national Fire Service Training Association, homa State University? graphic Area Mobilization Plans and Local Plans appropriate agencies? Acceptance, Quality Assurance, and Field Quality crol for Fire Retardant Chemicals, (NWCG ication, PMS-444-1, May 2000, NIFC, NFES #			
I Okla Geo from Lot J Con Pub 124 Inte Inte Inte Inte Inte Aeri	homa State University? graphic Area Mobilization Plans and Local Plans appropriate agencies? Acceptance, Quality Assurance, and Field Quality rol for Fire Retardant Chemicals, (NWCG ication, PMS-444-1, May 2000, NIFC, NFES #			
Okia Geo from Lot Con Pub 124: Inte Inte Inte Inte Inte Aeri On So	graphic Area Mobilization Plans and Local Plans appropriate agencies? Acceptance, Quality Assurance, and Field Quality rol for Fire Retardant Chemicals, (NWCG ication, PMS-444-1, May 2000, NIFC, NFES #			
from Lot Con Pub 124: Inte Inte Inte Inte Inte Aeri 22 Is th	appropriate agencies? Acceptance, Quality Assurance, and Field Quality rol for Fire Retardant Chemicals, (NWCG ication, PMS-444-1, May 2000, NIFC, NFES #			
Lot Con Pub 124 Inte Inte Inte Inte Aeri 22	Acceptance, Quality Assurance, and Field Quality rol for Fire Retardant Chemicals, (NWCG ication, PMS-444-1, May 2000, NIFC, NFES # 5?			
Con Pub 124 Inte Incio Plar Trai Inte Inte Aeri On Solution	rol for Fire Retardant Chemicals, (NWCG ication, PMS-444-1, May 2000, NIFC, NFES # 5?			
Pub 124 Inte Incio Plar Trai Inte Inte Aeri 22	ication, PMS-444-1, May 2000, NIFC, NFES # 5?			
124 Inte Incid Plar Trai Inte Inte Aeri 22	5?			
Inter Incid Plar Trai Inter Inter Aeri				
Incio Plar Trai Inte Inte Aeri 22 Is th				
Plar Trai Inte Inte Aeri 2a Is th	lent/Accident (Aircraft Emergency Response) Action			
Inter Inter Inter Aeri Aeri				
Inter Inter Inter Aeri Aeri	ning course material (including applicable videos)?			
Inte Aeri As Is th	agency SEAT Operations Guide?			
Aeri	agency Helicopter Operations Guide?			
ls th	agency Leadplane Operations Guide?			
	al Supervision Module Guide?			
avai	e Interagency Airtanker Base Operations Guide			
	able and up-to-date? (Check revision page)			
/h	the Interagency Airtanker Base Operations Guide			
bee	discussed with aircrews and base personnel?			
	contractor and base personnel aware of the national			
	y concerning provision of lunches to contract crews			
by ti	e government?			
	e leadplane, ASM and ATGS policy and procedures			
bee	discussed with aircrews?			
n				
	aircrews and base personnel aware of the national			
7a Are requ	aircrews and base personnel aware of the national y concerning airtanker rotation? aircrews and base personnel aware of dispatch			

#### C ------וח ----A dministration ~

em #	Evaluation Item/Criteria	Yes	No	Remarks
C7b	Are they aware of the exceptions to the 15 minute	163		Remains
510	dispatch/reaction time clause?			
C8a	Are aircrews and base personnel aware of the policies			
-0a	concerning startup/cutoff times and requirements for aerial supervision?			
C8b	Is the sunrise/sunset chart posted?			
C9	Are aircrews aware of the national policy concerning			
69	dropping of retardant in congested areas (exemptions)?			
C10	Has the base provided adequately for transportation of			
	aircrews to and from lodging/eating facilities?			
C11	Are personnel aware of local policy concerning transportation of aircrews to and from lodging and eating			
	facilities?			
C12	Is an atomic UTC clock located in the dispatch office?			
	Have aircraft timekeeping procedures been established,			
C13	reviewed with base personnel and aircrews and are they			
	adequate to ensure accuracy?			
C14	Does the base have an established plan for flight			
	dispatch, flight plans, and flight following?			
C15	Is a map of known local flight hazards posted?			
C16	Is the hazard map accessible to both dispatch and pilots?			
C17	Has the map been updated? Date of last revision?			
C18	Is there a key on the map that identifies type of hazard?			
24.0	Are Military Training Routes and Special Use Airspace			
C19	(Military Operations Areas, Restricted Areas, etc.) clearly marked?			
	Are transmission wires and other hazards clearly			
C20	marked?			
204	Has a safety briefing been held with all aircrews			
C21	concerning local known hazards?			
222	Is the base utilizing computer aided aviation hazard			
	programs?			
223	If so, do they have the latest version?			
C24	Are aircrews aware of the use of Form ATB-3, Incident			
	Information Tactical Fixed Wing?Are aircrews aware of the use form ATB-3a, Crew Flight			
C25	Time Log?			
226	Has the Local Supplement been updated this year?			
-		1	I	
otes				
0165				

Section: C. Planning and Administration - Continued						
Item #	Evaluation Item/Criteria	Yes	No	Remarks		
	Does the Supplement depict or discuss the following:	1				
	A current organization chart for the airtanker base?					
	A current organization chart for the local air attack organization?					
	A current organization chart for the agency's contracting organization?					
	A current organization chart for the dispatch organization?					
	A map or the local area with prominent landmarks?					
	A map with zones of influence/exchange/initial attack areas?					
	A map with local airfield hazards/jettison areas?					
	A road map of local area?					
	A list of equipment and parts at the base?					
	Description of fuels and fire behavior common to the area?					
C27	Agency responsibilities (especially at interagency bases)?					
027	Duties and responsibilities of airtanker base personnel (as they differ from those in the Interagency Guide)?					
	Local aircraft contract administration procedures?					
	Use of forms and reports (aside form those outlined in the IABOG)?					
	Local procedures for payment of landing fees and airport use costs?					
	Procedures for submission of payment documents?					
	Retardant contract administration procedures?					
	Retardant billing procedures?					
	Local airfield management (procedures/regulations)?					
	Use of night lighting equipment?					
	Base electrical system (normal and emergency)?					
	Check list and timelines for daily activities?					
	Base security plan?					
	Aircraft Operating Plans that base is approved for?					
	Use of mass flow metering system for safety and or payment?					
	Wash down / spill recovery and waste disposal procedures?					

	Section: D. Ramp Operations			
Item #	Evaluation Item/Criteria	Yes	No	Remarks
D1	Location acceptable?			
	Ramp is capable of accommodating how many airtankers?			
	In the pits:			
D2	Load simultaneously:	_		
	Parking:	_		
	Space for unavailable aircraft:		-	
D3a	Is ramp surface in good condition?			
D3b	Are taxi lanes and ramp adequately marked and visible?			
D4	Are wind indicator(s) properly placed?			
D5	Are foreign object damage avoidance/dust control measures in place?			
	Are the following warning signs posted appropriately			
	No Smoking			
D6	Hazardous Areas			
20	Authorized Parking Signs			
	Signing and marking for Ramp Security			
	Vehicle control signs designated to restricted areas			
D7	Is ramp fenced and can the ramp be secured?			
D8	Are aircraft-type fire extinguishers at each loading pit?			
D9	Are extinguishers the proper type and have they been inspected? Number Type Capacity Condition Dates of last inspection			
D10	Have appropriate airtanker base personnel received annual training in crash-rescue procedures and use of extinguishers?			
D11	Are there a sufficient/serviceable number of chock blocks for aircraft and are personnel aware of their proper use?			
D 12	Are there sufficient tie downs for light aircraft and SEATS, etc?			
D13	Is there a night lighting kit available for night maintenance, etc.?			
D14	Is there a first-aid kit readily available at the ramp?			
FLO	Is the kit well maintained?			
D15	Are fueling procedures being followed?			

	Section: D. Ramp Operations - Continue	ed		
Item #	Evaluation Item/Criteria	Yes	No	Remarks
D17	Are catwalks and ladders adequate to meet OSHA standards?			
D18	Are walkways on tanks painted with non-skid type paint?			
D19	Do pump shafts have guards?			
D20	Is all electrical equipment properly grounded?			
D21	Are eyewash and emergency shower facilities provided?			
D22	Is there adequate personal protective equipment and is its use known?			
D23	Does the base have Parking Tender-to aircraft communications? (push-to-talk headsets or other)?			
D24	Are the Parking Tenders knowledgeable of the hand signals for airtankers?			
	Notes:			

	Section: E. Retardant Operations			
Item #	Evaluation Item/Criteria	Yes	No	Remarks
Γ1	Contractor operated retardant base?			
E1	Government operated retardant base?			
E2	Is the retardant mixing and storage equipment owned by the retardant company?			
EZ	Is the retardant mixing and storage equipment owned by the government?			
E3	What type(s) of retardant are used at this base?			
E4	How much storage capacity exists at the base? Wet: Dry:			
E5	Is there adequate covered storage area for retardant?			
E6	Is there an adequate supply of retardant available and are personnel aware of procedures for reorder?			
E7	Are retardant testing equipment and charts available and are personnel knowledgeable in their use?			
E8	Is mass flow meter in use and is it being used properly? Last calibration date:			
E9	How many aircraft can be loaded simultaneously: Is this loading capability adequate to the level of activity for the base's zone of influence?			
E10	Is there an adequate water supply? Gallons available for immediate use:			
E11	Does the base have off-loading capability?			
E12	Does the base have adequate washdown capability and facilities?			
E13	Are retardant spills and washdown areas being drained properly?			
E14	Is pumping system (hoses, caps, lines, pumps) in working order?			
E15	Does the base "hot-load" airtankers? If yes, have all personnel received the required training for that operation? Is there a letter of authorization in the Base Supplement?			
E16	If applicable, are retardant samples being sent to Missoula, MT as requested?			
E17	Is feedback on samples being received from Missoula, MT and are corrective actions being taken in a timely manner?			

	Section: F. Airtankers			
Item #	Evaluation Item/Criteria	Yes	No	Remarks
F1	Frequency and tone list readily available to the pilot?			
F2	Is the airtanker contractor in contractual compliance with environmental concerns?			
F3	Are there any major or imminent component changes since arrival on base?			
F4	Is fuel load being reported to the base manager for weight and balance?			
	Notes:			

## Section: G. Personnel

Complete the following information for <u>each individual assigned</u> to the base: Airtanker Base Manager, *Assistant Airtanker Base Manager,* Airtanker Base Technician, Ramp Manager, Mixmaster, Radio Operator, Aircraft Timekeeper, Retardant Loader(s), and Parking Tender. In evaluating personnel qualifications, knowledge and training, refer to Chapter Two (2) of the Interagency Airtanker Base Operations Guide.

Employee	Current		Past Ex	perience	
Name	Position	Position Held	Agency Unit	Period From/To	# Seasons
Fi		Airtanker Base Mai		g Courses Attende	d.
	Course		Year	Where A	ttended

Section: G. Personnel – Continued						
Evaluation Item/Criteria	Yes	No	Remarks			
Does Individual meet training requirements for position filled?						
			A. /			
Knowledge of job duties and responsibilities (reference C Base Operations Guide and review individua	napter I wo I's knowledg	(2) of the Inte le and proficie	ragency Airtanker ency).			
Comments						

Section: H. Safety and Security							
Item #	Evaluation Item/Criteria	Yes No		Remarks			
H1	Are local, Regional and National Security Plans on file and current?						
H2	Are regular safety/security briefings being conducted and documented?						
H3	Are facilities safety inspections being conducted and documented?						
H4	Are background security checks being performed?						
H5	Is there an adequate security operations plan in place?						
H6	Are stolen aircraft reporting procedures prominently posted?						
H7	Are facilities security/surveillance systems in place?						
H8	Is the local airport authority included in the base security plan?						
	Noted Security Deficiencies						
	1.						
	2.						
	3.						
H9	Are required OSHA plans in place (Lock Out Tag Out, Hazardous Energy, Right to Know, Injury Illness Prevention Plan, MSDS Station, Materials Identification, Confined Space, Etc.)?						
H10	Are JHAs up to date and on file?						
H11	Training documentation up to date? (First Aid, Fire Extinguisher, Forklift, Crash Rescue, etc.)						
H12	Flammable Materials Storage Lockers in place and in use?						

	Section: I.	Summary					
	Identify the major deficiencies and corrective action to be taken below.						
	Identity the major deliciencies and		low.				
1. Genera	al Readiness of the Airtanker Base Fac	ility					
Recommenda	tions and Follow Up						
Due Date	Reference Evaluation Section	Recommendations	Completion Date				

	Section I Summ	nary – Continued					
	Identify the major deficiencies and corrective action to be taken below.						
2. Genera	al readiness of the Airtanker (Vendor) F	Personnel					
Recommenda	ations and Follow Up						
Due Date	Reference Evaluation Section	Recommendations	Completion Date				

	Section: I. Summ	arv – Continued	
	Identify the major deficiencies and	corrective action to be taken bel	ow.
3. Genera Person	Il readiness of the Airtanker Base; Age nel	ncy; and if applicable, the Retar	dant Vendor
Recommenda	tions and Follow Up		
Due Date	Reference Evaluation Section	Recommendations	Completion Date

Section: J. Evaluator(s) Signature(s)					
Evaluator Name	Signature	Agency	Date		

# Appendix G Airtanker Identification

#### Appendix G: Airtanker Identification

## AIRTANKER IDENTIFICATION

**CAUTION:** This information is for aircraft identification and familiarization only. Data provided is typical for each make and model but does not necessarily apply to any specific airtanker.

This data must not be used for load calculations. Specific performance data is contained in each aircraft's flight manual.

Final authority for legal and safe flight is the Pilot In Command.

#### KEY TO AIRTANKER DATA

**WINGSPAN:** The length of the wing from wingtip to wingtip, in feet, as specified in the aircraft manual.

**LENGTH:** The length, in feet, of the fuselage from the tail section to the nose of the aircraft as specified in the aircraft manual.

**TURN RADIUS:** As listed in the aircraft flight manual the distance, in feet, the aircraft's outboard wingtip will travel with the steering control fully deflected.

WHEEL BASE: The distance in feet between the main landing gear centerlines.

**GEAR:** The configuration of the main landing gear tire(s) / wheel(s); S = Single wheel type, D = Dual wheel type.

**CRUISE SPEED:** The distance the aircraft will travel in one hour in a (no wind) cruise configuration given in knots.

**MAXIMUM TAKEOFF WEIGHT:** The maximum weight, as listed in the aircraft manual that the airtanker can weigh for takeoff.

**MAXIMUM LANDING WEIGHT:** As listed in the aircraft manual, the maximum weight at which the airtanker may land.

**ZERO FUEL WEIGHT:** The maximum permissible weight of a loaded aircraft (Crew/Pax/Cargo/etc.) less its fuel. All weights in excess of maximum zero fuel weight must consist of usable fuel.

**CONTRACT OPERATING WEIGHT:** The average operating weight of the airtanker with the contract load of fire retardant and 21/2 hours of fuel.

**RETARDANT LOAD GALLONS:** The amount of fire retardant, in gallons, that the aircraft will carry based on contract requirements.

**FPT WHEEL LOAD:** The wheel loading, in pounds per square inch, that the main gear exerts upon a surface.

### AIRTANKER IDENTIFICATION

#### A. Douglas DC-7

The DC-7 is a converted civilian airliner with a retardant capacity of 3000 gallons. The DC-7 can be distinguished from the DC-4 and DC-6 models by square windows, with three being forward of the wing (DC-4 has round windows), and four-blade propellers (DC-4 & DC-6 have three-blade propellers).



WINGSPAN	LENGTH	TURN RADIUS	WHEEL BASE	GEAR	CRUISE SPEED
117 FT 6 IN	105 FT 7 IN	72 FT 8 IN	24 FT 8 IN	DUAL	235 KTS
MAX TAKEOFF WT	MAX LANDING WT	ZERO FUEL WT	CONTRACT OPERATING WT	RET. LOAD GAL.	FPT WHEEL LOAD
116,900 LB	102,000 LB	96,000 LB	102,250 LB	3000	111 PSI

#### B. Douglas DC-6


The DC-6 airtankers have been converted from civilian and military models. The DC-6 is similar to the DC-7 as it has the same wingspan and square windows but is about 1 foot shorter in length and has smaller engines. The DC-6 has three-blade propellers (DC-7 has four-blade propellers) and may or may not have windows (1 or 2) ahead of the wing.



WINGSPAN	LENGTH	TURN RADIUS	WHEEL BASE	GEAR	CRUISE SPEED
117 FT 6 IN	107 FT 0 IN	72 FT 8 IN	24 FT 8 IN	DUAL	215 KTS
MAX TAKEOFF WT	MAX LANDING WT	ZERO FUEL WT	CONTRACT OPERATING WT	RET. LOAD GAL.	FPT WHEEL LOAD
92,200 LB	85,000 LB	96,000 LB	86200LB	2450	92 PSI

### C. Douglas DC-4

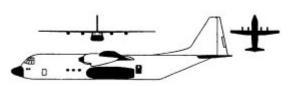
The DC-4 airtankers have been converted from civilian and military transport models. The DC-4 has the same wingspan as the DC-6 and DC-7 models but is considerably shorter in length. It can be identified by the round windows and three-blade propellers. The "Super" DC-4 is a stock model that has been converted to operate with larger engines.



WINGSPAN	LENGTH	TURN RADIUS	WHEEL BASE	GEAR	CRUISE SPEED
117 FT 6 IN	93 FT 11 IN	86 FT 2 IN	24 FT 8 IN	DUAL	178 KTS 200 KTS SUPER
MAX TAKEOFF WT	MAX LANDING WT	ZERO FUEL WT	CONTRACT OPERATING WT	RET. LOAD GAL.	FPT WHEEL LOAD
VARIES	VARIES	VARIES	63,000 LBS	2000	75 PSI
71,200 LB SUPER	61,500 LB SUPER	60,700 LB SUPER	65,370 LB SUPER	2200 SUPER	78 PSI SUPER

#### D. Lockheed C-130 "Hercules"

The C-130 turbine airtanker is flown by civilian operators with bottom discharging retardant tanks, and by select military units who operate them as needed with temporary rear (over tail gate) discharging retardant tanks called "MAFFS" (Modular Airborne Fire Fighting System). The C-130 can be identified by the four turboprop engines with four-blade propellers, high wing, rear cargo door below the tail section, and in-line main dual landing gear wheels.



WINGSPAN	LENGTH	TURN RADIUS	WHEEL BASE	GEAR	CRUISE SPEED
132 FT 7 IN	99 FT 6 IN	106 FT 1 IN	14 FT 3 IN	DUAL	250 KTS
MAX TAKEOFF WT	MAX LANDING WT	ZERO FUEL WT	CONTRACT OPERATING WT	RET. LOAD GAL.	FPT WHEEL LOAD
120,000 LB	97,000 LB	83,500 LB	108,553 LB	3000	70 PSI

### E. Lockheed P2V "Neptune"

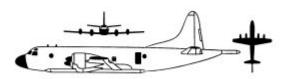
The Lockheed P2V-5 and -7 models were used extensively by the Navy as long-range over-water patrol and antisubmarine warfare aircraft. The P2V has a mid-wing with reciprocating (piston) engines and jet engines. The jet engines burn the same fuel as the piston engines (AV-Fuel) and are used primarily for take-off assist and during the drop sequence.



WINGSPAN	LENGTH	TURN RADIUS	WHEEL BASE	GEAR	CRUISE SPEED
100 FT 0 IN	86 FT 0 IN	71 FT 6 IN	25 FT 9 IN	SINGLE	187 KTS
MAX TAKEOFF WT	MAX LANDING WT	ZERO FUEL WT	CONTRACT OPERATING WT	RET. LOAD GAL.	FPT WHEEL LOAD
80,000 LB	67,000 LB	75,850 LB	73,900 LB	2080	109 PSI

### F. Lockheed P3A "ORION"

The Lockheed P3A was designed to meet the military's need for a turboprop submarine surveillance aircraft. Current versions of the P3 are still active in the military inventory. The civilian version of this aircraft is the L-188 "Electra." The P3 can be identified by the low wing, four turbine engines with four-blade propellers and eyebrow cockpit windows.



WINGSPAN	LENGTH	TURN RADIUS	WHEEL BASE	GEAR	CRUISE SPEED
99 FT 8 IN	106 FT 1 IN	88 FT 0 IN	31 FT 2 IN	DUAL	275 KTS
MAX TAKEOFF WT	MAX LANDING WT	ZERO FUEL WT	CONTRACT OPERATING WT	RET. LOAD GAL.	FPT WHEEL LOAD
105,500 LB	105,000 LB	83,500 LB	95,100 LB	2550	89 PSI

### G. Grumman S-2 "TRACKER"

The Grumman S-2s were used extensively by the Navy as surveillance aircraft. **Information is for the S-2 recip** version airtanker.



WINGSPAN	LENGTH	TURN RADIUS	WHEEL BASE	GEAR	CRUISE SPEED
69 FT 8 IN	42 FT 0 IN	44 FT 8 IN	18 FT 6 IN	SINGLE	160 KTS
MAX TAKEOFF WT	AX TAKEOFF WT MAX LANDING WT ZERO FUEL WT CONTRACT OPERATING WT		RET. LOAD GAL.	FPT WHEEL LOAD	
27,000 LB	24,500 LB	N/A	25,000 LB	800	102 PSI

### H. Marsh S-2F3AT "Turbine Tracker"

Marsh Aviation has upgraded and extensively modified the Grumman S-2 for the California Department of Forestry. Modifications include turboprop engines, a new electrical system, new avionics, and a new 1200 gallon constant flow retardant tank system.



WINGSPAN	LENGTH	TURN RADIUS	WHEEL BASE	GEAR	CRUISE SPEED
72 FT. 7 IN	43 FT 6 IN	45 FT 6.5 IN	18 FT 6 IN	SINGLE	256 KTS
MAX TAKEOFF WT	MAX LANDING WT	ZERO FUEL WT	CONTRACT OPERATING WT	RET. LOAD GAL.	FPT WHEEL LOAD
29,150 LB	24,800 LB	N/A	29,150 LB	1200	110 PSI

# Appendix H

# Recommended Outline for a Local Supplement to the IABOG

## Appendix H: Recommended Outline for a Local Supplement to the IABOG

The following is recommended as an outline for each base to develop its required Supplement.

### CHAPTER 1 – INTRODUCTION

- A. Objectives
- B. Authority
- C. Revisions / Updates
- D. General Information
  - 1. State/Regional organization
  - 2. Airtanker Base location in State/Region
  - 3. Air tactical organization
  - 4. Fuels and fire behavior common to area
  - 5. Prominent landmarks in area
  - 6. Local area orientation flight
  - 7. Local Airfield Management

### CHAPTER 2 – ORGANIZATION AND RESPONSIBILITIES

- A. Agency (or Interagency) responsibilities
- B. Airtanker Base personnel
  - 1. Organization chart
  - 2. Duties and responsibilities
  - 3. Plan for Expanding Complexity
- C. Training
  - 1. Local Training
  - 2. Training Documentation

### CHAPTER 3 – ADMINISTRATIVE PROCEDURES

- A. Forms and reports
  - a) Incident cost reporting
- B. Contract administration
  - 1. Aircraft contracting organization
  - 2. Retardant contract
    - b) Responsibility and procedures
  - 3. Aircraft payment procedures
    - a) Verification of flight times
    - b) Schedule for submission of flight use reports
    - c) Payment of subsistence
    - d) Payment of landing fees and airport use costs
  - 4. Availability and standby requirements
    - a) Pilot standby/availability hours
    - b) Off-duty scheduling and means of contact
  - 5. Dispatch reaction time requirements
- C. Facilities
  - 1. Lease Agreements
  - 2. Maintenance scheduling
  - 3. Liquidated damages

### CHAPTER 4 - BASE FACILITIES, OPERATIONS AND DISPATCH

- A. Facilities
  - 1. Equipment at the base
    - a) Parts and equipment storage
    - b) Maintenance responsibility
    - c) Ramp Vehicles, Forklift and Fueling
  - 2. Base/Ramp/Dispatch communications
  - 3. Lighting equipment
  - 4. Electrical system
  - 5. Flight crew accommodations and facilities
  - 6. Flight Crew Transportation
  - 7. Vehicle Parking Plan
  - 8. Reference library
  - 9. Local airfield management
    - a) Regulations
    - b) Procedures
  - 10. Inspections and evaluations
- B. Operations
  - 1. General
  - 2. Environmental considerations
    - a) Base operations
    - b) Retardant dropping in sensitive areas
    - c) Recall drop area for retardant disposal (jettison area map)
    - d) Wash down, Spill and Waste Management Systems
  - 3. Retardant operations
    - a) Types of retardant in use
    - b) Retardant testing schedule and procedures
  - 4. Parking procedures (with map)
    - a) Aircraft (Loading, Day Off, Maintenance, Fueling)
    - b) Vehicles
  - 5. Preflight checks
    - a) Safe engine operation (run-up procedure)
  - 6. Loading
    - a) Pumping equipment (diagram)
    - b) Maintenance responsibility and requirements
  - 7. Fueling
    - a) Local vendor
    - b) Procedures
    - c) Equipment inspection
  - 8. Releasing the aircraft
    - a) Local procedures
  - 9. Air tactical/ASM/leadplane organization and procedures
  - 10. Procedures for Specific Tactical Aircraft
    - a) Airtankers
    - b) SEAT Plan
    - c) Helitanker Plan
    - d) Smokejumper
    - e) MAFFS Plan

- 11. Fixed Wing Base Operations
  - a) Crew Transport
  - b) Overhead Transport
  - c) Cargo
  - d) IR
- C. Dispatch procedures
  - 1. Briefing and orientation
    - a) Geographic area and local dispatch organization
    - b) Zones of influence/exchange areas
  - 2. Use of the Flight Resource Order: Tactical Fixed-Wing
    - a) Local dispatch procedure from initial report to dispatch of aircraft
  - 3. Communications
    - a) Local system
      - i. Map showing base stations, repeaters, and VOR navigational aids
      - ii. Airfield and base communications
      - iii. Frequencies, call signs and identifiers
      - iv. ATGS/ASM/leadplane communications and communication procedures
      - v. Large fire communication plan
      - b) Flight Following / Flight tracking and check-in requirements
  - 4. Dispatch priority
  - 5. Start-up and cut-off times
  - 6. Termination of drop activities

### CHAPTER 5 – SAFETY

- A. Airtanker Base Evaluations
  - 1. Elements and schedule
    - a. Unit inspections
    - b. Airport inspections
    - c. Regional reviews
    - d. Others (base specific)
- B. Aerial hazard maps
  - 1. Responsibility and procedures for update
  - 2. Briefings on airport hazards
  - 3. Turbulence, wind and time of day limitations on flight activity
- C. Temporary Flight Restrictions/Military Training Routes
  - 1. Local procedures
  - 2. Map
- D. Crash-rescue planning and equipment
  - 1. Local Incident/Accident Action Plan
  - 2. Local crash-rescue equipment
    - a) Fire extinguishers: inspection and location
    - b) Local organization and responsibility
  - 3. Single engine/engine out procedures
  - 4. Emergency fields
- E. Emergency Response Plan
  - a) Fire
  - b) Medical
  - c) Evacuation Plan
  - d) Other Emergencies

- F. Hazard Communication Plan
  - a) Hazard Identification
    - b) Confined Space
    - c) Job Hazard Analysis / Risk Assessment Worksheet
- G. Hearing Conservation
- H. Hazard, incident, and accident reporting
  - a) Local procedures
  - b) Routing
- I. Proficiency flights
- J. Dropping on or near congested areas
  - 1. Local Procedures
- K. Landing with full or partial load
  - 1. Local contract specifications
  - 2. Runway and ramp wheel-loading capability
    - a) Allowable takeoff performance chart
- L. Base safety items
  - 1. Inventory
  - 2. Maintenance responsibility

### CHAPTER 6 – SECURITY

A. Security planning per agency guidelines



Note: See Appendix L for pilot briefing outline.

# **Appendix I**

# OSHA and Hazardous Material Compliance

### Appendix I: OSHA and Hazardous Material Compliance Information

The U S Department of Labor, Occupational Safety and Health Administration, offers Catalog 2019, "OSHA Publications and Audiovisual Programs," free of charge. The document can be used to assist with obtaining information to meet compliance with workplace safety regulations.

### The catalog can be ordered from:

U S Department of Labor OSHA Publications Office P O Box 37535 Washington, D. C. 20013-7535 (202) 693-1888 Fax (202) 693-2498

OSHA operates a Website on the Internet, which provides extensive information on workplace safety and compliance. The web address is www.osha.gov/index.html

The following is a listing of OSHA Regional Offices that service various parts of the country. In addition, there are area offices within each region. States marked with an (\*) operate their own OSHA approved job safety and health programs (CT and NY plans cover public employees only). States with approved plans must have a standard that is identical to, or at least as effective as the federal standard. Addresses for state agencies can be found in the OSHA Website.

### **Region 1**

(CT\*, MA, ME, NH, RI, VT\*) JFK Federal Building Room E340 Boston, MA 02203 (617) 565-9860

### **Region IV**

(AL,FL,GA,KY\*,MS,NC\*,SC\*,TN\*) 61 Forsyth Street, SW Room 6T50 Atlanta, GA 30303 (404) 562-2300

### **Region VII**

(IA\*, KS, MO, NE) City Center Square 1100 Main Street Suite 800 Kansas City, MO 64105 (816) 426-5861

### **Region X**

(AK\*, ID, OR\*, WA\*) 1111 Third Avenue Suite 715 Seattle, WA 98101-3212 (206) 553-5930

#### **Region II**

(NJ, NY\*, PR\*, VI\*) 201 Varick Street Room 670 New York, NY 10014 (212) 337-2378

### **Region V**

(IL, IN\*, MI\*, MN\*, OH, WI) 230 South Dearborn Street Room 3244 Chicago, IL 60604 (312) 353-2220

### **Region VIII**

(CO, MT, ND, SD, UT\*, WY\*) 1999 Broadway Suite 1690 Denver, CO 80202 (720) 264-6550

#### **Region III**

(DC, DE, MD\*, PA, VA\* WV) US Dept. of Labor, OSHA The Curtis Center, Suite 740W 170 S. Independence Mall West Philadelphia, PA 19106-3309 (215) 861-4900

### Region VI

(AR, LA, NM\*, OK, TX) 525 Griffin Street Room 602 Dallas, TX 75202 (972) 850-4145

### **Region IX**

(AZ\*, CA\*, HI\*, NV\*, Samoa, Guam, Territories) 71 Stevenson Street Room 420 San Francisco, CA 94105 (415) 975-4310 The following information provides some of Title 29, Code of Federal Regulation that may pertain to OSHA compliance at airtanker bases. State agencies may have jurisdiction over regulating workplace safety standards. *The information provided is not a complete listing of all regulations.* Consult your agency technical specialist or the regulating agency for assistance.

Accident Prevention and Signing, Specifications For	1910.1030 1910.106 (d) (3) 1910.252 (c) (11)(i)(ii) 29 CFR 1910.252 (b)(3), .132 1910.253 (a)(2) 1910.146, 252 (b)(4), 146
Exits	1910.37
Fire Extinguishers	1910.157
Fuel Handling and Storage	
Emergency Action Plan	
Guarding	
Guardrails	
Handrails	
Head Protection	
Hazard Communication, The Right to Know Law	
Hazardous Waste Operations and Emergency Response29 CFR	
Hearing Conservation	
Lockout/Tag	
Material Safety Data Sheets	
Mechanical Handling Equipment	1910.176(a)
Medical Services and First Aid	
Noise Exposure Standards and Sources	
Personal Protective Equipment	
Pits	
Powered Hand Tools, Standards and Sources	
Respiratory Protection	1910.134
Spill Containment, Flammable and Combustible Liquids29 CFR	
Tanks, Storage, Flammable and Combustible Liquids	
Training, Personnel	
Trucks, Forklifts	
Ventilation Standards and Sources, General	
Walking and Working Surfaces	I 910.Subpart D

### A. Procurement Source Information (Disclaimer)

The following information is provided to assist with procuring equipment, supplies, and training materials to meet compliance with OSHA Regulations. *The sources listed are not endorsements or recommendations of vendor products and services, but are offered as information only.* 

When procuring any equipment and supplies, always check with the vendor and see if there are discounts for government agency purchases. Consolidations of orders within an administrative unit can result in savings when purchasing quantities. There are many companies that supply safety products through the GSA Federal Supply Schedule or Defense Supply Logistics Agency. Consult your agency purchasing personnel for assistance. Additional sources for procurement can also be assessed through the Internet.

## Lab Safety Supply

P O Box 1368	
Janesville, WI 53547-1368	
Catalog Request	1-800-356-0783
Technical Support	
Safety Information by FAX	
Internet Website	http;//www.labsafety.com

### J. J. Keller & Associates

3003 W. Breezewood Lane	
P O Box 368 (Ordering)	
Neenah, WI 54957-0368	
Catalog Request and Product Ordering	
FAX	
Internet Website	http://www.jjkeller.com

### **Ideal Environmental Products and Services**

P O Box 307	
Gilroy, CA 95021	
Catalog Request and Product Ordering	1-800-844-6998
FAX	
Internet Website	http://www.Chem-stor.com

### **Conney Safety Products**

3202 Latham Drive	
P O Box 44190	
Madison, WI 53744-4190	
Catalog Request and Product Ordering	. 1-888-356-9100
FAX	. 1-800-845-9095
Internet Website	. http://www.conney.com

# **Appendix J**

# Daily Aviation, Tactical and Safety Briefings

## Appendix J: Daily Aviation, Tactical and Safety Briefings

### A. <u>General</u>

Aviation resources are often an integral part of fire suppression tactics and long-term strategies. In many cases, Airtanker Base personnel are seldom included in daily briefings due to being geographically removed from the ICP. We must *ensure that aviation safety briefings are conducted prior to any aviation mission either by a person responsible for the mission or, in situations where the pilot may be the only official present, as part of the normal preflight activities, such as dispatch, weather, and flight plan briefings.* It becomes the Airtanker Base Managers responsibility to provide information regarding tactics, planned use, and above all, a comprehensive safety briefing prior to work on a daily basis. Equally important is a daily debriefing to identify any safety concerns that may have developed through the operational period and to review what is and is not working operationally.

Military adherence to pre-and post-operations briefings has proven to be highly effective and we have adopted their example in this regard to strengthen our own operations. This has also been identified as a National Safety Council recommendation.

During ongoing fire support, all Airtanker Base Managers, Air Support Supervisors, Air Tactical Group Supervisors or Airtanker Coordinators identified as a part to a fire operation should provide the following:

- 1. A printed copy of Daily Incident Action Plans (IAP)
- 2. A pre-mission safety and operations briefing
- 3. A post-mission safety and operations debriefing

The person responsible for conducting these briefings and debriefings shall be clearly identified by position and relationship to the operation, assigned to the task, and held accountable for its completion as well as for insuring that aviation risk assessments are completed prior to conducting airtanker missions. Possible persons to be assigned this task are the Forest Aviation Officer (FAO), Airtanker Base Manager, Airtanker Base Assistant, Air Support Group Supervisor, Air Tactical Group Supervisors, Airtanker Coordinators or Air Operations Branch Director.

Personnel who are informed on tactics and strategies and supported by sound risk management decisions as well as having received timely safety reminders will add to the overall safety and effectiveness of an operation. We look to positive leadership roles to assure the briefings/debriefings and risk assessments are accomplished in a professional, effective manner.



**Remember:** Any briefing or training must be documented or "it never happened". Documentation should include the Facilitator's Name, attendees PRINTED and SIGNED name, date and topics discussed.

### B. Formats:

- Exhibit J-1: Fixed-Wing Base Daily Safety Briefing Format
- Exhibit J-2: Daily Operational Airtanker Base Checklist
- Exhibit J-3: Tactical Debriefing Form (Aerial Crews Fixed and Rotary Wing
- Exhibit J-4: Fixed-Wing Base Briefing Board (Example: 4' X 8')

## Daily Incident Airtanker Base Operation Briefing Checklist

### Exhibit J- 1

Adequate Parking for Loading/ Overflow / Fixed and Rotor Wing
Adequate Fuel and Oil / FBO Support
Briefing Area Established / Briefing Information Collected
Adequate Rest and Sanitation Facilities
Adequate Logistic Support / Dispatch / Food / Transportation / Lodging
Airbase Positions Briefed
Check Security Facilities / Retardant Plant / Personnel
Review of Incident Action Plan / Initial Attack Procedures
Weather / Current / Expected
Personnel Assignments / ATBM / MXMS / RAMP etc.
Personal Protective Equipment Reviewed
All Personnel Trained for Hot Loading if Applicable
Communications Frequencies / Airport / Ramp / Incident
Procedures Specific to the Base / Airport / Fueling / etc.
Security Procedures
Fire, Medical, Evacuation and Emergency Procedures
Flight Following Procedures
Airtanker Rotation
Other Aircraft Assignments / Lead / SMJ / ATGS / Days Off
Dispatch Procedures
Communications Procedures / Air / Ramp
Aerial Hazards
Allowable Takeoff Charts Being Reviewed During Hot Days
Weight and Balance and Airtanker Capacities Reviewed
Airspace Restrictions / MOA's / TFR's / MTR's
Sensitive Areas / Wilderness / Wildlife / etc.
Crew Comfort Items / Housekeeping
Effectiveness of Air and Base Operations
Ensure Feedback from AOBD / ATGS / ATCO / RAMP / MXMS / Pilots etc.
Previous Days Operational Concerns
Next Briefing
Debriefing

### Daily Incident Airtanker Base Operation Briefing Checklist Exhibit J-1 Continued

Date and Time	Briefing Topics	
	-	
Persons Conducting Briefing		
Name	Signature	Title
Personnel in Attendance		
Name	Signature	Title

### Daily Operational Airtanker Base Checklist Exhibit J- 2

	his checklist should be used to assure that the operational and overnight limitations of an airbase e not exceeded. These limitations are developed and specified in the Job Hazard Analysis, which should be reviewed by all personnel assigned at the airbase.
	Site
	Adequate parking and projected numbers and types of airtankers
A	Adequate loading pits for projected numbers and types airtankers
	Recommended wing tip to wing tip separation of type 1, 2, and 3 airtankers maintained
	Adequate parking for current and projected air attack and lead aircraft provided
	Facilities
В	Briefing area established, incident action plans, aircraft assignments, rotation, NOTAMS, TFR's and frequencies posted
	Rest and sanitation facilities are adequate for personnel assigned
	Adequate logistical support provided for personnel assigned to airbase (Food, transportation, and lodging)
	Operations
	Previous day's safety problems discussed with assigned personnel and pilots and resolved
	Briefing held for all personnel
	All airbase positions have been assigned to qualified personnel
	Ramp procedures discussed and known
С	Pilots are checking allowable takeoff performance charts in the heat of the day
C	Personal protective equipment is being used by pilots and airbase personnel
	All personnel have received the required training for hot-loading
	Communication, flight paths, and airport procedures have been reviewed and are in place
	Military training routes, special use airspace considerations have been discussed with pilots
	Airbase capacity and operations limits are provided to appropriate dispatch facilities and
	Air Operations Directors on incidents Load calculation for each aircraft known and posted and airtankers are loaded accordingly
	Fueling
_	
D	FBO can support fuel, oil, and other special requirements for projected number and types of aircraft
	Fueling areas and procedures are reviewed and identified
	Administration
Е	End of Shift debriefing procedures established, including pilots, and made aware of requirement for constructive feedback and critique
	Provision made for debriefing of pilots and airbase personnel going off-shift early

### Tactical Debriefing Form, Aerial Crews, Fixed and Rotor Wing

### Exhibit J- 3

Date		Pilots Name	
Fire Name		Location	
P#			
	GENERAL	NFORMATION	
Number of Tactical	Aircraft on Fire:		
Altitudes			
Fire We	ather		
Risks Involved			

QUESTIONS	YES	NO
Was correct dispatch information given? If no, please explain in "comments"		
Were you able to check weather?		
Any delays launching aircraft?		
Were you given a proper briefing? Hazards, altitudes and coverage levels?		
Was there proper aircraft separation?		
Was the fire operation organized?		
Was safety implemented?		
Were procedures followed?		
Was activity effective?		

### COMMENTS

GENERAL INFORMATION CONTINUED					
Date					
Fire Name	Fire Number				
Pilot in Command					

### Tactical Debriefing Form, Aerial Crews, Fixed and Rotor Wing

### **Exhibit J-3 Continued**

#### **POINTS TO PONDER**

General Groun	d Conditions*	
Aircraft	Altitudes	Risks Involved
Crew	Fire Weather	Ongoing Assessment

	Yes	Νο
Was correct dispatch Information received?		
Frequencies		
Location		
Contacts		
Other		
Other		

If not, what information was missing?	

Activity Highlights	Yes	No
Was the fire organized?		
Was safety implemented?		
Were procedures followed?		
Was activity effective?		

### How did it go?

Optional Questionnaire

Please fill out what you can

## Fixed-Wing Base Briefing Board

Fxhibit J-4

Date		Base Manag	A/C Timekeeper			Ramp Manager				Mix Master				
Frequencies Base			Ramp				Airport Unicom				Local Dispatch			
Incident I A/A			2 A/A			3 A/A			4	4 A/A				
Frea	uencie	s	A/G		A/G				A/G			4	/G	
	ent Inf		1		2				3			4		
Locat Patter	ion Fli n Altit	ght ude												
Aircraft	Time	D/O	Assignment	Ai	rcraft	Time	D/O	Assi	gnment		Aircraft	Time	D/O	Assignment
											<u> </u>			
Safety	Briefin	ng									1		1	

# Appendix K

# **Portable Bases**

### Appendix K: Portable Bases

### A. <u>General</u>

The current National Long-Term Fire Retardant Requirements Contract contains the Emergency Equipment Rental Agreements (EERAs) for the portable base operations offered by the retardant manufacturers. If there is a need for a portable retardant operation, these EERAs should be utilized. Mobile/portable retardant mixing bases (fixed-wing or helicopter) should be ordered directly from the companies by the local user agency. If required, the EERA under the National Retardant Supply Contract provision shall be utilized. When ordering a portable base, order the appropriate retardant base and type of retardant product by considering factors such as type of product generally used in the area and whether need is for fixed-wing or helicopters. Questions regarding the qualified and approved retardant types may be directed to the Missoula Technology Development Center (406) 329-3900.

An agency Plant Manager/Mix Master should be assigned to each portable operation. Agency Plant Managers/Mix Masters are responsible for contract administration functions such as:

- Ensuring LA/QA (Lot Acceptance and Quality Assurance) functions are performed according to NWCG Publication PMS 444-1, Lot Acceptance, Quality Assurance, and Field Quality Control for Fire Retardant Chemicals (NFES 1245)
- 2. Verifying receipt of retardant quantities and maintaining agency records.
- 3. Communicating any safety and environmental concerns with the contractor that includes compliance with OSHA and EPA regulations.



**Remember**: It is the responsibility of the State or Agency Representative serving as a contract representative on a portable base, whether contractor or agency operated, to insure that OSHA and Agency or State Health and Safety Regulations are being complied with and that applicable EPA regulations are followed.

Since the equipment needs of the Government and availability of Contractor's equipment during the emergency cannot be determined in advance, it is mutually agreed that, upon request by the Government the Contractor will furnish the equipment listed in the requirements contract to the extent the Contractor is willing and able at the time of the order. At the time of the dispatch, a resource order number will be assigned. The contractor must furnish this number upon arrival and check in at the incident. When such equipment is furnished to the Government, the clauses to manage the EERA, are within the requirements contract on the EERA Form OF-294.

# Appendix L

# **Pilot Briefing and Orientation**

## Appendix L: Pilot Briefing and Orientation

This is an outline for the Local Base Supplement that discussed the areas of operation and safety. The outline should be briefed to all Flight Crews upon their arrival at the beginning of the season. A package should also be put together to hand to the flight crews. This information may include:

Noise abatement procedures as they pertain to each particular base

Contact frequency maps, charts and lists for all local cooperators

Agency and response area maps

- 1. If Class B, current Class B Chart, NOAA
- 2. If Military co-located, local procedures, discuss with local military units
- 3. Local Communications
  - a) Local communications system base and repeaters
  - b) Frequencies, call signs, and identifiers
  - c) Aerial communications and communication procedures
  - d) Incident communication plan
  - e) Airfield and Airtanker Base communications
- 2. Dispatching Procedures
  - a) Use of the incident information Tactical Fixed-Wing Form
    - i. Verification of flight times
    - ii. Schedule for submission of flight use reports
  - b) Prominent local landmarks
  - c) Local radio navigational aids
  - d) Local dispatch organizations and locations
  - e) Geographic area dispatch organization and procedures
  - f) Local dispatch procedures from initial report to dispatch of aircraft
  - g) Flight following, check-in requirements
  - h) Zones of influence and/or exchange areas
  - i) Fuels and fire behavior common to the area
- 3. Contract Administration

- a) Payment procedures
- b) Contract administration procedures
- c) Contract administration Organization (CO, COAR, COR, PI)
- d) Pilot standby and availability hours, off-duty scheduling and means of contact
- e) Dispatch times, unavailability for failure to meet requirements
- f) Maintenance scheduling
- g) Meal policy

#### 4. Base Operations

- a) Type of retardant in use
- b) Loading/pumping equipment capabilities
- c) Aircraft parking locations and procedures
- d) Local hazards with accompanying maps
- e) Military Training Routes and operations areas
- f) Airport hazards: ramps, runway, approach, and departure
- g) Pilot duty day and flight time limitations
- h) Safe engine operations (run-up procedures)
- i) Proficiency flights
- j) Weather, time of day limitations for flight activities, or military operations (if collocated)
- k) Flight plans, including check-in requirements
- I) Crash-Rescue Plan
  - i. Engine out procedures
  - ii. Emergency field and crash rescue equipment
- m) ASM/leadplane procedures and other operations
- n) Any other item that is specific to the base and its operations

### REFERENCES

Aircraft Rescue and Fire Fighting, 3<sup>rd</sup> Edition, International Fire Service Training Association, Oklahoma State University, 1992, ISBN No. 0-87939-099-9.

Aircraft Use Report, OAS-23 (9/91). DOI AMD. (All NFES fire caches stock this form; order NFES # 0406).

Interagency Airtanker Base Planning Guide,5<sup>th</sup> Edition. National Wildfire Coordinating Group, Fire Equipment Working Team, 2006. http://fsweb.sdtdc.wo.fs.fed.us/programs/atb/index.shtml.

SAFECOM, FS-5700-14, OAS-34. 205. www.safecom.gov

Cumulative Aircraft Use/Payment Summary, FS-6300-49 (3/94). US Forest Service.

Flight Use Report, FS 6500-122 (8/95). US Forest Service. (All NFES fire caches stock this form; order NFES #0878)

Initial Report of Aircraft Mishap., OAS-77 (5-93). DOI AMD, 300 East Mallard Drive, Suite 200 Boise, ID 83706-3991.

Lot Acceptance, Quality Assurance, and Field Quality Control for Fire Retardant Chemicals. National Wildfire Coordination Group, Fire Equipment Working Team, 2000. National Interagency Fire Center, ATTN: Supply, 3833 S. Development Avenue, Boise, ID 83705. Order NFES #1245. <u>MTDC LA/QA http://fsweb.sdtdc.wo.fs.fed.us/pubs/pdf/NFES1245.pdf</u>

Interagency Airtanker Base Directory. National Interagency Fire Center, ATTN: Supply, 3833 S. Development Avenue, Boise, ID 83705. Order NFES #2537 for the text pages. Annually updated. www.fs.fed.us/fire/aviation/basedir.html

Interagency Airspace Coordination Guide. Interagency Airspace Committee. DOI AMD. 300 E. Mallard Drive, Suite 200 Boise, ID 83706-3991

National Interagency Mobilization Guide, National Interagency Fire Center, National Incident Coordination Center. Revised annually. National Interagency Fire Center, ATTN: Supply, 3833 S. Development Avenue, Boise, ID 83705. Order NFES #2091

National Long Term Fire Retardant Requirements Contract. US Forest Service, National Contracting Office, 3833 S. Development Avenue, Boise, ID 83705. Revised annually. <u>www.fs.fed.us/business/nifc.htm</u>

Resource Order-Aircraft, ICS 259-1 (7/87). National Interagency Fire Center, ATTN: Supply, 3833 S. Development Avenue, Boise, ID 83705. Order NFES #2200.

USFS/DOI Aircraft Radio Communications and Frequency Guide. US Forest Service. National Incident Radio Support Cache, Avionics Section. National Interagency Fire Center, ATTN: Supply, 3833 S. Development Avenue, Boise, ID 83705.

US Forest Service Manual 5700. US Forest Service, National Aviation Operations, NIFC, 3833 S. Development Avenue, Boise, ID 83705

DOI Departmental Manual 350-354 Aviation Management (including 351 DM 1 Aviation Fuel Handling Handbook). DOI AMD, 300 E. Mallard Drive, Suite 200 Boise, ID 83706-3991

Interagency Aviation Mishap Response Guide and Checklist. 2006. NFES-2659

#### **AVAILABLE WEBSITES**

www.wildlandfire.com Multiple fire links www.fs.fed.us/fire/av\_safety/index.html Aviation Safety Homepage www.faa.gov Federal Aviation Administration www.ntsb.gov National Transportation Safety Board www.nbc.gov/amd Aviation Management Directorate www.noaa.gov NOAA Weather www.fs.fed.us/fire/aviation Forest Service Fire & Aviation www.aerounion.com Aero Union Corporation www.airtanker.com Associated Airtanker Pilots www.fs.fed.us/r6/fire/aviation/airspace Interagency Airspace Coordination (AP/1B) www.nifc.gov/contracting Aircraft contracts http://amd.nbc.gov/apmd/seat/seat.htm SEAT contracts, source lists www.fs.fed.us/rm/fire/delivery/index.htm Aerial Delivery Systems (Drop guides and Retardant info.) www.fs.fed.us/rm/fire/wildlandchemicals Retardant Information www.atp.com/ad Aircraft Airworthiness Directives notes www.weather.com Weather Channel www.nifc.blm.gov/nsdu/aviation IAMS Initial Attack Management System www.neptuneaviation.com Neptune Aviation www.aviation.fs.fed.us/carding/index.asp Direct to Aircraft database www.safecom.gov Direct to Safecoms www.avweb.com Aviation web news http://www.aviationnow.com Aviation news www.landings.com Aircraft database www.justhelicopters.com Helicopter and helicopter pilot info

http://airspace.nifc.gov/mapping/nifc/index.cfm Temporary Flight Restrictions (try the map you will like it)

http://iat.nifc.gov/ Interagency Aviation Training

http://www.fs.fed.us/r6/fire/aviation/cor/seat/ Seat scenario home page

http://aff.gov Automated flight Following

www.osha.gov OSHA Website

## Index

Accomodations for Flight Crew	
Food and Drink	
Standby	
Transportation and Lodging	
Administrative Contracting Officer (ACO)	
Duties and Responsibilities	
Administrative Payment Forms and Instructions	
Aerial Hazard Maps	
Aircraft Emergency Response Plan	
Aircraft Timekeeper Duties and Responsibilities	
Airspace Coordination	
Computer-Aided Aviation Hazard Information System (CAHIS)	59
Airtanker Base	
Evaluations	
Information Sheet ATB-1	
Safety Requirements	63
Airtanker Base Manager	
Duties and Responsibilities	8
Audio Levels	64
Audio System	
Authority of Government Personnel	27
Bonding Procedure	
C-130	
Loading of Retardant	
Communications	
Audio System	
Dispatch Procedures	50
Frequencies	
Plan	
Ramp	
Telephones	
Communications Plan	51
Reference Library	
Contract Administration	
Manual or Guide	
Contract Administration Guide	27
Contract Administration Table of Organization	
USDA-FS	
USDI	
Contracting Officer Duties and Responsibilites	
Contracting Officers Representative Duties and Responsibilities	
Contracting Officer's Technical Representative Duties and Responsibilities	
Crash Rescue	
Fire Extinguishers	60
Crash-Rescue	
Equipment	
Fire Extinguishers	
Organization	61

Planning and Equipment	60
Dispatch Procedures	
Communications	51
Dispatch Limitations	
Dispatch/Reaction Times	50
Pre-Dispatch Briefings and Orientation	50
Rotation and Priority	
Standard Flight Resource Order Information	
Start-up/Cutoff Times	53
Disputes with Vendors	
Electrical System	
Environmental Concerns	
Base Operations	
Retardant Dropping in Sensitive Areas	
Equipment	
Crash-Rescue	60
Minimum Equipment List Required at Air Base	
Miscellaneous Parts and Supplies	
Recommended Equipment at Air Base	
Eye Protection	
Facilities	
Accomodations	
Communications	
Electrical System	
Lighting	
Requirements	
Safety Equipment	
Flight Payment Documents	
Form	
Aircraft Contract Daily Diary	
ATB-1 Airtanker Base Information Sheet	
ATB-2 Tactical Fixed Wing Information Sheet	
ATB-3 Flight Resource Order Tactical Fixed-Wing	
ATB-4 Individual Airtanker Flight Record	
ATB-4a Individual Airtanker Duty Day and Availability Record	
ATB-5 Crew Flight Time/Duty	
ATB-6 Fixed-Wing Based Landing Fee Record	97
ATB-7 Retardant Use Record	
ATB-8 Individual Aircraft Flight Log	
ATB-9 Incident Daily Cost Summary	
FS 6300-49 Cumalative Use/Payment Summary	
FSM 5720 SAFECOM Aviation Safety Communique	
ICS-259-1 Resource Order-Aircraft Form	
OAS-77/ FS 5700-28 Initial Report of Aircraft Mishap	
Frequencies	
Fuel Spillage on Personnel	
Fueling	47
Bonding Procedure in Fueling	
Fuel Spillage on Personnel	68

Mitigation and Procedures in the Event of a Spill	67
Obtaining Fuel Services	48
Prevention of Fuel Spills	66
Simulataneous Loading and Fueling	48
Visual Safety Check	
Wash Down of Ramp	48
Hand Signals	
All Clear	80
Brake (or Engine) Fire	79
	80
Cut Engines	80
Disconnect APU	
Emergency Stop	
Engine Fire	
Fuel Flowing From Drain	
Hot Brakes	
Insert Chocks	
Moving An Aircraft Straight Ahead	
Park Facing Me	
Pull Chocks	
Slowing An Aircraft Down	
Start Engines	
Turn Left	
Turn Right	
Hazard, Incident, and Accident Reporting	
Hearing Protection	
Hot Fueling	
Hot Fueining	
Communications Loss	
Emergency Procedures	
Fire	
Flight Crew Parking Action	
General Precautions	
Inital Shut-Down	
Loading of Retardant	
P-3 Precautions	
Parking Tender Action	
Ramp Entry	
Releasing the Aircraft	
S2/S-2T Precautions	
Safety Awareness	
Safety Equipment	
Situation Requiring Engine Shut-Down	
Interagency Airtanker Base Directory	
Interagency Airtanker Base Operations Guide	
Distribution	
Objectives	
Revisions	
Landing Fees	32

Landing With Full or Partial Load	
Lighting	
Loading	
Simultaneous Loading and Fueling	
Lodging and Transportation for Flight Crew	
Material Safety Data Sheets (MSDS)	13
Minimum Equipment Needs	38
National Airtanker Base Workshop	1
National Interagency Fire Center	2
Operations	43
Environmental Concerns	44
Fueling	47
High-Density Operations	
Loading	47
Miscellaneous	49
Parking	46
Pre-flight Checks	
Releasing the Aircraft	
Starting the Aircraft Engines	
Vehicles	
Visitors	
OSHA	
Safety Requirements	
OSHA and Hazardous Material Requirements	
P-3 Precautions	
Parking	
Parking Tender	10
Duties and Responsibilities	10
Personal Protective Equipment	
Personal Protective Equipment	
Pilot Orientation Briefing	
Preflight Checks	
Proficiency Flights	
Project Inspector Duties and Responsibilities	
Radio Operator Duties and Responsibilities	
Ramp Manager Duties and Responsibilities	
Ramp Procedures	
Crash Rescue	60
Readiness Evaluation	
Evaluation Team	
Reference Library	
Retardant	4 1
Operations	15
Overload	
Testing	
Retardant Dropping in Sensitive Areas	
Retardant Loading Crew Duties and Responsibilities	
Retardant Mixing Crew Duties and Responsibilities Retardant Mixmaster Duties and Responsibilities	
Relation wixingster duties and responsibilities	12

Rotation and Priority	
Dispatch Procedures	51
S2/S-2T Precautions	
S2-T Specific Procedures	
Safety	
Aerial Hazard Maps	
Airspace Coordination	
Airtanker Base Evaluations	
Base Safety Requirements	63
Evaluations	
Hazard, Incident, and Accident Reporting	
Proficiency Flights	63
San Dimas Technology and Development Center (SDTDC)	64
Standard Flight Resource Order Information	50
Standby	
Startup/Cutoff Times	53
Supplement	
Recommended Outline for A Local Base Supplement	
Telephones	
Training	
Requirements for Air Tanker Base Positions	
Transportation and Lodging for Flight Crew	
Waterways	

# AGENCY GUIDANCE