

### CARES DEMAND MODEL & DATA PROJECTIONS

# West Texas VA Health Care System Big Spring, Texas



#### **CARES DEMAND MODEL**

#### What does the model do?

- Projects future veteran enrollment.
- Projects future utilization (inpatient and outpatient).
- Projection years focus on 2013 and 2023.



#### **DATA SOURCES**

#### Where does the data come from?

- Milliman U.S.A. (under VA auspices) has provided the enrollment projections.
- The model is run each year to assist the VA Secretary in making an enrollment decision.
- Milliman U.S.A. (under VA auspices) applies private sector utilization rates to the projected enrollment to come up with the future utilization estimates in 25 categories of care.
- Data is projected for the VISN, Cares Market, and Sectors.
- VA Fiscal Year 2003 workload data is used as the baseline.



#### **DATA CUBES**

### How are the data organized?

- For ease in looking at the data, data have been arranged in data cubes.
- Using special software called Proclarity, data can be looked at in several different ways.
- Cubes include: Enrollment, Veteran Population, Utilization by Facility, and Utilization by Market and Sector.



#### **DATA DIMENSIONS**

#### What's in the cubes?

- Data in the cubes have several dimensions or characteristics such as:
  - Treatment Levels (All/VISN/Parent Facility/CBOC)
  - Eligibility by Priority Group, Age, Gender
  - Unit Type (Clinic Stop, Beds, Bed Days of Care)
  - Types of Care (Inpatient, Outpatient, Outpatient Specialized Mental Health, and Prescriptions)

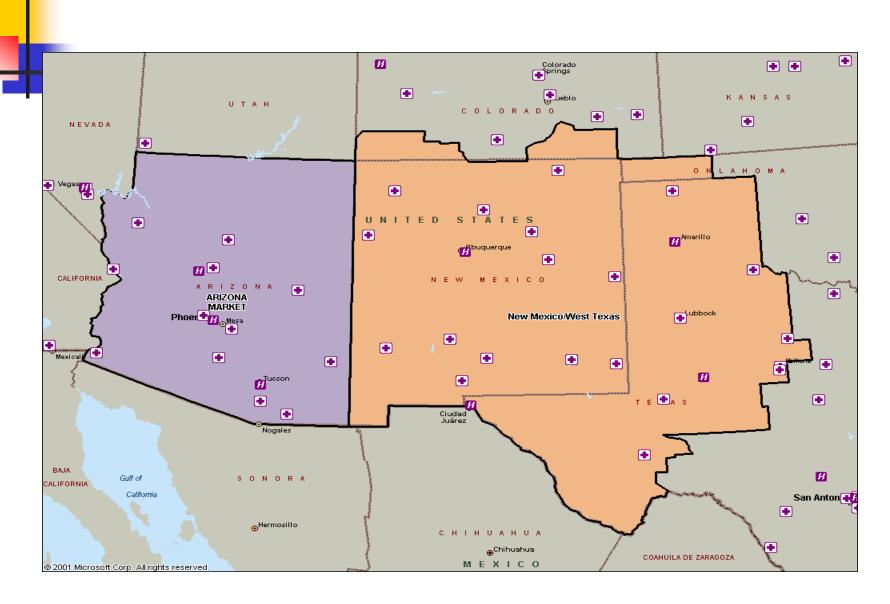


#### **MODEL IMPROVEMENTS**

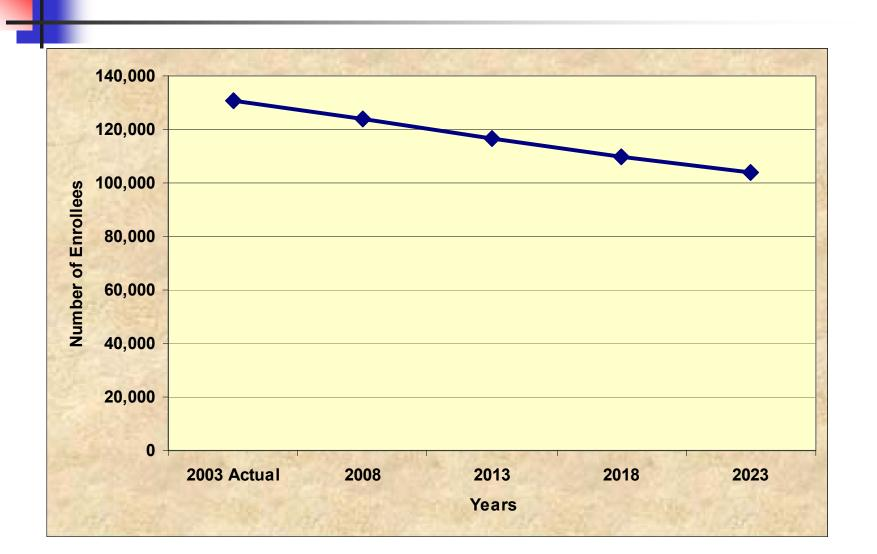
### How has the model been improved?

- Benefits and co-pay structure
- Geographic area
- Degree of managed care
- Age/gender
- Reliance
- Morbidity

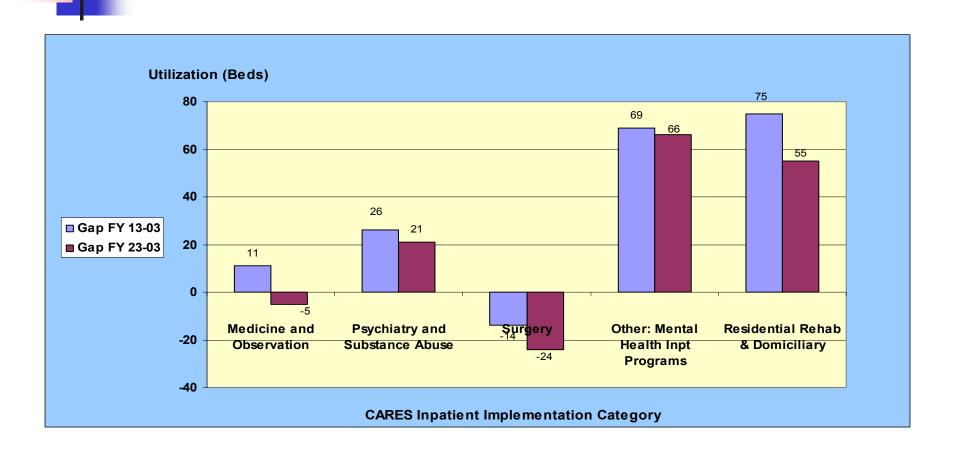
### **NEW MEXICO/WEST TEXAS MARKET**



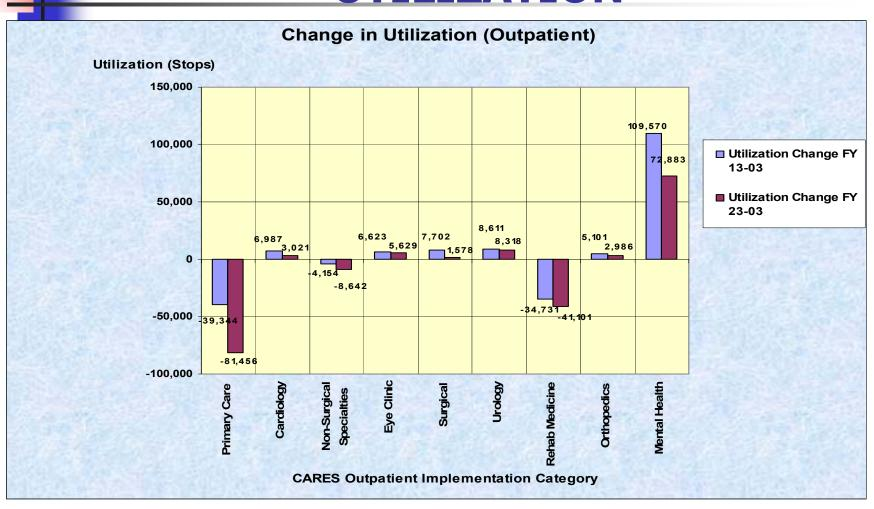
### PROJECTED ENROLLMENT FOR THE NEW MEXICO/WEST TEXAS MARKET



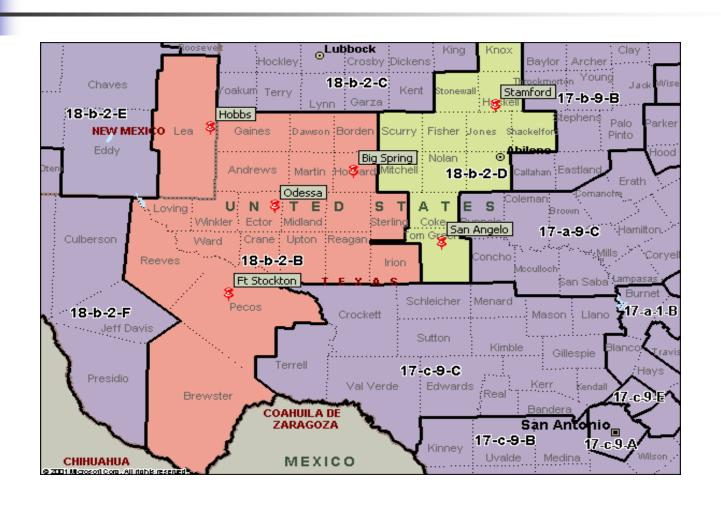
### GAP BEDS - NEW MEXICO/WEST TEXAS MARKET



## NEW MEXICO/WEST TEXAS MARKET CHANGES IN OUTPATIENT UTILIZATION

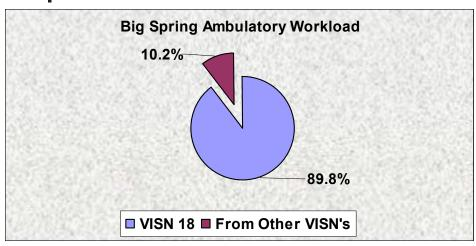


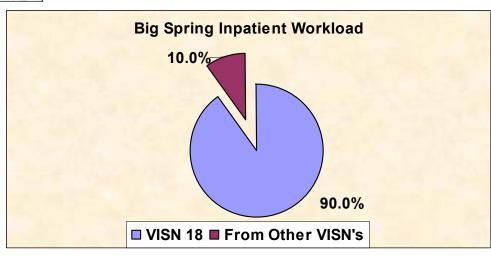
### BIG SPRING FACILITY AREA MAP SHOWING SECTORS



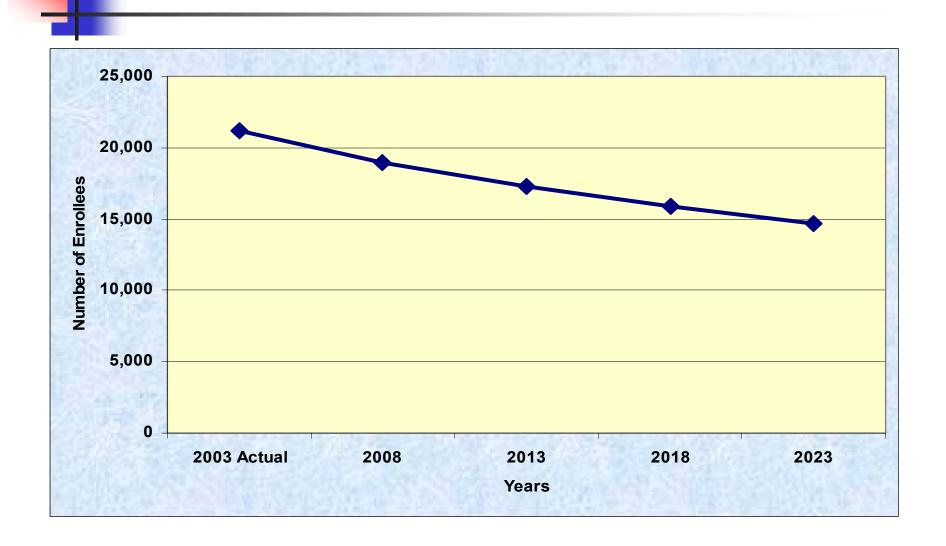


### BIG SPRING WORKLOAD PATIENT ORIGIN

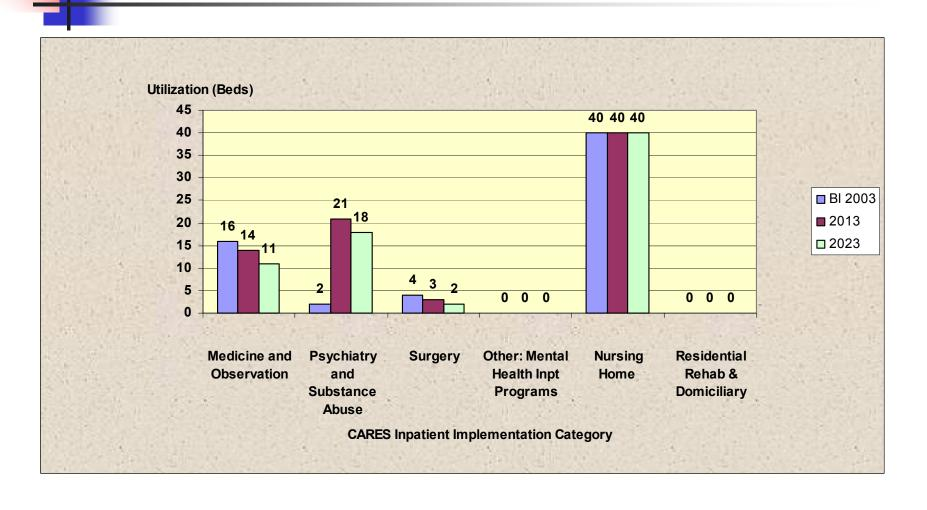




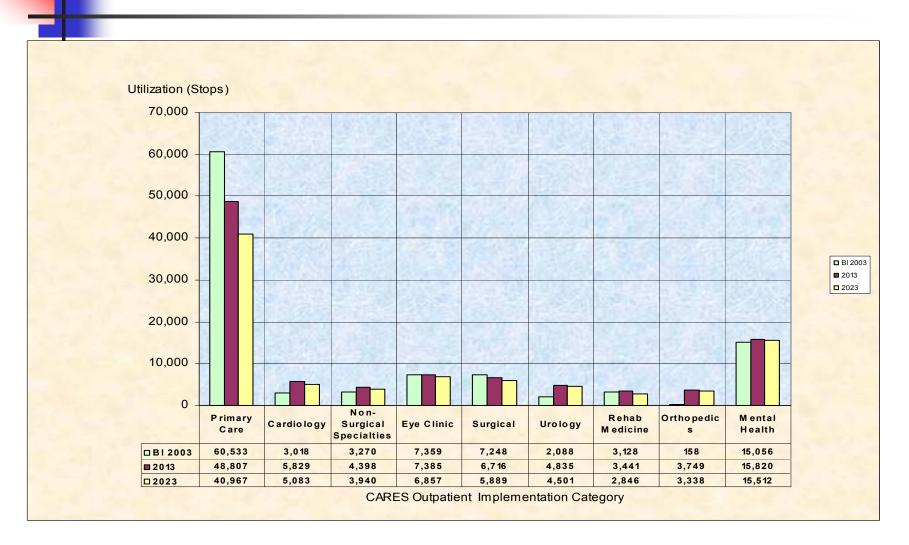
### BIG SPRING FACILITY PROJECTED ENROLLMENT



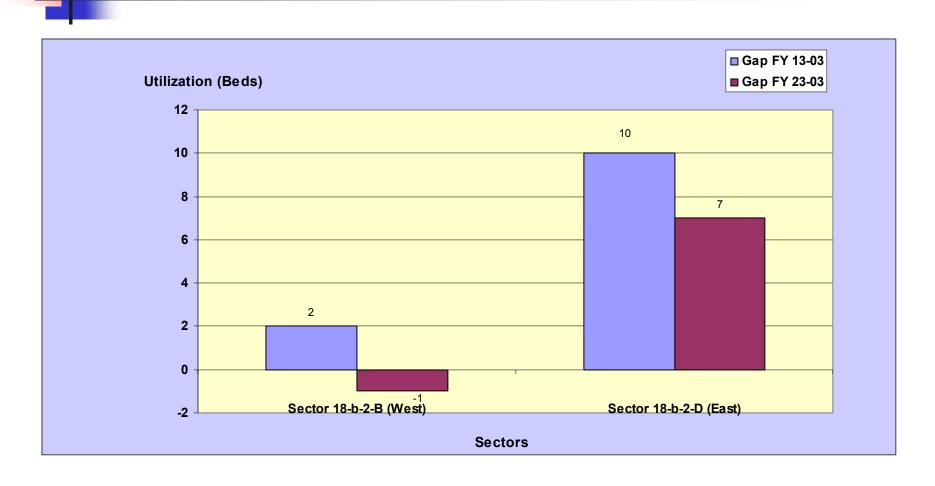
### **Big Spring Facility Bed Projections**



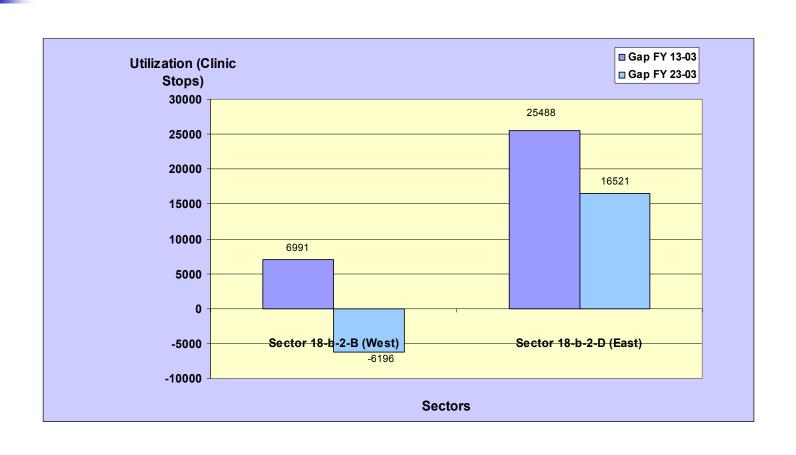
### Big Spring Facility Outpatient Projections







### Projected Outpatient Utilization (clinic stops) by Sector





### Opportunities:

- There are some unmet market needs for inpatient care such as Domiciliary and Mental Health.
- Unmet market needs also exist in outpatient areas such as Urology, Mental Health, and Orthopedics.
- Others??



### Challenges:

- Big Spring is projected to need fewer beds in its Internal Medicine and Surgery bed sections in the future.
- Big Spring is looking at a significant drop in its Primary Care workload with only modest increases or slight decreases for specialty care.
- The projected inpatient and outpatient workload is growing significantly faster in the East Sector than the West Sector.
- Others?