



Health Care Demand: Milliman Actuary Projection Validity

- CARES Commission Report:
 - "CARES model provides a reasonable analytical approach for estimating VA enrollment, utilization and expenditures."
 - o Independent Commission
 - o Secretary of Department of Veterans Affairs
 - o Office of Inspector General
 - o And others...



Health Care Demand: Milliman Actuary Projection Validity Continued

 Nationally, actual experience is within 1% of the model projections (not available locally)



Health Care Demand Data: Impact on GLA

There will be a minimal impact on GLA because it is a land re-use study site and not a realignment site!



Demand Models

- Five Demand Models
 - 1. Inpatient/Outpatient Care
 - 2. Nursing Home Care (available soon)
 - 3. Domiciliary Care
 - 4. Spinal Cord Injury (not applicable)
 - 5. Blind Rehabilitation



Model factors

- Mortality rates
- Military separation rates
- % rates of active duty
- Projected new technologies and medications to prevent and/or reduce need for services
- Enrollee reliance: preference for VA services in light of other health care options
 - Wait lists
 - Varying services provided at each facility
 - Geographic location of VA facilities



Model factors Continued

- ◆ State Medicaid funding decrease
- ◆ Minor military operations, but not a major war (Iraqi veterans included unless the war is extended and or escalates in scale)
- Includes community partnership agreements



Basic Definitions

- ◆ Who is a veteran?
 - Title 38
 - Active duty/Service connected disability
- ♦ How are veterans enrolled in the VA to be eligible to receive health care benefits?
 - Veterans Health Care Eligibility Reform
 Act of 1996 (PL104-262) classified
 Enrollees by a set of priority levels



Priority Level Definitions

- ◆ 1a: Veterans with SC Conditions rated 70% or more disabling
- ◆ 1b: Veterans with SC Conditions rated 50% or more disabling
- ◆ 2: Veterans with SC Conditions rated 30% or 40% disabling
- ◆ 3: Veterans with SC Conditions rated 10% or 20% disabling



Priority Level Definitions

- ◆ 4: Veterans who are catastrophically disabled, plus others
- ◆ 5: Non-service connected veterans whose income & net worth are below the established dollar threshold, plus others



Priority Level Definitions

- ♦ 6: Catastrophically disabled
- ♦ 7: Veterans with income above VA Means Test Threshold but below the applicable Geographic Means Test threshold
- ◆ 8: Veterans not included in priority group 4,6 or 7



Inpatient and Outpatient Demand Forecasts

- CARES Business Plan Studies are aggregated by:
 - Twenty-five Categories of Care (e.g. Cardiology)
 - VA Treating Facility (e.g. VA West LA)
 - Geographic Area (where the enrollees live)



Geographic Areas

Health Care Market Area - A geographic area having a sufficient population and geographic size both to benefit from the coordination and planning of health care services through either VA facilities, DOD or private sector facilities and can support a full health cares delivery system across the continuum of care. (78 markets)



Projecting Enrolled Veteran Population

- ◆ Baseline year = 2003 and updated annually
- ◆ 25 Million Veterans as of FY 03
- ◆ 7 Million enrolled as of FY 03
- Enrollment is forecasted twenty years into the future by:
 - Age groups
 - Gender
 - Priority groups
 - Geographic areas

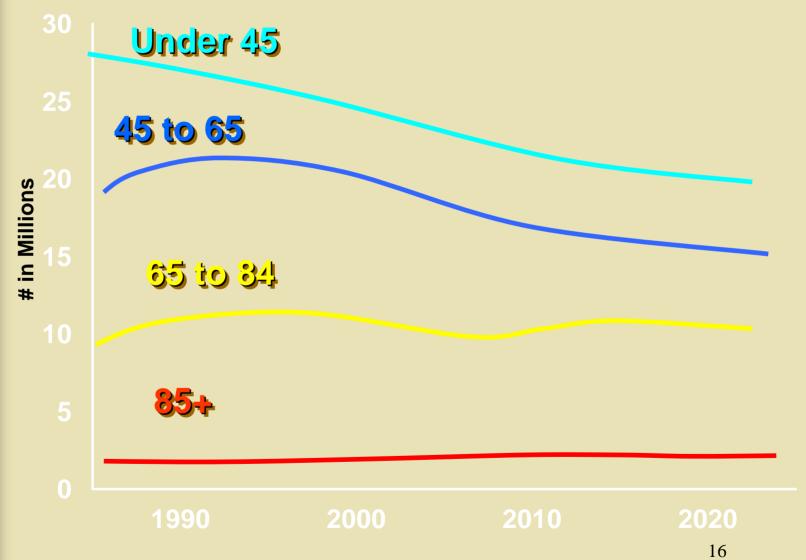


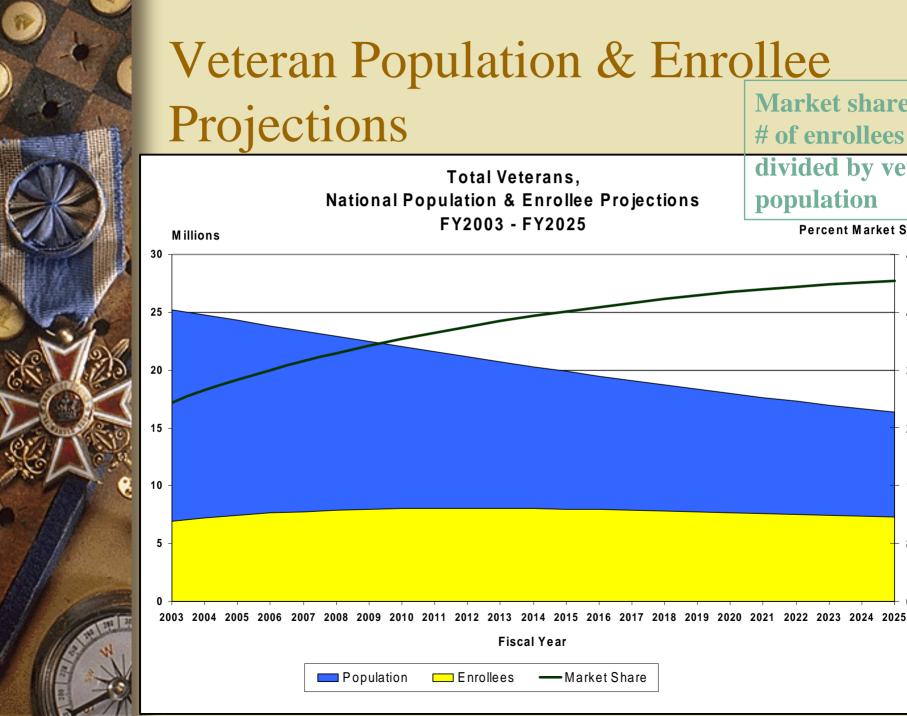
VA National Level Demand Forecasts

CARES Implementation Categories	Inpatient Medicine	Primary Care
FY 03 Actual	2.0M Bed Days	15.6M Clinic Stops
FY13 Model Projection	2.3M	17.7M
% Change FY13 – FY03	11%	13%
FY23 Model Projection	2.0M	16.3M
% Change FY23 – FY03	0%	4%



Only Age Group Projected to Increase -Veterans Over 84 yrs





Market share = # of enrollees

divided by vet population

Percent Market Share

48%

40%

32%

24%

16%

8%



Legend and Overview

⊞ Custom Territories

75,000 to 400,000

25,000 to 74,999

10,000 to 24,999

VA Nursing Home

Cemetaries (Crematoria)

Cemetaries (Open)

Cemetaries (Closed) **VBA** Sites

DOD Medical Sites

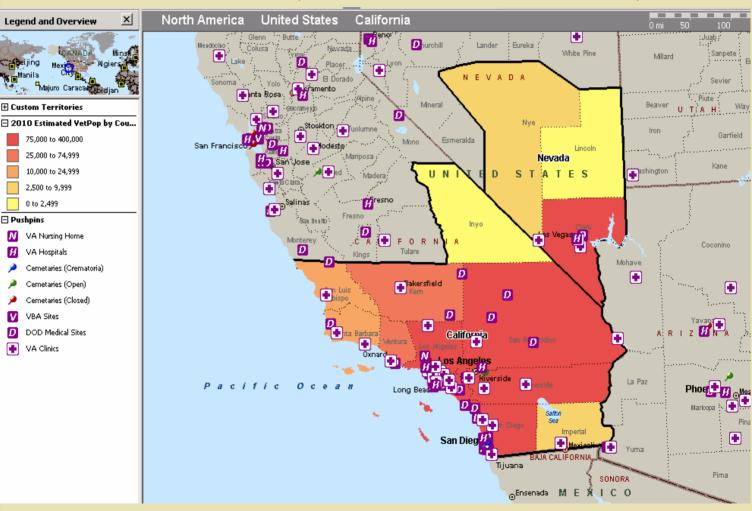
VA Clinics

VA Hospitals

2,500 to 9,999

0 to 2,499 □ Pushpins

VISN 22 CARES Markets -NV and CA (3 CA Sub Mkts)





CA Coastal Sub-Market

- Includes the coastal and metropolitan counties of San Luis Obispo, Santa Barbara, Ventura, Kern, Los Angeles, and Orange.
- Primary transportation corridors are Interstates 5, 10, US 101, CA 14, and all bypass freeway corridors
- Sub-Market projected to have 30% decrease in the number of veteran enrollees through 2023.



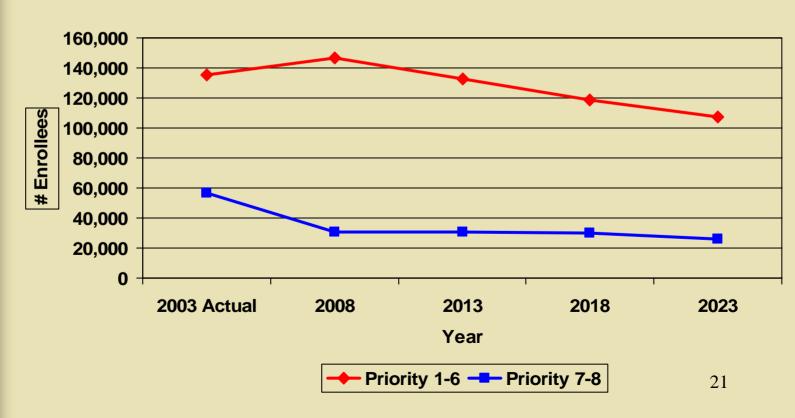
CA Coastal Sub-Market (Cont.)

- Health care services available to veterans include primary care, mental health, inpatient care, tertiary care and long term care.
- Sub-Market area has major tertiary referral centers located at Greater Los Angeles (West LA), and Long Beach. There are 12 CBOC's assigned to the GLA parent, and 4 CBOC's assigned to the Long Beach parent.



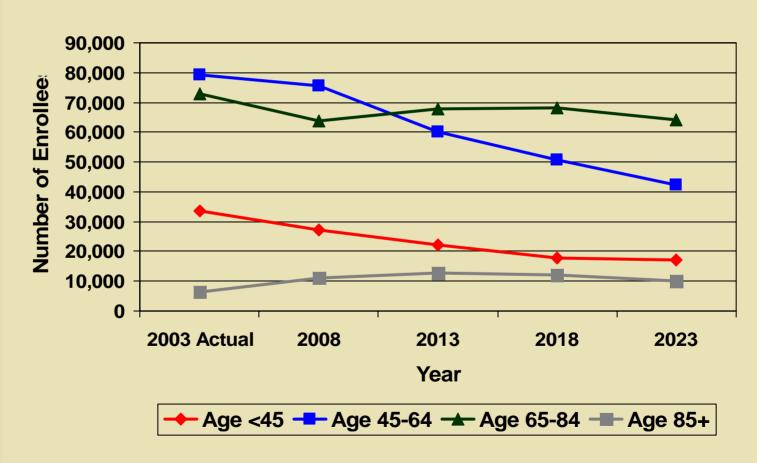
Enrollment and Demand Forecasts

Enrollment by Priority Group VISN 22 CA Coastal Sub-Market



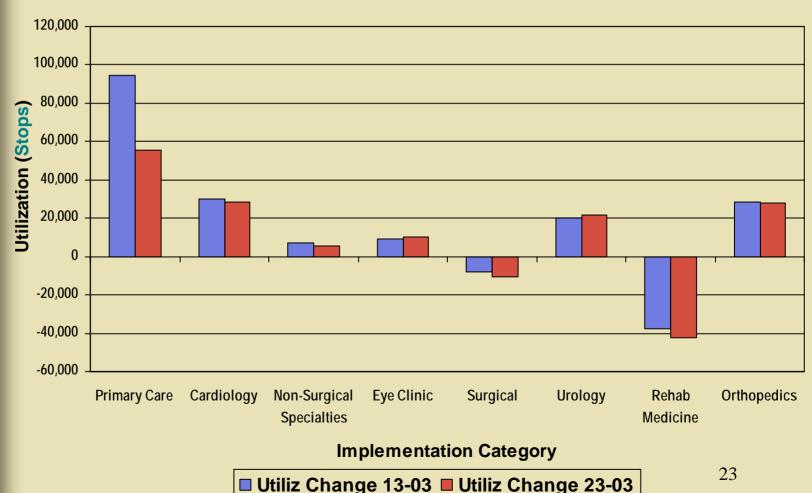


Enrollment by Age Group VISN 22 CA Coastal Sub Market



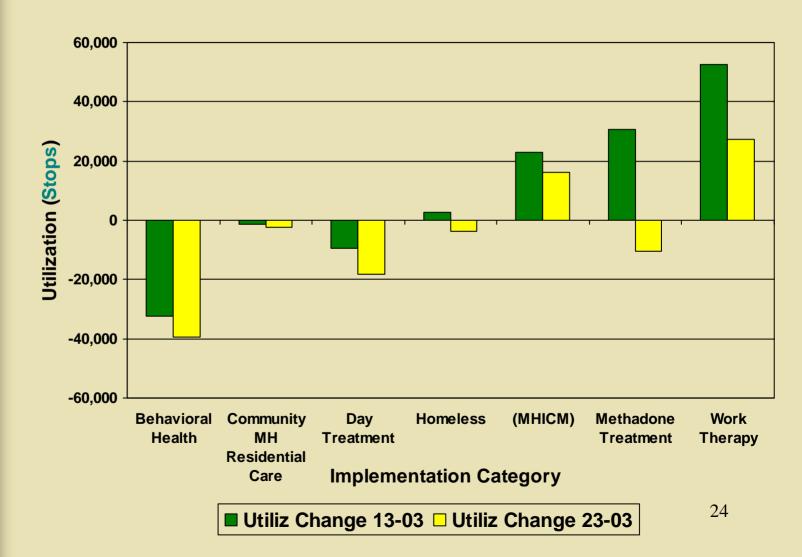


Change in Ambulatory Utilization (Stops) by Facility - VA West LA



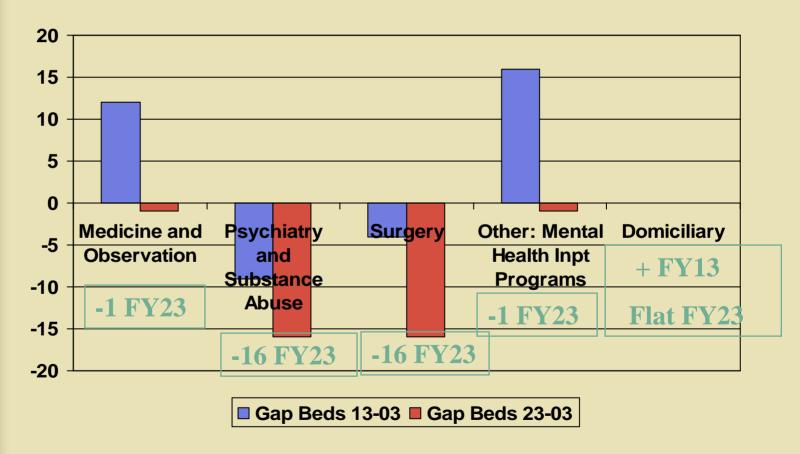


Change in Outpatient Mental Health Program (Stops) by Facility – VA West LA





Change in Utilization (Inpatient Beds) by Facility – VA West LA





Summary: VA West LA Health Care Demand Data

Bottom Line: there is no significant impact at GLA because it is a land re-use study site and not a realignment site!

Questions?