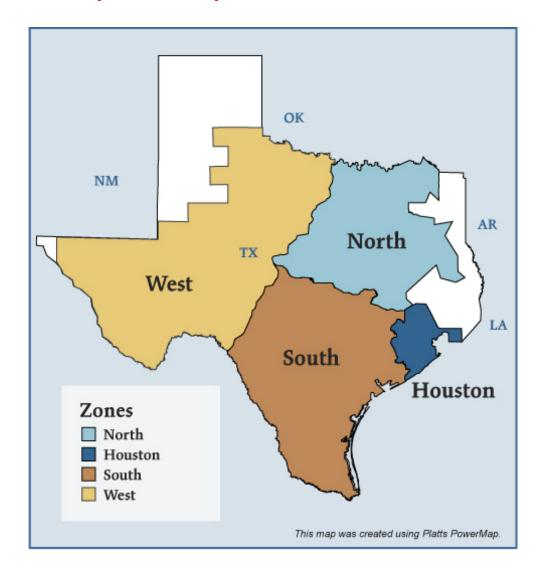
Texas (ERCOT) Electric Market Zones



Overview

Geography

States covered: Most of Texas

Reliability regions: Electric Reliability Council of Texas (ERCOT)

Balancing authority: Electric Reliability Council of Texas (ERCOT)

Zones: Houston, North, South, West.

RTO/ISO

ERCOT schedules and centrally dispatches the grid within a single control area, ensures transmission reliability and wholesale open access, and manages financial settlement in the wholesale power market. It also administers the Texas competitive retail market, including customer switching. ERCOT operates wholesale markets for:

- Balancing energy
- Ancillary service markets with zonal congestion management.

Market participants trade electricity bilaterally directly, through brokers and through the IntercontinentalExchange (ICE). Physical products predominantly use the ERCOT hub pricing point, but physical and financial products priced at the five ERCOT zones are also traded.

Generation/Supply

Marginal fuel type: Coal and natural gas

Generating capacity (summer 2006): 70,756 MW

Capacity reserve (summer 2006): 8,417 MW

Reserve margin (summer 2006): 14%

The region currently has excess capacity, and some generation has recently been mothballed or decommissioned. Almost 7,000 MW of generating capacity was mothballed during summer 2006. Reserve margins are nevertheless expected to decline to ERCOT's 12.5% target in the next two years.

Demand

All time peak demand: 62.3 GW (set August 17, 2006)

In summer of 2006, demand reached record levels on several occasions due to extremely hot weather.

Peak demand growth: 3.5% (2006–2005)

Summer Peak Demand (GW): 60.2 (2005) 62.3 (2006)

Source: PUC of Texas

Prices

Annual Average Real-Time Price at ERCOT North Hub 2004 \$42.63/MWh 2005 \$66.81/MWh 2006 \$51.98/MWh

Prices increased in 2005 as a result of disturbances to the natural gas market. Prices declined in 2006 as natural gas storage levels remained above historical ranges throughout the injection season (April through October).

Interconnections/Seams

The ERCOT control area is not synchronously connected to the Eastern or Western Interconnection (it is a separate interconnection) but it can exchange about 860 MW with SPP and Mexico through DC links. An additional 250 MW of exchange capacity with Mexico is expected to come online in 2007.

Focal Points

New Market Design: In 2006, the Energy Reliability Council of Texas (ERCOT) moved forward with a design for a nodal, two-settlement market to begin in early 2009. ERCOT will not have a capacity market but starting in March 2007, ERCOT will increase its \$1,000/MWh offer cap in steps, ending at \$3,000/MWh shortly after the new market design is implemented.

Rolling Blackout: In April 2006 an unusual heat wave led to weather and load forecast errors that combined with seasonal maintenance outages and the sudden loss of several generators to force a rolling blackout of 1,000 MW of load lasting about two hours.

TXU Charged with Price Manipulation: The Texas Public Utility Commission proposed a \$210 million fine against TXU after a market monitor's report alleged economic withholding of generating capacity to raise prices in ERCOT's balancing market to levels as high as \$200/MWh or more above marginal costs during times TXU was a pivotal supplier (when demand in the market cannot be satisfied without the resources of this supplier). TXU denies the charges.

Supply and Demand Statistics for Texas

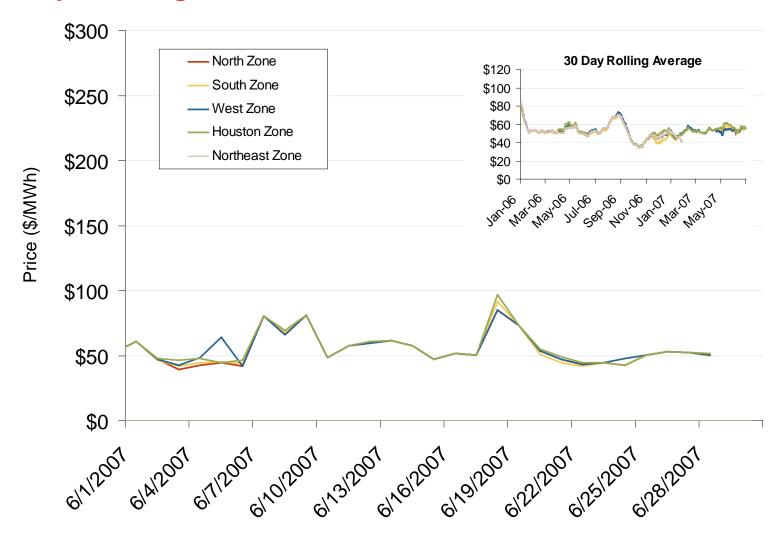
Supply Demand Statistics			
	2004	2005	2006
Summer Generating Capacity MW	75,056	69,380	70,756
Summer Peak Demand MW	58,506	60,214	62,339
Summer Reserves MW	15,324	9,166	8,417
Summer Reserve Margin:	26%	15%	14%
Annual Load (GWh):	289,113	299,227	NA
Annual Net Generation GWh	NA	NA	NA

Yearly Average of RTO Real-Time Prices – All Hours

Annual Average Real-Time Ahead Prices (\$/MWh)

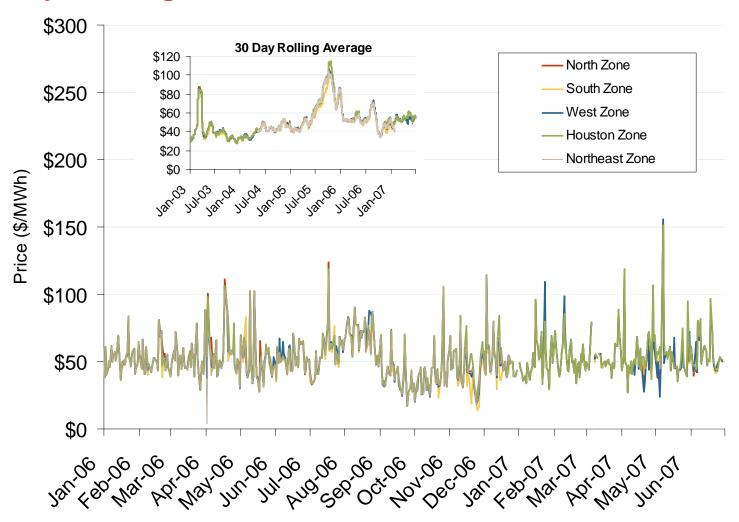
	2005	2006	5 Years
North Zone	\$66.81	\$51.98	\$45.67
South Zone	\$63.91	\$50.66	\$43.65
West Zone	\$66.83	\$51.91	\$45.23
Houston Zone	\$67.77	\$52.59	\$45.76
Northeast Zone	\$66.18	\$51.34	NA

Daily Average of ERCOT Real Time Prices - All Hours

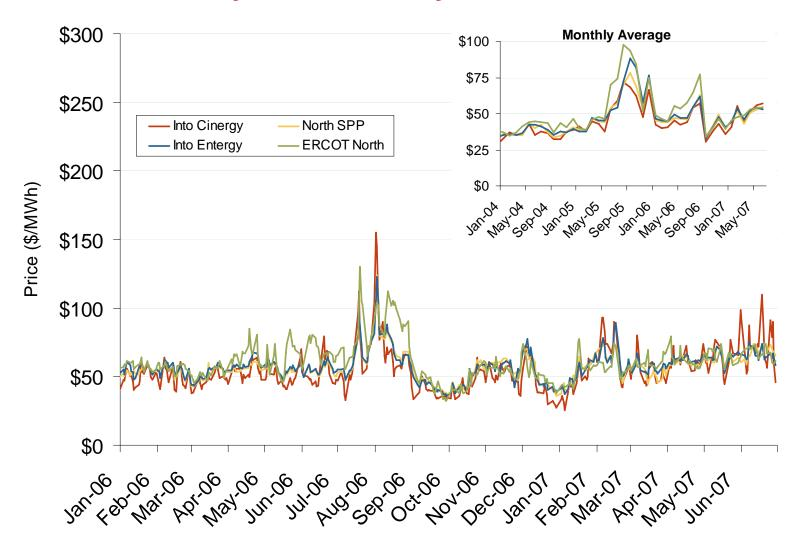


Source: Derived from ERCOT data.

Daily Average of ERCOT Real Time Prices - All Hours

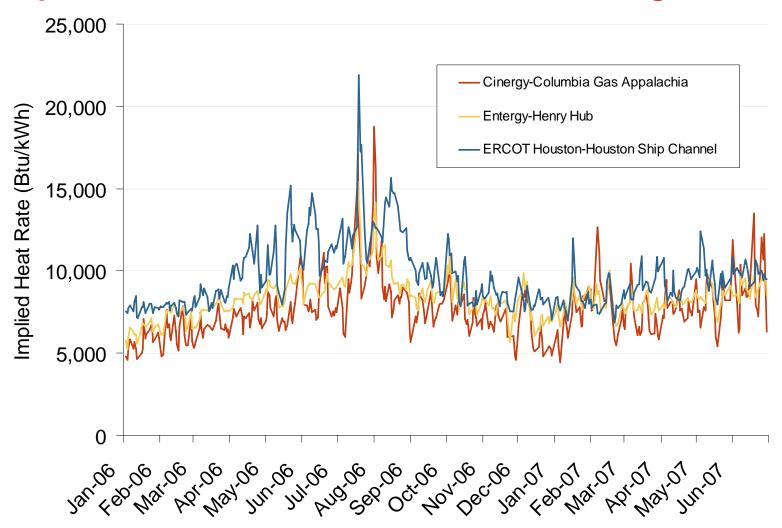


Midwestern Daily Bilateral Day-Ahead On-Peak Prices



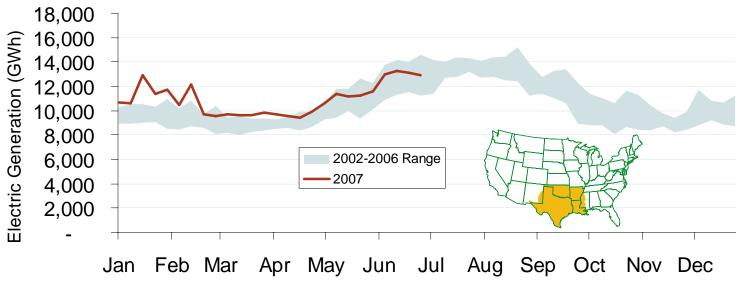
Source: Derived from Platts data.

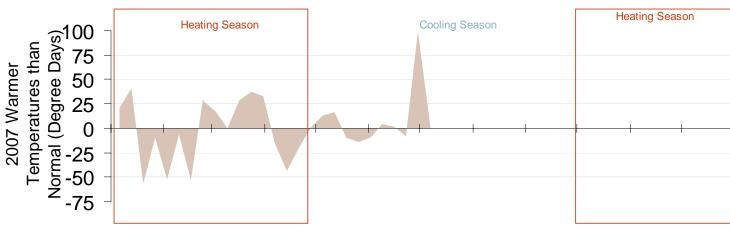
Implied Heat Rates at South Central Trading Points



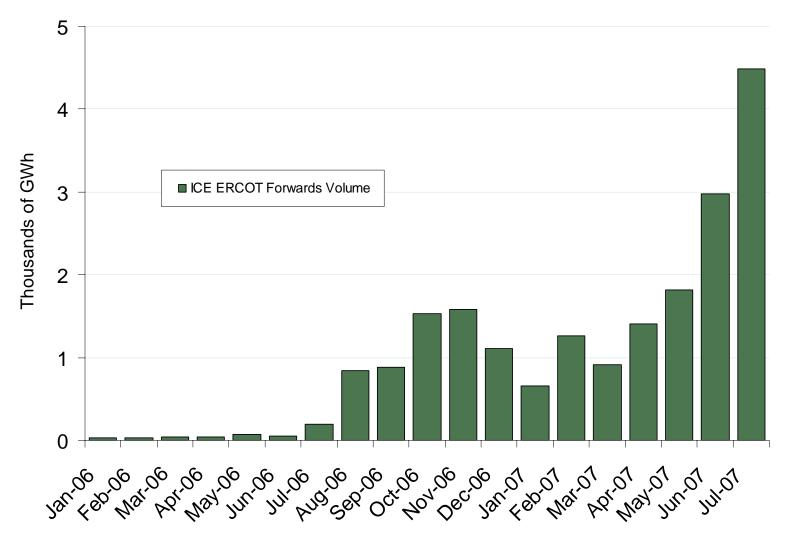
Source: Derived from *Platts* data

Weekly Electric Generation Output and Temperatures South Central Region





ERCOT Forward Volumes



Source: Derived from *ICE* data. ICE on-peak forward volumes are for ERCOT and include monthly, dual monthly, quarterly, and calendar year contracts traded for each month.