

2006 Threshold Evaluation Report

Issued by the
Tahoe Regional Planning Agency
Sept 2007



Environmental Threshold Carrying Capacities or Thresholds

 Environmental standards necessary to maintain a significant scenic, recreational, educational, scientific or natural value of the region or to maintain public health and safety within the region (TRPA Compact).

What is the Threshold Evaluation?

- TRPA Resolution No. 82-11
 - Numerical Standards
 - Numerical expression of environmental condition necessary to maintain a significant value of the region.
 - Management Standards
 - Regulatory strategies that ensure significant values are protected.
 - Policy Statements
 - Provided TRPA staff with planning guidance for current Regional Plan content.
 - Established 5 year review schedule

What is the Threshold Evaluation?

- TRPA Code of Ordinance Chapter 32
 - Provides guidance for Threshold Evaluation report content
 - Definitions/Reporting elements
 - How and when thresholds will be attained/maintained
 - Procedures for determining status of indicators relative to standards
 - Compliance measures
- Threshold Reports
 - **1991**
 - **1996**
 - **2001**
 - **2006**

What is Different about the 2006 Threshold Evaluation

- Contains Broad Recommended Changes for Threshold Standards/Indicators and Desired Conditions
 - Four Years of the Pathway Collaborative Process:
 - Surveys
 - Workshops
 - Forum Meetings
 - Science and Research

Recommendations for 2008 Update

Adopt Desired Conditions for Threshold Categories

- Water Quality Adopt California standard
- Soils Adopt 2006 soil survey
- Vegetation Adopt USFS sensitive plant list – survey and protect
- Public Safety Fuels reduction standard in Wildland Urban Interface

- Fish and Wildlife goshawk disturbance
 zones, Adopt new littoral
 fish habitat map
- Air Quality Adopt
 California standards
 Noise Adopt California
 standards

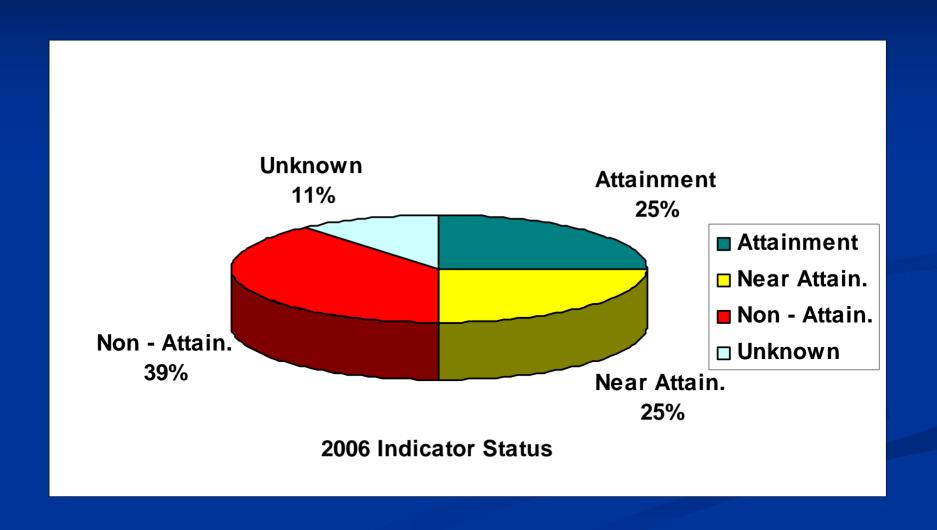
Overview of 2006 Evaluation Report Threshold Indicator Status

- Vegetation
- Recreation
- Water Quality
- SoilsConservation
- Wildlife

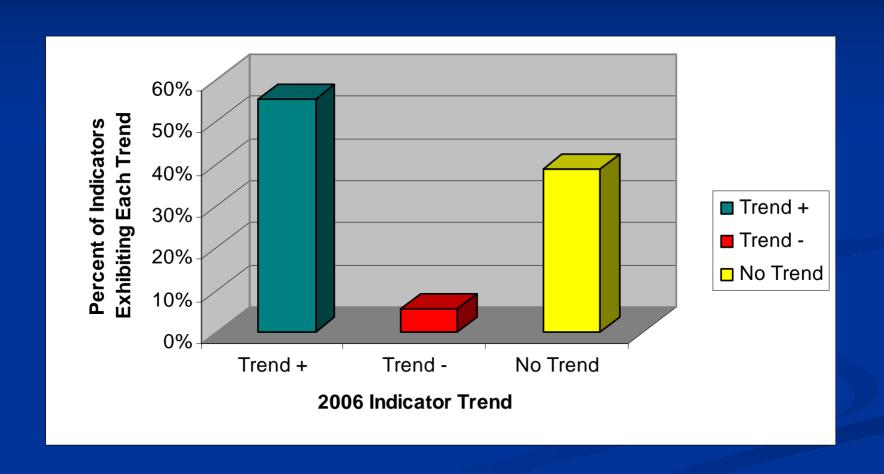
- Fisheries
- Scenic
 Resources
- Air Quality
- Noise

Tracked by 36 Indicators

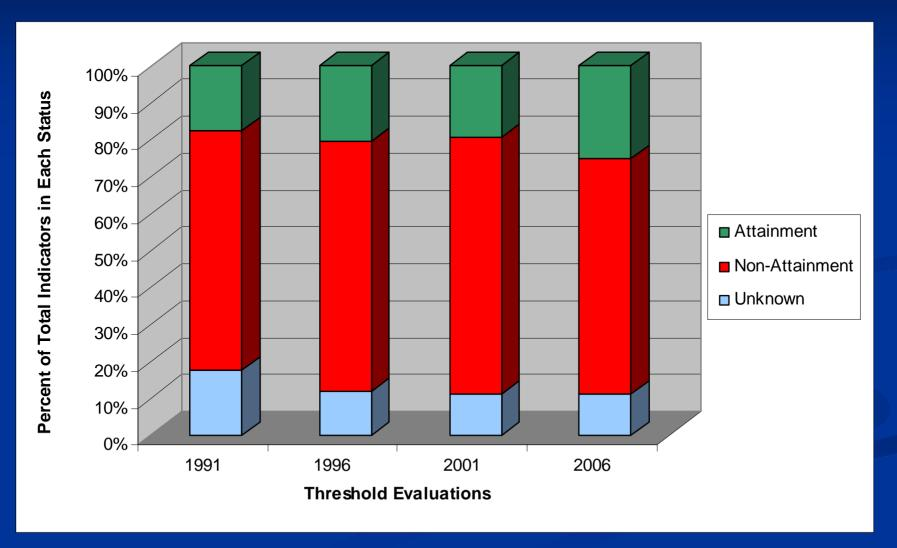
2006 Threshold Attainment Status



2006 Indicator Trends



Attainment Across Threshold Evaluations



Specific Threshold Category Examples

- Page 6 of the Executive Summary
 - Details of Attainment v. Non-Attainment and Trend
 - By Indicator within Threshold Category
 - Across Evaluations
- Updated EIP Subprograms Address Multiple Threshold Categories and Standards

Where We Are Today:

- 25% of Threshold Standards in Attainment
- 25% near Attainment
- Progress Between 1991-2006
 - % Attainment Increased
 - % Unknown Decreased
- Recommend adoption of Lake Tahoe Management System Manual to guide program management
- Recommended updates to Threshold Standards/Indicators
 - Some require additional development
- Look to updated EIP Sub-Programs as guide to allocation of resources

Questions?