

# **Student and Exchange Visitor Information System**

General Summary Quarterly Review

For the quarter ending December 31, 2007



Table of Contents	<u>Page</u>
I. Introduction	2
II. Management Summary	3
III. School Data	4
IV. F-1 and M-1 Nonimmigrant Student Data	6



#### **SEVP and SEVIS**

The Student and Exchange Visitor Program (SEVP) manages the Student and Exchange Visitor Information System (SEVIS). SEVP is a program under the Immigration and Customs Enforcement (ICE) agency within Department of Homeland Security (DHS).

SEVIS came online in 2003 to track and monitor the status and activities of nonimmigrant students and exchange visitors (EVs) who enter the United States. This web-based system collects real-time information on nonimmigrant students, EVs, approved schools, and program sponsors. This information is available to a variety of stakeholders. SEVIS also retains information on Exchange Visitor Program sponsors and visitors that are approved by the Department of State (DoS). The DoS web site is <a href="http://exchanges.state.gov/education/jexchanges/about.htm">http://exchanges.state.gov/education/jexchanges/about.htm</a>

This quarterly review is based on information retrieved on January 15, 2008. As SEVIS is a real-time data base, exact numbers within this review were accurate as of the date retrieved. The below list contains the various organizations that request data and information stored in SEVIS. SEVP continues to see the number of requests increase as SEVP's abilities and SEVIS' capabilities expand.

DHS - ICE (SEVP)ICE (CEU)

**Schools** 

**Embassies and Consulates** 

Law Enforcement and Intelligence Agencies

Other Governmental Agencies and Entities

Department of State (DoS)

**Exchange Visitor Programs** 

Congress

**Private Organizations** 



## **Management Review Summary**

The SEVIS "General Data Quarterly Review" is produced to provide a snap-shot of useful information to SEVP management and a variety of SEVIS stakeholders

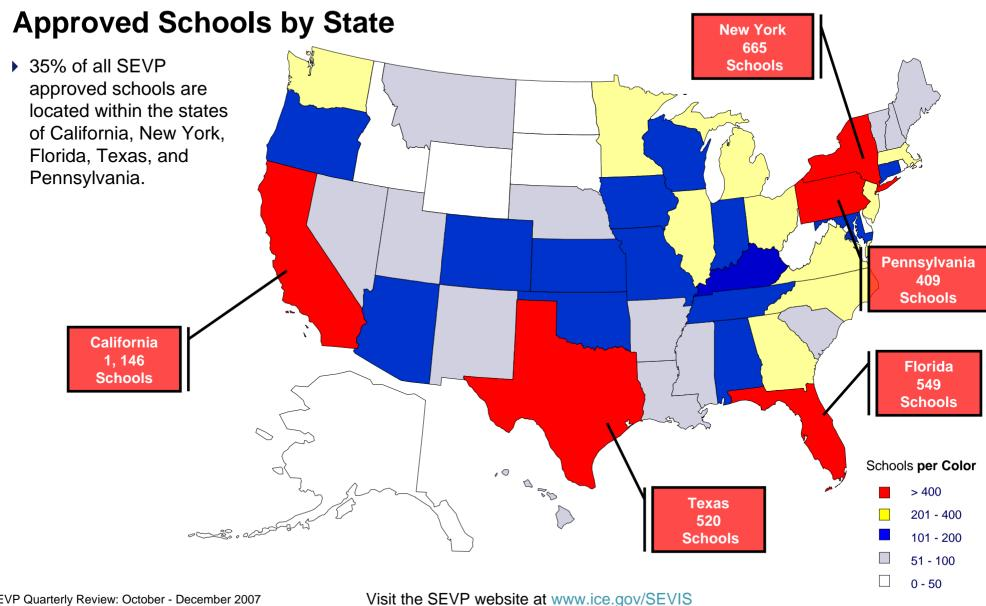
This edition of the review represents a sample of information collected from SEVIS data on January 15, 2008.

Since the program's inception, the total volume of data in SEVIS continues to grow. As of January 15, 2008 there were **978,906** Active nonimmigrant students, exchange visitors, and their dependents in SEVIS. Data on greater than **4.7 million** nonimmigrant visatype F, M, J international students and their dependents, schools and EV Programs can be found in SEVIS.

#### **SEVIS Program Totals as of January 15, 2008**

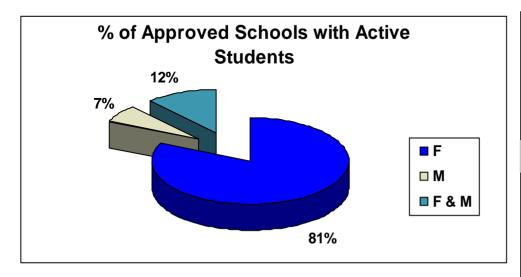
Metric	Total	
Schools		
Approved	9,248	
Students (F-1 & M-1)		
Active	673,761	
Dependents	74,995	
Completed	741,888	
Metric	Total	
	Total tors Programs	
Exchange Visi	tors Programs 1,430	
<b>Exchange Visi</b> Active	tors Programs 1,430	
Exchange Visi Active Exchange \	tors Programs 1,430 /isitors (J-1)	







#### **Approved Schools**



# of Active Students	# of Schools
>5,000	5
1,001 - 5,000	143
501 - 1,000	165
101 - 500	717
51 - 100	596
11 - 50	1,666
1 -10	2,453
0	3,503

Top Five F-1 and M-1 Approved Schools		
School Name	# of Active Students	
Cornell University	3,577	
Santa Monica College	2,889	
Houston Community College System	2,267	
Northern Virginia Community College	1,817	
San Francisco State University (Sfsu)	1,763	

Top Five F-1 Approved Schools		
# of Active Students		
11,502		
6,319		
5,331		
5,260		
5,144		

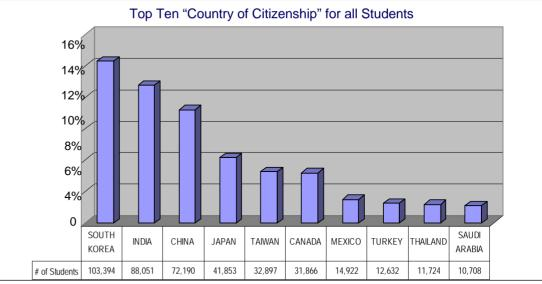
Top Five M-1 Approved Schools		
School Name	# of Active Students	
Pan Am International Flight Academy	386	
Stmc Training Institute	263	
International Airline Training Academy	237	
Orlando Flight Training	216	
Sabena Airline Training Center, Inc.	196	

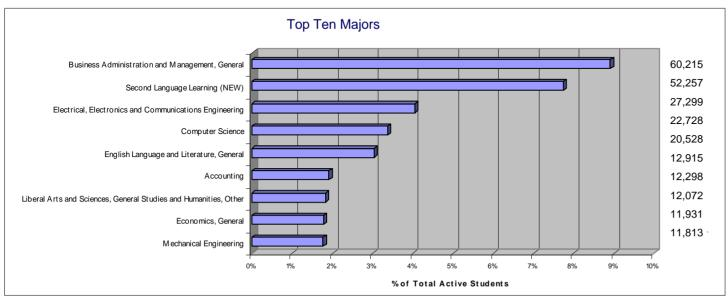


#### IV. F & M Nonimmigrant Student Data

# **Geographic Region and Major**

- South Korea remains the country with the highest number of Active students with 103.394.
- ► The leading Major continues to be Business for 138,289 international students.

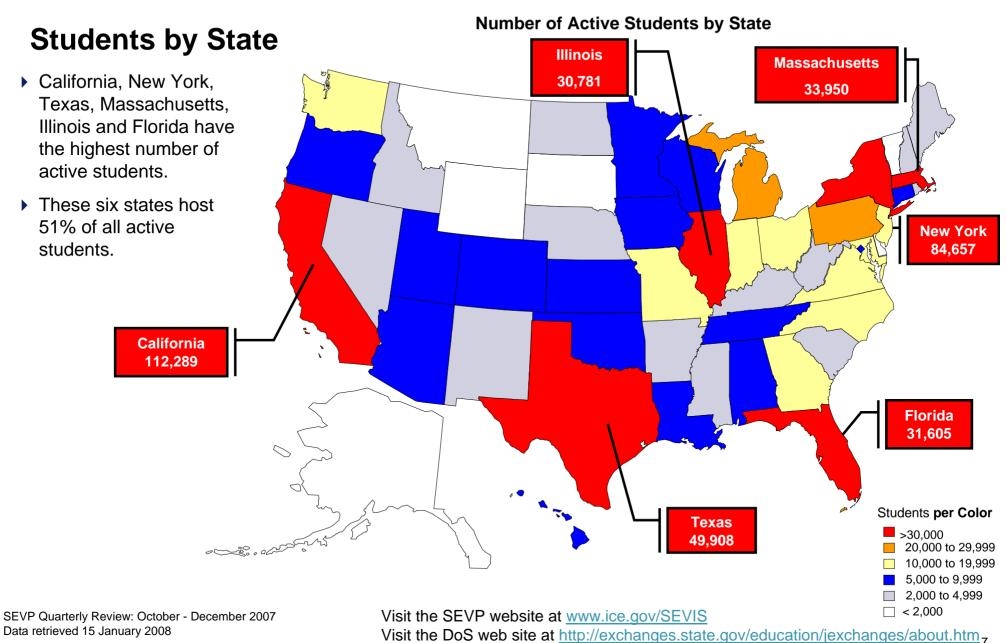




▶ DHS certified schools may offer multiple curricula but must be approved for each specific curriculum in which they enroll F/ M students.



#### IV. F & M Nonimmigrant Student Data





## **Level of Education and Course of Study**

- 69% of active students are enrolled in Bachelor's, Master's or Doctoral programs.
- An approved school may offer several levels of education from pre-school, elementary, high school, to post secondary education level.

