GCRO INDIVIDUAL ASSISTANCE GLOBAL REPORT EXECUTIVE SUMMARY

December 04, 2008

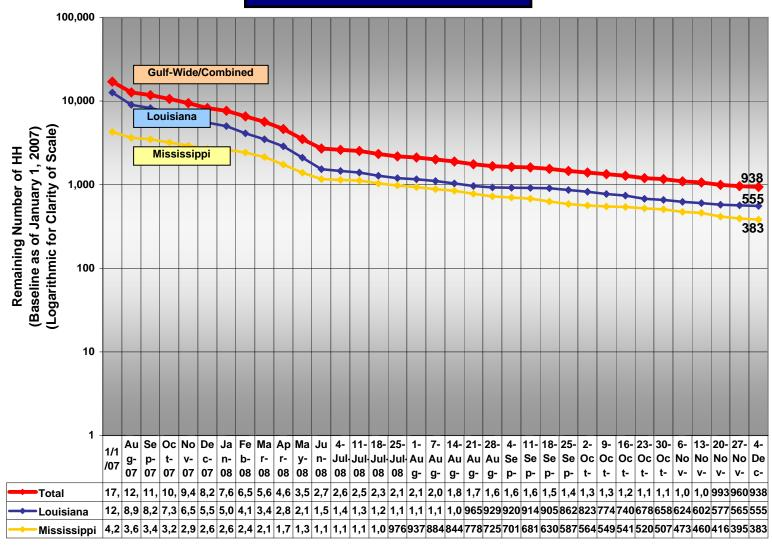
				ber 04, 2008
Site Parks and Closures	LA	MS	TX	Gulf-Wide
Current # of Commercial Site Parks	98	65	0	163
		13		
Closed Since Previous Week's Report	3		0	16
Current # of Group Site Parks	3	1		4
Closed Since Previous Week's Report	0	0		0
Current # of Industrial Site Parks				0
Closed Since Previous Week's Report	2	40	•	0
Total Closed Since Previous Week's Report	3	13	0	16
Depopulation of Households				
Commercial Site Households	7.505	4.000	4.40	40.040
Aggregate # of Households	7,565	4,930	148	12,643
Current # of Households	444	382	0	826
Depopulated Since Previous Week's Report	9	10	0	19
Group Site Households				
Aggregate # of Households	9,021	2,887		11,908
Current # of Households	111	1		112
Depopulated Since Previous Week's Report	1	2		3
Industrial Site Households				
Aggregate # of Households	3,181			3,181
Current # of Households	0			0
Depopulated Since Previous Week's Report	0			0
Private Sites Households				
Aggregate # of Households	72,065	37,593	4,097	113,755
Current # of Households	5,653	2,562	3	8,218
Depopulated Since Previous Week's Report	134	33	0	167
Total Aggregate # of Households	91,832	45,410	4,245	141,487
Total Current # of Households	6,208	2,945	3	9,156
Total Depopulated of Households Since Previous Week's Report	144	45	0	189
Aggregate HH Moved Out of TT/PM/MH into Alternative Hous	ing			
Total Households Moved to FEMA Rental Housing Units*	9,901	1,912	172	11,985
Moved via CLC Prime	2,755	85	131	2,971
Moved via CLC Standard	7,146	1,827	41	9,014
Total Households Moved/Swapped to MH	953	245	0	1,198
Total Households Moved to Hotel/Motel	2,353	1,293	89	3,735
Total Households Moved to AHPP	0	2,818	0	2,818
Total Households Moved to HUD DHAP	1,204	667	0	1,871
Total Households No Longer in FEMA Program	76,886	5,451	4,056	86,393
*Moved totals will not add up because applicants may move between housing opt		2,121	.,	,
HH Moved Out of TT/PM/MH into Alternative Housing Since F	Previous We	ek's Report		
Total Households Moved to FEMA Rental Housing Units	4	0	0	4
Moved via CLC Prime	0	0	0	0
Moved via CLC Standard	4	0	0	4
Total Households Moved/Swapped to MH	0	0	0	0
Total Households Moved to Hotel/Motel	3	5	0	8
			0	0
Total Households Moved to AHPP	0	0	U	
		0 17	0	-36
Total Households Moved to AHPP	0			-36 166
Total Households Moved to AHPP Total Households Moved to HUD DHAP	0 -53	17	0	
Total Households Moved to AHPP Total Households Moved to HUD DHAP Total Households No Longer in FEMA Program	0 -53 139	17 27	0	166
Total Households Moved to AHPP Total Households Moved to HUD DHAP Total Households No Longer in FEMA Program Current HH Remaining in FEMA Direct Housing Program	0 -53 139	17 27	0	166
Total Households Moved to AHPP Total Households Moved to HUD DHAP Total Households No Longer in FEMA Program Current HH Remaining in FEMA Direct Housing Program Rental Housing Assistance Recipients	0 -53 139 6,208	17 27 2,945	0 0 3	166 9,156

GCRO INDIVIDUAL ASSISTANCE GLOBAL REPORT EXECUTIVE SUMMARY

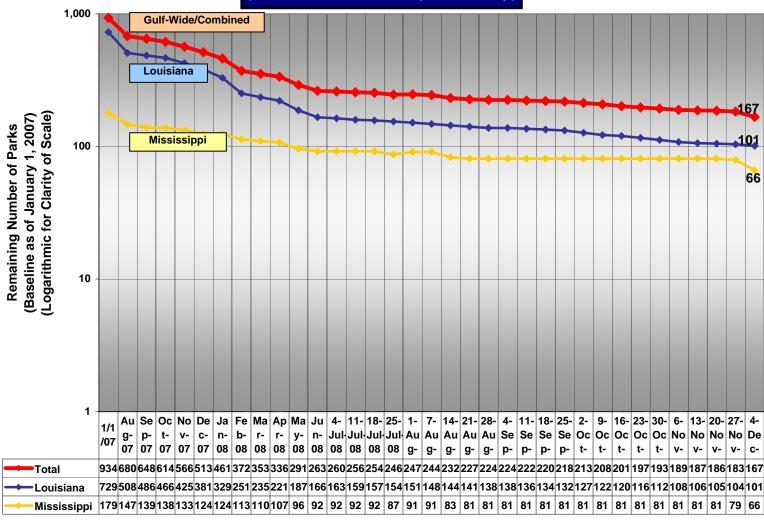
November 27, 2008

				ber 27, 2008
Site Parks and Closures	LA	MS	TX	Gulf-Wide
Current # of Commercial Site Parks	101	78	0	179
	-	0		
Closed Since Previous Week's Report	1		0	1
Current # of Group Site Parks	3	1		4
Closed Since Previous Week's Report	0	2		2
Current # of Industrial Site Parks	_			0
Closed Since Previous Week's Report	4		•	0
Total Closed Since Previous Week's Report	1	2	0	3
Depopulation of Households Commercial Site Households				
	7.500	4.000	4.40	40.044
Aggregate # of Households	7,566	4,930	148	12,644
Current # of Households	453	392	0	845
Depopulated Since Previous Week's Report	10	10	0	20
Group Site Households				
Aggregate # of Households	9,021	2,887		11,908
Current # of Households	112	3		115
Depopulated Since Previous Week's Report	2	11		13
Industrial Site Households				
Aggregate # of Households	3,182			3,182
Current # of Households	0			0
Depopulated Since Previous Week's Report	0			0
Private Sites Households				
Aggregate # of Households	72,060	37,593	4,097	113,750
Current # of Households	5,787	2,595	3	8,385
Depopulated Since Previous Week's Report	171	40	0	211
Total Aggregate # of Households	91,829	45,410	4,245	141,484
Total Current # of Households	6,352	2,990	3	9,345
Total Depopulated of Households Since Previous Week's Report	183	61	0	244
Aggregate HH Moved Out of TT/PM/MH into Alternative House				
Total Households Moved to FEMA Rental Housing Units*	9,897	1,912	172	11,981
Moved via CLC Prime	2,755	85	131	2,971
Moved via CLC Standard	7,142	1,827	41	9,010
Total Households Moved/Swapped to MH	953	245	0	1,198
Total Households Moved to Hotel/Motel	2,350	1,288	89	3,727
Total Households Moved to AHPP	0	2,818	0	2,818
Total Households Moved to HUD DHAP	1,257	650	0	1,907
			U	1,907
Total Harrachalda Na Langar in FEMA Dragram			4.056	06 007
Total Households No Longer in FEMA Program *Moved totals will not add up because applicants may move between beusing on	76,747	5,424	4,056	86,227
*Moved totals will not add up because applicants may move between housing op	76,747 tions.	5,424	4,056	86,227
*Moved totals will not add up because applicants may move between housing op HH Moved Out of TT/PM/MH into Alternative Housing Since I	76,747 tions. Previous Wed	5,424 ek's Report		
*Moved totals will not add up because applicants may move between housing op HH Moved Out of TT/PM/MH into Alternative Housing Since I Total Households Moved to FEMA Rental Housing Units	76,747 tions. Previous Wed	5,424 ek's Report 0	0	0
*Moved totals will not add up because applicants may move between housing op HH Moved Out of TT/PM/MH into Alternative Housing Since I Total Households Moved to FEMA Rental Housing Units Moved via CLC Prime	76,747 tions. Previous Wee 0 0	5,424 ek's Report 0 0	0	0
*Moved totals will not add up because applicants may move between housing op HH Moved Out of TT/PM/MH into Alternative Housing Since I Total Households Moved to FEMA Rental Housing Units Moved via CLC Prime Moved via CLC Standard	76,747 tions. Previous Wed 0 0 0	5,424 ek's Report 0 0 0	0 0 0	0 0 0
*Moved totals will not add up because applicants may move between housing op HH Moved Out of TT/PM/MH into Alternative Housing Since I Total Households Moved to FEMA Rental Housing Units Moved via CLC Prime Moved via CLC Standard Total Households Moved/Swapped to MH	76,747 tions. Previous Wee 0 0 0 0	5,424 ek's Report 0 0 0 0	0 0 0	0 0 0
*Moved totals will not add up because applicants may move between housing op HH Moved Out of TT/PM/MH into Alternative Housing Since I Total Households Moved to FEMA Rental Housing Units Moved via CLC Prime Moved via CLC Standard Total Households Moved/Swapped to MH Total Households Moved to Hotel/Motel	76,747 tions. Previous Wee 0 0 0 0 12	5,424 ek's Report 0 0 0 7	0 0 0 0	0 0 0 0
*Moved totals will not add up because applicants may move between housing op HH Moved Out of TT/PM/MH into Alternative Housing Since I Total Households Moved to FEMA Rental Housing Units Moved via CLC Prime Moved via CLC Standard Total Households Moved/Swapped to MH Total Households Moved to Hotel/Motel Total Households Moved to AHPP	76,747 tions. Previous Wee 0 0 0 12 0	5,424 ek's Report 0 0 0 7 0	0 0 0 0	0 0 0 0 19
*Moved totals will not add up because applicants may move between housing op HH Moved Out of TT/PM/MH into Alternative Housing Since I Total Households Moved to FEMA Rental Housing Units Moved via CLC Prime Moved via CLC Standard Total Households Moved/Swapped to MH Total Households Moved to Hotel/Motel Total Households Moved to AHPP Total Households Moved to HUD DHAP	76,747 tions. Previous Wee 0 0 0 0 12 0 186	5,424 ek's Report 0 0 0 7 0 21	0 0 0 0 0 0	0 0 0 0 19 0 207
*Moved totals will not add up because applicants may move between housing op HH Moved Out of TT/PM/MH into Alternative Housing Since I Total Households Moved to FEMA Rental Housing Units Moved via CLC Prime Moved via CLC Standard Total Households Moved/Swapped to MH Total Households Moved to Hotel/Motel Total Households Moved to AHPP Total Households Moved to HUD DHAP Total Households No Longer in FEMA Program	76,747 tions. Previous Wee 0 0 0 12 0 186 197	5,424 ek's Report 0 0 0 7 0 21 21	0 0 0 0 0 0 0	0 0 0 0 19 0 207 218
*Moved totals will not add up because applicants may move between housing op HH Moved Out of TT/PM/MH into Alternative Housing Since I Total Households Moved to FEMA Rental Housing Units Moved via CLC Prime Moved via CLC Standard Total Households Moved/Swapped to MH Total Households Moved to Hotel/Motel Total Households Moved to AHPP Total Households Moved to HUD DHAP Total Households No Longer in FEMA Program Current HH Remaining in FEMA Direct Housing Program	76,747 tions. Previous Wee 0 0 0 0 12 0 186	5,424 ek's Report 0 0 0 7 0 21	0 0 0 0 0 0	0 0 0 0 19 0 207
*Moved totals will not add up because applicants may move between housing op HH Moved Out of TT/PM/MH into Alternative Housing Since I Total Households Moved to FEMA Rental Housing Units Moved via CLC Prime Moved via CLC Standard Total Households Moved/Swapped to MH Total Households Moved to Hotel/Motel Total Households Moved to HUD DHAP Total Households Moved to HUD DHAP Total Households No Longer in FEMA Program Current HH Remaining in FEMA Direct Housing Program Rental Housing Assistance Recipients	76,747 tions. Previous Wee 0 0 0 12 0 186 197 6,352	5,424 ek's Report 0 0 0 7 0 21 21 2,990	0 0 0 0 0 0 0 0	0 0 0 0 19 0 207 218 9,345
*Moved totals will not add up because applicants may move between housing op HH Moved Out of TT/PM/MH into Alternative Housing Since I Total Households Moved to FEMA Rental Housing Units Moved via CLC Prime Moved via CLC Standard Total Households Moved/Swapped to MH Total Households Moved to Hotel/Motel Total Households Moved to AHPP Total Households Moved to HUD DHAP Total Households No Longer in FEMA Program Current HH Remaining in FEMA Direct Housing Program Rental Housing Assistance Recipients Aggregate Total # of Households in Rental Units	76,747 tions. Previous Wee 0 0 0 12 0 186 197 6,352	5,424 ek's Report 0 0 0 7 0 21 21 2,990	0 0 0 0 0 0 0 0 0 3	0 0 0 0 19 0 207 218 9,345
*Moved totals will not add up because applicants may move between housing op HH Moved Out of TT/PM/MH into Alternative Housing Since I Total Households Moved to FEMA Rental Housing Units Moved via CLC Prime Moved via CLC Standard Total Households Moved/Swapped to MH Total Households Moved to Hotel/Motel Total Households Moved to HUD DHAP Total Households Moved to HUD DHAP Total Households No Longer in FEMA Program Current HH Remaining in FEMA Direct Housing Program Rental Housing Assistance Recipients	76,747 tions. Previous Wee 0 0 0 12 0 186 197 6,352	5,424 ek's Report 0 0 0 7 0 21 21 2,990	0 0 0 0 0 0 0 0	0 0 0 0 19 0 207 218 9,345

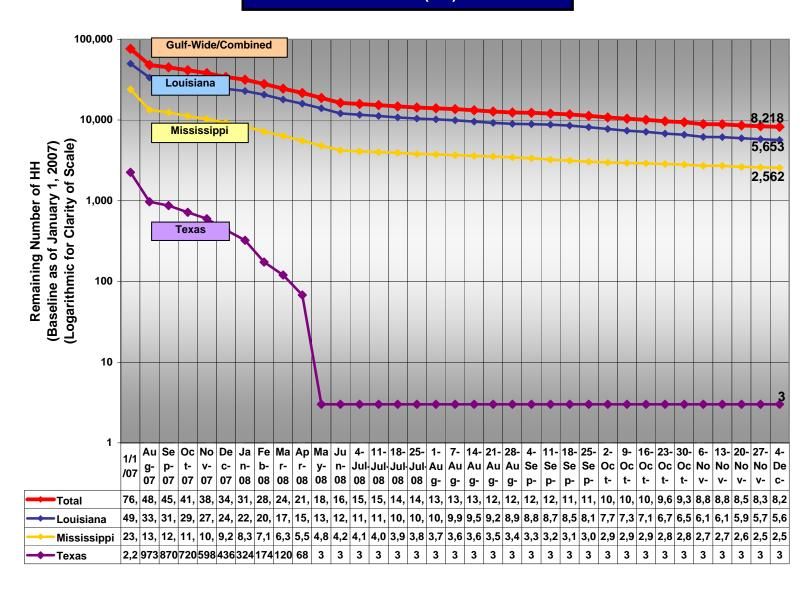
Gulf-Wide Households (HH) by State (Commercial and Group Sites Only)



Gulf-Wide Park Numbers by State (Commercial and Group Sites Only)



Gulf-Wide Households (HH) - Private Sites



Formaldehyde Call Center Report Gulf-wide Totals

	Louisiana	Texas	Mississippi	Gulf-wide Total
Total # of Apps who Called TRO Formaldehyde Call Center	10,890	1,554	3,622	16,066
Total # of Apps Requested/ Were Offered Alternate Housing Due to Formaldehyde Concerns by FEMA	8,800	66	3,622	12,488
Total # of Apps Requested/ Were Offered Alternate Housing Due to Formaldehyde Concerns by FEMA and Have Moved In	6,255	50	2,378	8,683
Total # of Apps Requested/ Were Offered Alternate Housing Due to Formaldehyde Concerns by FEMA and Are Pending	724	0	529	1,253
Total # of Apps Who Requested/ Who Were Offered Alternate Housing, but Refused All Alternate Housing Options	1,821	16	715	2,552
Total # of Apps Moved to Alternate Housing	6,255	50	2,378	8,683
# of Apps Moved Back to Pre-Disaster Housing*	2,246	10	31	2,287
Total # of Apps Pending Alternate Housing Placement	724	0	529	1,253
# of Apps Where FEMA Has Offered a Menu of Housing Options and Applicant is Deciding on Option	63	0	254	317
Total # of Apps who Refused All Alternate Housing Options	1,821	16	715	2,552

^{*}Numbers do not add up because applicants may move between housing options.

Data as of December 04, 2008