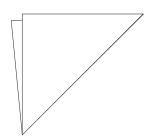
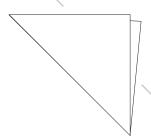
S.6

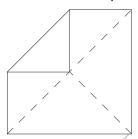
LET'S GO OUTSIDE FORTUNE TELLER:

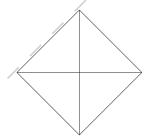
Lay the Fortune Teller flat with instruction-side up. Fold two corners together along the dotted line and crease firmly. Unfold. Then fold the other two corners together along the dotted line and crease again. Unfold.



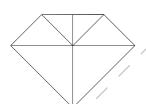


Lay flat again, instruction-sideup. Fold each corner point into the center and crease. End up like this.





Turn the square over (flaps down) and repeat step 2 with each corner.
End up like this.

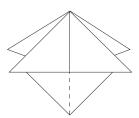




Fold the square in half both ways and crease. Then stick your thumbs and first fingers into the bottom of the Let's Go Outside Fortune Teller. Start quizzing your family and friends! End up like this!









Lets Go Outside. Visit a National Wildlife Refuge or National Fish Hatchery www.fws.gov www.fws.gov/letsgooutside www.fws.gov/neighborhoodexplorers



