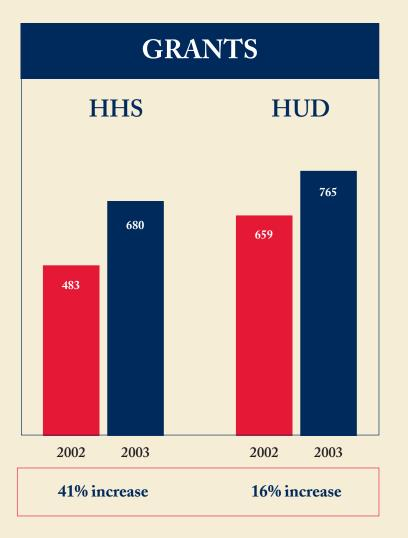
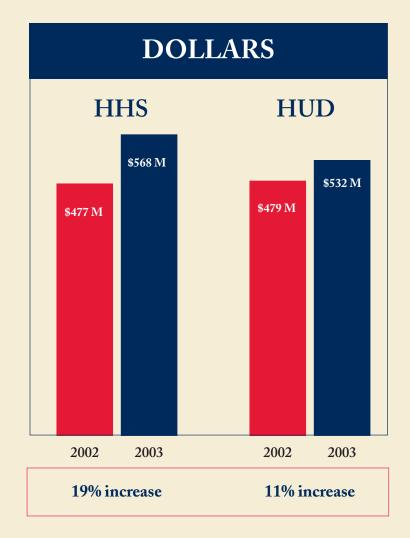
# Select Grants to Faith-Based Organizations at Five Agencies

MARCH 2, 2004

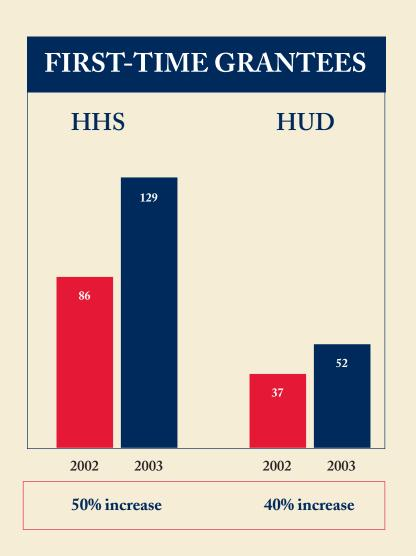
## FAITH-BASED GRANTS AND FUNDING 2002 TO 2003

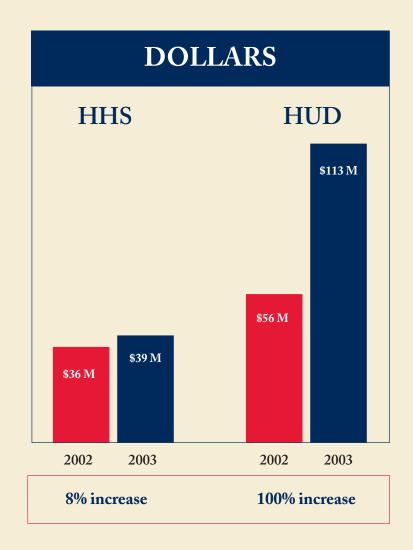




Note: Based on a review of competitive grant programs at HHS (75) and HUD (12).

## FIRST-TIME FAITH-BASED GRANTEES AND FUNDING 2002 TO 2003





Note: Based on a review of competitive grant programs at HHS (75) and HUD (12).

#### INDICATORS OF PROGRESS

#### HHS:

- awarded 680 grants to faith-based organizations (FBOs) in FY03, an increase of 41% from FY02
- \$91 million increase in funds going to FBOs in FY03 a 19% increase
- 50% increase in first-time grantees in FY03

#### **HUD:**

- awarded 765 grants to FBOs in FY03, an increase of 16% from FY02
- \$53 million increase in funds going to FBOs in FY03 an 11% increase
- 40% increase in first-time grantees in FY03
- more than half of Section 202 Elderly Housing funding (\$316 million) went to FBOs

#### ED:

• 2% of 771 approved Supplemental Services providers (organizations that provide tutoring under "No Child Left Behind") were FBOs in January 2003 – by December, 9% of 1046 providers were FBOs

#### **Summary:**

- A review of \$14.5 billion in Federal competitive non-formula programs in FY03 at five agencies showed that \$1.17 billion went to FBOs
- HHS and HUD had a combined increase of \$144 million in FY03

Note: Summary based on a review of 140 competitive grant programs at HUD (12), HHS (75), ED (3), DOJ (22), and DOL (28).

### SNAPSHOT OF FEDERAL COMPETITIVE FUNDING TO FBOs For Select Programs in FY03

	n-formula Competitive ing from Select Programs	Amount to FBOs	% to FBOs
HHS	\$10,874,318,385	\$567,875,824	5.2%
HUD	\$2,197,738,326	\$532,073,257	24.2%
ED	\$134,699,000	\$6,817,999	5.1%
DOJ	\$791,700,000	\$51,592,369	6.5%
DOL	\$512,362,317	\$11,342,124	2.2%
TOTAL	\$14,510,818,028	\$1,169,701,573	8.1%

Note: Based on a review of 140 competitive grant programs at HUD (12), HHS (75), ED (3), DOJ (22), and DOL (28).