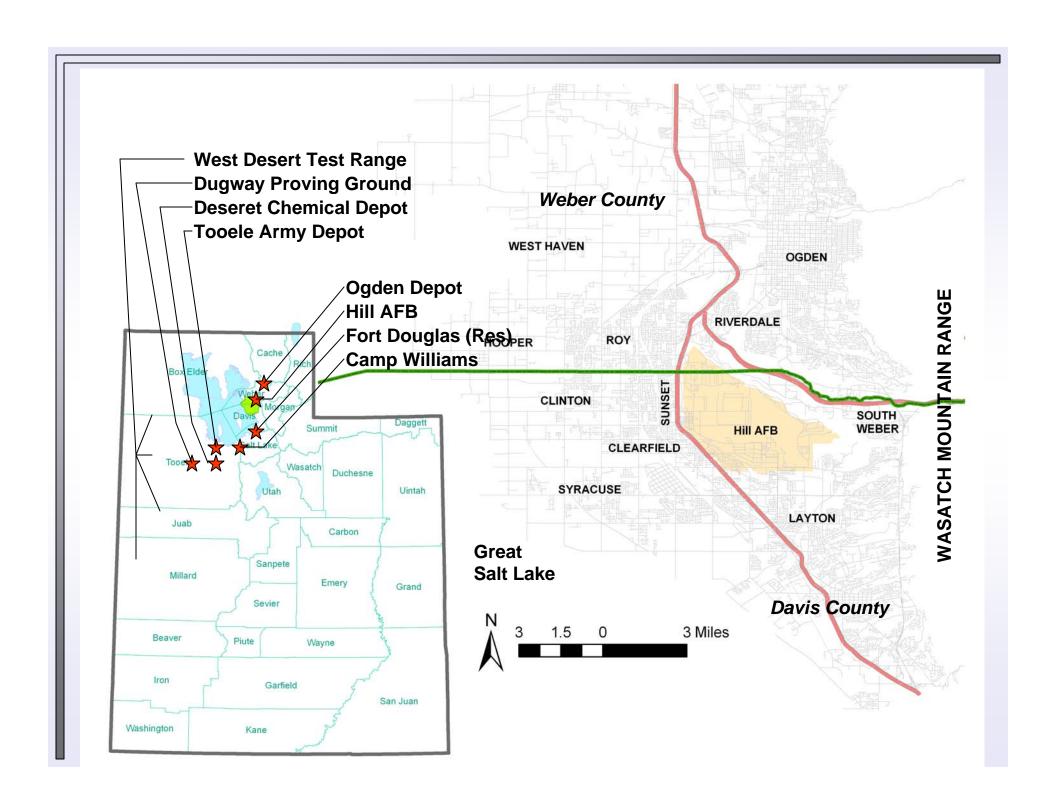
Hill Air Force Base as a case study for linking Cancer Data, Exposure Data and Residential Tenure Data

Environmental Epidemiology Program
Office of Epidemiology
Utah Department of Health

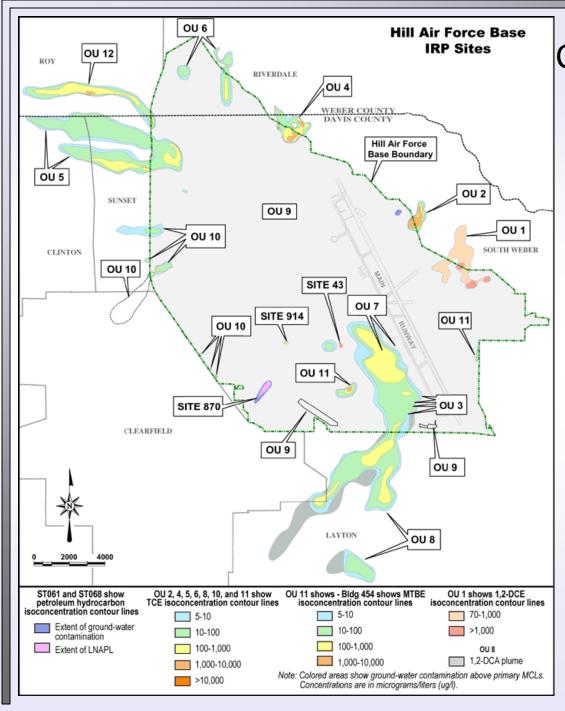




Hill Air Force Base

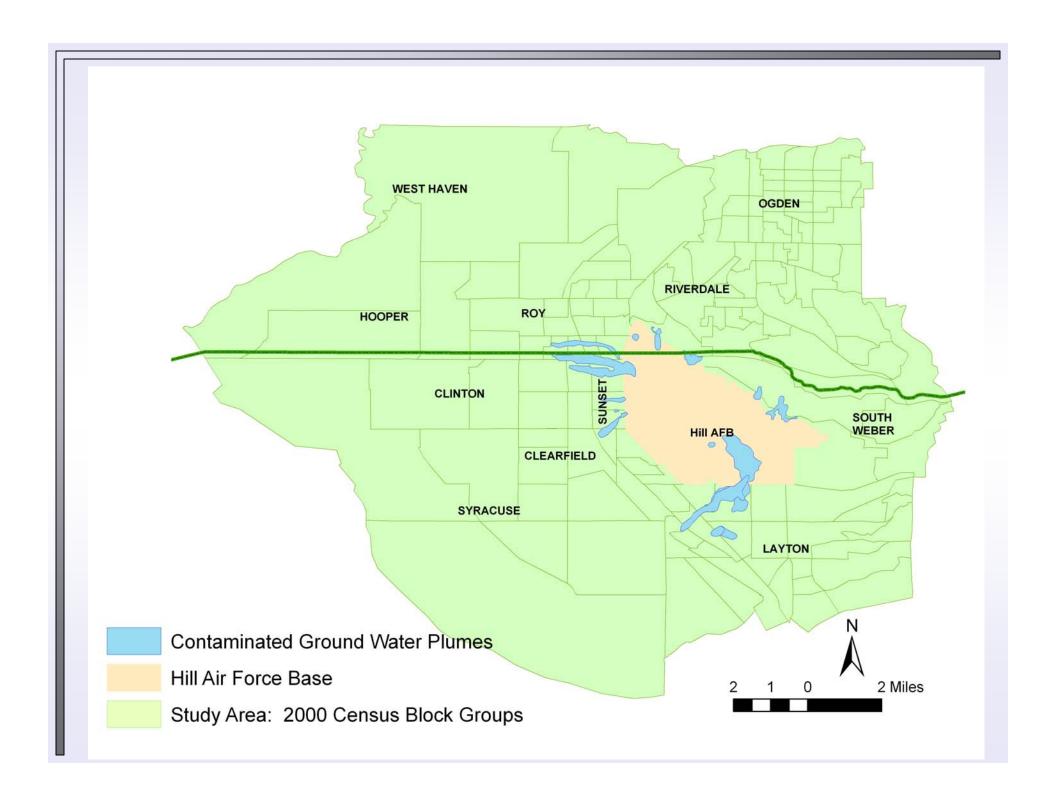
- Started as an Army Air Mail Port in 1934.
- Construction for Hill Field begins in January 1940 and Hill Field becomes operational in November 1940.
- Logistics support, maintenance and depot operations began in 1950.
- Started investigation of environmental contamination in 1976.
- EPA places Hill AFB on Superfund NPL in Jul 1987.





Contaminants of Concern:

- Trichloroethylene (TCE)
- Tetrachloroethylene (PERC)
- Carbon Tetrachloride
- Perchlorate



Pilot Project Model

DATA COLLECTION DATA PREPARATION DATA ANALYSIS INTERPRETATION Cancer Data (UCR) **ANALYSIS PRESENTATION** Stratification AND Space/Time **Data Processing Population REPORTING** Modeling (Geocoding, Linking) Characteristics (Census) **RIF** Plume Residential Data Data (Hill AFB) (RGE)

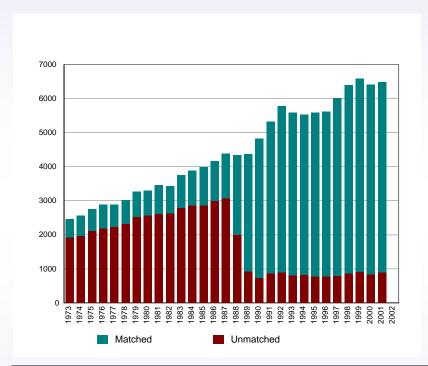
UTAH CANCER REGISTRY

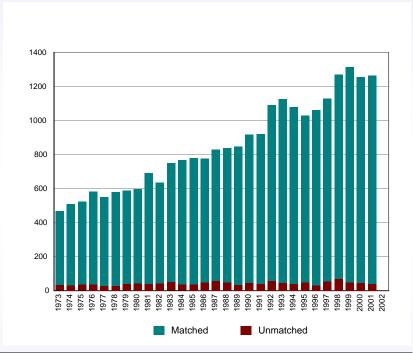


- Cancer Reporting Rule (R384-100)
- Population-based registry started in 1996
- Digital data available from 1973 onward
- An original member of the NIH SEER program
- Database = Rocky Mountain Cancer Database
 System

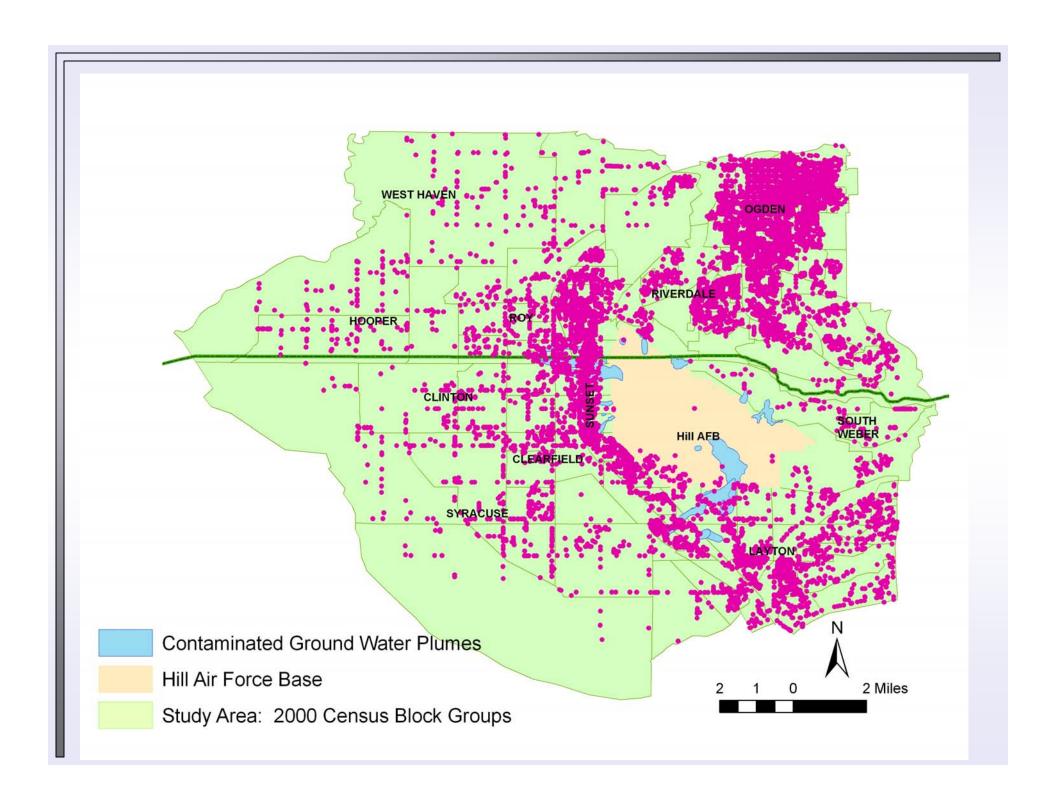
http://www.med.utah.edu/ucr/index.html

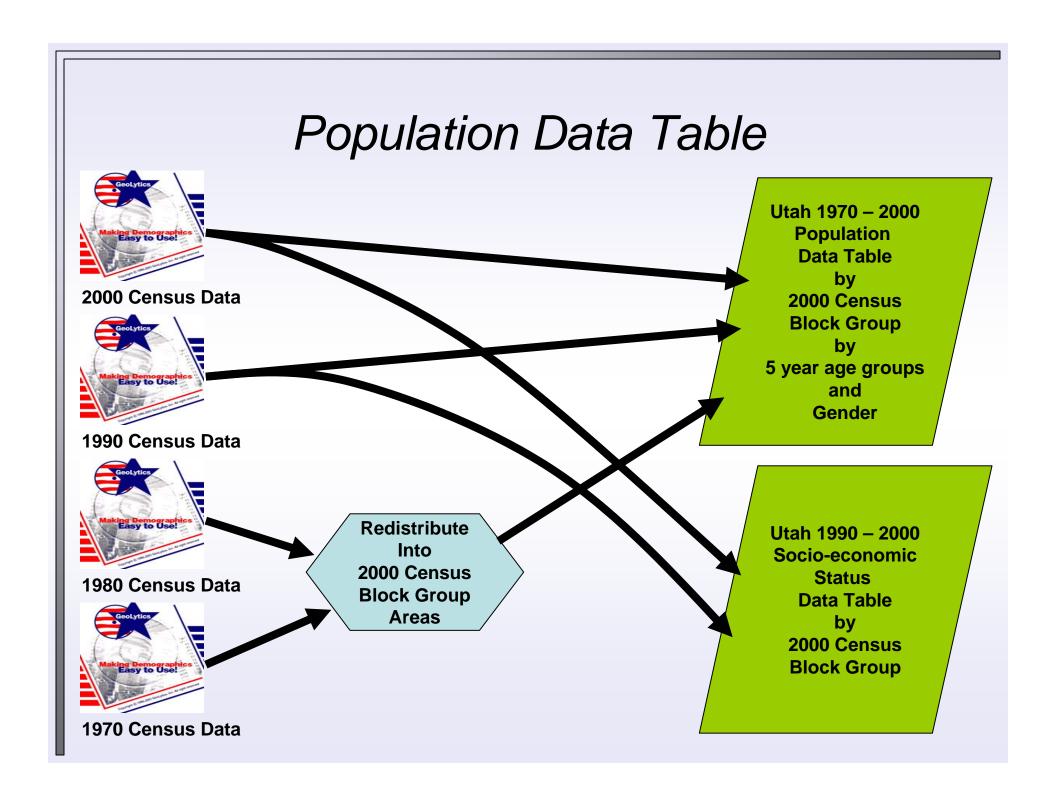
Geocoding the Utah Cancer Registry





	Statewide 1973-2001	Percent Success	Davis/Weber 1973-2001	Percent Success
Records	129,089		24,760	
Geocodeable	79,781		24,742	
Geocoded	78,545	60.8%	24,433	98.7%





Exposure Data

Hill AFB TCE Plume Data

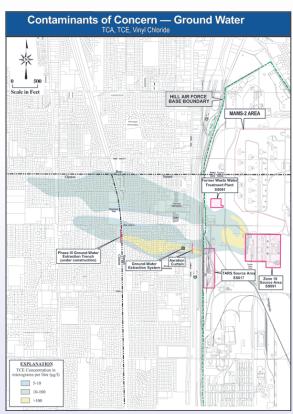
Source
 Hill AFB Environmental Management Team

Description
 TCE Plume boundary at ~5 ug/L

(single point in time)

http://www.em.hill.af.mil/





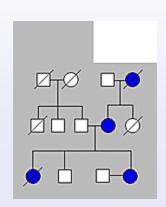
Other Covariate Data



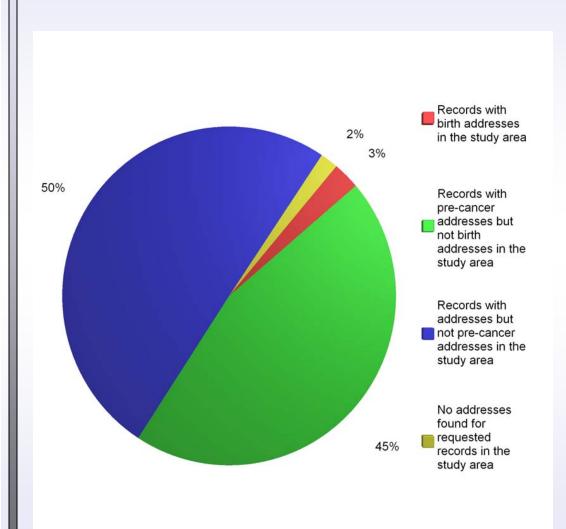
• The Utah Population Database – Links:

- Utah Vital Records (Birth, Death and Fetal Death)
- the Utah and Idaho Cancer Registries
- Utah Driver's Licenses records
- the Social Security Index
- LDS genealogical data
- HCFA data
- http://www.research.utah.edu/rge/





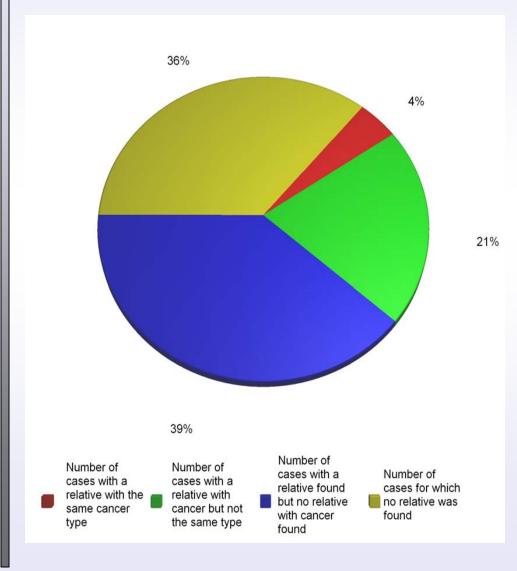
Resource for Genetic and Epidemiologic Research



Residential Tenure

- 11,130 records requested
- Addresses found for 10,937 records
- Pre-cancer addresses found for 5,349 records
- Birth addresses found for 290 records

Resource for Genetic and Epidemiologic Research



Residential Tenure

- 11,130 records requested
- 7,114 records found
- A relative with cancer was found for 2,820 of those records
- A relative with cancer in the same site was found for 485 records.

Statistical Analysis

Cancer Site
Incidence Time
Incidence Place
Age
Sex
Residential Tenure
Familial History
Exposure Status




An 'adjusted' observed count for each census block group



SMR and Scan Statistic Global / Local Spatial Autocorrelation Focal Tests Bayesian Methods

Rapid Inquiry Facility



http://www.euroheis.org