

Turn to the back cover to see how easy it is to apply for a \$1,000 grant to support your school's physical education program.

Your students are among two million kids across the country participating in the VERB™ Crossover promotional program. Our goal is to get kids dribbling, passing, and shooting, combining these skills with a variety of sports and activities, to score more than 10 million hours of activity. And it all starts with this Action Pack.

The Action Pack contains all you need to motivate your students to do their part: getting active and having fun.

There are ideas for VERB Crossover games, along with room for student invention. Consider this guide a starting point or an all-inclusive script. You can follow the plan exactly, or tailor the ideas and activities to suit your schedule or your students' needs.

There's more than one way to encourage your students to create a game and get active!

### Look for the following items enclosed:

**The Roster** — all the elements of the program, pages 2-3.

**Crossover Games** — activities and ideas to motivate students to get active, pages 4-5.

**Team Spirit** — maintain student excitement with reproducible PA Announcements and Newsletter Clips for parents and students, page 6.

**VERB Scoreboard** — students track their activity hours on this reproducible tally sheet, page 7.

**Rebound** — earn a chance to win a \$1,000 grant for your school with the Grant Application form, page 8.

#### What are ViRTS™?



ViRTS are virtual characters that run on kids' energy. Your kids can create one at VERBnow.com, and then keep it energized by recording all the games they play. ViRTS can't move unless kids do, so make sure you keep your kids moving. ViRTS don't like sitting around.

## Keep their eyes on the ball with these interactive elements:

VERB Posters — hang VERB Crossover posters in school hallways and the gym to generate excitement.

VERB Crossover Combiners — one for the teach

**VERB Crossover Combiners** — one for the teacher to decide on group games, and one for each student to generate VERB Crossover games randomly at school or at home. Turn the wheel and invent your own fun activity.

**VERB Bracket Poster** — display this laminated poster in the gym and track your class competitions. It's reusable, so you can keep up the competition even after the VERB Crossover promotional program ends.

**VERB Crossover Bracelets** — distribute to students prior to the beginning of the program to pump up the fun!

VERB Inflatable Basketballs — use in the classroom, for indoor games, or during an assembly.

VERB Cloth Wristbands — distribute at the

beginning or during the program as an additional prize for selected students...for example, to the most creative game inventor or the most spirited Crossover player.

**Team VERB Certificates** — hand out at the end of the program to each of your "Crossover Pros." They're now a member of our team!

### GET IN THE GAME

Generate excitement for your VERB Crossover program before you kick it off:

- Hang VERB **Posters** in high traffic areas around your school.
- Send a **Parent Letter** home with each of your participating students.
- Get students excited by posing questions in class or on the school or gym bulletin board about the VERB Crossover program. Always sign off with "VERB Crossover. Part Basketball. Part Anything. It's Your Shot."

#### Sample Questions:

How would you combine basketball and baseball? Or basketball and jump rope? What's your favorite sport or activity and how would you "cross" it over with basketball?

• Publish a note about the VERB Crossover program in your school newsletter or parent flyer. Use the reproducible **Student** and **Parent Newsletter Clips** on page 6 of this Action Pack.



Kick off the program and create excitement with a **student assembly**. Introduce  $VERB^{\text{TM}}$  Crossover games during the event and ask students to demonstrate. You may want to use the enclosed **VERB Inflatable Basketballs** for this event. And hand out the **VERB Bracelets** to participating students and ask them to wear them over the next several weeks to demonstrate their commitment to getting active.

- Get students into the game by reading the prepared PA
   Announcements from page 6 over your school's intercom system. Or, have students create their own announcements.
- Be sure to distribute VERB Bracelets to each participating student, if they weren't handed out at a kickoff assembly.
- Distribute VERB Crossover Combiners. Students can use their personal VERB Crossover Combiners to decide which game they'll play or invent new VERB Crossover combinations of their own during the program.
- Hang the VERB Bracket Poster in the gym or near your classroom. This dry-erase bracket will allow teachers to hold VERB Crossover game competitions and playoffs. Talk about the games and have students predict which one will beat all the rest. Students will play their favorites over the course of the program and vote for their winning/favorite game. Ask a student to record the results on the bracket each day or week.
- Copy and hand out a VERB Scoreboard to each student so he or she can record individual points or hours of activity on their personal scoreboard.
- Teachers you too can use the Scoreboard to keep an
  estimate of the hours of activity driven by the VERB
  Crossover program. This will help your school compete
  for a \$1,000 grant and your School District will be
  considered for a \$5,000 grant! (See Grant Application
  form on the back page of this Action Pack.)
- Invite students to visit VERBnow.com to invent their own ViRT.™ These fun virtual characters can be customized by your students and used to record the two games they combined each day.

While you motivate your students to get active, empower them to decide just how they'll do it. It's easy for them to have fun being active with the VERB Crossover program and tools in this kit.

VERB Crossover Combiners: Just turn and go! Need a new activity idea? Turn the wheel and find a cool way to mix basketball and a favorite activity or sport. Or, choose Go Wild and create your own VERB Crossover activity.



- Teachers You can use your VERB Crossover Combiner to choose a game your whole class can play at recess, in gym class, or during a classroom study break. Make it a group decision, or invite a student to take a turn of the wheel.
- Have students use their own VERB Crossover Combiners to choose an activity for the class to do. Land on Go Wild and let student invention run wild!
- After the class has played several activities, have students vote on their favorite. That VERB Crossover game goes in the first bracket, top line. Continue until all your outside bracket spaces are filled in (8 total).
- Continue playing the VERB Crossover games in the bracket, voting on favorites and recording the results.
   The favorite game or activity moves on to the next round until you have a VERB Crossover "Champion Game".
- At the end of every class, have students find a partner and work together to select the VERB Crossover game they want to play during recess or after school. Don't forget to ask them to fill out their Scoreboard with their "points" or hours of activity.
- Or, hold an after-school VERB Crossover event, allowing students who attend to create their own activities by using their VERB Crossover Combiners. Invite parents and teachers to participate, too.

### KEEP GOING!

Set up friendly class vs. class or grade vs. grade VERB Crossover competitions. Keep track of results on your **VERB Bracket Poster** and announce them over the PA.

- Collect student VERB Scoreboards at the end of the program. Who had the most activity points for the program? Recognize them individually or as classes.
- Hand out the VERB Cloth Wristbands throughout the program to the "most creative" student or wait until the end of the program to award the "most spirited" student or the persons with the most cumulative points or hours of activity outside class. Or, you choose the recipients anyway you want.
- **Team VERB Certificates** recognize your students' success. One for every participating student is enclosed in your kit. Distribute them to all your Crossover Pros at the end of the program.
- Take a few minutes to answer eight short questions about your school's experience with the VERB Crossover program and you could be one of 20 grant winners! And, your grant entry can also help your School District win a \$5,000 grant. See the **Grant Application** on the back page of this Action Pack.

Juestions?

Call the Kaleidoscope Education Support Group program hotline at **1-800-331-9218** Monday through Friday, between 8 a.m. and 5 p.m. EST.

Complete the Grant Application on the back cover of this Action Pack and submit it. You could win a \$1,000 grant for your school and help your School District win a \$5,000 grant!



### Kick off the program with individual class or grades 4-8 pep rally or assembly.

- Introduce the VERB Crossover promotional program.
- Share your school's goals for the program, such as hours of incremental activity, creating new games and activities, having fun!
- Tell your students when and how they can get involved.
- Hand out a VERB Crossover Bracelet, VERB Crossover Combiner and VERB Scoreboard sheet to each participating student.
- Let the students and faculty know you'll need an estimate of hours of physical activity everyone does, to be considered for the \$1,000 school grant and \$5,000 School District grant.

#### Basketball + Baseball = Baseketball

Place four "bases" around the basketball court. The batter is the same as a passer in Baseketball. Pass or throw the basketball as far as you can, all the way to the outfield, run the bases before the opposing team member catches the ball and makes a basket. First team to score gets the point.

### Basketball + Kickball = Baskickball

Pick up a kickball and head to the court. Play regulation basketball with kickball skills, which means you use a kickball and can't use your hands. Kick the ball to your teammates instead of passing. See if anyone can kick the ball high enough to make a basket. Use a lower basket for higher scores.

### Basketball + Badminton = Birdbasket Ball

Don't be a birdbrain, basketball's a whole new game when using a racket and birdie! Volley with your teammates, avoiding interference from opponents' rackets. Keep it under control and you'll shoot the birdie through the hoop for the regulation 2 points.

#### Basketball + Hoop = Hoop It Up

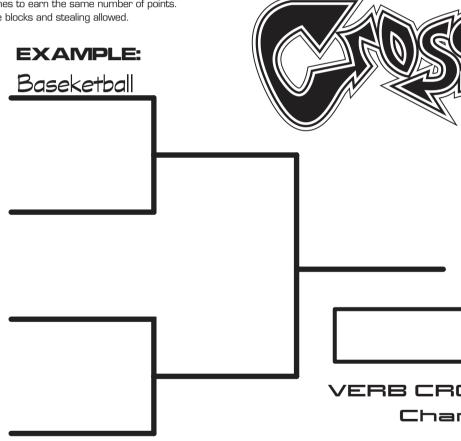
Your ball is a basketball, your basket is a hoop that moves. Have two players hold the hoop flat, like the rim of a basket. You can't control these human hoops. They run around the court as much as you do! If you can get close enough, shoot through the hoop to score.

### Basketball + Football = End Zone Hoops

Defend your basket as though it's the end zone. Play football on the basketball court, which means running and passing with a football instead of dribbling. Once the offense gets near enough to a basket to shoot, any attempt is allowed. Defensive players jump up to block. If the opponent scores, head back the other way.

#### Basketball + Flying Disk = Basket Disk

Grab a disk and head to the court. Designate certain spots two-, three-, and four-point zones. Let the disk soar and hit the basket from any of these zones to earn the same number of points. Defensive blocks and stealing allowed.



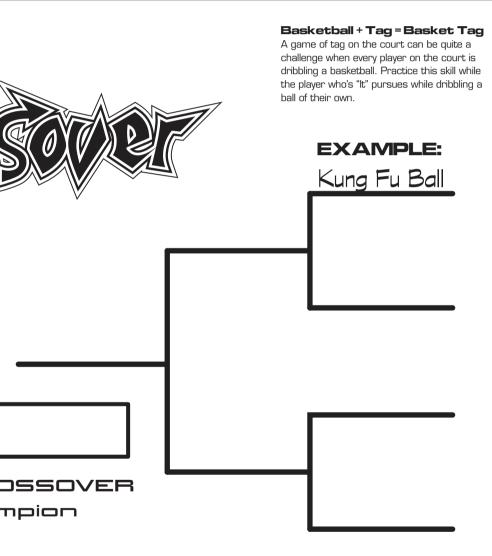
#### Basketball + Running = Basket Dash

What would basketball be without all that dribbling? Basket Dash! Run as fast as you can, but don't be a ball hog. Keep your teammates on the go with you — each side must pass at least six times before shooting. Keep your arms and legs on the move.

### Basketball + Golf = Putt-Putt Hoops

Set up a putt-putt course around the basketball court. Make sure your last hole is in the free-throw zone. Once you get there, your club is no longer required. Take a shot for the basket with your lightweight putt-putt golf ball. Hole-inone, anyone?

Let students use these game ideas, their VERB Crossover Combiners, and their own imaginations to mix it up! Land on Go Wild and students can create something new to play. Encourage your class to follow the game rules as described, or make up rules of their own. Either way, remind students to always follow the rules of safety on the court. Don't forget to record students' favorite games on the VERB Bracket Poster, and keep up the enthusiasm by promoting the competition between Crossover games.



### Basketball + Hopping = Hop Hoops

The pace of a regular basketball game slows down, but the challenge goes up when every player must hop instead of run. Hop on two feet, right foot, or left foot while dribbling the basketball. Your team just made a shot? Now everyone hop back down the court!

### Basketball + Volleyball = Volley Hoop

Using a volleyball instead of a basketball, "bump and set" your way down the court. Tip off with a set from center court. No throwing or passing allowed in this version of basketball. A very high set or bump will make it through the hoop, so aim carefully and make sure you're in the zone.

### Basketball + Jump Rope = Jumping Hoops

This game can be played on the court, or on a safe street with a basket of your own invention, like a trash can or bucket. Play a standard game of "HORSE" with one addition: every letter you make you must jump rope 20 times before shooting the next letter. Miss a letter? Now you must jump rope 30 times while the other player shoots.

### Basketball + Hopscotch = Hoopscotch

The court looks a little different when you tape hopscotch squares down on the paint. Pick a square, dribble down to it, and take a shot from where you stop. If you make it, you score that number of points. Then hop your way through the remaining squares to complete the play.

### Basketball + Martial Arts = Kung Fu Ball

The aim of this game is to get silly! A basketball game with martial arts skills looks like this: every player who does *not* have the ball must bust a move. A kung fu kick, a punch, a karate chop — keep the defense on the defensive with your moves. Watch out, though. These moves are for fun. not contact.

### Basketball + Hockey = Hockeyball

Hockey sticks and a lightweight ball add a new dimension to the game of basketball. Using a small rubber ball, dribble and pass with your hockey stick down the court. Once you're in shooting range, bench the stick and shoot the ball the old-fashioned way.

### Basketball + Soccer = Dribbleball

There's dribbling in this game, but it's done with your feet. Using a soccer ball, dribble and pass the ball to your teammates as you move up the court. When it's time to go for a basket, stop, grab, and shoot! Hands are only allowed for scoring. Once the ball drops through the hoop, get those feet back in action.

# FIRITE MAST 2 TSIRED TVEIMEDIVIVA VSOD RETTELEWEIN

Capture students' attention and build enthusiasm for the VERB™ Crossover program in your school with these announcements students can read over the PA, or encourage students to create their own.

### 

#### THE TIP-OFF

Use this announcement at the start of the program.

- **Student A:** Did you see my moves on the court?
- Student B: Please. You think you're so smooth!
  - A: Well, I am!
  - **B:** Do you think you could play basketball just as well if you were hopping?
  - A: What?
  - **B:** I didn't think so. It's called VERB Crossover. Part basketball, part anything. When you add another sport or activity to basketball you get a whole new game.
  - **A:** Basketball and volleyball? Basketball and soccer?
  - **B:** Just to name a few. Your teacher has all the information. And not only do we get to play games we could win \$1,000 for our school's P.E. program!
  - A: That's cool.
  - **B:** I thought you'd like that. So remember, VERB
  - Both: Part Basketball. Part Anything. It's Your Shot.

### **HALFTIME**

Have students read this announcement midway through the program.

- **Student A:** Let's see your VERB Scoreboard. How many points do you have so far?
- Student B: Check it out. (rustle paper)
  - A: Hmmm...not bad!
  - **B:** Thanks. And our class has been recording our favorite games on the VERB Bracket poster.
  - **A:** Hey, so are we! It's a classroom competition, and I can't wait to see which VERB Crossover game ends up the favorite.
  - **B:** I know what my favorite is, and I'll be earning more points playing it today after school.
  - **A:** Don't forget to record your time on the Scoreboard and go to VERBnow.com to record the two games you combined with your own personal ViRT.
  - **B:** Yes, all you have to do is follow the directions online to create a ViRT character.
  - **A:** And use the Game Generator to help you decide what to play, because it's VERB Crossover.

Both: Part Basketball. Part Anything. It's Your Shot.

### 

Use this newsletter item in your next school handout to keep parents posted on the VERB Crossover program.



When basketball is crossed with other sports or activities, the result is VERB™ Crossover. Our school is participating in this physical activity program from the U.S. Department of Health and Human Services' Centers for Disease Control and Prevention (CDC). The aim is to help kids have fun getting and staying active. We're joining 2 million students across the country who are shooting for a goal of 10 million hours of total activity.

Please support your child's participation in VERB Crossover by encouraging him or her to try a new **VERB Crossover game**, asking to see their **VERB Scoreboard** results (where each point represents an hour of activity) or going online with your child to invent a **VIRT** (virtual characters that live on kid energy), at VERBnow.com.

You'll also find more information about the VERB campaign, as well as tips and ideas to help your family get and stay active — together — at 60PLAY.com. 60:PLAY means getting your kids active for at least 60 minutes every day, anytime, anywhere. Whether it's 60 minutes altogether, two 30-minute activity sessions or even three 20-minute intervals, the goal is 60:PLAY each day.

Together, the parent and school team can help our students build the kind of fun, healthy physical activity habits that will last a lifetime.

© 2005 CDC. All rights reserved.

# PARTEASISTEALL PARTANYTHING. TO YOUR SHOT.

STUDENT NEWSLETTER CLIP



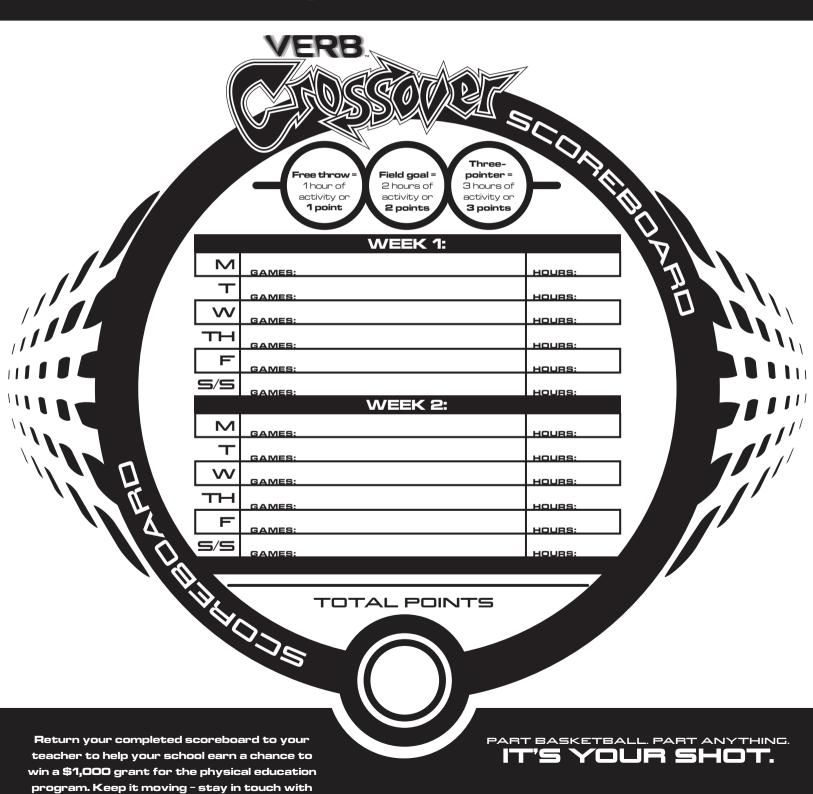
You are, when you choose your own VERB" ViRT!

VIRTS are the virtual characters who move when you move. Design your own character, choosing a name, image, and activity, or let VERBnow.com choose for you. Either way, VIRTS are a fun way to log your hours of play online.

Visit VERBnow.com
© 2005 CDC. All rights reserved.



Get in the game. Record the game you played and your hours of activity on the VERB Crossover Scoreboard every day. Shoot for one hour per day, or go for a field goal, or even a three-pointer.



your ViRT<sup>™</sup> at VERBnow.com

### You've done the work. Now apply for the reward!

Kaleidoscope Education Support Group would like to assist your school's P.E. program with a \$1,000 grant opportunity. Just answer the eight short questions below, mail the form in the enclosed postage-paid envelope, and your school will be considered for one of 20 grants. Plus, by sending in your school's application, you could also help your School District win a \$5,000 grant.

Entry classifina June I, 2005	
1) School (Contact Name, School Name & Mailing Address):	
2) District:	
3) Total Enrollment (4th – 8th grade students):	
4) Number of students participating in the VERB™ Crossover program at your school:	
5) Number of physical activity hours your physical education program provides a student in one week:	
6) Total number of activity hours inspired by the VERB Crossover program:	
7) The name and brief description of your students' favorite VERB Crossover activity:	
8) How do you intend to use the grant money for your physical education program if your school wins?	

Optional: Judges will consider additional written feedback, photos, student and/or parent letters and other details about your VERB Crossover program experience if you choose to submit them, but these materials are not required for entry.

#### Mail to:

Kaleidoscope Education Support Group "Crossover Physical Education Grant" 710 Johnnie Dodds Blvd., Ste. 300 Mt. Pleasant, SC 29464-9956



UNITAL NULS

Program: Yearty individual school grants and one school district grant will be awarded to winners chosen from among eligible schools and school districts that enter the Crossover Physical Education Grant Program. Sponsor: The Crossover Physical Education Grant Program is sponsored by Kaleidoscope Marketing Group, LLC, dr/bt the Kaleidoscope Education Support Group, 7.10 Johnnie Doddes Blwd., Suite 300, Mt. Pleasant, SC 29464-9956. Eligibility: Only schools and school districts whose enrollment includes 4th-9th grade students who participate in the VERBY Crossover Program are eligible to enter. VERB Crossover in a free physical activity program that helps kids explore basketbal-related activities. Schools and school districts may contact the Sponsor ever www.cdc.gov/verb for more information about, participating in the VERB Crossover Program. Because the Grant Program is being offered in conjunction with the VERB Crossover Programs materials in order to apply for the Grant Additional applications and materials are available by contacting the Sponsor. Only one entry will be accepted from each eligible school. More than one school district and one entry is sponsor. Only one entry will be accepted from each eligible school district and explosive right to determine which entry will be considered. A school district will automatically be considered in determining the one school district grant winner if one or more schools within the district submits an entry. The school district does and materials are available by contacting the Sponsor. Unly one entry will be accepted from each eligible school. More than one school district can be actually expenses the sole and exclusive right to determine which entry. While be considered. A school district can entry. The school district sost on the earth of the district grant toping of district sparting and the spenses and the spenses application. School districts participating in the VERB Crossover program will be faxed or mailed a Crossover Physical Education Grant Program notification and be able to opt out of consideration, if they so desire. If a school district does not notify the Sponsor of its decision to opt out of of the school district associated with employees of U.S. acknool district associated with employees of U.S. acknool district dates on the school district associated with employees of U.S. acknool district with the propose of U.S. acknool district with the propose of U.S. acknool district with the U.S. Department of Health and the U.S. acknool district with the U.S. Department of Health and Human Services Centers For Disease Control and Prevention (CDC). Frankel School acknool acknool