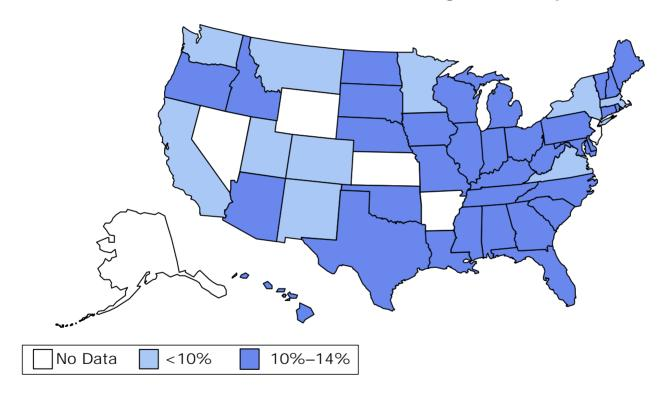
Obesity* Trends Among U.S. Adults

BRFSS, 1990

(*BMI ≥30, or ~ 30 lbs overweight for 5'4" person)



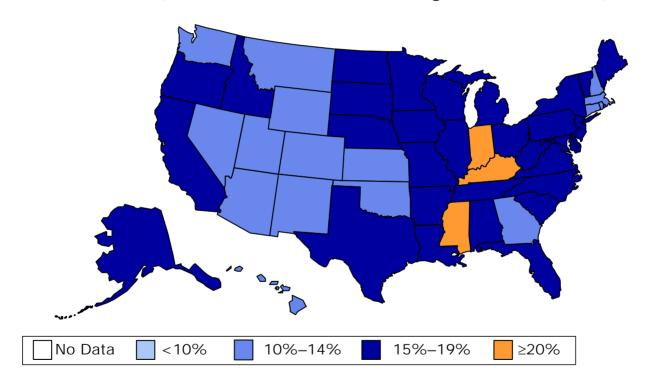
Source: Behavioral Risk Factor Surveillance System, CDC



Obesity* Trends Among U.S. Adults

BRFSS, 1997

(*BMI ≥30, or ~ 30 lbs overweight for 5'4" woman)

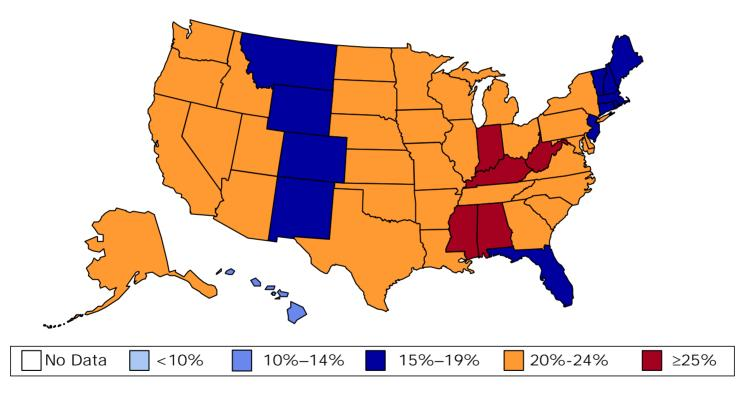


Source: Behavioral Risk Factor Surveillance System, CDC.



Obesity* Trends Among U.S. Adults BRFSS, 2003

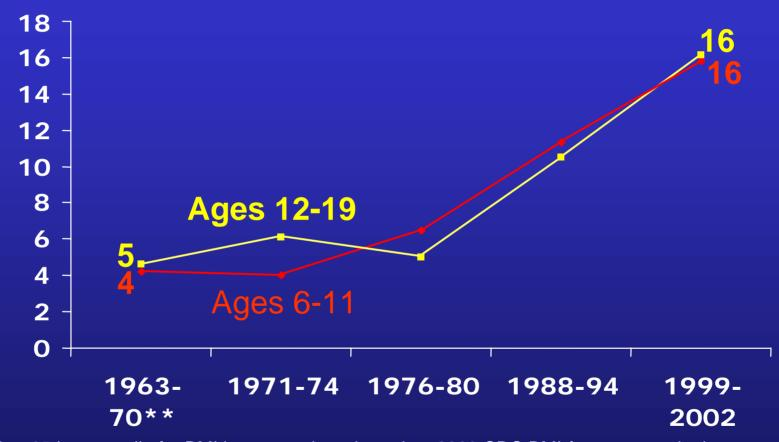
(*BMI ≥30, or ~ 30 lbs overweight for 5'4" woman)



Source: Behavioral Risk Factor Surveillance System, CDC



Overweight Trends Among U.S. Children and Adolescents*



- * ≥95th percentile for BMI by age and sex based on 2000 CDC BMI-for-age growth charts
- ** Data from 1963-65 for children ages 6-11 and from 1966-70 for adolescents ages 12-17 Source: National Center for Health Statistics



