NATIONAL CENTER FOR EDUCATION STATISTICS

Technical Report

July 2002

Beginning Postsecondary Students Longitudinal Study: 1996-2001 (BPS:1996/2001)

Methodology Report

NATIONAL CENTER FOR EDUCATION STATISTICS


Technical Report


July 2002

Beginning Postsecondary Students Longitudinal Study: 1996-2001 (BPS:1996/2001) Methodology Report

Jennifer S. Wine Ruth E. Heuer Sara C. Wheeless Talbric L. Francis Jeff W. Franklin Kristin M. Dudley

Paula R. Knepper Project Officer National Center for Education Statistics





Dr. Clifford Adelman U.S. Department of Education Office of Educational Research and Improvement Capitol Place (Rm. 617A) 555 New Jersey Avenue, NW Washington, DC Telephone: (202)219-2251

Fax: (202)219-2030

E-mail: clifford.adelman@ed.gov

Dr. Nabeel Alsalam Congressional Budget Office Rm. 423A Ford House Office Building Washington, DC

Telephone: (202)225-2639

Fax: (202)225-3149 E-mail: nabeel@cbo.gov

Mr. David Bergeron

Chief, Budget and Policy Development U.S. Department of Education, OPE 1990 K St, NW

Washington, DC 8540

Telephone: (202)502-7815 Fax: (202)502-7873

E-mail: david.bergeron@ed.gov

Dr. C. Dennis Carroll

Associate Commissioner, Postsecondary Studies Division

U.S. Department of Education, NCES 1990 K Street, NW

Room 8112 Washington, DC

> Telephone: (202)502-7323 Fax: (202)502-7460

> > E-mail: dennis.carroll@ed.gov

Dr. Carol Fuller

Assistant Vice President for Research and Policy Analysis

National Association of Independent Colleges and

Universities

1025 Connecticut Avenue, NW

Suite 700

Washington, DC

Telephone: (202)785-8866 Fax: (202)835-0003 E-mail: carol@naicu.edu

Dr. Sandra Garcia

U.S. Department of Education

Office of Educational Research and Improvement

Capitol Place, Room 602D 555 New Jersey Avenue, NW

Washington, DC 5652

Telephone: (202)219-1597

E-mail: sandra.garcia@ed.gov

Mr. Daniel Goldenberg

U.S. Department of Education, Office of the

Undersecretary

600 Independence Avenue, SW

Room 416

Washington, DC

Telephone: (202)401-3630 Fax: (202)401-3036

E-mail: daniel.goldenberg@ed.gov

Dr. Mary Golladay

Program Director

Division of Science Resources Studies

National Science Foundation 4201 Wilson Blvd., Room 965

Arlington, VA

Telephone: (703)292-7791 Fax: (703)306-0510 E-mail: mgollada@nsf.gov

Dr. Elinor Miller Greenberg

Regional Coordinator-Mountain and Plains

Partnership (MAPP) University of Colorado

Health Sciences Center, AHEC System

Mailstop F433, P.O. Box 6508

Aurora, CO 0508

Telephone: (303)315-5885 Fax: (303)724-0891

E-mail: elllie.greenberg@uchsc.edu

Dr. Lisa Hudson

Statistician

Data Development Program-ECICSD U.S. Department of Education, NCES

1990 K Street, NW

Room 9024

Washington, DC

Telephone: (202)502-7358

Fax:

E-mail: <u>lisa.hudson@ed.gov</u>

Appendix A. Technical Review Panel Membership

Telephone: (202)502-7387 Fax: (202)502-7460

E-mail: Andrew.Malizio@ed.gov

Dr. Jacqueline King Ms. Edith McArthur Director, Federal Policy Analysis U.S. Department of Education, NCES American Council on Education National Center for Education Statistics One Dupont Circle, NW 1990 K Street, NW Suite 800 Washington, DC Telephone: (202)502-7393 Washington, DC Telephone: (202)939-9354 Fax: Fax: (202)833-4762 E-mail: edith.mcarthur@ed.gov E-mail: <u>jacqueline king@ace.nche.edu</u> Dr. Marilyn McMillen Chief Statistician and Program Director Dr. Paula R. Knepper Senior Technical Advisor, PSD and BPS:1996/2001 National Center for Education Statistics 1990 K Street, NW Project Officer U.S. Department of Education, NCES Room 9051 1990 K Street NW Washington, DC Room 8096 Telephone: (202)502-7303 Washington, DC 5652 Telephone: (202)502-7367 E-mail: marilyn.mcmillen@ed.gov Fax: (202)502-7372 E-mail: <u>paula.knepper@ed.gov</u> Dr. Jim Palmer **Educational Administration and Foundations** Dr. Roslyn Korb Illinois State University Program Director 323 DeGarmo hall Postsecondary Coop System Analysis & Normal, IL 5900 Dissemination - PSD Telephone: (309)438-2041 U.S. Department of Education, NCES Fax: (309)438-8683 1990 K Street, NW E-mail: jcpalmer@rs6000.cmp.ilstu.edu Room 8132 Washington, DC Mr. Kent Phillippe Telephone: (202)502-7378 Research Associate Fax: (202)502-7460 American Association of Community Colleges E-mail: roslyn.korb@ed.gov One Dupont Circle, NW Suite 410 Dr. John B. Lee Washington, DC President Telephone: (202)728-0200 JBL Associates Fax: (202)833-2467 6900 Wisconsin Avenue E-mail: kphillippe@aacc.nche.edu Suite 606 Bethesda, MD Telephone: (301)654-5154 Dr. Jacob Stampen Fax: (301)654-6242 Professor E-mail: jbl@lblassoc.com Department of Educational Administration, University of Wisconsin-Madison 1186A Educational Sciences Building Dr. Andrew G. Malizio Program Director, PLSSS 1025 W. Johnson Street U.S. Department of Education, NCES Madison, WI 1796 1990 K Street, NW Telephone: (608)263-4485 Room 8005 Fax: (608)265-3135 Washington, DC E-mail: stampen@macc.wisc.edu

Dr. Watson Scott Swail Senior Policy Analyst SRI International c/o 3019 Jenny Lane Woodbridge, VA

Telephone: (703)247-8576

Fax:

E-mail: swail@wdc.sri.com

Dr. Dawn Terkla Executive Director Institutional Research and Planning Tufts University 28 Sawyer Avenue Medford, MA

Telephone: (617)627-3274 Fax: (617)627-3993

E-mail: dawn.terkla@tufts.edu

Dr. Vincent Tinto Syracuse University School of Education 353 Huntington Hall Syracuse, NY 2340

> Telephone: (315)443-3343 Fax: (315)443-9218 E-mail: <u>vtinto@syr.edu</u>

Mr. Daniel Werfel Office of Management and Budget New Executive Office Building (Rm. 10235) 725 17th Street, NW Washington, DC

Telephone: (202)395-7316 Fax: (202)395-6974

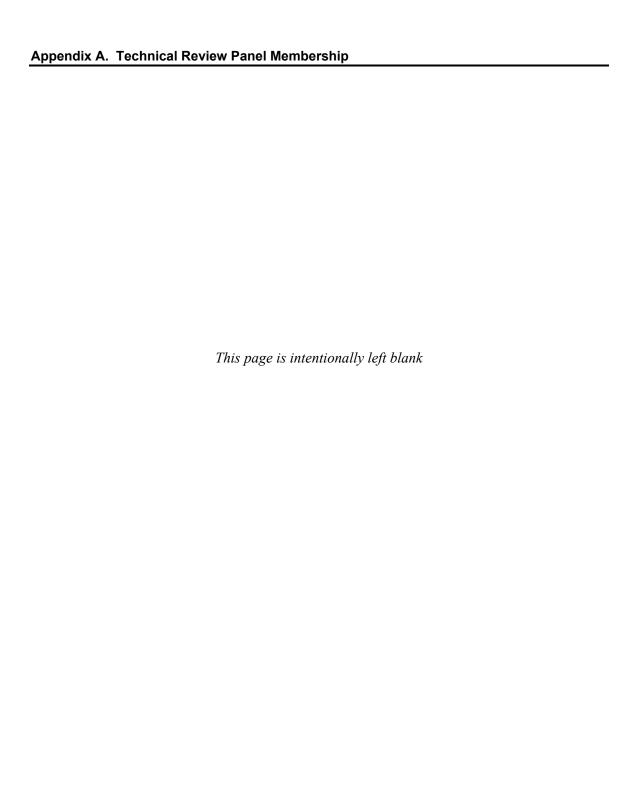
E-mail: dwerfel@omb.eop.gov

Mr. John Wirt Statistician Annual Reports Program-ECICSD U.S. Department of Education, NCES 1990 K Street, NW Room 9028 Washington, DC

Telephone: (202)502-7478

Fax:

E-mail: john.wirt@ed.gov



APPENDIX B

Data Elements

This page is intentionally left blank.

A. Eligibility Determination/Background Information

The following data elements were obtained from the base year and first follow-up and functioned as preloads, when necessary, for the BPS:1996/2001 interview surveys.

- Age/DOB
- Gender
- Race/ethnicity
- Language spoken at home
- Parental education
- Parents' marital status
- Parental job characteristics
- Type of high school diploma
- Date of high school diploma
- SAT/ACT scores
- Level and control of NPSAS institution

B. Undergraduate Enrollment

- Current undergraduate enrollment status:
 - a. Still enrolled as undergraduate
 - Enrolled at last known institution
 - Type of degree program (certificate, AA, bachelor's)
 - Program of study primary and secondary major
 - Current or last class level
 - Date expect to complete program
 - b. Left before completion
 - Reasons for leaving (up to 3 reasons)
 - Plan to return to school before Sept. 2002
 - c. Program completed
 - Type of degree received
 - Date awarded
- 2. Undergraduate enrollment history (since last interview):
 - a. If last attended or still enrolled at last known school has enrollment been continuous (no breaks over 4 months)
 - Dates of attendance
 - Primarily enrolled full-time or part-time
 - Taken courses at any other school
 - Summer enrollment
 - b. When enrolled/attended other school
 - Name of institution (on-line coding of level and control)
 - Dates of attendance
 - Primarily enrolled full-time or part-time
 - Type of degree program
 - Transfer credits attempted/accepted
 - Reasons for enrolling in new school (change program/transfer to 4-year/location/cost/ additional course/summer enrollment/co-enrollment)
 - c. If enrolled at two institutions at the same time, reasons for co-enrollment
 - When enrollment was not continuous, reasons for break (academic/financial/family/personal/change location)

C. While in Undergraduate Program

- 1. Academic performance
 - a. Courses:
 - Ever withdraw from courses for academic reasons
 - Ever get incomplete grades
 - Ever repeat a course to raise grades
 - b. If completed BA, did student graduate with honors
 - c. Cumulative GPA at the end of last term
- 2. Problems encountered that made it difficult to stay in school (financial/academic/family/personal)
- 3. Type of residence while enrolled (on-campus/off-campus/with parents)
- 4. Financial aid for each academic year enrolled since last interview
 - Received grants or scholarships
 - Received student loans
 - Had a work-study job
 - Received tuition assistance from an employer
 - Received sport/athletic scholarship
- 5. Total amount borrowed (undergraduate education)
 - a Amount in student loans
 - b. Amount of loans from parents/relatives
 - c. Amount currently owed
 - Student loans
 - Loans from parents/relatives
 - d. If in repayment
 - Amount of monthly payment
 - Are parents helping to repay?
- 6. Parental support during last year enrolled (respondents under age 30)
 - a. Did parents pay/help pay for (yes/no)
 - Tuition
 - Food and housing
 - Books and equipment
 - Other expenses
- 7. Lifetime Learning federal tax credits
 - a. Was this tax credit claimed in prior year
 - b. Plan to/did claim it for current year
 - c. If yes, did the availability help make decision to continue education
- 8. Work while last enrolled [last job/recent job]
 - a. Number of jobs for pay in last year while enrolled
 - b. Primary role student or employee?
 - c. Number of hours per week worked
 - On/off campus
 - Hourly wage
 - Relationship of this job to major
 - Still at this job or date ended
 - d. Was any job work-study, internship, apprenticeship, co-op, assistantship
 - e. Were earnings necessary to attend school (yes/no)

D. Supplementary Finance Data from Outside Sources

- Financial aid application data (from CPS-Central Processing System)
- Annual and cumulative federal student loan amounts (from NSLDS- National Student Loan Data System)
- Annual Pell Grant amounts (from NSLDS)
- Annual tuition and student budgets (from IPEDS)

E. Post Bachelor/Graduate Education (BA Recipients Only)

- 1. Enrolled in or completed any post-BA programs or courses?
 - a. Formal program leading to a graduate or professional degree or a post-baccalaureate certificate
 - b. Taking courses for credit at a college or university, but not in a degree program
 - c. Taking noncredit or continuing education courses either at an educational institution or in some other type of program
- 2. If enrolled in a formal graduate degree program
 - a. Enrollment information
 - Name of graduate/first-professional school (on-line coding of type)
 - Type of degree program
 - Field of study
 - Date first enrolled
 - Attending full-time or part-time
 - Reasons for enrolling in graduate program (up to 3 responses)
 - Completed program (yes/no)
 - Number of hours worked per week
 - Relationship to field of study
 - Held assistantship, apprenticeship, work study, co-op placement
 - Primarily student or employee?
- 3. If enrolled in courses, but not a degree program
 - Type of courses (graduate/undergraduate/job training/other)
 - Provider (community college/4-year college/non-college program)
 - Reasons for taking courses (up to 3 responses)
 - Receiving employer tuition reimbursement
- 4. Lifetime Learning federal tax credits
 - Was this tax credit claimed in prior year
 - Plan to/did claim it for current year
 - If yes, did the availability help make decision to continue education

F. Licenses And Certification (Other Than By Educational Institutions)

- a. Hold occupational licenses/certificates required by federal, state, or local government (up to 3 responses)
 - Intensity of preparation required (number of hours/days/weeks/months) other than degree attainment
- b. Hold professional certification in an occupational area (up to 3 responses)
 - Who provided the certification (state/industry/company/other)
 - Intensity of preparation required (number of hours/days/weeks/months) other than degree attainment
 - Required for career entry?
 - If not, reasons why certification exam taken/planned

G. Post-Enrollment Employment

- 1. Number of jobs since completed highest degree or last enrolled
- 2. Current employment [primary job now held or last job held]
 - Held position or similar job before and/or while enrolled?
 - Same or new employer as before/while enrolled
 - Date employment began
 - Job title and duties (on-line coding)
 - Type of employer or self-employed/
 - Type of industry (on-line coding)
 - Number of hours (usually) worked per week
 - Current salary
 - Relocation required for employment
 - Benefits (health insurance/retirement or 401k/other)
 - Did school help with job placement
 - Was job related to education (closely/somewhat/not)
 - Was this job start of a career
 - Was degree/certificate required for job
 - Used tools/equipment for which trained at school
 - Would it be difficult to do the job without your courses
 - Job search: most effective activity
- 3. Satisfaction with aspects of the job (yes/no)
 - Pay
 - Fringe benefits
 - Challenge of work
 - Opportunities for promotion
 - Opportunities to use training/education
 - Job security
 - Opportunities for further training/education
 - Overall satisfaction

- 4. First job (If current job is not the same as first job after enrollment):
 - Held position or similar job before and/or while enrolled?
 - Same or new employer as before/while enrolled
 - Date employment began
 - Job title and duties (on-line coding)
 - Type of employer or self-employed/
 - Type of industry (on-line coding)
 - Number of hours (usually) worked per week
 - Beginning salary
 - Benefits (health insurance/retirement or 401k/other)
 - Did school help with job placement
 - Was job related to education (closely/somewhat/not)
 - Was job start of a career
 - Was degree/certificate required for job
 - Would it be difficult to do the job without your courses
 - Used tools/equipment for which trained at school
 - Date this job ended
- 5. Unemployment /non-employment spells after education
 - a. Ever received unemployment compensation since end of enrollment
 - If yes, currently receiving
 - b. Ever been unemployed for more than 3 months since end of enrollment
 - If yes, how many times
 - What was the longest period of unemployment
 - c. If currently not employed:
 - Looking for a job
 - Type of job search activities

H. Household Demographics/Finances

- 1. Current household demographics
 - a. Current marital status
 - b. Who lives in your household
 - c. Current number and ages of dependent children
 - d. Spouse's level of education
- 2. Finances
 - a. Spouse's annual earnings
 - b. Other sources of income
 - Income from other sources/investments (yes/no)
 - Benefits from government programs or child support (specify type TANF/Social Security/worker's Comp/disability/food stamps/child support)
 - c. Assets
 - Own a home
 - Own or lease a car or truck
 - d. Monthly payments
 - Rent or mortgage
 - Auto loan or lease
 - Spouse's student loan payments

- e. Credit cards
 - How many in own name
 - Usually carry balances
 - Total balance on last statement when carry balances

I. Civic Involvement

- 1. Voting
 - Are you a citizen
 - Registered to vote?
 - Voted in the last presidential election?
- 2. Political participation (last 2 years)
 - Attend political meetings, rallies, dinners
 - Write letters to public officials
- 3. Volunteer and community service
 - Participate in any voluntary activities in last 12 months?
 - Type of volunteer activity (up to 3 responses)
 - Required for graduation?
 - Average hours per month
- 4. Military service since last interview

J. Disabilities

- 1. Any long-lasting physical, mental or emotional condition limiting life activities
- 2. Type of condition
 - Hearing impairment or deafness
 - Severe vision impairment or blindness
 - Speech limitation
 - Orthopedic limitation
 - Learning or developmental disability
 - Mental or emotional disability
 - Other health related disability
- 3. Do you consider yourself to have a disability (yes/no)
- 4. Services / accommodations received for education (up to 3 responses)
- 5. Receive SSI, SSDI, vocational rehabilitation, or other services because of disability (yes/no)

K. Goals


- Personal
 - Be leader in community
 - Be well off financially
 - Become an authority in field
 - Get away from home
 - Have leisure time
 - Influence political structure
 - Live close to family
 - Offer better opportunities to children
 - Raise a family
 - Succeed in career
 - Succeed in own business
- 2. Educational
 - Highest level of education expected

APPENDIX C


Facsimile Instruments


| Main Instrument. | .14 | 3 |
|------------------------|-----|---|
| Abbreviated Instrument | .24 | 1 |

This page is intentionally left blank.



This page is intentionally left blank.





```
B INTRO
      I'd like to ask you some questions about your school
      enrollment since the last time we talked to you in
      [1996/1998].
            [If not enrolled when last interviewed, goto B_ENRA]
B STLENR
     According to our records, you were enrolled at
      [name of last known school]
     at that time. Are you still enrolled there?
     1 = YES
     2 = NO
     F5 = RESPONDENT NEVER ATTENDED THIS SCHOOL
            [If F5, goto B ENRA]
B_ENRTL
      [Are you enrolled at [name of last known school]/
     When you were last enrolled at [name of last known school],
     were you enrolled]
     to earn a degree or certificate,
     or [are/were] you just taking classes?
     1 = DEGREE/CERTIFICATE
      2 = JUST TAKING CLASSES
            [If 1, DK, or RE, goto B_CURDGL]
B CLSTL
            [If school level is not 4-year, goto B_ERNL1]
      [Have you been/Were you]
      taking mainly undergraduate or graduate
      classes at [name of last known school]?
      1 = MAINLY UNDERGRADUATE
      2 = MAINLY GRADUATE
      3 = EQUAL MIX OF UNDERGRAD AND GRAD
            [Goto B ERNL1]
```

```
B_CURDGL
      What degree or certificate [are/were] you working on?
      1 = CERTIFICATE
      2 = ASSOCIATE'S DEGREE (AS, AA)
      3 = BACHELOR'S DEGREE (BA, BS, BFA, etc.)
      5 = POST-BACCALAUREATE CERTIFICATE
      6 = MASTER'S DEGREE (MA, MS, MBA, MFA, MDIV, etc.)
      7 = DOCTORAL/PROFESSIONAL DEGREE (PHD, EDD, JD, MD, DDS, etc.)
B_ERNL1
      Since May of [1996/1998], have you earned
      a degree or certificate from [name of last known school]?
      1 = YES
      2 = NO
            [If 2, DK, or RE, goto B_ENRA]
B_DEGL1
      What is the highest degree or certificate you've earned from
      [name of last known school], again since May of [1996/1998]?
      1 = CERTIFICATE
      2 = ASSOCIATE'S DEGREE (AS, AA)
      3 = BACHELOR'S DEGREE (BA, BS, BFA, etc.)
      5 = POST-BACCALAUREATE CERTIFICATE
      6 = MASTER'S DEGREE (MA, MS, MBA, MFA, MDIV, etc.)
      7 = DOCTORAL/PROFESSIONAL DEGREE (PHD, EDD, JD, MD, DDS, etc.)
B DMYL1
      In what month and year was that
      [certificate/degree] awarded?
      Month (1-12):
      Year (1996-2001):
B_ERNL2
      Have you earned any other degrees or certificates
      from [name of last known school] since May of [1996/1998]?
      1 = YES
      2 = NO
            [If 2, DK, or RE goto B ENRA]
```

```
B_DEGL2
      What other degree or certificate have you earned?
      1 = CERTIFICATE
      2 = ASSOCIATE'S DEGREE (AS, AA)
      3 = BACHELOR'S DEGREE (BA, BS, BFA, etc.)
      5 = POST-BACCALAUREATE CERTIFICATE
      6 = MASTER'S DEGREE (MA, MS, MBA, MFA, MDIV, etc.)
      7 = DOCTORAL/PROFESSIONAL DEGREE (PHD, EDD, JD, MD, DDS, etc.)
B_DMYL2
      In what month and year was that
      [certificate/degree] awarded?
      Month (1-12):
      Year (1996-2001):
B_ERNL3
      Have you earned any other degrees or certificates
      from [name of last known school] since May of [1996/1998]?
      1 = YES
      2 = NO
            [If 2, DK, or RE, goto B_ENRA]
B_DEGL3
      What other degree or certificate have you earned?
      1 = CERTIFICATE
      2 = ASSOCIATE'S DEGREE (AS, AA)
      3 = BACHELOR'S DEGREE (BA, BS, BFA, etc.)
      5 = POST-BACCALAUREATE CERTIFICATE
      6 = MASTER'S DEGREE (MA, MS, MBA, MFA, MDIV, etc.)
      7 = DOCTORAL/PROFESSIONAL DEGREE (PHD, EDD, JD, MD, DDS, etc.)
B DMYL3
      In what month and year was that
      [certificate/degree] awarded?
      Month (1-12):
      Year (1996-2001):
```

```
B_ENRA
      Have you enrolled at any [other] schools since May of [1996/1998]?
      Please include any summer and graduate school enrollment,
      and any classes you may have taken for credit.
      1 = YES
      2 = NO
            [If 2, DK, or RE, goto B_ENROLL]
B_SCHOLA
      Where have you enrolled?
      SCHOOLS WE KNOW ABOUT SO FAR ARE:
      1 = [preload school 1]
      2 = [preload school 2]
      3 = [preload school 3]
      4 = [preload school 4]
      5 = [preload school 5]
      6 = [preload school 6]
      99 = NEW SCHOOL
            [If 1, 2, 3, 4, 5, or 6, goto B_ENRTA]
            [Else if DK or RE, goto B_ENROLL]
B_SCHUXA
      INTERVIEWER: CODE SCHOOL IN IPEDS USEREXIT
      1 = ENTER USEREXIT
B_ENRTA
      When you were last enrolled at
      [School A], were
      you enrolled to earn a degree or certificate,
      or were you just taking classes?
      1 = DEGREE/CERTIFICATE
      2 = JUST TAKING CLASSES
            [If 1, DK, or RE, goto B_CURDGA]
```

B_CLSTA [If school level is not 4-year, goto B_ERNA1] Were you taking mainly undergraduate or graduate classes at [School A]? 1 = UNDERGRADUATE 2 = GRADUATE 3 = EQUAL MIX OF UNDERGRAD AND GRAD [Goto B_ERNA1] **B_CURDGA** What degree or certificate were you working on? 1 = CERTIFICATE 2 = ASSOCIATE'S DEGREE (AS, AA) 3 = BACHELOR'S DEGREE (BA, BS, BFA, etc.) 5 = POST-BACCALAUREATE CERTIFICATE 6 = MASTER'S DEGREE (MA, MS, MBA, MFA, MDIV, etc.) 7 = DOCTORAL/PROFESSIONAL DEGREE (PHD, EDD, JD, MD, DDS, etc.) B ERNA1 Have you earned a degree or certificate from [School A] since May of [1996/1998]? 1 = YES2 = NO[If 2, DK, or RE, goto B_ENRB] B DEGA1 What is the highest degree or certificate you've earned from [School A] since May of [1996/1998]? 1 = CERTIFICATE 2 = ASSOCIATE'S DEGREE (AS, AA) 3 = BACHELOR'S DEGREE (BA, BS, BFA, etc.) 5 = POST-BACCALAUREATE CERTIFICATE 6 = MASTER'S DEGREE (MA, MS, MBA, MFA, MDIV, etc.) 7 = DOCTORAL/PROFESSIONAL DEGREE (PHD, EDD, JD, MD, DDS, etc.) B_DMYA1 In what month and year was that [certificate/degree] awarded? Month (1-12): Year (1996-2001):

```
B_ERNA2
      Have you earned any other degrees or certificates
      from [School A] since May of [1996/1998]?
      1 = YES
      2 = NO
            [If 2, DK, or RE, goto B_ENRB]
B_DEGA2
      What other degree or certificate have you earned
      from [School A] since May of [1996/1998]?
      1 = CERTIFICATE
      2 = ASSOCIATE'S DEGREE (AS, AA)
      3 = BACHELOR'S DEGREE (BA, BS, BFA, etc.)
      5 = POST-BACCALAUREATE CERTIFICATE
      6 = MASTER'S DEGREE (MA, MS, MBA, MFA, MDIV, etc.)
      7 = DOCTORAL/PROFESSIONAL DEGREE (PHD, EDD, JD, MD, DDS, etc.)
B DMYA2
      In what month and year was that
      [certificate/degree] awarded?
      Month (1-12):
      Year (1996-2001):
B_ERNA3
      Have you earned any other degrees or certificates
      from [School A] since May of [1996/1998]?
      1 = YES
      2 = NO
            [If 2, DK, or RE, goto B_ENRB]
B_DEGA3
      What other degree or certificate have you earned
      from [School A] since May of [1996/1998]?
      1 = CERTIFICATE
      2 = ASSOCIATE'S DEGREE (AS, AA)
      3 = BACHELOR'S DEGREE (BA, BS, BFA, etc.)
      5 = POST-BACCALAUREATE CERTIFICATE
      6 = MASTER'S DEGREE (MA, MS, MBA, MFA, MDIV, etc.)
      7 = DOCTORAL/PROFESSIONAL DEGREE (PHD, EDD, JD, MD, DDS, etc.)
```

```
B_DMYA3
      In what month and year was that
      [certificate/degree] awarded?
      Month (1-12):
      Year (1996-2001):
B_ENRB
      Have you enrolled at any other schools since
      May of [1996/1998]?
      (Please include any summer and graduate school enrollment,
      and any classes you may have taken for credit.)
      1 = YES
      2 = NO
            [If 2, DK, or RE, goto B_ENROLL]
B_SCHOLB
      Where have you enrolled?
      SCHOOLS WE KNOW ABOUT SO FAR ARE:
      1 = [preload school 1]
      2 = [preload school 2]
      3 = [preload school 3]
      4 = [preload school 4]
      5 = [preload school 5]
      6 = [preload school 6]
      NEW SCHOOLS:
      [School A]
      99 = NEW SCHOOL
            [If 1, 2, 3, 4, 5, or 6, goto B_ENRTB]
            [Else if DK or RE, goto B_ENROLL]
B_SCHUXB
      INTERVIEWER: CODE SCHOOL IN IPEDS USEREXIT
      1 = ENTER USEREXIT
```

```
B_ENRTB
      When you were last enrolled at
      [School B], were
      you enrolled to earn a degree or certificate,
      or were you just taking classes?
      1 = DEGREE/CERTIFICATE
      2 = JUST TAKING CLASSES
            [If 1, DK, or RE, goto B_CURDGB]
B_CLSTB
            [If school level is not 4-year, goto B_ERNB1]
      Were you taking mainly undergraduate or graduate classes
      at [School B]?
      1 = UNDERGRADUATE
      2 = GRADUATE
      3 = EQUAL MIX OF UNDERGRAD AND GRAD
            [Goto B_ERNB1]
B_CURDGB
      What degree or certificate were you working on?
      1 = CERTIFICATE
      2 = ASSOCIATE'S DEGREE (AS, AA)
      3 = BACHELOR'S DEGREE (BA, BS, BFA, etc.)
      5 = POST-BACCALAUREATE CERTIFICATE
      6 = MASTER'S DEGREE (MA, MS, MBA, MFA, MDIV, etc.)
      7 = DOCTORAL/PROFESSIONAL DEGREE (PHD, EDD, JD, MD, DDS, etc.)
B_ERNB1
      Have you earned a degree or certificate from
      [School B] since May of [1996/1998]?
      1 = YES
      2 = NO
            [If 2, DK, or RE, goto B_ENRC]
```

```
B_DEGB1
     What is the highest degree or certificate you've earned
      from [School B] since May of [1996/1998]?
     1 = CERTIFICATE
      2 = ASSOCIATE'S DEGREE (AS, AA)
     3 = BACHELOR'S DEGREE (BA, BS, BFA, etc.)
      5 = POST-BACCALAUREATE CERTIFICATE
      6 = MASTER'S DEGREE (MA, MS, MBA, MFA, MDIV, etc.)
      7 = DOCTORAL/PROFESSIONAL DEGREE (PHD, EDD, JD, MD, DDS, etc.)
B_DMYB1
      In what month and year was that
      [certificate/degree] awarded?
     Month (1-12):
     Year (1996-2001):
B_ERNB2
     Have you earned any other degrees or certificates
     from [School B] since May of [1996/1998]?
     1 = YES
      2 = NO
            [If 2, DK, or RE, goto B_ENRC]
B_DEGB2
     What other degree or certificate have you earned
     from [School B] since May of [1996/1998]?
      1 = CERTIFICATE
      2 = ASSOCIATE'S DEGREE (AS, AA)
      3 = BACHELOR'S DEGREE (BA, BS, BFA, etc.)
      5 = POST-BACCALAUREATE CERTIFICATE
      6 = MASTER'S DEGREE (MA, MS, MBA, MFA, MDIV, etc.)
      7 = DOCTORAL/PROFESSIONAL DEGREE (PHD, EDD, JD, MD, DDS, etc.)
B DMYB2
      In what month and year was that
      [certificate/degree] awarded?
     Month (1-12):
     Year (1996-2001):
```

```
B_ERNB3
      Have you earned any other degrees or certificates
      from [School B] since May of [1996/1998]?
      1 = YES
      2 = NO
            [If 2, DK, or RE, goto B_ENRC]
B_DEGB3
      What other degree or certificate have you earned
      from [School B] since May of [1996/1998]?
      1 = CERTIFICATE
      2 = ASSOCIATE'S DEGREE (AS, AA)
      3 = BACHELOR'S DEGREE (BA, BS, BFA, etc.)
      5 = POST-BACCALAUREATE CERTIFICATE
      6 = MASTER'S DEGREE (MA, MS, MBA, MFA, MDIV, etc.)
      7 = DOCTORAL/PROFESSIONAL DEGREE (PHD, EDD, JD, MD, DDS, etc.)
в рмувз
      In what month and year was that
      [certificate/degree] awarded?
      Month (1-12):
      Year (1996-2001):
B_ENRC
      Have you enrolled at any other schools since
      May [1996/1998]?
      (Please include any summer and graduate school enrollment,
      and any classes you may have taken for credit.)
      1 = YES
      2 = NO
            [If 2, DK, or RE, goto B_ENROLL]
```

B_SCHOLC Where have you enrolled? SCHOOLS WE KNOW ABOUT SO FAR ARE: 1 = [preload school 1] 2 = [preload school 2] 3 = [preload school 3] 4 = [preload school 4] 5 = [preload school 5] 6 = [preload school 6] NEW SCHOOLS: [School A] [School B] 99 = NEW SCHOOL [If 1, 2, 3, 4, 5, or 6, goto B_ENRTC] [Else if DK or RE, goto B_ENROLL] **B_SCHUXC** INTERVIEWER: CODE SCHOOL IN IPEDS USEREXIT 1 = ENTER USEREXIT B_ENRTC When you were last enrolled at [School C], were you enrolled to earn a degree or certificate, or were you just taking classes? 1 = DEGREE/CERTIFICATE 2 = JUST TAKING CLASSES [If 1, DK, or RE, goto B_CURDGC] **B_CLSTC** [If school level is not 4-year, goto B_ERNC1] Were you taking mainly undergraduate or graduate classes at [School C]? 1 = UNDERGRADUATE 2 = GRADUATE 3 = EQUAL MIX OF UNDERGRAD AND GRAD

[Goto B ERNC1]

```
B_CURDGC
      What degree or certificate were you working on?
      1 = CERTIFICATE
      2 = ASSOCIATE'S DEGREE (AS, AA)
      3 = BACHELOR'S DEGREE (BA, BS, BFA, etc.)
      5 = POST-BACCALAUREATE CERTIFICATE
      6 = MASTER'S DEGREE (MA, MS, MBA, MFA, MDIV, etc.)
      7 = DOCTORAL/PROFESSIONAL DEGREE (PHD, EDD, JD, MD, DDS, etc.)
B_ERNC1
      Have you earned a degree or certificate from
      [School C] since May of [1996/1998]?
      1 = YES
      2 = NO
            [If 2, DK, or RE, goto B_ENRD]
B DEGC1
      What is the highest degree or certificate you've earned
      from [School C] since May of [1996/1998]?
      1 = CERTIFICATE
      2 = ASSOCIATE'S DEGREE (AS, AA)
      3 = BACHELOR'S DEGREE (BA, BS, BFA, etc.)
      5 = POST-BACCALAUREATE CERTIFICATE
      6 = MASTER'S DEGREE (MA, MS, MBA, MFA, MDIV, etc.)
      7 = DOCTORAL/PROFESSIONAL DEGREE (PHD, EDD, JD, MD, DDS, etc.)
B DMYC1
      In what month and year was that
      [certificate/degree] awarded?
      Month (1-12):
      Year (1996-2001):
B_ERNC2
      Have you earned any other degrees or certificates
      from [School C] since May of [1996/1998]?
      1 = YES
      2 = NO
            [If 2, DK, or RE, goto B ENRD]
```

```
B_DEGC2
     What other degree or certificate have you earned
      from [School C] since May of [1996/1998]?
     1 = CERTIFICATE
      2 = ASSOCIATE'S DEGREE (AS, AA)
      3 = BACHELOR'S DEGREE (BA, BS, BFA, etc.)
      5 = POST-BACCALAUREATE CERTIFICATE
      6 = MASTER'S DEGREE (MA, MS, MBA, MFA, MDIV, etc.)
      7 = DOCTORAL/PROFESSIONAL DEGREE (PHD, EDD, JD, MD, DDS, etc.)
B_DMYC2
      In what month and year was that
      [certificate/degree] awarded?
     Month (1-12):
     Year (1996-2001):
B ERNC3
     Have you earned any other degrees or certificates
     from [School C] since May of [1996/1998]?
     1 = YES
      2 = NO
            [If 2, DK, or RE, goto B_ENRD]
B_DEGC3
     What other degree or certificate have you earned
     from [School C] since May of [1996/1998]?
      1 = CERTIFICATE
      2 = ASSOCIATE'S DEGREE (AS, AA)
     3 = BACHELOR'S DEGREE (BA, BS, BFA, etc.)
      5 = POST-BACCALAUREATE CERTIFICATE
      6 = MASTER'S DEGREE (MA, MS, MBA, MFA, MDIV, etc.)
      7 = DOCTORAL/PROFESSIONAL DEGREE (PHD, EDD, JD, MD, DDS, etc.)
B DMYC3
      In what month and year was that
      [certificate/degree] awarded?
     Month (1-12):
     Year (1996-2001):
```

```
B_ENRD
      Have you enrolled at any other schools since
      May of [1996/1998]?
      (Please include any summer and graduate school enrollment,
      and any classes you may have taken for credit.)
      1 = YES
      2 = NO
            [If 2, DK, or RE, goto B_ENROLL]
B_SCHOLD
      Where have you enrolled?
      SCHOOLS WE KNOW ABOUT SO FAR ARE:
      1 = [preload school 1]
      2 = [preload school 2]
      3 = [preload school 3]
      4 = [preload school 4]
      5 = [preload school 5]
      6 = [preload school 6]
     NEW SCHOOLS:
      [School A]
      [School B]
      [School C]
      99 = NEW SCHOOL
            [If 1, 2, 3, 4, 5, or 6, goto B_ENRTD]
            [Else if DK or RE, goto B_ENROLL]
B SCHUXD
      INTERVIEWER: CODE SCHOOL IN IPEDS USEREXIT
      1 = ENTER USEREXIT
B ENRTD
      When you were last enrolled at
      [School D], were
      you enrolled to earn a degree or certificate,
      or were you just taking classes?
      1 = DEGREE/CERTIFICATE
      2 = JUST TAKING CLASSES
            [If 1, DK, or RE, goto B_CURDGD]
```

```
B_CLSTD
            [If school level is not 4-year, goto B_ERND1]
      Were you taking mainly undergraduate or graduate classes
      at [School D]?
      1 = UNDERGRADUATE
      2 = GRADUATE
      3 = EQUAL MIX OF UNDERGRAD AND GRAD
            [Goto B_ERND1]
B_CURDGD
      What degree or certificate were you working on?
      1 = CERTIFICATE
      2 = ASSOCIATE'S DEGREE (AS, AA)
      3 = BACHELOR'S DEGREE (BA, BS, BFA, etc.)
      5 = POST-BACCALAUREATE CERTIFICATE
      6 = MASTER'S DEGREE (MA, MS, MBA, MFA, MDIV, etc.)
      7 = DOCTORAL/PROFESSIONAL DEGREE (PHD, EDD, JD, MD, DDS, etc.)
B ERND1
      Have you earned a degree or certificate from
      [School D] since May of [1996/1998]?
      1 = YES
      2 = NO
            [If 2, DK, or RE, goto B_ENRE]
B DEGD1
      What is the highest degree or certificate you've earned
      from [School D] since May of [1996/1998]?
      1 = CERTIFICATE
      2 = ASSOCIATE'S DEGREE (AS, AA)
      3 = BACHELOR'S DEGREE (BA, BS, BFA, etc.)
      5 = POST-BACCALAUREATE CERTIFICATE
      6 = MASTER'S DEGREE (MA, MS, MBA, MFA, MDIV, etc.)
      7 = DOCTORAL/PROFESSIONAL DEGREE (PHD, EDD, JD, MD, DDS, etc.)
B_DMYD1
      In what month and year was that
      [certificate/degree] awarded?
      Month (1-12):
      Year (1996-2001):
```

```
B_ERND2
      Have you earned any other degrees or certificates
      from [School D] since May of [1996/1998]?
      1 = YES
      2 = NO
            [If 2,DK, or RE, goto B_ENRE]
B_DEGD2
      What other degree or certificate have you earned
      from [School D] since May of [1996/1998]?
      1 = CERTIFICATE
      2 = ASSOCIATE'S DEGREE (AS, AA)
      3 = BACHELOR'S DEGREE (BA, BS, BFA, etc.)
      5 = POST-BACCALAUREATE CERTIFICATE
      6 = MASTER'S DEGREE (MA, MS, MBA, MFA, MDIV, etc.)
      7 = DOCTORAL/PROFESSIONAL DEGREE (PHD, EDD, JD, MD, DDS, etc.)
B DMYD2
      In what month and year was that
      [certificate/degree] awarded?
      Month (1-12):
      Year (1996-2001):
B_ERND3
      Have you earned any other degrees or certificates
      from [School D] since May of [1996/1998]?
      1 = YES
      2 = NO
            [If 2, DK, or RE, goto B_ENRE]
B_DEGD3
      What other degree or certificate have you earned
      from [School D] since May of [1996/1998]?
      1 = CERTIFICATE
      2 = ASSOCIATE'S DEGREE (AS, AA)
      3 = BACHELOR'S DEGREE (BA, BS, BFA, etc.)
      5 = POST-BACCALAUREATE CERTIFICATE
      6 = MASTER'S DEGREE (MA, MS, MBA, MFA, MDIV, etc.)
      7 = DOCTORAL/PROFESSIONAL DEGREE (PHD, EDD, JD, MD, DDS, etc.)
```

```
B_DMYD3
      In what month and year was that
      [certificate/degree] awarded?
      Month (1-12):
      Year (1996-2001):
B_ENRE
      Have you enrolled at any other schools since
      May of [1996/1998]?
      (Please include any summer and graduate school enrollment,
      and any classes you may have taken for credit.)
      1 = YES
      2 = NO
            [If 2, DK, or RE, goto B_ENROLL]
B_SCHOLE
      Where have you enrolled?
      SCHOOLS WE KNOW ABOUT SO FAR ARE:
      1 = [preload school 1]
      2 = [preload school 2]
      3 = [preload school 3]
      4 = [preload school 4]
      5 = [preload school 5]
      6 = [preload school 6]
      NEW SCHOOLS:
      [School A]
      [School B]
      [School C]
      [School D]
      99 = NEW SCHOOL
            [If 1, 2, 3, 4, 5, or 6, goto B_ENRTE]
            [Else if DK or RE, goto B_ENROLL]
B_SCHUXE
      INTERVIEWER: CODE SCHOOL IN IPEDS USEREXIT
      1 = ENTER USEREXIT
```

```
B_ENRTE
      When you were last enrolled at
      [School E], were
      you enrolled to earn a degree or certificate,
      or were you just taking classes?
      1 = DEGREE/CERTIFICATE
      2 = JUST TAKING CLASSES
            [If 1,DK, or RE, goto B_CURDGE]
B_CLSTE
            [If school level is not 4-year, goto B_ERNE1]
      Were you taking mainly undergraduate or graduate classes
      at [School E]?
      1 = UNDERGRADUATE
      2 = GRADUATE
      3 = EQUAL MIX OF UNDERGRAD AND GRAD
            [Goto B_ERNE1]
B_CURDGE
      What degree or certificate were you working on?
      1 = CERTIFICATE
      2 = ASSOCIATE'S DEGREE (AS, AA)
      3 = BACHELOR'S DEGREE (BA, BS, BFA, etc.)
      5 = POST-BACCALAUREATE CERTIFICATE
      6 = MASTER'S DEGREE (MA, MS, MBA, MFA, MDIV, etc.)
      7 = DOCTORAL/PROFESSIONAL DEGREE (PHD, EDD, JD, MD, DDS, etc.)
B_ERNE1
      Have you earned a degree or certificate from
      [School E] since May of [1996/1998]?
      1 = YES
      2 = NO
            [If 2, DK, or RE, goto B_ENROLL]
```

```
B_DEGE1
      What is the highest degree or certificate you've earned
      from [School E] since May of [1996/1998]?
      1 = CERTIFICATE
      2 = ASSOCIATE'S DEGREE (AS, AA)
      3 = BACHELOR'S DEGREE (BA, BS, BFA, etc.)
      5 = POST-BACCALAUREATE CERTIFICATE
      6 = MASTER'S DEGREE (MA, MS, MBA, MFA, MDIV, etc.)
      7 = DOCTORAL/PROFESSIONAL DEGREE (PHD, EDD, JD, MD, DDS, etc.)
B_DMYE1
      In what month and year was that
      [certificate/degree] awarded?
      Month (1-12):
      Year (1996-2001):
B_ERNE2
      Have you earned any other degrees or certificates
      from [School E] since May of [1996/1998]?
      1 = YES
      2 = NO
            [If 2, DK, or RE, goto B_ENROLL]
B_DEGE2
      What other degree or certificate have you earned
      from [School E] since May of [1996/1998]?
      1 = CERTIFICATE
      2 = ASSOCIATE'S DEGREE (AS, AA)
      3 = BACHELOR'S DEGREE (BA, BS, BFA, etc.)
      5 = POST-BACCALAUREATE CERTIFICATE
      6 = MASTER'S DEGREE (MA, MS, MBA, MFA, MDIV, etc.)
      7 = DOCTORAL/PROFESSIONAL DEGREE (PHD, EDD, JD, MD, DDS, etc.)
B_DMYE2
      In what month and year was that
      [certificate/degree] awarded?
      Month (1-12):
      Year (1996-2001):
```

```
B_ERNE3
      Have you earned any other degrees or certificates
      from [School E] since May of [1996/1998]?
      1 = YES
      2 = NO
            [If 2, DK, or RE, goto B_ENROLL]
B_DEGE3
      What other degree or certificate have you earned
      from [School E] since May of [1996/1998]?
      1 = CERTIFICATE
      2 = ASSOCIATE'S DEGREE (AS, AA)
      3 = BACHELOR'S DEGREE (BA, BS, BFA, etc.)
      5 = POST-BACCALAUREATE CERTIFICATE
      6 = MASTER'S DEGREE (MA, MS, MBA, MFA, MDIV, etc.)
      7 = DOCTORAL/PROFESSIONAL DEGREE (PHD, EDD, JD, MD, DDS, etc.)
B DMYE3
      In what month and year was that
      [certificate/degree] awarded?
      Month (1-12):
      Year (1996-2001):
B_ENROLL
      INTERVIEWER: YOU ARE ABOUT TO ENTER THE ENROLLMENT USER EXIT.
      INTERVIEWER: PLEASE ENTER THE RESPONSES IN THE USER EXIT.
      1 = ENTER THE USEREXIT
```

B_RSNOT

[If not enrolled at two schools at same time, goto B_TRNSFR]

According to the information you've already given me, you've attended more than one school at the same time. Could you tell me why you decided to enroll at more than one school? COLLECT UP TO 3 RESPONSES. (ENTER 0 FOR NO MORE).

- 1 = GET DONE SOONER
- 2 = TAKE EASIER CLASSES/FULFILL REQUIREMENTS
- 3 = BETTER CLASS SCHEDULE AT OTHER SCHOOL
- 4 = PREPARING TO TRANSFER TO/TRYING OUT ANOTHER SCHOOL
- 5 = TRYING PROGRAM/MAJOR NOT AVAILABLE AT CURRENT SCHOOL
- 6 = PARTICIPATED IN CONSORTIUM/TOOK CLASSES AT BRANCH CAMPUS
- 7 = TAKING EXTRA CLASSES NOT RELATED TO MY PROGRAM (PERSONAL ENRICHMENT)
- 8 = FINANCIAL REASONS
- 9 = OTHER

B_TRNSFR

[If attended no or just one undergraduate school, goto B STPRS]

[Based on what you've told me so far, you attended more than one school as an undergraduate.]

When you changed schools, did you attempt to transfer any credits?

1 = YES

2 = NO

[If 2, DK, or RE, goto B_STPRS]

B TRNCRD

Were all, some, or none of those credits accepted?

- 0 = NONE
- 1 = SOME
- 2 = ALL

B_LFTTR

What were your reasons for enrolling at [most recent undergraduate school]?
COLLECT UP TO 3 RESPONSES. (ENTER 0 FOR NONE, OR NO MORE).

- 1 = OFFERED DESIRED PROGRAM/COURSEWORK
- 2 = REPUTATION OF PROGRAM/FACULTY/SCHOOL
- 3 = AFFORDABLE/OTHER FINANCIAL REASONS
- 4 = ACADEMIC PROBLEMS ELSEWHERE
- 5 = EARN DEGREE/CERTIFICATE
- 6 = PREPARE FOR NEW CAREER/DEGREE
- 7 = RETURNING TO PRIOR SCHOOL
- 8 = ADVANCE IN CURRENT JOB
- 9 = INCREASE INCOME POTENTIAL
- 10 = LOGISTICS LOCATION, HOUSING
- 11 = PERSONAL INTEREST/ENRICHMENT
- 12 = OTHER

B_STPRS

[If no gap in enrollment of more than three months, goto B_END]


According to what you told me, you've been enrolled some terms and taken other terms off. Why did you decide to take a break from school?


COLLECT UP TO 3 RESPONSES. (ENTER 0 FOR NO MORE).

F5 = NO BREAK IN ENROLLMENT/LONG SUMMER VACATION

- 1 = ACADEMIC PROBLEMS
- 2 = CLASSES NOT AVAILABLE/SCHEDULING NOT CONVENIENT
- 3 = NOT SATISFIED WITH PROGRAM/SCHOOL/CAMPUS/FACILITY
- 4 = DECIDING ON DIFFERENT PROGRAM OF STUDY
- 5 = TAKING TIME OFF FROM STUDIES
- 6 = PARTICIPATED IN CO-OP/INTERNSHIP PROGRAM
- 7 = CONFLICTS WITH JOB/MILITARY
- 8 = NEEDED TO WORK
- 9 = OTHER FINANCIAL REASONS
- 10 = CHANGE IN FAMILY STATUS (E.G., MARRIAGE, BABY, DEATH IN FAMILY)
- 11 = CONFLICTS WITH DEMANDS AT HOME/PERSONAL PROBLEMS
- 12 = TO PURSUE OTHER INTERESTS (E.G., TRAVEL, HOBBIES, ETC.)
- 13 = OTHER

B_END





C_INTRO

[If no enrollment since last interview, goto C_RETURN]

I'd like to ask you some questions about your undergraduate enrollment at [most recent undergraduate school].

C MAJVER

[If no major preload, goto C_MAJOR]
[If last known school ≠ most recent undergrad school,
goto C_MAJOR]

Last time we talked to you, your major or program of study while attending [most recent undergraduate school] was [major].

[Is that still your major?/

Was that also your major when you were last enrolled there as an undergraduate?/

Was that also your major when you were last enrolled there?]

1 = YES2 = NO

[If 1 goto C_EXPMY]

C_MAJOR

INTERVIEWER: BE ALERT FOR DOUBLE MAJORS.

What [is/was] your major, or program of study at [most recent undergraduate school]?

[NOTE: AS AN UNDERGRADUATE]

F5 = DOUBLE MAJOR F6 = UNDECLARED

[If F5, goto C_MAJRAW]
[Else if F6, DK, or RE, goto C_EXPMY]
[Else goto C_MAJUX]

C_MAJRAW

What [is/was] your primary major or program of study at [most recent undergraduate school]?

What [is/was] your secondary major?

```
C_MAJUX
      Major string: [major]
      INTERVIEWER: SELECT THE PROPER MAJOR CODE IN THE FOLLOWING
      SCREENS OF THE USEREXIT
      1 = ENTER THE USEREXIT
C_EXPMY
            [If not currently enrolled or has completed a BA,
            goto C_RSNLV]
      When do you expect to receive your
      [certificate/associate's degree/bachelor's degree/
      post-baccalaureate certificate/master's degree/doctoral degree]?
      NOTE TO INTERVIEWER: FROM [most recent undergraduate school]
      F5 = R DOES NOT EXPECT TO COMPLETE DEGREE
      MONTH (1-12):
      YEAR (2001-2006):
C_CLASS
     What is your level or class at
     [most recent undergraduate school]?
     0 = UNCLASSIFIED UNDERGRADUATE
     1 = FIRST YEAR/FRESHMAN
     2 = SECOND YEAR/SOPHOMORE
     3 = THIRD YEAR/JUNIOR
     4 = FOURTH YEAR/SENIOR
     5 = FIFTH YEAR OR HIGHER UNDERGRADUATE
```

C_RSNLV

[If currently enrolled or has completed a degree/certificate, goto C_RETURN]

Why did you leave [most recent undergraduate school]? COLLECT UP TO 3 RESPONSES. (ENTER 0 FOR NO MORE)

- 1 = ACADEMIC PROBLEMS
- 2 = CLASSES NOT AVAILABLE/SCHEDULING NOT CONVENIENT
- 3 = NOT SATISFIED WITH PROGRAM/SCHOOL/CAMPUS/FACILITY
- 4 = SCHOOL/PROGRAM CLOSED/LOST ACCREDITATION
- 5 = DONE TAKING DESIRED CLASSES (PERSONAL INTEREST)
- 6 = DECIDING ON A DIFFERENT PROGRAM OF STUDY
- 7 = TAKING TIME OFF FROM STUDIES
- 8 = ENROLLMENT DOESN'T SUIT LIFESTYLE
- 9 = CONFLICTS WITH JOB/MILITARY
- 10 = NEEDED TO WORK/CHOSE TO WORK
- 11 = OTHER FINANCIAL REASONS
- 12 = CHANGE IN FAMILY STATUS (E.G., MARRIAGE, BABY, DEATH IN FAMILY)
- 13 = CONFLICTS WITH DEMANDS AT HOME/PERSONAL PROBLEMS
- 14 = TO PURSUE OTHER INTERESTS (E.G., TRAVEL, HOBBIES, ETC.)
- 15 = MOVED TO ANOTHER CITY/STATE
- 16 = OTHER

C RETURN

[If currently enrolled or has completed a BA, goto C_DISTED]

Do you plan to return to school before September of 2002?

- 1 = YES
- 2 = NO

C_DISTED

[If no enrollment since last interview, goto C_INCOMP]

While [you were] at [most recent undergraduate school] [(as an undergraduate)]...

How many distance education courses [have you taken/did you take]?

(By distance education, I mean courses delivered using live, interactive TV or audio, pre-recorded TV or video, CD-ROM, or a computer-based system such as the Internet, e-mail, or chat rooms.

Distance education does not include correspondence courses.)

RANGE (0-50):

```
C_FORGN
      While [you were] at [most recent undergraduate school]
      [as an undergraduate]...
      How many years of instruction [have you had/did you have]
      in a single foreign language?
      INTERVIEWERS: ROUND UP TO NEXT HIGHEST YEAR
      RANGE (0-10):
C_INCOMP
      [When you were last enrolled at [most recent undergraduate school]/
      While at [most recent undergraduate school]
      [as an undergraduate]...
      [Did/Have] you ever [receive/received] an incomplete grade in a
      course?
      1 = YES
      2 = NO
C REPEAT
      ([While/When you were last enrolled] at [most recent undergraduate
       school] [as an undergraduate]...)
      [Have/Did] you ever [repeated/repeat] a course to earn a higher
       grade?
      1 = YES
      2 = NO
C FAIL
      ([While/When you were last enrolled] at [most recent undergraduate
       school]
      [as an undergraduate]...)
      [Have/Did] you ever [withdrawn/withdraw] from a course because
      you were failing it?
      1 = YES
      2 = NO
```

C_HONORS [If has not completed a BA goto C_l_NEXT] When you graduated from [most recent undergraduate school], did you receive any type of academic honors? [NOTE: GRADUATED REFERS TO EARNING THEIR BACHELOR'S DEGREE] 1 = YES2 = NOC_L_NEXT [If no enrollment since last interview, goto C_END] C_GPA What was your cumulative GPA through the end of your last term [as an undergraduate] at [most recent undergraduate school]? F5 = PASS/FAILF6 = NO GRADES AWARDED CHOOSE F3 TO ESTIMATE GPA RANGE (0.00-5.00): [If F3/DK goto C_GPAEST] [Else goto C_DIFFIC] C_GPAEST Would you say that your grades at [most recent undergraduate school] [are/(as an undergraduate) were/were] mostly A's, A's and B's, mostly B's...? IF NO GRADES HAVE BEEN AWARDED YET, ASK R TO ESTIMATE GRADES BASED ON KNOWN CLASS GRADES. 1 = MOSTLY A'S (3.75 AND ABOVE)2 = A'S AND B'S (3.25-3.74)3 = MOSTLY B'S (2.75-3.24)4 = B'S AND C'S (2.25-2.74)5 = MOSTLY C'S (1.75-2.24)6 = C'S AND D'S (1.25-1.74)7 = MOSTLY D'S OR BELOW (BELOW 1.24)

C_DIFFIC

[While you've been at [most recent undergraduate school], have you had/When you were last enrolled at [most recent undergraduate school][(as an undergraduate)], did you have] any problems that made it difficult for you to stay in school?

1 = YES 2 = NO

[If 2, DK, or RE, goto C_ENRRES]

C_DIFFSP

What kinds of problems? COLLECT UP TO 3 RESPONSES. (ENTER 0 FOR NO MORE)

1 = TUITION AND FEES TOO HIGH 10 = FACULTY

2 = OTHER FINANCIAL ISSUES 11 = ACADEMIC PROBLEMS/LACK OF GOALS 3 = HOMESICKNESS 12 = INADEQUATE CAMPUS FACILITIES

4 = PERSONAL/FAMILY CRISIS 13 = CRIME AND SAFETY ON CAMPUS

5 = CONFLICT BETWEEN WORK AND SCHOOL 14 = SCHEDULING PROBLEMS 6 = CONFLICT WITH FAMILY LIFE 15 = TRAVEL ARRANGEMENTS 7 = NEED FOR CHILDCARE 16 = LIVING ARRANGEMENTS 8 = CLASSES NOT AVAILABLE 17 = TIME/TIME MANAGEMENT

9 = POOR INSTITUTIONAL SUPPORT 18 = OTHER

C_ENRRES

NOTE: IF MORE THAN ONE RESIDENCE, GIVE THE PLACE R LIVED THE LONGEST WHILE ENROLLED AT:
[most recent undergraduate school]

While you [are/were] attending [most recent undergraduate school] [(as an undergraduate)], [do/did] you live on campus, with your parents, or some place else?

1 = ON-CAMPUS
2 = WITH PARENTS

3 = SOME PLACE ELSE (OFF CAMPUS)

C_TUIAID

[If R is over 30 years of age or both parents are deceased, goto C_NUMJOB]

[For the 2000-2001 school year/When you were last enrolled at [most recent undergraduate school][(as an undergraduate)], did your parents or guardians pay for any of your...

Tuition or fees?
Food or Housing?
Books or Equipment?
Did they provide you with money
for other expenses?

C_NUMJOB

How many jobs for pay [do you have/did you have during the last term you were enrolled at [most recent undergraduate school] [(as an undergraduate)]]?

VERIFY NUMBER OF JOBS OVER 4. COUNT ONLY UNIQUE JOBS.

RANGE (0-9):

[If DK or RE, goto C_ONOFF]
[Else if 0, goto C_AID]

C_PRMROL

[Since you are both enrolled and working, do you consider yourself to be primarily.../
While you were both enrolled [(as an undergraduate)]
and working, would you say you were primarily...]

- 1 = A student working to meet expenses, or
- 2 = An employee who decided to enroll in school?

C_ENRHRS

About how many hours [do/did] you work each week [while you are enrolled/during the last term you were enrolled [(as an undergraduate)]]?

[COLLECT HOURS WORKED AT ALL JOBS HELD WHILE ENROLLED AT/NOTE TO INTERVIEWER: WHILE ENROLLED AT:]
[most recent undergraduate school]

HOURS WORKED (1-80):

C_WRKSTD

[Do you/During the last term you were enrolled [(as an undergraduate)], did you] participate in a cooperative education program, paid internship, apprenticeship, or assistantship?

COLLECT UP TO 3, ENTER 0 FOR NONE OR NO MORE

- 1 = COOPERATIVE EDUCATION
- 2 = INTERNSHIP
- 3 = APPRENTICESHIP
- 4 = ASSISTANTSHIP

C_ONOFF

I'd like to ask you some questions about your [job/employment the last term you were enrolled [(as an undergraduate)]].

[Since you have more than one job, please focus on the job you worked the greatest number of hours.]

[Is/Was] your job located on-campus or off-campus?

NOTE TO THE INTERVIEWER: WHILE AT [most recent undergraduate school]

- 1 = ON-CAMPUS
- 2 = OFF-CAMPUS
- 3 = BOTH ON AND OFF CAMPUS

C_ENRWAG

```
How much [do/did] you earn per hour in [your job (while you are enrolled)/that job]?
```

NOTE TO THE INTERVIEWER: WHILE AT [most recent undergraduate school]

[AS AN UNDERGRADUATE]

HOURLY WAGE (RANGE \$0.01 - \$100.00):

```
C_STLWRK
      [If currently enrolled goto C_WRKREL]
      Are you still working in that job?
      NOTE TO THE INTERVIEWER: WHILE AT
      [most recent undergraduate school]
      [AS AN UNDERGRADUATE]
      1 = YES
      2 = NO
            [If 1 goto C_WRKREL]
C ENJEMY
      When did it end?
      NOTE TO THE INTERVIEWER: LAST JOB WHILE AT
      [most recent undergraduate school].
      [AS AN UNDERGRADUATE]
      [BACHELOR'S DEGREE ATTAINED: [month]/[year]]
      MONTH (1-12):
      YEAR (1996-2001):
C_WRKREL
      Would you say your job [is/was]...
      1 = Closely related,
      2 = Somewhat related, or
      3 = Not related to your undergraduate major?
C_IMPTED
      Could you have afforded to attend
      [(undergraduate) school/school]
      if you had not worked?
      1 = YES
```

2 = NO

C_AID

[If no enrollment since last interview, goto C_END]

Now, I'd like to ask you about any financial aid you may have received to help pay for your undergraduate education since we last spoke to you.

[Please exclude any aid you have received for your graduate education.]

INTERVIEWER: PLEASE ENTER THE RESPONSES IN THE USER EXIT.

1 = ENTER THE USEREXIT

C_UGLN

Other than any money you may have borrowed from family or friends, how much [have you borrowed/did you borrow] in total for your undergraduate education?

NOTE: COLLECT TOTAL AMOUNT OF UNDERGRADUATE STUDENT LOANS

AMOUNT (RANGE: \$0 - \$150,000):

[If 0, DK or RE, goto C_FAMLN]

C_UGO

How much of the \$[C_UGLN] do you still owe?

ENTER F5 FOR ALL OF IT

AMOUNT (RANGE: \$0 - \$150,000):

C_FAMLN

How much money [have you borrowed/did you borrow] from family and friends to pay for your undergraduate education?

NOTE: COLLECT TOTAL AMOUNT OF UNDERGRADUATE LOANS FROM FAMILY/FRIENDS INCLUDE ONLY MONEY THAT R IS EXPECTED TO REPAY

AMOUNT (RANGE \$0 - 100,000):

[If 0, DK, or RE, goto C_REPAY]

```
C_FAMO
     How much of the $[C_FAMLN] do you still owe?
     ENTER F5 FOR ALL OF IT
     AMOUNT (RANGE: $0 - $100,000):
C REPAY
            [If C_UGLN = 0 or C_UGO = 0, goto C_LIFLNG]
     Are you repaying any education loans?
     [NOTE: INCLUDE BOTH UNDERGRADUATE AND GRADUATE LOANS]
     1 = YES
     2 = NO
            [If 2, DK, or RE, goto C_LIFLNG]
C RPYAMT
     How much do you pay each month on your education loans?
     [NOTE: INCLUDE BOTH UNDERGRADUATE AND GRADUATE LOANS]
     RANGE ($25 - $5,000):
C_RPYPAR
            [If R is over 30 years of age or both parents are deceased,
            goto C LIFLNG]
     Are your parents/guardians helping you to
     repay your education loans?
     0 = PARENTS DECEASED
     1 = YES
     2 = NO
```

C_LIFLNG

[If not enrolled in 1999, goto C_CREDIT]

When you filed your 1999 taxes, did you claim the federal Lifetime Learning Tax Credit?

NOTE: THE LIFETIME LEARNING TAX CREDIT FOR TUITION CAN BE CLAIMED BY CONTINUING JUNIORS, SENIORS, GRADUATE, AND PROFESSIONAL DEGREE STUDENTS AND ADULTS RETURNING TO SCHOOL.

0 = NEVER HEARD OF IT

1 = YES

2 = NO

[If 0, DK, or RE, goto C_END]

C_CREDIT

[If not enrolled in 2000, goto C_CRED2]

[Did you/Did you or are you planning to] claim [it/the federal Lifetime Learning Tax Credit] when you [filed/file] your 2000 taxes?

NOTE: THE LIFETIME LEARNING TAX CREDIT FOR TUITION CAN BE CLAIMED BY CONTINUING JUNIORS, SENIORS, GRADUATE, AND PROFESSIONAL DEGREE STUDENTS AND ADULTS RETURNING TO SCHOOL.

0 = NEVER HEARD OF IT

1 = YES

2 = NO

[If 0, DK, or RE, goto C_END]

C CRED2


[If C_LIFLNG \neq 1 and C_CREDIT \neq 1, goto C_END]


Did the availability of the tax credit help you make the decision to enroll in school?

1 = YES

2 = NO

C_END





```
D_START
            [If has not completed a BA, goto D_LICEN1]
D GRENR1
            [If reported graduate enrollment in section B, goto D_GRSCH1]
      Have you enrolled anywhere since earning your bachelor's
      degree from [most recent undergraduate school]?
      1 = YES
      2 = NO
            [If 1, goto D_GRSCH4]
            [Else, goto D_LICEN1]
D_GRSCH1
      You mentioned earlier that you've enrolled in graduate school
      since earning your bachelor's degree. Where were you enrolled
      most recently?
       0 = NO ADDITIONAL ENROLLMENT
       1 = [preload school 1]
       2 = [preload school 2]
       3 = [preload school 3]
       4 = [preload school 4]
       5 = [preload school 5]
       6 = [preload school 6]
       7 = [school A]
       8 = [school B]
       9 = [school C]
      10 = [school D]
      11 = [school E]
            [If 0, DK or RE, goto D_GRENR4]
D_CURGRD
      Are you enrolled there now?
      1 = YES
      2 = NO
            [If DK or RE, goto D_LICEN1]
```

```
D_DEGVER
      And you told me you
      [are/were not enrolled in a degree program at/
      are/were working on your [post-baccalaureate certificate/master's
      degree/doctoral or professional degree] at]
      [most recent graduate school]. Is that correct?
      1 = YES
      2 = NO
            [If confirmed not enrolled in a degree program, goto D_GRRC1]
            [Else if originally no degree program but not correct, goto
            [Else if confirmed master's program, goto D_GRMS1]
            [Else if confirmed doctoral or professional program, goto
            D GRPRF1]
            [Else if confirmed post-BA certificate program, goto D_GRFT1]
            [Else if displayed degree program is incorrect, goto D_GREN1]
D_GREN1
      At [most recent graduate school], [are/were]
      you enrolled in a formal graduate
      degree program, or just taking classes?
      1 = ENROLLED FOR PROGRAM
      2 = TAKING CLASSES
            [If 2, DK, or RE, goto D_GRRC1]
D_GRDG1
      What [is/was] your degree program at
      [most recent graduate school]?
      5 = POST-BACCALAUREATE CERTIFICATE
      6 = MASTER'S DEGREE (MA, MS, MBA, MFA, MDIV, etc.)
      7 = DOCTORAL OR FIRST-PROFESSIONAL DEGREE (PHD, EDD, JD, MD, DDS, etc.)
            [If 5, DK, or RE, goto D_GRFT1]
            [Else if 6, goto D_GRMS1]
            [Else if 7, goto D_GRPRF1]
```

D_GRMS1

What master's degree [are/were] you working on?

- 1 = MBA BUSINESS ADMINISTRATION
- 2 = MS SCIENCE
- 3 = MA ARTS
- 4 = M.ED EDUCATION
- 5 = MPA PUBLIC ADMINISTRATION
- 6 = MLS LIBRARY SCIENCE
- 7 = MPH PUBLIC HEALTH
- 8 = MFA FINE ARTS
- 9 = MAA APPLIED ARTS
- 10 = MAT TEACHING
- 11 = M.DIV DIVINITY
- 12 = MSW SOCIAL WORK
- 13 = LANDSCAPE ARCHITECTURE
- 14 = PROFESSIONAL MANAGEMENT
- 15 = OTHER MASTERS

[Goto D_GRFT1]

D_GRPRF1

What doctoral or professional degree [are/were] you working on?

| 16 = PHD | 26 = CHIROPRACTIC (DC, DCM) |
|----------------------------|--------------------------------|
| 17 = ED.D - EDUCATION | 27 = DENTISTRY (DDS, DMD) |
| 18 = THD - THEOLOGY | 28 = MEDICINE (MD) |
| 19 = DBA - BUSINESS ADMIN | 29 = OPTOMETRY (OD) |
| 20 = D.ENG - ENGINEERING | 30 = OSTEOPATHIC MEDICINE (DO) |
| 21 = DFA - FINE ARTS | 31 = PHARMACY (PHARM.D) |
| 22 = DPA - PUBLIC ADMIN | 32 = PODIATRY (DPM, POD. D) |
| 23 = DSC/SCD - SCIENCE | 33 = VETERINARY MEDICINE (DVM) |
| 24 = PSYD - PSYCHOLOGY | 34 = LAW (LLB, JD) |
| 25 = OTHER DOCTORAL DEGREE | 35 = THEOLOGY (D.MIN) |

D_GRFT1

At [most recent graduate school], [have you been/were you] enrolled mainly as a full-time or part-time graduate student?

- 1 = MOSTLY FULL-TIME
- 2 = MOSTLY PART-TIME
- 3 = MIX OF FULL- AND PART-TIME

D_GRRP1

Why did you decide to enroll in your graduate program at [most recent graduate school]?

ENTER 0 FOR NO MORE.

- 1 = REQUIRED/RECOMMENDED FOR CAREER CHOICE
- 2 = REQUIRED/RECOMMENDED FOR CAREER ADVANCEMENT
- 3 = UNDECIDED ABOUT CAREER
- 4 = NO JOB PROSPECTS
- 5 = ACADEMIC/PERSONAL INTEREST
- 6 = AVAILABILITY OF AID
- 7 = URGED BY PARENTS/FACULTY/OTHERS
- 8 = MARKETABILITY/FINANCIAL GAIN (MONEY)
- 9 = OTHER

[Goto D_GREMP1]

D_GRRC1

Why did you decide to take classes at [most recent graduate school]?

ENTER 0 FOR NO MORE.

- 1 = REQUIRED/RECOMMENDED FOR CAREER CHOICE
- 2 = REQUIRED/RECOMMENDED FOR CAREER ADVANCEMENT
- 3 = PREPARE FOR GRADUATE SCHOOL
- 4 = PREPARE FOR LICENSING EXAM
- 5 = EXPLORE CAREER OPTIONS
- 6 = ACADEMIC INTEREST/PERSONAL ENRICHMENT
- 7 = KEEP LICENSURE/CERTIFICATION CURRENT
- 8 = MARKETABILITY/FINANCIAL GAIN (MONEY)
- 9 = TO TRANSFER TO ANOTHER SCHOOL/PROGRAM
- 10 = OTHER

D_GREMP1

About how many hours per week [do/did] you work for pay [while you're/when you were last] enrolled at [most recent graduate school]?

NOTE: WHILE WORKING ON [post-baccalaureate certificate/master's Degree doctoral degree/professional degree]

RANGE (0-90):

[If 0, DK, or RE, goto D_GRSCH2]

```
D_GRDWK1
      While you [are/were] enrolled and working,
      would you say you [are/were] primarily...
      1 = A student working to meet expenses or
      2 = An employee who decided to enroll in school?
D GRSCH2
            [If reported only 1 graduate experience in section B,
            goto D_GRENR4]
      Now I'd like to ask you about your graduate work
      [before beginning your [most recent graduate degree]/
      before you enrolled for classes]
      at [most receent undergraduate school].
      Where were you enrolled at that time?
      0 = NO ADDITIONAL ENROLLMENT
       1 = [preload school 1]
       2 = [preload school 2]
       3 = [preload school 3]
       4 = [preload school 4]
       5 = [preload school 5]
       6 = [preload school 6]
       7 = [school A]
       8 = [school B]
       9 = [school C]
      10 = [school D]
      11 = [school E]
            [If 0, DK, or RE, goto D_GREN4]
D GRCUR2
            [If D_GRSCH2 = D_GRSCH1, goto D_GREN2]
      Are you enrolled there now?
      1 = YES
```

2 = NO

```
D_DGVER2
      According to what you told me earlier, you [are/were]
      [not enrolled in a degree program/
      working on your [post-baccalaureate certificate/
      master's degree/doctoral or professional degree]]
      at [graduate school]. Is that correct?
      1 = YES
      2 = NO
            [If confirmed not enrolled in a degree program, goto D_GRRC2]
            [Else if originally no degree program but not correct, goto
            [Else if confirmed master's program, goto D_GRMS2]
            [Else if confirmed doctoral or professional program, goto
             D GRPRF2]
            [Else if confirmed post-BA certificate program, goto D_GRFT2]
            [Else if displayed degree program is incorrect, goto D_GREN2]
D_GREN2
      At [graduate school], [are/were]
      you enrolled in a formal graduate degree program,
      or just taking classes?
      1 = ENROLLED FOR PROGRAM
      2 = TAKING CLASSES
            [If 2, DK, or RE, goto D_GRRC2]
D_GRDG2
      [Which graduate degree [are/were] you working on there?/
      What [is/was] your degree program at [graduate school]?]
      5 = POST-BACCALAUREATE CERTIFICATE
      6 = MASTER'S DEGREE (MA, MS, MBA, MFA, MDIV, etc.)
      7 = DOCTORAL OR FIRST-PROFESSIONAL DEGREE (PHD, EDD, JD, MD, DDS, etc.)
            [If 5, DK, or RE,goto D_GRFT2]
            [Else if 6, goto D_GRMS2]
            [Else if 7, goto D_GRPRF2]
```

D_GRMS2

What master's degree [are/were] you working on?

- 1 = MBA BUSINESS ADMINISTRATION
- 2 = MS SCIENCE
- 3 = MA ARTS
- 4 = M.ED EDUCATION
- 5 = MPA PUBLIC ADMINISTRATION
- 6 = MLS LIBRARY SCIENCE
- 7 = MPH PUBLIC HEALTH
- 8 = MFA FINE ARTS
- 9 = MAA APPLIED ARTS
- 10 = MAT TEACHING
- 11 = M.DIV DIVINITY
- 12 = MSW SOCIAL WORK
- 13 = LANDSCAPE ARCHITECTURE
- 14 = PROFESSIONAL MANAGEMENT
- 15 = OTHER MASTERS

[Goto D_GRFT2]

D GRPRF2

What doctoral or professional degree [are/you] you working on?

- 26 = CHIROPRACTIC (DC, DCM) 16 = PHD17 = ED.D - EDUCATION 27 = DENTISTRY (DDS, DMD)
- 18 = THD THEOLOGY 28 = MEDICINE (MD)
- 19 = DBA BUSINESS ADMIN 29 = OPTOMETRY (OD)
- 20 = D.ENG ENGINEERING 30 = OSTEOPATHIC MEDICINE (DO)
- 21 = DFA FINE ARTS 31 = PHARMACY (PHARM.D)
- 22 = DPA PUBLIC ADMIN
- 32 = PODIATRY (DPM, POD. D) 33 = VETERINARY MEDICINE (DVM) 23 = DSC/SCD - SCIENCE
- 24 = PSYD PSYCHOLOGY 34 = LAW (LLB, JD)
- 25 = OTHER DOCTORAL DEGREE 35 = THEOLOGY (D.MIN)

D GRFT2

At [graduate school], [have you been/were you] enrolled mainly as a full-time or part-time student?

- 1 = MOSTLY FULL-TIME
- 2 = MOSTLY PART-TIME
- 3 = MIX OF FULL- AND PART-TIME

D_GRRP2 Why did you decide to enroll in your graduate program at [graduate school]? ENTER 0 FOR NO MORE. 1 = REQUIRED/RECOMMENDED FOR CAREER CHOICE 2 = REQUIRED/RECOMMENDED FOR CAREER ADVANCEMENT 3 = UNDECIDED ABOUT CAREER 4 = NO JOB PROSPECTS 5 = ACADEMIC/PERSONAL INTEREST 6 = AVAILABILITY OF AID 7 = URGED BY PARENTS/FACULTY/OTHERS 8 = MARKETABILITY/FINANCIAL GAIN (MONEY) 9 = OTHER[Goto D_GREMP2] D_GRRC2 Why did you decide to take classes at [graduate school]? ENTER 0 FOR NO MORE. 1 = REQUIRED/RECOMMENDED FOR CAREER CHOICE 2 = REQUIRED/RECOMMENDED FOR CAREER ADVANCEMENT 3 = PREPARE FOR GRADUATE SCHOOL 4 = PREPARE FOR LICENSING EXAM 5 = EXPLORE CAREER OPTIONS 6 = ACADEMIC INTEREST/PERSONAL ENRICHMENT 7 = KEEP LICENSURE/CERTIFICATION CURRENT 8 = MARKETABILITY/FINANCIAL GAIN (MONEY) 9 = TO TRANSFER TO ANOTHER SCHOOL/PROGRAM 10 = OTHERD_GREMP2 About how many hours per week [do/did]

```
you work for pay [while you're/when you were last]
enrolled at [graduate school]?
NOTE: WHILE WORKING ON [post-baccalaureate certificate/master's
 degree doctoral degree/professional degree]
RANGE (0-90):
      [If 0, DK, or RE, goto D_GRSCH3]
```

D_GRDWK2

```
While you [are/were] enrolled and working, would you say you [are/were] primarily...
```

- 1 = A student working to meet expenses or
- 2 = An employee who decided to enroll in school?

D GRSCH3

[If reported only 2 graduate experience in section B, goto D_GRENR4]

Now I'd like to ask you about your graduate work before [beginning your [graduate degree]/you enrolled for classes] at [graduate school].

Where were you enrolled at that time?

0 = NO ADDITIONAL ENROLLMENT

- 1 = [preload school 1]
- 2 = [preload school 2]
- 3 = [preload school 3]
- 4 = [preload school 4]
- 5 = [preload school 5]
- 6 = [preload school 6]
- 7 = [school A]
- 8 = [school B]
- 9 = [school C]
- 10 = [school D]
- 11 = [school E]

[If 0, DK, or RE, goto D_GREN4]

D_GRCUR3

[If D_GRSCH3 = D_GRSCH1 or D_GRSCH3 = D_GRSCH2, goto D_GREN3]

Are you enrolled there now?

- 1 = YES
- 2 = NO

```
D_DGVER3
      According to what you told me earlier, you [are/were]
      [not enrolled in a degree program/
      working on your [post-baccalaureate certificate/
      master's degree/doctoral or professional degree]]
      at [graduate school]. Is that correct?
      1 = YES
      2 = NO
            [If confirmed not enrolled in a degree program, goto D_GRRC3]
            [Else if originally no degree program but not correct, goto
            [Else if confirmed master's program, goto D_GRMS3]
            [Else if confirmed doctoral or professional program, goto
             D GRPRF3]
            [Else if confirmed post-BA certificate program, goto D_GRFT3]
            [Else if displayed degree program is incorrect, goto D_GREN3]
D_GREN3
      At [graduate school] [are/were]
      you enrolled in a formal graduate degree program,
      or just taking classes?
      1 = ENROLLED FOR PROGRAM
      2 = TAKING CLASSES
            [If 2, DK, or RE, goto D_GRRC3]
D_GRDG3
      [Which graduate degree [are/were] you working on there?/
      What [is/was] your degree program at [graduate school]?
      5 = POST-BACCALAUREATE CERTIFICATE
      6 = MASTER'S DEGREE (MA, MS, MBA, MFA, MDIV, etc.)
      7 = DOCTORAL OR FIRST-PROFESSIONAL DEGREE (PHD, EDD, JD, MD, DDS, etc.)
            [If 5, DK, or RE, goto D_GRFT3]
            [Else if 6, goto D_GRMS3]
            [Else if 7, goto D_GRPRF3]
```

D_GRMS3

What master's degree [are/were] you working on?

- 1 = MBA BUSINESS ADMINISTRATION
- 2 = MS SCIENCE
- 3 = MA ARTS
- 4 = M.ED EDUCATION
- 5 = MPA PUBLIC ADMINISTRATION
- 6 = MLS LIBRARY SCIENCE
- 7 = MPH PUBLIC HEALTH
- 8 = MFA FINE ARTS
- 9 = MAA APPLIED ARTS
- 10 = MAT TEACHING
- 11 = M.DIV DIVINITY
- 12 = MSW SOCIAL WORK
- 13 = LANDSCAPE ARCHITECTURE
- 14 = PROFESSIONAL MANAGEMENT
- 15 = OTHER MASTERS

[Goto D_GRFT3]

D_GRPRF3

What doctoral or professional degree [are/were] you working on?

| 16 | = | PHD | 26 = | CHIROPRACTIC (DC, DCM) |
|----|---|-----------------------|------|---------------------------|
| 17 | = | ED.D - EDUCATION | 27 = | DENTISTRY (DDS, DMD) |
| 18 | = | THD - THEOLOGY | 28 = | MEDICINE (MD) |
| 19 | = | DBA - BUSINESS ADMIN | 29 = | OPTOMETRY (OD) |
| 20 | = | D.ENG - ENGINEERING | 30 = | OSTEOPATHIC MEDICINE (DO) |
| 21 | = | DFA - FINE ARTS | 31 = | PHARMACY (PHARM.D) |
| 22 | = | DPA - PUBLIC ADMIN | 32 = | PODIATRY (DPM, POD. D) |
| 23 | = | DSC/SCD - SCIENCE | 33 = | VETERINARY MEDICINE (DVM) |
| 24 | = | PSYD - PSYCHOLOGY | 34 = | LAW (LLB, JD) |
| 25 | = | OTHER DOCTORAL DEGREE | 35 = | THEOLOGY (D.MIN) |

D_GRFT3

At [graduate school], [have you been/were you] enrolled mainly as a full-time or part-time student?

- 1 = MOSTLY FULL-TIME
- 2 = MOSTLY PART-TIME
- 3 = MIX OF FULL- AND PART-TIME

D_GRRP3

Why did you decide to enroll in your graduate program at [graduate school]?

ENTER 0 FOR NO MORE.

- 1 = REQUIRED/RECOMMENDED FOR CAREER CHOICE
- 2 = REQUIRED/RECOMMENDED FOR CAREER ADVANCEMENT
- 3 = UNDECIDED ABOUT CAREER
- 4 = NO JOB PROSPECTS
- 5 = ACADEMIC/PERSONAL INTEREST
- 6 = AVAILABILITY OF AID
- 7 = URGED BY PARENTS/FACULTY/OTHERS
- 8 = MARKETABILITY/FINANCIAL GAIN (MONEY)
- 9 = OTHER

[Goto D_GREMP3]

D_GRRC3

Why did you decide to take classes at [graduate school]?

ENTER 0 FOR NO MORE.

- 1 = REQUIRED/RECOMMENDED FOR CAREER CHOICE
- 2 = REQUIRED/RECOMMENDED FOR CAREER ADVANCEMENT
- 3 = PREPARE FOR GRADUATE SCHOOL
- 4 = PREPARE FOR LICENSING EXAM
- 5 = EXPLORE CAREER OPTIONS
- 6 = ACADEMIC INTEREST/PERSONAL ENRICHMENT
- 7 = KEEP LICENSURE/CERTIFICATION CURRENT
- 8 = MARKETABILITY/FINANCIAL GAIN (MONEY)
- 9 = TO TRANSFER TO ANOTHER SCHOOL/PROGRAM
- 10 = OTHER

D_GREMP3

About how many hours per week [do/did] you work for pay [while you're/when you were last] enrolled at [graduate school]?

NOTE: WHILE WORKING ON [post-baccalaureate certificate/master's degree doctoral degree/professional degree]

RANGE (0-90):

[If 0, DK, or RE, goto D_GRENR4]

D_GRDWK3 While you [are/were] enrolled and working, would you say you [are/were] primarily... 1 = A student working to meet expenses or 2 = An employee who decided to enroll in school? D GRENR4 Have you enrolled anywhere else since earning your bachelor's degree? KNOWN GRADUATE SCHOOLS (AND DEGREE) [most recent graduate school] [graduate degree] [graduate school] [graduate degree] [graduate school] [graduate degree] 1 = YES2 = NO[If 2, DK, or RE, goto D_LICEN1] D_GRSCH4 Where have you enrolled? 1 = [preload school 1] 2 = [preload school 2] 3 = [preload school 3] 4 = [preload school 4] 5 = [preload school 5] 6 = [preload school 6] 7 = [school A] 8 = [school B]9 = [school C]10 = [school D] 11 = [school E] [If DK or RE, goto D_LICEN1] D_GRCUR4 [If D_GRSCH4 = D_GRSCH1 or D_GRSCH4 = D_GRSCH2 or D_GRSCH4 = D_GRSCH3, goto D_GREN4] Are you enrolled there now?

1 = YES2 = NO

```
D_DGVER4
      According to what you told me earlier, you [are/were]
      [not enrolled in a degree program/
      working on your [certificate/associate's degree/
      bachelor's degree/post-baccalaureate certificate/
      master's degree/doctoral or professional degree]]
      at [post-BA school]. Is that correct?
      1 = YES
      2 = NO
            [If confirmed not enrolled in a degree program, goto D_GRRC4]
            [Else if originally no degree program but not correct, goto
             D_GRDG4]
            [Else if confirmed master's program, goto D_GRMS4]
            [Else if confirmed doctoral or professional program, goto
             D GRPRF4]
            [Else if confirmed post-BA certificate program, goto D_GRFT4]
            [Else if confirmed undergraduate program, goto D_GRFT4]
            [Else if displayed degree program is incorrect, goto D_GREN4]
D GREN4
      At [post-BA school], [are/were]
      you enrolled in a formal undergraduate or graduate
      degree program, or just taking classes?
      1 = ENROLLED FOR PROGRAM
      2 = TAKING CLASSES
            [If 2, DK, or RE, goto D_GRRC4]
D GRDG4
      What [is/was] your degree program at
      [post-BA school]?
      UNDERGRADUATE
      1 = CERTIFICATE
      2 = ASSOCIATE'S DEGREE (AS,AA)
      3 = BACHELOR'S DEGREE (BA, BS, BFA, etc.)
      GRADUATE
      5 = POST-BACCALAUREATE CERTIFICATE
      6 = MASTER'S DEGREE (MA,MS,MBA,MFA,MDIV,etc.)
      7 = DOCTORAL OR FIRST-PROFESSIONAL DEGREE (PHD, EDD, JD, MD, DDS, etc.)
            [If 1-3, 5, DK, or RE, goto D_GRFT4]
            [Else if 6, goto D GRMS4]
```

[Else if 7, goto D GRPRF4]

$D_{\tt GRMS4}$

What master's degree [are/were] you working on?

- 1 = MBA BUSINESS ADMINISTRATION
- 2 = MS SCIENCE
- 3 = MA ARTS
- 4 = M.ED EDUCATION
- 5 = MPA PUBLIC ADMINISTRATION
- 6 = MLS LIBRARY SCIENCE
- 7 = MPH PUBLIC HEALTH
- 8 = MFA FINE ARTS
- 9 = MAA APPLIED ARTS
- 10 = MAT TEACHING
- 11 = M.DIV DIVINITY
- 12 = MSW SOCIAL WORK
- 13 = LANDSCAPE ARCHITECTURE
- 14 = PROFESSIONAL MANAGEMENT
- 15 = OTHER MASTERS

[Goto D_GRFT4]

D_GRPRF4

What doctoral or professional degree [are/were] you working on?

| 16 | = | PHD | 26 = | CHIROPRACTIC (DC, DCM) |
|----|---|-----------------------|------|---------------------------|
| 17 | = | ED.D - EDUCATION | 27 = | DENTISTRY (DDS, DMD) |
| 18 | = | THD - THEOLOGY | 28 = | MEDICINE (MD) |
| 19 | = | DBA - BUSINESS ADMIN | 29 = | OPTOMETRY (OD) |
| 20 | = | D.ENG - ENGINEERING | 30 = | OSTEOPATHIC MEDICINE (DO) |
| 21 | = | DFA - FINE ARTS | 31 = | PHARMACY (PHARM.D) |
| 22 | = | DPA - PUBLIC ADMIN | 32 = | PODIATRY (DPM, POD. D) |
| 23 | = | DSC/SCD - SCIENCE | 33 = | VETERINARY MEDICINE (DVM) |
| 24 | = | PSYD - PSYCHOLOGY | 34 = | LAW (LLB, JD) |
| 25 | = | OTHER DOCTORAL DEGREE | 35 = | THEOLOGY (D.MIN) |
| | | | | |

D_GRFT4

At [post-BA school], [have you been/were you] enrolled mainly as a full-time or part-time student?

- 1 = MOSTLY FULL-TIME
- 2 = MOSTLY PART-TIME
- 3 = MIX OF FULL- AND PART-TIME

D_GRRP4

Why did you decide to enroll in your [certificate/associate's degree/bachelor's degree/graduate] program at [post-BA school]?

ENTER 0 FOR NO MORE.

- 1 = REQUIRED/RECOMMENDED FOR CAREER CHOICE
- 2 = REQUIRED/RECOMMENDED FOR CAREER ADVANCEMENT
- 3 = UNDECIDED ABOUT CAREER
- 4 = NO JOB PROSPECTS
- 5 = ACADEMIC/PERSONAL INTEREST
- 6 = AVAILABILITY OF AID
- 7 = URGED BY PARENTS/FACULTY/OTHERS
- 8 = MARKETABILITY/FINANCIAL GAIN (MONEY)
- 9 = OTHER

[Goto D_GREMP4]

D_GRRC4

Why did you decide to take classes at [post-BA school]?

ENTER 0 FOR NO MORE.

- 1 = REQUIRED/RECOMMENDED FOR CAREER CHOICE
- 2 = REQUIRED/RECOMMENDED FOR CAREER ADVANCEMENT
- 3 = PREPARE FOR GRADUATE SCHOOL
- 4 = PREPARE FOR LICENSING EXAM
- 5 = EXPLORE CAREER OPTIONS
- 6 = ACADEMIC INTEREST/PERSONAL ENRICHMENT
- 7 = KEEP LICENSURE/CERTIFICATION CURRENT
- 8 = MARKETABILITY/FINANCIAL GAIN (MONEY)
- 9 = OTHER

D_GREMP4

About how many hours per week [do/did] you work for pay while [you're/you were] enrolled at [post-BA school]?

RANGE (0-90):

[If 0, DK, or RE, goto D_LICEN1]

D_GRDWK4

While you [are/were] enrolled and working, would you say you [are/were] primarily...

- 1 = A student working to meet expenses or
- 2 = An employee who decided to enroll in school?

D_LICEN1

Do you hold an occupational license that was required by the federal, state, or local government before you could practice in a profession?

1 = YES 2 = NO

[If 2, DK, or RE, goto D_CERTF1]

D_LICSP1

What license do you hold?

D_LIC1

PLEASE CODE LICENSE [D_LICSP1]

| 1 | = | AGRICULTURE/FORESTRY/PEST | 13 | = | EDUCATION/LIBRARY/ADMIN |
|----|---|-------------------------------|----|---|-----------------------------------|
| 2 | = | ARCHITECTURE | 14 | = | COSMETOLOGY/BEAUTICIAN/BARBER |
| 3 | = | CONSTRUCTION/REPAIR | 15 | = | PERSONAL SERVICES (MASSAGE, ETC.) |
| 4 | = | ENGINEER/ENGR IN TRAINING | 16 | = | SOCIAL WORK/THERAPY/COUNSELING |
| 5 | = | MECHANIC - AUTO/AIR | 17 | = | PHYSICIAN/DENTIST/PHARMACIST |
| 6 | = | TRANSPORTATION | 18 | = | CHIROPRAC/OPTOMETRIST/PODIATRIST |
| 7 | = | COMMUNICATIONS/BROADCAST | 19 | = | NURSING/MIDWIFE/PHYS ASST |
| 8 | = | REAL ESTATE | 20 | = | MED/DENT TECH/THERAPY |
| 9 | = | INSURANCE/UNDERWRITING | 21 | = | EMT/PARAMEDIC |
| 10 | = | CPA/AUDITOR/BROKER | 22 | = | OTHER HEALTH |
| 11 | = | LAW/MEDIATION | 23 | = | VETERINARIAN/VET TECH |
| 12 | = | PUBLIC SAFETY/LAW ENFORCEMENT | 24 | = | OTHER |

D LICM1

About how much time was required for you to prepare for your license?

INCLUDE ANY ADDITIONAL COURSE WORK, APPRENTICESHIP/INTERNSHIP, OR PREPARATION BEYOND THE FORMAL DEGREE PROGRAM TO OBTAIN THE LICENSE. EXCLUDE CLASS TIME NOT DIRECTLY RELATED TO OBTAINING/TESTING FOR THE LICENSE.

ENTER AMOUNT: RANGE (0-100,000)

RECORD THE TIME SCALE OF THE AMOUNT. (FOR EXAMPLE: 2 MONTHS)

- 1 = HOURS
- 2 = DAYS
- 3 = WEEKS
- 4 = MONTHS
- 5 = YEARS

D_LICEN2

Do you hold any other occupational license that was required by the federal, state, or local government before you could practice in a profession?

1 = YES 2 = NO

[If 2, DK, or RE, goto D_CERTF1]

D_LICSP2

What license do you hold?

D_LIC2

PLEASE CODE LICENSE [D_LICSP2]

| 1 | = | AGRICULTURE/FORESTRY/PEST | 13 | = | EDUCATION/LIBRARY/ADMIN |
|----|---|---------------------------|----|---|-----------------------------------|
| 2 | = | ARCHITECTURE | 14 | = | COSMETOLOGY/BEAUTICIAN/BARBER |
| 3 | = | CONSTRUCTION/REPAIR | 15 | = | PERSONAL SERVICES (MASSAGE, ETC.) |
| 4 | = | ENGINEER/ENGR IN TRAINING | 16 | = | SOCIAL WORK/THERAPY/COUNSELING |
| 5 | = | MECHANIC - AUTO/AIR | 17 | = | PHYSICIAN/DENTIST/PHARMACIST |
| 6 | = | TRANSPORTATION | 18 | = | CHIROPRAC/OPTOMETRIST/PODIATRIST |
| 7 | = | COMMUNICATIONS/BROADCAST | 19 | = | NURSING/MIDWIFE/PHYS ASST |
| 8 | = | REAL ESTATE | 20 | = | MED/DENT TECH/THERAPY |
| 9 | = | INSURANCE/UNDERWRITING | 21 | = | EMT/PARAMEDIC |
| 10 | = | CPA/AUDITOR/BROKER | 22 | = | OTHER HEALTH |
| 11 | = | LAW/MEDIATION | 23 | = | VETERINARIAN/VET TECH |

D LICM2

About how much time was required for you to prepare for your license?

12 = PUBLIC SAFETY/LAW ENFORCEMENT 24 = OTHER

INCLUDE ANY ADDITIONAL COURSE WORK, APPRENTICESHIP/INTERNSHIP, OR PREPARATION BEYOND THE FORMAL DEGREE PROGRAM TO OBTAIN THE LICENSE. EXCLUDE CLASS TIME NOT DIRECTLY RELATED TO OBTAINING/TESTING FOR THE LICENSE.

ENTER AMOUNT: RANGE (0-100,000)

RECORD THE TIME SCALE OF THE AMOUNT. (FOR EXAMPLE: 2 MONTHS)

- 1 = HOURS
- 2 = DAYS
- 3 = WEEKS
- 4 = MONTHS
- 5 = YEARS

D_CERTF1

Do you hold professional certification in an occupational area?

(By professional certification, I mean certification that allows you to qualify for or advance in an occupational area, but is not required by law before you can actually begin work.)

1 = YES2 = NO

[If 2, DK, or RE goto D_LIFLNG]

D CERSP1

What certification do you hold?

D_CERT1

PLEASE CODE CERTIFICATION [D_CERSP1]

1 = AGRICULTURE/FORESTRY/WILDLIFE 13 = AUTOMOTIVE/MECHANIC REPAIR 2 = ARCHIT/CONSTRUCTION/BLDG 14 = ELECTRONICS/ELECTRONICS REPAIR 3 = BUSINESS/PURCHASING/MNGMT 15 = ENGINEERING TECHNICIAN 4 = HUMAN REL/BENEFITS 16 = MANUFACTURING 5 = FINANCIAL 17 = WELDING/STONE/BLDG CRAFTSMAN 6 = INSURANCE 18 = JEWELRY/WATCH/LENS CRAFTSMAN 7 = COMMUNICATIONS/BROADCAST 19 = PROFESSIONAL ARTS/PHOTOGRAPHY 8 = VENDOR-SPECIFIC COMPUTER TECH 20 = FITNESS/PERSONAL TRAINING/SPORTS 21 = MEDICAL/DENTAL 9 = OTHER COMPUTER TECH 10 = OTHER BUSINESS TECH (COPIER) 22 = OTHER HEALTH-RELATED 11 = LAW/PUBLIC SAFETY 23 = CHILD CARE/TEACHER AIDE 24 = OTHER12 = FOOD SERVICES

D_CRORG1

Were you certified by an industry, a company, or some other organization?

1 = INDUSTRY 2 = COMPANY 3 = OTHER

D_CERTM1 Ab

About how much time was required for you to prepare for your certification?

INCLUDE ANY ADDITIONAL COURSE WORK, APPRENTICESHIP/INTERNSHIP, OR PREPARATION BEYOND THE FORMAL DEGREE PROGRAM TO OBTAIN THE CERTIFICATION. EXCLUDE CLASS TIME NOT DIRECTLY RELATED TO OBTAINING/TESTING FOR THE CERTIFICATION.

ENTER AMOUNT: RANGE (0-100,000)

RECORD THE TIME SCALE OF THE AMOUNT. (FOR EXAMPLE: 2 MONTHS)

- 1 = HOURS
- 2 = DAYS
- 3 = WEEKS
- 4 = MONTHS
- 5 = YEARS

D_CERRQ1

Was this certification required by your employer for entry into your expected career?

1 = YES

2 = NO

[If 1, DK, or RE, goto D_CERTF2]

D_CERNO1

COLLECT UP TO 3 RESPONSES

ENTER 0 FOR NO MORE REASONS

Why did you take the certification exam?

- 1 = BETTER OPPORTUNITIES/ADVANCEMENT IN JOB
- 2 = CHANGE CAREERS
- 3 = INCREASED INCOME
- 4 = PERSONAL INTEREST
- 5 = OTHER

D_CERTF2

Do you hold any other professional certification in an occupational area?

1 = YES

2 = NO

[If 2, DK, or RE, goto D LIFLNG]

D_CERSP2

What certification do you hold?

D CERT2

PLEASE CODE CERTIFICATION [D CERSP2]

1 = AGRICULTURE/FORESTRY/WILDLIFE 13 = AUTOMOTIVE/MECHANIC REPAIR 2 = ARCHIT/CONSTRUCTION/BLDG 14 = ELECTRONICS/ELECTRONICS REPAIR 3 = BUSINESS/PURCHASING/MNGMT 15 = ENGINEERING TECHNICIAN 4 = HUMAN REL/BENEFITS 16 = MANUFACTURING 5 = FINANCIAL 17 = WELDING/STONE/BLDG CRAFTSMAN 6 = INSURANCE 18 = JEWELRY/WATCH/LENS CRAFTSMAN 7 = COMMUNICATIONS/BROADCAST 19 = PROFESSIONAL ARTS/PHOTOGRAPHY 8 = VENDOR-SPECIFIC COMPUTER TECH 20 = FITNESS/PERSONAL TRAINING/SPORTS 9 = OTHER COMPUTER TECH 21 = MEDICAL/DENTAL 10 = OTHER BUSINESS TECH (COPIER) 22 = OTHER HEALTH-RELATED 11 = LAW/PUBLIC SAFETY 23 = CHILD CARE/TEACHER AIDE 24 = OTHER 12 = FOOD SERVICES

D_CRORG2

Were you certified by an industry, a company, or some other organization?

1 = INDUSTRY 2 = COMPANY 3 = OTHER

D_CERTM2

About how much time was required for you to prepare for your certification?

INCLUDE ANY ADDITIONAL COURSE WORK, APPRENTICESHIP/INTERNSHIP, OR PREPARATION BEYOND THE FORMAL DEGREE PROGRAM TO OBTAIN THE CERTIFICATION. EXCLUDE CLASS TIME NOT DIRECTLY RELATED TO OBTAINING/TESTING FOR THE CERTIFICATION.

ENTER AMOUNT: RANGE (0-100,000)

RECORD THE TIME SCALE OF THE AMOUNT. (FOR EXAMPLE: 2 MONTHS)

1 = HOURS 2 = DAYS 3 = WEEKS 4 = MONTHS 5 = YEARS

D_CERRQ2

Was this certification required by your employer for entry into your expected career?

1 = YES

2 = NO

[If 1, DK, or RE, goto D_LIFLNG]

D_CERNO2

COLLECT UP TO 3 RESPONSES ENTER 0 FOR NO MORE REASONS

Why did you take the certification exam?

- 1 = BETTER OPPORTUNITIES/ADVANCEMENT IN JOB/CAREER
- 2 = CHANGE CAREERS
- 3 = INCREASED INCOME
- 4 = PERSONAL INTEREST
- 5 = OTHER

D LIFLNG

[If asked about Lifetime Learning tax credit in section C, goto D_END]

[If no post-BA enrollment, goto D_END]

When you filed your 1999 taxes, did you claim the federal Lifetime Learning tax credit?

- 0 = NEVER HEARD OF IT
- 1 = YES
- 2 = NO

NOTE: THE LIFETIME LEARNING TAX CREDIT FOR TUITION CAN BE CLAIMED BY CONTINUING JUNIORS, SENIORS, GRADUATE, AND PROFESSIONAL DEGREE STUDENTS AND ADULTS RETURNING TO SCHOOL.

[If 0, DK, or RE, goto D_END]

D_CREDIT

Did you or are you planning to claim it when you file your 2000 taxes?

NOTE: THE LIFETIME LEARNING TAX CREDIT FOR TUITION CAN BE CLAIMED BY CONTINUING JUNIORS, SENIORS, GRADUATE, AND PROFESSIONAL DEGREE STUDENTS AND ADULTS RETURNING TO SCHOOL.

- 1 = YES
- 2 = NO

D_CRED2

[If $D_CREDIT \neq 1$ and $D_LIFLNG \neq 1$, goto D_END]


Did the availability of the tax credit help you make the decision to enroll in school?


1 = YES

2 = NO

D_END

This page is intentionally left blank





```
E_START
            [If currently enrolled (undergraduate or graduate)
             and primarily a student, goto E_END]
E CUREMP
      Are you currently employed?
      1 = YES
      2 = NO
            [If 2, DK, or RE, goto E_SEARCH]
E_NUMNOW
            [If currently enrolled as an undergraduate and C_NUMJOB > 0,
             goto E_MULTJB]
      How many jobs do you have (currently)?
      Range (1-9):
            [If 1, goto E_CUROCC]
E_MULTJB
            [If currently enrolled as an undergraduate and C_NUMJOB \le 1,
             goto E CUROCC]
      [You told me earlier that you have more than one job./
      Since you have more than one job, ]
      I'd like you to focus on the one job in which you work
      the most hours per week.
E_CUROCC
      What is your job title?
      JOB TITLE:
            [If DK or RE, goto E_CUREDR]
E_CURDTY
      What do you do as a/an [E_CUROCC]?
```

```
E_CUROC
     Occupation/duties string:
        [E_CUROCC + E_CURDTY]
     INTERVIEWER: SELECT THE PROPER OCCUPATION CODE
     IN THE FOLLOWING USEREXIT.
     1 = ENTER OCCUPATION USER EXIT
E_CURSLF
      As a/an [E_CUROCC],
      are you self-employed, or are you working for someone else?
      1 = SELF (SELF-EMPLOYED)
      2 = SOMEONE ELSE
            [If 1, goto E_CINRAW]
E_CPBPRV
          [If self-employed goto E_CINRAW]
      Are you working for...
      READ OPTIONS AS NEEDED.
      1 = A private, for profit company?
      2 = A NONPROFIT OR PRIVATE, NOT-FOR-PROFIT COMPANY
      3 = A LOCAL GOVERNMENT
      4 = A STATE GOVERNMENT
      5 = THE FEDERAL GOVERNMENT (INCLUDING CIVILIAN EMPLOYEES
            OF THE MILITARY)
      6 = THE MILITARY (INCLUDING THE NATIONAL GUARD)
            [If 3-6, DK, or RE, goto E_CUREDR]
E_CINRAW
      What industry or type of business do you work in?
      (What type of company do you work for?)
```

```
E_CIN
     Industry string:
     [E_CINRAW]
     INTERVIEWER: SELECT THE PROPER INDUSTRY CODE IN THE FOLLOWING
     SCREENS OF THE USEREXIT
     1 = ENTER INDUSTRY USER EXIT
E_CUREDR
            [If currently enrolled as an undergraduate and C_WRKREL > 0,
             goto E_CUREDV]
            [If C_STLWRK = 1 and C_WRKREL > 0, goto E_CUREDV]
      Is your job as a/an [E_CUROCC]
      1 = Closely related,
      2 = Somewhat related, or
      3 = Not related to the classes you took
          at [most recent undergraduate school]?
E CUREDV
            [If self-employed goto E_CURHRS]
      Was a degree (such as a bachelor's or associate's
      degree) or a postsecondary certificate required by
      your employer as a condition for working as a/an
      [E_CUROCC]?
      1 = YES
      2 = NO
E_CURHRS
            [If currently enrolled as an undergraduate and C_ENRHRS > 0,
             goto E_CURINC]
      In your job [as a/an [E_CUROCC]],
      about how many hours do you work each week?
      HOURS (RANGE: 1-80):
```

```
E_CURINC
          [If currently enrolled as an undergraduate and C_ ENRWAG > 0,
           goto E_CURBEN]
     For your current job, about how much do you earn
     annually, before taxes and other deductions?
     NOTE: IF RESPONDENT DOES NOT KNOW THEIR YEARLY SALARY,
     PRESS F3 TO ENTER AN HOURLY/WEEKLY/MONTHLY AMOUNT.
     RANGE ($1 - $999,999): $
          [If F3/DK goto E_SALEST]
          [Else goto E_CURBEN]
E SALEST
     Can you tell me your hourly, weekly, or monthly wage?
     INTERVIEWER: ENTER THE AMOUNT PER UNIT OF TIME
     THAT THE RESPONDENT GIVES.
     RANGE ($0.00 - $999,999.00): $
     1 = HOURLY
     2 = WEEKLY
     3 = TWICE MONTHLY / EVERY 2 WEEKS
     4 = MONTHLY
     5 = ANNUALLY
E_CURBEN
          [If self-employed, goto E_CURMY]
     Next, I'd like to ask you some questions about your benefits.
     Does your employer provide you with...
     ENTER 1 = YES, 2 = NO
     Medical insurance?.....
     Dental, optical, or other health
        insurance?.....
     Life insurance?.....
     Retirement or other financial benefits,
        such as a 401(k)/403(b)?...........
     Stock options?.....
     Flexible spending accounts?.....
     Employee discount?....
     Childcare facility or subsidy?.....
     Transit subsidy?.....
     Fitness facility or subsidy?.....
     Employee assistance (COUNSELING/LEGAL)?...
```

E_CURDSC

Please tell me which of the following statements best describes your job (as a/an [E_CUROCC]):

- 1 = Someone else decides what you do and how you do it.
- 2 = Someone else decides what you do, but you decide how you do it.
- 3 = You have some freedom in deciding
 what you do and how you do it.
- 4 = You are basically your own boss.

E_CURSAT

Please tell me whether or not you are satisfied with each of the following in your current job:

1 = YES (SATISFIED) 2 = NO (NOT SATISFIED)

E_CURDES

Would you consider your current job to be the start of your career in this occupation or industry?

1 = YES

2 = NO

[If 1 or RE, goto E_CURTRN]

Since it isn't the start of your career, how would you describe it?

NOTE TO INTERVIEWER: READ OPTIONS ONLY AS NECESSARY

- 1 = WORKING WHILE DECIDING ON YOUR FUTURE EDUCATION OR CAREER?
- 2 = JUST PAYING THE BILLS?
- 3 = CONTINUING IN THE JOB YOU HELD BEFORE YOU LEFT SCHOOL?
- 4 = CONTINUING IN YOUR CAREER IN THIS OCCUPATION OR INDUSTRY?
- 5 = WORKING TO PREPARE FOR GRADUATE SCHOOL?
- 6 = DOING WHAT YOU WANT TO DO?
- 7 = EXPLORING CAREER OPTIONS?
- 8 = IS THE ONLY JOB AVAILABLE?
- 9 = OTHER

YEAR (1920-2001):

```
E_CURTRN
      During the last three months, have you
      participated in any training related to
      your job [as a/an [E_CUROCC]]?
      1 = YES
      2 = NO
            [If 2, DK, or RE, goto E_CURMY]
E_CURTRL
      Did your job-related training take place at
      your work place or away from your work place?
      1 = AT WORKPLACE
      2 = AWAY FROM WORK PLACE (OFF-SITE)
      3 = BOTH
E_CURTRH
      About how much time have you spent in job-related
      training in the last three months?
      ENTER AMOUNT:
      RANGE (1-520):
      INTERVIEWER: RECORD THE TIME SCALE OF THE AMOUNT.
                        (FOR EXAMPLE: 2 MONTHS)
      1 = HOURS
      2 = DAYS
      3 = WEEKS
      4 = MONTHS
E_CURMY
      When did you first start your current job?
      MONTH (1-12):
```

E_CURSRH

[If self-employed, goto E_SEARCH]

What were some of the things you did to look for a job back then? CODE UP TO 3 RESPONSES -- ENTER 0 FOR NONE OR NO MORE

- 1 = USED SCHOOL'S PLACEMENT OFFICE (REFERRAL, POSTED JOB NOTICE)
- 2 = RESPONDED TO INTERNET/WWW JOB NOTICE ANY SOURCE
- 3 = RESPONDED TO NEWSPAPER/OTHER ADVERTISEMENT
- 4 = SENT OUT RESUME/CONTACTED EMPLOYERS DIRECTLY
- 5 = NETWORKED WITH FRIENDS, RELATIVES, OR ACQUAINTANCES
- 6 = TALKED TO FACULTY/STAFF
- 7 = ATTENDED RECRUITING FAIRS, PROFESSIONAL MEETINGS
- 8 = VISITED UNEMPLOYMENT OFFICE, EMPLOYMENT COMMISSION POSTING/REFERRAL
- 9 = CONTACTED EMPLOYMENT AGENCY/PROFESSIONAL RECRUITER
- 10 = VOLUNTEERED
- 11 = OTHER

E_CURSR2

Which one job search activity led to your current job?

[Display responses chosen for E_CURSRH]

E_CURREL

Did you have to relocate more than 50 miles for your current job?

- 1 = YES
- 2 = NO

[If 2, DK, or RE, goto E_SEARCH]

E_CURDST

About how many miles did you have to move?

NOTE: IF R DOES NOT KNOW THE NUMBER OF MILES, PROBE FOR AN ESTIMATE. SEE HELP TEXT FOR SUGGESTED PROBE OR HOW TO ESTIMATE.

RANGE (51 - 5,000):

```
E_CURRLB
            [If self-employed goto E_SEARCH]
      Did your employer pay your moving costs?
      1 = YES
      2 = NO
E_SEARCH
            [If currently employed, goto E_NWSRCH]
      Are you currently looking for a job?
      1 = YES
      2 = NO
            [If 1, goto E_JBSRH]
            [Else, goto E_CURFST]
E NWSRCH
      Even though you're currently employed, are
      you actively looking for a different job?
      1 = YES
      2 = NO
            [If 2, DK, or RE, goto E_CURFST]
E_JBSRH
      What are some of the things you've been doing to find a job?
      CODE UP TO 3 RESPONSES -- ENTER 0 FOR NONE OR NO MORE
      1 = USING SCHOOL'S PLACEMENT OFFICE (REFERRAL, POSTED JOB NOTICE)
      2 = RESPONDING TO INTERNET/WWW JOB NOTICE - ANY SOURCE
      3 = RESPONDING TO NEWSPAPER/OTHER ADVERTISEMENT
      4 = SENDING OUT RESUME/CONTACTING EMPLOYERS DIRECTLY
      5 = NETWORKING WITH FRIENDS, RELATIVES, OR ACQUAINTANCES
      6 = TALKING TO FACULTY/STAFF
      7 = ATTENDING RECRUITING FAIRS, PROFESSIONAL MEETINGS
      8 = VISITING UNEMPLOYMENT OFFICE, EMPLOYMENT COMMISSION
             POSTING/REFERRAL
      9 = CONTACTING EMPLOYMENT AGENCY/PROFESSIONAL RECRUITER
     10 = VOLUNTEERING
     11 = OTHER
```

E_CURFST

[If no enrollment since last interview, goto E_UNEMPL]
[If currently enrolled as an undergraduate, goto E_END]
[If not currently employed, goto E_NUMSNC]

Is your current job the first job you've had since [earning your bachelor's degree from/leaving] [most recent undergraduate school]?

1 = YES2 = NO

[If 1 goto E_FSCHJB]

E NUMSNC

How many jobs for pay have you had since you \
[graduated from/left] [most recent undergraduate school]
[(with your bachelor's degree),] (including current jobs)?

0 = HAS NOT WORKED AT ALL SINCE LEAVING SCHOOL Range (1-9):

COUNT ONLY UNIQUE JOBS. VERIFY NUMBER OF JOBS OVER 4.

[If 0 goto E_UNEMPL]

E_FINTRO

Now I'd like to ask you some questions about your first job after [graduating from/leaving] [most recent undergraduate school] [with your bachelor's degree].

E_NUMJOB

When you first started working after [graduating from/leaving] [most recent undergraduate school] [(with your bachelor's degree),] how many jobs did you have?

RANGE (1-9):

COUNT ONLY UNIQUE JOBS. VERIFY NUMBER OF JOBS OVER 4.

E MLTJB2

[If $E_NUMJOB \le 1$ goto E_OCCSIM]

Since you had more than one job at the same time, I'd like you to focus on the one job in which you worked the most hours per week.

```
E_OCCSIM
            [If E_CUREMP = 2, goto E_FSTOCC]
            [If E_CUROCC = blank, DK, or RE, goto E_INDSIM]
      In your first job after [graduating from/leaving]
      [most recent undergraduate school], [(with your bachelor's degree)]
      were you working as a/an [E CUROCC]?
      1 = YES
      2 = NO
E_INDSIM
            [If E_CINRAW = blank, DK, or RE, goto E_FSTOCC]
      At that time, were you working in the same type of business
      (as you are now)?
      NOTE: CURRENT INDUSTRY [E_CINRAW]
      1 = YES
      2 = NO
E FSTOCC
            [If E_OCCSIM = 1, goto E_FSTSLF]
      What was your job title for the first job you held after
      [earning your bachelor's degree/leaving (this) school]?
      INTERVIEWER: AFTER LEAVING
      [most recent undergraduate school]
      JOB TITLE:
E_FSTDTY
      What did you do as a/an [E_FSTOCC]?
      INTERVIEWER: AFTER [EARNING BACHELOR'S DEGREE FROM/LEAVING]
      [most recent undergraduate school]
E FOC
      Occupation/duties string:
         [E_FSTOCC + E_FSTDTY]
      INTERVIEWER: SELECT THE PROPER OCCUPATION CODE
      IN THE FOLLOWING USEREXIT.
      1 = ENTER OCCUPATION USER EXIT
```

E_FSTSLF As a/an [E_FSTOCC], were you self-employed, or were you working for someone else? 1 = SELF (SELF-EMPLOYED) 2 = SOMEONE ELSE [If 1, goto E FINRAW] E_FPBPRV INTERVIEWER: FIRST JOB [E_FSTOCC] AFTER [EARNING BACHELOR'S DEGREE FROM/LEAVING] [most recent undergraduate school]. READ OPTIONS AS NEEDED. Were you working for... 1 = A private, for profit company? 2 = A NONPROFIT OR PRIVATE, NOT-FOR-PROFIT COMPANY 3 = A LOCAL GOVERNMENT 4 = A STATE GOVERNMENT 5 = THE FEDERAL GOVERNMENT (INCLUDING CIVILIAN EMPLOYEES OF THE MILITARY) 6 = OR THE MILITARY (INCLUDING THE NATIONAL GUARD) [If 3, 4, 5, 6, DK, or RE, goto E_FSTJOB] E FINRAW [If E INDSIM = 1, goto E FSTJOB] What industry or type of business did you work in? (What type of company did you work for?) INTERVIEWER: FIRST JOB [E_FSTOCC] AFTER [EARNING BACHELOR'S DEGREE FROM/LEAVING] [most recent undergraduate school]. E FIN Industry string: [E_FINRAW] INTERVIEWER: SELECT THE PROPER INDUSTRY CODE IN THE FOLLOWING SCREENS OF THE USEREXIT

1 = ENTER INDUSTRY USER EXIT

```
E_FSTJOB
      Could you tell me when you started your first job
      after [graduating/leaving (this) school]?
      NOTE: FIRST JOB AFTER EARNING BACHELOR'S DEGREE FROM
      [most recent undergraduate school]
      INTERVIEWER: IF R CONTINUED (NOT RESUMED) WORKING IN A JOB
      STARTED BEFORE OR DURING SCHOOL, ENTER THE ORIGINAL JOB START DATE.
      DATE R LEFT [most recent undergraduate school]: [B_LFTMM]/[B_LFTYY]
      MONTH (1-12):
      YEAR (1950-2001):
E FSCHJB
            [If job started after the date left school, goto E_SIMJOB]
            [If C_STLWRK = 1, goto E_FSTSRH]
      So, this is the same job you held while you were in (this) school?
      1 = YES
      2 = NO
            [If 1, goto E_FSTSRH]
E_SIMJOB
            [If E_FSCHJB = 1, goto E_FSTSRH]
      Prior to taking your job as a/an
      [E_FSTOCC],
      had you held any jobs similar to it
      either before you enrolled at
      [most recent undergraduate school]
      or while you were enrolled?
      1 = YES
      2 = NO
```

E_FSTSRH

```
[If E_FSTSLF = 1, goto E_ED_REL]
[If E_CURFST = 1, goto E_ED_REL]
```

What were some of the things you did to look for a job back then? CODE UP TO 3 RESPONSES -- ENTER 0 FOR NONE OR NO MORE

- 1 = USED SCHOOL'S PLACEMENT OFFICE (REFERRAL, POSTED JOB NOTICE)
- 2 = RESPONDED TO INTERNET/WWW JOB NOTICE ANY SOURCE
- 3 = RESPONDED TO NEWSPAPER/OTHER ADVERTISEMENT
- 4 = SENT OUT RESUME/CONTACTED EMPLOYERS DIRECTLY
- 5 = NETWORKED WITH FRIENDS, RELATIVES, OR ACQUAINTANCES
- 6 = TALKED TO FACULTY/STAFF
- 7 = ATTENDED RECRUITING FAIRS, PROFESSIONAL MEETINGS
- 8 = VISITED UNEMPLOYMENT OFFICE, EMPLOYMENT COMMISSION POSTING/REFERRAL
- 9 = CONTACTED EMPLOYMENT AGENCY/PROFESSIONAL RECRUITER
- 10 = VOLUNTEERED
- 11 = OTHER

E_FSTSR2

Which one job search activity led to your first job?

NOTE: FIRST JOB AFTER [EARNING BACHELOR'S DEGREE FROM/LEAVING] [most recent undergraduate school]

[Display responses chosen for E_FSTSRH]

E_ED_REL

```
[If E_CURFST = 1, goto E_FSTHRS]
[If E_FSCHJB = 1 and C_WRKREL > 0, goto E_EDVAL1]
```

Was your job as a/an
[E FSTOCC]

- 1 = Closely related,
- 2 = Somewhat related, or
- 3 = Not related to the classes you took at [most recent undergraduate school]?

E_EDVAL1

```
[If E_FSTSLF = 1, goto E_EDVAL2]
```

Was a degree (such as a bachelor's or associate's degree) or a postsecondary certificate required by your employer as a condition for working as a/an [E_FSTOCC]?

- 1 = YES
- 2 = NO

```
E_EDVAL2
     Would it be very difficult, somewhat difficult, or not difficult
     at all to do your job as a [E_FSTOCC]
     without having the courses you had at
      [most recent undergraduate school]?
     1 = VERY DIFFICULT
      2 = SOMEWHAT DIFFICULT
      3 = NOT DIFFICULT AT ALL
E_SKILL
            [If most recent undergrad school was a 4- or 2-year college,
            goto E_FSTHRS]
     As a/an [E_FSTOCC] have you used any tools or specialized
     Equipment that you were trained to use while you were a
     student at [most recent undergraduate school]?
      1 = YES
      2 = NO
E FSTHRS
     When you first worked as a/an [E_FSTOCC] after
      [graduating from/leaving]
      [most recent undergraduate school],
      [(with your bachelor's degree)]
     how many hours did you work each week?
     HOURS (RANGE: 1-80):
E FSTINC
      [What was your annual salary for your job
     as a/an [E_FSTOCC] at that time?
      INTERVIEWER: AFTER [EARNING BACHELOR'S DEGREE FROM/LEAVING
      [most recent undergraduate school].
     NOTE: IF RESPONDENT DOES NOT KNOW THEIR YEARLY SALARY,
     PRESS F3 TO ENTER AN HOURLY/WEEKLY/MONTHLY AMOUNT.
      SALARY (RANGE $1 - $999,999):
            [If F3/DK goto E_FSALES]
            [Else goto E_FSTBEN]
```


```
E_FSALES
     Can you tell me your hourly, weekly, or monthly wage?
     INTERVIEWER: ENTER THE AMOUNT PER UNIT OF TIME
     THAT THE RESPONDENT GIVES.
     RANGE ($0.00 - $999,999.00): $
     1 = HOURLY
     2 = WEEKLY
     3 = TWICE MONTHLY / EVERY 2 WEEKS
     4 = MONTHLY
     5 = ANNUALLY
E FSTBEN
          [If E_FSTSLF = 1 or E_CURFST = 1, goto E_FSTREL]
     ENTER 1 = YES, 2 = NO
     When you first worked as a/an [E_FSTOCC]
     after [graduating from/leaving]
     [most recent undergraduate school],
     did your employer provide you with...
      Medical insurance?.....
      Dental, optical, or other health
         insurance?.....
      Life insurance.....
      Retirement or other financial benefits,
        such as a 401(k)/403(b)?.....
      Stock options.....
      Flexible spending accounts?.....
      Employee discount.....
      Childcare facility or subsidy?.....
      Transit subsidy.....
      Fitness facility or subsidy?.....
      Employee assistance (COUNSELING).....
E FSTREL
          [If E_FSTSLF = 1 or E_CURFST = 1, goto E_JOBDSC]
     Did you have to relocate more than 50 miles
     when you started this job?
     1 = YES
     2 = NO
```

[If 2 goto E_JOBDSC]

```
E_FSTDST
     About how many miles did you have to move?
     NOTE: IF R DOES NOT KNOW THE NUMBER OF MILES,
     PROBE FOR AN ESTIMATE. SEE HELP TEXT FOR
     SUGGESTED PROBE OR HOW TO ESTIMATE.
     RANGE (51 - 5,000):
E_RELBEN
     Did your employer pay your moving costs?
     1 = YES
     2 = NO
E_JOBDSC
           [If E_FSTSLF = 1 goto E_JOBSAT]
           [If E_CURFST = 1 goto E_UNEMPL]
     Again, considering your job as a/an [E_FSTOCC],
     please tell me which of the following
     statements best described your job:
     1 = Someone else decided what you did
         and how you did it.
     2 = Someone else decided what you did,
         but you decided how you did it.
     3 = You had some freedom in deciding
        what you did and how you did it.
     4 = You were basically your own boss.
E JOBSAT
          [If E_FSTSLF = 1 goto E_FSTDES]
     Please tell me whether or not you were satisfied with each
     of the following (in your job as a/an [E_FSTOCC]):
     1 = YES (SATISFIED) 2 = NO (NOT SATISFIED)
     Your pay?.....
     Fringe benefits?.....
     Importance and challenge of your work?.....
     Opportunities for promotion and advancement?.....
     Opportunities to use training and education?.....
     Job security?.....
     Opportunities for further training and education?...
     Overall, would you say you were satisfied or
        dissatisfied with your job?.....
```

E_FSTDES [If E_CURDES = 1 goto E_JOBEMY] Would you consider that job to be the start of your career in this occupation or industry? 1 = YES2 = NO[If 1 or RE, goto E_JOBEMY] Since it wasn't the start of your career, how would you describe it? NOTE TO INTERVIEWER: READ OPTIONS ONLY AS NECESSARY 1 = WORKING WHILE DECIDING ON YOUR FUTURE EDUCATION OR CAREER? 2 = JUST PAYING THE BILLS? 3 = CONTINUING IN THE JOB YOU HELD BEFORE YOU LEFT SCHOOL? 4 = CONTINUING IN YOUR CAREER IN THIS OCCUPATION OR INDUSTRY? 5 = WORKING TO PREPARE FOR GRADUATE SCHOOL? 6 = DOING WHAT YOU WANT TO DO? 7 = EXPLORING CAREER OPTIONS? 8 = IS THE ONLY JOB AVAILABLE? 9 = OTHERE JOBEMY When did it end? INTERVIEWER: FIRST JOB [E_FSTOCC] AFTER [EARNING BACHELOR'S DEGREE FROM/LEAVING [most recent undergraduate school] [INTERVIEWER: JOB BEGAN [E_FSTJOB]] F5 = STILL WORKING IN THIS JOB MONTH (1-12): YEAR ([E_FSTJOB]-2001): E_UNEMPL Have you received unemployment compensation at any time since you [graduated from/left] [most recent undergraduate school]? 1 = YES2 = NO[If 2, DK, or RE, goto E_UNEMP3]

```
E_UNCUR
            [If E_CUREMP = 1 goto E_UNEMP3]
      Are you currently receiving
      unemployment compensation?
      1 = YES
      2 = NO
E_UNEMP3
      Have you ever been unemployed for
      more than 3 months since you
      [graduated from/left]
      [most recent undergraduate school]
      [(with your bachelor's degree)]?
      1 = YES
      2 = NO
            [If 2, DK, or RE, goto E_END]
E_UNTIMS
      How many times?
      NOTE: COLLECT NUMBER OF TIMES R HAS BEEN UNEMPLOYED FOR
      MORE THAN THREE MONTHS SINCE
      [EARNING BACHELOR'S DEGREE/LEAVING SCHOOL]
      Range (1-5):
E UNLONG
      How long [were you unemployed/
      was your longest period of unemployment]?
      NOTE: SINCE [EARNING BACHELOR'S DEGREE/LEAVING SCHOOL]
      Years (Range 0-6):
      Months (Range 0-11):
E END
```



This page is intentionally left blank.

F_INTRO

Next I'd like to ask you some questions about your background.

F MAR

Are you currently...

IF RESPONSE IS "SINGLE," PROBE TO DETERMINE IF RESPONDENT WAS EVER MARRIED.

- 1 = Single, never married
- 2 = Married
- 3 = Separated
- 4 = Divorced
- 5 = Widowed

F_HSHLD

Who currently lives in your household?

I don't need to know their names, just their relationship to you.

COLLECT UP TO 3 RESPONSES. ENTER 0 FOR NO MORE. INCLUDE SPOUSE, CHILDREN, PARENTS, OTHER RELATIVES, FRIENDS, HOUSEMATES.

- 1 = LIVE ALONE
- 2 = A SPOUSE/PARTNER
- 3 = PARENTS/OTHER RELATIVES
- 4 = ROOMMATE/FRIEND (NOT PARTNER)
- 5 = CHILDREN/DEPENDENTS

F_DEPS

```
[If F_HSHLD = 5 goto F_NUMDEP]
```

Do you have any children that you [or your spouse] support financially?

- 1 = YES
- 2 = NO

[If 2, DK, or RE, goto F_EMP00]

```
F_NUMDEP
      How many children are you [or your spouse]
      supporting?
      RANGE (0-20):
            [If 0, DK, or RE, goto F_EMP00]
F_AGEKID
      How old [is that child/are those children]?
      IF MORE THAN 6 CHILDREN, COLLECT THE 6 YOUNGEST AGES.
      COLLECT AGE IN YEARS. ROUND UP TO NEXT HIGHEST YEAR
F_EMP00
      [Let me confirm what you told me earlier. You worked for pay in
      2000. Is that right?/
      Now I'd like to ask you a few questions about your employment and
      income in 2000. Did you work for pay in (calendar year) 2000?]
      1 = YES
      2 = NO
            [If 2, DK, or RE, goto F_SPSEMP]
F_INC00
      How much did you earn from work in 2000?
      RANGE ($1 - $3,000,000):
F SPSEMP
            [If F_MAR \neq 2 goto F_UNTAX]
      Did your spouse work for pay in (calendar year) 2000?
      1 = YES
      2 = NO
            [If 2, DK, or RE, goto F_UNTAX]
F_INCS00
      How much did your spouse earn from work in 2000?
      RANGE ($1 - $3,000,000)
```

F_UNTAX

I'm going to read you a list of untaxed sources of income.

Do you [or your spouse] currently receive...

ENTER 1 = YES, 2 = NO

TANF (AFDC)?

Social Security benefits?

Workers compensation?

Disability payments?

[Child support?]

Food stamps?

F_SPSED

[If $F_MAR \neq 2$ goto F_CAR]

What is the highest level of education your spouse has completed?

- 1 = DID NOT COMPLETE HIGH SCHOOL
- 2 = HIGH SCHOOL DIPLOMA OR EQUIVALENT
- 3 = VOCATIONAL/TECHNICAL TRAINING
- 4 = LESS THAN 2 YEARS OF COLLEGE
- 5 = TWO OR MORE YEARS OF COLLEGE/ASSOCIATE'S DEGREE
- 6 = BACHELOR'S DEGREE
- 7 = MASTER'S DEGREE OR EQUIVALENT
- 8 = MD, LLB, JD OR OTHER ADVANCED DEGREE
- 9 = PHD OR EQUIVALENT

F_SPED00

Was your spouse enrolled in school in 2000?

INTERVIEWER: IF ENROLLED, PROBE FOR FULL/PART TIME STATUS

- 0 = NO
- 2 = FULL-TIME
- 3 = PART-TIME
- 4 = MIXED ENROLLMENT

```
F_SPAID
            [If F_SPSED < 3, goto F_CAR]
      Did your spouse ever receive financial aid to help pay for his/her
      undergraduate education?
      1 = YES
      2 = NO
            [If 2, DK, or RE, goto F_CAR]
F_SPRPY
      Is your spouse currently repaying education loans?
      1 = YES
      2 = NO
            [If 2, DK, or RE, goto F_CAR]
F_SPAMT
      What is your spouse's monthly education loan payment?
      RANGE: ($25 - $2,500):
F_CAR
      Do you make loan or lease payments for a car,
      truck, motorcycle, or other vehicle?
      1 = YES
      2 = NO
            [If 2, DK, or RE, goto F_HOME]
F_CARPMT
      How much do you pay for your auto loan or lease each month?
      IF R DOESN'T KNOW, ASK R TO TRY TO ESTIMATE A MONTHLY PAYMENT. USE
      F3 ONLY IF R CANNOT MAKE AN ESTIMATE.
      RANGE ($0 - $4,999):
```

F_HOME

Do you own your home or are you paying rent?

- 0 = NEITHER OWNS HOME NOR PAYS RENT
- 1 = OWNS HOME
- 2 = PAYS RENT

[If 0, DK, or RE, goto F_NUMCRD]

F_MTGAMT

How much is your monthly [mortgage/rent] payment?

RANGE (\$0 - \$9,999):

F_NUMCRD

How many credit cards do you have in your own name, that are billed to you?

NOTE: DETERMINE THE NUMBER OF CREDIT CARDS THE RESPONDENT HOLDS IN HIS OR HER NAME ONLY AND THAT ARE BILLED DIRECTLY TO HIM/HER OR SPOUSE.

RANGE (0-20):

[If 0, DK, or RE, goto F_CITZN]

F_PAYOFF

Do you usually pay off your credit card balances each month, or carry balances over from month to month?

- 1 = PAYOFF BALANCES
- 2 = CARRY BALANCES

[If 1, DK, or RE, goto F_CITZN]

What was the balance due on all cards according to your last statement?

RANGE: (\$0 - \$125,000)

```
F_CITZN
            [If preloaded citizenship = U.S. citizen, goto F_VOTE]
     Are you a U. S. citizen?
     1 = YES - US CITIZEN OR US NATIONAL
     2 = NO - RESIDENT ALIEN - PERMANENT RESIDENT OR OTHER ELIGIBLE
                NON-CITIZEN TEMPORARY RESIDENT'S CARD
     3 = NO - STUDENT VISA - IN THE COUNTRY ON AN
                F1 OR F2 VISA OR ON A J1 OR J2 EXCHANGE VISITOR VISA
            [If 2, 3, DK, or RE, goto F_POLIT]
F_VOTE
            [If preloaded permanent state = Puerto Rico, goto F_POLIT]
     Are you registered to vote in US elections?
      1 = YES
      2 = NO
            [If 2, DK, or RE, goto F_POLIT]
F_VTPRS
     Did you vote in the 2000 presidential election?
      1 = YES
      2 = NO
F POLIT
      In the last two years, did you attend any political meetings,
     rallies, or dinners, or participate in other political activities?
      (Please do not include campus elections).
      1 = YES
      2 = NO
     Did you write letters or send e-mail to any public official to
     express your opinion?
      1 = YES
      2 = NO
```

F_MILIT

At any time in the last three years have you been, or are you currently, in the reserves or on active duty in the U.S. military?

1 = YES

2 = NO

F COMSRV

In the past year, have you participated in any community service or volunteer work, other than court-ordered service?

1 = YES

2 = NO

[If 2, DK, or RE, goto F_VLGRAD]

F_VLTYP

(What was the community service or volunteer work that you did?) What did you do?

COLLECT UP TO 3 RESPONSES. ENTER 0 FOR NO MORE.

NOTE: DO NOT INCLUDE DONATIONS (BLOOD, FOOD, CLOTHING, MONEY, ETC.)

- 1 = TUTORING, OTHER EDUCATION-RELATED WITH KIDS
- 2 = OTHER WORK WITH KIDS (COACHING, SCOUTS, BIG BROTHER/SISTER ETC.)
- 3 = FUNDRAISING (NOT POLITICAL)
- 4 = FUNDRAISING (POLITICAL)
- 5 = HOMELESS SHELTER/SOUP KITCHEN
- 6 = TELEPHONE CRISIS CENTER/RAPE CRISIS/INTERVENTION/COUNSELING
- 7 = NEIGHBORHOOD IMPROVEMENT/CLEAN-UP/HABITAT FOR HUMANITY
- 8 = HEALTH SERVICES/HOSPITAL, NURSING HOME, GROUP HOME
- 9 = ADULT LITERACY PROJECT
- 10 = SERVICE TO CHURCH
- 11 = VOLUNTEER FIRE/EMT
- 12 = OTHER

F_VLHRS

On average, how many hours per month did you volunteer?

F5 = ONE TIME EVENT RANGE (1-40):

F_VLGRAD

Was any volunteer work required as part of your education?

1 = YES

2 = NO

F_DISMOB

Next, I'd like to ask you some questions that will help us better understand the education services available for people with disabilities.

Do you have a long-lasting physical or mental condition that substantially limits one or more of your major life activities?

1 = YES

2 = NO

[If 2, DK, or RE, goto F_IMPRT1]

F COND

What type of condition or impairment do you have?

NOTE: COLLECT UP TO 3. ENTER 0 FOR NO MORE. PROBE FOR MORE INFORMATION IF UNABLE TO CODE. SEE HELP TEXT FOR EXAMPLES.

- 1 = HEARING IMPAIRMENT (I.E., DEAF OR HARD OF HEARING).
- 2 = VISUAL IMPAIRMENT (LEGALLY BLIND OR VISION IMPAIRMENT THAT CANNOT BE CORRECTED WITH EYEGLASSES)
- 3 = SPEECH OR LANGUAGE IMPAIRMENT
- 4 = ORTHOPEDIC/MOBILITY IMPAIRMENT
- 5 = SPECIFIC LEARNING/DEVELOPMENTAL DISABILITY (E.G., DYSLEXIA, ADD)
- 6 = MENTAL ILLNESS/SERIOUS EMOTIONAL DISTURBANCE (FOR WHICH R SEEKS PROFESSIONAL HELP)
- 7 = OTHER HEALTH IMPAIRMENT/PROBLEM

F_SERVC

In the last 12 months that [you've been/you were] enrolled did you receive any (disability-related) accommodations or services to assist with your schooling?

1 = YES

2 = NO

[If 1, goto F_SRVRE]

F SRVDE

Did you request any accommodations or services?

1 = YES

2 = NO

[Goto F SUPPRT]

F_SRVRE

What types of services or accommodations [have you received/did you receive]?

COLLECT UP TO 3 RESPONSES. ENTER 0 FOR NO MORE.

- 1 = ALTERNATIVE EXAM FORMATS OR ADDITIONAL TIME
- 2 = TUTORS TO ASSIST WITH ONGOING HOMEWORK
- 3 = READERS, CLASSROOM NOTETAKERS, OR SCRIBES
- 4 = REGISTRATION ASSISTANCE OR PRIORITY CLASS REGISTRATION
- 5 = SIGN LANGUAGE OR ORAL INTERPRETERS
- 6 = ADAPTIVE EQUIPMENT AND TECHNOLOGY (E.G., ASSISTIVE LISTENING DEVICES, TALKING OR BRAILE COMPUTERS, OVERSIZED COMPUTER SCREEN)
- 7 = COURSE SUBSTITUTION OR WAIVER
- 8 = SPECIAL LOCATIONS (E.G., WHEELCHAIR ACCESSIBLE, ALTERED LIGHTING CONDITIONS)
- 9 = HANDICAPPED PARKING OR USE OF SPECIAL TRANSPORTATION (BUS/VAN)
- 10 = OTHER

F_SUPPRT

[In the last twelve months of your enrollment/ When you were last enrolled,] did you...

ENTER 1 = YES, 2 = NO

Receive vocational rehabilitation services?
Receive SSI (Supplemental Security Income) for disability?
Receive SSDI (Social Security Disability Insurance)?
Receive any other services or support, from any source, for your disability?

F IMPRT1

Before we end this interview, I'd like to ask about your goals for the future.

1 = VERY IMPORTANT 2 = SOMEWHAT IMPORTANT 3 = NOT IMPORTANT

Please tell me if each of the following personal goals is very important, somewhat important, or not important to you.

Being a leader in the community.....

Being very well-off financially.....

Becoming an authority in your field.....

Influencing the political structure....

Being successful in your career.....

Running your own business....

F_IMPRT2

1 = VERY IMPORTANT 2 = SOMEWHAT IMPORTANT 3 = NOT IMPORTANT

(Please tell me if each of the following personal goals is very important, somewhat important, or not important to you.)

F_EXPEVR


What is the highest level of education you ever expect to complete?


INTERVIEWER: HIGHEST DEGREE ATTAINED SO FAR:

IF DO NOT EXPECT HIGHER LEVEL, ENTER CURRENT LEVEL/DEGREE

- 0 = NO DEGREE OR CERTIFICATE
- 1 = CERTIFICATE
- 2 = ASSOCIATE'S DEGREE
- 3 = BACHELOR'S DEGREE
- 5 = POST-BACCALAUREATE CERTIFICATE
- 6 = MASTER'S DEGREE (MA/MS)

F_END





```
S_INTRO
      I'd like to ask you some questions about your school
      enrollment since the last time we talked to you in
      [1996/1998].
S_STLENR
            [If not enrolled at the time of the last interview,
            goto S_ENRA]
      According to our records, you were enrolled at
      [name of last known school]
      at that time. Are you still enrolled there?
      1 = YES
      2 = NO
      F5 = RESPONDENT NEVER ATTENDED THIS SCHOOL
            [If F5, goto S_ENRA]
S ENRTL
      [Are you enrolled at [name of last known school]/
      When you were last enrolled at [name of last known school],
      were you enrolled]
      to earn a degree or certificate,
      or [are/were] you just taking classes?
      1 = DEGREE/CERTIFICATE
      2 = JUST TAKING CLASSES
            [If 1, DK, or RE, goto S_CURDGL]
S CLSTL
            [If school level is not 4-year, goto S_ERNL1]
      [Have you been/Were you]
      taking mainly undergraduate or graduate
      classes at [name of last known school]?
      1 = MAINLY UNDERGRADUATE
      2 = MAINLY GRADUATE
      3 = EQUAL MIX OF UNDERGRAD AND GRAD
            [Goto S_ERNL1]
```

```
S_CURDGL
     What degree or certificate [are/were] you working on?
     1 = CERTIFICATE
      2 = ASSOCIATE'S DEGREE (AS, AA)
     3 = BACHELOR'S DEGREE (BA, BS, BFA, etc.)
     5 = POST-BACCALAUREATE CERTIFICATE
      6 = MASTER'S DEGREE (MA, MS, MBA, MFA, MDIV, etc.)
      7 = DOCTORAL/PROFESSIONAL DEGREE (PHD, EDD, JD, MD, DDS, etc.)
S_ERNL1
     Since May of [1996/1998] have you earned a degree or certificate
      from [name of last known school]?
      1 = YES
      2 = NO
            [If 2, DK, or RE, goto S_ENRA]
S DEGL1
     What is the highest degree or certificate you've earned from
      [name of last known school], again since May of [1996/1998]?
     1 = CERTIFICATE
      2 = ASSOCIATE'S DEGREE (AS, AA)
      3 = BACHELOR'S DEGREE (BA, BS, BFA, etc.)
      5 = POST-BACCALAUREATE CERTIFICATE
      6 = MASTER'S DEGREE (MA, MS, MBA, MFA, MDIV, etc.)
      7 = DOCTORAL/PROFESSIONAL DEGREE (PHD, EDD, JD, MD, DDS, etc.)
S DMYL1
      In what month and year was that
      [certificate/degree] awarded?
     Month (1-12):
     Year (1996-2001):
S_ERNL2
     Have you earned any other degrees or certificates
      from [name of last known school] since
     May of [1996/1998]?
      1 = YES
      2 = NO
            [If 2, DK, or RE, goto S ENRA]
```

```
S_DEGL2
      What other degree or certificate have you earned?
      1 = CERTIFICATE
      2 = ASSOCIATE'S DEGREE (AS, AA)
      3 = BACHELOR'S DEGREE (BA, BS, BFA, etc.)
      5 = POST-BACCALAUREATE CERTIFICATE
      6 = MASTER'S DEGREE (MA, MS, MBA, MFA, MDIV, etc.)
      7 = DOCTORAL/PROFESSIONAL DEGREE (PHD, EDD, JD, MD, DDS, etc.)
S_DMYL2
      In what month and year was that
      [certificate/degree] awarded?
      Month (1-12):
      Year (1996-2001):
S_ERNL3
      Have you earned any other degrees or certificates
      from [name of last known school] since
      May of [1996/1998]?
      1 = YES
      2 = NO
            [If 2, DK, or RE, goto S_ENRA]
S_DEGL3
      What other degree or certificate have you earned?
      1 = CERTIFICATE
      2 = ASSOCIATE'S DEGREE (AS, AA)
      3 = BACHELOR'S DEGREE (BA, BS, BFA, etc.)
      5 = POST-BACCALAUREATE CERTIFICATE
      6 = MASTER'S DEGREE (MA, MS, MBA, MFA, MDIV, etc.)
      7 = DOCTORAL/PROFESSIONAL DEGREE (PHD, EDD, JD, MD, DDS, etc.)
S_DMYL3
      In what month and year was that
      [certificate/degree] awarded?
      Month (1-12):
      Year (1996-2001):
```

```
S_ENRA
      Have you enrolled at any [other] schools since May of [1996/1998]?
      1 = YES
      2 = NO
            [If 2, DK, or RE, goto S_ENROLL]
S\_SCHOLA
      Where have you enrolled?
      SCHOOLS WE KNOW ABOUT SO FAR ARE:
      1 = [preload school 1]
      2 = [preload school 2]
      3 = [preload school 3]
      4 = [preload school 4]
      5 = [preload school 5]
      6 = [preload school 6]
      99 = NEW SCHOOL
            [If 1, 2, 3, 4, 5, or 6, goto S_ENRTA]
            [Else if DK or RE, goto S_ENROLL]
S_SCHUXA
      INTERVIEWER: CODE SCHOOL IN IPEDS USEREXIT
      1 = ENTER USEREXIT
S ENRTA
      When you were last enrolled at
      [School A], were
      you enrolled to earn a degree or certificate,
      or were you just taking classes?
      1 = DEGREE/CERTIFICATE
      2 = JUST TAKING CLASSES
            [If 1, DK, or RE, goto S_CURDGA]
```

S_CLSTA [If school level is not 4-year, goto S_ERNA1] Were you taking mainly undergraduate or graduate classes at [School A]? 1 = UNDERGRADUATE 2 = GRADUATE 3 = EQUAL MIX OF UNDERGRAD AND GRAD [Goto S_ERNA1] S_CURDGA What degree or certificate were you working on? 1 = CERTIFICATE 2 = ASSOCIATE'S DEGREE (AS, AA) 3 = BACHELOR'S DEGREE (BA, BS, BFA, etc.) 5 = POST-BACCALAUREATE CERTIFICATE 6 = MASTER'S DEGREE (MA, MS, MBA, MFA, MDIV, etc.) 7 = DOCTORAL/PROFESSIONAL DEGREE (PHD, EDD, JD, MD, DDS, etc.) S DEGA1 What is the highest degree or certificate you've earned from [School A] since May of [1996/1998]? 1 = CERTIFICATE 2 = ASSOCIATE'S DEGREE (AS, AA) 3 = BACHELOR'S DEGREE (BA, BS, BFA, etc.) 5 = POST-BACCALAUREATE CERTIFICATE 6 = MASTER'S DEGREE (MA, MS, MBA, MFA, MDIV, etc.) 7 = DOCTORAL/PROFESSIONAL DEGREE (PHD, EDD, JD, MD, DDS, etc.) S_DMYA1 In what month and year was that [certificate/degree] awarded? Month (1-12): Year (1996-2001): S_ERNA2 Have you earned any other degrees or certificates from [School A] since May of [1996/1998]? 1 = YES2 = NO[If 2, DK, or RE, goto S_ENRB]

```
S_DEGA2
      What other degree or certificate have you earned
      from [School A] since May of [1996/1998]?
      1 = CERTIFICATE
      2 = ASSOCIATE'S DEGREE (AS, AA)
      3 = BACHELOR'S DEGREE (BA, BS, BFA, etc.)
      5 = POST-BACCALAUREATE CERTIFICATE
      6 = MASTER'S DEGREE (MA, MS, MBA, MFA, MDIV, etc.)
      7 = DOCTORAL/PROFESSIONAL DEGREE (PHD, EDD, JD, MD, DDS, etc.)
S_DMYA2
      In what month and year was that
      [certificate/degree] awarded?
      Month (1-12):
      Year (1996-2001):
S ERNA3
      Have you earned any other degrees or certificates
      from [School A] since May of [1996/1998]?
      1 = YES
      2 = NO
            [If 2, DK, or RE, goto S_ENRB]
S DEGA3
      What other degree or certificate have you earned
      from [School A] since May of [1996/1998]?
      1 = CERTIFICATE
      2 = ASSOCIATE'S DEGREE (AS, AA)
      3 = BACHELOR'S DEGREE (BA, BS, BFA, etc.)
      5 = POST-BACCALAUREATE CERTIFICATE
      6 = MASTER'S DEGREE (MA, MS, MBA, MFA, MDIV, etc.)
      7 = DOCTORAL/PROFESSIONAL DEGREE (PHD, EDD, JD, MD, DDS, etc.)
S_DMYA3
      In what month and year was that
      [certificate/degree] awarded?
      Month (1-12):
      Year (1996-2001):
```

```
S_ENRB
      Have you enrolled at any other schools since
      May of [1996/1998]?
      (Please include any summer and graduate school enrollment,
      and any classes you may have taken for credit.)
      1 = YES
      2 = NO
            [If 2, DK, or RE, goto S_ENROLL]
S_SCHOLB
      Where have you enrolled?
      SCHOOLS WE KNOW ABOUT SO FAR ARE:
      1 = [preload school 1]
      2 = [preload school 2]
      3 = [preload school 3]
      4 = [preload school 4]
      5 = [preload school 5]
      6 = [preload school 6]
      NEW SCHOOLS:
      [School A]
      99 = NEW SCHOOL
            [If 1, 2, 3, 4, 5, or 6, goto S_ENRTB]
            [Else if DK or RE, goto S_ENROLL]
S_SCHUXB
      INTERVIEWER: CODE SCHOOL IN IPEDS USEREXIT
      1 = ENTER USEREXIT
S_ENRTB
      When you were last enrolled at
      [School B], were
      you enrolled to earn a degree or certificate,
      or were you just taking classes?
      1 = DEGREE/CERTIFICATE
      2 = JUST TAKING CLASSES
            [If 1, DK, or RE, goto S_CURDGB]
```

```
S_CLSTB
            [If school level is not 4-year, goto S_ERNB1]
     Were you taking mainly undergraduate or graduate classes
     at [School B]?
     1 = UNDERGRADUATE
      2 = GRADUATE
      3 = EQUAL MIX OF UNDERGRAD AND GRAD
            [Goto S_ERNB1]
S_CURDGB
     What degree or certificate were you working on?
     1 = CERTIFICATE
      2 = ASSOCIATE'S DEGREE (AS, AA)
     3 = BACHELOR'S DEGREE (BA, BS, BFA, etc.)
      5 = POST-BACCALAUREATE CERTIFICATE
      6 = MASTER'S DEGREE (MA, MS, MBA, MFA, MDIV, etc.)
      7 = DOCTORAL/PROFESSIONAL DEGREE (PHD, EDD, JD, MD, DDS, etc.)
S ERNB1
     Have you earned a degree or certificate from
      [School B] since May of [1996/1998]?
      1 = YES
      2 = NO
            [If 2, DK, or RE, goto S_ENRC]
S DEGB1
     What is the highest degree or certificate you've earned
     from [School B] since May of [1996/1998]?
      1 = CERTIFICATE
      2 = ASSOCIATE'S DEGREE (AS, AA)
      3 = BACHELOR'S DEGREE (BA, BS, BFA, etc.)
      5 = POST-BACCALAUREATE CERTIFICATE
      6 = MASTER'S DEGREE (MA, MS, MBA, MFA, MDIV, etc.)
      7 = DOCTORAL/PROFESSIONAL DEGREE (PHD, EDD, JD, MD, DDS, etc.)
S_DMYB1
      In what month and year was that
      [certificate/degree] awarded?
     Month (1-12):
     Year (1996-2001):
```

```
S_ERNB2
      Have you earned any other degrees or certificates
      from [School B] since May of [1996/1998]?
      1 = YES
      2 = NO
            [If 2, DK, or RE, goto S_ENRC]
S_DEGB2
      What other degree or certificate have you earned
      from [School B] since May of [1996/1998]?
      1 = CERTIFICATE
      2 = ASSOCIATE'S DEGREE (AS, AA)
      3 = BACHELOR'S DEGREE (BA, BS, BFA, etc.)
      5 = POST-BACCALAUREATE CERTIFICATE
      6 = MASTER'S DEGREE (MA, MS, MBA, MFA, MDIV, etc.)
      7 = DOCTORAL/PROFESSIONAL DEGREE (PHD, EDD, JD, MD, DDS, etc.)
S DMYB2
      In what month and year was that
      [certificate/degree] awarded?
      Month (1-12):
      Year (1996-2001):
S ERNB3
      Have you earned any other degrees or certificates
      from [School B] since May of [1996/1998]?
      1 = YES
      2 = NO
            [If 2, DK, or RE, goto S_ENRC]
S_DEGB3
      What other degree or certificate have you earned
      from [School B] since May of [1996/1998]?
      1 = CERTIFICATE
      2 = ASSOCIATE'S DEGREE (AS, AA)
      3 = BACHELOR'S DEGREE (BA, BS, BFA, etc.)
      5 = POST-BACCALAUREATE CERTIFICATE
      6 = MASTER'S DEGREE (MA, MS, MBA, MFA, MDIV, etc.)
      7 = DOCTORAL/PROFESSIONAL DEGREE (PHD, EDD, JD, MD, DDS, etc.)
```

```
S_DMYB3
      In what month and year was that
      [certificate/degree] awarded?
      Month (1-12):
      Year (1996-2001):
S_ENRC
      Have you enrolled at any other schools since
      May [1996/1998]?
      (Please include any summer and graduate school enrollment,
      and any classes you may have taken for credit.)
      1 = YES
      2 = NO
            [If 2, DK, or RE, goto S_ENROLL]
S_SCHOLC
      Where have you enrolled?
      SCHOOLS WE KNOW ABOUT SO FAR ARE:
      1 = [preload school 1]
      2 = [preload school 2]
      3 = [preload school 3]
      4 = [preload school 4]
      5 = [preload school 5]
      6 = [preload school 6]
      NEW SCHOOLS:
      [School A]
      [School B]
      99 = NEW SCHOOL
            [If 1, 2, 3, 4, 5, or 6, goto S_ENRTC]
            [Else if DK or RE, goto S_ENROLL]
S_SCHUXC
      INTERVIEWER: CODE SCHOOL IN IPEDS USEREXIT
      1 = ENTER USEREXIT
```

S_ENRTC When you were last enrolled at [School C], were you enrolled to earn a degree or certificate, or were you just taking classes? 1 = DEGREE/CERTIFICATE 2 = JUST TAKING CLASSES [If 1, DK, or RE, goto S_CURDGC] S_CLSTC [If school level is not 4-year, goto S_ERNC1] Were you taking mainly undergraduate or graduate classes at [School C]? 1 = UNDERGRADUATE 2 = GRADUATE 3 = EQUAL MIX OF UNDERGRAD AND GRAD [Goto S_ERNC1] S_CURDGC What degree or certificate were you working on? 1 = CERTIFICATE 2 = ASSOCIATE'S DEGREE (AS, AA) 3 = BACHELOR'S DEGREE (BA, BS, BFA, etc.) 5 = POST-BACCALAUREATE CERTIFICATE 6 = MASTER'S DEGREE (MA, MS, MBA, MFA, MDIV, etc.) 7 = DOCTORAL/PROFESSIONAL DEGREE (PHD, EDD, JD, MD, DDS, etc.) S_ERNC1 Have you earned a degree or certificate from [School C] since May of [1996/1998]? 1 = YES2 = NO

[If 2, DK, or RE, goto S_ENRD]

```
S_DEGC1
      What is the highest degree or certificate you've earned
      from [School C] since May of [1996/1998]?
      1 = CERTIFICATE
      2 = ASSOCIATE'S DEGREE (AS, AA)
      3 = BACHELOR'S DEGREE (BA, BS, BFA, etc.)
      5 = POST-BACCALAUREATE CERTIFICATE
      6 = MASTER'S DEGREE (MA, MS, MBA, MFA, MDIV, etc.)
      7 = DOCTORAL/PROFESSIONAL DEGREE (PHD, EDD, JD, MD, DDS, etc.)
S_DMYC1
      In what month and year was that
      [certificate/degree] awarded?
      Month (1-12):
      Year (1996-2001):
S_ERNC2
      Have you earned any other degrees or certificates
      from [School C] since May of [1996/1998]?
      1 = YES
      2 = NO
            [If 2, DK, or RE, goto S_ENRD]
S_DEGC2
      What other degree or certificate have you earned
      from [School C] since May of [1996/1998]?
      1 = CERTIFICATE
      2 = ASSOCIATE'S DEGREE (AS, AA)
      3 = BACHELOR'S DEGREE (BA, BS, BFA, etc.)
      5 = POST-BACCALAUREATE CERTIFICATE
      6 = MASTER'S DEGREE (MA, MS, MBA, MFA, MDIV, etc.)
      7 = DOCTORAL/PROFESSIONAL DEGREE (PHD, EDD, JD, MD, DDS, etc.)
S_DMYC2
      In what month and year was that
      [certificate/degree] awarded?
      Month (1-12):
      Year (1996-2001):
```

```
S_ERNC3
      Have you earned any other degrees or certificates
      from [School C] since May of [1996/1998]?
      1 = YES
      2 = NO
            [If 2, DK, or RE, goto S_ENRD]
S_DEGC3
      What other degree or certificate have you earned
      from [School C] since May of [1996/1998]?
      1 = CERTIFICATE
      2 = ASSOCIATE'S DEGREE (AS, AA)
      3 = BACHELOR'S DEGREE (BA, BS, BFA, etc.)
      5 = POST-BACCALAUREATE CERTIFICATE
      6 = MASTER'S DEGREE (MA, MS, MBA, MFA, MDIV, etc.)
      7 = DOCTORAL/PROFESSIONAL DEGREE (PHD, EDD, JD, MD, DDS, etc.)
S_DMYC3
      In what month and year was that
      [certificate/degree] awarded?
      Month (1-12):
      Year (1996-2001):
S_ENRD
      Have you enrolled at any other schools since
      May of [1996/1998]?
      (Please include any summer and graduate school enrollment,
      and any classes you may have taken for credit.)
      1 = YES
      2 = NO
            [If 2, DK, or RE, goto S_ENROLL]
```

```
S_SCHOLD
      Where have you enrolled?
      SCHOOLS WE KNOW ABOUT SO FAR ARE:
      1 = [preload school 1]
      2 = [preload school 2]
      3 = [preload school 3]
      4 = [preload school 4]
      5 = [preload school 5]
      6 = [preload school 6]
     NEW SCHOOLS:
      [School A]
      [School B]
      [School C]
      99 = NEW SCHOOL
            [If 1, 2, 3, 4, 5, or 6, goto S_ENRTD]
            [Else if DK or RE, goto S_ENROLL]
S_SCHUXD
      INTERVIEWER: CODE SCHOOL IN IPEDS USEREXIT
      1 = ENTER USEREXIT
S_ENRTD
      When you were last enrolled at
      [School D], were
      you enrolled to earn a degree or certificate,
      or were you just taking classes?
      1 = DEGREE/CERTIFICATE
      2 = JUST TAKING CLASSES
            [If 1, DK, or RE, goto S_CURDGD]
S_CLSTD
            [If school level is not 4-year, goto S_ERND1]
      Were you taking mainly undergraduate or graduate classes
      at [School D]?
      1 = UNDERGRADUATE
      2 = GRADUATE
      3 = EQUAL MIX OF UNDERGRAD AND GRAD
            [Goto S ERND1]
```

S_CURDGD What degree or certificate were you working on? 1 = CERTIFICATE 2 = ASSOCIATE'S DEGREE (AS, AA) 3 = BACHELOR'S DEGREE (BA, BS, BFA, etc.) 5 = POST-BACCALAUREATE CERTIFICATE 6 = MASTER'S DEGREE (MA, MS, MBA, MFA, MDIV, etc.) 7 = DOCTORAL/PROFESSIONAL DEGREE (PHD, EDD, JD, MD, DDS, etc.) S_ERND1 Have you earned a degree or certificate from [School D] since May of [1996/1998]? 1 = YES2 = NO[If 2, DK, or RE, goto S_ENRE] S DEGD1 What is the highest degree or certificate you've earned from [School D] since May of [1996/1998]? 1 = CERTIFICATE 2 = ASSOCIATE'S DEGREE (AS, AA) 3 = BACHELOR'S DEGREE (BA, BS, BFA, etc.) 5 = POST-BACCALAUREATE CERTIFICATE 6 = MASTER'S DEGREE (MA, MS, MBA, MFA, MDIV, etc.) 7 = DOCTORAL/PROFESSIONAL DEGREE (PHD, EDD, JD, MD, DDS, etc.) S DMYD1 In what month and year was that [certificate/degree] awarded? Month (1-12): Year (1996-2001): S_ERND2 Have you earned any other degrees or certificates from [School D] since May of [1996/1998]? 1 = YES2 = NO[If 2,DK, or RE, goto S ENRE]

```
S_DEGD2
      What other degree or certificate have you earned
      from [School D] since May of [1996/1998]?
      1 = CERTIFICATE
      2 = ASSOCIATE'S DEGREE (AS, AA)
      3 = BACHELOR'S DEGREE (BA, BS, BFA, etc.)
      5 = POST-BACCALAUREATE CERTIFICATE
      6 = MASTER'S DEGREE (MA, MS, MBA, MFA, MDIV, etc.)
      7 = DOCTORAL/PROFESSIONAL DEGREE (PHD, EDD, JD, MD, DDS, etc.)
S_DMYD2
      In what month and year was that
      [certificate/degree] awarded?
      Month (1-12):
      Year (1996-2001):
S_ERND3
      Have you earned any other degrees or certificates
      from [School D] since May of [1996/1998]?
      1 = YES
      2 = NO
            [If 2, DK, or RE, goto S_ENRE]
S_DEGD3
      What other degree or certificate have you earned
      from [School D] since May of [1996/1998]?
      1 = CERTIFICATE
      2 = ASSOCIATE'S DEGREE (AS, AA)
      3 = BACHELOR'S DEGREE (BA, BS, BFA, etc.)
      5 = POST-BACCALAUREATE CERTIFICATE
      6 = MASTER'S DEGREE (MA, MS, MBA, MFA, MDIV, etc.)
      7 = DOCTORAL/PROFESSIONAL DEGREE (PHD, EDD, JD, MD, DDS, etc.)
S_DMYD3
      In what month and year was that
      [certificate/degree] awarded?
      Month (1-12):
      Year (1996-2001):
```

```
S_ENRE
      Have you enrolled at any other schools since
      May of [1996/1998]?
      (Please include any summer and graduate school enrollment,
      and any classes you may have taken for credit.)
      1 = YES
      2 = NO
            [If 2, DK, or RE, goto S_ENROLL]
S_SCHOLE
      Where have you enrolled?
      SCHOOLS WE KNOW ABOUT SO FAR ARE:
      1 = [preload school 1]
      2 = [preload school 2]
      3 = [preload school 3]
      4 = [preload school 4]
      5 = [preload school 5]
      6 = [preload school 6]
     NEW SCHOOLS:
      [School A]
      [School B]
      [School C]
      [School D]
      99 = NEW SCHOOL
            [If 1, 2, 3, 4, 5, or 6, goto S_ENRTE]
            [Else if DK or RE, goto S_ENROLL]
S SCHUXE
      INTERVIEWER: CODE SCHOOL IN IPEDS USEREXIT
      1 = ENTER USEREXIT
S_ENRTE
      When you were last enrolled at
      [School E], were
      you enrolled to earn a degree or certificate,
      or were you just taking classes?
      1 = DEGREE/CERTIFICATE
      2 = JUST TAKING CLASSES
            [If 1,DK, or RE, goto S_CURDGE]
```

```
S_CLSTE
            [If school level is not 4-year, goto S_ERNE1]
      Were you taking mainly undergraduate or graduate classes
      at [School E]?
      1 = UNDERGRADUATE
      2 = GRADUATE
      3 = EQUAL MIX OF UNDERGRAD AND GRAD
            [Goto S_ERNE1]
S_CURDGE
      What degree or certificate were you working on?
      1 = CERTIFICATE
      2 = ASSOCIATE'S DEGREE (AS, AA)
      3 = BACHELOR'S DEGREE (BA, BS, BFA, etc.)
      5 = POST-BACCALAUREATE CERTIFICATE
      6 = MASTER'S DEGREE (MA, MS, MBA, MFA, MDIV, etc.)
      7 = DOCTORAL/PROFESSIONAL DEGREE (PHD, EDD, JD, MD, DDS, etc.)
S_ERNE1
      Have you earned a degree or certificate from
      [School E] since May of [1996/1998]?
      1 = YES
      2 = NO
            [If 2, DK, or RE, goto S_ENROLL]
S DEGE1
      What is the highest degree or certificate you've earned
      from [School E] since May of [1996/1998]?
      1 = CERTIFICATE
      2 = ASSOCIATE'S DEGREE (AS, AA)
      3 = BACHELOR'S DEGREE (BA, BS, BFA, etc.)
      5 = POST-BACCALAUREATE CERTIFICATE
      6 = MASTER'S DEGREE (MA, MS, MBA, MFA, MDIV, etc.)
      7 = DOCTORAL/PROFESSIONAL DEGREE (PHD, EDD, JD, MD, DDS, etc.)
```

```
S_DMYE1
      In what month and year was that
      [certificate/degree] awarded?
      Month (1-12):
      Year (1996-2001):
S ERNE2
      Have you earned any other degrees or certificates
      from [School E] since May of [1996/1998]?
      1 = YES
      2 = NO
            [If 2, DK, or RE, goto S_ENROLL]
S_DEGE2
      What other degree or certificate have you earned
      from [School E] since May of [1996/1998]?
      1 = CERTIFICATE
      2 = ASSOCIATE'S DEGREE (AS, AA)
      3 = BACHELOR'S DEGREE (BA, BS, BFA, etc.)
      5 = POST-BACCALAUREATE CERTIFICATE
      6 = MASTER'S DEGREE (MA, MS, MBA, MFA, MDIV, etc.)
      7 = DOCTORAL/PROFESSIONAL DEGREE (PHD, EDD, JD, MD, DDS, etc.)
S_DMYE2
      In what month and year was that
      [certificate/degree] awarded?
      Month (1-12):
      Year (1996-2001):
S_ERNE3
      Have you earned any other degrees or certificates
      from [School E] since May of [1996/1998]?
      1 = YES
      2 = NO
            [If 2, DK, or RE, goto S_ENROLL]
```

```
S_DEGE3
     What other degree or certificate have you earned
     from [School E] since May of [1996/1998]?
     1 = CERTIFICATE
     2 = ASSOCIATE'S DEGREE (AS, AA)
     3 = BACHELOR'S DEGREE (BA, BS, BFA, etc.)
     5 = POST-BACCALAUREATE CERTIFICATE
      6 = MASTER'S DEGREE (MA, MS, MBA, MFA, MDIV, etc.)
      7 = DOCTORAL/PROFESSIONAL DEGREE (PHD, EDD, JD, MD, DDS, etc.)
S DMYE3
      In what month and year was that
      [certificate/degree] awarded?
     Month (1-12):
     Year (1996-2001):
S_ENROLL
     INTERVIEWER: YOU ARE ABOUT TO ENTER THE ENROLLMENT USER EXIT.
      INTERVIEWER: PLEASE ENTER THE RESPONSES IN THE USER EXIT.
      1 = ENTER THE USEREXIT
S_RSNOT
            [If not enrolled at two schools at same time, goto S_TRNSFR]
     According to the information you've already given me, you've
     attended more than one school at the same time. Could you tell me
     why you decided to enroll at more than one school?
     COLLECT UP TO 3 RESPONSES. (ENTER 0 FOR NO MORE).
     1 = GET DONE SOONER
     2 = TAKE EASIER CLASSES/FULFILL REQUIREMENTS
      3 = BETTER CLASS SCHEDULE AT OTHER SCHOOL
      4 = PREPARING TO TRANSFER TO/TRYING OUT ANOTHER SCHOOL
     5 = TRYING PROGRAM/MAJOR NOT AVAILABLE AT CURRENT SCHOOL
      6 = PARTICIPATED IN CONSORTIUM/TOOK CLASSES AT BRANCH CAMPUS
     7 = TAKING EXTRA CLASSES NOT RELATED TO MY PROGRAM (PERSONAL
         ENRICHMENT)
      8 = FINANCIAL REASONS
      9 = OTHER
```

S_TRNSFR

[If attended no or just one undergraduate school, goto S STPRS]

[Based on what you've told me so far, you attended more than one school as an undergraduate.]

When you changed schools, did you attempt to transfer any credits?

1 = YES

2 = NO

[If 2, DK, or RE, goto S_STPRS]

S_TRNCRD

Were all, some, or none of those credits accepted?

0 = NONE

1 = SOME

2 = ALL

S LFTTR

What were your reasons for enrolling at [most recent undergraduate school]?
COLLECT UP TO 3 RESPONSES. (ENTER 0 FOR NONE, OR NO MORE).

- 1 = OFFERED DESIRED PROGRAM/COURSEWORK
- 2 = REPUTATION OF PROGRAM/FACULTY/SCHOOL
- 3 = AFFORDABLE/OTHER FINANCIAL REASONS
- 4 = ACADEMIC PROBLEMS ELSEWHERE
- 5 = EARN DEGREE/CERTIFICATE
- 6 = PREPARE FOR NEW CAREER/DEGREE
- 7 = RETURNING TO PRIOR SCHOOL
- 8 = ADVANCE IN CURRENT JOB
- 9 = INCREASE INCOME POTENTIAL
- 10 = LOGISTICS LOCATION, HOUSING
- 11 = PERSONAL INTEREST/ENRICHMENT
- 12 = OTHER

S_STPRS

[If no gap in enrollment of more than three months, goto S_{END}]

According to what you told me, you've been enrolled some terms and taken other terms off. Why did you decide to take a break from school?

COLLECT UP TO 3 RESPONSES. (ENTER 0 FOR NO MORE).

F5 = NO BREAK IN ENROLLMENT/LONG SUMMER VACATION

- 1 = ACADEMIC PROBLEMS
- 2 = CLASSES NOT AVAILABLE/SCHEDULING NOT CONVENIENT
- 3 = NOT SATISFIED WITH PROGRAM/SCHOOL/CAMPUS/FACILITY
- 4 = DECIDING ON DIFFERENT PROGRAM OF STUDY
- 5 = TAKING TIME OFF FROM STUDIES
- 6 = PARTICIPATED IN CO-OP/INTERNSHIP PROGRAM
- 7 = CONFLICTS WITH JOB/MILITARY
- 8 = NEEDED TO WORK
- 9 = OTHER FINANCIAL REASONS
- 10 = CHANGE IN FAMILY STATUS (E.G., MARRIAGE, BABY, DEATH IN FAMILY)
- 11 = CONFLICTS WITH DEMANDS AT HOME/PERSONAL PROBLEMS
- 12 = TO PURSUE OTHER INTERESTS (E.G., TRAVEL, HOBBIES, ETC.)
- 13 = OTHER

S MAJVER

```
[If no enrollment since last interview, goto S_CURHRS]
[If no major preload, goto S_MAJOR]
[If last known school ≠ most recent undergrad school,
goto S_MAJOR]
```

Last time we talked to you, your major or program of study while attending [most recent undergraduate school] was [major].

[Is that still your major?/

Was that also your major when you were last enrolled there as an undergraduate?/

Was that also your major when you were last enrolled there?]

- 1 = YES
- 2 = NO

[If 1 goto S_GPA]

S_MAJOR INTERVIEWER: BE ALERT FOR DOUBLE MAJORS. What [is/was] your major, or program of study at [most recent undergraduate school]? NOTE: AS AN UNDERGRADUATE F5 = DOUBLE MAJOR F6 = UNDECLARED [If F5, goto S_MAJRAW] [Else if F6, DK, or RE, goto S_GPA] [Else goto S_MAJUX] S MAJRAW What [is/was] your primary major or program of study at [most recent undergraduate school]? What [is/was] your secondary major? S_MAJUX Major string: [major] INTERVIEWER: SELECT THE PROPER MAJOR CODE IN THE FOLLOWING SCREENS OF THE USEREXIT 1 = ENTER THE USEREXIT S_GPA What was your cumulative GPA through the end of your last term [as an undergraduate] at [most recent undergraduate school]? F5 = PASS/FAILF6 = NO GRADES AWARDED RANGE (0.00-5.00): S_NUMJOB How many jobs for pay [do you have/did you have during the last term you were enrolled at [most recent undergraduate school] [(as an undergraduate)]]? VERIFY NUMBER OF JOBS OVER 4. COUNT ONLY UNIQUE JOBS. RANGE (0-9): [If 0, DK, or RE, goto S_AID]

S_PRMROL

[Since you are both enrolled and working, do you consider yourself to be primarily.../
While you were both enrolled [(as an undergraduate)]
and working, would you say you were primarily...]

- 1 = A student working to meet expenses, or
- 2 = An employee who decided to enroll in school?

S_ENRHRS

About how many hours [do/did] you work each week [while you are enrolled/during the last term you were enrolled [(as an undergraduate)]]?

[COLLECT HOURS WORKED AT ALL JOBS HELD WHILE ENROLLED AT/NOTE TO INTERVIEWER: WHILE ENROLLED AT:]
[most recent undergraduate school]

HOURS WORKED (1-80):

S WRKREL

Would you say your job [is/was]...

- 1 = Closely related,
- 2 = Somewhat related, or
- 3 = Not related to your undergraduate major?

S_AID

Now, I'd like to ask you about any financial aid you may have received to help pay for your undergraduate education since we last spoke to you.

[Please exclude any aid you have received for your graduate education.]

INTERVIEWER: PLEASE ENTER THE RESPONSES IN THE USER EXIT.

1 = ENTER THE USEREXIT

S_UGLN Other than any money you may have borrowed from family or friends, how much [have you borrowed/did you borrow] in total for your undergraduate education? NOTE: COLLECT TOTAL AMOUNT OF UNDERGRADUATE STUDENT LOANS AMOUNT (RANGE: \$0 - \$150,000): [If 0, DK or RE, goto S_FAMLN] S_UGO How much of the \$[S_UGLN] do you still owe? ENTER F5 FOR ALL OF IT AMOUNT (RANGE: \$0 - \$150,000): S_FAMLN How much money [have you borrowed/did you borrow] from family and friends to pay for your undergraduate education? NOTE: COLLECT TOTAL AMOUNT OF UNDERGRADUATE LOANS FROM FAMILY/FRIENDS INCLUDE ONLY MONEY THAT R IS EXPECTED TO REPAY AMOUNT (RANGE \$0 - 100,000): S_CURHRS [If currently enrolled, goto S MAR] About how many hours do you work (for pay) each week? HOURS (RANGE: 0-80): [If 0, DK, or RE, goto S_UNEMP3] S_CURFST [If no new enrollment since last interview, goto S_UNEMP3] Is your current job the first job you've had since [earning your bachelor's degree from/leaving] [most recent undergraduate school]? 1 = YES2 = NO

```
S_UNEMP3
     Have you ever been unemployed for
     more than 3 months since you
      [graduated from/left] [most recent undergraduate school]
      [(with your bachelor's degree)]?
     1 = YES
      2 = NO
S_MAR
     Are you currently...
      IF RESPONSE IS "SINGLE," PROBE TO DETERMINE IF RESPONDENT WAS
     EVER MARRIED.
     1 = Single, never married
      2 = Married
     3 = Separated
      4 = Divorced
      5 = Widowed
S_HSHLD
     Who currently lives in your household?
     I don't need to know their names, just their relationship to you.
     COLLECT UP TO 3 RESPONSES. ENTER 0 FOR NO MORE. INCLUDE SPOUSE,
     CHILDREN, PARENTS, OTHER RELATIVES, FRIENDS, HOUSEMATES.
     1 = LIVE ALONE
      2 = A SPOUSE/PARTNER
      3 = PARENTS/OTHER RELATIVES
      4 = ROOMMATE/FRIEND (NOT PARTNER)
      5 = CHILDREN/DEPENDENTS
S_NUMDEP
     How many children are you [or your spouse]
      supporting?
     RANGE (0-20):
S_INC00
     How much did you earn from work in 2000?
     RANGE ($0 - $3,000,000):
```

S_EXPEVR What is the highest level of education you ever expect to complete? INTERVIEWER: HIGHEST DEGREE ATTAINED SO FAR: IF DO NOT EXPECT HIGHER LEVEL, ENTER CURRENT LEVEL/DEGREE 0 = NO DEGREE OR CERTIFICATE 1 = CERTIFICATE 2 = ASSOCIATE'S DEGREE 3 = BACHELOR'S DEGREE 5 = POST-BACCALAUREATE CERTIFICATE 6 = MASTER'S DEGREE (MA/MS) 7 = ADVANCED DEGREE - DOCTORATE OR FIRST-PROFESSIONAL (PHD, EDD, MD, JD, DDS, ETC.) S DISTED [If no new enrollment since last interview goto S_END] While [you were] at [most recent undergraduate school] [(as an undergraduate)]... How many distance education courses [have you taken/did you take]? (By distance education, I mean courses delivered using live, interactive TV or audio, pre-recorded TV or video, CD-ROM, or a computer-based system such as the Internet, e-mail, or chat rooms. Distance education does not include correspondence courses.) RANGE (0-50): S FORGN While [you were] at [most recent undergraduate school]

While [you were] at [most recent undergraduate school] [(as an undergraduate]...

How many years of instruction [have you had/did you have] in a single foreign language?

INTERVIEWERS: ROUND UP TO NEXT HIGHEST YEAR

RANGE (0-10):

S_END

This page is intentionally left blank