# **Emerging Health Threats**

# Avian Influenza

### New Research on Prevention and Treatment

Over the last several years, the highly pathogenic avian influenza A (H5N1) virus has spread to birds in Asia, Africa, Europe, and the Near East—and some of those birds have passed the virus on to humans. Of the few avian flu viruses that have crossed the species barrier to infect humans, H5N1 has caused the largest number of detected cases of severe disease and death. From late 2003 through December 2007, the virus caused nearly 350 laboratory-confirmed human infections; more than 60 percent of those infected died. Most people were infected after coming into close contact with infected birds, but health experts worry that these viruses could develop the ability to spread easily among humans, creating the potential for a pandemic.

In response to this threat, NCIRD researchers recently collaborated on testing an experimental drug as an alternative approach to preventing and treating avian flu in humans. The study results were promising. The novel sialidase fusion protein protected 100% of test mice from fatal disease, effectively blocked infection in 70% of them, and prevented the virus from spreading to their brains. The study also showed that with early treatment, mice that were infected had a better chance for survival.

# Investigating Flu Outbreaks in Poultry

In May 2007, NCIRD investigators went to Ghana to help investigate avian influenza outbreaks on poultry farms; these outbreaks marked the first known appearances of the H5N1 virus in the country. CDC staff joined national health officials on a mission to the neighboring Brong-Ahafo and Ashanti regions to conduct a needs assessment and assist with outbreak response.

The seven-person response team provided technical assistance and training for both local veterinary staff and human healthcare providers, and developed a set of recommendations based on their visit. One recommendation made after observing the response was the importance of having good communication and interactions between the human and veterinary health services so that both remain knowledgeable about the situation and are able to respond appropriately.

#### Communities in Vietnam join the effort

Vietnam has reported more human cases of avian influenza than almost any other country in the world. Thanks to a collaborative effort between CDC and the international relief and development organization CARE, residents of one region of Vietnam are making sustainable progress toward preventing and controlling outbreaks.

Every week, village health volunteers in Hai Phong, a province on the northeast coast of Vietnam, travel door-to-door talking to local farmers about bird flu. Using a questionnaire, they collect information from the farmers on local bird sickness and death. Since the project began in September 2006, the volunteers have been able to help identify several outbreaks of bird flu in the province. CARE has been responsible for project implementation, while CDC is providing the necessary technical expertise.

The results of the surveillance are helping CDC, CARE, and their local partners educate families in Hai Phong about the disease and how they can help prevent it. These efforts can reduce local outbreaks among poultry flocks and help prevent illness in humans—now and in the future. In addition, the project is helping link these efforts with the development of national and provincial early-warning systems. CDC and CARE are also planning to use this model to develop similar programs in other provinces in Vietnam, as well as in Laos, Cambodia, and other countries.

# Preparing CDC and the World for Pandemic . Influenza Improving laboratory

#### **Training CDC staff**

To increase its capacity to respond quickly and effectively to an influenza pandemicboth at home and globally-NCIRD provided Epidemic Intelligence Service (EIS) officers as well as CDC staff scientists and program officers with a comprehensive, three-day training course. This training covered a broad range of influenza-related topics, including surveillance, case investigation, case management, pandemic containment, infection control, and risk communications. As a result, CDC now has more than 500 staff members trained in the operational and scientific aspects of pandemic response.

#### Creating domestic rapid response teams

Working with the Council of State and Territorial Epidemiologists, NCIRD is helping every state in America create teams of public health responders to help combat potential outbreaks of avian influenza. Adapting its international rapid-response curricula for domestic use, NCIRD has created a three-day online training course, released May 15, 2007, that gives state and local responders the skills and knowledge they need to identify and control avian influenza-and potentially other emerging diseases. A novel aspect of the training is that it brings together human- and animal-health professionals in a multidisciplinary response to an avian influenza threat.

# surge capacity

As one of four WHO Collaborating Centers for the Surveillance, Epidemiology and Control of Influenza, NCIRD will be at the nexus of the next global pandemic response. In 2007, NCIRD commissioned a series of computer simulations of its laboratory surveillance processes to examine how well it is prepared to handle a future pandemic. The computer simulations indicated that the demand for diagnostic testing during a pandemic could be more than 20 times that of a normal flu season. The analysis further found that testing the expected sample load would require more than a 200% increase in staff, assigned across multiple shifts, as well as more laboratory space and equipment. The analysis also identified process bottlenecks and determined the resources required to handle multiple response scenarios. These findings will help us continue to refine our pandemic preparedness plans.



# Training the global health community

NCIRD has collaborated with WHO and other international health partners to develop training curricula to guide the development and implementation of national pandemic plans. In addition, NCIRD is helping countries threatened by avian influenza to develop rapid response teams, enhance their flu sureillance systems, and implement advanced laboratory diagnostic techniques.

# Developing early-warning networks

To react quickly to a flu pandemic, the global health community must have in place effective and wide-reaching surveillance systems. CDC has been working to prepare its partners in Central Europe, Central and Southeast Asia, South America, and Africa through training on surveillance and other relevant topics. CDC also provided on-site technical assistance at workshops for staff in Mongolia and Russia, and partnered with the World Health Organization to develop a generic influenza surveillance protocol for countries in Southeast Asia working to expand their flu and severe respiratory disease surveillance.



# *Vaccine Research and Development*

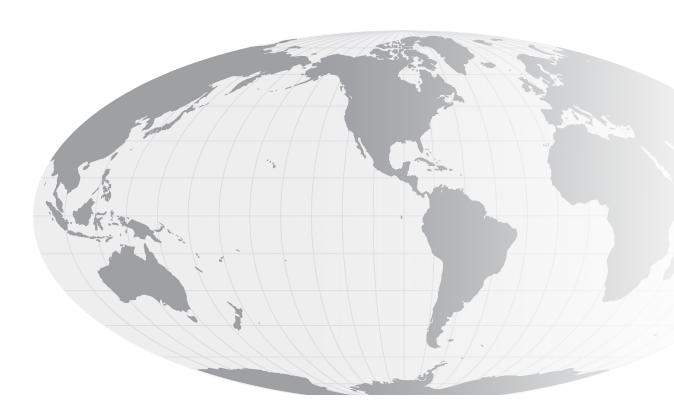
Developing new vaccines is a critical aspect of preparing for new pandemic threats. In collaboration with the National Center for Environmental Health, NCIRD has been working to improve its method for testing the potency of pandemic and seasonal influenza vaccines, with the aim of greater speed, sensitivity, precision, and accuracy in the quantification of influenza hemagglutinin, the component critical for immune response to a vaccine. Other NCIRD research is exploring how to create vaccines that offer broader cross-reactive immunity and protection, especially for the elderly, as well as how to develop techniques to speed vaccination and extend vaccine supply. For example, preliminary results from a study led by CDC and the Walter Reed Army Medical Center indicate that during a vaccine shortage, healthcare providers might be able to stretch limited vaccine supply by immunizing healthy adults with a half-dose of seasonal influenza vaccine.

## Global Disease Detection Innovative Project

Disease surveillance systems depend on timely, accurate diagnoses in order to provide data for outbreak detection and response, as well as to correctly inform policy decisions. *Now in its second year, NCIRD's Global Disease Detection (GDD) Innovative Project is adapting existing polio and measles surveillance networks to build sustainable surveillance and laboratory capacity for emerging infectious diseases.* The project focuses on surveillance for acute encephalitis and meningitis in Bangladesh, China, and India, with a combined population of more than 2.5 billion people. In addition, these systems will enable programs to distinguish between the many causes of these syndromes — for example, Japanese encephalitis, *Neisseria meningitidis, Streptococcus pneumoniae* and *Haemophilus influenzae.* This initiative will help ensure appropriate responses to outbreaks as well as necessary adjustments to vaccination strategies. In 2007, GDD project accomplishments included:

- In-country assessments of surveillance/laboratory needs;
- Development of technical protocols for surveillance of acute meningitis and encephalitis syndrome;
- Training in surveillance, laboratory testing, bacteriology, and RT PCR; and
- Initiation of surveillance activities in two sentinel sites in India, three sentinel sites in Bangladesh, and four provinces in China.

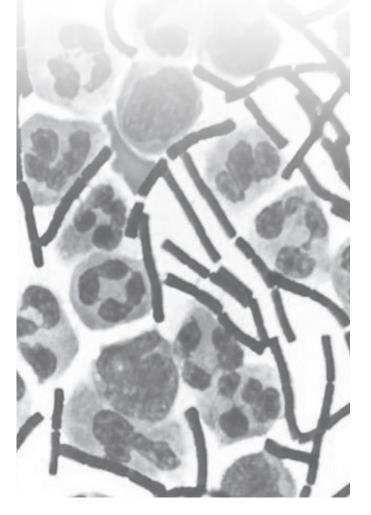
All the sentinel sites in these three countries are reporting acute encephalitis and meningitis cases. Specimens are being tested at the national laboratories with enhanced capacity developed through the GDD Innovative Project.



## Studying Anthrax Vaccine

Anthrax can cause serious illness or death in both humans and animals. Though it no longer captures headlines like it did in 2001—when 22 people were infected following distribution of mail contaminated with the anthrax-causing bacteria *Bacillus anthracis* the disease is still considered a bioterrorist threat, and military personnel are routinely vaccinated against it.

There is currently only one anthrax vaccine licensed in the United States: Anthrax Vaccine Adsorbed (AVA), also known as Biothrax<sup>®</sup>. NCIRD is conducting ongoing research to ensure it is safe and easy to use. One of these studies—a large-scale, multi-center, Phase IV human clinical trial with more than 1,500 participants is evaluating whether the vaccine can be administered more easily, using fewer vaccinations, and with fewer side effects. Though the study will not conclude until 2009, interim results have been submitted for U.S. Food and Drug Administration review.



#### Studying Past Pandemics Gives Hope for Identifying New Ones

Between 1918 and 1919, a flu pandemic (commonly referred to as the Spanish Flu) killed as many as 50 million people worldwide. Now NCIRD researchers and their colleagues have found molecular-level clues to how the virus that caused the pandemic was able to spread. In an article in the February 5, 2007, issue of Science entitled "A Two-Amino Acid Change in the Hemagglutinin of the 1918 Influenza Virus Abolishes Transmission," the researchers reported that by altering two amino acids in one of the surface proteins of the virus, they could create a version of the virus that is unable to spread between test animals, yet still retains its ability to cause severe illness. This discovery provides insight into changes in the 1918 virus that led to person-to-person transmission.


# Detecting and Investigating Swine Influenza

On rare occasions, swine influenza virus can infect humans and cause serious illness, especially in young children or people with underlying health problems. In the past, CDC typically received one influenza virus isolate from humans each year that tested positive for swine influenza. However, more of these infections were detected in 2006 and 2007, likely as a result of increased diagnostic capabilities. In 2007, NCIRD helped identify and investigate five human cases of swine influenza in Illinois, Iowa, Michigan, and Ohio. These were detected as cases of novel influenza A virus infection, which became a nationally notifiable condition fairly recently. Because person-to-person transmission of novel influenza A viruses could signal the beginning of an influenza pandemic, it was critical that CDC investigate the cases immediately. Working with state and local health departments as well as state animal health authorities, CDC staff helped assess the scope of swine-to-human infections, the sources of the infections, and any possible human-to-human transmission of the virus. These and future swine influenza investigations will help further national pandemic preparedness and response.

035



Appendix



# Calendar o

#### National Vaccine Advisory Committee

Meeting (NVAC) February 5-6, 2008 Washington, DC 202-690-5566 www.hhs.gov/nvpo/nvac

#### FDA's Vaccines and Related Biologicals

Advisory Committee (VRBAC) February 20-21, 2008 Hilton Hotel DC/Gaithersburg Gaithersburg, MD www.fda.gov/Cber

#### **American College of Preventive Medicine**

(ACPM)—Preventive Medicine February 20–23, 2008 Austin, TX www.preventivemedicine2008.org/

#### **Advisory Committee on Immunization Practices**

February 27-28, 2008 Atlanta, GA www.cdc.gov/vaccines/recs/acip/

58th National Medical Association (NMA) **Convention—Health Care Justice: Pursuing** the Dream of a Healthy Society March 12-16, 2008 Hyatt Regency Houston Houston, TX www.amsa.org/conv/

#### 25th Annual Behavioral Risk Factor Surveillance System Conference—"BRFSS: Meeting Challenges

and Staying Ahead" March 15-19, 2008 Florida Hotel and Conference Center Orlando, FL www.cdc.gov/brfss/conference/

#### **International Conference on Emerging**

**Infectious Diseases (ICEID)** March 16-19, 2008 Hyatt Regency Atlanta Atlanta, GA http://www.iceid.org/

#### 42nd National Immunization Conference

March 17-20, 2008 Hilton Atlanta Atlanta, GA www.cdc.gov/vaccines/events/nic/default.htm

#### 7th Annual Forum for Improving Children's Health Care

March 19-21, 2008 InterContinental Miami Miami, FL www.nichq.org/nichq

#### 57th Annual Epidemic Intelligence Service (EIS)

Conference April 14-18, 2008 www.cdc.gov/eis/conference/conference.htm

#### National Infant Immunization Week (NIIW)

Vaccination Week in the Americas (VWA) April 19-26, 2008 www.cdc.gov/vaccines/events/niiw/

#### World Vaccine Congress Washington

April 21-24, 2008 Hyatt Regency Crystal City Arlington, VA www.terrapinn.com/2008/

#### 11th Annual Conference on Vaccine Research

May 5-8, 2008 Baltimore Marriott Waterfront Hotel, Baltimore, MD www.nfid.org/conferences/vaccine08/

#### National Rural Health Association (NRHA)

May 7–10, 2008 New Orleans, LA www.nrharural.org/conferences/

#### National Influenza Vaccine Summit Meeting

May 12-13, 2007 Atlanta, GA www.preventinfluenza.com/

#### 53rd Annual Meeting and Exposition

American College of Nurse-Midwives (ACNM) May 23-29, 2008 Boston, MA www.midwife.org

#### 35th Annual Global Health Council's International Conference

May 27-31, 2008 Omni Shoreham Hotel Washington, DC www.globalhealth.org/conference/

			MAY			
S	Μ	T	w	T.	F	S
				1	2	3
4	5	6	7	8	9	10
11	12	13	14	15	16	17
18	19	20	21	22	23	24
25	26	27	28	29	30	31

			IUNE			
S	F	т	w	т	Μ	S
7	6	5	4	3	2	1
14	13	12	11	10	9	8
21	20	19	18	17	16	15
28	27	26	25	24	23	22
					30	29
	27	26	25	24		

	**	** **.	cuc.	5017	vuev	cifico	e veni	10/111	c/uc	iuun																
										IARC	н										s	м	T	MAY W	т	F
							<u> </u>	M	Т	W	Т	F	S												1	2
S	М	FEE T	BRUA W	ARY T	F	S	2	3	4	5	6	7	1 8	s	м	т	APRI W	L T	F	S				7 14		
3	4	5	6	7	1 8	2 9	9 16 23 30	17	18	19	13 20 27	21	22	6	7	1 8	2 9		11					21 28		
17	11 18 25		20		22												16 23 30		18 25							

# Events 200

#### National Vaccine Advisory Committee

Meeting (NVAC) June 3-4, 2008 202-690-5566 www.hhs.gov/nvpo/nvac

#### 6th International Symposium on Pneumococci

& Pneumococcal Diseases June 8-12, 2008 Reykjavik, Iceland www.congress.is/ISPPD-6/

#### **Advisory Committee on Immunization Practices**

June 25-26, 2008 Atlanta, GA http://www.cdc.gov/vaccines/recs/acip/

#### 40th Annual National Association of

School Nurses Conference (NASN) June 28 - July 1, 2008 Albuquerque, NM www.nasn.org/

#### 2008 Joint Statistical Meeting

August 3-7, 2008 Denver Convention Center Denver, CO www.amstat.org/meetings/

#### 36th Annual National Black Nurses Association

(NBNA) Institute and Conference August 4-8, 2008 The Mandalay Bay Resort & Casino Las Vegas, NV http://www.nbna.org/calendar.htm

#### 2nd Annual National Conference on Health

Communication, Marketing, and Media August 12-14, 2008 Atlanta, GA www.cdc.gov/healthmarketing/conference2008.htm



		SEP	TEM	BER									
S	Μ	т	W	Т	F	S							
	1	2	3	4	5	6			SEP	TEM	BER		
7	8	9	10	11	12	13	S	Μ	. Т	W	т	F	S
14		16					-	1	2	3	4	5	6
		23	24	25	26	27	7	8	9	10	11	12	13
28	29	30					14	15	16	17	18		
							21	22	23	24	25	26	27
							28	29	30				

#### Association of State and Territorial Health Officials (ASTHO) & National Association of County and City Health **Officials (NACCHO) Joint Conference**

September 9-12, 2008 Sacramento Convention Center Hyatt Regency Sacramento, Sheraton Grand Sacramento Sacramento, CA www.naccho.org/ www.astho.org

#### National Vaccine Advisory Committee Meeting (NVAC)

September 16-17, 2008 202-690-5566 www.hhs.gov/nvpo/nvac

#### National Adult Immunization Awareness Week

September 21-27, 2008 Nationwide www.cdc.gov/vaccines/events/naiaw/

#### National Public Health Information Coalition (NPHIC)

October 5-8, 2008 San Antonio, TX http://www.nphic.org/

Advisory Committee on Immunization Practices (ACIP) October 22-23, 2008 Atlanta, GA http://www.cdc.gov/vaccines/recs/acip/

#### 48th Annual Interscience Conference on Antimicrobial Agents and Chemotherapy (ICAAC) /46th Annual Infectious Disease Society of America (IDSA) Meeting October 25-28, 2008

Washington, DC www.idsociety.org/

136th Annual American Public Health Association Meeting-**Public Health Without Borders** October 25-29, 2008 San Diego, CA www.apha.org/meetings/

#### 82nd Annual ASHA School Health Conference— Finding Human Ground in Human Sexuality & Other **Adolescent Health Issues**

November 12-15, 2008 Hyatt Regency Downtown Tampa Tampa, FL www.ashaweb.org/annual\_conferences.html

#### National Influenza Vaccination Week (NIVW)

December 7-13, 2008 www.cdc.gov/flu

							s	м		VEM	BER T	F	S							
							1						1			DE	CEM	BER		
		00	TOB	ER			2	3	4	5	6	7	8	ll s	M	Т	W	Т	F	S
S	Μ	т	W	Т	F	S	9	10	11	12	13	14	15		1	2	3	4	5	6
	9.1		1	2	3	4	1	5 17	18	19	20	21	22	7	8	9	10	11	12	13
5	6	7	8	9	10	11	23	0 24	25	26	27	28	<b>29</b>	14		1	17		19	
12	13	14	15	16	17	18								21		23			26	27
19	20	21	22	23	24	25									29					
26	27	28	29	30	31															

# Who's who in NCIRD

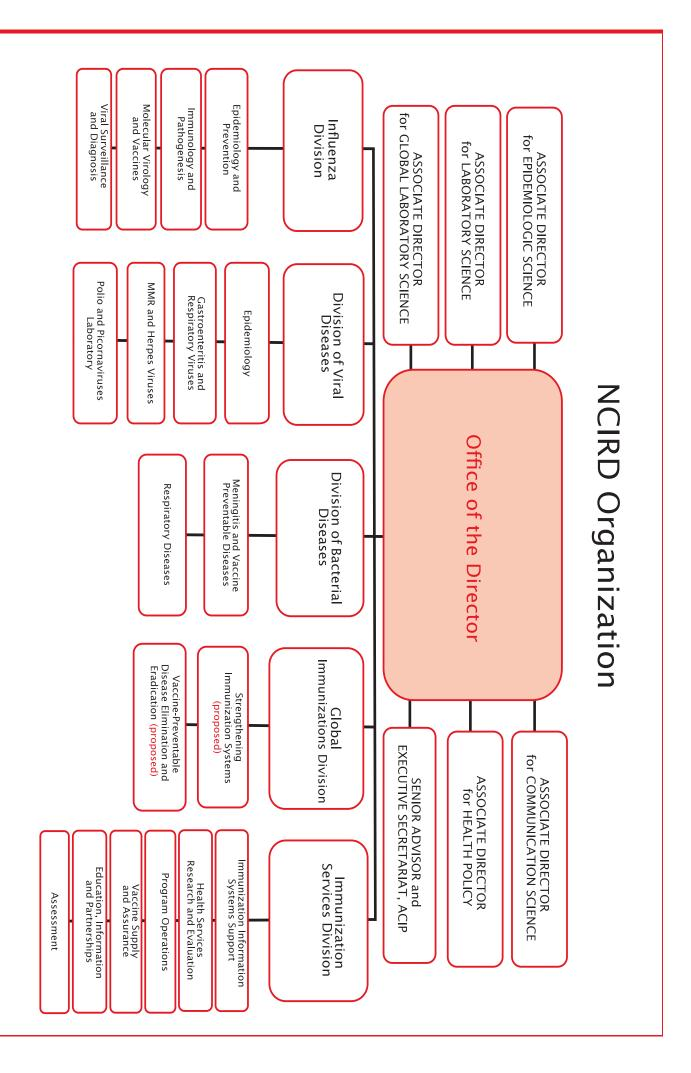



# Center Leadership

Vanda Kelley Associate Director for Policy, ISD	Olen Kew Associate Director for Global Laboratory Science,	Alexander Klimov Chief, Virus Surveillance and Diagnosis Branch,	Wendi Kuhnert Associate Director for Laboratory Science, DVD		
Derrick Lake Program Management Officer, DBD	NCIRD Eric Mast Associate Director for Science, GID	ID Alison Mawle Associate Director for Laboratory Science, NCIRD	Nancy Messonnier Chief, Meningitis and Vaccine Preventable Diseases Branch, DBD		
Ann Moen Associate Director for Extramural Programs, ID	Gina Mootrey Associate Director for Adult Immunization, ISD	Trudy Murphy* Associate Director for Science, DBD	Mark Pallansch Chief, Polio and Picorna- viruses Laboratory Branch, DVD		
Larry Pickering Senior Advisor, NCIRD ; Executive Secretariat, ACIP	Kristin Pope Associate Director for Health Policy, NCIRD	Lance Rodewald Director, ISD	<mark>Jeanne Santoli</mark> Deputy Director, ISD		
Anne Schuchat Director, NCIRD	Jane Seward* Deputy Director, DVD	Michael Shaw Associate Director for Laboratory Science, ID	Kristine Sheedy Associate Director for Communica- tion Science, NCIRD		
Abigail Shefer Associate Director for Science, ISD	Jim Singleton Chief, Assessment Branch, ISD	Julie Smith Program Management Officer, ISD	Kathy Towers-Solis Chief, Education, Information and Partnership Branch, ISD		
Gary Urquhart* Chief, Immunization Information Systems Support Branch, ISD	Greg Wallace Chief Vaccine Supply and Assurance Branch, ISD	Melinda Wharton Deputy Director, NCIRD	Cynthia Whitney Chief, Respiratory Diseases Branch, DBD		
Pascale Wortley Chief, Health Services Res	earch				

Y

Health Services Research and Evaluation Branch, ISD





MCV4

Hepatitis A<sup>9</sup>

Meningococcal<sup>10</sup>

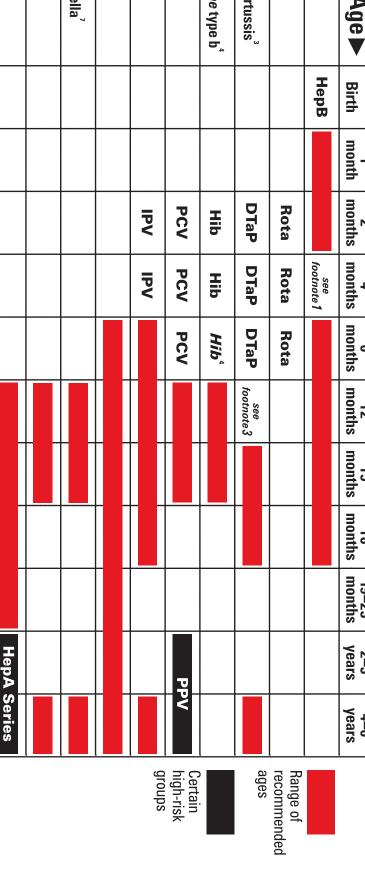
For those who fall behind or start late, see the catch-up schedule	or thos	For those who fall behind or start late, see	fall beh	equie hind or	start la	te, see	the ca	eq U- tch-up	the catch-up schedule	ule	NITED ST	TATES •
Vaccine▼ Age►	Birth	1 month	2 months	4 months	6 months	12 months	15 months	18 months	19–23 months	2–3 years	4–6 years	
Hepatitis B <sup>1</sup>	HepB			see footnote 1								
Rotavirus <sup>2</sup>			Rota	Rota	Rota							Range of recomme
Diphtheria, Tetanus, Pertussis <sup>3</sup>			DTaP	DTaP	DTaP	see footnote3						ages
Haemophilus influenzae type b			Hib	Hib	Hib <sup>4</sup>							
Pneumococcal <sup>5</sup>			PCV	PCV	PCV					PPV	Ŷ	Certain high-risk
Inactivated Poliovirus			IPV	IPV								groups
Influenza												
Measles, Mumps, Rubella												
Varicella®												

# J 1\_ } 7 5 ٦ D 7 5 2008

combination are indicated and other components of the vaccine are not contraindicated and if approved by the Food and Drug Administration for that dose of the series. Providers should consult the respective Advisory Committee on Immunization Practices statement for detailed recommendations, including for high risk conditions: http://www.cdc.gov/vaccines/pubs/ACIP-list.htm. Clinically significant adverse events that follow immunization should be reported to the Vaccine Adverse Event Reporting System (VAERS). Guidance

about how to obtain and complete VAERS form is available at www.vaers.hhs.gov or by telephone, 800-822-7967.

These schedules indicate the recommended ages for routine administration of currently licensed childhood vaccines, as of December 1, 2007, for persons aged 0 through 18 years. Additional information is available at www.cdc.gov/vaccines/recs/schedules. Any dose not administered at the recommended age should be administered at any subsequent visit, when indicated and feasible. Additional vaccines may be licensed and recommended during the year. Licensed combination vaccines may be used whenever any components of the



# 045

# Recommended Immunization Schedule for Persons Aged 7–18 Years—UNITED STATES • 2008

For those who fall behind or start late, see the green bars and the catch-up schedule

Varicella <sup>10</sup>	Measles, Mumps, Rubella <sup>9</sup>	Inactivated Poliovirus <sup>8</sup>	Hepatitis B <sup>7</sup>	Hepatitis A <sup>6</sup>	Influenza <sup>5</sup>	Pneumococcal <sup>4</sup>	Meningococcal <sup>3</sup>	Human Papillomavirus <sup>2</sup>	Diphtheria, Tetanus, Pertussis <sup>1</sup>	Vaccine ▼ Age ►
							MCV4	see footnote 2	see footnote 1	7–10 years
				HepA Series	Influenza (Yearly)	PPV	MCV4	HPV (3 doses)	Tdap	11–12 years
				<i>w</i>						13-18 years
		groups	Certain		immunization		ayes			

		september 2008						
INDICATION -	Pregnancy	Immuno- compromising conditions (excluding human immunodeficiency virus (HIVI), medications, radiation <sup>13</sup>	Immuno- compromising (excluding human immunodeficiency virus [HIV]), medications, radiation <sup>19</sup>	Diabetes, heart disease, chronic pulmonary disease, chronic alcoholism	Asplenia <sup>12</sup> (including elective splenectomy and terminal complement component deficiencies)	Chronic liver disease	Kidney failure, end-stage renal disease, receipt of hemodialysis	Health-care personnel
Tetanus, diphtheria,				1 dose Td boost	ter every 10 yrs			
pertussis (Td/Tdap)',*				M Substitu	Substitute 1 dose of Tdap for Td	ip for Td		
Human papillomavirus (HPV) <sup>2</sup> *			ω	3 doses for female	es through age 26 yrs (0, 2,	6 yrs (0, 2, 6 mos)	5	
Measles, mumps, rubella (MMR) <sup>3,*</sup>	Cor	Contraindicated				or 2 doses		
Varicella4*	Cor	Contraindicated			2 doses	es (0, 4–8 wks)		
Influenza <sup>5,*</sup>			_	dose TIV annual	lly			1 dose TIV or LAIV annually
Pneumococcal (polysaccharide)67				1–2 d	doses			
Hepatitis A <sup>8</sup> *							_	
Hepatitis B <sup>9,*</sup>							_	
Meningococcal <sup>10,*</sup>								
Zoster <sup>11</sup>	Cor	Contraindicated				1 dose		
*Covered by the Vaccine Injury Compensation Program.	For of i	For all persons in this category who mee For all persons in this category who kee the age requirements and who lack evid of immunity (e.g., lack documentation of vaccination or have no evidence of prior	For all persons in this category who meet the age requirements and who lack evidence of immunity (e.g., lack documentation of vaccination or have no evidence of prior		Recommended present (e.g., or occupational, li	Recommended if some other risk factor is present (e.g., on the basis of medical, occupational, lifestyle, or other indications)	ctor is , ations)	
These schedules indicate the recommended age groups and medical indications for which administration of currently licensed vaccines are commonly indicated for adults ages 19 years and older, as of October 1, 2007. Licensed combination vaccines may be used whenever any components of the combination are indicated and when the vaccine's other components are not contraindicated. For detailed recommendations on all vaccines, including those used primarily for travelers or that are issued during the year, consult the manufacturers' package inserts and the complete statements from the Advisory Committee on Immunization Practices	groups and medical may be used whene used primarily for	l indications for whic ever any components travelers or that are i	h administration of cu of the combination a ssued during the yea	arrently licensed vac are indicated and wh r, consult the manuf	cines are commonly nen the vaccine's oth acturers' package in:	indicated for adults er components are r serts and the comple	ccines are commonly indicated for adults ages 19 years and older, as of hen the vaccine's other components are not contraindicated. For detailed facturers' package inserts and the complete statements from the Advisory	der, as of or detailed he Advisory

Figure 2. Vaccines that might be indicated for adults based on medical and other indications United States, October 2007 – September 2008

# 047 **Recommended Adult Immunization Schedule**

Note: These recommendations must be read with the footnotes that follow.

# Figure 1. Recommended adult immunization schedule, by vaccine and age group United States, October 2007 – September 2008

*Covered by the Vaccine Injury Compensation Program.	Zoster <sup>11</sup>	Meningococcal <sup>10,*</sup>	Hepatitis B <sup>9,*</sup>	Hepatitis A <sup>®,*</sup>	Pneumococcal (polysaccharide)67	Influenza <sup>5,*</sup>	Varicella4*	Measles, mumps, rubella (MMR)³*	Human papillomavirus (HPV)2*	Tetanus, diphtheria, pertussis (Td/Tdap) <sup>1,*</sup>	VACCINE ▼ AGE GROUP ►
For all persons in this category who meet the age requirements and who lack evidence of immunity (e.g., lack documentation of vaccination or have no evidence of prior									3 doses females (0,2,6 mos)	1 dose Td	19–49 years
eet Recommended if some other risk factor is present (e.g., on the basis of medical, of occupational, lifestyle, or other indications) or						anr	, <b>O</b>			1 dose Td booster every 10 yrs e of Tdap for Td.	50–64 years
other risk factor is sis of medical, or other indications)	1 dose										≥65 years

Information on how to file a Vaccine Injury Compensation Program claim is available at www.hrsa.gov/vaccinecompensation or by telephone, 800-338-2382. To file a claim for vaccine injury, contact the U.S. Court of Federal Claims, 717 Madison Place, N.W., Washington, D.C. 20005; telephone, 202-357-6400. Report all clinically significant postvaccination reactions to the Vaccine Adverse Event Reporting System (VAERS). Reporting forms and instructions on filing a VAERS report are available at www.vaers.hhs.gov or by telephone, 800-822-7967.

Additional information about the vaccines in this schedule, extent of available data, and contraindications for vaccination is also available at www.cdc.gov/vaccines or from the CDC-INFO Contact Center at

800-CDC-INFO (800-232-4636) in English and Spanish, 24 hours a day, 7 days a week. Use of trade names and commercial sources is for identification only and does not imply endorsement by the U.S. Department of Health and Human Services.

# Catch-up Immunization Schedule UNITED STATES • 2008 for Persons Aged 4 Months–18 Years Who Start Late or Who Are More Than 1 Month Behind

The table below provides catch-up schedules and minimum intervals between doses for children whose vaccinations have been delayed. A vaccine series does not need to be restarted, regardless of the time that has elapsed between doses. Use the section appropriate for the child's age.

			l years of age		
			<b>3 months</b> if first dose administered at younger than	12 mos	Valicella
			4 weeks if first dose administered at age 13 years or older	5	
			4 weeks	12 mos	Measles, Mumps, Rubella <sup>7</sup>
	4 weeks <sup>6</sup>	4 weeks	4 weeks	6 wks	Inactivated Poliovirus <sup>6</sup>
		8 weeks (and 16 weeks after first dose)	4 weeks	Birth	Hepatitis B <sup>1</sup>
			6 months	12 mos	Hepatitis A <sup>9</sup>
		12 weeks	4 weeks	9 yrs	Human Papillomavirus <sup>11</sup>
	<b>6 months</b> if first dose administered at younger than 12 months of age	4 weeks if first dose administered at younger than 12 months of age 6 months if first dose administered at age 12 months or older.		7 yrs <sup>10</sup>	Tetanus, Diphtheria/ Tetanus, Diphtheria, Pertussis <sup>10</sup>
		FOR PERSONS AGED 7–18 YEARS	CATCH-UP SCHEDULE FOR		
			6 months	12 mos	Hepatitis A <sup>9</sup>
• • • • • • • • • • • • • • • • • • •			3 months	12 mos	Varicella <sup>8</sup>
			4 weeks	12 mos	Measles, Mumps, Rubella <sup>7</sup>
• • • • • • • • • • • • • • • • • • •	4 weeks <sup>6</sup>	4 weeks	4 weeks	6 wks	Inactivated Poliovirus <sup>6</sup>
	8 weeks (as final dose) This dose only necessary for children aged 12 months–5 years who received 3 doses before age 12 months	4 weeks if current age is younger than 12 months 8 weeks (as final dose) if current age is 12 months or older No further doses needed for healthy children if previous dose administered at age 24 months or older	4 weeks if first dose administered at younger than 12 months of age 8 weeks (as final dose) if first dose administered at age 12 months or older or current age 24–59 months No further doses needed for healthy children if first dose administered at age 24 months or older	6 wks	Pneumococcal <sup>5</sup>
	8 weeks (as final dose) This dose only necessary for children aged 12 months–5 years who received 3 doses before age 12 months	4 weeks <sup>4</sup> if current age is younger than 12 months 8 weeks (as final dose) <sup>4</sup> if current age is 12 months or older and second dose administered at younger than 15 months of age No further doses needed if previous dose administered at age 15 months or older.	4 weeks if first dose administered at younger than 12 months of age 8 weeks (as final dose) if first dose administered at age 12-14 months No further doses needed if first dose administered at 15 months of age or older	6 wks	Haemophilus influenzae type b <sup>4</sup>
6 months <sup>3</sup>	6 months	4 weeks	4 weeks	6 wks	Diphtheria, Tetanus, Pertussis <sup>3</sup>
		4 weeks	4 weeks	6 wks	Rotavirus <sup>2</sup>
		8 weeks (and 16 weeks after first dose)	4 weeks	Birth	Hepatitis B <sup>1</sup>
		CATCH-UP SCHEDULE FOR PERSONS AGED 4 MONTHS-6 YEARS	CATCH-UP SCHEDULE FOR PERS		

# Footnotes

#### to immunization schedules

#### **Childhood Schedule Footnotes**

#### 1. Hepatitis B vaccine (HepB). (Minimum age: birth)

#### At birth:

- Administer monovalent HepB to all newborns prior to hospital discharge.
- If mother is hepatitis B surface antigen (HBsAg) positive, administer HepB and 0.5 mL of hepatitis B immune globulin (HBIG) within 12 hours of birth.
  If mother's HBsAg status is unknown, administer HepB within 12 hours of birth. Determine the HBsAg status as soon as possible and if HBsAg
- In mother's FIBSAg status is unknown, administer FIEPB within 12 hou positive, administer HBIG (no later than age 1 week).
- If mother is HBsAg negative, the birth dose can be delayed, in rare cases, with a provider's order and a copy of the mother's negative HBsAg laboratory report in the infant's medical record.

#### After the birth dose:

- The HepB series should be completed with either monovalent HepB or a combination vaccine containing HepB. The second dose should be administered at age 1–2 months. The final dose should be administered no earlier than age 24 weeks. Infants born to HBsAg positive mothers should be tested for HBsAg and antibody to HBsAg after completion of at least 3 doses of a licensed HepB series, at age 9–18 months (generally at the next well-child visit).
- 4-month dose:
- It is permissible to administer 4 doses of HepB when combination vaccines are administered after the birth dose. If monovalent HepB is used for doses after the birth dose, a dose at age 4 months is not needed.

#### 2. Rotavirus vaccine (Rota). (Minimum age: 6 weeks)

- Administer the first dose at age 6–12 weeks.
- Do not start the series later than age 12 weeks.
- Administer the final dose in the series by age 32 weeks. Do not administer any dose later than age 32 weeks.
- Data on safety and efficacy outside of these age ranges are insufficient.

#### 3. Diphtheria and tetanus toxoids and acellular pertussis vaccine (DTaP). (Minimum age: 6 weeks)

- The fourth dose of DTaP may be administered as early as age 12 months, provided 6 months have elapsed since the third dose.
- Administer the final dose in the series at age 4-6 years.

#### 4. Haemophilus influenzae type b conjugate vaccine (Hib). (Minimum age: 6 weeks)

- If PRP-OMP (PedvaxHIB<sup>®</sup> or ComVax<sup>®</sup> [Merck]) is administered at ages 2 and 4 months, a dose at age 6 months is not required.
- TriHIBit\* (DTaP/Hib) combination products should not be used for primary immunization but can be used as boosters following any Hib vaccine in children age 12 months or older.

#### 5. Pneumococcal vaccine. (Minimum age: 6 weeks for pneumococcal conjugate vaccine [PCV]; 2 years for pneumococcal polysaccharide vaccine [PPV])

- Administer one dose of PCV to all healthy children aged 24–59 months having any incomplete schedule.
  Administer PPV to children aged 2 years and older with underlying medical conditions.
- Administer I I V to emarch aged 2 years and older with underrying medical conditions.

#### 6. Influenza vaccine. (Minimum age: 6 months for trivalent inactivated influenza vaccine [TIV]; 2 years for live, attenuated influenza vaccine [LAIV]) Administer annually to children aged 6–59 months and to all eligible close contacts of children aged 0–59 months.

- Administer annually to children 5 years of age and older with certain risk factors, to other persons (including household members) in close contact with persons in groups at higher risk, and to any child whose parents request vaccination.
- For healthy persons (those who do not have underlying medical conditions that predispose them to influenza complications) ages 2–49 years, either LAIV or TIV may be used.
- Children receiving TIV should receive 0.25 mL if age 6-35 months or 0.5 mL if age 3 years or older.
- Administer 2 doses (separated by 4 weeks or longer) to children younger than 9 years who are receiving influenza vaccine for the first time or who were vaccinated for the first time last season but only received one dose.

#### 7. Measles, mumps, and rubella vaccine (MMR). (Minimum age: 12 months)

• Administer the second dose of MMR at age 4-6 years. MMR may be administered before age 4-6 years, provided 4 weeks or more have elapsed since the first dose.

#### 8. Varicella vaccine. (Minimum age: 12 months)

- Administer second dose at age 4-6 years; may be administered 3 months or more after first dose.
- Do not repeat second dose if administered 28 days or more after first dose.

#### 9. Hepatitis A vaccine (HepA). (Minimum age: 12 months)

- Administer to all children aged 1 year (i.e., aged 12-23 months). Administer the 2 doses in the series at least 6 months apart.
- Children not fully vaccinated by age 2 years can be vaccinated at subsequent visits.
- HepA is recommended for certain other groups of children, including in areas where vaccination programs target older children.

#### 10. Meningococcal vaccine. (Minimum age: 2 years for meningococcal conjugate vaccine (MCV4) and for meningococcal polysaccharide vaccine (MPSV4))

- Administer MCV4 to children aged 2–10 years with terminal complement deficiencies or anatomic or functional asplenia and certain other high-risk groups. MPSV4 is also acceptable.
  - Administer MCV4 to persons who received MPSV4 3 or more years previously and remain at increased risk for meningococcal disease.

#### **Adolescent Schedule Footnotes**

#### 1. Tetanus and diphtheria toxoids and acellular pertussis vaccine (Tdap). (Minimum age: 10 years for BOOSTRIX\* and 11 years for ADACEL\*\*)

- Administer at age 11-12 years for those who have completed the recommended childhood DTP/DTaP vaccination series and have not received a tetanus and diphtheria toxoids (Td) booster dose.
- 13-18-year-olds who missed the 11-12 year Tdap or received Td only are encouraged to receive one dose of Tdap 5 years after the last Td/DTaP dose.

#### 2. Human papillomavirus vaccine (HPV). (Minimum age: 9 years)

- Administer the first dose of the HPV vaccine series to females at age 11-12 years.
- Administer the second dose 2 months after the first dose and the third dose 6 months after the first dose.
- Administer the HPV vaccine series to females at age 13-18 years if not previously vaccinated.

#### 3. Meningococcal vaccine.

- Administer MCV4 at age 11-12 years and at age 13-18 years if not previously vaccinated. MPSV4 is an acceptable alternative.
- Administer MCV4 to previously unvaccinated college freshmen living in dormitories.
- MCV4 is recommended for children aged 2-10 years with terminal complement deficiencies or anatomic or functional asplenia and certain other high-risk groups.
- Persons who received MPSV4 3 or more years previously and remain at increased risk for meningococcal disease should be vaccinated with MCV4.

#### 4. Pneumococcal polysaccharide vaccine (PPV).

• Administer PPV to certain high-risk groups.

#### 5. Influenza vaccine.

- Administer annually to all close contacts of children aged 0-59 months.
- Administer annually to persons with certain risk factors, health-care workers, and other persons (including household members) in close contact with persons in groups at higher risk.
- Administer 2 doses (separated by 4 weeks or longer) to children younger than 9 years who are receiving influenza vaccine for the first time or who were vaccinated for the first time last season but only received one dose.
- For healthy nonpregnant persons (those who do not have underlying medical conditions that predispose them to influenza complications) ages 2–49 years, either LAIV or TIV may be used.

#### 6. Hepatitis A vaccine (HepA).

- Administer 2 doses in the series at least 6 months apart.
- HepA is recommended for certain other groups of children, including in areas where vaccination programs target older children.

#### 7. Hepatitis B vaccine (HepB).

- Administer the 3-dose series to those who were not previously vaccinated.
- A 2-dose series of Recombivax HB\* is licensed for children aged 11-15 years.

#### 8. Inactivated poliovirus vaccine (IPV).

For children who received an all-IPV or all-oral poliovirus (OPV) series, a fourth dose is not necessary if the third dose was administered at age 4 years or older.
If both OPV and IPV were administered as part of a series, a total of 4 doses should be administered, regardless of the child's current age.

#### 9. Measles, mumps, and rubella vaccine (MMR).

• If not previously vaccinated, administer 2 doses of MMR during any visit, with 4 or more weeks between the doses.

#### 10. Varicella vaccine.

- Administer 2 doses of varicella vaccine to persons younger than 13 years of age at least 3 months apart. Do not repeat the second dose if administered 28 or more days following the first dose.
- Administer 2 doses of varicella vaccine to persons aged 13 years or older at least 4 weeks apart.

#### **Catchup Schedule Footnotes**

#### 1. Hepatitis B vaccine (HepB).

- Administer the 3-dose series to those who were not previously vaccinated.
- A 2-dose series of Recombivax HB\* is licensed for children aged 11-15 years.

#### 2. Rotavirus vaccine (Rota).

- Do not start the series later than age 12 weeks.
- Administer the final dose in the series by age 32 weeks.
- Do not administer a dose later than age 32 weeks.
- Data on safety and efficacy outside of these age ranges are insufficient.

#### 3. Diphtheria and tetanus toxoids and acellular pertussis vaccine (DTaP).

- The fifth dose is not necessary if the fourth dose was administered at age 4 years or older.
- DTaP is not indicated for persons aged 7 years or older.

#### 4. Haemophilus influenzae type b conjugate vaccine (Hib).

- Vaccine is not generally recommended for children aged 5 years or older.
- If current age is younger than 12 months and the first 2 doses were PRP-OMP (PedvaxHIB\* or ComVax\* [Merck]), the third (and final) dose should be administered at age 12–15 months and at least 8 weeks after the second dose. • If first dose was administered at age 7–11 months, administer 2 doses separated by 4 weeks plus a booster at age 12–15 months.

#### 5. Pneumococcal conjugate vaccine (PCV).

•Administer one dose of PCV to all healthy children aged 24–59 months having any incomplete schedule.

•For children with underlying medical conditions, administer 2 doses of PCV at least 8 weeks apart if previously received less than 3 doses, or 1 dose of PCV if previously received 3 doses.

#### 6. Inactivated poliovirus vaccine (IPV).

• For children who received an all-IPV or all-oral poliovirus (OPV) series, a fourth dose is not necessary if third dose was administered at age 4 4 years or older. • If both OPV and IPV were administered as part of a series, a total of 4 doses should be administered, regardless of the child's current age.

• IPV is not routinely recommended for persons aged 18 years and older.

#### 7. Measles, mumps, and rubella vaccine (MMR).

- The second dose of MMR is recommended routinely at age 4-6 years but may be administered earlier if desired.
- If not previously vaccinated, administer 2 doses of MMR during any visit with 4 or more weeks between the doses.

#### 8. Varicella vaccine.

- The second dose of varicella vaccine is recommended routinely at age 4-6 years but may be administered earlier if desired.
- Do not repeat the second dose in persons younger than 13 years of age if administered 28 or more days after the first dose.

#### 9. Hepatitis A vaccine (HepA).

• HepA is recommended for certain groups of children, including in areas where vaccination programs target older children. See MMWR 2006;55(No. RR-7):1-23.

#### 10. Tetanus and diphtheria toxoids vaccine (Td) and tetanus and diphtheria toxoids and acellular pertussis vaccine (Tdap).

• Tdap should be substituted for a single dose of Td in the primary catch-up series or as a booster if age appropriate; use Td for other doses. • A 5-year interval from the last Td dose is encouraged when Tdap is used as a booster dose. A booster (fourth) dose is needed if any of the previous doses were administered at younger than 12 months of age. Refer to ACIP recommendations for further information. See MMWR 2006;55(No. RR-3).

#### 11. Human papillomavirus vaccine (HPV).

• Administer the HPV vaccine series to females at age 13-18 years if not previously vaccinated.

#### Adult

#### 1. Tetanus, diphtheria, and acellular pertussis (Td/Tdap) vaccination

Tdap should replace a single dose of Td for adults aged <65 years who have not previously received a dose of Tdap. Only one of two Tdap products (Adacel [sanofi pasteur]) is licensed for use in adults. Adults with uncertain histories of a complete primary vaccination series with tetanus and diphtheria toxoid–containing vaccines; administer the first 2 doses at least 4 weeks apart and the third dose 6–12 months after the second. However, Tdap can substitute for any one of the doses of Td in the 3-dose primary series. The booster dose of tetanus and diphtheria toxoid–containing vaccine should be administered to adults who have complete a primary series. The booster dose of tetanus and diphtheria toxoid–containing vaccine should be administered to adults who have completed a primary series and if the last vaccination was received  $\geq 10$  years previously. Tdap or Td vaccine may be used, as indicated. If the person is pregnant and received the last Td vaccination  $\geq 10$  years previously, administer Td during the second or third trimester; if the person received the last Td vaccination is recommended for postpartum women, close contacts of infants aged <12 months, and all health-care workers with direct patient contact. In certain situations, Td can be deferred during pregnancy and Tdap substituted in the immediate postpartum period, or Tdap can be administered instead of Td to a pregnant woman after an informed discussion with the woman. Consult the ACIP statement for recommendations for administering Td as prophylaxis in wound management.

#### 2. Human papillomavirus (HPV) vaccination

 $\dot{HPV}$  vaccination is recommended for all females aged  $\leq 26$  years who have not completed the vaccine series. History of genital warts, abnormal Papanicolaou test, or positive HPV DNA test is not evidence of prior infection with all vaccine HPV types; HPV vaccination is still recommended for these persons. Ideally, vaccine should be administered before potential exposure to HPV through sexual activity; however, females who are sexually active should still be vaccinated. Sexually active females who have not been infected with any of the HPV vaccine types receive the full benefit of the vaccination. Vaccination is less beneficial for females who have already been infected with one or more of the HPV vaccine types. A complete series consists of 3 doses. The second dose should be administered 2 months after the first dose; the third dose should be administered 6 months after the first dose. Although HPV vaccination is not specifically recommended for females with the medical indications described in Figure 2, "Vaccines that might be indicated for adults based on medical and other indications," it is not a live-virus vaccine and can be administered. However, immune response and vaccine efficacy might be less than in persons who do not have the medical indications described or who are immunocompetent.

#### 3. Measles, mumps, rubella (MMR) vaccination

Measles component: Adults born before 1957 can be considered immune to measles. Adults born during or after 1957 should receive  $\geq 1$  dose of MMR unless they have a medical contraindication, documentation of  $\geq 1$  dose, history of measles based on health-care provider diagnosis, or laboratory evidence of immunity. A second dose of MMR is recommended for adults who 1) have been recently exposed to measles or are in an outbreak setting; 2) have been previously vaccinated with killed measles vaccine; 3) have been vaccinated with an unknown type of measles vaccine during 1963–1967; 4) are students in postsecondary educational institutions; 5) work in a health-care facility; or 6) plan to travel internationally. Mumps component: Adults born before 1957 can generally be considered immune to mumps. Adults born during or after 1957 should receive 1 dose of MMR unless they have a medical contraindication, history of mumps based on health-care provider diagnosis, or laboratory evidence of immunity. A second dose of MMR is recommended for adults who 1) are in an age group that is affected during a mumps outbreak; 2) are students in postsecondary educational institutions; 3) work in a health-care facility; or 4) plan to travel internationally. For unvaccinated health-care workers born before 1957 who do not have other evidence of mumps immunity, consider administering 1 dose on a routine basis and strongly consider administering a second dose during an outbreak. Rubella component: Administer 1 dose of MMR vaccine to women whose rubella vaccination history is unreliable or who lack laboratory evidence of immunity. For women of childbearing age, regardless of birth year, routinely determine rubella immunity and counsel women regarding congenital rubella syndrome. Women who do not have evidence of immunity should receive MMR vaccine upon completion or termination of pregnancy and before discharge from the health-care facility.

#### 4. Varicella vaccination

All adults without evidence of immunity to varicella should receive 2 doses of single-antigen varicella vaccine unless they have a medical contraindication. Special consideration should be given to those who 1) have close contact with persons at high risk for severe disease (e.g., health-care personnel and family contacts of immunocompromised persons) or 2) are at high risk for exposure or transmission (e.g., teachers; child care employees; residents and staff members of institutional settings, including correctional institutions; college students; military personnel; adolescents and adults living in households with children; nonpregnant women of childbearing age; and international travelers). Evidence of immunity to varicella in adults includes any of the following: 1) documentation of 2 doses of varicella vaccine at least 4 weeks apart; 2) U.S.-born before 1980 (although for health-care personnel and pregnant women birth before 1980 should not be considered evidence of immunity); 3) history of varicella based on diagnosis or verification of varicella by a health-care provider (for a patient reporting a history of or presenting with an atypical case, a mild case, or both, health-care provider should seek either an epidemiologic link with a typical vaciella case or to a laboratory-confirmed case or evidence of laboratory confirmation, if it was performed at the time of acute disease); 4) history of herpes zoster based on health-care provider diagnosis; or 5) laboratory evidence of immunity or laboratory evidence of varicella vaccine upon completion or termination of pregnancy and before discharge from the health-care facility. The second dose should be administered 4–8 weeks after the first dose.

#### 5. Influenza vaccination

Medical indications: Chronic disorders of the cardiovascular or pulmonary systems, including asthma; chronic metabolic diseases, including diabetes mellitus, renal or hepatic dysfunction, hemoglobinopathies, or immunosuppression (including immunosuppression caused by medications or human immunodeficiency virus [HIV]); any condition that compromises respiratory function or the handling of respiratory secretions or that can increase the risk of aspiration (e.g., cognitive dysfunction, spinal cord injury, or seizure disorder or other neuromuscular disorder); and pregnancy during the influenza season. No data exist on the risk for severe or complicated influenza disease among persons with asplenia; however, influenza is a risk factor for secondary bacterial infections that can cause severe disease among persons with asplenia. Occupational indications: Health-care personnel and employees of long-term care and assisted-living facilities. Other indications: Residents of nursing homes and other long-term care and assisted-living facilities; persons likely to transmit influenza to persons at high risk (e.g., in-home household contacts and

caregivers of children aged 0–59 months, or persons of all ages with high-risk conditions); and anyone who would like to be vaccinated. Healthy, nonpregnant adults aged  $\leq$ 49 years without high-risk medical conditions who are not contacts of severely immunocompromised persons in special care units can receive either intranasally administered live, attenuated influenza vaccine (FluMist') or inactivated vaccine. Other persons should receive the inactivated vaccine.

#### 6. Pneumococcal polysaccharide vaccination

Medical indications: Chronic pulmonary disease (excluding asthma); chronic cardiovascular diseases; diabetes mellitus; chronic liver diseases, including liver disease as a result of alcohol abuse (e.g., cirrhosis); chronic alcoholism, chronic renal failure or nephrotic syndrome; functional or anatomic asplenia (e.g., sickle cell disease or splenectomy [if elective splenectomy is planned, vaccinate at least 2 weeks before surgery]); immunosuppressive conditions; and cochlear implants and cerebrospinal fluid leaks. Vaccinate as close to HIV diagnosis as possible. Other indications: Alaska Natives and certain American Indian populations and residents of nursing homes or other long-term care facilities.

#### 7. Revaccination with pneumococcal polysaccharide vaccine

One-time revaccination after 5 years for persons with chronic renal failure or nephrotic syndrome; functional or anatomic asplenia (e.g., sickle cell disease or splenectomy); or immunosuppressive conditions. For persons aged  $\geq$ 65 years, one-time revaccination if they were vaccinated  $\geq$ 5 years previously and were aged <65 years at the time of primary vaccination.

#### 8. Hepatitis A vaccination

Medical indications: Persons with chronic liver disease and persons who receive clotting factor concentrates. Behavioral indications: Men who have sex with men and persons who use illegal drugs. Occupational indications: Persons working with hepatitis A virus (HAV)–infected primates or with HAV in a research laboratory setting. Other indications: Persons traveling to or working in countries that have high or intermediate endemicity of hepatitis A (a list of countries is available at wwwn.cdc.gov/travel/content/diseases.aspx) and any person seeking protection from HAV infection. Single-antigen vaccine formulations should be administered in a 2-dose schedule at either 0 and 6–12 months (Havrix<sup>\*</sup>), or 0 and 6–18 months (Vaqta<sup>\*</sup>). If the combined hepatitis A and hepatitis B vaccine (Twinrix<sup>\*</sup>) is used, administer 3 doses at 0, 1, and 6 months.

#### 9. Hepatitis B vaccination

Medical indications: Persons with end-stage renal disease, including patients receiving hemodialysis; persons seeking evaluation or treatment for a sexually transmitted disease (STD); persons with HIV infection; and persons with chronic liver disease. Occupational indications: Health-care personnel and public-safety workers who are exposed to blood or other potentially infectious body fluids. Behavioral indications: Sexually active persons who are not in a long-term, mutually monogamous relationship (e.g., persons with more than 1 sex partner during the previous 6 months); current or recent injection-drug users; and men who have sex with men. Other indications: Household contacts and sex partners of persons with chronic hepatitis B virus (HBV) infection; clients and staff members of institutions for persons with developmental disabilities; international travelers to countries with high or intermediate prevalence of chronic HBV infection (a list of countries is available at wwwn.cdc.gov/travel/contentdiseases.aspx); and any adult seeking protection from HBV infection. Settings where hepatitis B vaccination is recommended for all adults: STD treatment facilities; HIV testing and treatment facilities; facilities providing drug-abuse treatment and prevention services; health-care settings targeting services to injection-drug users or men who have sex with men; correctional facilities; or persons with developmental disabilities. Special formulation indications: For adult patients receiving hemodialysis and other immunocompromised adults, 1 dose of 40 µg/mL (Recombivax HB'), or 2 doses of 20 µg/mL (Engerix-B') administered simultaneously.

#### 10. Meningococcal vaccination

Medical indications: Adults with anatomic or functional asplenia, or terminal complement component deficiencies. Other indications: First-year college students living in dormitories; microbiologists who are routinely exposed to isolates of Neisseria meningitidis; military recruits; and persons who travel to or live in countries in which meningococcal disease is hyperendemic or epidemic (e.g., the "meningitis belt" of sub-Saharan Africa during the dry season [December–June]), particularly if their contact with local populations will be prolonged. Vaccination is required by the government of Saudi Arabia for all travelers to Mecca during the annual Hajj. Meningococcal conjugate vaccine is preferred for adults with any of the preceding indications who are aged  $\leq$ 55 years, although meningococcal polysaccharide vaccine (MPSV4) is an acceptable alternative. Revaccination after 3–5 years might be indicated for adults previously vaccinated with MPSV4 who remain at increased risk for infection (e.g., persons residing in areas in which disease is epidemic).

#### 11. Herpes zoster vaccination

single dose of zoster vaccine is recommended for adults aged  $\geq 60$  years regardless of whether they report a prior episode of herpes zoster. Persons with chronic medical conditions may be vaccinated unless a contraindication or precaution exists for their condition.

#### 12. Selected conditions for which Haemophilus influenzae type b (Hib) vaccine may be used

Hib conjugate vaccines are licensed for children aged 6 weeks-71 months. No efficacy data are available on which to base a recommendation concerning use of Hib vaccine for older children and adults with the chronic conditions associated with an increased risk for Hib disease. However, studies suggest good immunogenicity in patients who have sickle cell disease, leukemia, or HIV infection or who have had splenectomies; administering vaccine to these patients is not contraindicated.

#### 13. Immunocompromising conditions

Inactivated vaccines are generally acceptable (e.g., pneumococcal, meningococcal, and influenza [trivalent inactivated influenza vaccine]), and live vaccines generally are avoided in persons with immune deficiencies or immune suppressive conditions. Information on specific conditions is available at www.cdc.gov/vaccines/pubs/acip-list.htm.

# 2007 NCIRD Publications

#### **Peer-reviewed Scientific Journals**

- 1. Adu F, Iber J, Bukbuk D, et al. Isolation of recombinant type 2 vaccine-derived poliovirus (VDPV) from a Nigerian child. Virus Res. 2007;127:17-25.
- 2. Albrecht MT, Li H, Williamson ED, et al. Human monoclonal antibodies against anthrax lethal factor and protective antigen act independently to protect against Bacillus anthracis infection and enhance endogenous immunity to anthrax. Infect Immun. 2007;11:5425-33.
- Allred NJ, Wooten KG, Kong Y. The association of health insurance and continuous primary care in the medical home on vaccination coverage for 19-35 month old children. Pediatrics. 2007;119(Suppl 1):S4-11.
- Anderton JM, Gowrisankar R, Romero-Steiner S, et al. E-cadherin is a receptor for the common protein pneumococcal surface adhesin A (PsaA) of Streptococcus pneumoniae. Microb Pathog. 2007;42:225-36.
- Andrus JK, Toscano C, Lewis M, et al. A model for enhancing evidenced-based capacity to make informed policy decisions on the introduction of new vaccines in the Americas: PAHO's ProVac Initiative. Public Health Rep. 2007;122:811-16.
- Arevshatian L, Clements CJ, Lwanga SK, et al. An evaluation of infant immunization in Africa: is a transformation in progress? Bull WHO. 2007;85:449-57.
- Badilla X, Morice A, Avila-Aguero ML, et al. Fetal risk associated with rubella vaccination during pregnancy. Pediatr Infect Dis J. 2007;26:830-5.
- Baggett HC, Duchin JS, Shelton W, et al. Two nosocomial pertussis outbreaks and their associated costs–King County, WA, 2004. Infect Control Hosp Epidemiol. 2007;28:537-43.
- 9. Bányai K, Bogdán Á, Kisfali P, et al. Emergence of serotype G12 rotaviruses, Hungary. Emerg Infect Dis. 2007;13:916-9.
- 10.Bardenheier B, Kong Y, Shefer A, Zhou F, Shih S. Managed Care Organizations' Performance in Delivery of Childhood Immunizations. Am J Managed Care. 2007;13:193-200.
- 11. Bardenheier B, Strikas R, Kempe A, Stokley S, Ellis J. Influenza vaccine supply, 2005-2006: did we come up short? BMC Health Services Res. 2007;7:66.
- Bartlett DL, Washington ML, Thurston N, Bryant A, Perfili CA. Cost savings associated with using immunization information systems for Vaccines for Children administrative tasks. J Public Health Manag Pract. 2007;13:559-66.
- 13. Baskin CR, Bielefeldt-Ohmann H, Garcia-Sastre A, et al. Functional genomic and serological analysis of the protective immune response resulting from vaccination of macaques with an NS1-truncated influenza virus. J Virol. 2007;81:11817-27.

- Baughman AL. Mixture model framework facilitates understanding of zero-inflated and hurdle models for count data. J Biopharm Stat. 2007;17:943-6.
- 15. Beall B. Vaccination with the pneumococcal 7-valent conjugate: a successful experiment but the species is adapting. Expert Rev Vaccines. 2007;6:297-300.
- Belser JA, Lu X, Maines TR, et al. Pathogenesis of avian influenza (H7) virus infection in mice and ferrets: enhanced virulence of Eurasian H7N7 viruses isolated from humans. J Virol. 2007;81:11139-47.
- 17. Belser JA, Lu X, Szretter KJ, et al. DAS181, a novel sialidase fusion protein, protects mice from lethal avian influenza H5N1 virus infection. J Infect Dis. 2007;196:1493-9.
- Bihl F, Mosam A, Chisholm JV III, et al. KSHV-specific immune reconstitution and antiviral effect of combined HAART/chemotherapy in HIV clade C infected individuals with Kaposi's Sarcoma. AIDS. 2007;21:1245-52.
- 19. Bihl F, Narayan M, Chisholm JV III, et al. Lytic and latent antigens of the human  $\gamma$  -herpesviruses KSHV and EBV induce T cell responses with similar functional properties and memory phenotypes. J Virol. 2007;81:4904-8.
- 20. Bilukha O, Messonnier N, Fischer M. Use of meningococcal vaccines in the United States. Pediatr Infect Dis J. 2007;26:371-6.
- Binongo JNG, Taylor A, Hill AN, et al. Use of classification and regression trees in diuresis renography. Acad Radiol. 2007;14:306-11.
- 22. Boddicker JD, Rota PA, Kreman T, et al. Real-time RT-PCR Assay for the detection of mumps virus RNA in clinical specimens. J Clin Micro. 2007;45:2902-8.
- 23. Bolu O, Anand A, Swartzendruber A, et al. Utility of antenatal HIV surveillance data to evaluate prevention of mother-tochild HIV transmission programs in resource-limited settings. Am J Obstet Gynecol. 2007;197(Suppl 3):S17-25.
- 24. Bouwknegt M, Engel B, Herremans T, et al. Bayesian estimation of hepatitis E virus seroprevalence for populations with different exposure levels to swine in The Netherlands. Epidemiol Infect. 2007;20:1-10.
- 25. Boyer AE, Quinn CP, Woolfitt AR, et al. Detection and quantification of anthrax lethal factor in serum by mass spectrometry. Anal Chem. 2007;70:1741-79.
- Breiman RF, Nasidi A, Katz MA, Njenga MK, Vertefeuille J. Preparedness for highly pathogenic avian influenza pandemic in Africa. Emerg Infect Dis. 2007;13:1453-8.
- 27 Brooks WA, Erdman D, Terebuh P, et al. Human metapneumovirus infection among children, Bangladesh. Emerg Infect Dis. 2007;13:1611-13.

- Brown JM, Cowley KD, Manninen KI, McNeil MM. Phenotypic and molecular epidemiologic evaluation of a Nocardia farcinica mastitis epizootic. Vet Microbiol. 2007;125:66-72.
- 29. Brueggemann A, Pai R, Crook D, Beall B. Vaccine escape recombinants emerge after pneumococcal vaccination in the United States. PLoS Pathol. 2007;3:e168.
- Burnsed L, Hicks L, Smithee L, et al. A large travel-associated outbreak of legionellosis among hotel guests: utility of the urine antigen assay in confirming Pontiac fever. Clin Infect Dis. 2007;442:222-8.
- Carvalho M, Tondella M, McCaustland K, et al. Evaluation and improvement of real-time PCR assays targeting lytA, ply, and psaA genes for detection of pneumococcal DNA. J Clin Microbiol. 2007;45:2460-6.
- Chaves SS, Gargiullo P, Zhang JX, et al. Loss of vaccine-induced immunity to Varicella over time. N Engl J Med. 2007;356:1121-9.
- 33. Chaves SS, Santibanez TA, Gargiullo P, Guris D. Chickenpox exposure and herpes zoster disease incidence in older adults in the U.S. Public Health Rep. 2007;122:155-9.
- 34. Chen H, Bright RA, Subbarao K, et al. Polygenic virulence factors involved in pathogenesis of 1997 Hong Kong H5N1 influenza viruses in mice. Virus Res. 2007;128:159-63.
- 35. Chen MH, Zhu Z, Zhang Y, et al. An indirect immunocolorimetric assay to detect rubella virus infected cells. J Virol Meth. 2007;146:414-8.
- 36. Ching P. Evaluating accountability in the Vaccines for Children Program. Public Health Rep. 2007;122:718-24.
- 37. Clayton HB, Schieve LA, Peterson HB, Jamieson DJ, Reynolds MA, Wright VC. Comparison of heterotopic and intrauterine-only pregnancy outcomes after the application of assisted reproductive technologies in the United States from 1999 to 2002. Fertility and Sterility. 2007;87:303-9.
- Coffin SE, Zaoutis TE, Rosenquist AB, et al. Incidence, complications, and risk factors for prolonged stay in children hospitalized with community-acquired influenza. Pediatrics. 2007;119:740-8.
- Colugnati FAB, Staras SAS, Dollard SC, Cannon MJ. Incidence of cytomegalovirus infection among the general population and pregnant women in the United States. BMC Infect Dis. 2007;7:71.
- 40. Conenello GM, Zamarin D, Perrone LA, Tumpey T, Palese P. A single mutation in the PB1-F2 of H5N1 (HK/97) and 1918 influenza A viruses contributes to increased virulence. PloS Pathog. 2007;3:e141.
- Cortese MM, Baughman AL, Brown K, et al. A "new age" in pertussis prevention: new opportunities through adult vaccination. Am J Prev Med. 2007;32:177-85.
- 42. Crump JA, Mendoza CE, Priest JW, et al. Comparing serologic response against enteric pathogens with reported diarrhea to assess the impact of improved household drinking water quality. Am J Trop Med Hyg. 2007;77:136-41.

- 43. CT, Boohene PA, Mowrer A, et al. Measles-mumps-rubella and varicella vaccine responses in extremely premature infants. Pediatrics. 2007;119:e574-9.
- 44. Dabbagh A, Eggers R, Cochi S, Dietz V, Strebel P, Cherian T. A new global framework for immunization monitoring and surveillance. Bulletin Wrld Health Org. 2007;85:901-80.
- 45. Daley MF, Crane LA, Chandramouli V, et al. Misperceptions about influenza vaccination among parents of healthy young children. Clin Pediatr. 2007;46:408-17.
- 46. Dankbar DM, Dawson ED, Mehlmann M, et al. Diagnostic microarray for influenza B viruses. Anal Chem. 2007;79:2084-90.
- 47. Dare R, Fry AM, Chittaganpitch M, Olsen SJ, Erdman DD. Characteristics of human coronavirus infections in rural Thailand. J Infect Dis. 2007;196:1321.
- Davis MM, Kretsinger K, Cowan AE, Stokley S, Clark SJ. New combined tetanus-diphtheria-acellular pertussis vaccines for adults: primary care physician attitudes and preferences. Human Vaccines. 2007;3:130-4.
- 49. Davis MM, Marin M, Cowan AE, Guris D, Clark SJ. Physician attitudes regarding breakthrough varicella disease and a potential second dose of varicella vaccine. Pediatrics. 2007;119:258-64.
- 50. Dawson ED, Moore CL, Dankbar DM, et al. Identification of A/ H5N1 influenza viruses using a single gene diagnostic microarray. Anal Chem. 2007;79:378-84.
- 51. Dayan GH, Thorley M, Yamamura Y, et al. Serologic response to inactivated polio vaccine: a randomized clinical trial comparing 2 vaccination schedules in Puerto Rico. J Infect Dis. 2007;195:12-20.
- 52. de Wit MAS, Widdowson MA, Koopmans MPG, Vennema H. Large outbreak of Norwalk-like virus in staff of an administrative department in The Netherlands. J Infect. 2007:55:188-93.
- 53. Deyde VM, Xu X, Bright RA, et al. Surveillance of resistance to adamantanes among influenza A(H3N2) and A(H1N1) viruses isolated worldwide. J Infect Dis. 2007;196:249-57.
- 54. Dias C, Agnes G, Frazzon A, et al. Diversity of mutation in the atpC gene coding for the c subunit of F0F1 ATPase in clinical isolates of optochin-resistant Streptococcus pneumoniae from Brazil. J Microbiol. 2007;45:3065-7.
- 55. Dias C, Teixeira L, Carvalho MDG, Beall B. Sequential multiplex PCR for determining capsular serotypes of pneumococci recovered from Brazilian children. J Microbiol. 2007;56:1185-8.
- 56. Dollard SD, Grosse SD, Ross DS. New estimates of the prevalence of neurological and sensory sequelae and mortality associated with congenital cytomegalovirus infection. Rev Med Virol. 2007; 17:355-63.
- 57. Duan Z-J, Li D-D, Zhang Q, et al. Novel human rotavirus of genotype G5P[6] identified in a stool specimen from a Chinese girl with diarrhea. J Clin Microbiol. 2007;45:1614-7.

- El-Sayed N, Al-Jorf S, Hennessey KA, et al. Survey of poliovirus antibodies during the final stage of polio eradication in Egypt. Vaccine. 2007;25:5062-70.
- 59. Enger K, Stokley S. Meningococcal conjugate vaccine uptake, measured by Michigan's immunization registry. J Adolesc Health. 2007;40:398-404.
- 60. Fang Z-Y, Xie HP, Lu HX, et al. Investigation of human calicivirus (HuCV) diarrhea among infants and young children in China, 1999-2005. Chinese J Virol. 2007;23:9-15.
- 61. Fischer TK, Viboud C, Parashar U, et al. Hospitalizations and deaths from diarrhea and rotavirus among children <5 years of age in the United States, 1993-2003. J Infect Dis. 2007;195:1117-25.
- 62. Flannery B, Whitney C. Uncovering pneumococcal disease burden in Bangladesh. Am J Trop Med Hygiene. 2007;77:793-4.
- 63. Fontanesi JF, Messonnier ML, Hill L, Shefer A. A new model of adoption of clinical practice guidelines. J Public Health Manage Pract. 2007;13:605-11.
- 64. Fowler GF, Kennedy A, Leidel L, et al. Vaccine safety perceptions and experience with adverse events following immunization in Kazakhstan and Uzbekistan: A summary of key informant interviews and focus groups. Vaccine. 2007;25:3536-43.
- 65. Fry AM, Lu X, Chittaganpitch M, et al. Human bocavirus: a novel parvovirus epidemiologically associated with pneumonia requiring hospitalization in Thailand. J Infect Dis. 2007;195:1038-45.
- 66. Garg S, Hoelscher M, Belser JA, et al. Needle-free skin patch delivery of a vaccine for a potentially pandemic influenza virus provides protection against lethal challenge in mice. Clin Vac Immunol. 2007;14:926-8.
- 67. Gary H, Smith B, Jenks J, et al. Failure to detect infection by vaccine-derived poliovirus following natural exposure among inactivated polio vaccine recipients. Epidemiol Infect. 2007;22:1-4.
- 68. Gazmararian JA, Coleman MS, Prill M, et al. Influenza vaccination of hospital workers: practices, policy and attitudes of hospital facilities. Am J Infect Control. 2007;35:441-7.
- 69. George T, Shefer AM, Rickert D, David F, Stevenson JM, Fishbein DB. A status report from 1996-2004: are more effective immunization interventions being used in the women, infants, and children (WIC) program? Maternal Child Health J. 2007;11:327-33.
- Gottlieb SL, Kretsinger K, Tarkhashvili N, et al. Long-term outcomes of 217 botulism cases in the Republic of Georgia. Clin Infect Dis. 2007;45:174-80.
- 71. Grijalva C, Nuorti J, Arbogast P, Martin S, Edwards K, Griffin M. Decline in pneumonia admissions after routine childhood immunization with pneumococcal conjugate vaccine in the USA; a time-series analysis. Lancet. 2007;369:1179-86.
- 72. Grijalva CG, Poehling KA, Edwards KM, et al. Accuracy and interpretation of rapid influenza tests in children. Pediatrics. 2007;119:6-11.

- 73. Grijalva CG, Weinberg GA, Bennett NM, et al. Estimating the undetected burden of influenza hospitalizations in children. Epidemiol Infect. 2007;135:951-8.
- 74. Groom H, Kolasa M, Wooten K, Ching P, Shefer A. Differences in childhood immunization coverage rates among public and private providers. J Public Health Manag Pract. 2007;13:584-9.
- 75. Guarner J, Bhatnagar J, Shieh W-J, et al. Histopathologic, immunohistochemical, and polymerase chain reaction asssays in the study of cases with fatal sporadic myocarditis. Human Pathol. 2007;38:1412-9.
- 76. Guarner J, Packard MM, Nolte KB, et al. Usefulness of immunohistochemical diagnosis of Streptococcus pneumoniae in formalin-fixed, paraffin-embedded specimens compared with culture and gram stain techniques. Am J Clin Pathol. 2007;127:612-8.
- 77. Guo Z, Chen L-M, Zeng H, et al. NS1 protein of influenza A virus inhibits the function of intracytoplasmic pathogen sensor,RIG-I. Am J Resp Cell Mol Biol. 2007;36:263-9.
- 78. Gurley E, Montgomery J, Jahangir Hossain M, et al. Person-toperson transmission of Nipah virus in a Bangladeshi Community. Emerg Infect Dis. 2007;13:1031-7.
- 79. Haber M, Barskey A, Baughman W, et al. Herd immunity and pneumococcal conjugate vaccine: a quantitative model. Vaccine. 2007;25:5390-8.
- Haber MJ, Shay DK, Davis XM, et al. Effectiveness of interventions to reduce contact rates during a simulated influenza pandemic. Emerg Infect Dis. 2007;13:581-9.
- Haynes LM, Miao C, Harcourt JL, et al. Recombinant proteinbased assays for detection of antibodies to severe acute respiratory syndrome coronavirus spike and nucleocapsid proteins. Clin Vaccine Immunol. 2007;14:331-3.
- 82. Heath P, Schuchat A. Perinatal group B streptococcal disease. Best Pract Res Clin Obstet Gynaecol. 2007;21:411-24.
- 83. Helfand RF, Cabezas C, Abernathy E, et al. Dried Blood Spots versus Sera for Detection of Rubella Virus-Specific Immunoglobulin M (IgM) and IgG in Samples Collected during a Rubella Outbreak in Peru. Clin Vaccine Immunol. 2007;14:1522-5.
- Herrera GA, Iwane MK, Cortese M, et al. Influenza vaccine effectiveness among 50-64-year-old persons during a season of poor antigenic match between vaccine and circulating influenza virus strains: Colorado, United States, 2003-2004. Vaccine. 2007;259:154-60.
- 85. Hicks L, Harrison L, Flannery B, et al. Incidence of pneumococcal disease due to non-pneumococcal conjugate vaccine (PCV7) serotypes in the United States during the era of widespread PCV7 vaccination, 1998-2004. J Infect Dis. 2007;196:1346-54.
- Hicks L, Rose CE Jr, Fields B, et al. Increased rainfall is associated with increased risk for legionellosis. Epidemiol Infect. 2007;135:811-7.

- Hinman AR, Urquhart GA, Strikas RA. Immunization information systems: National Vaccine Advisory Committee progress report, 2007. J Public Health Manag Pract. 2007;13:553-8.
- 88. Hoelscher MA, Jayashankar L, Garg S, et al. New pre-pandemic influenza vaccines: an egg- and adjuvant-independent human adenoviral vector strategy induces long-lasting protective immune responses in mice. Clin Pharmacol Ther. 2007;82:665-71.
- 89. Holman RC, Yorita KL, Singleton RJ, Cheek JE, Paisano EL, Butler JC, et al. Pneumonia hospitalizations among American Indian and Alaska Native adults 65 years of age and older. J Health Disparities Res Pract. 2007;2:35-48.
- Honeycutt AA, Coleman MS, Anderson WL, Wirth KE. Costeffectiveness of standing orders for influenza and pneumococcal vaccinations in North Carolina hospitals. Vaccine. 2007;25: 1484-96.
- 91. Honma S, Chizhikov V, Santos N, et al. Development and validation of DNA microarray for genotyping group A rotavirus VP4 (P[4], P[6], P[8], P[9], and P[14]) and VP7 (G1 to G6, G8 to G10, and G12) genes. J Clin Microbiol. 2007;45:2641-8.
- 92. Isakbaeva ET, Musabaev E, Antil L, et al. Rotavirus disease in Uzbekistan: cost-effectiveness of a new vaccine. Vaccine. 2007;25:373-80.
- 93. Iwane MK, Singleton JA, Walton K, Coulen C, Wooten K. Assessing influenza vaccine utilization in physician offices serving adult patients: experience during a season of vaccine delays and shortages. J Public Health Manag Pract. 2007;13:307-13.
- 94. Jackson L, Neuzil K, Nahm M, et al. Immunogenicity of varying dosages of 7-valent pneumococcal polysaccharide-protein conjugate vaccine in seniors previously vaccinated with 23-valent pneumococcal polysaccharide vaccine. Vaccine 2007;25:4029-37.
- 95. Jaggi P, Beall B, Rippe J, Tanz R, Shulman S. Macrolide resistance and emm type distribution of invasive pediatric group A streptococcal isolates: three-year prospective surveillance from a children's hospital. Pediatr Infect Dis J. 2007;26:253-5.
- 96. Jain N, Irwin K, Carlin L, et al. Use of DNA tests for human papillomavirus infection by US clinicians, 2004. J Infect Dis. 2007;196:76-81.
- Jennings GJ, Hajjeh RA, Girgis FY, et al. Brucellosis as a cause of acute febrile illness in Egypt. Trans Royal Soc Tropi Med Hyg. 2007;101:707-13.
- Jimenez G, Avila-Aguero ML, Morice A, et al. Estimating the burden of congenital rubella syndrome in Costa Rica, 1996-2001. Pediatr Infect Dis J. 2007;26:382-6.
- Jin Z, Romero-Steiner JS, Carlone GM, Robbins JB, Schneerson R. Haemophilus influenzae type A infection and its prevention. Infect Immun. 2007;75:2650-4.
- 100. Jordan H, Richards C, Burton D, Thigpen M, Van Beneden C. Group A streptococcal disease in long-term care facilities: descriptive epidemiology and potential control measures. Clin Infect Dis. 2007;45:745-52.

- 101. Kajon AE, Erdman DD. Assessment of genetic variability among subspecies b1 human adenoviruses for molecular epidemiology studies. Methods Mol Med. 2007;131:335-55.
- 102. Kalist D, Molinari N, Siahaan F. Income, employment, and suicidal behavior. J Mental Health Policy Econ. 2007;10:177-87.
- 103. Katz MA, Tharmaphornpilas P, Chantra S, et al. Who gets hospitalized for influenza pneumonia in Thailand? Implications for vaccine policy. Vaccine. 2007;25:3827-33.
- 104. Kelly JS, Zimmerman LA, Reed K, Enger KS. Immunization information systems national research and evaluation agenda. J Public Health Manag Pract. 2007; 13:35-8.
- 105. Kempe A, Daley MF, Crane LA, et al. Misperceptions regarding influenza vaccine safety for individuals with chronic medical illness. Prev Med. 2007;45:80-2.
- 106. Kempe A, Daley MF, Stokley S, et al. The impact of influenza vaccine shortages on primary care practice during the 2004-2005 influenza season. Am J PrevMed. 2007;33:486-91.
- 107. Kempe A, Daley MF, Parashar UD, et al. Will pediatricians adopt the new rotavirus vaccine? Pediatrics. 2007;119:1-10.
- 108. Kenneson A, Cannon MJ. Review and meta-analysis of the epidemiology of congenital cytomegalovirus (CMV) infection. Rev Med Virol. 2007;17:253-76.
- 109. Kerin TK, Kane EM, Glass RI, Gentsch JR. Characterization of VP6 genes from rotavirus strains collected in the United States from 1996-2002. Virus Genes. 2007;35:489-495.
- 110. Khetsuriani N, Holman RC, LaMonte AC, Selik RM, Anderson LJ. Trends in encephalitis-associated deaths in the United States. Epidemiol Infect. 2007;135:583-91.
- 111. Khetsuriani N, Kazerouni NN, Erdman DD, et al. Prevalence of viral respiratory infections in children with asthma. J Allergy Clin Immun. 2007;119:314-21.
- 112. Klabunde CN, Meissner HI, Wooten KG, Breen N, Singleton JA. A national comparison of colorectal cancer screening and immunization status in older Americans. Am J Prev Med. 2007;33:1-8.
- 113. Klevens RM, Morrison M, Nadle J, et al. Invasive methicillinresistant Staphylococcus aureus infections in the United States. JAMA. 2007;298:1763-71.
- 114. Kolasa MS, Tannenbaum SM, Steveson JM. Physician compliance with pneumococcal conjugate vaccine (PCV) shortage recommendations in 2004. J Public Health Manag Pract. 2007;13:578-83.
- 115. Koskiniemi M, Lappalainen M, Schmid DS, Rubtcova E, Loparev VN. Genotypic analysis of varicella-zoster virus and its seroprevalence in Finland. Clin and Vaccine Immuno. 2007;14:1057-61.
- 116. Kost CB, Rogers B, Oberste MS, et al. Multicenter beta trial of the GeneXpert<sup>®</sup> enterovirus assay. J Clin Microbiol. 2007;45:1081-6.

- 117. Kshirsagar N, Mur N, Thatte U, et al. Safety immunogenicity, and antibody persistence of a new meningococcal group A conjugate vaccine in healthy Indian adults. Vaccine. 2007;25:A101-7.
- 118. Ksiazek T, Thomas W, Alterson H, Smith J, Ambrosino DM, Anderson LJ, et al. Recombinant protein-based assays for detection of antibodies to severe acute respiratory syndrome coronavirus spike and nucleocapsid proteins. Clin Vac Immunol. 2007;14:331-3.
- 119. Laney AS, Cannon MJ, Jaffe HW, et al. Human herpesvirus 8 (HHV-8) presence and viral load are associated with the progression of AIDS-associated Kaposi's sarcoma. AIDS. 2007; 21:1541-5.
- 120. LeBaron CW, Beeler J, Sullivan BJ, et al. Persistence of measles antibodies after 2 doses of measles vaccine in a postelimination environment. Arch Pediatr Adolesc Med. 2007;161:294-301.
- 121. Lee E, Ferguson D, Jernigan D, et al. Invasive group A streptococcal infection in an allograft recipient. A case report. J Bone Joint Surg Am. 2007;89:2044-7.
- 122. Lee GM, Murphy TV, Lett S, et al. Cost-effectiveness of pertussis vaccination in adults. Am J Prev Med. 2007;32:186-93.
- 123. Lee GM, Santoli JM, Hannan C, et al. Emerging gaps in vaccine financing for underinsured children in the U.S. JAMA. 2007;298:638-43.
- 124. Legastelois I, Garcia-Sastre A, Palese P, et al. Preparation of genetically engineered A/H5N1 and A/H7N1 pandemic vaccine viruses by reverse genetics in a mixture of Vero and chicken embryo cells. Influenza and Other Respiratory Viruses. 2007; 1:95-104.
- 125. Leuenberger S, Widdowson MA, Egger R, Streuli RA. Norovirus outbreak in a district general hospital - new strain identified. Swiss Medical Weekly. 2007;137:57-81.
- 126. Li H, McCormac MA, Estes RW, et al. Simultaneous detection and high-throughput identification of a panel of RNA viruses causing respiratory tract infections. J Clin Microbiol. 2007;45:2105-9.
- 127. Likos AM, Kelvin DJ, Cameron CM, et al. Influenza viremia and the potential for blood-borne transmission. Transfusion. 2007;47:1080-8.
- 128. Lin J-H, Chiu S-C, Shaw MW, et al. Characterization of the epidemic influenza B viruses isolated during the 2004-2005 season in Taiwan. Virus Res. 2007;124:204-11.
- 129. Lindley MC, Horlick GA, Shefer AM, Shaw FE, Gorji M. Assessing state immunization requirements for healthcare workers and patients. A J Prev Med. 2007;32:459-65.
- 130. Loparev V, Martro E, Rubtcova E, et al. Toward universal varicella-zoster virus (VZV) genotyping: diversity of VZV strains from France and Spain. J Clin Microbiol. 2007;45:559-63.
- 131. Loparev VN, Rubtcova E, Seward J, Levin M, Schmid DS. Genetic profile of the Oka vaccine strains causing zoster or postvaccination rash illness. J Infect Dis. 2007;195:502-10.

- 132. Loparev VN, Rubtcova EN, Bostik V, et al. Identification of five major and two minor genotypes of varicella-zoster virus strains: a practical two-amplicon approach used to genotype clinical isolates in Australia and New Zealand. J Virol. 2007;81:12758-65.
- 133. Lu G, Rowley T, Garten R, Donis RO. FluGenome: a web tool for genotyping influenza A virus. Nucleic Acids Res. 2007;35:W275-9.
- 134. Luman ET, Sablan M, Anaya G, et al. Vaccination coverage in the US commonwealth of the Northern Mariana Islands, 2005. J Public Health Manag Pract. 2007;13:595-604.
- 135. Luman ET, Worku A, Berhane Y, Martin R, Cairns L. Comparison of two survey methodologies to assess vaccination coverage. Int J Epidemiol. 2007;31:633-41.
- 136. Lyytikainen O, Klemets P, Ruutu P, et al. Defining the populationbased burden of nosocomial pneumococcal bacteremia. Arch Intern Med. 2007;167:1635-40.
- 137. Magoffin D, Halpin K, Rota P, Wang LF. Effects of single amino acid substitutions at the E residue in the conserved GDNE motif of the Nipah virus polymerase (L) protein. ArchVirol. 2007;152:827-32.
- 138. Mandell L, Wunderink R, Anzueto A, et al. Infectious Diseases Society of America/American Thoracic Society consensus guidelines on the management of community-acquired pneumonia in adults. Clin Infect Dis. 2007;44:S27-72.
- 139. McClure E, Goldenberg R, Brandes N, et al. The use of chlorhexidine to reduce maternal and neonatal mortality and morbidity in low-resource settings. Int J Gynaecol Obstetr. 2007;97:89-94.
- 140. McDonald NJ, Smith CB, Cox NJ. Antigenic drift in the evolution of H1N1 influenza A viruses resulting from deletion of a single amino acid in the haemagglutinin gene. J Gen Virol. 2007;88:3209-13.
- 141. McNeil MM, Chiang I, Wheeling JT, Zhang Y. Short-term reactogenicity and gender effect of anthrax vaccine: analysis of a 1967-1972 study and review of the 1955-2005 medical literature. Pharmacoepidemiol Drug Safety. 2007;16:259-74.
- 142. McNeil MM, Ma G, Aranas A, Payne DC, Rose CE. A comparative assessment of immunization records in the Defense Medical Surveillance System and the Vaccine Adverse Event Reporting System. Vaccine. 2007;25:3428–36.
- 143. McQuillan GM, Kruszon-Moran D, Hyde TB, Forghani B, Bellini W, Dayan GH. Seroprevalence of measles antibody in the United States population, 1999-2004. J Infect Dis. 2007;196:1459-64.
- 144. Mendoza CE, Priest JW, Glass RI, et al. Comparing serologic response against enteric pathogens with reported diarrhea to assess the impact of improved household drinking water quality. Am J Trop Med Hyg. 2007;77:136-41.
- 145. Miller EK, Lu X, Erdman DD, et al. Rhinovirus-associated hospitalizations in young children. J Infect Dis. 2007;195:773-81.

- 146. Molinari N, Kolasa M, Messonnier M, Schieber R. Out-of-pocket costs of childhood immunizations: a comparison by type of insurance plan. Pediatrics. 2007;120:1-9.
- 147. Molinari NA, Ortega-Sanchez IR, Messonier ML, et al. The annual impact of seasonal influenza in the US: measuring disease burden and costs. Vaccine. 2007;25:5086-96.
- 148. Moore CL, Smagala JA, Smith CB, et al. Evaluation of MChip with historic subtype H1N1 influenza A viruses, including the 1918 "Spanish Flu" strain. J Clin Microbiol. 2007;45:3807-10.
- 149. Morais L, Carvalho MDG, Roca A, et al. Sequential multiplex PCR for identifying pneumococcal capsular serotypes from South-Saharan African clinical isolates. J Med Microbiol. 2007;56:1181-4.
- 150. Muller CP, Kremer JR, Best JM, Dourado I, Triki H, Reef S. Reducing global disease burden of measles and rubella: report of the WHO Steering Committee on Research Related to Measles and Rubella Vaccines and Vaccination, 2005. Vaccine 2007;25:1-9.
- Mullooly JP, Bridges CB, Thompson WW, et al. Influenzaand RSV-associated hospitalizations among adults. Vaccine. 2007;25:846-55.
- 152. Neal S, Beall B, Ekelund K, et al. International quality assurance study for characterization of Streptococcus pyogenes. J Clin Microbiol. 2007;45:1175-9.
- 153. Oberste MS, Maher K, Nix WA, et al. Molecular identification of 13 new enterovirus types, EV79-88, EV97, and EV100-101, members of the species human enterovirus B. Virus Res. 2007;128:34-42.
- Oberste MS, Maher K, Pallansch MA. Complete genome sequences for nine simian enteroviruses. J Gen Virol. 2007;88:3360-72.
- 155. Oberste MS, Maher K, Patterson MA, Pallansch MA. The complete genome sequence for an American isolate of enterovirus 77. Arch Virol. 2007;152:1587-91.
- 156. O'Brien K, Millar E, Zell E, et al. Effect of pneumococcal conjugate vaccine on nasopharyngeal colonization among immunized and unimmunized children in a communityrandomized trial. J Infect Dis. 2007;196:1211-20.
- 157. O'Loughlin R, Kightlinger L, Werpy M, et al. Restaurant outbreak of Legionnaires' disease associated with a decorative fountain: an environmental and case control study. BMC Infect Dis. 2007;7:93.
- 158. O'Loughlin R, Roberson A, Cieslak P, et al. The epidemiology of invasive group A streptococcal infection and potential vaccine implications: United States, 2000-2004. Clin Infect Dis. 2007;45:853-62.
- 159. Onyango CO, Opoka ML, Ksiazek TG, et al. Laboratory diagnosis of Ebola following an outbreak in Yambio, Sudan 2004. J Infect Dis. 2007;196(Suppl 2):S193-8.
- 160. Orenstein EW, De Serres G, Haber MJ, et al. Methodologic issues regarding the use of three observational study designs to assess influenza vaccine effectiveness. Intl J Epidemiol. 2007;36:623-31.

- 161. Orenstein EW, Fang Z-Y, Xu J, et al. The epidemiology and burden of rotavirus in China: a review of the literature from 1983 to 2005. Vaccine. 2007;25:406-13.
- 162. Orenstein WA, Strebel PM, Hinman AR. Building an immunity fence against measles. J Infect Dis. 2007;196:1433-5.
- 163. Ortiz JR, Katz MA, Mahmoud MN, et al. Lack of evidence for avian-to-human transmission of avian influenza A (H5N1) virus among poultry workers, Kano Nigeria, 2006. J Infect Dis. 2007;196:1685-91.
- 164. Ortiz JR, Wallis TR, Katz MA, et al. No evidence of avian influenza A (H5N1) among returning US travelers. Emerg Infect Dis. 2007;13:294-7.
- 165. Panozzo CA, Fowlkes AL, Anderson LJ. Variation in timing of respiratory syncytial virus outbreaks: lessons from national surveillance. Pediatr Infect Dis J. 2007;26:S41-5.
- 166. Pappas C, Matsuoka Y, Swayne DE, Donis RO. Development and evaluation of an influenza virus subtype H7N2 vaccine candidate for pandemic preparedness. Clin Vaccine Immunol. 2007;14: 1425-32.
- 167. Partridge JM, Hughes JP, Feng O, et al. Genital human papillomavirus infection in men: incidence and risk factors in a cohort of university students. J Infect Dis. 2007;196:1128–36.
- 168. Parvaneh N, Shahmahmoudi S, Tabatabai H, et al. Vaccineassociated paralytic poliomyelitis in a patient with MHC class II deficiency. J Clin Virol. 2007;39:145-8.
- 169. Patel MM, Janssen AP, Tardif R, Herring M, Parashar U. A qualitative assessment of factors influencing acceptance of a new rotavirus vaccine among health care providers and consumers. BMC Pediatr. 2007;7:32.
- 170. Patel MM, Tate JE, Selvarangan R, et al. Is routine laboratory testing data useful for surveillance of rotavirus hospitalizations to evaluate the impact of vaccination? Ped Infect Dis J. 2007;26:914-9.
- 171. Payne DC, Aranas A, McNeil MM, Duderstadt S, Rose CE. Concurrent vaccinations and U.S. military hospitalizations. Ann Epidemiol. 2007;17:697-703.
- 172. Payne D, Franzke LH, Stehr-Green PA, Schwartz B, McNeil MM. Development of the Vaccine Analytic Unit's research agenda for investigating potential adverse events associated with anthrax vaccine adsorbed. Pharmacoepi Drug Safe. 2007;16;46-54.
- 173. Payne DC, Rose CE, Aranas A, et al. Assessment of anthrax vaccination data in the Defense Medical Surveillance System, 1998-2004. Pharmacoepidemiol Drug Safety. 2007;16:605-11.
- 174. Pérez-Vélez CM, Anderson MS, Robinson CC, et al. Outbreak of neurologic enterovirus 71 disease: a diagnostic challenge. Clin Infect Dis. 2007;45:950-7.
- 175. Phares C, Russell E, Thigpen M, et al. Legionnaires' disease among residents of a long-term care facility: the sentinel event in a community outbreak. Am J Infect Control. 2007;35:319-23.

- 176. Phares C, Wangroongsarb P, Chantra S, et al. Epidemiology of severe pneumonia caused by Legionella longbeachae, Mycoplasma pneumoniae, and Chlamydia pneumoniae: 1-year, populationbased surveillance for severe pneumonia in Thailand. Clin Infect Dis. 2007;45:e147-55.
- 177. Plotinsky RN, Talbot EA, Kellenberg JE, et al. Congenital rubella syndrome in a child born to Liberian refugees: clinical and public health perspectives. Clin Pediatr. 2007;46:349-55.
- 178. Poehling K, Szilagyi P, Grijalva C, et al. Reduction of frequent otitis media and pressure-equalizing tube insertions in children after introduction of pneumococcal conjugate vaccine. Pediatrics. 2007;119:707-15.
- 179. Pushko P, Tumpey TM, Hoeven NV, et al. Evaluation of influenza virus-like particles and Novasome adjuvant as candidate vaccine for avian influenza. Vaccine. 2007;25:4283-90.
- 180. Rajam G, Carlone GM, Romero-Steiner S. Functional antibodies to the O-acetylated pneumococcal serotype 15B capsular polysaccharide have low cross-reactivity with serotype 15C. Clin Vaccine. 2007;16:4029-37.
- 181. Rajam G, Jackson D, Pilishvili T, et al. An in vitro model to assess pneumococcal adherence to nasopharyngeal cells under competition conditions. J Microbiol Methods. 2007;70:219-26.
- 182. Rajam G, Phillips D, White E, et al. A functional epitope of the pneumococcal surface adhesin A activates nasopharyngeal cells and increases bacterial internalization. Microb Pathog. 2007.
- 183. Rakoto-Andrianarivelo M, Guillot S, Iber J, et al. Co-circulation and evolution of polioviruses and species C enteroviruses in a district of Madagascar. PLoS Pathog. 2007;3:1950-61.
- 184. Ray P, Sharma S, Agarwal RK, et al. First detection of G12 rotaviruses in newborns with neonatal rotavirus infection at all India Institute of Medical Sciences, New Delhi, India. J Clin Microbiol. 2007;45:3824-7.
- 185. Rossi IA, Zuber PLF, Dumolard L, Walker DG, Watt J. Introduction of Hib vaccine into national immunization programmes: A descriptive analysis of global trends. Vaccine. 2007;25:7075–80.
- 186. Roush SW, Murphy TV, Vaccine-Preventable Disease Table Working Group. Historical comparisons of morbidity and mortality for vaccine-preventable diseases in the United States. JAMA. 2007;298:2155-63.
- 187. Sambhara S, Bridges CB, Poland GA. H5N1 vaccine hits the target, but not the bull's eye. Lancet Infect Dis. 2007;7:503-5.
- 188. Sand K, Lynn J, Bardenheier B, Seow H, Nace D. Increasing influenza immunization for long-term care facility staff using quality improvement. J Am Geriatr Soc. 2007;55:1741-7.
- 189. Saraiya M, Irwin KL, Carlin L, et al. Cervical cancer screening and management practices among providers in the National Breast and Cervical Cancer Early Detection Program (NBCCEDP). Cancer. 2007;110:1024-32.

- 190. Satola S, Colline J, Napier R, Farley M. Capsule gene analysis of invasive Haemophilus influenzae: accuracy of serotyping and prevalence of IS1016 among nontypeable isolates. J Clin Microbiol. 2007;45:3230-8.
- 191. Schaffzin JK, Pollock L, Schulte C, et al. Effectiveness of previous mumps vaccination during a summer camp outbreak. Pediatrics. 2007;120:e862-8.
- 192. Schieve LA, Cohen B, Nannini A, et al. Massachusetts Consortium for Assisted Reproductive Technology Matern Child Health J. 2007;11:517-25.
- 193. Schmid DS, Levin MJ, Loparev VN. DNA sequence variability in Oka vaccine isolates. J Infect Dis. 2007;196:801-3.
- 194. Schmink S, Watson JT, Coulson GB, et al. Molecular epidemiology of Neisseria meningitidis isolates from an outbreak of meningococcal disease among men who have sex with men, Chicago, 2003. J Clin Microbiol. 2007;45:3768.
- 195. Schuchat A, Messonnier N. From pandemic suspect to the postvaccine era: the Haemophilus influenzae story. Clin Infect Dis. 2007;44:817-9.
- 196. Schunemann HJ, Hill SR, Kakad M, et al. Transparent development of the WHO rapid advice guidelines. PloS Med. 2007;4:e119.
- 197. Schunemann HJ, Hill SR, Kakad M, et al. WHO rapid advice guidelines for pharmacological management of sporadic human infection with avian influenza A (H5N1) virus. Lancet Infect Dis. 2007;7:21-31.
- 198. Sedyaningsih ER, Isfandari S, Setiawaty V, et al. Epidemiology of cases of H5N1 virus infection in Indonesia, July 2005-June 2006. J Infect Dis. 2007;196:522-7.
- 199. Sejvar JJ, Hossain J, Saha SK, et al. Long-term neurologic and functional outcome in patients with Nipah virus infection. Annals of Neurology. 2007;62:235-42.
- 200. Semenova VA, Schmidt DS, Taylor TH, et al. Analysis of antiprotective antigen IgG subclass distribution in recipients of anthrax vaccine adsorbed (AVA) and patients with coetaneous and inhalation anthrax. Vaccine. 2007;25:1780-8.
- 201. Shariff M, Thukral S, Beall B. New multilocus sequence types of Streptococcus pneumoniae isolates from patients with respiratory infections in India. Indian J Med Res. 2007;126:161-4.
- 202. Shefer A, Santoli J, Singleton JA. Measuring vaccine coverage where are we and where are we going? J Public Health Manag Pract. 2007;13:541-3.
- 203. Shewmaker P, Camus A, Bailiff T, Steigerwalt A, Morey R, Carvalho MDG. Streptococcus ictaluri sp. nov. isolated from channel catfish Ictalurus punctatus broodstock. Int J Sys Evol Microbiol. 2007;57:1603-6.
- 204. Shimabukuro T, Luman E, Winston C, Schieber R. Potential for improving age-appropriate vaccination coverage by maximizing the 18-month well-child visit. J Public Health Manag Pract. 2007;13:572-77.

- 205. Shimabukuro TT, Wortley PM, Bardenheier B, et al. Survey of state practices during the 2004-2005 influenza vaccine shortage. Public Health Rep. 2007;122:311-8.
- 206. Shuler C, Iwamoto M, Bridges CB, et al. Vaccine effectiveness against medically attended laboratory-confirmed influenza among children ages 6-59 months, 2003-04. Pediatrics. 2007;119:e587-95.
- 207. Simmerman JM, Chittaganpitch M, Erdman D, et al. Field performance and new uses of rapid influenza testing in Thailand. Intl J Infect Dis. 2007;11:166-71.
- 208. Skogberg K, Lyytikainen O, Ruutu P, Ollgren J, Nuorti J. Increase in bloodstream infections in Finland, 1995-2002. Epidemiol Infect. 2007;5:1-7.
- 209. Smith P, Nuorti J, Singleton J, Zhao Z, Wolter K. Effect of vaccine shortages on timeliness of pneumococcal conjugate vaccination: results from the 2001-2005 National Immunization Survey. Pediatrics. 2007;120:e1165-73.
- 210. Snyder EE, Kampanya N, Lu J, et al. PATRIC: the VBI PathoSystems Resource Integration Center. Nucleic Acids Res. 2007;35(Database issue):D401-6.
- 211. Soares CC, Santos N, Beard RS, et al. Norovirus detection and genotyping for children with gastroenteritis, Brazil. Emerging Infect Dis. 2007;13:124.
- 212. Soriano-Gabarro M, Toe L, Tiendrebeogo SR, et al. WHO trivalent vaccine impact assessment group. Effectiveness of a trivalent serogroup A/C/W135 meningococcal polysaccharide vaccine in Burkina Faso, 2003. Vaccine. 2007;25:A92-6.
- 213. Srikantiah P, Vafokulov S, Luby SP, et al. Epidemiology and risk factors for endemic typhoid fever in Uzbekistan. Trop Med Int Health. 2007;12:838-47.
- 214.Stanwyck C, Davila J, Wake L, Koshak M. Assessment of kindergarten immunization rates in Colorado: school self-reports vs. health department audits – 2004-05. Public Health Rep. 2007;122:461-5.
- 215. Stephenson I, Das RG, Wood JM, Katz JM. Comparison of neutralizing antibody assays for detection of antibody to influenza A/H3N2 viruses: an international collaborative study. Vaccine. 2007;25:4056-63.
- 216. Stevens J, Donis RO. Influenza virus hemagglutinin structural studies and their implications for the development of therapeutic approaches. [Review] Infect Disord – Drug Targets. 2007;7:329-25.
- 217. Stockman LJ, Massoudi MS, Helfand R, et al. Severe acute respiratory syndrome in children. Ped Infect Dis J. 2007;26:68-74.
- 218. Szretter KJ, Gangappa S, Lu X, et al. Role of host cytokine responses in the pathogenesis of avian H5N1 influenza viruses in mice. J Virol. 2007;81:2736-44.
- 219. Tang YW, Allawi HT, DeLeon-Carnes M, Li H, Day SP, Schmid DS. Detection and differentiation of wild-type and vaccine mutant varicella-zoster viruses using an Invader Plus method. J Clin Virol. 2007;40:129-34.

- 220. Tapiainen T, Prevots R, Izurieta HS, et al. Aseptic meningitis: case definition and guidelines for collection, analysis and presentation of immunization safety data. Vaccine. 2007;25:5793-802.
- 221. Taylor A, Hill AN, Binongo JNG, et al. Evaluation of two diuresis renography decision support systems to determine the need for furosemide in patients with suspected obstruction. Am J Roentgenol. 2007;188:1395-402.
- 222. Thigpen M, Richards C, Lynfield R, et al. Invasive group A steptococcal infections in older adults in long term care facilities and the community, United States, 1998-2003. Emerg Infect Dis. 2007;13:1852-9.
- 223. Thigpen M, Thomas D, Gloss D, et al. Nursing home outbreak of invasive group A streptococcal infections caused by 2 distinct strains. Infect Control Hosp Epidemiol. 2007;28:68-74.
- 224. Thompson WW, Price C, Goodson B, et al. Early thimerosal exposure and neuropsychological outcomes at 7 to 10 years. N Engl J Med. 2007;357:1281-92.
- 225. Tolentino H, Matters M, Walop W, et al. A UMLS-based spell checker for natural language processing in vaccine safety. BMC Biomedical Informatics and Decision-making. 2007;7:3.
- 226. Tompkins SM, Zhao Z-S, Lo C-Y, et al. Matrix protein 2 vaccination and protection against influenza viruses, including subtype H5N1. Emerg Infect Dis. 2007;13:426-35.
- 227. Tumpey TM, Maines TR, Hoeven NV, et al. A two-amino acid change in the hemagglutinin of the 1918 influenza virus abolishes transmission. Science. 2007;315:655-9.
- 228. Tumpey TM, Szretter KJ, Van HN, et al. The Mx1 gene protects mice against the pandemic 1918 and highly lethal human H5N1 influenza viruses. J Virol. 2007;81:10818-21.
- 229. Urquhart GA, Williams W, Tobias J, Welch FJ. Immunization information systems use during a public health emergency in the United States. J Public Health Manag Pract. 2007;13:481-5.
- 230. Vijayaraghavan M, Martin RM, Sangrujee N, et al. Measles supplemental immunization activities improve measles vaccine coverage and equity: evidence from Kenya, 2002. Health Policy. 2007;83:27-36.
- 231. Vlasova, A. N., Zhang, X., Hasoksuz, M., Nagesha, H.S., Fang, Y., Haynes, L. M., and L. J. Saif. 2007. The two-way antigenic crossreactivity between SARS-coronavirus (CoV) and group 1 CoVs is mediated through an antigenic site in the N-terminal region of the SARS-CoV nucleoprotein. J Virol. 2007;81:13365-13377.
- 232. von Gottberg A, de Gouveia L, Madhi S, et al. Impact of conjugate Haemophilus influenzae type B (Hib) vaccine introduction in South Africa-2006. Bull WHO. 2007;84:811-8.
- 233. Walsh JJ, Pesik N, Quinn CP, et al. A case of naturally acquired inhalation anthrax: clinical care and analyses of anti–protective antigen immunoglobulin G and lethal factor. Clin Infect Dis. 2007;44:968-71.
- 234. Wan X-F, Chen G, Luo F, Emch M, Donis R. A quantitative genotype algorithm reflecting H5N1 Avian Influenza niches. Bioinformatics. 2007;23:2368-75.

- 235. Wang SS, Tondella ML, Bajpai A, et al. Circulating Chlamydia pneumoniae DNA and advanced coronary artery disease. Int J Cardiol. 2007;118:215-9.
- 236. Wang Y, Dennehy P, Keyserling H, et al. Rotavirus infection alters peripheral T-cell homeostasis in children with acute diarrhea. J Virol. 2007;81:3904-12.
- 237. Wang Y, Xinming T, Humphrey C, et al. Detection of viral agents in fecal specimens of monkeys with diarrhea. J Med Primatol. 2007;36:101-7.
- 238. Watson B, Civen R, Reynolds M, et al. Validity of self-reported varicella disease history among pregnant women attending prenatal clinics. Public Health Rep. 2007;12:499-501.
- 239. Watt JP, O'Brien KL, Benin AL, et al. Risk factors for invasive pneumococcal disease among Navajo Adults. Am J Epidemiol. 2007;166:1080-7.
- 241. Widdowson MA, Meltzer MI, Zhang X, Bresee JS, Parashar UD, Glass RI. Cost-effectiveness and potential impact of rotavirus vaccination in the United States. Pediatrics. 2007;119:684-97.
- 242. Willis B, Wortley P. Nurses' attitudes and beliefs about influenza and the influenza vaccine: a summary of focus groups in Alabama and Michigan. Am J Infect Control. 2007;35:20-4.
- 243. Winston CA, Mims AD, Leatherwood KA. Increasing pneumococcal vaccination in managed care through randomized telephone outreach. Am J Manag Care. 2007;13:581–8.
- 244.Wolfson LJ, Strebel PM, Gacic-Dobo M, Hoekstra EJ, McFarland JW, Hersh BS. Measles Initiative. Has the 2005 measles mortality reduction goal been achieved? A natural history modelling study. Lancet. 2007;369:191-200.
- 245. Woodard S, Archer L, Zell E, Ronveaux O, Birmingham M. Design and simulation study of the immunization data quality audit (DQA). Ann Epidemiol. 2007;17:628-33.
- 246. Wooten K, Luman E, Barker L. Socioeconomic factors and persistent racial disparities in childhood vaccination. Am J Health Behavior. 2007;31:434-45.
- 247. Wortley PM, Levy PS, Quick L, et al. Predictors of smallpox vaccination among healthcare workers and other first responders. Am J Prev Med. 2007;32:538-41.
- 248. Yee EL, Palacio H, Atmar RL, et al. Widespread outbreak of norovirus gastroenteritis among evacuees of Hurricane Katrina residing in a large "megashelter" in Houston, Texas: lessons learned for prevention. Clin Infect Dis. 2007;44:1032-9.
- 249. Yu H, Feng Z, Zhang X, et al. Human influenza A (H5N1) cases, urban areas of People's Republic of China, 2005-2006. Emerg Infect Dis. 2007;13:1061-4.
- 250. Zeng H, Goldsmith C, Thawatsupha P, et al. Highly pathogenic avian influenza H5N1 viruses elicit an attenuated type I interferon response in polarized human bronchial epithelial cells. J Virol. 2007;81:12439-49.

- 251. Zhang X, Shao Z, Yang E, et al. The molecular epidemiology of disease caused by serogroup C Neisseria meningitidis in China, during 2003 to 2006. J Med Microbiol. 2007;56:1224-9.
- 252. Zhang Y, Zhu Z, Rota PA, et al. Molecular epidemiology of measles viruses in China, 1995-2003. Virology Journal. 2007; 5:4-14.
- 253. Zhao Z. Early stopping clinical trials of binomial response with an exact group sequential method. Statistics in Medicine. 2007;26:1724-9.
- 254. Zhou F, Kyaw M, Shefer A, Winston C, Nuorti J. Health care utilization for pneumonia in young children after routine pneumococcal conjugate vaccine use in the United States. Arch Pediatr Adol Med. 2007;161:1162-8.
- 255. Zhou F, Shefer A, Weinbaum C, McCauley M, Kong Y. Impact of hepatitis A vaccination on health care utilization in the United States, 1996–2004. Vaccine. 2007;25: 3581-7.
- 256. Zhu Z, Xu W, Abernathy ES, et al. Comparison of four methods using throat swabs to confirm rubella virus infection. J Clin Microbiol. 2007;45:2847-52.
- 257. Zimmerman LA, Bartlett DL, Enger KS, Gosney K, Williams WG. Influenza vaccination coverage: findings from immunization information systems. BMC Pediat. 2007;7:28.

#### MMWR (weekly)

- 1. CDC. Acute respiratory disease associated with adenovirus type 14 in the U.S.: reports from four states. MMWR 2007;56(45):1181-4.
- 2. CDC. Elimination of measles South Korea, 2001-2006. MMWR 2007;56(13):304-7.
- CDC. Emergence of antimicrobial-resistant serotype 19A Streptococus pneumoniae. MMWR 2007;56(41):1077-80.
- 4. CDC. Hepatitis A vaccination coverage among children aged 24–35 months United States, 2004–2005. MMWR 2007;56(27):678-81.
- 5. CDC. Influenza vaccination coverage among children aged 6–23 months United States, 2005–06 influenza season. MMWR 2007;56(37):959-63.
- CDC. Influenza vaccination coverage among children aged 6–59 months six immunization information system sentinel sites, United States, 2006–07 influenza season. MMWR 2007;56(37):963-5.
- CDC. Influenza vaccination coverage among children with asthma United States, 2004–05 influenza season (September 2004–February 2005). MMWR 2007;56(9):193-6.
- 8. CDC. Laboratory surveillance for wild and vaccine-derived polioviruses, January 2006–June 2007. MMWR 2007;56(38):965-9.
- CDC. National vaccination coverage among adolescents aged 13–17 years United States, 2006. MMWR 2007;56(34):885-8.
- CDC. National, state, and local area vaccination coverage among children aged 19–35 months — United States, 2006. MMWR 2007;56(34):880-5.

- 11. CDC. Norovirus activity United States 2006-2007. MMWR 2007;56(33):842-6.
- CDC. Notice to Readers: National influenza vaccination week November 26–December 2, 2007. MMWR 2007;56(46):1216-7.
- 13. CDC. Notice to Readers: Update of recommended nomenclature for the genetic characteristics of wild-type rubella viruses 2007. MMWR 2007;56(23):582.
- CDC. Outbreaks of respiratory illness mistakenly attributed to pertussis New Hampshire, Massachusetts, and Tennessee, 2004–2006. MMWR 2007;56(33):837-42.
- CDC. Perinatal group B streptococcal disease after universal screening recommendations — United States, 2003-2005. MMWR 2007;56(28):701-5.
- CDC. Postmarketing monitoring of intussusception after RotaTeq<sup>™</sup> vaccination United States, February1, 2006–February 15, 2007. MMWR 2007;56(10):218-22.
- CDC. Progress in global measles control and mortality reduction, 2000–2006. MMWR 2007;56(47):1237-41.
- 18. CDC. Progress in measles control Kenya, 2002–2007. MMWR 2007;56(37):969-72.
- 19. CDC. Progress in measles control Nepal, 2000-2006. MMWR 2007;56(39):1028-31.
- CDC. Progress toward interruption of wild poliovirus transmission worldwide, January 2006–May 2007. MMWR 2007;56(27):682-5.
- CDC. Progress toward poliomyelitis eradication India, January 2006–September 2007. MMWR 2007;56(45):1187-91.
- CDC. Progress toward poliomyelitis eradication Nigeria, 2005–2006. MMWR 2007;56(12):278-81.
- CDC. Progress toward poliomyelitis eradication Pakistan and Afganistan, January 2006–February 2007. MMWR 2007;56(14):340-3.
- CDC. Respiratory syncytial virus activity United States, July 2006–October 2007. MMWR 2007;56(48):1263-5.
- CDC. Severe methicillin-resistant staphylococcus aureus community-acquired pneumonia associated with influenza — Louisiana and Georgia, December 2006– January 2007. MMWR 2007;56(14):325-9.
- 26. CDC. State-specific influenza vaccination coverage among adults aged ≥18 years United States, 2003–04 and 2005–06 influenza seasons. MMWR 2007;56(37):953-9.
- CDC. Update on vaccine-derived polioviruses Worldwide, January 2006–June 2007. MMWR 2007;56(38):996-1001
- CDC. Update: influenza activity United States and worldwide, May 20–September 15, 2007. MMWR 2007;56(38):1001-4.
- CDC. Update: influenza activity United States and worldwide, 2006–07 season, and composition of the 2007–08 influenza vaccine. MMWR 2007;56(31):789-94.
- CDC. Update: influenza activity United States, October 1, 2006–February 3, 2007. MMWR 2007;56(06):118-21.
- CDC. Update: influenza activity United States, September 30–December 1, 2007. MMWR 2007;56(49):1287-91.
- CDC. Vaccination coverage among children in Kindergarten United States, 2006–07 school year. MMWR 2007;56(32):819-21.
- CDC. Vulvar vaccinia infection after sexual contact with a military smallpox vaccinee: case report and use of the pathogen discovery program — Alaska, 2007. MMWR 2007;56(17):417-9.

- 34. CDC. Interim recommendations for the use of haemophilus influenzae type b (Hib) conjugate vaccines related to the recall of certain lots of Hib-containing vaccines (PedvaxHIB\* and Comvax\*). MMWR 2007;56(50):1318-20.
- CDC. Measles among adults associated with adoption of children in China California, Missouri, and Washington, July – August 2006. MMWR 2007;56(07):144-6.
- CDC. Notice to Readers: Availability of additional trivalent inactivated influenza vaccine for adults (Afluria\*). MMWR 2007;56(46):1219.
- CDC. Notice to Readers: Expansion of use of live attenuated influenza vaccine (FluMist\*) to children aged 2-4 years and other FluMist changes for the 2007-08 influenza season. MMWR 2007;56(46):1217-9.
- CDC. Notice to Readers: FDA approval of an alternate dosing schedule for a combined hepatitis A and B vaccine (Twinrix\*). MMWR 2007;56(40):1057.
- CDC. Notice to Readers: National infant immunization week April 21-28, 2007. MMWR 2007;56(15):371.
- 40. CDC. Notice to Readers: Recommendation from the Advisory Committee on Immunization Practices (ACIP) for use of quadrivalent meningococcal conjugate vaccine (MCV4) in children aged 2-10 years at increased risk for invasive meningococcal disease. MMWR 2007;56(48):1265-6.
- CDC. Notice to Readers: Revised recommendations of the Advisory Committee on Immunization Practices to vaccinate all persons aged 11-18 years with meningococcal conjugate vaccine. MMWR 2007;56(31):794-5.
- CDC. Notice to Readers: Supply of vaccines containing varicella-zoster virus. MMWR 2007;56(07):146-7.
- CDC. Notice to Readers: Update on supply of vaccines containing varicella-zoster virus. MMWR 2007;56(18):453.
- 44. CDC. Recommended adult immunization schedule United States, October 2007 September 2008. MMWR 2007;56(41):Q1-Q4.
- CDC. Surveillance for travel-associated legionnaires disease United States, 2005-2006. MMWR 2007;56(48):1261-3.
- 46. CDC. Update: Prevention of hepatitis A after exposure to hepatitis A virus and in international travelers. Updated recommendations of the Advisory Committee on Immunization Practices (ACIP). MMWR 2007;56(41):1080-4.

#### **MMWR** (Recommendations and Reports)

- 1. CDC. Prevention and control of influenza: recommendations of the advisory committee on immunization practices (ACIP). MMWR 2007;56(RR-6):1-54.
- CDC. Prevention of varicella. Recommendations of the Advisory Committee on Immunization Practices. MMWR 2007;56(RR-4): 1-40.

