Medicaid Managed Care Enrollment Report as of June 30, 2005

Table of Contents

Managed Care Trends (1996-2005) and National Breakout of Managed Care Entities and Enrollment charts	1
Total Medicaid Population (in percentages) Distribution by Year: Managed Care versus "Other" from 2000-2005	2
Total Medicaid Population (in millions) Distribution by year: Managed Care versus "Other" from 2000-2005	3
Medicaid Managed Care Penetration Rates by State	4
Managed Care Entity Type Enrollment by State	5
Number of Managed Care Entities by State	6
Top 20 Medicaid Managed Care States	7
Regional Breakout of Medicaid Managed Care Enrollment & States with Comprehensive Health Care Reform Demonstrations Page	8
Prepaid Ambulatory Health Plans (PAHPs) and Enrollment by State Page	9
Prepaid Inpatient Health Plans (PIHPs) and Enrollment by State Page	10
Dual Eligible Enrollment by Managed Care Entity TypePage	11
Dual Eligible Enrollment by Plans	12
Medicaid Managed Care Enrollment Plan level data by State	18

2005 MEDICAID MANAGED CARE ENROLLMENT REPORT SUMMARY STATISTICS AS OF JUNE 30, 2005

This report is composed annually by the Finance, Systems, and Budget Group (FSBG) of the Centers for Medicare & Medicaid Services (CMS). The Enrollment Report profiles Medicaid managed care programs on a plan-specific basis as of June 30, 2005. County level data is not collected. The information was collected from State Medicaid agencies and CMS Regional Offices. Data is presented for all States, the District of Columbia, Puerto Rico, and the Virgin Islands. Data is not presented for the following territories: Guam, Northern Mariana Islands, and American Somoa.

Contact Carolyn Lawson at 410-786-0704 or E-mail: carolyn.lawson@cms.hhs.gov, Loan Swisher at 410-786-4650 or E-mail: loan.swisher@cms.hhs.gov, or Joe Del Pilar at 410-786-0081 or E-mail: joseph.delpilar@cms.hhs.gov of the FSBG, if you have any questions concerning this report.

NATIONAL SUMMARY OF MEDICAID MANAGED CARE PROGRAMS AND ENROLLMENT AS OF JUNE 30, 2005

	MANAGED CARE TRENDS										
YEAR	TOTAL MEDICAID MANAGED CARE OTHER % MANAGED CARE YEAR POPULATION POPULATION POPULATION ENROLLMENT										
2005	45,392,325	28,575,585	16,816,740	62.95%							
2004	44,355,955	26,913,570	17,442,385	60.68%							
2003	42,740,719	25,262,873	17,477,846	59.11%							
2002	40,147,539	23,117,668	17,029,871	57.58%							
2001	36,562,567	20,773,813	15,788,754	56.82%							
2000	33,690,364	18,786,137	14,904,227	55.76%							
1999	31,940,188	17,756,603	14,183,585	55.59%							
1998	30,896,635	16,573,996	14,322,639	53.64%							
1997	32,092,380	15,345,502	16,746,878	47.82%							

The Total Medicaid population for 1997-2005 was collected by States at the same time the managed care enrollment numbers were collected instead of using 2082 data as in previous years. These figures represent point-in-time enrollment as of June 30th for each reporting year.

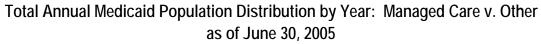
The **unduplicated** managed care enrollment figures include enrollees receiving comprehensive benefits and limited benefits. This table also provides **unduplicated** national figures for the Total Medicaid population and Other population. The statistics also include individuals enrolled in State health care reform programs that expand eligibility beyond traditional Medicaid eligibility standards.

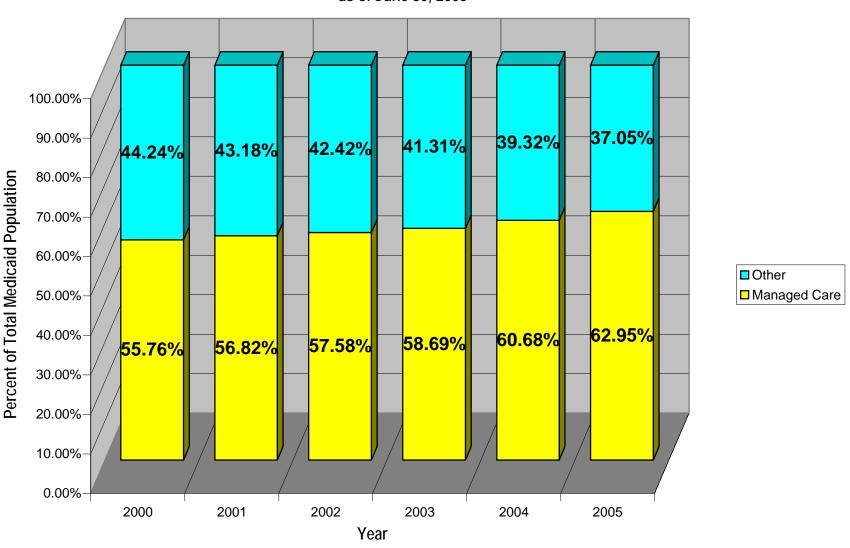
NATIONAL BREAKOUT OF MANAGED CARE ENTITIES AND ENROLLMENT AS OF JUNE 30, 2005

MANAGED CARE ENTITY TYPE	# OF PLANS	# OF ENROLLEES
Health Insuring Organization	5	500,780
Commercial Managed Care Organization	1 <i>57</i>	9,780,823
Medicaid-only Managed Care Organization	130	8,606,164
Primary Care Case Management	36	6,559,561
Prepaid Inpatient Health Plan	107	8,119,325
Prepaid Ambulatory Health Plan	43	4,986,161
Program of ALL-inclusive Care for the Elderly	33	11,824
Other	8	549,358
TOTAL	519	39,113,996

This table provides **duplicated** figures by plan type. The total number of enrollees include 10,538,411 individuals who were individuals who were enrolled in more than one managed care plan. It also includes individuals enrolled in State health care reform programs that expand eligibility beyond traditional Medicaid eligibility standards.

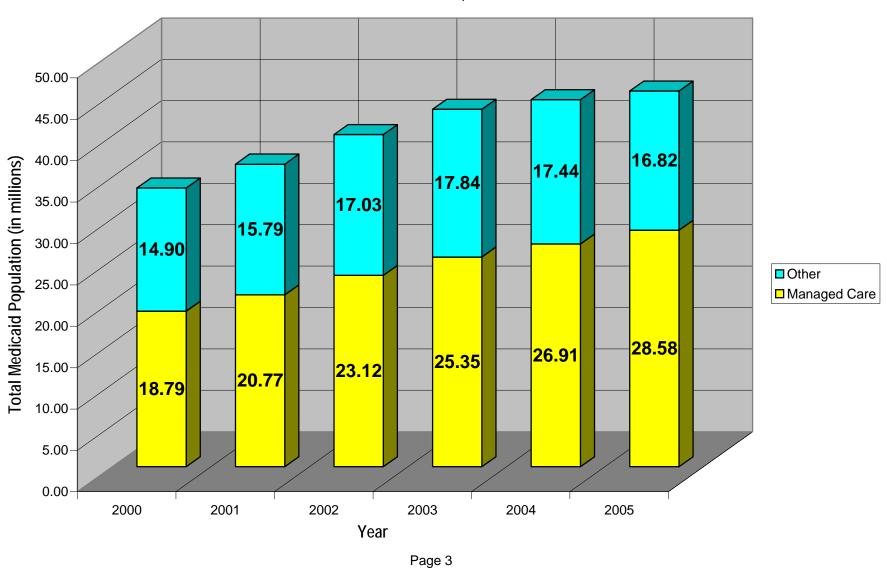
NATIONAL SUMMARY OF MEDICAID MANAGED CARE PROGRAMS AND ENROLLMENT





NATIONAL SUMMARY OF MEDICAID MANAGED CARE PROGRAMS AND ENROLLMENT

Total Annual Medicaid Population Distribution by Year: Managed Care v. Other as of June 30, 2005



^{*} Note: Numbers may not add up to totals due to rounding.

	MEDICAID MA	ANAGED CARE ENR	OLLMENT AS OF JUN	E 30, 2005
ROW	STATE	MEDICAID	MANAGED CARE	PERCENT IN
NUMBER		ENROLLMENT	ENROLLMENT	MANAGED CARE
1	Alabama	820,629	496,190	60.46%
2	Alaska	97,767	0	0.00%
3	Arizona	997,344	885,204	88.76%
4	Arkansas	624,155	505,942	81.06%
5	California	6,552,553	3,290,851	50.22%
6	Colorado	410,445	389,769	94.96%
7	Connecticut	403,437	302,427	74.96%
8			106,783	76.16%
9	Delaware Dist. of Columbia	140,202 140,843	91,217	64.77%
10	Florida	2,247,559		
11			1,487,991	66.20%
12	Georgia	1,377,746	1,319,554	95.78%
	Hawaii	200,534	160,130	79.85%
13 14	Idaho	172,097	142,512	82.81%
15	Illinois	1,827,200	175,000	9.58%
	Indiana	810,744	555,642	68.53%
16	Iowa	297,943	274,094	92.00%
17	Kansas	275,580	154,184	55.95%
18	Kentucky	692,053	636,465	91.97%
19	Louisiana	964,106	761,468	78.98%
20	Maine	266,306	164,774	61.87%
21	Maryland	716,158	482,749	67.41%
22	Massachusetts	992,330	610,437	61.52%
23	Michigan	1,435,236	1,290,240	89.90%
24	Minnesota	573,218	377,912	65.93%
25	Mississippi	633,123	85,197	13.46%
26	Missouri	949,341	427,615	45.04%
27	Montana	84,282	57,475	68.19%
28	Nebraska	206,971	147,245	71.14%
29	Nevada	175,043	175,043	100.00%
30	New Hampshire	100,000	2,000	2.00%
31	New Jersey	802,060	553,461	69.00%
32	New Mexico	411,069	248,990	60.57%
33	New York	4,188,586	2,575,175	61.48%
34	North Carolina	1,137,506	806,634	70.91%
35	North Dakota	53,880	32,670	60.63%
36	Ohio	1,711,152	534,265	31.22%
37	Oklahoma	544,306	473,369	86.97%
38	Oregon	411,478	372,789	90.60%
39	Pennsylvania	1,697,693	1,534,331	90.38%
40	Puerto Rico	866,549	865,299	99.86%
41	Rhode Island	180,457	125,250	69.41%
42	South Carolina	833,027	81,964	9.84%
43	South Dakota	100,932	98,391	97.48%
44	Tennessee	1,349,591	1,349,591	100.00%
45	Texas	2,767,261	1,339,194	48.39%
46	Utah	203,016	184,829	91.04%
47	Vermont	130,208	87,061	66.86%
48	Virgin Islands	10,900	0	0.00%
49	Virginia	673,995	421,431	62.53%
50	Washington	963,057	816,576	84.79%
51	West Virginia	296,020	140,584	47.49%
52	Wisconsin	813,198	377,621	46.44%
53	Wyoming	61,439	0	0.00%
	TOTALS	45,392,325	28,575,585	62.95%

The unduplicated Medicaid enrollment figures include individuals in State health care reform programs that expand eligibility beyond traditional Medicaid eligibility standards. The unduplicated managed care enrollment figures includes enrollees receiving comprehensive and limited benefits.

NUMBER OF MANAGED CARE ENTITY ENROLLEES BY STATE AS OF JUNE 30, 2005

		Commercial	Medicaid-only					
STATE	ню	мсо	мсо	PCCM	PIHP	PAHP	PACE	OTHER
Alabama	0	0	0	409,234	496,657	0	0	0
Alaska	0	0	0	0	0	0	0	0
Arizona	0	0	885,204	0	<i>7</i> 9,931	0	0	0
Arkansas	0	0	0	499,029	0	422,127	0	0
California	500,780	2,647,834	835	0	0	365,205	1,778	3,465
Colorado	0	0	61,255	44,570	402,808	0	897	0
Connecticut	0	214,590	87,837	0	0	0	0	0
Delaware	0	0	94,099	0	0	0	0	12,684
Dist of Columbia	0	0	91,217	0	3,385	0	0	0
Florida	0	550,302	215,156	705.665	117,091	374,712	103	33
Georgia	0	0	0	872,146	2,519	1,319,554	0	0
Hawaii	0	107,683	50,468	0	1,526	0	0	2,135
Idaho	0	0	0	142,512	0	0	0	0
Illinois	0	84,500	90,500	0	0	0	0	0
Indiana	0	0	415,315	217,535	0	0	0	0
lowa	0	5,291	0	134,953	274,094	0	0	0
Kansas	0	0	<i>67,</i> 819	86,203	0	0	162	0
Kentucky	0	0	135,642	331,528	0	636,465	0	0
Louisiana	0	0	0	761,468	0	0	0	0
Maine	0	0	0	164,774	0	0	0	0
Maryland	0	0	482,601	0	0	0	148	0
Massachusetts	0	108,142	226,000	276,295	297,614	0	1,348	0
Michigan	0	333,487	570,752	0	1,290,053	0	187	0
Minnesota	0	351,410	26,502	0	0	0	0	0
Mississippi	0	0	0	0	0	85,197	0	0
Missouri	0	120,710	306,735	0	0	0	170	0
Montana	0	0	0	57,475	0	0	0	0
Nebraska	0	31,127	0	37,906	0	0	0	147,245
Nevada	0	81,861	0	0	0	175,043	0	0
New Hampshire	0	0	0	0	0	2,000	0	0
New Jersey	0	188,921	364,540	0	0	0	0	0
New Mexico	0	124,391	124,599	0	0	0	227	0
New York	0	795,053	1,729,198	20,002	11,268	6,510	2,137	11,007
North Carolina	0	9,083	0	<i>7</i> 97,551	64,587	0	, O	0
North Dakota	0	749	0	31,921	0	0	0	0
Ohio	0	110,856	419,308	0	0	3,469	632	0
Oklahoma	0	0	0	6,798	0	838,553	0	0
Oregon	0	28,288	249,942	11,501	337,204	363,326	593	372,789
Pennsylvania	0	459,095	<i>7</i> 78,028	272,627	1,1 <i>57</i> ,001	0	699	0
Puerto Rico	0	848,576	0	0	848,576	0	0	0
Rhode Island	0	125,250	0	0	0	0	0	0
South Carolina	0	0	59,391	10,892	0	11,276	405	0
South Dakota	0	0	0	76,640	0	98,391	0	0
Tennessee	0	895,590	454,001	0	1,349,591	0	281	0
Texas	0	490,196	366,358	347,101	306,794	0	902	0
Utah	0	0	0	48,220	252,132	161,284	0	0
Vermont	0	0	0	87,061	0	0	0	0
Virgin Islands	0	0	0	0	0	0	0	0
Virginia	0	249,161	86,253	86 , 01 <i>7</i>	0	0	0	0
Washington	0	450,203	45,545	4,106	816,576	123,049	237	0
West Virginia	0	122,753	0	1 <i>7</i> ,831	0	0	0	0
Wisconsin	0	245,721	121,064	0	9,918	0	918	0
Wyoming	0	0	0	0	0	0	0	0
TOTALS	500,780	9,780,823	8,606,164	6,559,561	8,119,325	4,986,161	11,824	549,358

This table provides duplicated figures that include enrollees receiving comprehensive and limited benefits. Total number of enrollees includes those who were enrolled in more than one managed care plan. Figures also include individuals enrolled in State health care reform programs that expand eligibility beyond traditional Medicaid eligibility standards.

NUMBER OF MANAGED CARE ENTITIES BY STATE AS OF JUNE 30, 2005

STATE	ню	Commercial MCO	Medicaid-only MCO	PCCM	PIHP	PAHP	PACE	OTHER
Alabama	0	0	0	1	2	0	0	0
Alaska	0	0	0	0	0	0	0	0
Arizona	0	0	26	0	1	0	0	0
Arkansas	0	0	0	1	0	1	0	0
California	5	22	1	0	0	11	4	1
Colorado	0	0	2	1	6	0	1	0
Connecticut	0	2	2	0	0	0	0	0
Delaware	0	0	1	0	0	0	0	1
Dist of Columbia	0	0	3	0	1	0	0	0
Florida	0	10	1	1	3	6	1	2
Georgia	0	0	0	1	1	1	0	0
Hawaii	0	2	1	0	2	0	0	1
Idaho	0	0	0	1	0	0	0	0
Illinois	0	3	2	0	0	0	0	0
Indiana	0	0	5	3	0	0	0	0
lowa	0	1	0	1	1	0	0	0
Kansas	0	0	1	1	0	0	1	0
Kentucky	0	0	1	1	0	1	0	0
Louisiana	0	0	0	1	0	0	0	0
Maine	0	0	0	1	0	0	0	0
Maryland	0	0	7	0	0	0	1	0
Massachusetts	0	2	2		1	0		0
	0	6	9	1 0	18		6 1	0
Michigan Minnesota	0	6	3	0	0	0	0	
								0
Mississippi	0	0	0	0	0	1	0	0
Missouri	0	3	4	0	0	0	1	0
Montana	0	0	0	1	0	0	0	0
Nebraska	0	1	0	1	0	0	0	1
Nevada	0	2	0	0	0	1	0	0
New Hampshire	0	0	0	0	0	1	0	0
New Jersey	0	2	3	0	0	0	0	0
New Mexico	0	2	1	0	0	0	1	0
New York	0	13	22	4	12	1	4	1
North Carolina	0	1	0	2	2	0	0	0
North Dakota	0	1	0	1	0	0	0	0
Ohio	0	3	2	0	0	4	2	0
Oklahoma	0	0	0	1	0	2	0	0
Oregon	0	2	11	1	9	8	1	1
Pennsylvania	0	5	7	1	27	0	3	0
Puerto Rico	0	5	0	0	2	0	0	0
Rhode Island	0	3	0	0	0	0	0	0
South Carolina	0	0	2	1	0	1	1	0
South Dakota	0	0	0	1	0	1	0	0
Tennessee -	0	4	3	0	2	0	1	0
Texas	0	9	2	2	1	0	2	0
Utah	0	0	0	1	12	1	0	0
Vermont	0	0	0	1	0	0	0	0
Virgin Islands	0	0	0	0	0	0	0	0
Virginia	0	6	1	1	0	0	0	0
Washington	0	5	2	1	1	2	1	0
West Virginia	0	3	0	1	0	0	0	0
Wisconsin	0	33	3	0	3	0	1	0
Wyoming	0	0	0	0	0	0	0	0
TOTALS	5	1 <i>57</i>	130	36	107	43	33	8

MEDICAID MANAGED CARE ENROLLMENT AS OF 6/30/05

STATES 1-10

Rank	States	Waiver Type	Managed Care Enrollment
1	California	1915(b), 1115(a), Voluntary, PACE	3,290,851
2	New York	1915(b), 1115(a), Voluntary, PACE	2,575,175
3	Pennsylvania	1915(b), Voluntary, PACE	1,534,331
4	Florida	1915(b), Concurrent 1915(b)/1915(c), PACE	1,487,991
5	Tennessee	1115(a), PACE	1,349,591
6	Texas	1915(b), Concurrent 1915(b)/1915(c), PACE	1,339,194
7	Georgia	1915(b), 1932(a)	1,319,554
8	Michigan	1915(b), Concurrent 1915(b)/1915(c), PACE	1,290,240
	Arizona	1115(a)	885,204
10	Puerto Rico	Voluntary	865,299
	Subtotal		15,937,430
	National Managed C	are Grand Total	28,575,585
	Percentage		55.77%
		STATES 11-20	
11	Washington	1915(b), 1932(a), PACE	816,576
	North Carolina	1915(b), 1932(a)	806,634
	Louisiana	1915(b)	761,468
14	Kentucky	1915(b), 1115(a), 1932(a)	636,465
15	Massachusetts	1115(a), PACE	610,437
16	Indiana	1915(b)	555,642
17	New Jersey	1915(b), 1932(a)	553,461
	Ohio	1915(b), 1932(a), PACE	534,265
19	Arkansas	1915(b)	505,942
20	Alabama	1915(b), 1932(a), 1915(a)	496,190
	Subtotal		6,277,080
	National Managed C	are Grand Total	28,575,585
	Percentage		21.97%

The **unduplicated** managed care enrollment figures include enrollees receiving comprehensive benefits and limited benefits.

REGIONAL BREAK-OUT OF MEDICAID MANAGED CARE ENROLLMENT AS OF JUNE 30, 2005

REGION	MEDICAID ENROLLMENT	MANAGED CARE ENROLLMENT	% REGION BENEFICIARIES ENROLLED IN MANAGED CARE	% NATIONAL MANAGED CARE ENROLLMENT
I - Boston	2,072,738	1,291,949	62.33%	4.52%
II - New York	5,868,095	3,993,935	68.06%	13.98%
III - Philadelphia	3,664,911	2,777,095	75.78%	9.72%
IV - Atlanta	9,091,234	6,290,669	69.19%	22.01%
V - Chicago	7,170,748	3,310,680	46.17%	11.59%
VI - Dallas	5,310,897	3,301,880	62.17%	11.55%
VII - Kansas City	1,729,835	1,003,138	57.99%	3.51%
VIII - Denver	913,994	763,134	83.49%	2.67%
IX - San Francisco	7,925,474	4,511,228	56.92%	15.79%
X - Seattle	1,644,399	1,331,877	80.99%	4.66%
TOTALS	45,392,325	28,575,585	62.95%	100.00%

The **unduplicated** managed care enrollment figures include enrollees receiving comprehensive benefits and limited benefits. This table also provides **unduplicated** Medicaid enrollment figures by region. The enrollment figures include individuals enrolled in State health care reform programs that expand eligibility beyond traditional Medicaid eligibility standards.

STATES WITH COMPREHENSIVE HEALTH CARE REFORM DEMONSTRATIONS AS OF JUNE 30, 2005

STATE	MEDICAID ENROLLMENT	EXPANSION ENROLLMENT	MANAGED CARE ENROLLMENT	% ENROLLED IN MANAGED CARE
	LINICOLLINILINI	LINICOLLIVILINI	LINIOLLIVILINI	IN WANAGED CARE
Arizona	997,344	143,746	885,204	88.76%
California	6,552,553	0	3,290,851	50.22%
Delaware	140,202	14,111	106,783	76.16%
Hawaii	200,534	21,496	160,130	79.85%
Kentucky	692,053	0	636,465	91.97%
Maryland	716,158	0	482,749	67.41%
Massachusetts	992,330	101,183	610,437	61.52%
Minnesota	573,218	83,514	377,912	65.93%
Missouri	949,341	100,866	427,615	45.04%
New York	4,188,586	508,878	2,575,175	61.48%
Oklahoma	544,306	0	473,369	86.97%
Oregon	411,478	27,764	372,789	90.60%
Rhode Island	180,457	20,831	125,250	69.41%
Tennessee	1,349,591	264,973	1,349,591	100.00%
Utah	203,016	17,632	184,829	91.04%
Vermont	130,208	32,508	87,061	66.86%
Wisconsin	813,198	88,725	377,621	46.44%
TOTALS	19,634,573	1,426,227	12,523,831	63.78%

The **unduplicated** managed care enrollment figures include enrollees receiving comprehensive benefits and limited benefits. This table also provides **unduplicated** Medicaid and Expansion enrollment figures. The enrollment figures include individuals enrolled in State health care reform programs that expand eligibility beyond traditional Medicaid eligibility standards.

	Number of Prepaid Ambulatory Health Plans (PAHPs) and Enrollment by State as of June 30, 2005											
State	Medical- only	Medical- only Enrollees	Mental Health	Mental Health Enrollees	Substance Use Disorders	Substance Use Disorders Enrollees	Dental	Dental Enrollees	Transportation	Transportation Enrollees	Disease Management	Disease Management Enrollees
Arkansas									1	422,127		
California	1	146					10	365,059				
Florida							1	209,806	1	61,787	4	103,119
Georgia									1	1,319,554		
Kentucky									1	636,465		
Mississippi											1	85,197
Nevada									1	175,043		
New Hampshire											1	2,000
New York			1	6,510								
Ohio											4	3,469
Oklahoma	1	365,184							1	473,369		
Oregon					1	9,144	7	354,182				
South Carolina	1	11,276										
South Dakota							1	98,391				
Utah									1	161,284		
Washington											2	123,049
Totals	3	376,606	1	6,510	1	9,144	19	1,027,438	7	3,249,629	12	316,834

A PAHP provides less than comprehensive services on an at-risk or other than state plan reimbursement basis; and does not provide, arrange for, or otherwise have responsibility for provision of any inpatient hospital or institutional services.

Numb	Number of Prepaid Inpatient Health Plans (PIHPs) and Enrollment by State as of June 30, 2005											
			# of Mental			MH &		Long Term				
	# of Medical-	Medical-only	Health (MH)	MH PIHP	# of MH &	SUD	Long Term	Care				
State	only PIHPs	Enrollees	PIHPs	Enrollees	SUD PIHPs	Enrollees	Care PIHPs	Enrollees				
Alabama	2	496,657										
Arizona					1	79,931						
Colorado	1	13,039	5	389,769								
District of Columbia	1	3,385										
Florida	1	18,087	2	99,004								
Georgia			1	2,519								
Hawaii			2	1,526								
Iowa					1	274,094						
Massachusetts					1	297,614						
Michigan			17	1,254,022	1	36,031						
New York							12	11,268				
North Carolina					2	64,587						
Oregon			9	337,204								
Pennsylvania	2	168			25	1,156,833						
Puerto Rico					2	848,576						
Tennessee					2	1,349,591						
Texas					1	306,794						
Utah	3	71,021	9	181,111								
Washington			1	816,576								
Wisconsin					2	613	1	9,305				
Totals	10	602,357	46	3,081,731	38	4,414,664	13	20,573				

A PIHP provides less than comprehensive services on an at-risk or other than state plan reimbursement basis; and provides, arranges for, or otherwise have responsibility for provision of any inpatient hospital or institutional services. *Note: We did not include a separate column for Substance Use Disorders (SUD) PIHPs on this chart because there were 0 enrollees in this managed care entity as of 6/30/05.

		MANAGEI	O CARE EN	NTITY TY	PES		
STATE	HIO	MCO	PCCM	PIHP	PAHP	PACE	OTHER
Arizona		80,517					
California	99,263	36,149			8,105	1,333	3,464
Colorado		4,123	5,940	44,400		716	
Florida		26,519			22	86	28
Georgia			971	2,045	129,743		
Idaho			9,077				
Indiana			55,969				
Iowa				25,899			
Kansas						150	
Kentucky		11,056					
Maryland						142	
Massachusetts						1,192	
Michigan						184	
Minnesota		39,638					
Missouri						147	
Nevada					17,000		
New Jersey		10,619					
New Mexico						227	
New York				18,709		1,944	
North Carolina			255,472	12,732			
Ohio						268	
Oklahoma					64,375		
Oregon		26,346	2,668	43,916	46,472	593	
Pennsylvania		141,393	743	135,094		640	
Puerto Rico		140,723		140,723			
South Carolina						374	
South Dakota					11,685		
Tennessee		248,202		247,395		261	
Texas		29,777		39,939		888	
Utah			5,786	30,255	19,354		
Washington		149		110,558		237	
Wisconsin		4,090				848	
TOTALS	99,263	799,301	336,626	851,665	296,756	10,230	3,492

This table provides duplicated figures that include enrollees receiving comprehensive and limited benefits. Total number of enrollees includes those who were enrolled in more than one managed care plan. Figures also include invididuals enrolled in State health care reform programs that expand eligibility beyond traditional Medicaid eligibility standards.

State	Dles	Managad Cara Entity	Dual Eligible
State AZ	AZ Physicians IPA (HP)	Managed Care Entity Medicaid-only MCO	Enrollment 20,470
AZ	Care 1st Health Plan	Medicaid-only MCO	2,161
AZ	Cochise Co. Dept. of Health Services (PC)	Medicaid-only MCO	790
72	Department of Economic Security/Division of	Wedicaid-Offiy WCO	7 90
AZ	Developmental Disabilities (PC)	Medicaid-only MCO	3,724
AZ	Evercare Select (PC)	Medicaid-only MCO	3,585
AZ	Health Choice Arizona (HP)	Medicaid-only MCO	7,076
AZ	Maricopa County Health Plan (HP)	Medicaid-only MCO	3,303
AZ	Maricopa County Health Plan (PC)	Medicaid-only MCO	5,161
AZ	Mercy Care Plan (HP)	Medicaid-only MCO	16,549
AZ	Mercy Care Plan (PC)	Medicaid-only MCO	3,913
AZ	Phoenix Health Plan/Community Connection (HP)	Medicaid-only MCO	4,908
AZ	Pima Health System (HP)	Medicaid-only MCO	2,495
AZ	Pima Health System (PC)	Medicaid-only MCO	3,109
AZ	Pinal County Long Term Care (PC)	Medicaid-only MCO	1,023
AZ	University Family Care (HP)	Medicaid-only MCO	1,346
AZ	Yavapai County Long Term Care (PC)	Medicaid-only MCO	904
CA	Access Dental Plan-LA	Dental PAHP	515
CA	Access Dental Plan-Sacramento	Dental PAHP	1,631
CA	Alameda Alliance for Health	Commercial MCO	1,746
CA	AltaMed Senior BuenaCare-LA	PACE	249
CA	American Health Guard-Dental Plan-LA	Dental PAHP	162
CA	Blue Cross of California-Sacramento	Commercial MCO	
CA	I .	Commercial MCO	1,586 262
CA	Blue Cross of California-San Diego Blue Cross of California-TPMP		
CA		Commercial MCO HIO	5,014
CA	Caloptima-Orange Care 1st /Sacramento	Commercial MCO	58,795
CA			8
CA	Centers for Elders Independence-Alameda Central Coast Alliance For Health	PACE HIO	
CA	Community Dental Services/Sacramento		8,706
CA	·	Dental PAHP	
CA	Community Health Group-San Diego Contra Costa Health Plan	Commercial MCO	1,532
CA		Commercial MCO	1,433
CA	Health Net-Sacramento	Commercial MCO	379
CA	Health Net-San Diego Health Net-TPMP	Commercial MCO Commercial MCO	142
CA	Health Plan of San Joaquin	Commercial MCO	4,973 833
CA	Health Plan of San Mateo	HIO	13,867
CA		Commercial MCO	
CA	Inland Empire Health Plan	Commercial MCO	3,322
	Kaiser Foundation (North)	Commercial MCO	
CA	Kaiser Foundation-Sacramento	Commercial MCO	1,341
CA	Kaiser Foundation-San Diego		805
CA	Kern Family Health Care	Commercial MCO	1,209
CA	LA Care Health Plan	Commercial MCO	6,996
CA	Liberty Dental Plan of CA/Sacramento	Dental PAHP	335
CA	Molina Medical Centers-Sacramento	Commercial MCO	261
CA	Molina Medical Centers-TPMP	Commercial MCO	779
CA	On Lok Senior Health-San Francisco	PACE	880
CA	Partnership Health Plan	HIO	8,768
CA	Positive Healthcare/AIDS Health Care-LA	Medicaid-only MCO	401
CA	Safeguard Dental Inc.	Dental PAHP	1,760

CA	San Francisco Health Plan	Commercial MCO	833
CA	Santa Barbara Regional Health Authority	HIO	9,127
CA	Santa Clara Family Health Plan	Commercial MCO	1,571
CA	Senior Care Action Network (SCAN)	Social HMO	3,464
CA	Sutter Senior Care-Sacramento	PACE	190
CA	UHP Healthcare-Dental	Dental PAHP	621
CA	Universal Care-Dental-LA	Dental PAHP	704
CA	Western Dental Services-LA	Dental PAHP	1,355
CA	Western Dental Services-Sacramento	Dental PAHP	922
CA	Western Health Advantage-Sacramento	Commercial MCO	506
CO	Access Behavioral Care	Mental Health (MH) PIHP	7,536
CO	Behavioral Healthcare, Inc.	Mental Health (MH) PIHP	6,978
CO	Colorado Access	Medicaid-only MCO	2,780
CO	Colorado Health Partnerships	Mental Health (MH) PIHP	17,126
CO	Denver Health and Hospital Authority	Medicaid-only MCO	1,343
CO	Foothills Behavioral Health	Mental Health (MH) PIHP	5,474
CO	Northeast Behavioral Health	Mental Health (MH) PIHP	5,344
CO	Primary Care Physician Program	PCCM Provider	5,940
CO	Rocky Mountain HMO	Medical-only PIHP	1,942
CO	Total Long Term Care	PACE	716
_			
FL	Adult Day Health Care	Adult Day Health Care Facility	28
FL	Amerigroup Florida, Inc.	Commercial MCO	5,836
FL	Atlantic Dental, Inc.	Dental PAHP	22
FL	Buena Vista Medicaid	Commercial MCO	803
FL	Florida PACE Centers	PACE	86
FL	Health and Home Connection	Commercial MCO	51
FL	HealthEase	Medicaid-only MCO	6,303
FL	Healthy Palm Beaches	Commercial MCO	1
FL	Humana Family	Commercial MCO	2,254
FL	Preferred Medical Plan, Inc.	Commercial MCO	188
FL	Staywell Health Plan	Commercial MCO	5,841
FL	The Public Health Trust of Dade County / JMH	Commercial MCO	427
FL	United Healthcare Plans of Florida	Commercial MCO	4,815
GA	Georgia Better Health Care	PCCM Provider	971
GA	Non-Emergency Transportation	Transportation PAHP	129,743
l	Preadmission Screening and Annual Resident Review		
GA	(PASARR)	Mental Health (MH) PIHP	2,045
IA	Iowa Plan For Behavioral Health	MH/SUD PIHP	25,899
ID	Healthy Connections	PCCM Provider	9,077
IN	Indiana Chronic Disease Management Program PCCM	PCCM	27,818
IN	Medicaid Select	PCCM Provider	28,151
KS	Via Christi Healthcare Outreach Programs for Elders	PACE	150
KY	Passport Health Plan	Medicaid-only MCO	11,056
	Elder Service Plan at Fallon Community Health Plan -		
MA	PACE	PACE	183
MA	Elder Service Plan of Cambridge Health Alliance	PACE	106
	Elder Service Plan of East Boston Neighborhood Health		
MA	Center	PACE	290
MA	Elder Service Plan of Harbor Health Services Inc	PACE	192
MA	Elder Service Plan of the North Shore, Inc	PACE	308
MA	Uphams Elder Service Plan	PACE	113

MD	Hopkins Elder Plus	PACE	142
	Henry Ford Health System Center for Senior		
MI	Independence	PACE	184
MN	Blue Plus	Commercial MCO	9,174
MN	First Plan Blue	Commercial MCO	764
MN	Health Partners	Commercial MCO	3,605
MN	Itasca Medical Care	Medicaid-only MCO	492
MN	Medica	Commercial MCO	12,125
MN	Metropolitan Health Plan	Commercial MCO	1,288
MN	PrimeWest Health System	Medicaid-only MCO	1,977
MN	South Country Health Alliance	Medicaid-only MCO	2,105
MN	UCARE	Commercial MCO	8,108
МО	Alexian Brothers Community Services	PACE	147
NC	Carolina Access	PCCM Provider	48,540
NC	Community Care of North Carolina (Access II/III)	PCCM Provider	206,932
NC	Piedmont Cardinal Health Plan	MH/SUD PIHP	12,687
NC	Piedmont Cardinal Health Plan (Innovations)	MH/SUD PIHP	45
NJ	AmeriChoice of New Jersey, Inc.	Commercial MCO	2,348
NJ	AMERIGROUP New Jersey, Inc.	Medicaid-only MCO	1,272
NJ	Health Net	Medicaid-only MCO	907
NJ	Horizon NJ Health	Medicaid-only MCO	4,934
NJ	University Health Plans, Inc.	Commercial MCO	1,158
NM	Total Community Care (PACE)	PACE	227
NV	LogistiCare	Transportation PAHP	17,000
NY	Comprehensive Care Management (CCCM)	PACE	1,322
NY	Eddy Senior Care	PACE	71
NY	Elderplan	LTC PIHP	618
NY	Guildnet	LTC PIHP	2,560
NY	Health Advantage/Elant Choice	LTC PIHP	87
NY	Hebrew Hospital Home/CO-OP Care Plan	LTC PIHP	372
NY	HomeFirst	LTC PIHP	1,044
NY	Independent Care Systems	LTC PIHP	340
NY	Independent Living For Seniors	PACE	301
NY	Long Island Health Partners/Broadlawn Health Partners	LTC PIHP	441
NY	Mohawk Valley Network/Senior Network Health	LTC PIHP	358
NY	PACE CNY	PACE	250
NY		LTC PIHP	107
NY	Partners In Community Care Senior Health Partners		367
		LTC PIHP	
NY	Total Aging in Place	LTC PIHP	126
NY	VNS Choice	LTC PIHP	3,576
OH	Concordia Care	PACE	108
OH	TriHealth SeniorLink	PACE	160
OK	LogistiCare	Transportation PAHP	64,375
OR	Accountable Behavioral Health	Mental Health (MH) PIHP	2,955
OR	Capitol Dental Care Inc.	Dental PAHP	12,163
OR	Care Oregon	Medicaid-only MCO	8,897
OR	Cascade Comprehensive Care	Medicaid-only MCO	672
OR	Central Oregon Independent Health Solutions	Medicaid-only MCO	2,019
OR	Clackamas County Mental Health	Mental Health (MH) PIHP	3,357
OR	Deschutes County CDO	Substance Use Disorder PAHP	909
OR	Doctors of the Oregon Coast South	Medicaid-only MCO	1,152
OR	Douglas County IPA	Commercial MCO	1,316

OR	FamilyCare (Mental Health)	Mental Health (MH) PIHP	528
OR	FamilyCare Health Plans	Commercial MCO	1,122
OR	Greater Oregon Behavioral Health, Inc.	Mental Health (MH) PIHP	3,782
OR	Hayden Family Dentistry	Dental PAHP	1,812
OR	Inter-Community Health Network	Medicaid-only MCO	1,724
OR	Jefferson Behavioral Health	Mental Health (MH) PIHP	7,953
OR	Lane Care MHO	Mental Health (MH) PIHP	4,097
OR	Lane Individual Practice Association	Medicaid-only MCÓ	2,627
OR	Managed Dental Care of Oregon	Dental PAHP	1,013
OR	Marion Polk Community Health Plan	Medicaid-only MCO	3,635
OR	Mid Valley Behavioral Care Network	Mental Health (MH) PIHP	7,550
OR	Mid-Rogue Independent Practice Assoc.	Medicaid-only MCO	727
OR	Multicare Dental	Dental PAHP	2,513
OR	Multnomah County Verity	Mental Health (MH) PIHP	10,070
OR	Northwest Dental Services	Dental PAHP	8,819
OR	Oregon Dental Service	Dental PAHP	11,309
OR	Oregon Health Management Service	Medicaid-only MCO	424
OR	PCCM	PCCM Provider	2,668
OR	Providence Elder Place	PACE	593
OR	Providence Health Assurance	Medicaid-only MCO	1,177
OR	Tuality Health Care	Medicaid-only MCO	854
OR	Washington County Health (Mental Health)	Mental Health (MH) PIHP	3,624
OR	Willamette Dental	Dental PAHP	7,934
PA	Access Plus Program	PCCM Provider	743
PA	AmeriChoice of Pennsylvania	Medicaid-only MCO	11,912
PA	AmeriHealth HMO, Inc./AmeriHealth Mercy Health Plan AmeriHealth HMO, Inc./AmeriHealth Mercy Health Plan -	Medicaid-only MCO	8,603
PA	VOL	Medicaid-only MCO	132
PA	Community - LIFE	PACE	244
PA	County of Adams - Community Care Behavioral Health	MH/SUD PIHP	888
	County of Allegheny - Community Care Behavioral		
PA	Health	MH/SUD PIHP	19,580
PA	County of Armstrong - Value Behavioral Health of PA	MH/SUD PIHP	1,490
PA	County of Beaver - Value Behavioral Health of PA	MH/SUD PIHP	2,939
PA	County of Berks - Community Care Behavioral Health	MH/SUD PIHP	4,634
PA	County of Bucks - Magellan Behavioral Health	MH/SUD PIHP	5,215
PA	County of Butler - Value Behavioral Health of PA	MH/SUD PIHP	2,026
	County of County Coun		_,,,
PA	County of Chester - Community Care Behavioral Health	MH/SUD PIHP	2,941
	County of Cumberland - Community Behavioral		,-
PA	Healthcare Network of PA, Inc.	MH/SUD PIHP	1,645
	County of Dauphin - Community Behavioral Healthcare		,
PA	Network of PA, Inc.	MH/SUD PIHP	3,352
PA	County of Delaware - Magellan Behavioral Health	MH/SUD PIHP	6,763
PA	County of Fayette - Value Behavioral Health of PA	MH/SUD PIHP	4,203
PA	County of Indiana - Value Behavioral Health of PA	MH/SUD PIHP	1,535
	County of Lancaster - Community Behavioral Healthcare		,
PA	Network of PA, Inc.	MH/SUD PIHP	5,138
PA	County of Lawrence - Value Behavioral Health of PA	MH/SUD PIHP	1,847

	County of Lebanon - Community Behavioral Healthcare		
PA	Network of PA, Inc.	MH/SUD PIHP	1,494
PA	County of Lehigh - Magellan Behavioral Health	MH/SUD PIHP	4,694
PA	County of Montgomery - Magellan Behavioral Health	MH/SUD PIHP	5,534
PA	County of Northampton - Magellan Behavioral Health	MH/SUD PIHP	3,321
	County of Perry - Community Behavioral Healthcare		-,-
PA	Network of PA, Inc.	MH/SUD PIHP	482
	,		
PA	County of Philadelphia - Community Behavioral Health	MH/SUD PIHP	41,336
	, , ,		
PA	County of Washington - Value Behavioral Health of PA	MH/SUD PIHP	3,236
PA	County of Westmoreland - Value Behavioral Health of	MH/SUD PIHP	5,535
PA	County of York - Community Care Behavioral Health	MH/SUD PIHP	4,152
PA	Gateway Health Plan, Inc.	Medicaid-only MCO	29,953
PA	Gateway Health Plan, IncVOL	Medicaid-only MCO	1,735
PA	Health Partners of Philadelphia	Commercial MCO	15,005
PA	ION Health Plan, Inc VOL	Medicaid-only MCO	984
PA	Keystone Mercy Health Plan	Medicaid-only MCO	34,504
PA	LIFE - Beaver County	Medical-only PIHP	34
PA	LIFE - Pittsburgh	PACE	193
PA	LIFE - St. Agnes	Medical-only PIHP	121
PA	LIFE - University of Pennsylvania	PACE	203
PA	Three Rivers Health Plans, Inc. / MedPLUS	Commercial MCO	20,512
PA	Three Rivers Health Plans, Inc./MedPlus - VOL	Commercial MCO	3,828
PA	UPMC Health Plan, Inc./UPMC for You	Commercial MCO	13,453
PA	UPMC Health Plan, Inc./UPMC for You - VOL	Commercial MCO	772
PA	Value Behavioral Health of PA (Greene County)	MH/SUD PIHP	959
PR	Alianza de Medicos de Sur Este, Inc.	Commercial MCO	1,663
PR	APS Healthcare	MH/SUD PIHP	87,757
PR	FHC Healthcare	MH/SUD PIHP	52,966
PR	Humana Health Plans of Puerto Rico, Inc.	Commercial MCO	38,647
PR	MCS Health Management Options, Inc.	Commercial MCO	45,758
PR	San Judas Medical Services	Commercial MCO	879
PR	Triple-S, Inc.	Commercial MCO	53,776
SC	Palmetto SeniorCare (PACE)	PACE	374
SD	Delta Dental	Dental PAHP	11,685
TN	Alexian Brothers Community Service	PACE	261
TN	Better Health Plan	Commercial MCO	10,155
TN	John Deere/Heritage National Health Plan	Commercial MCO	18,115
TN	Memphis Managed Care Corp. (TLC)	Medicaid-only MCO	33,389
TN	Omnicare Health Plan	Medicaid-only MCO	19,479
TN	Preferred Health Partnership/PHP	Medicaid-only MCO	27,497
TN	Premier Behavioral Systems of TN	MH/SUD PIHP	128,308
TN	Tennessee Behavioral Health, Inc.	MH/SUD PIHP	119,087
TN	Volunteer State Health Plan (Bluecare)	Commercial MCO	134,834
TN	VUMC Care (VHP Community Care)	Commercial MCO	4,733
TX	Amerigroup- STAR+PLUS	Medicaid-only MCO	11,597
TX	Bienvivir Senior Health Services	PACE	759
TX	Evercare	Commercial MCO	15,854
TX	Evercare (Medicare)	Commercial MCO	2,326
TX	Jan Werner Adult Day Care Center	PACE	129
TX	ValueOptions	MH/SUD PIHP	39,939

UT	Bear River Mental Health	Mental Health (MH) PIHP	1,365
UT	Central Utah Mental	Mental Health (MH) PIHP	847
UT	Davis Mental Health	Mental Health (MH) PIHP	1,765
UT	Four Corners Mental Health	Mental Health (MH) PIHP	594
UT	Healthy U	Medical-only PIHP	3,195
UT	IHC Health Plans Inc.	PCCM Provider	5,786
UT	Molina Health Care of Utah (Molina)	Medical-only PIHP	4,754
UT	Molina Healthcare of Utah (Molina Plus)	Medical-only PIHP	573
UT	Non-Emergency Transportation	Transportation PAHP	19,354
UT	Northeastern Counseling Center	Mental Health (MH) PIHP	538
UT	Southwest Mental Health	Mental Health (MH) PIHP	1,918
UT	Valley Mental Health	Mental Health (MH) PIHP	8,992
UT	Wasatch Mental Health	Mental Health (MH) PIHP	3,434
UT	Weber Mental Health	Mental Health (MH) PIHP	2,280
WA	Molina	Commercial MCO	149
WA	Providence ElderPlace - Seattle	PACE	237
WA	Regional Support Networks	Mental Health (MH) PIHP	110,558
WI	Community Care Partnership	Commercial MCO	359
WI	Community Care Organization - PACE	PACE	848
WI	Community Health Partnership Partnership	Commercial MCO	569
WI	Community Living Alliance Partnership	Commercial MCO	180
WI	Elder Care Of Dane County - Partnership	Medicaid-only MCO	467
WI	Family Care	LTC PIHP	8,713
WI	Independent Care Health Plan SSI	Commercial MCO	2,515
Total			2,397,333

Medicaid Managed Care Program Summary June 30, 2005

		Managed	Reimbursement	Operating		Number of
State	Plan Name	Care Entity	Arrangement	Authority	Geoagraphic Area Served	Enrollees
AL	Maternity Care Program	Medical-only PIHP Medical-only	Other	1932(a) 1915(a) -	Statewide	19,207
AL	Partnership Hospital Program	PIHP	Capitation	1902(a)(4)	Statewide	477,450
AL	Patient 1st	PCCM	FFS	1915(b)	Statewide	409,234
AR	Connect Care	PCCM	FFS	1915(b)	Statewide	499,029
AR	Non-Emergency Transportation AZ Physicians IPA (Family	Transp PAHP	Capitation	1915(b)	Statewide Apache, Cochise, Coconino, Graham, Greenlee, La Paz, Maricopa, Mohave, Navajo, Pima,	422,127
	Planning Extension)	Medicaid MCO	Capitation	1115	Santa Cruz, Yavapai, Yuma Apache, Cochise, Coconino, Graham, Greenlee, La Paz, Maricopa, Mohave, Navajo, Pima, Apache, Cochise, Coconino, Graham, Greenlee, La Paz, Maricopa, Mohave, Navajo, Pima,	2,125
AZ	AZ Physicians IPA (HP)	Medicaid MCO	Capitation	1115	Santa Cruz, Yavapai, Yuma	281,502
· · · ·	Care 1st Health Plan Care 1st Health Plan (Family	Medicaid MCO	Capitation	1115	Maricopa	30,207
AZ	Planning Extension) Cochise Co. Dept. of Health	Medicaid MCO	Capitation	1115	Maricopa	292
	Services (PC) Department of Economic Security/Childrens Medical and Dental Program (Family	Medicaid MCO	Capitation	1115	Cochise, Graham, Greenlee	920
AZ	Planning Extension) Department of Economic	Medicaid MCO	Capitation	1115	Statewide	0
	Security/Childrens Medical and Dental Program (HP)	Medicaid MCO	Capitation	1115	Statewide	9,413
	Department of Economic Security/Division of Developmental Disabilities (PC)	Medicaid MCO	Capitation	1115	Statewide	16,838
	Department of Health Services (Behavioral Health)	MH/SUD PIHP	Capitation	1115	Apache, Cochise, Coconino, Gila, Graham, Greenlee, LaPaz, Maricopa, Mohave, Navajo, Pima, Pinal, Santa Cruz, Yavapai, Yuma	79,931
AZ	Evercare Select (PC)	Medicaid MCO	Capitation	1115	Apache, Coconino, La Paz, Maricopa, Mohave, Navajo, Yuma	4,085

AZ	Health Choice Arizona (Family Planning Extension)	Medicaid MCO	Capitation	1115	Apache, Coconino, Gila, Maricopa, Mohave, Navajo, Pima, Pinal	1,019
AZ	Health Choice Arizona (HP)	Medicaid MCO	Capitation	1115	Apache, Coconino, Gila, Maricopa, Mohave, Navajo, Pima, Pinal	111,240
ΑZ	Maricopa County Health Plan (Family Planning Extension)	Medicaid MCO	Capitation	1115	Maricopa	149
AZ	Maricopa County Health Plan (HP)	Medicaid MCO	Capitation	1115	Maricopa	35,925
ΑZ	Maricopa County Health Plan (PC)	Medicaid MCO	Capitation	1115	Maricopa	6,163
AZ	Mercy Care Plan (Family Planning Extension)	Medicaid MCO	Capitation	1115	Cochise, Graham, Greenlee, La Paz, Maricopa, Pima, Yavapai, Yuma	2,437
AZ	Mercy Care Plan (HP)	Medicaid MCO	Capitation	1115	Cochise, Graham, Greenlee, La Paz, Maricopa, Pima, Yavapai, Yuma	235,698
AZ	Mercy Care Plan (PC)	Medicaid MCO	Capitation	1115	Maricopa	5,165
AZ	Phoenix Health Plan/Community Connection (Family Planning Extension)	Medicaid MCO	Capitation	1115	Gila, Maricopa, Pinal	835
AZ	Phoenix Health Plan/Community Connection (HP)	Medicaid MCO	Capitation	1115	Gila, Maricopa, Pinal	95,543
ΑZ	Pima Health System (Family Planning Extension)	Medicaid MCO	Capitation	1115	Pima, Santa Cruz	217
AZ	Pima Health System (HP)	Medicaid MCO	Capitation	1115	Pima, Santa Cruz	27,159
AZ	Pima Health System (PC)	Medicaid MCO	Capitation	1115	Pima, Santa Cruz	3,934
ΑZ	Pinal County Long Term Care (PC)	Medicaid MCO	Capitation	1115	Gila, Pinal	1,194
AZ	University Family Care (Family Planning Extension)	Medicaid MCO	Capitation	1115	Pima	56
AZ	University Family Care (HP)	Medicaid MCO	Capitation	1115	Pima	12,087
AZ	Yavapai County Long Term Care (PC)	Medicaid MCO	Capitation	1115	Yavapai	1,001
CA	Access Dental Plan-LA	Dental PAHP	Capitation	1915(a)	Los Angeles	61,085
CA	Access Dental Plan- Sacramento	Dental PAHP	Capitation	1915(b)	Sacramento	59,495
CA	Alameda Alliance for Health	Commercial MCO	Capitation	1915(b)	Alameda	79,782
CA	AltaMed Senior BuenaCare- LA	PACE	Capitation	PACE	Los Angeles	297

	American Health Guard-					
CA	Dental Plan-LA	Dental PAHP	Capitation	1915(a)	Los Angeles	7,690
CA	Blue Cross of California- Sacramento	Commercial MCO	Capitation	1915(b)	Sacramento	85,536
CA	Blue Cross of California-San Diego	Commercial MCO	Capitation	1915(b)	San Diego	18,589
0.4	Divis Cross of Colifornia TDMD	Commercial MCO	O a mit a tila m	1015/h)	Alameda, Contra Costa, Fresno, Kern, San Francisco, San Joaquin, Santa Clara, Stanislaus,	054.400
CA	Blue Cross of California-TPMP		Capitation	1915(b)	Tulare	354,130
CA	Caloptima-Orange	HIO	Capitation	1915(b)	Orange	295,526
CA	Care 1st /Sacramento	MCO	Capitation	1915(b)	City	181
CA	Centers for Elders Independence-Alameda	PACE	Capitation	PACE	Alameda, Contra Costa	375
CA	Central Coast Alliance For Health	HIO	Capitation	1915(b)	Monterey, Santa Cruz	54,070
CA	Community Dental Services/Sacramento	Dental PAHP	Capitation	1915(b)	Sacramento	11,789
	Community Health Group-San	Commercial	•			,
CA	Diego	MCO	Capitation	1915(b)	San Diego	70,310
CA	Contra Costa Health Plan	Commercial MCO	Capitation	1915(b)	Contra Costa	44,004
		Commercial				
CA	Health Net-Sacramento	MCO Commercial	Capitation	1915(b)	Sacramento	33,076
CA	Health Net-San Diego	MCO Commercial	Capitation	1915(b)	San Diego	11,326
CA	Health Net-TPMP	MCO Commercial	Capitation	1915(b)	Fresno, Los Angeles, Tulare	546,696
CA	Health Plan of San Joaquin	MCO	Capitation	1915(b)	San Joaquin	55,512
CA	Health Plan of San Mateo	HIO Commercial	Capitation	1915(b)	San Mateo	47,706
CA	Inland Empire Health Plan	MCO Commercial	Capitation	1915(b)	Riverside, San Bernardino	253,618
CA	Kaiser Foundation (North) Kaiser Foundation-	MCO Commercial	Capitation	1915(a)	Marin, Sonoma	1,738
CA	Sacramento	MCO	Capitation	1915(b)	Sacramento	20,323
CA	Kaiser Foundation-San Diego	Commercial MCO	Capitation	1915(b)	San Diego	8,870
CA	Kern Family Health Care	Commercial MCO	Capitation	1915(b)	Kern	88,842

CA	I A Cara Haalth Blan	Commercial MCO	Comitation	1915(b)	Los Appelos	740,000
CA	LA Care Health Plan Liberty Dental Plan of	MCO	Capitation	1915(0)	Los Angeles	742,233
CA	CA/Sacramento Molina Medical Centers-	Dental PAHP Commercial	Capitation	1915(b)	Sacramento	19,972
CA	Sacramento	MCO Commercial	Capitation	1915(b)	Sacramento	20,436
CA	Molina Medical Centers-TPMP On Lok Senior Health-San	MCO	Capitation	1915(b)	Riverside, San Bernardino	96,389
CA	Francisco	PACE	Capitation	PACE	Alameda, San Francisco	912
CA	Partnership Health Plan Positive Healthcare/AIDS	HIO	Capitation	1915(b)	Napa, Solano, Yolo	49,202
CA	Health Care-LA	Medicaid MCO	Capitation	1915(a)	Los Angeles	835
CA	Safeguard Dental Inc.	Dental PAHP	Capitation	1915(a)	Los Angeles, Riverside, San Bernardino	36,101
CA	San Francisco City & CO/Family Mosiac	Medical-only PAHP Commercial	Capitation	1915(a)	San Francisco	146
CA	San Francisco Health Plan Santa Barbara Regional	MCO	Capitation	1915(b)	San Francisco	32,002
CA	Health Authority	HIO	Capitation	1915(b)	Santa Barbara	54,276
CA	Santa Clara Family Health Plan	Commercial MCO	Capitation	1915(b)	Santa Clara	69,948
CA	Senior Care Action Network (SCAN)	*Social HMO	Capitation	1115	Los Angeles, Riverside, and San Bernardino	3,465
CA	Sutter Senior Care- Sacramento	PACE	Capitation	PACE	Sacramento, Yolo	194
CA	UHP Healthcare-Dental	Dental PAHP	Capitation	1915(a)	Los Angeles, San Bernardino	17,029
CA	Universal Care-Dental-LA	Dental PAHP	Capitation	1915(a)	LA	28,975
CA	Western Dental Services-LA	Dental PAHP	Capitation	1915(a)	Los Angeles, Riverside, Sacramento, San Bernardino	47,950
CA	Western Dental Services- Sacramento	Dental PAHP	Capitation	1915(b)	Sacramento	74,973
CA	Western Health Advantage- Sacramento	Commercial MCO Mental Health	Capitation	1915(b)	Sacramento	14,293
СО	Access Behavioral Care	PIHP Mental Health	Capitation	1915(b)	Denver	66,941
со	Behavioral Healthcare, Inc.	PIHP	Capitation	1915(b)	East Metro Denver	86,033

СО	Colorado Access	Medicaid MCO	Capitation	1915(a)	Crowley, Custer, Denver, Douglas, El Paso, Elbert, Fremont, Gilpin, Huerfano, Jefferson, Kiowa, Larimer, Lincoln, Logan, Mineral, Morgan, Otero, Park, Phillips, Prowers, Pueblo, Rio Grande, Saguache, Sedgewick, Teller, Washington, Weld, Yuma	49,965
		Mental Health			Alamosa, Archuleta, Baca, Bent, Chaffee, Conejos, Costilla, Crowley, Custer, Delta, Dolores, Eagle, El Paso, Fremont, Garfield, Grand, Gunnison, Hinsdale, Huerfano, Jackson, Kiowa, La Plata, Lake, Las Animas, Mesa, Mineral, Moffat, Montezuma, Montrose, Otero, Ouray, Park, Pitkin, Prowers, Pueblo, Rio Blanco, Rio Grande, Routt, Saguache, San Juan, San	
СО	Colorado Health Partnerships	PIHP	Capitation	1915(b)	Miguel, Summit, Teller	144,321
00	Denver Health and Hospital	Madiaaid MCO	0!(!'	4045(-)	Adama Aranahaa Danium Inffaran	44.000
СО	Authority	Medicaid MCO Mental Health	Capitation	1915(a)	Adams, Arapahoe, Denver, Jefferson	11,290
СО	Foothills Behavioral Health	PIHP	Capitation	1915(b)	Boulder, Broomfield, Clear Creek, Gilpin, Jefferson	47,002
	N 4	Mental Health		4045(1)		
СО	Northeast Behavioral Health	PIHP	Capitation	1915(b)	Northern Colorado	45,472
СО	Primary Care Physician Program	PCCM	FFS	1905(t)	Statewide	44,570
00	riogram	Medical-only	110	1000(1)	Sidonido	44,070
CO	Rocky Mountain HMO	PIHP	Capitation	1915(a)	Delta, Mesa, Montrose, Ouray, Rio Blanco, San Miguel	13,039
СО	Total Long Term Care	PACE	Capitation	PACE	Adams, Arapahoe, Denver, Jefferson	897
	Anthem Blue Care Family	Commercial				
СТ	Plan	MCO	Capitation	1915(b)	Statewide	125,483
СТ	Community Health Network of Connecticut	Medicaid MCO	Capitation	1915(b)	Statewide	55,822
O1	Connecticut	Commercial	Capitation	1313(b)	Gialewide	33,022
CT	HealthNet - Healthy Options	MCO	Capitation	1915(b)	Statewide	89,107
	WellCare Health Plan -					
CT	Preferred One	Medicaid MCO	Capitation	1915(b)	Statewide	32,015
DC	AMERIGROUP	Medicaid MCO	Capitation	1932(a)	Statewide	40,247
	DC Chartered Health Plan,					
DC	Incorporated	Medicaid MCO	Capitation	1932(a)	Statewide	38,002
DC	Health Right Incorporated	Medicaid MCO	Capitation	1932(a)	Statewide	12,968
DC	Health Services For Children with Special Needs	Medical-only PIHP	Capitation	1915(a)	Statewide	3,385
DE	Delaware Physicians Care, Inc	Medicaid MCO	Capitation	1115	Statewide	94,099

Adams, Alamosa, Arapahoe, Bent, Boulder, Broomfield, Clear Creek, Conejos, Costilla,

		*Enhanced Fee for Service				
DE	Diamond State Partners	Model Mental Health	FFS	1115	Statewide	12,684
FL	Access Behavioral Health, Inc.	PIHP	Capitation	1915(b)	Escambia, Okaloosa, Santa Rosa, Walton	32,221
FL	Adult Day Health Care	*Adult Day Health Care Facility Disease	Other	1915(b)	Lee, Palm Beach	31
FL	AIDS Healthcare Foundation	Management PAHP	Other	1915(b)	Statewide	5,920
-	Alzheimer's Waiver Service Provider	*Community Care for the	Other	1015(b)/(c)	Droward Dada Dalm Dagah Dipallas	•
FL	Provider	Elderly Agencies Commercial	Other	1915(b)/(c)	Broward, Dade, Palm Beach, Pinellas Broward, Dade, Hillsborough, Lee, Orange, Osceola, Palm Beach, Pasco, Pinellas, Polk,	2
FL	Amerigroup Florida, Inc.	MCO	Capitation	1915(b)	Sarasota, Seminole	159,008
FL	Atlantic Dental, Inc.	Dental PAHP	Capitation	1915(b)	Miami-Dade	209,806
FL	Buena Vista Medicaid	Commercial MCO Commercial	Capitation	1915(b)	Alachua, Bradford, Broward, Calhoun, Columbia, Dade, Dixie, Escambia, Franklin, Gadsden, Gilchrist, Hamilton, Hillsborough, Jefferson, Lafayette, Leon, Levy, Liberty, Madison, Marion, Martin, Palm Beach, Pasco, Pinellas, Santa Rosa, St. Lucie, Suwannee, Union, Wakulla	41,841
FL	Citrus Healthcare, Inc.	MCO	Capitation	1915(b)	Statewide	9,171
FL	Commission for the Transportation of the Disadvantaged	Transp PAHP	Other	1915(b)	Statewide	61,787
		Disease Management				
FL	DiabetikSmart	PAHP Mental Health	Other	1915(b)	Broward, Miami-Dade	0
FL	Florida Health Partners, Inc.	PIHP	Capitation	1915(b)	Hardee, Highlands, Hillsborough, Manatee, Polk	66,783
FL	Florida PACE Centers	PACE	Capitation	PACE	33125, 33127, 33128, 33129, 33130, 33131, 33132, 33135, 33136, 33137, 33138, 33139, 33140, 33141, 33142, 33147, 33150, 33154, 33161, 33167, 33168, 33181	103
FL	Florida: A Healthy State	Disease Management PAHP	Other	1915(b)	Statewide	88,889
FL	Health and Home Connection	Commercial MCO	Capitation	1915(b)	Brevard, Orange, Osceola, Seminole	53

					Alachua, Baker, Brevard, Broward, Citrus, Clay, Dade, Dixie, Duval, Escambia, Gadsden, Gilchrist, Highlands, Hillsborough, Jefferson, Lake, Leon, Levy, Madison, Manatee, Marion,	
	LlooithΓood	Madiacid MCO	One italian	101E/b)	Martin, Nassau, Orange, Osceola, Palm Beach, Pasco, Pinellas, Polk, Putnam, Santa Rosa,	045.450
FL	HealthEase	Medicaid MCO	Capitation	1915(b)	Sarasota, Seminole, Union, Volusia, Wakulla	215,156
FL	Healthy Palm Beaches	Commercial MCO	Capitation	1915(b)	Palm Beach	5,233
. –	,	Commercial	Capitation.	(- /	Alachua, Baker, Bradford, Broward, Citrus, Clay, Columbia, Dade, Dixie, Duval, Flagler, Gilchrist, Glades, Hardee, Hendry, Hernando, Highlands, Hillsborough, Indian River, Lake, Levy, Marion, Martin, Nassau, Orange, Osceola, Palm Beach, Pasco, Pinellas, Polk,	5,255
FL	Humana Family	MCO	Capitation	1915(b)	Putnam, Seminole, St. Johns, Union, Wakulla	53,808
<u></u>	LifeMasters	Disease Management PAHP	Other	1015/b)	Aron 1 Aron 2 Aron 2 Aron 4 Aron 5 Aron 6 Aron 7	0.240
FL			Other	1915(b)	Area 1, Area 2, Area 3, Area 4, Area 5, Area 6, Area 7	8,310
FL	MediPass	PCCM	FFS	1915(b)	Statewide	705,665
	Duefermed Medical Dlaw Inc	Commercial	0 '' ''	4045(h)	Decured Dade	40.074
FL	Preferred Medical Plan, Inc.	MCO	Capitation	1915(b)	Broward, Dade	16,074
		Hospital Based				
FL	Provider Service Network	Network PIHP	FFS	1915(b)	Broward, Dade	18,087
				()	Brevard, Broward, Citrus, Dade, Escambia, Hernando, Hillsborough, Lee, Manatee, Marion,	-,
		Commercial			Okeechobee, Orange, Osceola, Palm Beach, Pasco, Pinellas, Polk, Santa Rosa, Sarasota,	
FL	Staywell Health Plan	MCO	Capitation	1915(b)	Seminole, St. Lucie, Volusia	187,737
	The Public Health Trust of	Commercial				
FL	Dade County / JMH	MCO	Capitation	1915(b)	Broward, Dade	14,147
	United Healthcare Plans of	Commercial		4045(h)	Alachua, Bradford, Brevard, Broward, Charlotte, Clay, Collier, Columbia, Dade, DeSoto, Duval, Escambia, Flagler, Hernando, Highlands, Hillsborough, Lake, Lee, Manatee, Marion, Nassau, Okaloosa, Okeechobee, Orange, Osceola, Palm Beach, Pasco, Pinellas, Polk,	00.000
FL	Florida	MCO	Capitation	1915(b)	Putnam, Santa Rosa, Seminole, St. Johns, Suwannee, Union, Volusia	63,230
GA	Georgia Better Health Care	PCCM	FFS	1932(a)	Statewide	872,146
GA	Non-Emergency Transportation	Transp PAHP	Capitation	1915(b)	Statewide	1,319,554
	Preadmission Screening and Annual Resident Review	Mental Health				
GA	(PASARR)	PIHP	Capitation	1915(b)	Statewide	2,519
HI	Aloha Care	Medicaid MCO	Capitation	1115	Hawaii, Kauai, Maui, Oahu	50,468
ні	Child & Adolescent Mental Health Division, Department of Health	Mental Health PIHP	Capitation	1115	Statewide	702

	Early Intervention Programs,	*Target Case Management for Mental Health				
ні	Department of Health HMSA-Behavior Health for	Services Mental Health	Capitation	1115	Statewide	2,135
ні	SMI	PIHP Commercial	Capitation	1115	Statewide	824
НІ	HMSA-Medical	MCO Commercial	Capitation	1115	Hawaii, Kauai, Lanai, Maui, Molokai, Oahu	87,405
ні	Kaiser Permanente	MCO Commercial	Capitation	1115	Maui, Oahu	20,278
IA	Coventry Health Care	MCO	Capitation	1932(a)	Black Hawk, Butler	5,291
IA	Iowa Plan For Behavioral Health	MH/SUD PIHP	Capitation	1915(b)	Statewide	274,094
IA	Medipass	PCCM	FFS	1932(a)	Adair, Adams, Allamakee, Appanoose, Audubon, Benton, Black Hawk, Boone, Bremer, Buchanan, Buena Vista, Butler, Calhoun, Carroll, Cass, Cedar, Cerro Gordo, Cherokee, Chickasaw, Clarke, Clay, Clayton, Clinton, Crawford, Dallas, Davis, Decatur, Delaware, Dickinson, Dubuque, Emmet, Fayette, Floyd, Franklin, Fremont, Greene, Grundy, Guthrie, Hamilton, Hancock, Hardin, Harrison, Henry, Howard, Humboldt, Ida, Jackson, Jasper, Jefferson, Johnson, Jones, Keokuk, Kossuth, Lee, Linn, Lucas, Lyon, Madison, Mahaska, Marion, Marshall, Mills, Mitchell, Monona, Monroe, Montgomery, Muscatine, O'Brien, Osceola, Page, Palo Alto, Plymouth, Pocahontas, Polk, Pottawattamie, Sac, Scott, Shelby, Sioux, Story, Tama, Taylor, Union, Van Buren, Warren, Wayne, Webster, Winnebago, Winneshiek, Woodbury, Woth, Wright	134,953
ID	Healthy Connections	PCCM	FFS	1915(b)	Statewide	142,512
IL	Amerigroup Illinois Inc.	Commercial MCO	Capitation	1915(a)	Cook	40,100
IL	Family Health Network	Medicaid MCO	Capitation	1915(a)	Cook	21,200
IL	Harmony Health Plan	Medicaid MCO	Capitation	1915(a)	Cook, Franklin, Madison, Perry, Randolph, St. Clair, Washington, Williamson	69,300
IL	Humana Health Plan	Commercial MCO	Capitation	1915(a)	Cook	18,500
IL	United HealthCare of Illinois	Commercial MCO	Capitation	1915(a)	Cook	25,900
IN	Caresource Indiana	Medicaid MCO	Capitation	1915(b)	Statewide	47,435
IN	Harmony Health Plans of Indiana	Medicaid MCO	Capitation	1915(b)	Northern	84,103

IN	Indiana Chronic Disease Management Program PCCM	Disease Management Program PCCM	FFS	1915(b)	Statewide	38,604
IN	Managed Health Services (MHS)	Medicaid MCO	Capitation	1915(b)	Statewide	155,743
IN	MDwise	Medicaid MCO	Capitation	1915(b)	North & South Regions	120,071
IN	Medicaid Select	PCCM	FFS	1915(b)	Central	65,209
IN	Molina Health Care	Medicaid MCO	Capitation	1915(b)	Statewide	7,963
IN	PCCM (PrimeStep)	PCCM	FFS	1915(b)	All Counties Except Marion and Allen	113,722
KS	FirstGuard Health Plan Kansas, Inc.	Medicaid MCO	Capitation	1932(a)	Allen, Anderson, Atchison, Barber, Brown, Butler, Chautauqua, Cloud, Coffey, Cowley, Crawford, Dickinson, Doniphan, Douglas, Elk, Ellis, Ellsworth, Ford, Franklin, Geary, Greenwood, Harper, Jefferson, Jewell, Johnson, Kingman, Labette, Leavenworth, Lincoln, Logan, Lyon, Marshall, McPherson, Miami, Mitchell, Morris, Morton, Nemaha, Neosho, Osage, Ottawa, Phillips, Pottawatomie, Pratt, Rawlins, Riley, Rooks, Rush, Russell, Saline, Sedgwick, Seard, Shawnee, Sheridan, Smith, Sumner, Thomas, Wabaunsee, Washington, Wilson, Woodson, Wyandotte	67,819
KS	HealthConnect Kansas	PCCM	FFS	1932(a)	Statewide	86,203
KS	Via Christi Healthcare Outreach Programs for Elders	PACE	Capitation	PACE	Sedgwick	162
KY	Human Service Transportation	Transp PAHP	Capitation	1915(b)	Statewide	636,465
KY	Kentucky Patient Access and Care (KenPAC)	PCCM	FFS	1932(a)	Statewide	331,528
KY	Passport Health Plan	Medicaid MCO	Capitation	1115	Jefferson County (Louisville) Kentucky and 15 surrounding counties	135,642
LA	Community Care Program Boston Medical Center	PCCM	FFS	1915(b)	Statewide	761,468
MA	HealthNet Plan	Medicaid MCO	Capitation	1115	Boston/Greater Boston Region, Southern Region, Western Region	154,270
MA MA	Elder Service Plan at Fallon Community Health Plan - PACE Elder Service Plan of Cambridge Health Alliance	PACE PACE	Capitation Capitation	PACE PACE	Worcester county Allston, Cambridge, Somerville	192 128
MA	Elder Service Plan of East Boston Neighborhood Health Center	PACE	Capitation	PACE	East Boston	305

MA	Elder Service Plan of Harbor Health Services Inc	PACE	Capitation	PACE	Greater Boston	204
	Elder Service Plan of the					
MA	North Shore, Inc	PACE Commercial	Capitation	PACE	Northeastern MA	385
MA	Fallon Community Health Plan - MCO	MCO	Capitation	1115	Central Region	9,430
	MA Behavioral Health					
MA	Partnership	MH/SUD PIHP Commercial	Capitation	1115	Statewide	297,614
MA	Neighborhood Health Plan	MCO	Capitation	1115	Boston/Greater Boston Region, Central/Western Region, Northeast/Southeast Region	98,712
MA	Network Health	Medicaid MCO	Capitation	1115	Boston/Greater Boston Region, Central Region, Nothern Region, Western Region	71,730
MA	Primary Care Clinician Plan	PCCM	FFS	1115	Statewide	276,295
MA	Uphams Elder Service Plan	PACE	Capitation	PACE	Boston	134
					Anne Arundel, Baltimore City, Baltimore County, Calvert, Caroline, Carroll, Cecil, Charles, Dorchester, Frederick, Harford, Howard, Kent, Montgomery, Prince George's, Queen Anne's,	
MD	AMERIGROUP Maryland Inc.	Medicaid MCO	Capitation	1115	Somerset, St. Mary's, Talbot, Wicomico	135,692
MD	Coventry Diamond Plan	Medicaid MCO	Capitation	1115	Baltimore City, Baltimore County, Cecil, Harford	3,709
MD	Helix Family Choice	Medicaid MCO	Capitation	1115	Anne Arundel North, Baltimore City, Baltimore County, Harford	21,897
MD	Hopkins Elder Plus	PACE	Capitation	PACE	21052, 21202, 21205, 21206, 21213, 21214, 21218, 21219, 21220, 21221, 21222, 21224, 21227, 21231, 21237	148
MD	JAI Medical System	Medicaid MCO	Capitation	1115	Baltimore City, Baltimore County	7,383
MD	Maryland Physicians Care	Medicaid MCO	Capitation	1115	Statewide except for Prince George"s county	87,473
MD	Priority Partners MCO	Medicaid MCO	Capitation	1115	Statewide	117,627
MD	United Health Care	Medicaid MCO	Capitation	1115	Statewide	108,820
	MaineCare Primary Care					
ME	Case Management	PCCM Mental Health	FFS	1932(a)	Statewide	164,774
MI	Bay Arenac CMH	PIHP	Capitation	1915(b)	Arenac, Bay, Huron, Montcalm, Shiawassee, Tuscola	48,358
MI	Cape Health Plan	Medicaid MCO	Capitation	1915(b)	Macomb, Monroe, Oakland, St.Clair, Wayne	84,767
l	CELCMII	Mental Health	0 " "	4045/1-1	Partie Clinton Faton Cretist Japhan Jania Marietan Naviona	70.404
MI	CEI CMH	PIHP Mental Health	Capitation	1915(b)	Benzie, Clinton, Eaton, Gratiot, Ingham, Ionia, Manistee, Newago	76,104
МІ	Central Michigan CMH	PIHP	Capitation	1915(b)	Clare, Gladwin, Isabella, Mecosta, Midland, Osceola	35,910
a a						

					Alcona, Allegan, Alpena, Antrim, Arenac, Benzie, Berrien, Calhoun, Cass, Charleviox, Genesee, Gladwin, Grand Traverse, Iosco, Kalamazoo, Kalkaska, Kent, lake, Leelanau, Manistee, Mason, Mecosta, Missaukee, Montmorency, Newaygo, Oceana, Ogemaw, Osceola, Oscoda, Ottawa, Presque Isle, Roscommon, Saginaw, St. Joseph, Van Buren,	
MI	Community Choice Michigan	Medicaid MCO Mental Health	Capitation	1915(b)	Wexford	47,775
MI	Detroit-Wayne CMH	PIHP Mental Health	Capitation	1915(b)	Wayne	387,109
MI	Genesee County CMH	PIHP	Capitation	1915(b)	Genesee	77,151
MI	Great Lakes Health Plan	Commercial MCO	Capitation	1915(b)	Berrien, Calhoun, Cass, Hillsdale, Huron, Jackson, Lenawee, Livingston, Macomb, Oakland, Saginaw, Saint Clair, Sanilac, Tuscola, Van Buren, Wayne	107,547
					Allegan, Barry, Berrien, Branch, Calhoun, Cass, Eaton, Genesee, Hillsdale, Huron, Jackson, Kalamazoo, Kent, Lenawee, Livingston, Macomb, Manistee, Monroe, Montcalm, Muskegon, Newago, Oakland, Oceana, Ogemaw, Oscoda, Ottawa, Roscommon, Sanilac, St. Clair, St.	
MI	Health Plan of Michigan	Medicaid MCO Commercial	Capitation	1915(b)	Joseph, Tuscola, Van Buren	96,045
MI	HealthPlus Partners, Inc.	MCO	Capitation	1915(b)	Bay, Genesee, Lapeer, Saginaw, Shiawassee, Tuscola	61,060
	Henry Ford Health System Center for Senior					
MI	Independence	PACE Mental Health	Capitation	PACE	Wayne	187
MI	Kalamazoo County CMH	PIHP Mental Health	Capitation	1915(b)	Allegan, Cass, Kalamazoo, St. Joseph	56,480
MI	Kent County CMH	PIHP Mental Health	Capitation	1915(b)	Kent	74,009
MI	Lifeways CMH	PIHP	Capitation	1915(b)	Hillsdale, Jackson	28,191
MI	Macomb County CMH	Mental Health PIHP	Capitation	1915(b)	Macomb	65,875
MI	M-Caid HMO	Commercial MCO	Capitation	1915(b)	Livingston, Washtenaw, Wayne	17,336
MI	McLaren Health Plan	Medicaid MCO	Capitation	1915(b)	Arenac, Bay, Clinton, Crawford, Eaton, Genesee, Gratiot, Ingham, Isabella, Lapeer, Ogemaw, Oscoda, Roscommon, Saginaw, Shiawassee, Tuscola	51,415
MI	Midwest Health Plan	Medicaid MCO	Capitation	1915(b)	Livingston, Macomb, Washtenaw, Wayne	55,974
			·	, ,	Alcona, Allegan, Alpena, Arenac, Bay, Benzie, Crawford, Genesee, Gladwin, Gratiot, Huron, Ionia, Iosco, Kent, Lake, Macomb, Manistee, Mason, Mecosta, Midland, Missaukee, Montcalm, Montmorency, Muskegon, Newaygo, Oakland, Oceana, Ogemaw, Osceola, Oscoda, Otsego, Ottawa, Presque Isle, Roscommon, Saginaw, Sanilac, Tuscola, Wayne,	ŕ
MI	Molina Healthcare of Michigan	Medicaid MCO Mental Health	Capitation	1915(b)	Wexford	146,896
МІ	Muskegon County CMH	PIHP	Capitation	1915(b)	Muskegon, Ottawa	49,138

Northern Lakes CMH	MH/SUD PIHP	Capitation	1915(b)	Crawford, Grand Traverse, Lake, Leelanau, Mason, Missaukee, Oceana, Roscommon, Wexford	36,031
		Capitation	()		30,001
Northern Michigan CMH	Mental Health PIHP Mental Health	Capitation	1915(b)	Alcona, Alpena, Antrim, Charlevoix, Cheboygan, Emmet, Iosco, Kalkaska, Montmorency, Ogemaw, Oscoda, Otsego, Presque Isle	40,062
Oakland County CMH	PIHP	Capitation	1915(b)	Oakland	77,355
Omnicare Health Plan	MCO	Capitation	1915(b)	Wayne	61,496
Pathways CMH	Mental Health PIHP	Capitation	1915(b)	Alger, Baraga, Chippewa, Delta, Dickinson, Gogebic, Houghton, Iron, Keeweenau, Luce, Mackinac, Marquette, Menominee, Ontonagan, Schoolcraft	40,846
Physicians Health Plan of Mid- Michigan - Family Care	Medicaid MCO	Capitation	1915(b)	Clinton, Eaton, Ingham	19,713
Physicians Health Plan of Southwest Michigan	Commercial MCO	Capitation	1915(b)	Berrien, Branch, Calhoun, Cass, Kalamazoo, St. Joseph, Van Buren	33,512
Priority Health	Medicaid MCO Mental Health	Capitation	1915(b)	Allegan, Kent, Lake, Manistee, Mecosta, Montcalm, Muskegon, Oceana, Osceola, Ottawa	42,627
Saginaw County CMH	PIHP	Capitation	1915(b)	Saginaw	37,161
St. Clair County CMH	PIHP	Capitation	1915(b)	Lapeer, Sanilac, St. Clair	34,172
Summit Pointe	PIHP	Capitation	1915(b)	Barry, Berrien, Branch, Calhoun, VanBuren	72,388
Total Health Care	Commercial MCO	Capitation	1915(b)	Genesee, Macomb, Wayne	52,536
Upper Penninsula Health Plan	Medicaid MCO	Capitation	1915(b)	Alger, Baraga, Chippewa, Delta, Dickinson, Gogebic, Houghton, Iron, Keewenaw, Luce, Mackinac, Marquette, Menominee, Ontonagon, Schoolcraft	25,540
Washtenaw County CMH	Mental Health PIHP	Capitation	1915(b)	Lenawee, Livingston, Monroe, Washtenaw	53,713
Blue Plus	Commercial MCO	Capitation	1115	Aitkin, Anoka, Becker, Beltrami, Benton, Big Stone, Blue Earth, Brown, Carver, Cass, Chippewa, Chisago, Clay, Clearwater, Cottonwood, Crow Wing, Dakota, Dodge, Douglas, Faribault, Fillmore, Freeborn, Goodhue, Grant, Houston, Hubbard, Isanti, Itasca, Jackson, Kanabec, Kandiyohi, Kittson, Lac Qui Parle, Lake of the Woods, LeSueur, Lincoln, Lyon, Mahnomen, Marshall, Martin, McLeod, Meeker, Milli Lacs, Morrison, Mower, Murray, Nicollet, Nobles, Norman, Olmsted, Otter Tail, Pennington, Pine, Pipestone, Polk, Pope, Ramsey, Red Lake, Redwood, Renville, Rice, Rock, Rouseau, Scott, Sherburne, Sibley, Stearns, Steele, Swift, Todd, Traverse, Wabasha, Wadena, Waseca, Washington, Watonwan, Wilkin, Winona, Wrigth, Yellow Medicine	95,702
	Oakland County CMH Omnicare Health Plan Pathways CMH Physicians Health Plan of Mid- Michigan - Family Care Physicians Health Plan of Southwest Michigan Priority Health Saginaw County CMH St. Clair County CMH Summit Pointe Total Health Care Upper Penninsula Health Plan Washtenaw County CMH	Northern Michigan CMH Northern Michigan CMH Oakland County CMH Omnicare Health Plan Omnicare Health Plan Pathways CMH Physicians Health Plan of Mid-Michigan - Family Care Physicians Health Plan of Southwest Michigan Priority Health Saginaw County CMH St. Clair County CMH Summit Pointe Upper Penninsula Health Plan Washtenaw County CMH Washtenaw County CMH Washtenaw County CMH Commercial MCO Mental Health PIHP Mental Health PIHP Commercial MCO Medicaid MCO Mental Health PIHP Commercial MCO Mental Health PIHP Commercial	Northern Michigan CMH Northern Michigan CMH Capitation Mental Health PIHP Capitation Commercial MCO Capitation Mental Health PIHP Capitation Commercial MCO Capitation Mental Health PihP Capitation Mental Health PihP Capitation Mental Health PihP Capitation Medicaid MCO Capitation Priority Health Medicaid MCO Mental Health PihP Capitation Commercial MCO Capitation Mental Health PihP Capitation Commercial Medicaid MCO Capitation Mental Health PihP Capitation Commercial MCO Capitation Capitation Mental Health PihP Capitation	Northern Michigan CMH Northern Michigan CMH PIHP Capitation PIHP Pathways CMH PIHP Pathways CMH PIHP Pathways CMH PIHP Capitation Physicians Health Plan of Mid-Michigan - Family Care Physicians Health Plan of Southwest Michigan MCO Priority Health Medicaid MCO Mental Health PIHP Capitation PIHP Saginaw County CMH PIHP Capitation PIHS(b) Mental Health PIHP Capitation PIHS(b) Commercial MCO Capitation PIHS(b) Mental Health PIHP Capitation PIHS(b) Commercial MCO Capitation PIHS(b) Commercial MCO Capitation PIHS(b) Commercial MCO Capitation PIHS(b) Commercial MCO Capitation PIHS(b) Commercial Commercial Commercial Commercial Commercial Commercial	Northerm Lakes CMH Mental Health PIHP Capitation 1915(b) Wexford Mental Health PIHP Capitation 1915(b) Ogenaw, Oscoda, Otsego, Presque Isle Algena, Antrim, Charlevoix, Cheboygan, Emmet, Iosco, Kalkaska, Montmorency, Ogenaw, Oscoda, Otsego, Presque Isle Oakland County CMH PIHP Capitation PIHP Capitation 1915(b) Oakland Commercial MCO Capitation 1915(b) Mackinac, Marquette, Menominee, Ontonagan, Schoolcraft Mackinagan, Family Care Physicians Health Plan of McC Mental Health Commercial MCO Capitation 1915(b) Definion, Eaton, Ingham Priority Health Medicaid MCO Capitation 1915(b) Definion, Eaton, Ingham Priority Health PiHP Capitation 1915(b) Definion, Eaton, Ingham Priority Health Priority Health PiHP Capitation 1915(b) Definion, Eaton, Ingham Priority Health Priority Hea

MN	First Plan Blue	Commercial MCO	Capitation	1115	Carlton, Cook, Koochiching, Lake, St. Louis	6,500
MN	Health Partners	Commercial MCO	Capitation	1115	Anoka, Benton, Carver, Chisago, Dakota, Hennepin, McLeod, Meeker, Mille Lacs, Morrison, Ramsey, Scott, Sherburne, Stearns, Washington, Wright	42,552
MN	Itasca Medical Care	Medicaid MCO	Capitation	1115	Aitkin, Cass, Itasca, Koochiching	4,417
MN	Medica	Commercial MCO	Capitation	1115,1915(a)	Aitkin, Anoka, Becker, Benton, Carlton, Carver, Cass, Chisago, Clay, Crow Wing, Dakota, Hennepin, Isanti, Koochiching, Lake, Mahnomen, Mille Lacs, Morrison, Norman, Otter Tail, Pine, polk, Ramsey, rice, Scott, Sherburne, St. Louis, Stearns, Todd, Wadena, Washington, Wilkin, Wright	116,051
	Materia Plan Haalib Dlan	Commercial	0 1: 11	4445 4045(-)	Analos Osaros Hannas's manus nella Osali	
MN	Metropolitan Health Plan	MCO	Capitation	1115,1915(a)	Anoka, Carver, Hennepin, mower, polk, Scott	15,346
MN	PrimeWest Health System	Medicaid MCO	Capitation	1115	Big Stone, Douglas, Grant, McLeod, Meeker, Pipestone, Pope, Renville, Stevens, Traverse	9,314
MN	South Country Health Alliance	Medicaid MCO	Capitation	1115	Brown, Dodge, Freeborn, Goodhue, Kanabec, Sibley, Steele, Wabasha, Waseca	12,771
MN	UCARE	Commercial MCO	Capitation	1115,1915(a)	Aitkin, Anoka, Benton, Big Stone, Blue Earth, Brown, Carlton, Carver, Cass, Chippewa, Chisago, Clay, Cook, Cottonwood, Crow Wing, Dakota, Dodge, Douglas, Faribault, Fillmore, Freeborn, Goodhue, Grant, Hennepin, Houston, Isanti, Jackson, Kanabec, Kandiyohi, Kittson, Lac Qui Parle, Lake, LeSueur, Lincoln, Lyon, Marshall, Martin, Mcleod, Meeker, Millie Lacs, Morrison, Mower, Murray, Nicollet, Nobles, Norman, Olmstead, Otter Tail, Pennington, Pine, Pipestone, Polk, Pope, Ramsey, Red Lake, Redwood, Renville, Rice, Rock, Roseau, Scott, Sherburne, Sibley, St. Louis, Stearns, Steele, Stevens, Swift, Todd, Traverse, Wabasha, Wadena, Waseca, Washington, Watonwan, Winona, Wright, Yellow Medicine	75.259
IVII			Capitation	1110,1010(a)	The district	70,200
МО	Alexian Brothers Community Services	PACE	Capitation	PACE	St. Louis City, St. Louis County	170
МО	Blue Cross Blue Shield of Kansas City, Blue Advantage+ Plus	Commercial MCO	Capitation	1115,1915(b)	Cass, Clay, Henry, Jackson, Johnson, Lafayette, Platte, Ray, St. Clair Franklin, Jefferson, Lincoln, St. Charles, St. Francois, St. Genevieve, St. Louis, St. Louis	32,882
МО	Community Care Plus	Medicaid MCO	Capitation	1115,1915(b)	City, Warren, Washington	45,017
МО	Family Health Partners	Medicaid MCO Commercial	Capitation	1115,1915(b)	Cass, Clay, Henry, Jackson, Johnson, Lafayette, Platte, Ray, St. Clair	49,619
МО	FirstGuard	MCO	Capitation	1115,1915(b)	Cass, Clay, Henry, Jackson, Johnson, Lafayette, Platte, Ray, St. Clair	39,815
МО	HealthCare USA	Medicaid MCO	Capitation	1115,1915(b)	Audrain, Boone, Callaway, Camden, Cass, Chariton, Clay, Cole, Cooper, Franklin, Gasconade, Henry, Howard, Jackson, Jefferson, Johnson, Lafayette, Lincoln, Miller, Moniteau, Monroe, Montgomery, Morgan, Osage, Pettis, Platte, Randolph, Ray, Saline, St. Charles, St. Clair, St. Francois, St. Genevieve, St. Louis, St. Louis City, Warren, Washington	177,738

МО	Mercy Health Plans	Commercial MCO	Capitation	1115,1915(b)	Franklin, Jefferson, Lincoln, St. Charles, St. Francois, St. Genevieve, St. Louis, St. Louis City, Warren, Washington	48,013
МО	Missouri Care	Medicaid MCO	Capitation	1115,1915(b)	Audrain, Boone, Callaway, Camden, Chariton, Cole, Cooper, Gasconade, Howard, Miller, Moniteau, Monroe, Montgomery, Morgan, Osage, Pettis, Randolph, Saline	34,361
MS	McKesson	Disease Management PAHP	Capitation	1915(a) - 1902(a)(4)	Statewide	85,197
MT	Passport to Health	PCCM	FFS	1915(b)	Statewide	57,475
NC	Carolina Access	PCCM	FFS	1932(a)	Statewide	154,196
NC	Community Care of North Carolina (Access II/III)	PCCM	FFS	1932(a)	Alamance, Beaufort, Buncombe, Burke, Carbarrus, Catawba, Chatham, Cleveland, Craven, Davidson, Durham, Edgecombe, Gaston, Guilford, Haywood, Henderson, Lenoir, Mecklenburg, Moore, Onslow, Orange, Pitt, Robeson, Sampson, Scotland, Surry, Wayne, Wilson	643,355
NC	Piedmont Cardinal Health Plan	MH/SUD PIHP	Capitation	1915(b)	Rowan, Stanly, Davidson, Union and Cabarrus Counties	64,142
NC	Piedmont Cardinal Health Plan (Innovations)	MH/SUD PIHP	Capitation	1915(b)	Rowan, Stanly, Davidson, Union and Cabarrus Counties	445
NC	Wellpath Select, Inc. dba Southcare	Commercial MCO Commercial	Capitation	1932(a)	Mecklenburg	9,083
ND	AltruCare	MCO	Capitation	1932(a)	Grand Forks County, Pembina County, Walsh County	749
	North Dakota Access and					
ND	Care Program	PCCM	FFS	1932(a)	Statewide	31,921
		*Specialty Physician Case Management				
NE	Magellan Behavioral Health	(SPCM) Program	FFS	1915(b)	Statewide	147,245
NE	Primary Care Plus	PCCM Commercial	FFS	1915(b),1932(a)	Douglas, Lancaster, Sarpy	37,906
NE	Share Advantage	MCO Disease	Capitation	1915(b),1932(a)	Douglas, Lancaster, Sarpy	31,127
NH	McKesson Health Solutions	Management PAHP	Capitation	1915(b)	Statewide	2,000

NJ	AmeriChoice of New Jersey, Inc.	Commercial MCO	Capitation	1915(b),1932(a)	Statewide	143,112
	AMERICA CULT Navi Jaman				Atlantic, Bergen, Burlington, Camden, Cape May, Cumberland, Essex, Gloucester, Hudson, Hunterdon, Mercer, Middlesex, Monmouth, Morris, Ocean, Passaic, Somerset, Sussex,	
NJ	AMERIGROUP New Jersey, Inc.	Medicaid MCO	Capitation	1915(b),1932(a)		91,904
NJ	Health Net	Medicaid MCO	Capitation	1915/h) 1932(a)	Burlington, Camden, Cumberland, Essex, Gloucester, Hudson, Mercer, Middlesex, Ocean, Passaic, Salem, Somerset, Union	35,619
140	Tioditi Not	Wedicald Wico	Capitation	1010(5),1002(4)	Tabbaio, Galoni, Comorbot, Gilloni	33,019
NJ	Horizon NJ Health	Medicaid MCO	Capitation	1915(b),1932(a)		237,017
		Commercial			Atlantic, Bergen, Burlington, Camden, Cumberland, Essex, Gloucester, Hudson, Hunterdon, Mercer, Middlesex, Monmouth, Morris, Ocean, Passaic, Salem, Somerset, Sussex, Union,	
NJ	University Health Plans, Inc.	MCO	Capitation	1915(b),1932(a)		45,809
NM	Lovelace Community Health Plan	Commercial MCO	Capitation	1915(b)	Statewide	64,196
INIVI			Capitation	1913(b)	Statewide	04,190
NM	Molina Healthcare of New Mexico	Commercial MCO	Capitation	1915(b)	Statewide	60,195
NM	Presbyterian Salud!	Medicaid MCO	Capitation	1915(b)	Statewide	124,599
NM	Total Community Care (PACE)	PACE	Capitation	PACE	Bernalillo County, Sandoval County, Valencia County	227
NV	Health Plan of Nevada	Commercial MCO	Capitation	1932(a)	Clark, Washoe	39,317
NV	Logisticare	Transp PAHP	Capitation	1915(b)	Statewide	175,043
	NevadaCare DBA Nevada	Commercial	•	, ,		,
NV	Health Solutions	MCO	Capitation	1932(a)	Clark, Washoe	42,544
NY	ABC Health Plan	Medicaid MCO	Capitation	1115	Bronx, New York	8,461
NY	Affinity Health Plan	Medicaid MCO	Capitation	1115	Bronx, Kings, Nassau, New York, Orange, Queens, Richmond, Rockland, Suffolk, Westchester	186,905
NY	Americhoice of New York	Commerciai MCO	Capitation	1115	Bronx, Kings, Queens, Richmond	111,535
NY	Broome County MC	PCCM	FFS	1115	Broome	7,374
	•					7,07
NY	Capital District Physicians Health Plan	Commercial MCO	Capitation	1115	Albany, Broome, Columbia, Fulton, Greene, Montgomery, Rensselaer, Saratoga, Schenectady, Schoharie, Tioga, Washington	47,364
NY	CarePlus Health Plan	Medicaid MCO	Capitation	1115	Kings, New York, Putnam, Queens, Richmond	107,092
	Community Choice Health					
NY	Plan	Medicaid MCO	Capitation	1115	Bronx, Rockland, Westchester	14,606
NY	Community Premier Plus	Medicaid MCO	Capitation	1115	Bronx, New York	72,526

Comprehensive Care					
Management (CCCM)	PACE	Capitation	PACE	New York City, Westchester	1,494
Eddy Senior Care	PACE	Capitation	PACE	Schenectady	76
Elderplan	Long Term Care PIHP	Capitation	1915(a)	New York City	637
Excellus	Commercial MCO	Capitation	1115	Broome, Chemung, Clinton, Essex, Franklin, Herkimer, Livingston, Madison, Monroe, Oneida, Onondaga, Ontario, Orleans, Oswego, Otsego, Seneca, St Lawrence, Wayne, Yates	85,919
FidelisCare HeatherLife Special Needs	Medicaid MCO	Capitation	1115	Brooklyn, New York	4
GHI	*PPO	Capitation	1115	Statewide	11,007
GHI HMO Select	Commercial MCO	Capitation	1115	Albany, Bronx, Broome, Columbia, Delaware, Dutchess, Greene, Kings, Manhattan, Montgomery, Orange, Otsego, Putnam, Rensselaer, Richmond, Rockland, Saratoga, Schenectady, Sullivan, Ulster, Warren, Washington, Westchester	11,269
Guildnet	Long Term Care PIHP	Capitation	1915(a)	New York City	3,198
Health Advantage/Elant Choice	Long Term Care PIHP	Capitation	1915(a)	Orange	92
Health First	Medicaid MCO	Capitation	1115	Bronx, Kings, Nassau, New York, Queens, Richmond, Suffolk	298,092
Health Now	Commercial MCO	Capitation	1115	Albany, Allegany, Cattauragus, Chautauqua, Clinton, Columbia, Erie, Essex, Fulton, Genesee, Greene, Montgomery, Niagara, Orleans, Rensselaer, Saratoga, Schenectady, Warren, Washington, Wyoming	55,565
HealthFirst PHSP Special					
Needs	Medicaid MCO	Capitation	1115	Bronx, Brooklyn, Manhattan, Queens	180
HealthPlus	Medicaid MCO	Capitation	1115	Bronx, Kings, New York, Queens, Richmond	237,938
Hebrew Hospital Home/CO- OP Care Plan	Long Term Care PIHP	Capitation	1915(a)	New York City	408
HIP Combined	Commercial MCO	Capitation	1115	Bronx, Kings, Nassau, New York, Queens, Richmond, Suffolk, Westchester	256,158
HomeFirst	PIHP	Capitation	1915(a)	New York City	1,101
Hudson Health Plan	Medicaid MCO	Capitation	1115	Dutchess, Orange, Rockland, Sullivan, Ulster, Westchester	40,704
Independent Care Systems	PIHP	Capitation	1915(a)	New York City	682
Valley&WNY	MCO	Capitation	1115	Erie, Niagara	28,478
	Eddy Senior Care Elderplan Excellus FidelisCare HeatherLife Special Needs GHI GHI HMO Select Guildnet Health Advantage/Elant Choice Health First Health First Health Plus Hebrew Hospital Home/CO-OP Care Plan HIP Combined HomeFirst Hudson Health Plan Independent Care Systems Independent Health/Hudson	Management (CCCM) Eddy Senior Care Elderplan Commercial MCO FidelisCare HeatherLife Special Needs Medicaid MCO GHI *PPO Commercial MCO Commercial MCO Commercial MCO Long Term Care PIHP Health Advantage/Elant Choice Health First Medicaid MCO Long Term Care PIHP Health First Medicaid MCO Commercial MCO Long Term Care PIHP Health First Medicaid MCO Commercial MCO Long Term Care PIHP Health Now MCO HealthFirst PHSP Special Needs Medicaid MCO Hebrew Hospital Home/CO- OP Care Plan HIP Combined HIP Combined HOCO Long Term Care PIHP Commercial MCO Long Term Care PIHP Hudson Health Plan Medicaid MCO Long Term Care PIHP Commercial Commercial MCO Long Term Care PIHP Commercial	Management (CCCM) Eddy Senior Care Elderplan PACE Capitation Long Term Care PIHP Capitation Commercial MCO Capitation FidelisCare HeatherLife Special Needs GHI *PPO Capitation Commercial MCO Capitation Commercial MCO Capitation Commercial MCO Capitation Commercial MCO Capitation Long Term Care PIHP Capitation Health Advantage/Elant Choice Health First Medicaid MCO Capitation Commercial MCO Capitation Health Now Medicaid MCO Capitation Commercial MCO Capitation Health Plas Medicaid MCO Capitation Commercial MCO Capitation Commercial MCO Capitation HealthPlus Medicaid MCO Capitation Commercial Hudson Health Plan Medicaid MCO Capitation Commercial MCO Capitation Commercial	Management (CCCM) Eddy Senior Care PACE Eddy Senior Care PACE Capitation PACE Capitation PACE Elderplan PIHP Capitation PACE Elderplan Commercial Excellus MCO Capitation PACE Edderplan Commercial Excellus MCO Capitation PACE Capitation PIHP Capitation PACE Capitation PACE Capitation PACE Capitation PIHP Capitation PACE Capitation PACE Capitation PACE Capitation PIHP Capitation PACE Capitation PIHP PIHP PIHP Capitation PIHP PIHP PIHP PIHP PIHP PIHP PIHP PIH	Management (CCCM) PACE Capitation PACE New York City Westchester Eddy Senior Care Long Term Care PIHP Capitation 1915(a) New York City Elderplan Long Term Care PIHP Capitation 1915(a) New York City Excellus MCO Capitation 1115 Oneida, Onondaga, Ontario, Orleans, Oswego, Otsego, Seneca, St Lawrence, Wayne, Yates Fideis Care Heather Lile Special Needs Medicald MCO Capitation 1115 Brooklyn, New York GHI **PPO Capitation 1115 Statewide Albary, Bronx, Broome, Columbia, Delaware, Dutchess, Greene, Kings, Manhattan, Montgomery, Orinage, Olsego, Putnam, Rensselaer, Richmond, Rockland, Saratoga, Montgomery, Orinage, Olsego, Putnam, Rensselaer, Richmond, Rockland, Saratoga, Schenectady, University Williams, Ulster, Warren, Washington, Westchester Guildnet Long Term Care PIHP Capitation 1915(a) New York City Heath Advantage/Elant Choice Long Term Care PIHP Capitation 1915(a) Promption Care Pint Pint Pint Pint Pint Pint Pint Pint

NY	Independent Living For Seniors	PACE	Capitation	PACE	Monroe	307
NY	Long Island Health Partners/Broadlawn Health Partners	Long Term Care PIHP	Capitation	1915(a)	Nassau	500
NY	Managed Health Inc/A+ Health Plan	Commercial MCO	Capitation	1115	Bronx, Kings, New York, Queens, Richman	2,657
NY	Manhattan PHSP/Centercare	Medicaid MCO	Capitation	1115	Bronx, Kings, New York, Queens, Richmond	79,094
NY	MetroPlus Health Plan	Medicaid MCO	Capitation	1115	Bronx, Kings, New York, Queens	218,656
NY	MetroPlus Health Plan Special Needs Network/Senior Network	Medicaid MCO Long Term Care	Capitation	1115	Bronx, Brooklyn, Manhattan, Queens	477
NY	Health	PIHP	Capitation	1915(a)	Herkimer, Oneida	365
NY	MVP Health Plan	Commercial MCO	Capitation	1115	Dutchess, Ulster	4,770
NY	Neighborhood Health Providers	Medicaid MCO	Capitation	1115	Bronx, Kings, New York, Queens, Richmond	96,239
NY	NY Presbyterian Hospital Health Plan	Medicaid MCO	Capitation	1115	Bronx, Kings, New York, Queens	61,606
NY	NY State Catholic Health Plan/Fidelis	Medicaid MCO	Capitation	1115	Albany, Bronx, Broome, Cattauragus, Chautauqua, Clinton, Columbia, Cortland, Dutchess, Erie, Essex, Greene, Hamilton, Herkimer, Kings, Nassau, New York, Niagara, Oneida, Onondaga, Orleans, Oswego, Queens, Rensselaer, Richmond, Rockland, Saratoga, Schenectady, Suffolk, Warren, Washington, Westchester	223,419
NY	NYPS Select Health Special Needs	Medicaid MCO	Capitation	1115	Bronx, Brooklyn, Manhattan, Queens, Staten Island	562
	OML/Partial Capitation	Mental Health	·		Albany, Allegany, Bronx, Broome, Cattaraugus, Chautaugua, Chemung, Chenango, Columbia, Cortland, Dutchess, Erie, Franklin, Fulton, Herkimer, Jefferson, Kings, Lewis, Madison, Monroe, Nassau, New York, Niagara, Oneida, Onondaga, Ontario, Orange, Oswego, Otsego, Putnam, Queens, Rensselaer, Richmond, Rockland, Schenectady, Schoharie, Seneca, St. Lawrence, Steuben, Suffolk, Sullivan, Tompkins, Ulster, Wayne,	
NY	OMH/Partial Capitation	PAHP	Capitation	1915(a)	Westchester, Yates	6,510
NY	PACE CNY	PACE Long Term Care	Capitation	PACE	Onondaga, Oswego	260
NY	Partners In Community Care	PIHP	Capitation	1915(a)	Orange, Rockland	113
NY	Physician Case Management Program	PCCM	Capitation	1115	Erie	5,082
NY	Preferred Care	Commercial MCO	Capitation	1115	Genesee, Livingston, Monroe, Ontario	16,042

NY	SCHC TotalCare	Medicaid MCO Long Term Care	Capitation	1115	Onondaga, Oswego, Tompkins	21,030
NY	Senior Health Partners	PIHP	Capitation	1915(a)	New York City	409
NY	Southern Tier Pediatrics	PCCM	Capitation	1115	Chemung, Steuben	2,849
NY	Southern Tier Priority	PCCM	Capitation	1115	Chemung, Schuyler, Steuben	4,697
NIV	St. Barnabas/Partners in Health	Madianid MCO	Conitation	4445	Drany	05.700
NY		Medicaid MCO	Capitation	1115	Bronx	25,706
NY	Suffolk Health Plan	Medicaid MCO Long Term Care	Capitation	1115	Suffolk	13,803
NY	Total Aging in Place	PIHP Commercial	Capitation	1915(a)	Erie	131
NY	United Healthcare of NY	MCO Commercial	Capitation	1115	Bronx, Kings, Nassau, Queens, Richmond, Suffolk	79,561
NY	United Healthcare of Upstate	MCO	Capitation	1115	Cayuga, Herkimer, Madison, Oneida, Onondaga, Oswego	26,111
NY	Univera Community Health	Medicaid MCO	Capitation	1115	Allegany, Cattaraugus, Chautauqua, Erie	21,920
NY	VidaCare Inc. Special Needs	Medicaid MCO Long Term Care	Capitation	1115	Bronx, Brooklyn, Manhattan, Queens, Staten Island	178
NY	VNS Choice	PIHP	Capitation	1915(a)	New York City	3,632
NY	Wellcare	Commercial MCO	Capitation	1115	Albany, Bronx, Columbia, Dutchess, Greene, Kings, New York, Orange, Queens, Rensselaer, Rockland, Sullivan, Ulster	69,624
ОН	APS Healthcare Midwest	Disease Management PAHP	Capitation	1932(a)	Cuyahoga	390
ОП	Buckeye Community Health	FALIF	Capitation	1932(a)	Cuyanoga	390
ОН	Plan	Medicaid MCO	Capitation	1915(b)	Lucas, Summit	59,611
ОН	CareSource	Medicaid MCO Disease	Capitation	1915(b)	Butler, Clark, Clermont, Cuyahoga, Franklin, Greene, Hamilton, Lorain, Montgomery, Pickaway, Stark, Summit, Warren	359,697
ОН	Community Health Solutions of America, LLC	Management PAHP	Capitation	1932(a)	Franklin	566
ОН	Concordia Care	PACE	Capitation	PACE	Cuyahoga	271
		Commercial				
ОН	MediPlan	MCO Disease	Capitation	1915(b)	Stark	13,444
ОН	MediPlan Paramount Enhanced Care Management		Capitation Capitation	1915(b) 1932(a)	Stark Lucas	13,444 2,016

ОН	Qualchoice Health Plan	Commercial MCO	Capitation	1915(b)	Cuyahoga	60,365
ОН	TriHealth SeniorLink	PACE Disease Management	Capitation	PACE	Butler, Clermont, Hamilton, Warren	361
ОН	UC Health Partners	PAHP	Capitation	1932(a)	Hamilton	497
ОК	LogistiCare	Transp PAHP	Capitation	1915(b)	Statewide	473,369
	SoonerCare American Indian					
OK	PCCM	PCCM Medical-only	FFS	1115	Statewide	6,798
OK	SoonerCare PAHP	PAHP	Capitation	1115	Statewide	365,184
OR	Accountable Behavioral Health	Mental Health PIHP	Capitation	1115	Benton, Crook, Deschutes, Jefferson, Lincoln	23,693
			·		Benton, Clackamas, Clatsop, Columbia, Hood River, Jackson, Josephine, Klamath, Lane, Lincoln, Linn, Marion, Morrow, Multnomah, Polk, Umatilla, Union, Wasco, Washington,	,
OR	Capitol Dental Care Inc.	Dental PAHP	Capitation	1115	Yamhill	113,679
OR	Care Oregon	Medicaid MCO	Capitation	1115	Clackamas, Clatsop, Columbia, Coos, Douglas, Jackson, Klamath, Marion, Morrow, Multnomah, Polk, Umatilla, Washington, Yamhill	107,517
	Cascade Comprehensive					
OR	Care	Medicaid MCO	Capitation	1115	Klamath	6,497
OR	Central Oregon Independent Health Solutions	Medicaid MCO	Capitation	1115	Crook, Deschutes, Grant, Harney, Hood River, Jefferson, Klamath, Lake, Sherman, Wasco, Wheeler	19,234
	Clackamas County Mental	Mental Health				,
OR	Health	PIHP	Capitation	1115	Clackamas, Gilliam, Hood River, Marion, Sherman, Wasco	23,024
		Substance Use				
OR	Deschutes County CDO	Disorders PAHP	Capitation	1115	Deschutes	9,144
	Doctors of the Oregon Coast					
OR	South	Medicaid MCO Commercial	Capitation	1115	Coos	7,544
OR	Douglas County IPA	MCO	Capitation	1115	Douglas	11,211
OR	FamilyCare (Mental Health)	Mental Health PIHP	Capitation	1115	Clackamas, Multnomah, Washington	10,114
OR	FamilyCare Health Plans	Commercial MCO	Capitation	1115	Clackamas, Jackson, Josephine, Morrow, Multnomah, Umatilla, Washington	17,077
OR	Greater Oregon Behavioral Health, Inc.	Mental Health PIHP	Capitation	1115	Baker, Clatsop, Columbia, Grant, Harney, Lake, Malheur, Morrow, Umatilla, Union, Wallowa, Wheeler	27,986

OR	Hayden Family Dentistry	Dental PAHP	Capitation	1115	Benton, Clackamas, Coos, Crook, Deschutes, Douglas, Gilliam, Grant, Harney, Jackson, Jefferson, Klamath, Lake, Lane, Lincoln, Linn, Marion, Morrow, Multnomah, Polk, Sherman, Umatilla, Wasco, Wheeler	26,918
OR	Inter-Community Health Network	Medicaid MCO Mental Health	Capitation	1115	Benton, Linn	16,178
OR	Jefferson Behavioral Health	PIHP Mental Health	Capitation	1115	Coos, Curry, Douglas, Jackson, Josephine, Klamath	59,622
OR	Lane Care MHO	PIHP	Capitation	1115	Lane	32,396
OR	Lane Individual Practice Association Managed Dental Care of	Medicaid MCO	Capitation	1115	Benton, Lane, Linn Benton, Clackamas, Clatsop, Columbia, Hood River, Jackson, Josephine, Linn, Marion,	28,447
OR	Oregon	Dental PAHP	Capitation	1115	Multnomah, Polk, Tillamook, Washington, Yamhill	13,158
OR	Marion Polk Community Health Plan	Medicaid MCO	Capitation	1115	Benton, Clackamas, Linn, Marion, Polk, Yamhill	35,547
OR	Mid Valley Behavioral Care Network	Mental Health PIHP	Capitation	1115	Linn, Marion, Polk, Tillamook, Yamhill	64,402
OR	Mid-Rogue Independent Practice Assoc.	Medicaid MCO	Capitation	1115	Douglas, Jackson, Josephine	5,428
OR	Multicare Dental	Dental PAHP	Capitation	1115	Clackamas, Multnomah, Washington	28,141
OR	Multnomah County Verity	Mental Health PIHP	Capitation	1115	Multnomah	66,636
OR	Non-Emergency Transportation	*FFS Transportation Brokers	FFS	1915(b)	Statewide Baker, Coos, Crook, Curry, Deschutes, Douglas, Grant, Harney, Hood River, Jackson,	372,789
OR	Northwest Dental Services	Dental PAHP	Capitation	1115	Jefferson, Josephine, Klamath, Lake, Lane, Malheur, Sherman, Umatilla, Union, Wallowa, Wasco, Wheeler Baker, Benton, Clackamas, Clatsop, Columbia, Crook, Deschutes, Grant, Hood River,	69,926
OR	Oregon Dental Service	Dental PAHP	Capitation	1115	Jackson, Jefferson, Josephine, Lane, Linn, Malheur, Marion, Multnomah, Polk, Tillamook, Umatilla, Wasco, Washington, Yamhill	43,257
OR	Oregon Health Management Service	Medicaid MCO	Capitation	1115	Douglas, Jackson, Josephine	4,492
OR	PCCM	PCCM	FFS	1115	Statewide	11,501
OR	Providence Elder Place	PACE	Capitation	PACE	97009, 97010, 97014, 97019, 97024, 97030, 97034, 97035, 97056, 97060, 97080, 97124, 97133, 97201, 97202, 97203, 97204, 97205, 97206, 97209, 97210, 97211, 97212, 97213, 97215, 97216, 97217, 97218, 97219, 97220, 97221, 97222, 97225, 97227, 97229, 97230, 97231, 97232, 97233, 97236, 97239, 97258, 97266	593

OR	Providence Health Assurance	Medicaid MCO	Capitation	1115	Clackamas, Multnomah, Washington, Yamhill	12,409
OR	Tuality Health Care	Medicaid MCO	Capitation	1115	Washington	6,649
OR	Washington County Health (Mental Health)	Mental Health PIHP Dental PAHP	Capitation	1115	Washington Benton, Clackamas, Deschutes, Douglas, Jackson, Josephine, Lane, Lincoln, Linn, Marion,	29,331
OR	Willamette Dental		Capitation	1115	Multnomah, Polk, Tillamook, Washington Bedford, Blair, Bradford, Cambria, Cameron, Carbon, Centre, Clarion, Clearfield, Clinton, Columbia, Crawford, Elk, Erie, Forest, Franklin, Fulton, Huntingdon, Jefferson, Juniata, Lackawanna, Luzerne, Lycoming, McKean, Mercer, Mifflin, Monroe, Montour, Northumberland, Pike, Potter, Schuykill, Snyder, Somerset, Sullivan, Susquehanna, Tioga,	59,103
PA	Access Plus Program	PCCM	FFS	1915(b)	Union, Venango, Warren, Wayne, Wyoming	272,627
PA	AmeriHealth HMO,	Medicaid MCO	Capitation	1915(b)	Bucks, Chester, Delaware, Montgomery, Philadelphia	99,392
PA	Inc./AmeriHealth Mercy Health Plan	Medicaid MCO	Capitation	1915(b)	Adams, Berks, Cumberland, Dauphin, Lancaster, Lebanon, Lehigh, Northampton, Perry, York	83,982
	AmeriHealth HMO, Inc./AmeriHealth Mercy Health					
PA	Plan - VOL	Medicaid MCO	Capitation	1915(b),1915(a) Carbon, Lackawanna, Luzerne, Monroe, Pike 15014, 15018, 15020, 15024, 15025, 15028, 15030, 15032, 15034, 15035, 15037, 15045, 15047, 15049, 15051, 15065, 15075, 15076, 15084, 15088, 15102, 15104, 15110, 15112, 15120, 15122, 15129, 15131, 15132, 15133, 15135, 15137, 15139, 15140, 15144, 15145, 15146, 15147, 15148, 15206, 15207, 15208, 15215, 15217, 15218, 15221, 15227, 15232,	1,540
PA	Community - LIFE	PACE	Capitation	PACE	15234, 15235, 15236, 15238, 15239	277
PA	County of Adams - Community Care Behavioral Health	MH/SUD PIHP	Capitation	1915(b)	Adams	7,383
РА	County of Allegheny - Community Care Behavioral Health	MH/SUD PIHP	Capitation	1915(b)	Allegheny	146,953
PA	County of Armstrong - Value Behavioral Health of PA	MH/SUD PIHP	Capitation	1915(b)	Armstrong	10,315
PA	County of Beaver - Value Behavioral Health of PA	MH/SUD PIHP	Capitation	1915(b)	Beaver	23,683

PA	County of Berks - Community Care Behavioral Health	MH/SUD PIHP	Capitation	1915(b)	Berks	47,389
PA	County of Bucks - Magellan Behavioral Health	MH/SUD PIHP	Capitation	1915(b)	Bucks	33,660
PA	County of Butler - Value Behavioral Health of PA	MH/SUD PIHP	Capitation	1915(b)	Butler	14,970
PA	County of Chester - Community Care Behavioral Health	MH/SUD PIHP	Capitation	1915(b)	Chester	22,397
PA	County of Cumberland - Community Behavioral Healthcare Network of PA, Inc.	MH/SUD PIHP	Capitation	1915(b)	Cumberland	12,057
	County of Dauphin - Community Behavioral Healthcare Network of PA,		·			
PA	Inc.	MH/SUD PIHP	Capitation	1915(b)	Dauphin	32,004
PA	County of Delaware - Magellan Behavioral Health	MH/SUD PIHP	Capitation	1915(b)	Delaware	60,195
PA	County of Fayette - Value Behavioral Health of PA	MH/SUD PIHP	Capitation	1915(b)	Fayette	31,636
PA	County of Indiana - Value Behavioral Health of PA	MH/SUD PIHP	Capitation	1915(b)	Indiana	10,626
	County of Lancaster - Community Behavioral Healthcare Network of PA,					
PA	Inc.	MH/SUD PIHP	Capitation	1915(b)	Lancaster	46,371
PA	County of Lawrence - Value Behavioral Health of PA	MH/SUD PIHP	Capitation	1915(b)	Lawrence	14,909
	County of Lebanon - Community Behavioral Healthcare Network of PA,					
PA	Inc.	MH/SUD PIHP	Capitation	1915(b)	Lebanon	12,850
PA	County of Lehigh - Magellan Behavioral Health	MH/SUD PIHP	Capitation	1915(b)	Lehigh	41,076

PA	County of Montgomery - Magellan Behavioral Health	MH/SUD PIHP	Capitation	1915(b)	Montgomery	38,926
PA	County of Northampton - Magellan Behavioral Health	MH/SUD PIHP	Capitation	1915(b)	Northampton	25,101
PA	County of Perry - Community Behavioral Healthcare Network of PA, Inc.	MH/SUD PIHP	Capitation	1915(b)	Perry	4,197
PA	County of Philadelphia - Community Behavioral Health	MH/SUD PIHP	Capitation	1915(b)	Philadelphia	413,098
PA	County of Washington - Value Behavioral Health of PA	MH/SUD PIHP	Capitation	1915(b)	Washington	23,587
PA	County of Westmoreland - Value Behavioral Health of PA	MH/SUD PIHP	Capitation	1915(b)	Westmoreland	38,499
PA	County of York - Community Care Behavioral Health	MH/SUD PIHP	Capitation	1915(b)	York	37,256
PA	Gateway Health Plan, Inc.	Medicaid MCO	Capitation	1915(b)	Adams, Allegheny, Armstrong, Beaver, Berks, Butler, Cumberland, Dauphin, Fayette, Greene, Indiana, Lancaster, Lawrence, Lebanon, Lehigh, Northampton, Perry, Washington, Westmoreland, York	242,806
PA	Gateway Health Plan, Inc VOL	Medicaid MCO	Capitation	1915(a)	Blair, Cambria, Carbon, Clarion, Columbia, Erie, Franklin, Jefferson, Lackawanna, Luzerne, Mercer, Monroe, Montour, Northumberland, Pike, Schuylkill, Somerset, Susquehanna, Wyoming	25,812
PA	Health Partners of Philadelphia	Commercial MCO	Capitation	1915(b)	Bucks, Chester, Delaware, Montgomery, Philadelphia	149,467
PA	ION Health Plan, Inc VOL	Medicaid MCO	Capitation	1915(a)	Blair, Cambria, Erie, Jefferson, Mercer, Somerset	16,742
PA	Keystone Mercy Health Plan	Medicaid MCO Medical-only	Capitation	1915(b)	Bucks, Chester, Delaware, Montgomery, Philadelphia	307,754
PA	LIFE - Beaver County	PIHP	Capitation	1915(a)	Beaver	38
PA	LIFE - Pittsburgh	PACE	Capitation	PACE	15006, 15007, 15015, 15017, 15031, 15044, 15046, 15056, 15064, 15071, 15082, 15086, 15090, 15091, 15101, 15106, 15108, 15116, 15126, 15127, 15136, 15142, 15143, 15201, 15202, 15203, 15204, 15205, 15209, 15210, 15211, 15212, 15213, 15214, 15216, 15219, 15220, 15222, 15223, 15224, 15225, 15226, 15228, 15229, 15233, 15237, 15241, 15243	201

PA	LIFE - St. Agnes	Medical-only PIHP	Capitation	1915(a)	19106, 19107, 19111, 19114, 19115, 19116, 19123, 19124, 19125, 19134, 19135, 19136, 19137, 19145, 19146, 19147, 19148, 19149, 19152, 19154	130
17	LIFE - University of		Capitation	1010(a)	10107, 10140, 10140, 10147, 10140, 10140, 10102, 10104	130
PA	Pennsylvania	PACE	Capitation	PACE	19103, 19104, 19121, 19130, 19131, 19139, 19142, 19143, 19151, 19153 Adams, Allegheny, Armstrong, Beaver, Berks, Butler, Cumberland, Dauphin, Fayette,	221
PA	Three Rivers Health Plans, Inc. / MedPLUS	Commercial MCO	Capitation	1915(b)	Greene, Indiana, Lancaster, Lawrence, Lebanon, Lehigh, Northampton, Perry, Washington, Westmoreland, York Blair, Bradford, Cambria, Carbon, Clarion, Columbia, Crawford, Erie, Forest, Franklin,	162,866
PA	Three Rivers Health Plans, Inc./MedPlus - VOL UPMC Health Plan.	Commercial MCO Commercial	Capitation	1915(a)	Jefferson, Lackawanna, Luzerne, Mercer, Monroe, Montour, Pike, Schuylkill, Somerset, Sullivan, Susquehanna, Warren, Wyoming Allegheny, Armstrong, Beaver, Butler, Fayette, Greene, Indiana, Lawrence, Washington,	48,780
PA	Inc./UPMC for You	MCO	Capitation	1915(b)	Westmoreland	86,852
PA	UPMC Health Plan, Inc./UPMC for You - VOL	Commercial MCO	Capitation	1915(a)	Bedford, Blair, Cambria, Clearfield, Crawford, Mercer, Somerset, Venango	11,130
PA	Value Behavioral Health of PA (Greene County)	MH/SUD PIHP	Capitation	1915(b)	Greene	7,695
PR	Alianza de Medicos de Sur Este, Inc.	Commercial MCO	Capitation	1915(a)	Arroyo, Barranquitas, Coamo, Guayama, Juana Diaz, Maunabo, Orocovis, Patillas, Salinas, Santa Isabel, Villalba	10,942
PR	APS Healthcare	MH/SUD PIHP	Capitation	1915(a)	Aguas Buenas, Arecibo, Barceloneta, Bayamon, Caguas, Camuy, Canovanas, Carolina, Catano, Cayey, Ceiba, Ciales, Cidra, Comerio, Corozal, Culebra, Dorado, Fajardo, Florida, Guaynabo, Gurabo, Hatillo, Humacao, Juncos, Lares, Las Piedras, Loiza, Luquillo, Manati, Morovis, Naguabo, Naranjito, Quebradillas, Rio Grande, San Juan, San Lorenzo, Toa Alta, Toa Baja, Trujillo Alto, Utuado, Vega Alta, Vega Baja, Vieques, Yabucoa	522,364
PR	FHC Healthcare	MH/SUD PIHP	Capitation	1915(a)	Adjuntas, Aguada, Aguadilla, Aibonito, Anasco, Arroyo, Barranquitas, Cabo Rojo, Coamo, Guanica, Guayama, Guayanilla, Hormigueros, Isabela, Jayuya, Juana Diaz, Lajas, Las Marias, Maricao, Maunabo, Mayaguez, Moca, Orocovis, Patillas, Penuelas, Ponce, Rincon, Sabana Grande, Salinas, San German, San Sebastian, Santa Isabel, Villalba, Yauco	326,212
FK			Capitation	1010(a)	Aguas Buenas, Aibonito, Arroyo, Barranquitas, Caguas, Cayey, Cidra, Coamo, Guayama,	320,212
PR	Humana Health Plans of Puerto Rico, Inc.	Commercial MCO	Capitation	1915(a)	Gurabo, Humacao, Juana Diaz, Juncos, Las Piedras, Maunabo, Naguabo, Orocovis, Patillas, Salinas, San Lorenzo, Santa Isabel, Villalba, Yabucoa	216,056
PR	MCS Health Management Options, Inc.	Commercial MCO	Capitation	1915(a)	Aguada, Aguadilla, Anasco, Cabo Rojo, Canovanas, Carolina, Ceiba, Culebra, Fajardo, Hormigueros, Isabela, Lajas, Las Marias, Loiza, Luquillo, Maricao, Mayaguez, Moca, Rincon, Rio Grande, Sabana Grande, San German, San Juan, San Sebastian, Trujillo Alto, Vieques	278,334
PR	San Judas Medical Services	Commercial MCO	Capitation	1915(a)	Canovanas, Carolina, Ceiba, Culebra, Fajardo, Loiza, Luquillo, Rio Grande, San Juan, Trujillo Alto, Vieques	5,618

PR	Triple-S, Inc.	Commercial MCO	Capitation	1915(a)	Dorado, Florida, Guanica, Guayanilla, Guaynabo, Hatillo, Jayuya, Lares, Manati, Morovis, Naranjito, Penuelas, Ponce, Quebradillas, Toa Alta, Toa Baja, Utuado, Vega Alta, Vega Baja, Yauco	337,626
RI	Blue Cross & Blue Shield of Rhode Island	Commercial MCO	Capitation	1115	Statewide	13,857
RI	Neighborhood Health Plan of Rhode Island	Commercial MCO Commercial	Capitation	1115	Statewide	74,629
RI	United HealthCare of NE	MCO	Capitation	1115	Statewide	36,764
sc	Medical Homes Network	PCCM	FFS	1905(t)	Anderson, Dillion, Georgetown, Greenville, Horry, Marion, Marlboro, Oconee, Pickens, Spartanburg, Williamsburg	10,892
SC	Palmetto SeniorCare (PACE)	PACE	Capitation	PACE	Lexington, Richland	405
SC	Physicians Enhanced Program (PEP)	Medical-only PAHP	Capitation	1915(a)	Anderson, Beaufort, Berkeley, Charleston, Chester, Chesterfield, Darlington, Florence, Greenville, Hampton, Horry, Laurens, Newberry, Orangeburg, Pickens, Richland, Spartanburg, Sumter, Williamsburg	11,276
sc	Select Health of South Carolina, Incorporated (HMO)	Medicaid MCO	Capitation	1915(a)	Aiken, Allendale, Bamberg, Berkeley, Calhoun, Charleston, Cherokee, Chesterfield, Clarendon, Colleton, Darlington, Dillon, Dorchester, Fairfield, Florence, Greenville, Horry, Lee, Lexington, Marion, Marlboro, Newberry, Orangeburg, Richland, Saluda, Sumter	57,355
sc	Unison Health Plan of SC (HMO)	Medicaid MCO	Capitation	1915(a)	Bamberg, Calhoun, Clarendon, Florence, Orangeburg	2,036
SD	Delta Dental	Dental PAHP	Capitation	1915(a)	Statewide	98,391
SD	PRIME	PCCM	FFS	1932(a)	Statewide	76,640
TN	Alexian Brothers Community Service	PACE	Capitation	PACE	Hamilton Lake, Obion, Weakley, Henry, Dyer, Crockett, Gibson, Carroll, Benton, Lauderdale,	281
TN	Better Health Plan	Commercial MCO	Capitation	1115	Haywood, Madison, Henderson, Decatur, Tipton, Fayette, Hardeman, Hardin, Chester, McNair, Shelby	50,812
TN	John Deere/Heritage National Health Plan	Commercial MCO	Capitation	1115	Anderson, Bledsoe, Blount, Bradley, Campbell, Carter, Claiborne, Cocke, Franklin, Grainger, Greene, Grundy, Hamblen, Hamilton, Hancock, Hawkins, Jefferson, Johnson, Knox, Loudon, Marion, McMinn, Meigs, Monroe, Morgan, Polk, Rhea, Roane, Scott, Sequatchie, Sevier, Sullivan, Unicoi, Washington Benton, Carroll, Chester, Crockett, Decatur, Dyer, Fayette, Gibson, Hardeman, Hardin,	89,229
TN	Memphis Managed Care Corp. (TLC)	Medicaid MCO	Capitation	1115	Haywood, Henderson, Henry, Lake, Lauderdale, Madison, McNairy, Obion, Shelby, Tipton, Weakley	191,983

Adjuntas, Arecibo, Barceloneta, Bayamón, Camuy, Cataño, Ciales, Comerio, Corozal,

TN	Omnicare Health Plan	Medicaid MCO	Capitation	1115	Lake, Obion, Weakley, Henry, Dyer, Crockett, Gibson, Carroll, Benton, Lauderdale, Haywood, Madison, Henderson, Decatur, Tipton, Fayette, Hardeman, Hardin, Chester, McNair, Shelby Anderson, Bledsoe, Blount, Bradley, Campbell, Carter, Claiborne, Cocke, Franklin, Grainger,	133,414
					Greene, Grundy, Hamblen, Hamilton, Hancock, Hawkins, Jefferson, Johnson, Knox, Loudon,	
TN	Preferred Health Partnership/PHP	Medicaid MCO	Capitation	1115	Marion, Mcminn, Meigs, Monroe, Morgan, Polk, Rhea, Roane, Scott, Sequatchie, Sevier, Sullivan, Unicol, Union, Washington	128,604
TN	Premier Behavioral Systems of TN	MH/SUD PIHP	Capitation	1115	Statewide	699,946
TN	Tennessee Behavioral Health, Inc.	MH/SUD PIHP	Capitation	1115	Statewide	649,645
			Capitation		Anderson, Bledsoe, Blount, Bradley, Campbell, Carter, Claiborne, Cocke, Franklin, Grainger, Greene, Grundy, Hamblen, Hamilton, Hancock, Hawkins, Jefferson, Johnson, Knox, Loudon,	0.0,0.0
TN	Volunteer State Health Plan (Bluecare)	Commercial MCO	Capitation	1115	Marion, McMinn, Meigs, Monroe, Morgan, Polk, Rhea, Roane, Scott, Sequatchie, Sevier, Sullivan, Unicol, Union, Washington	714,078
	VUMC Care (VHP Community	Commercial	·			
TN	Care)	MCO	Capitation	1115	Davidson	41,471
TX	Amerigroup- STAR+PLUS	Medicaid MCO	Capitation	1915(b)	Harris	23,826
	A T	MadianidMOO	0 11 11	4045(1-)	Bastrop, Brazoria, Burnet, Caldwell, Collin, Dallas, Denton, Ellis, Fort Bend, Galveston, Harris, Hays, Hood, Hunt, Johnson, Kaufman, Lee, Montgomery, Navarro, Parker, Rockwell,	
TX	Amerigroup Texas	Medicaid MCO	Capitation	1915(b)	Tarrant, Travis, Waller, Williamson, Wise	342,532
	Bienvivir Senior Health					
TX	Services	PACE Commercial	Capitation	PACE	79901, 79905, 79907, 79915, 79924, 79925, 79930, 79935, 79936	770
TX	Community First	MCO	Capitation	1915(b)	Atascosa, Bexar, Comal, Guadalupe, Kendall, Medina, Wilson	49,535
TX	Community Health Choice	Commercial MCO	Capitation	1915(b)	Brazoria, Fort Bend, Galveston, Harris, Montgomery, Waller	48,774
		Commercial				
TX	El Paso First Premier	MCO	Capitation	1915(b)	Culberson, El Paso, Hudspeth	31,815
	_	Commercial		4045(1)		
TX	Evercare	MCO Commercial	Capitation	1915(b)	Harris	26,594
TX	Evercare (Medicare)	MCO	Capitation	1915(b)	Harris	4,015
17	Evereure (ividulcare)	Commercial	Capitation	1313(b)	nams	4,013
TX	First Care	MCO	Capitation	1915(b)	Crosby, Floyd, Garza, Hale, Hockley, Lamb, Lubbock, Lynn, Terry	16,724
	Jan Werner Adult Day Care					
TX	Center	PACE	Capitation	PACE	79015, 79101, 79104, 79106, 79111, 79118, 79119, 79121, 79124	132
TV	Parkland Community Health	Commercial	011-11	4045/61	Callin Dallas Ellis Llust Kaufasan Naugura Dadasan	04.05.
TX	Plan	MCO	Capitation	1915(b)	Collin, Dallas, Ellis, Hunt, Kaufman, Navarro, Rockwall	91,654

TX	Superior Health Plan	Commercial MCO	Capitation	1915(b)	Atascosa, Bastrop, Bexar, Burnet, Caldwell, Comal, Culberson, El Paso, Guadalupe, Hays, Hudspeth, Kendall, Lee, Medina, Travis, Williamson, Wilson	146,928
TX	Texas Children's Health Plan	Commercial MCO	Capitation	1915(b)	Harris, Harris Contiguous	74,157
				` '		,
TX	Texas Health Network	PCCM	FFS	1915(b)	Harris	12,280
ТХ	Texas Health Network (STAR)	PCCM	FFS	1915(b)	Atascosa, Bexar, Brazoria, Chambers, Comal, Crosby, Dallas County, Ellis, Floyd, Fort Bend, Galveston, Garza, Guadalupe, Hale, Hardin, Harris, Hockley, Jefferson County, Kendal, Lamb, Liberty, Lubbock, Lynn, Medina, Montgomery, Orange, Terry, Waller, Wilson Collin County, Dallas County, Ellis County, Hunt County, Kaufman County, Navarro County,	334,821
TX	ValueOptions	MH/SUD PIHP Mental Health	Capitation	1915(b)	Rockwall County	306,794
UT	Bear River Mental Health	PIHP	Capitation	1115,1915(b)	Box Elder, Cache, Rich	11,377
UT	Central Utah Mental	Mental Health PIHP	Capitation	1115,1915(b)	Juab, Millard, Piute, Sanpete, Sevier, Wayne	7,062
		Mental Health	•			
UT	Davis Mental Health	PIHP	Capitation	1115,1915(b)	Davis	14,708
	Faces Ocean and Manadal Handki	Mental Health	0 1: 11	4445 4045(b)	Order Frank Oracl	
UT	Four Corners Mental Health	PIHP Medical-only	Capitation	1115,1915(b)	Carbon, Emery, Grand	4,953
UT	Healthy U	PIHP	Other	1115,1915(b)	Davis County, Salt Lake County, Utah County, Weber County	26,626
UT	IHC Health Plans Inc.	PCCM	FFS	1115,1915(b)	Davis County, Salt Lake County, Utah County, Weber County	48,220
UT	Molina Health Care of Utah (Molina)	Medical-only PIHP	Other	1115,1915(b)	Davis, Salt Lake, Utah, Weber	39,619
UT	Molina Healthcare of Utah (Molina Plus)	Medical-only PIHP	Other	1115	Beaver, Box Elder, Cache, Garfield, Iron, Kane, Millard, Morgan, Piute, Rich, San Juan, Sanpete, Summit, Toole, Washington, Wayne	4,776
UT	Non-Emergency Transportation Northeastern Counseling	Transp PAHP Mental Health	Capitation	1915(b)	Statewide	161,284
UT	Center	PIHP	Capitation	1115,1915(b)	Daggett, Duchesne, Uintah	4,482
UT	Southwest Mental Health	Mental Health PIHP Mental Health	Capitation	1115,1915(b)	Beaver, Garfield, Iron, Kane, Washington	15,980
UT	Valley Mental Health	PIHP	Capitation	1115,1915(b)	Salt Lake, Summit, Tooele	74,931
UT	Wasatch Mental Health	Mental Health PIHP Mental Health	Capitation	1115,1915(b)	Utah, Wasatch	28,619
UT	Weber Mental Health	PIHP	Capitation	1115,1915(b)	Morgan, Weber	18,999

VA	CareNet	Commercial MCO	Capitation	1915(b)	Amelia County, Caroline County, Charles City County, Chesterfield County, Colonial Heights City, Cumberland County, Dinwiddie County, Essex County, Goochland County, Hanover County, Henrico County, Hopewell City, King and Queen County, King William County, Lancaster County, Lunenburg County, Mathews County, Mecklenburg County, Middlesex County, New Kent County, Nothumberland County, Nottoway County, Petersburg City, Powhatan County, Prince George County, Richmond City, Richmond County, Surry County, Sussex County, Westmoreland County	14,696
VA	Healthkeepers, Inc.	Commercial MCO	Capitation	1915(b)	Amelia County, Brunswick County, Caroline County, Charles City County, Chesterfield County, Colonial Heights City, Cumberland County, Dinwiddie County, Emporia City, Fredericksburg City, Goochland County, Greensville County, Halifax County, Hanover County, Henrico County, Hopewell City, King George County, Lunenburg County, Mecklenburg County, New Kent County, Nottoway County, Petersburg County, Powhatan County, Prince Edward County, Prince George County, Richmond City, Spotsylvania County, Stafford County, Sussex County, Westmoreland County	37,848
VA	MEDALLION	РССМ	FFS	1915(b)	Alexandria City, Alleghany County, Amherst County, Appomattox County, Arlington County, Bath County, Bedford City, Bedford County, Bland County, Botetourt County, Bristol City, Buchanan County, Buena Vista City, Campbell County, Carroll County, Charlotte County, Clarke County, Clifton Forge City, Covington City, Craig County, Culpeper County, Danville City, Dickenson County, Fairfax City, Fairfax County, Falls Church City, Fauquier County, Floyd County, Franklin County, Frederick County, Galax City, Giles County, Grayson County, Henry County, Highland County, Lee County, Lexington City, Loudon County, Lynchburg City, Manassas City, Manassas Park City, Martinsville City, Montgomery County, Norton City, Page County, Patrick County, Pittsylvania County, Prince William County, Pulaski County, Radford City, Rappahannock County, Roanoke City, Roanoke County, Rockbridge County, Russell County, Salem City, Scott County, Shenandoah County, Smyth County, Tazewell County, Warren County, Washington County, Winchester City, Wise County, Wythe County	86,017

County, Hampton City, Hanover County, Harrisonburg City, Henrico County, Hopewell City, Isle of Wright County, James City County, King and Queen County, King William County, Lancaster County, Louisa County, Lunenburg County, Madison County, Mathews County, Mecklenburg County, Middlesex County, Nelson County, New Kent County, Newport News City, Norfolk City, Northampton County, Northumberland County, Nottoway County, Orange County, Petersburg City, Pittsylvania County, Poquoson City, Portsmouth City, Powhatan County, Prince Edward County, Prince George County, Richmond City, Richmond County, Rockingham County, Southampton County, Staunton City, Suffolk City, Surry County, Sussex 1915(b) 106,652 Essex County, Gloucester County, Hampton City, Isle of Wight County, James City County, King and Queen County, King William County, Mathews County, Middlesex County, Newport News City, Northumberland County, Poquoson City, Richmond County, Surry County, 1915(b) Williamsburg County, York County 19,303 Accomack County, Chesapeake City, Franklin City, Norfolk City, Northampton County, 1915(b) Portsmouth City, Southampton County, Suffolk City, Virginia Beach City 25,341 Albemarle County, Alexandria City, Arlington County, Buckingham County, Charlottesville City, Fairfax City, Fairfax County, Falls Church City, Fauquier County, Fluvanna County, Greene County, Loudoun County, Louisa County, Madison County, Manassas City, 1915(b) Manassas Park City, Nelson County, Orange County, Prince William County 45.321 Accomack County, Albemarle County, Amelia County, Augusta County, Bedford City, Bedford County, Botetourt County, Brunswick County, Buena Vista City, Caroline County, Charles City County, Charlottesville City, Chesapeake City, Chesterfield County, Colonial Heights City, Culpeper County, Cumberland County, Dinwiddie County, Emporia City, Floyd County, Franklin City, Franklin County, Fredericksburg City, Giles County, Goochland County, Greene County, Greenesville County, Hampton City, Hanover County, Harrisonburg City, Henrico County, Henry County, Hopewell City, King George County, King William County, Lexington City, Louisa County, Lunenburg County, Madison County, Martinsville City, Mecklenburg County, Montgomery County, New Kent County, Newport News City, Norfolk City, Nothampton County, Nottoway County, Orange County, Patrick County, Petersburg City, Portsmouth City, Powhatan County, Prince Edward County, Prince George County, Pulaski County, Radford City, Richmond City, Roanoke City, Roanoke County, Rockbridge County, Rockingham County, Salem City, Southampton County, Spotsylvania 1915(b) 1115

Accomack County, Albemarle County, Amelia County, Augusta County, Brunswick County, Buckingham County, Caroline County, Charles City County, Charlotte County, Charlottesville City, Chesapeake City, Chesterfield County, Colonial Heights City, Cumberland County, Danville City, Dinwiddie County, Emporia City, Essex County, Fluvanna County, Frnaklin City, Gloucester County, Goochland County, Greene County, Greensville County, Halifax

)	County, Stafford County, Staunton City, Suffolk City, Surry County, Sussex County, Virginia B	86,253
	Statewide	87,061
)	Spokane County	1,238

Commercial

MCO

Commercial

MCO

Commercial

MCO

Commercial

MCO

Medicaid MCO

PCCM

Commercial MCO

Capitation

Capitation

Capitation

Capitation

Capitation

FFS

Capitation

1932(a)

Optima Family Care

Peninsula Health Care, Inc.

Priority Health Care, Inc.

UniCare Health Plan of

Virginia, Inc.

Virginia Premier

Asuris Northwest Health

PC PLUS

VA

VA

VA

VA

VA

VT

WA

WA	BHP Plus	Medicaid MCO Commercial	Capitation	1932(a)	Statewide	27,846
WA	Columbia United Providers	MCO	Capitation	1932(a)	Clark, Klickitat, Skamania	31,377
WA	Community Health Plans of Washington	Commercial MCO	Capitation	1932(a)	Adams, Benton, Chelan, Clark, Cowlitz, Douglas, Ferry, Franklin, Grant, Grays Harbor, Island, Jefferson, King, Kitsap, Klickitat, Lewis, Lincoln, Mason, Okanogan, Pacific, Pend Oreille, Pierce, Skagit, Skamania, Snohomish, Spokane, Stevens, Thurston, Walla Walla, Whatcom, Yakima	136,004
WA	Group Health	Medicaid MCO	Capitation	1932(a)	King, Kitsap, Pierce, Spokane	17,699
WA	Healthy Options/PCCM	PCCM	FFS	1932(a)	Statewide	4,106
WA	McKesson Health Solutions LLC	Disease Management PAHP	Capitation	1915(b)	Statewide Adams, Benton, Chelan, Clallam, Columbia, Cowlitz, Douglas, Ferry, Franklin, Garfield, Grant, Grays Harbor, Island, King, Kitsap, Kittitas, Lewis, Lincoln, Mason, Okanogan, Pacific,	122,912
WA	Molina	Commercial MCO	Capitation	1932(a)	Pend Oreille, Pierce, San Juan, Skagit, Snohomish, Spokane, Stevens, Thurston, Walla Walla, Whatcom, Whitman, Yakima	246,797
WA	Providence ElderPlace - Seattle	PACE Commercial	Capitation	PACE	King	237
WA	Regence Blue Shield	MCO	Capitation	1932(a)	Clallam, Grays Harbor, Island, King, Pacific, Pierce, San Juan, Skagit, Snohomish, Yakima	34,787
WA	Regional Support Networks	Mental Health PIHP Disease	Capitation	1915(b)	Chelan/Douglas, Clark, Grays Harbor, Greater Columbia, King, North Central, North Sound, Northeast Washington, Peninsula, Pierce, Southwest, Spokane, Thurston/Mason, Timberland	816,576
WA	Renaissance Health Care, Inc.	Management PAHP	Capitation	1915(b)	Statewide	137
WI	Abri Health Plan BadgerCare (SCHIP)	Commercial MCO	Capitation	1115	Milwaukee, Ozaukee, Waukesha	316
WI	Abri Health Plan Medicaid HMO	Commercial MCO Commercial	Capitation	1932(a)	Milwaukee, Ozaukee, Waukesha	2,180
WI	Abri Health Plan SSI	MCO	Capitation	1932(a)	Milwaukee	275
WI	Atrium Health Plan BadgerCare SCHIP	Commercial MCO	Capitation	1115	Ashland, Barron, Bayfield, Buffalo, Burnett, Chippewa, Crawford, Douglas, Dunn, Eau Claire, Grant, Jackson, Juneau, La Crosse, Monroe, Pepin, Pierce, Polk, Richland, Rusk, Sauk, Sawyer, St. Croix, Trempealeau, Vernon, Washburn Ashland, Barron, Bayfield, Buffalo, Burnett, Chippewa, Crawford, Douglas, Dunn, Eau Claire,	7,090
WI	Atrium Health Plan Medicaid HMO	Commercial MCO	Capitation	1115	Grant, Jackson, Juneau, La Crosse, Monroe, Pepin, Pierce, Polk, Richland, Rusk, Sauk, Sawyer, St. Croix, Trempealeau, Vernon, Washburn	21,395

WI	Community Care Partnership Community Care Organization	Commercial MCO	Capitation	1115	Milwaukee, Racine	399
WI	- PACE	PACE	Capitation	PACE	Milwaukee	918
WI WI	Community Health Partnership Partnership Community Living Alliance Partnership	Commercial MCO Commercial MCO	Capitation Capitation	1115 1115	Chippewa, Dunn, Eau Claire Dane	699 305
VVI	Dane County Human Services	WOO	Capitation	1113	Baile	303
WI	Department CCF Dean Health Plan Medicaid	MH/SUD PIHP Commercial	Capitation	1915(a)	Dane	125
WI	HMO Dean Health PlanBadger	MCO Commercial	Capitation	1932(a)	Dane, Jefferson, Rock, Sauk	8,229
WI	Care (SCHIP)	MCO	Capitation	1115	Dane, Jefferson, Rock, Sauk	1,711
WI	Elder Care Of Dane County - Partnership	Medicaid MCO	Capitation	1115	Dane	505
	Face the Oams	Long Term Care	·	4045(1-)	Fond du Lac County, LaCrosse County, Milwaukee County, Portage County, Richland	
WI	Family Care Group Health Cooperative Of	PIHP	Capitation	1915(b)	County	9,305
WI	Eau Claire BadgerCare SCHIP	Commercial MCO	Capitation	1115	Ashland, Barron, Bayfield, Buffalo, Burnett, Chippewa, Clark, Douglas, Dunn, Eau Claire, Jackson, Pepin, Pierce, Polk, Rusk, Sawyer, St. Croix, Taylor, Trempealeau, Washburn	3,433
WI	Group Health Cooperative Of Eau Claire Medicaid HMO	Commercial MCO	Capitation	1932(a)	Ashland, Barron, Bayfield, Buffalo, Burnett, Chippewa, Clark, Douglas, Dunn, Eau Claire, Jackson, Pepin, Pierce, Polk, Rusk, Sawyer, St. Croix, Taylor, Trempealeau, Washburn	10,905
WI	Group Health Cooperative Of South Central WI BadgerCare SCHIP	Commercial MCO	Capitation	1115	Dane	430
	Group Health Cooperative Of		·			
WI	South Central WI Medicaid HMO Health Tradition Health Plan	Commercial MCO Commercial	Capitation	1932(a)	Dane	2,681
WI	BadgerCare SCHIP	MCO	Capitation	1115	Buffalo, Crawford, La Crosse, Monroe, Trempealeau, Vernon	1,239
WI	Health Tradition Health Plan Medicaid HMO	Commercial MCO	Capitation	1932(a)	Buffalo, Crawford, La Crosse, Monroe, Trempealeau, Vernon	4,521
WI	Independent Care Health Plan SSI	Commercial MCO	Capitation	1915(a)	Milwaukee	6,754
\A/I	Managed Health Services	Madigaid MCC	Comitette	4445	Brown, Calumet, Dodge, Fond Du Lac, Green Lake, Jefferson, Kenosha, Manitowoc, Marathon, Milwaukee, Outagamie, Ozaukee, Racine, Rock, Sheboygan, Walworth,	17.400
WI	BadgerCare SCHIP	Medicaid MCO	Capitation	1115	Washington, Waukesha, Waupaca, Waushara, Winnebago, Wood	17,128

	Managed Health Services	M E : 1M00		4000()	Manitowoc, Marathon, Milwaukee, Oconto, Outagamie, Ozaukee, Racine, Rock, Shawano, Sheboygan, Taylor, Walworth, Washington, Waukesha, Waupaca, Waushara, Winnebago,	
WI	Medicaid HMO Managed Health Services	Medicaid MCO Commercial	Capitation	1932(a)	Wood	103,431
WI	SSI	MCO	Capitation	1932(a)	Milwaukee	941
WI	MercyCare Insurance Company BadgerCare SCHIP	Commercial MCO	Capitation	1115	Dane, Green, Jefferson, Rock, Walworth	1,600
WI	MercyCare Insurance Company Medicaid HMO	Commercial MCO	Capitation	1932(a)	Dane, Green, Jefferson, Rock, Walworth	7,846
WI	Milwaukee County Human Services Department Wraparound Milwaukee	MH/SUD PIHP	Capitation	1915(a)	Milwaukee	488
VVI	Network Health Plan	Commercial	Capitation	1313(a)	Brown, Calumet, Clark, Dodge, Fond Du Lac, Green Lake, Jefferson, Kenosha, Langlade, Manitowoc, Marathon, Milwaukee, Oconto, Outagamie, Ozaukee, Racine, Shawano, Sheboygan, Taylor, Walworth, Washington, Waukesha, Waupaca, Waushara, Winnebago,	400
WI	BadgerCare SCHIP	MCO	Capitation	1115	Wood	7,934
WI	Network Health Plan Medicaid HMO	Commercial MCO	Capitation	1932(a)	Brown, Calumet, Dodge, Fond Du Lac, Green Lake, Jefferson, Kenosha, Manitowoc, Marathon, Milwaukee, Outagamie, Ozaukee, Racine, Sheboygan, Walworth, Washington, Waukesha, Waupaca, Waushara, Winnebago, Wood	44,019
WI	Security Health Plan BadgerCare SCHIP	Commercial MCO	Capitation	1115	Adams, Ashland, Barron, Chippewa, Clark, Eau Claire, Forest, Iron, Jackson, Juneau, Langlade, Lincoln, Marathon, Oneida, Portage, Price, Rusk, Sawyer, Taylor, Vilas, Washburn, Waupaca, Wood	5,205
WI	Security Health Plan Medicaid HMO	Commercial MCO	Capitation	1932(a)	Adams, Ashland, Barron, Chippewa, Clark, Eau Claire, Forest, Iron, Jackson, Juneau, Langlade, Lincoln, Marathon, Oneida, Portage, Price, Rusk, Sawyer, Taylor, Vilas, Washburn, Waupaca, Wood	14,427
WI	Touchpoint Health Plan BadgerCare SCHIP	Commercial MCO	Capitation	1115	Brown, Calumet, Fond Du Lac, Green Lake, Manitowoc, Marquette, Menominee, Oconto, Outagamie, Shawano, Waupaca, Waushara, Winnebago	4,358
WI	Touchpoint Health Plan Medicaid HMO	Commercial MCO	Capitation	1932(a)	Brown, Calumet, Fond Du Lac, Green Lake, Marquette, Menominee, Oconto, Outagamie, Shawano, Waupaca, Waushara, Winnebago	17,682
WI	United Healthcare of WISSI	Commercial MCO	Capitation	1932(a)	Milwaukee	607
WI	UnitedHealthcare of WI BadgerCare SCHIP UnitedHealthcare of WI	Commercial MCO Commercial	Capitation	1115	Milwaukee, Racine, Waukesha	7,573
WI	Medicaid HMO	MCO	Capitation	1932(a)	Milwaukee, Racine, Waukesha	56,406
WI	Unity Health Insurance BadgerCare SCHIP	Commercial MCO	Capitation	1115	Dane	472
4						

Brown, Calumet, Clark, Dodge, Fond Du Lac, Green Lake, Jefferson, Kenosha, Langlade,

	Unity Health Insurance	Commercial				
WI	Medicaid HMO	MCO	Capitation	1932(a)	Dane	3,026
	Valley Health Plan	Commercial				
WI	BadgerCare SCHIP	MCO	Capitation	1115	Barron	283
	Valley Health Plan Medicaid	Commercial				
WI	НМО	MCO	Capitation	1932(a)	Barron	780
		Commercial			Boone, Clay, Fayette, Kanawha, Logan, Mingo, Pleasants, Putnam, Raleigh, Tyler, Wirt,	
WV	Carelink Health Plan	MCO	Capitation	1915(b)	Wood	26,262
	Health Plan of the Upper Ohio	Commercial			Brooke, Doddridge, Gilmer, Hancock, Harrison, Lewis, Marion, Marshall, Monongalia, Ohio,	
WV	Valley	MCO	Capitation	1915(b)	Pleasants, Preston, Ritchie, Taylor, Tyler, Upshur, Wetzel, Wirt, Wood	34,756
	Physician Assured Access					
WV	System	PCCM	FFS	1915(b)	Statewide	17,831
		Commercial			Barbour, Berkeley, Boone, Braxton, Clay, Doddridge, Fayette, Gilmer, Greenbrier, Harrison, Jackson, Jefferson, Kanawha, Lewis, Lincoln, Logan, Marion, Marshall, McDowell, Mercer, Mingo, Monongalia, Monroe, Morgan, Nicholas, Ohio, Pleasants, Pocahontas, Preston, Putnam, Raleigh, Randolph, Ritchie, Summers, Taylor, Tucker, Tyler, Upshur, Webster,	
WV	Unicare Health Plan of WV	MCO	Capitation	1915(b)	Wetzel, Wirt, Wood, Wyoming	61,735

39,113,996

Total

- Alabama Maternity Care Program⁴ entity type was changed from "Other"⁹ to Medical-only PIHP⁴. Alabama Partnership Program was incorrectly listed as operating as a 1932(a) for 2004 instead of 1915(a), voluntary.
- Arizona The State Medicaid Enrollment increase was due mainly to the growth that took place between August thru November 2004. During this time the increases were because fewer members were discontinued for failing the re-determination of eligibility process as the populations due for re-determination was spread out over 12 month period rather than the 6 month period. CA - Aids Healthcare Foundation- changed from a 1932(a) to 1915(a)
- California The Aids Healthcare Foundation program was converted from a 1932(a) to 1915(a). Medi-Cal Mental Health Care Field Test -San Mateo County (fee-for-service) ¹⁰ now operates under the same 1915(b) wavier as the Medi-Cal Specialty Mental Health program. Sharp Health Plan¹, Universal Care-San Diego¹, and Delta Dental of California⁷ no longer participate in the Medicaid program. Foundation Care⁷ is now Safeguard Dental Inc. ⁷
- Colorado Jefferson Center for Mental Health⁶, Mental Health Center for Boulder⁶, Sy-care
 Options Colorado Health Networks⁶, and West Slope Options Colorado Health Networks⁶ plans
 were terminated.
- Connecticut FirstChoice Health Plan/Preferred One² name changed to WellCare Health Plan Preferred One².
- District of Columbia DC's Medicaid Managed Care Program was converted from 1915(b) to 1932(a). The Advantage Health, Incorporated² plan was terminated.
- lowa lowa Health Solutions¹ and John Deere Health Plan¹ were terminated.
- Michigan Children's Special Health Care Services² program was terminated. Children's Choice of Michigan², Kid's Care of Michigan², and Wellness Plan¹ no longer participate in the Medicaid program.
- Minnesota Consolidated Chemical Dependency Treatment Fund (CCDTF) program will no longer be included in the managed care reports. After thoroughly evaluating the program, the State determined this program should not be included since it is technically a fee-for-service program.
- Nevada The State Medicaid Enrollment decrease was due to improvement in program management and good economy.
- New Mexico The State Medicaid Enrollment decrease was due to the combined effects of automatic closure of eligibility and 6-month recertification policies. New Mexico SALUD!
 Program converted from a 1915(b) to 1915(b)/(c).
- New York Primary Health³, Health Choice³, and Vytra¹ no longer participate in the Medicaid program.
- North Carolina Due to the implementation of their mental health program this year, the State
 was unable to determine the actual managed care enrollment because they were not able to

separate their PCCM enrollees that are also enrolled in their mental health program. Therefore, the State's managed care enrollment is based upon their PCCM and MCO enrollment.

- Ohio –Summacare¹ no longer participates in the Medicaid program.
- Oregon Tuality Health Alliance⁶ no longer participates in the Medicaid program.
- Pennsylvania Family Care Network³ no longer participates in the Medicaid program. Three Rivers Health Plan, Inc/MedPLUS¹, Three Rivers Health Plans, Inc. Voluntary¹, UPMC Health Plan./UPMC for You¹, UPMC Health Plan, Inc. Voluntary¹ were converted from Medicaid-only MCOs entity type to Commercial MCOs. LIFE- Pittsburg⁸ managed care entity changed from a Medical-only PIHP to PACE. The Managed Care Enrollment increase was due to the number of Medicaid eligibles.
- Tennessee Premier Behavioral Systems of Tennessee⁶ decrease was due to the reassignment of enrollees to the Tennessee Behavioral Health plan⁶.
- Virginia The State Medicaid Enrollment increased due to number of Medicaid eligibles.
- Washington After thoroughly evaluating the Regional Support Networks under the Integrated Mental Health Services program, the State determined that it's logical to incorporate the enrollment data for all Regional Support Networks under one managed care entity since they are all under the same contract.
- West Virginia The Physician Assured Access System (PAAS) ³ enrollment decreased from 63,475 as reported in 2004 to 17,831 reported in 2005. Two issues account for the decreased (1) due to the MCO expansion into other areas and (2) system conversions may have wiped out their PAAS enrollment, therefore, the State was unable to confirm enrollment counts.
- Wisconsin Independent Care Health Plan (iCare)¹ program is now Medicaid SSI Managed Care Program¹

¹ Commercial MCO

² Medicaid-only MCO

³ PCCM

⁴ Medical-only PIHP

⁵ Medical-only PAHP

⁶ Mental Health PIHP

⁷ Dental PAHP

⁸ PACE

⁹ Other

Medicaid Managed Care Enrollment Report Glossary as of June 30, 2005

Terms used in "Managed Care Entity" column

- Primary Care Case Management (PCCM) Provider is a provider (usually a physician, physician group practice, or an entity employing or having other arrangements with such physicians, but sometimes with such physicians, but sometimes also including nurse practitioners, nurse midwives, or physician assistants who contracts directly with the State to locate, coordinate, and monitor covered primary care (and sometimes additional services). This category also includes those PIHPs that contract with the State as "primary care case managers."
- Commercial Managed Care Organization (MCO) A Commercial MCO is a health maintenance organization, an eligible organization with a contract under §1876 or a Medicare+Choice organization, a provider sponsored organization or any other private or public organization, which meets the requirements of §1902(w). A Commercial MCO provides comprehensive services to both Medicaid and commercial and/or Medicare.
- Medicaid-only Managed Care Organization (MCO) A Medicaid-only MCO provides comprehensive services to only Medicaid beneficiaries, not to commercial or Medicare enrollees.
- Health Insuring Organization (HIO) A HIO is a managed care entity which, by law, is exempt from certain rules governing MCO program operation such as the requirement for beneficiaries to have a choice of at least two managed care entities in mandatory programs.
- Prepaid Inpatient Health Plan (PIHP) A PIHP is a prepaid inpatient health plan that provides less than comprehensive services on an at-risk or other than state plan reimbursement basis; and provides, arranges for, or otherwise has responsibility for the provision of any inpatient hospital or institutional services. {Comprehensive services are define in 42 CFR 438.2} There are several types of PIHPs that States use to deliver a range of services. For example, a Mental Health (MH) PIHP is a managed care entity that provides only mental health services.
- Prepaid Ambulatory Health Plan (PAHP) A PAHP is a prepaid ambulatory health plan that provides less than comprehensive services on an at-risk or other than state plan reimbursement basis, and does not provide, arrange for, or otherwise have responsibility for the provision of any inpatient hospital or institutional services.
 {Comprehensive services are defined in 42 CFR 438.2} There are several types of PAHPs that States use to deliver a range of services. For example, a Dental PAHP is a managed care entity that provides only dental services.
- **Program for All-inclusive Care for the Elderly (PACE)** program that provides prepaid, capitated comprehensive, health care services to the frail elderly.
- Other The structure of the managed care plan is not considered a PCCM, PIHP, PAHP, Commercial MCO, Medicaid-only MCO, HIO, or PACE.

Terms used in "Reimbursement Arrangement" Column

- **Capitation** –The managed care entity is paid for providing services to enrollees solely through capitation.
- **Fee-For-Service (FFS)** The managed care entity is paid for providing services to enrollees solely through fee-for service payments plus in most cases, a case management fee.
- Other The managed care entity is providing services to enrollees through means other than through capitation or fee-for-service reimbursements.