STATUS REPORT – PINNIPED PREDATION AND HAZING AT BONNEVILLE DAM IN 2007

Robert Stansell, Sean Tackley, and Karrie Gibbons

3/16/07

This report is the second of regular status reports on the pinniped predation and hazing activities being conducted at Bonneville Dam in 2007.

Background

This year it was determined to conduct what amounts to a maximum effort of non-lethal hazing with current tools available and within some restrictions for the use and conduct of hazing relating to fish passage issues and personnel safety concerns. In brief, the Corps has contracted USDA to conduct hazing of pinnipeds from the decks and shorelines of Bonneville Dam from dawn to dusk, seven days a week, beginning March 1 and ending May 31. Initially this was to include two hazers per shift, but USDA was unable to supply manpower to meet that requirement, so one hazer is present at most times and roams the project, although there is some overlap hours where both hazers are present. The states, NOAA, tribes, and others are participating with hazing from boats with the same schedule. Sometimes there will be two or more boats present, but typically one boat. Hazing consists of the use of crackershells, rubber bullets, and seal bombs from the boats only. When salmonid passage reaches 1000 per day, no seal bomb use will be allowed within the boat restricted zone. Other limitations on distance from fishway entrances and structures were determined and are being followed. Working as a team, the intent is to chase animals away from the face of the powerhouse and fishway and the boats can chase them out of the tailrace area.

We are also continuing our observation of predation on salmonids and sturgeon and began regular observations on January 8. Sea Lion Exclusion Devices (SLED's) were installed at Powerhouse 2 entrances on January 10, at Powerhouse 1 and B branch entrances the week of January 22, and Cascades Island today, March 9 (it had been dewatered). The Floating Orifice Gate barriers (FOG's) are to be installed in the next week or so at Powerhouse 2, but the orifices are closed, so no entry can occur. Acoustic deterrents were increased and installed and running at all fishway entrance areas by mid-January.

Preliminary Results

The first Steller sea lion (*Eumetopias jubatus*) was seen at Bonneville on December 10, 2006, the first California sea lion (*Zalophus californianus*) on January 8, 2007, and the first harbor seal (*Phoca vitulina*) on January 18, 2007. This is about one month earlier for the California sea lions to arrive than last year. We have seen as many as 9 Steller sea lions and 10 California sea lions at the dam so far in one day (February 28)(see Figure 1). Most of the California sea lions seen were also observed previous years, with a few possible newcomers.

Predation Figures

Unexpanded numbers for fish observed taken between January 8 and March 15 are: 177 salmon/steelhead (127 steelhead, 11 chinook, 40 salmonid)(see Figure 2) 352 sturgeon (55 larger than 5 feet)(see Figure 2) 8 Lamprey, 2 smolt, 202 unidentified (see Figure 2)

Hazing Impacts

Hazing actually began on February 28, for much of the day. February 28 was a practice day for hazing personnel from participating agencies, and full-time daylight hazing began on March 1.

Comparison of Week Prior to Hazing with First Week of Hazing

We compared observation data from the week prior to hazing activities (Feb. 12 – Feb. 27) with observations from the first week of hazing (Feb. 28 – Mar. 15). The previous status report compared hourly data, but we have shifted to reporting daily data. Results are outlined below.

PINNIPED ACTIVITY

Pinniped abundance before hazing began averaged 10.5 animals a day compared to 7.3 after hazing was implemented. This was most effective on Steller sea lions which are rarely seen anymore. However new California sea lions are beginning to show up now and the Chinook run is still to come.

SALMONID AND STURGEON CATCH

So far, hazing activities appear to be having a slight impact on reducing the total number of salmonids caught. As sea lions often consumed their catch at farther distances from dam structures, observers had more difficulty identifying the species of salmonid caught when hazing began. The beginning of the hazing season is coinciding with the first observed Chinook salmon (*Oncorhynchus tshawytscha*) catches at Bonneville Dam. Total catches (salmonids and unknowns) have dropped from 121 to 85 for similar periods. However, the Chinook run is just starting to show up.

Steller sea lions are the primary predators of white sturgeon (*Acipenser transmontanus*) in the Bonneville Dam tailrace (only one taken by California sea lions). As Steller sea lion numbers declined, so did sturgeon catches. Observers recorded 78 sturgeon catches in the week prior to hazing, and only 10 during the first week of hazing. Five of the 11 taken during the first two weeks of hazing were caught on the first day of hazing, Feb. 28, which was a practice day.

NO-HAZING (FEB. 12-27)

THE INITIAL OF THE PARTY OF THE	Adult Salmonids	Unknown	White Sturgeon
TOTAL	71	50	132
MEAN (Catch/Day)	4.4	3.1	8.3
STD. DEV. (Catch/Day)	2.4	2.4	5.9

Table 1. Observed total project (Powerhouse 1, Powerhouse 2, and Spillway tailraces) fish catch by pinnipeds at Bonneville Dam tailraces for Feb. 12 - 27, 2007.


HAZING (FEB. 28 - MAR. 15)

			White
	Adult Salmonids	Unknown	Sturgeon
TOTAL	60	25	11
MEAN (Catch/Day)	3.8	1.5	0.7
STD. DEV. (Catch/Day)	1.9	1.2	1.4

Table 2. Observed total project (Powerhouse 1, Powerhouse 2, and Spillway tailraces) fish catch by pinnipeds at Bonneville Dam tailraces for Feb. 28 – Mar. 15, 2007.

Summary

Preliminary observations show that hazing activities are having effects on the behavior of sea lions at Bonneville Dam. Steller sea lion presence has been dramatically reduced, resulting in substantial declines in predation on white sturgeon near the dam. Hazing has been less effective at reducing California sea lion numbers and predation, but observers and hazing personnel have reported changes in sea lion behaviors. These changes include increased travel between tailraces in response to hazing, less time spent at the surface during foraging, and less time spent close to dam structures. Chinook salmon are the primary prey item for California sea lions at Bonneville Dam, are only beginning to arrive, so it is uncertain what impact hazing might have on sea lion predation in the long-term as the run increases and more sea lions travel to Bonneville Dam.



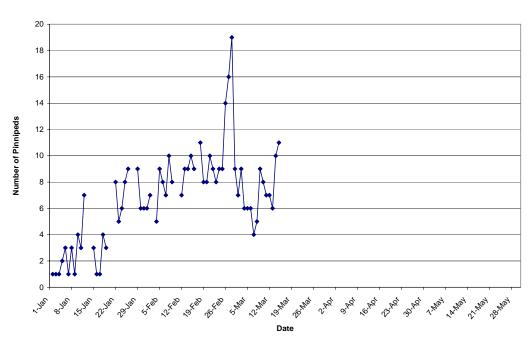


Figure 2. Daily salmonid, sturgeon, and unknown fish predation by pinnipeds.

Daily Salmonids, Sturgeon, and Unknown Fish Caught by Pinnipeds Bonneville Dam, 2007

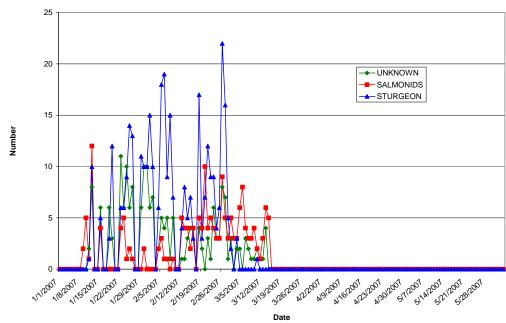


Figure 3. Sturgeon size distribution of those taken by pinnipeds.

Size Distribution of Sturgeon Caught at Bonneville Dam

