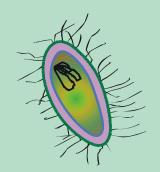
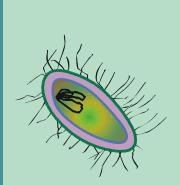
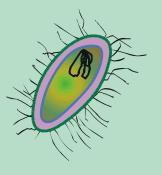
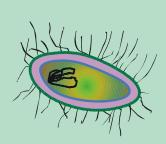
Annual Summary

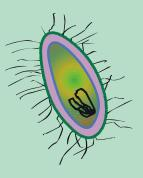


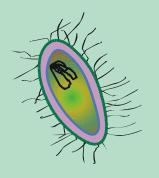
1995

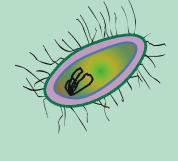


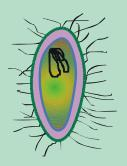


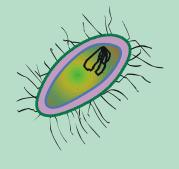














Department of Health and Human Services Centers for Disease Control and Prevention National Center for Infectious Diseases Division of Bacterial and Mycotic Diseases Foodborne and Diarrheal Diseases Branch Atlanta, GA 30333



Laboratory Confirmed *Salmonella* Surveillance Annual Summary, 1995

The Annual Summary Tabulation contains surveillance data on reported laboratory-confirmed *Salmonella* isolates in the United States for 1995. The National *Salmonella* Surveillance System collects reports of isolates of *Salmonella* from human sources from every state in the United States. This information is reported through the Public Health Laboratory Information System (PHLIS), an electronic reporting system, by the State Public Health Laboratory Directors and State and Territorial Epidemiologists to the Foodborne and Diarrheal Diseases Branch and the Biostatistics and Information Management Branch of the Division of Bacterial and Mycotic Diseases in the National Center for Infectious Diseases.

The number of isolates reported by geographical area (e.g. state) represents the state where laboratory confirmation was performed; in some instances the reporting state is not the same as the state of residence of the person from whom the isolate was obtained. For *Salmonella* serotype *Typhi*, only the first isolation in a year for each person is counted. For the Annual Summary, duplicate records are deleted.

The PDF version of this document can be viewed online at www.cdc.gov/ncidod/dbmd/phlisdata. Further information concerning the data described in this report can be obtained by contacting the Foodborne and Diarrheal Diseases Branch (404) 639-2206. For further information concerning PHLIS please contact the Biostatistics and Information Management Branch (404) 639-1364.

Nancy H. Bean, Ph.D. Chief, Surviellance & Epidemic Investigations Section Biostatistics and Information Management Branch Patricia M. Griffin, M.D. Chief, Foodborne Epidemiology Section Foodborne and Diarrheal Diseases Branch

Robert V. Tauxe, M.D., M.P.H. Chief, Foodborne and Diarrheal Diseases Branch

Division of Bacterial & Mycotic Diseases
National Center for Infectious Diseases
Centers for Disease Control and Prevention

Recommended Reference Citation:

CDC. *Salmonella* surveillance: annual summary, 1995. Atlanta, Georgia: US Department of Health and Human Services, CDC, 1995.

Single copies of Salmonella: Annual Summary 1995 are available in multiple formats from:

Centers for Disease Control and Prevention Foodborne and Diarrheal Diseases Branch Mail Stop: A38 1600 Clifton Road Atlanta, Georgia 30333 Telephone: 404-639-2206

http://www.cdc.gov/ncidod/dbmd/offices.htm

Copyright Information

All material in this report is in the public domain and may be used and reprinted without permission; citation of source is appreciated.

Copyright ©1996 Centers for Disease Control and Prevention.



TABLE OF CONTENTS

TABLE 1	1
The 20 most frequently reported <i>Salmonella</i> serotypes from human sources reported to CDC in 1995 and from nonhuman sources reported to CDC and USDA in 1995	
TABLE 2	2
Salmonella isolations from human sources by age, and sex, 1995	
TABLE 3	3
Salmonella isolations from human sources by serotype and year, 1985-1995	
TABLE 4	36
Salmonella isolations from human sources by serotype, geographic region, and state, 1995	
TABLE 5	106
Salmonella isolations from human sources by serotype and geographic region, 1995	
TABLE 6	124
Clinical <i>Salmonella</i> isolations from nonhuman sources reported to CDC and USDA by serotype and source, 1995	