

Public Assistance Mississippi

December 12, 2008

Global Report

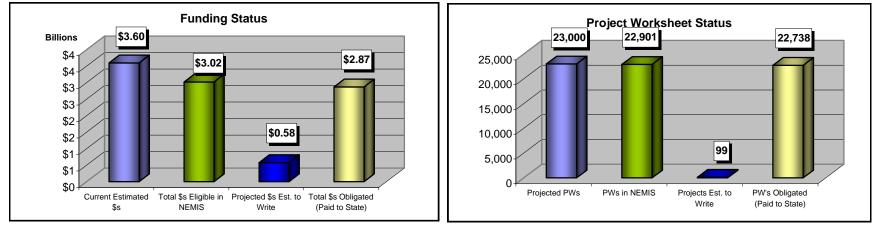
Summary of PA Funding and Project Worksheet Data

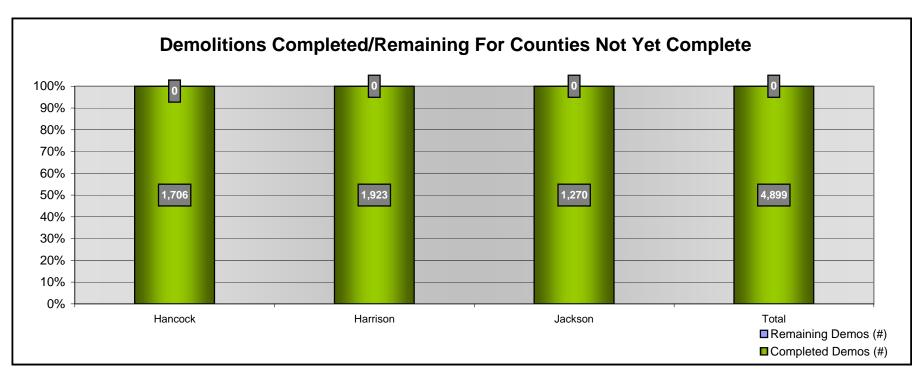
- Katrina Summary
- Katrina Debris Summary
- State Payout Summary
- Public Assistance Funding Flow/State Funding Disbursement
- Obligated Project Worksheets

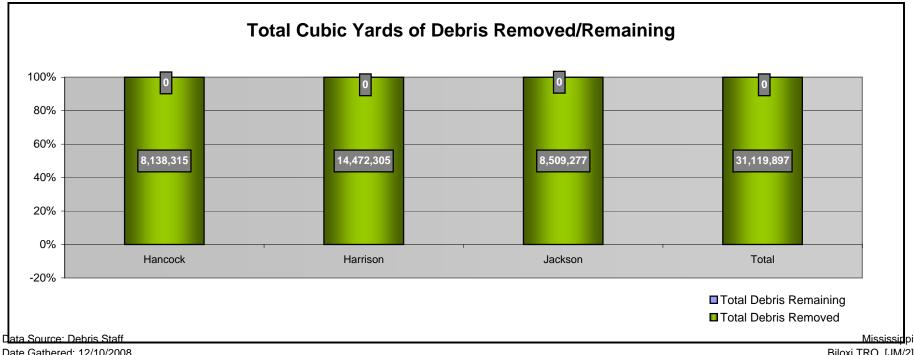
Public Assistance Project Worksheets (PWs) and Dollars

Katrina Summary

Project Worksheets (PWs)/ Dollars (\$s) Summary	Katrina	Changes Since Last Report
Projected PWs	23,000	No Change
PWs in NEMIS	22,901	31
Projects Est. to Write	99	-31
PW's Obligated (Paid to State)	22,738	1%
% PWs Obligated (of Projected)	99%	Not Applicable
% PWs Obligated (in NEMIS)	99%	Not Applicable
Current Estimated \$s	\$3,598,617,886	\$0
Total \$s Eligible in NEMIS	\$3,021,634,809	\$5,599,674
Projected \$s Est. to Write	\$576,983,077	-\$5,599,674
Total \$s Obligated (Paid to State)	\$2,871,342,429	\$10,494,380
% \$s Obligated (of Estimated)	80%	Not Applicable
% \$s Obligated (in NEMIS)	95%	Not Applicable







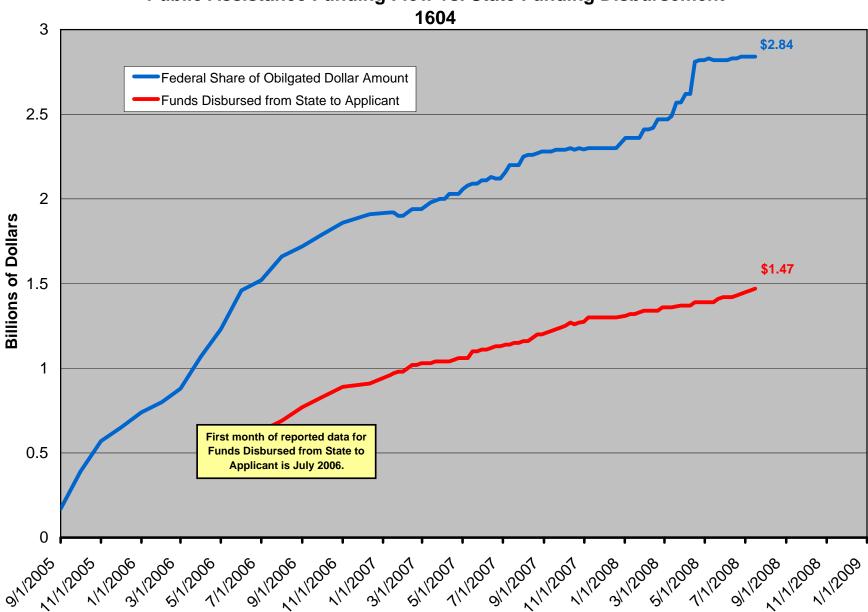
Date Gathered: 12/10/2008

Biloxi TRO, [JM/2]

State Payout Summary,12/10/2008 1604 Summary of Funds Obligated by FEMA to the State and Paid Out by the State to Applicants By Category of Work and By High Priority Counties				
Type of Work	FEMA Obligated Funds Paid to the State	State Payout (Paid to Applicants)	% Obligated Funds Paid Out By State	
Emergency Work (Cat A & B)	\$1,095,239,882	\$1,058,129,252	97%	
Permanent Work (Cat C-G)	\$1,646,323,717	\$527,172,750	32%	
Admin Costs	\$129,778,830	N/A	N/A	
SUM:	\$2,871,342,429	\$1,585,302,002	55%	

High Priority Counties	FEMA Obligated Funds Paid to the State	State Payout (Paid to Applicants)	% Obligated Funds Paid Out By State
Hancock	\$454,556,316	\$251,010,355	55%
Harrison	\$1,092,590,282	\$412,536,957	38%
Jackson	\$237,603,919	\$129,698,683	55%

Description of Damage Category Codes			
Emergency Work	Permanent Work		
Category A: Debris Removal	Category C: Roads & Bridges		
Category B: Emergency Protective Measures	Category D: Water Control Facilities		
	Category E: Public Buildings		
	Category F: Public Utilities		
	Category G: Recreational or Other		

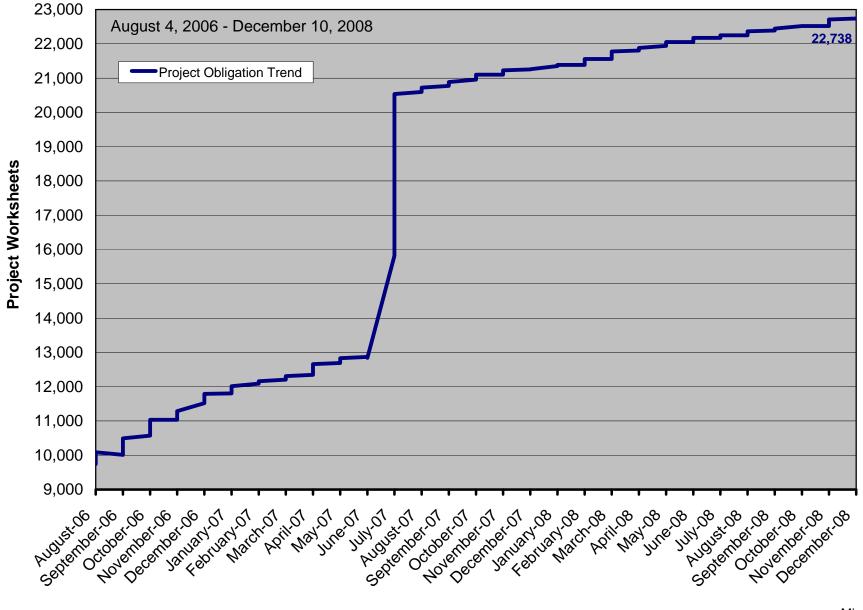


Public Assistance Funding Flow vs. State Funding Disbursement

Data Source: NEMIS State Payout Summary Date Gathered: 12/10/2008

Mississippi Biloxi TRO, [JM/5]

Obligated Project Worksheets 1604



Data Source: NEMIS Date Gathered:12/10/2008 Mississippi Biloxi TRO, [[JM/7]