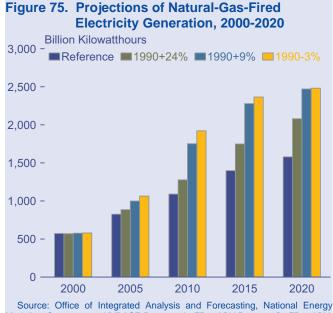
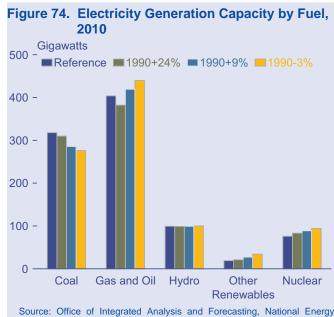


Figure 73. Projections of Coal-Fired Generating Capacity, 2000-2020 Gigawatts

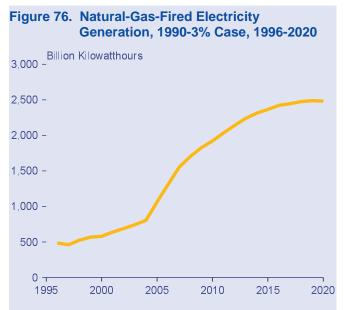
Source: Office of Integrated Analysis and Forecasting, National Energy Modeling System runs KYBASE.D080398A, FD24ABV.D080398B, FD09ABV. D080398B, and FD03BLW.D080398B.



Modeling System runs KYBASE.D080398A, FD24ABV.D080398B, FD09ABV. D080398B, and FD03BLW.D080398B.



Modeling System runs KYBASE,D080398A, FD24ABV,D080398B, FD09ABV. D080398B, and FD03BLW.D080398B.



Source: Office of Integrated Analysis and Forecasting, National Energy Modeling System run FD03BLW.D080398B.

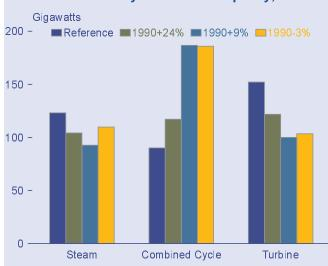


Figure 77. Projections of Natural-Gas-Fired Electricity Generation Capacity, 2010

Source: Office of Integrated Analysis and Forecasting, National Energy Modeling System runs KYBASE.D080398A, FD24ABV.D080398B, FD09ABV. D080398B, and FD03BLW.D080398B.