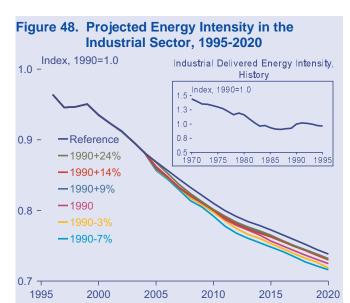
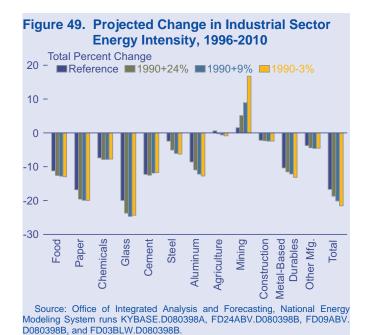
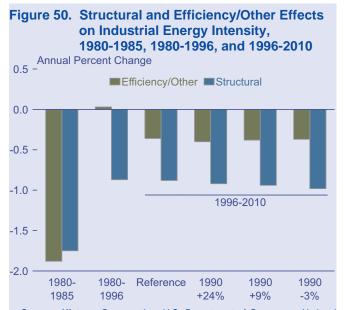


Sources: **History:** Energy Information Administration, *State Energy Data Report 1995*, DOE/EIA-0214(96) (Washington, DC, December 1997). **Projections:** Office of Integrated Analysis and Forecasting, National Energy Modeling System runs KYBASE.D080398A, FD24ABV.D080398B, FD09ABV.D080398B, and FD03BLW.D080398B.



Sources: **History:** Consumption: Energy Information Administration, *State Energy Data Report 1995*, DOE/EIA-0214(96) (Washington, DC, December 1997). Output: Constructed by Standard & Poor's DRI from U.S. Department of Commerce, "Benchmark Input-Output Accounts for the U.S. Economy, 1992: Make, Use, and Supplementary Tables," Survey of Current Business, November 1997, and predecessor benchmark tables. **Projections:** Office of Integrated Analysis and Forecasting, National Energy Modeling System runs KYBASE. D080398A, FD24ABV.D080398B, FD1998.D080398B, FD09ABV.D080398B, FD1990.D080398B, FD03BLW.D080398B, and FD07BLW.D080398B.





Sources: History: Consumption: U.S. Department of Commerce, National Technical Information Service, National Energy Accounts, PB89-187918 (Springfield, VA, February 1989). Output: Constructed by Standard & Poor's DRI from U.S. Department of Commerce, "Benchmark Input-Output Accounts for the U.S. Economy, 1992: Make, Use, and Supplementary Tables," Survey of Current Business, November 1997, and predecessor benchmark tables. Projections: Office of Integrated Analysis and Forecasting, National Energy Modeling System runs KYBASE.D080398A, FD24ABV.D080398B, FD09ABV.D080398B, and FD03BLW.D080398B.