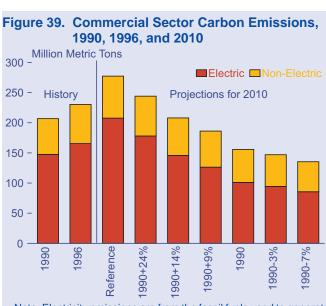
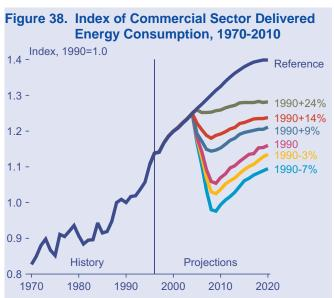
Figure 37. Changes From Reference Case **Projections of Residential Energy Consumption in Three Sensitivity** Cases, 1995-2020 Percent Change From 1990+9% Case 0 -2 -High Consumer -4 -Response -6 --8 -High **Technology** -10 -High Technology and -12 -High Consumer Response -14 ¬ 1995 2000 2005 2010 2015 2020

Source: Office of Integrated Analysis and Forecasting, National Energy Modeling System runs FD09ABV.D080398B, KYTECH.D081098C, KYBHAVE. D081098D, and KYBOTH.D081098A.

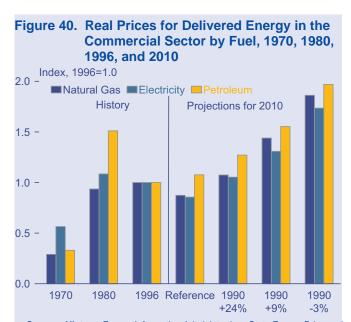


Note: Electricity emissions are from the fossil fuels used to generate the electricity used in this sector.

Sources: **History:** Energy Information Administration, *Emissions of Greenhouse Gases in the United States 1996*, DOE/EIA-0573(96) (Washington, DC, October 1997). **Projections:** Office of Integrated Analysis and Forecasting, National Energy Modeling System runs KYBASE.D080398A, FD24ABV. D080398B, FD1998.D080398B, FD09ABV.D080398B, FD1990.D080398B, FD03BLW.D080398B, FD07BLW.D080398B.

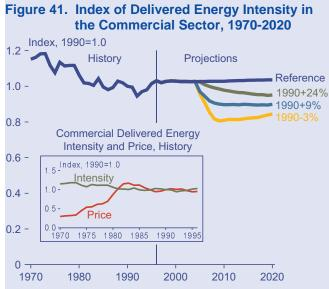


Sources: History: Energy Information Administration, State Energy Data Report 1995, DOE/EIA-0214(95) (Washington, DC, December 1997). Projections: Office of Integrated Analysis and Forecasting, National Energy Modeling System runs KYBASE.D080398A, FD24ABV.D080398B, FD1998.D080398B, FD09ABV.D080398B, FD1990.D080398B, FD03BLW.D080398B, and FD07BLW.D080398B.

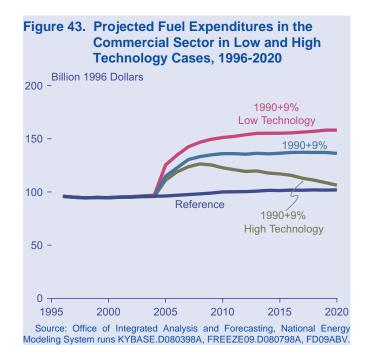


Sources: **History:** Energy Information Administration, *State Energy Price and Expenditure Report 1994*, DOE/EIA-0376(94) (Washington, DC, June 1997). **Projections:** Office of Integrated Analysis and Forecasting, National Energy Modeling System runs KYBASE.D080398A, FD24ABV.D080398B, FD09ABV.D080398B, and FD03BLW.D080398B.

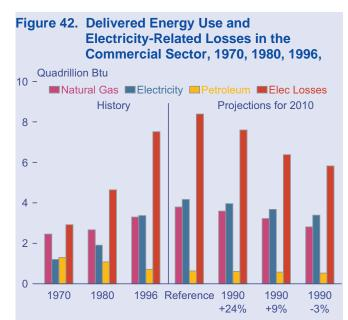
36



Sources: **History:** Energy Information Administration (EIA), *State Energy Data Report 1995*, DOE/EIA-0214(95) (Washington, DC, December 1997); EIA, *State Energy Price and Expenditure Report 1994*, DOE/EIA-0376(94) (Washington, DC, June 1997); and EIA, Commercial Buildings Energy Consumption Survey 1992 Public Use Data. **Projections:** Office of Integrated Analysis and Forecasting, National Energy Modeling System runs KYBASE. D080398A, FD24ABV.D080398B, FD09ABV.D080398B, and FD03BLW. D080398B.



D080398B, and HITECH09.D080698A.



Sources: **History:** Energy Information Administration, *State Energy Data Report* 1995, DOE/EIA-0214(95) (Washington, DC, December 1997). **Projections:** Office of Integrated Analysis and Forecasting, National Energy Modeling System runs KYBASE.D080398A, FD24ABV.D080398B, FD09ABV.D080398B, and FD03BLW.D080398B.