# **NEMS International Energy Module**

# **Model Documentation Report**

World Oil Market Petroleum Products Supply and Oxygenates Supply Components

May 2005

International, Economic, and Greenhouse Gases Division Office of Integrated Analysis and Forecasting Energy Information Administration

# TABLE OF CONTENTS

		Page
	PRE	FACE vi
1.	MO	DEL OVERVIEW 1
		IEM Design Objectives Scope of IEM Relation to Other NEMS Components
2.	STR	UCTURE OF IEM COMPONENTS
	2.1	World Oil Market (WOM)
	2.2	Petroleum Product Supply (PPS)
	2.3	Oxygenates Supply (OS)
3.	MA	THEMATICAL SPECIFICATIONS
	A. B. C. D.	World Oil Market Petroleum Product Supply Oxygenates Supply Solution Methodology

	<u>Page</u>
4. VARIABLE	ES, DATA, AND PARAMETERS
B. WOM	eter and Variable Lists Data Sources and Estimation Methods S Data Sources and Estimation Methods
APPENDICES	
Appendix A	Generation of Import Supply Curves for Crude Oils, Refined Products and Oxygenates
Appendix B	Estimation of Demand Equation Coefficients
Appendix C	Sample Input Data for Crude Oil Import Supply Curves
Appendix D	Sample Input Data for Refined Product Import Supply Curves
Appendix E	Sample Imported Petroleum by Source

# LIST OF FIGURES

	<u>Page</u>
Figure 1-1	Petroleum Allocation for Defense Districts Map
Figure 2-1	Flow Chart for IEM Module: Market Clearing With Exogenous OPEC Supply 21
Figure 2-2	2010 Motor Gasoline and Jet Fuel Import Supply Curves to PADD1 22
Figure 2-3	Flow Chart for Petroleum Products Supply Submodule 23
Figure 2-4	Methanol Import Supply Curves to PADD1, 2005, 2010, and 2015 24
Figure 2-5	Flow Chart for Oxygenates Supply Submodule

# LIST OF TABLES

	<u>Pag</u>	<u>e</u>
Table 1-1	Scope of IEM Components	4
Table 1-2	Sources of Crude Oil Demand and Supply	6
Table 1-3	Intermodule Input and Output Flows for the IEM	7
Table 2-1	Crude Oil Categories	2
Table 4-1	IEM Model Variables	3
Table 4-2	WOM Model Parameters	6
Table 4-3	Data Sources for Estimated WOM Parameters	7

## **ABBREVIATIONS & ACRONYMS**

EMF Energy Modeling Forum

GDP Gross Domestic Product

IEO International Energy Outlook

MAM Macroeconomic Activity Module

NEMS National Energy Modeling System

OECD Organization for Economic Cooperation and Development

OGSM Oil & Gas Supply Module

OMS Oil Market Simulation model

OPEC Organization of Petroleum Exporting Countries

OS Oxygenates Supply

PADD Petroleum Administration for Defense District

PMM Petroleum Market Module

PPS Petroleum Product Supply

ROW Rest-of-World

SPR Strategic Petroleum Reserve

WOM World Oil Market

WOP World Oil Price

WORLD World Oil Refining Logistics and Demand Model

## **PREFACE**

The Energy Information Administration (EIA) has developed the National Energy Modeling System (NEMS) to enhance its energy forecasting capabilities and to provide the Department of Energy with a comprehensive framework for analyzing alternative energy futures. NEMS is designed with a multi-level modular structure that represents specific energy supply activities, conversion processes, and demand sectors as a series of self-contained units which are linked by an integrating mechanism. The NEMS International Energy Module (IEM) computes world oil prices, provides a set of crude oil and refined product import alternatives for the U.S., and generates a worldwide oil supply/demand balance for each year of the forecast period. This report is a reference document for energy analysts, model users, and the public that is intended to meet EIA's legal obligation to provide adequate documentation for all statistical and forecast reports (*Public Law 93-275, section 57(b)(1)*. Its purpose is to describe the structure of the IEM. Actual operation of the model is not discussed here.

The report contains four sections summarizing the overall structure of the IEM and its interface with other NEMS modules, mathematical specifications of behavioral relationships, and data sources and estimation methods. Following a general description of the function and rationale of its key components, system and equation level information sufficient to permit independent evaluation of the model's technical details is presented. The major sections of this report are:

- Model Overview -- This section identifies the analytical issues IEM is intended to address, the general types of activities and relationships it embodies, and its interactions with other NEMS modules.
- Structure of IEM Components -- This section describes in greater detail the modeling approach adopted for each IEM component, citing theoretical or empirical evidence supporting those choices. The structure of each component is displayed with flow diagrams and fundamental assumptions about behavior or technology are highlighted.
- Mathematical Specifications -- Model equations for transforming data, representing behavioral or technological relationships, and defining market equilibrium are presented.
- Variables, Data, and Parameters -- List of model inputs and outputs with definitions, sources, units of measure. Discussion of data sources and procedures for estimating model coefficients. Cross-reference tables orienting users to the model's computer code are also presented.

These sections of the report are followed by appendices that include an IEM model abstract and an annotated copy of the IEM computer code.

The EIA contact person for questions relating to the structure or performance of the IEM is:

Mr. G. Daniel Butler U.S. Department of Energy EI-812 1000 Independence Ave., SW Washington, DC 20585

Tel: 202-586-9503

## 1. MODEL OVERVIEW

## A. IEM Design Objectives

The understanding of world oil market issues, especially the forecasting of mid to long term world oil prices, has always been a primary EIA focus. To enhance the capabilities of the NEMS to address international issues and their interaction with U.S. markets, the International Energy Module (IEM) was incorporated into the system. Components of the NEMS IEM accomplish the following:

- Calculate the average world oil price and provide supply curves for five grades of crude oil for import to the United States.
- Calculate the change in the world oil price in response to shifts in U.S. import demands.
- Provide crude oil and petroleum product supply curves with a representation of foreign supply levels and associated costs for U.S. petroleum imports. Calculate shifts in import supply curves as world oil market conditions vary.<sup>1</sup>
- Provide supply curves for U.S. imports of oxygenates (Methyl tertiary butyl ether [MTBE] and methanol).

Three separate components of the IEM have been developed to carry out these functions. The World Oil Market (WOM) component forecasts international crude oil market conditions, including demand, price and supply availability, and the effects of U.S. petroleum market on the world market. The Petroleum Product Supply (PPS) component generates supply curves for petroleum products imported into the United States. These supply curves reflect conditions in the international market, including refinery capacity, transportation costs, and the effects of U.S. demand on world markets. Finally, the Oxygenates Supply (OS) component produces supply curves for U.S. imports of MTBE and methanol.

## B. Scope of IEM

The non-U.S. coverage of oil markets is relatively limited with no representation of refined product markets. The IEM supplements these petroleum-only results in terms of both model inputs and outputs by using results from the NEMS Petroleum Market Module (PMM) and generating

<sup>&</sup>lt;sup>1</sup> In international trade economics, what is called an "import supply curve" in this report is generally referred to as the rest-of-the-world excess supply curve.

import supply curves for crude oil and refined products that are disaggregated by grade and location. The integrated NEMS formulation therefore links the demand for crude oil by refiners with end-use demands for refined products, which are in turn influenced by various measures of economic activity levels. Table 1-1 summarizes the regionality and level of detail of individual IEM components.

The world oil price (WOP) calculated in the WOM submodule is used to adjust exogenously-determined Petroleum Administration for Defense District-level (PADD) import supply curves for crude oil, refined petroleum products, and gasoline blending components (oxygenates). Figure 1-1 presents a map of the United States segregated into PADDs. World crude trade is mapped into five classes that reflect their product yield characteristics in the refinery environment. One class contains the light, low sulfur crude oils that have a relatively high yield of light products (gasoline, distillate, and jet fuel). The second class consists of medium sulfur heavy oils. The remaining classes have high sulfur content and three weight classes - light, heavy, and very heavy. A total of 14 refined product categories are covered, including gasoline blending components (MTBE, methanol, and reformulated gasoline blending stocks for oxygenated blending [RBOB]) and three grades of distillate fuels and two grades of residual fuels based on sulfur content.

While the IEM is intended to be executed as a module of the NEMS system, and utilizing its complete capabilities and features requires a NEMS interface, it is also possible to execute the WOM component of IEM on a stand-alone basis. The WOM forecasts world oil price on the basis of a market clearing given an exogenously specified OPEC output path. In addition to simultaneously forecasting prices and quantities, the WOM submodule can also be used to determine the regional production and consumption levels (and implicit trade patterns) corresponding to a user-specified world oil price path. Sensitivity analyses can be conducted to examine the response of the world oil market to changes in oil price, OPEC production capacity and demand.

To summarize, the model searches for a world oil price compatible with supply-demand equilibrium in each region. Non-OPEC world demand and supply are determined by a set of price-quantity relationships, and in equilibrium the difference between world demand and non-OPEC world supply equals OPEC production. OPEC production is determined by an exogenously specified output path. Output of a price run includes forecasts of the world oil price, OPEC production, world petroleum production and consumption, net imports by region, OPEC revenue, and spare OPEC capacity.

## C. Relation to Other NEMS Components

The IEM both uses information from and provides information to other NEMS components. It primarily uses information about U.S. supply and demand balances and provides information about market conditions in the rest of the world. It should be noted, however, that the present focus of the IEM is exclusively on the international oil market. Currently, any interactions between the U.S. and foreign regions in fuels other than oil (for example, coal trade) are modeled in the particular NEMS module that deals with that fuel. Sources of crude oil demand and supply relationships in the IEM are shown in Table 1-2.

For U.S. crude oil supply and demand, the WOM uses forecasts generated by the NEMS Petroleum Market Module (based on supply curves provided by the Oil & Gas Supply Module and demand curves from the end-use demand modules). For other non-OPEC regions, regional oil demand in a given year is determined as a function of the prevailing average world oil price, the current level of regional economic activity, and its own lagged value. Non-OPEC regional oil supply is specified as a function of the world oil price and regional supply in the previous period. The time path of OPEC production may be specified exogenously or calculated endogenously.<sup>2</sup> In addition to these behavioral relationships, regional oil demand and supply values that are determined exogenously include: (1) U.S. Strategic Petroleum Reserve fill rates or drawdown, (2) worldwide commercial stock build or withdrawal, and (3) worldwide statistical discrepancy.

The WOM subcomponent calculates world crude oil prices based on initial estimates of U.S. crude oil supply and demand volumes provided from the PMM. The resulting WOP determines the position of crude oil, refined product, and oxygenates supply curves, which are sent to the PMM to summarize the availability of imports and petroleum product prices for each year of a NEMS forecast. These supply curves are then brought into the PMM to determine the U.S. petroleum supply/demand balance that reflects a least-cost mix of domestic and foreign supplies. The resulting U.S. crude oil supply and demand quantities are then sent back to the WOM component to recalculate the WOP, which is again used to adjust crude oil and petroleum product supply curves. This iterative process continues until the WOP is stable over successive iterations, implying that the crude oil market is equilibrated both in the U.S. and, given U.S. supplies and demands, the world as a whole. Table 1-3 summarizes IEM inputs from and outputs to other NEMS modules.

strategies that attempt to achieve a targeted world oil price within a preferred price band.

<sup>&</sup>lt;sup>2</sup> OPEC behavior can alternatively be represented using a price reaction function relating percentage price changes to capacity utilization rates, with stable prices when target utilization rates are achieved. Although this formulation has been shown to be consistent with observed outcomes, its explanatory power has been greatly improved by also including changes in OPEC production capacity that are compatible with OPEC's market management

**Table 1-1. Scope of IEM Components** 

IEM Component	Reagionality	Coverage		
WOM Pricing	U.S.	Petroleum Consumption		
	U.S. Territories			
	Canada			
	Mexico			
	Western Europe			
	Japan			
	Australia/New Zealand			
	Former Soviet Union			
	Eastern Europe			
	China			
	India			
	South Korea			
	Outer Asia			
	Middle East			
	Africa			
	South and Central America			
	U.S. (50 states)	Petroleum Consumption		
	Canada			
	Mexico			
	Western Europe			
	Japan			
	Australia/New Zealand			
	Former Soviet Union			
	Russia			
	Caspian Area			
	Other FSU			
	Eastern Europe			
	OPEC			
	Asia			
	Middle East			
	North Africa			
	West Africa			
	South America			
	Other Non-OPEC			
	China			
	Other Asia			
	Middle East			
	Africa			
	South and Central America			
WOM/Pricing	Africa South and Central America	Petroleum Production		

Table 1-1 (continued). Scope of IEM Components

WOM/U.S. Imports		
		Crude Oil
		Low Sulfur Light
		Med. Sulfur Heavy
		High Sulfur Heavy
		High Sulfur, Very Heavy
PPS	PADDs	Refined Products
		Reformulated Gasoline
		Traditional Gasoline
		No. 2 Heating Oil
		Low Sulfur Diesel(500 ppm)
		Low Sulfur Residual Fuel
		Low Sulfur Residual Fuel
		Jet Fuel
		Liquefied Petroleum Gases
		Petrochemical Feedstocks
		Other Refined Products*
		Ultra Low Sulfur Diesel(15ppm)
		PADD V Reformulated Gasoline
		Blending Stocks for Oxygenated
		(RBOB)
_		
OS	PADDs	<u>Oxygenates</u>
		Methanol
		MTBE

<sup>\*</sup> Includes refinery gas, naphtha, petroleum coke, and other miscellaneous products.

Table 1-2. Sources of Crude Oil Demand and Supply

Crude Oil Crude Oil

Demand Supply

U.S. NEMS PMM NEMS PMM

Other

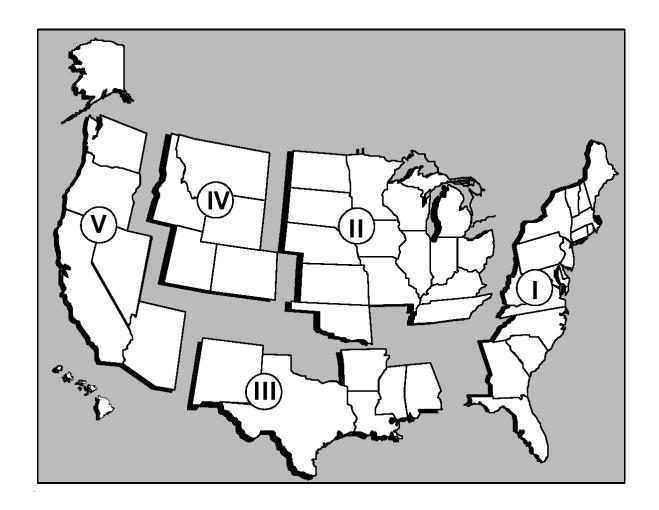
Non-OPEC Endogenous Endogenous

OPEC Not Applicable Optional

Table 1-3. Intermodule Input and Output Flows for the International Energy Module

Model Inputs	From Module	Regions
Controlling information: iteration count, time horizon, etc.	System	Not Applicable
U.S. Petroleum supply and demand	PMM	U.S.
U.S. Gross Domestic Product	MAM	U.S.
Model Outputs	To Module	Regions
World oil price	System	Not Applicable
Import supply curves for crude oil by grade	PMM	PADD
Import supply curves for refined products	PMM	PADD
Import supply curves for gasoline blending components (oxygenates)	PMM	PADD

Figure 1-1. Petroleum Allocation for Defense Districts Map



#### 2. STRUCTURE OF IEM COMPONENTS

#### 2.1 World Oil Market

## A. Background

The purpose of the World Oil Market component of IEM is to compute the prices and available quantities of crude oil for import to the U.S. under alternative worldwide energy market conditions over the 1990-2025 time period. Alternative scenarios could include policy and regulatory initiatives (such as foreign adoption of U.S. clean air standards), resource conditions (such as the declining quality of crude oil in world trade or the location of new refinery capacity), and economic growth paths (such as low, mid, and high cases).

Prior to the NEMS, *Annual Energy Outlook* forecasts have not typically contained any formal feedback mechanism between world oil price estimates and U.S. petroleum consumption and imports. World oil price trajectories have been treated simply as unalterable assumptions in each scenario. Now world oil prices are endogenously determined as a function of NEMS-determined oil supply and demand, introducing formal feedback effects to world and U.S. economic growth.

## B. General WOM Modeling Approach

The World Oil Market (WOM) submodule adopts the basic methodology of an earlier EIA oil market forecasting tool, the Oil Market Simulation (OMS) model. However, the WOM submodule is able to achieve more detailed coverage of U.S. supply and demand patterns provided through linkages with the NEMS Petroleum Market Module (PMM). The OMS model used a recursive simulation approach in which period t+1 values of endogenous variables such as oil demand and supply levels are influenced by their values in period t. Implementing this approach involves three key components of global crude oil markets: demand, non-OPEC oil supply, and OPEC production. Here the behavior and decision rules of economic agents in the oil market which determine these factors is discussed.

#### Crude Oil Demand:

U.S. crude oil demand is provided to the WOM submodule by the PMM, and is therefore exogenous to the WOM. The demand for crude oil in each non-U.S. region is endogenously determined within the WOM submodule by three factors: real income, world oil price, and demand for crude oil in the previous period. Traditional economic theory and empirical findings have shown that both income and price play an important role in determining oil consumption; income has a positive impact on demand and price has a negative impact. Price changes influence demand both directly and indirectly through their impact on levels of economic activity. The demand for oil in a previous year is called lagged demand, and is used to capture the demand adjustment process reflected in varying short-run and long-run price elasticities. Short-run demand is considered less elastic than long-run demand because the demand for petroleum products is derived from the demand for the services of energy-using capital or other end-use durables, such as automobiles, aircraft, and electric appliances. Delays in altering this energy-using capital stock limit the extent to which consumers are able to change their levels of energy consumption in the short-run. Therefore, the inclusion of lagged variables in the oil demand equation assumes that consumption will slowly adjust over time in response to a one-time change in prices, *ceteris paribus*, until a new level of demand is reached which is consistent with the new structure of relative prices.

#### Non-OPEC Oil Supply:

U.S. crude oil production is also provided to the WOM submodule by the PMM. The supply of oil from other non-OPEC regions is determined by two factors: world oil price and non-OPEC production lagged one period. Crude oil production within each region is divided into conventional and unconventional sources, with distinct supply functions and parameter values for each type of production. Conventional and unconventional supplies are both positively related to

world oil prices, subject to an upper bound set by production capacity. The incorporation of lagged production in the supply equations reflects that the supply of oil at any particular time is, in part, determined by supply during the previous period. As with oil demand, short-run supply responses to a change in oil prices is limited by the time required to invest in the new equipment required to expand production capacity (e.g., drilling rigs) and the delays inherent in adding reserves, developing wells, and extracting oil. Therefore, oil supply is more price-elastic in the long-run than in the short-run. Other things being equal, oil producers will adjust over time in response to a discrete change in prices until a new optimal level of supply is reached. Lagged supply can also be thought of as a proxy for information about oil reserves and production capacity.

#### **OPEC Production:**

Output and pricing behavior of OPEC in the IEM are exogenously specified by a time path of OPEC production based on expert judgement and/or "offline" analysis. Assumed growth rates of OPEC production may vary from year to year over the forecast period, but the level of OPEC output within any given year is independent of the WOP. (Of course, the converse does not hold since the equilibrium WOP will depend on the specified level of OPEC output.

#### World Oil Market Interactions:

The WOM submodule of IEM solves for the equilibrium world oil price (WOP) which equates world petroleum demand with the sum of non-OPEC supply and OPEC production. Changes in prices bring the world oil market into balance though three primary channels:

- The direct effect on regional demand due to world prices, where higher prices imply lower consumption and vice-versa.
- The direct effect on non-OPEC production, where a higher price stimulates increased output, all else held constant
- The indirect effect of price on consumption as it alters real income growth (the feedback effect), with higher oil prices reducing real income which, in turn, implies lower consumption since the consumption/income effect is positive, although generally inelastic.

The parameters in the non-OPEC oil demand and supply equations are estimated on the basis of forecasts from other larger models. This approach is adopted because the OMS is designed to forecast future activities in the world oil market. Models providing various inputs to the OMS model include the Short-Term Integrated Forecasting System (STIFS), the World Energy Projection System (WEPS), and the Global Insight (formerly Data Resources Incorporated) Macro Model. Details about the derivation of WOM parameter values are discussed in Section 4 of this report.

#### Crude Oil Import Supply Curves:

The equilibrium world oil price is input directly into the NEMS System module and indirectly to the NEMS PMM in the form of crude oil import supply curves, distinguished by PADD and crude oil quality as outlined in Table 2-1. Because foreign regions are represented in the IEM only as aggregate estimates of petroleum supply and demand (making no distinction as to crude oil, natural gas liquids, refined products, etc.), foreign sources of crude oil to the U.S. are represented in the form of import supply curves. A library of crude oil import supply curves are derived external to NEMS using the WORLD model (see Section 2.2B) as a function of the world oil price, the location and quality of the available world trade crude, world-scale transportation rates and bunker fuel costs, and scenario-specific assumptions. After the WOM has converged, through iterations with related components of NEMS, on a forecasted average world oil price, crude oil import supply curves will be provided to NEMS based on the information in the externally-derived library. The NEMS will be constrained to import a mix of crude oil qualities such that the average acquisition cost to domestic refiners will equal the forecasted world oil price.

Table 2-1. Crude Oil Categories for IEM Import Supply Curves.

<u>Group</u>	<u>Code</u>	Sulfur <u>Content</u>	API <u>Gravity</u>
Low Sulfur Light	S	0-0.2 0.2-0.5	25-66 32-66
Medium Sulfur Heavy	МН	0.2-1.1	21-32
High Sulfur Light	HL	0.5-1.1 1.1-1.3 1.3-1.99	32-56 30-56 35-56
High Sulfur Heavy	НН	1.3-1.99	21-35
High Sulfur Very Heavy	HV	> 0.7	< 21

## C. Flow Diagram of WOM Structure

Figure 2-1 shows the general structure of the WOM submodule, including its links with the PPS and OS submodules of IEM. Based on external assumptions and a trial price, crude oil supplies and demands for non-OPEC regions are calculated. U.S. supply and demand is provided from the NEMS PMM (using import supply relationships that are consistent with the trial price), while balances for the rest-of-world (ROW) regions are endogenously estimated using the relationships from Section 3 below.<sup>3</sup> Regional oil production and consumption levels are aggregated to obtain non-OPEC world totals, and any excess of demand over supply is assumed to be met by OPEC production. This "call on OPEC production" is then compared to the exogenously specified level of OPEC output for that period. If required OPEC output is greater than specified OPEC output, there is excess world demand for oil and the current trial price should be raised in the next iteration to dampen demand and stimulate non-OPEC oil production. The new price P'<sub>t</sub> is used to adjust the exogenously-derived import supply curves for crude oil and refined products, which in turn induce revisions in U.S. petroleum supply and demand balances. Together with revised ROW crude oil supplies and demands, these adjustments alter the residual demand for OPEC oil. If required OPEC output is under the specified level, the trial price should be

<sup>&</sup>lt;sup>3</sup> Non-OPEC world regions represented in the IEM are the U.S. (50 States and Territories), Canada, Mexico, Western Europe, Japan, Australia and New Zealand, Former Soviet Union, Eastern Europe, China, India, South Korea, Other Asia, Middle East, Africa, and South and Central America.

lowered to stimulate oil demand and reduce non-OPEC production. This process continues until the demand for OPEC output equals the specified level, indicating that both world and U.S. crude oil markets are in equilibrium at that price.

## D. Key WOM Assumptions

The WOM submodule of IEM is based on an approach to modeling international oil markets that is dependent on two key assumptions: 1) oil is the marginal fuel, and 2) OPEC produces such marginal supply at prices that inhibit any significant market penetration of new technologies. Under these assumptions, world oil prices are computed as a function of OPEC production decisions, availability of non-OPEC oil supplies, and worldwide economic growth. Under the assumption that oil is the marginal fuel, competition between oil and other fuels can be ignored since potential volumes of fuel-switching are assumed to be too small to influence prices. The second assumption means the price of oil will not rise high enough to induce the market penetration of new technologies that would reduce the demand for oil sufficiently to put downward pressure on its price.<sup>4</sup> Other assumptions which facilitate the analysis include:

- The current oil price, Gross Domestic Product (GDP) growth rates, and last year's supplies and demands are the only determinants of non-OPEC supply and demand.<sup>5</sup>
- A set of reference supplies and demands (usually specified at a constant real price throughout the forecast period).
- Price-taking behavior by all countries and regions except for OPEC.

## E. Basis of WOM Modeling Choices

Two distinct approaches are generally used to model the world oil market: recursive simulation and optimization. Both approaches assume that OPEC has significant influence on the world oil price; however, each method assumes a different basis for OPEC behavior. The rationale behind recursive simulation is the perception that there is only limited understanding of past and future energy market behavior. In optimization, OPEC is assumed to set prices in order to maximize the discounted present value of its stream of profits throughout the forecast period. Such an approach implies perfect foresight about future energy markets. That is, OPEC's output decisions are not myopically based only on their influence on current prices and revenue, but instead depend on perfect information about supplies and demands over the entire forecast horizon.<sup>6</sup>

<sup>&</sup>lt;sup>4</sup> Over time conventional oil is expected to gradually decline as the world's marginal fuel. Therefore, accounting for competition among fuels and allowing for the greater possible penetration of new technologies for coal, nuclear power, natural gas and other alternatives will become increasingly important.

<sup>&</sup>lt;sup>5</sup> This assumption does not apply to the U.S. in the IEM. In order to ensure consistency between World Oil Market results and other components of NEMS, U.S. crude oil supply and demand is taken from the NEMS Petroleum Market Module, which in turn draws inputs from the NEMS Oil & Gas Supply Module.

<sup>&</sup>lt;sup>6</sup> It is important to note that there are as many optimal *ex ante* OPEC revenue streams as there are expectations of future energy market conditions. Any given optimization is driven by a set of foresight assumptions that are highly uncertain.

A survey of current models indicates that recursive simulation is favored over optimization. Four advantages of using the recursive simulation approach are frequently cited: 1) it often does well in explaining past data, 2) it evolves from today's actual oil price, 3) forecasts change only gradually in response to parameter changes, and 4) lags can easily be incorporated into the responsiveness of supply and demand. The primary advantage of the optimization approach is that there can be a clearly defined objective for OPEC (e.g., profit maximization) rather than the somewhat *ad hoc* objectives (e.g., target capacity utilization) used in the recursive simulation approach, but this is more than offset by the requirement to assume perfect foresight.

## 2.2 Petroleum Product Supply

## A. Background

The purpose of the PPS component within the IEM is to represent the availability of foreign petroleum product supplies to U.S. markets, so that a least cost mix of domestic and imported supplies can be derived within the PMM. The PPS relies on petroleum product import supply curves obtained from the World Oil Refining, Logistics, and Demand (WORLD) Linear Programming (LP) model, a detailed international refining and transportation model depicting refinery operations, crude oil and refined product trade, and capital expansions and retirements. Since imbedding WORLD directly into the NEMS structure is currently not feasible due to its size and complexity, a set of import supply curves generated from solutions to WORLD are used to summarize global petroleum supply conditions.

Only a few international energy models provide forecasts by petroleum product type. However, these models do not simulate the petroleum refining and transportation sectors. By not modeling the refining and transportation sectors of the petroleum industry, these models cannot quantify the impacts on product prices or other factors of interest for policy analyses. They cannot assess the impact, for example, of future refinery construction, significant changes in transportation costs due to requirements for new types of vessels, or new environmental regulations that affect refinery operations or the mix of products consumed.

## B. General PPS Modeling Approach

A representation of foreign product supply levels and associated costs are incorporated in the PPS component of the IEM. This representation takes the form of petroleum product supply curves which are obtained from output generated by the WORLD LP model, and subsequently adjusted

The possibility of directly incorporating a streamlined or "reduced form" version of WORLD into the IEM has been briefly examined with only limited success.

within the PPS to reflect changes in the world oil price (WOP).<sup>8</sup> These import supply curves consist of a series of five stepped line segments, each defining a single price over a range of supply (Figure 2-2 provides representations of the 2010 import supply curves for motor gasoline and jet fuel to PADD1). PADD-specific import supply curves are generated for each of twelve refined products for each year of a NEMS forecast.

#### The WORLD LP Model:

WORLD is a 10,000 row by 50,000 column LP model which simulates the operation, technology, and economics of the international petroleum industry. The WORLD model includes numerous cost, technology, demand and logistics components, including detailed refining matrices, and is well-suited for examining the impacts on domestic refiners of environmental regulations, such as reformulated fuel specifications and other policy initiatives. It provides detailed simulations for each year of a NEMS forecast with features such as:

- <u>Crude Oils</u> provides detail on over 140 world crude oils, by nation and crude type, including SPR crudes;
- <u>Refining Technology</u> simulates and provides a detailed representation of over 60 refinery processes, including advanced technologies for reformulated gasoline, oxygenates and military fuels;
- <u>Capital Investment</u> contains factors which represent the cost of capital for refineries in each region;
- Product Formulation and Demand over 30 product types are represented, and allows product blending and quality specifications to be represented;
- <u>Transportation</u> provides comprehensive inter-regional transportation detail of crudes, petroleum products, and intermediates;
- Regional Effects numerous levels of detail are provided, including individual country, crude supply regions (EIA supply regions), refining regions (PADDs) and demand regions (Census Divisions), as well as detail on refinery types.

WORLD is solved by using the above data on crude shipping, processing, investment, blending and product shipping to satisfy specific product demands in a manner which minimizes worldwide refining and transportation costs while simultaneously meeting all system constraints, including

<sup>&</sup>lt;sup>8</sup> Again, because foreign regions are represented in the IEM only as aggregate estimates of petroleum supply and demand (making no distinction as to crude oil, natural gas liquids or refined products, for example), it becomes necessary to represent the foreign sources of refined petroleum products to the U.S. in the form of import supply curves.

shipping limits, capacity product demands.	and	operational	limits,	product	blending	specifications,	and	regional

#### Derivation of Import Supply Curves:

The primary output from WORLD to the IEM are the price-quantity arrays used to construct petroleum product import supply curves for each PADD and forecast year of the NEMS. The following steps summarize how the product import supply curves are generated by WORLD for the PPS:

- 1. Determine maximum refined product imports into the United States by assuming that no additional domestic refinery capacity is built. This is accomplished using the WORLD model for a given year and world oil price case (high, base, or low).
- 2. The WORLD model simulation in Step 1 represents one piecewise-linear step of an import supply curve for each PADD/refined product combination. Four additional steps of the import supply curves are obtained by reducing U.S. refined product demands in amounts equivalent to the remainder of a PADD's import for each refined product and using the WORLD model for each reduced-demand case.
- 3. The quantities reflected in the import supply curves are the differences between a PADD's import levels in successive simulations of the model. The prices are the marginal prices (shadow costs) from the linear programming solution.

#### Supply Curve Adjustment:

The fundamental operation conducted within the PPS component is the adjustment of the product import supply curves received from the WORLD model to reflect changes in the estimated world oil price. For a given year of a NEMS forecast, the various components of the IEM iterate with the domestic PMM in NEMS to find a WOP consistent with supply-demand balance in the domestic petroleum markets. The supply curve adjustment process consists of adding or subtracting any change in the WOP to the import product prices after model iteration. The process shifts the import product supply curves up or down by the amount of change in the WOP after each model iteration, but does not alter the shape of the supply curves. Input for this calculation (the WOP) is obtained from the WOM component of the IEM.

The PPS component passes the adjusted product supply curves to the domestic PMM which contains an initial estimate of the quantities of petroleum product and crude imports. The supply levels and costs (the supply curves) of imported products determined within the PPS are then compared to the equivalent U.S. product information in the PMM. That is, the set of product import supply curves, after being adjusted to reflect changes in the WOP, are passed to the PMM and a new U.S. supply and demand balance is achieved in response to the new prices. This iterative process continues until a least cost mix of domestic and foreign supplies is determined.

## C. Flow Diagram of PPS Model Structure

Figure 2-3 presents a flow diagram of the PPS Component of the IEM. As can be seen, the WOM component of the IEM provides the world oil price to the PPS which adjusts the import supply curves received from WORLD. This data is then passed to the PMM component of the NEMS which computes a supply/demand balance based on the new set of prices.

# D. Key PPS Assumptions

Because of its size and complexity, the WORLD model is currently precluded from being incorporated directly into the NEMS computing environment. Because the petroleum product import supply curves used within the PPS are obtained exogenously, the IEM is not a completely closed system. Incorporating the product import supply curves exogenously implies that the U.S. supply and demand assumptions in the WORLD model will never perfectly correspond to the supply and demand estimates in the IEM and NEMS as a whole. However, such discrepancies have always been found to be insignificant in the mid-term assuming business-as-usual world oil market conditions (that is, conditions under which there are no major disruptions in worldwide petroleum supplies over the forecast period).

## E. Basis of PPS Modeling Choices

Models of petroleum product supply that incorporate refinery operation and transportation costs are generally linear programming (LP) models. LPs are the model of choice in the petroleum industry because they allow refiners and distributors to optimize operations given certain production and transportation constraints. In addition, petroleum refining and transportation LPs are the best source of information on marginal costs for individual refined products. Other alternatives involve testing numerous refinery configurations to determine optimal operations before marginal costs can be calculated. The sum of individual petroleum companies' marginal costs becomes the industry supply curve, under the assumption of perfect competition.

LPs yield some measurement of the coproduction phenomenon, one of the most difficult concepts to model in the petroleum industry. In a refinery operation, more than one output is produced at a time. If gasoline is the primary product sought from a refinery run, there will also be coproduction of distillate, jet fuel, and other refined products. Similarly, the production of distillate results in the coproduction of gasoline, jet fuel, and so forth. Isolating marginal costs for any particular fuel in this system of interdependency is difficult without the use of LPs. On the other hand, the disadvantages of LPs include the large quantities of data required to support the model and the amount of computer time needed to solve it.

The key building blocks of the PPS submodule are the supply curves exogenously derived by the WORLD LP model. WORLD is an international refining and transportation LP model, which depicts the economics of worldwide refining and the international trade of crude oils and refined products. In the past, two EIA models have been used to address these issues. However, the refinery formulations of these models failed to adequately simulate the petroleum refining and transportation sectors, and did not appropriately consider environmental regulations or contain adequate structure for assessing potential expansion or retirement of existing worldwide refinery capacity. Consequently, they could not assess the impact, for example, of future refinery construction, significant changes in transportation costs due to requirements for new types of vessels, or new environmental regulations that affect refinery operations or the mix of products consumed.

WORLD can be used to calculate product supply curves under alternative assumptions about the world oil price, changes in refinery operations, and changes in transportation. It allows for additions and retirement of refineries, and changes in their operation and structure. Because of its enhanced capabilities, the WORLD model is now used to generate import supply curves for use in the NEMS. By passing these curves to the domestic PMM component of the NEMS, the PPS modeling choice now allows for an interactive, endogenous determination of the optimal level of U.S. petroleum product imports to be made within the NEMS. Because of its large size and complexity, the WORLD model cannot be directly incorporated into the NEMS.

Due to computer run-time considerations, crude oil, refined product and oxygenate imports into the U.S. are formulated as a set of piece-wise linear import supply curves. It is generally acknowledged that representations of foreign refinery operations would be a superior formulation over the import supply curves. With foreign refinery models in the NEMS, it would be possible to



## 2.3 Oxygenates Supply

## A. Background

The purpose of the OS component is to represent the costs of oxygenated fuels available for import into the U.S. The Clean Air Act Amendments of 1990 (CAA90) impose new environmental requirements on some energy sectors. One section of the law requires an increase in the oxygen content of gasoline to reduce carbon monoxide emissions, which can be accomplished by blending with oxygenates. Effective November 1992, gasoline sold in many areas of the United States during the winter must contain a minimum level (2.7 percent by weight) of oxygen. In 1995, "reformulated gasoline" requirements become effective year-round in nine urban areas. Reformulated gasoline is designed to reduce smog formation and requires a minimum oxygen level (2.0 percent by weight) in addition to other component specifications. These new requirements will increase U.S. demand for oxygenates, but the quantity of future demand is uncertain. Several alcohols and ethers can serve as oxygenates, but the ones most commonly used are ethanol and methyl tertiary butyl ether (MTBE). Methanol is also classified as an oxygenate, but it is not expected to be used directly for gasoline blending. However, it is important as a feedstock for the production of MTBE.

It should also be noted that while its environmental properties are an important determinant in the demand for MTBE, MTBE is primarily used as an additive to boost octane content, in unleaded gasolines. In this context, while U.S. lead reduction levels are largely complete, efforts in Western Europe are ongoing, and are just beginning in many other countries of the world. Consequently, the growing demand for oxygenates in the U.S., coupled with the lead reduction programs in other countries, will increase the worldwide demand for MTBE. It is unlikely that domestic production of MTBE will be sufficient to meet the growing U.S. demand, so imports will become an increasingly important source of supply.

# B. General OS Modeling Approach

The OS component of the IEM provides import supply curves for methanol and MTBE. These supply curves represent the prices associated with given quantities of methanol and MTBE that are available for import to the United States from foreign sources. The curves are developed and obtained from the WORLD LP model. Within WORLD the curves are developed from data on pricing practices for current production capacity and assumptions about pricing for new production capacity that is under construction or expected to be constructed in the future. Figure 2-4 presents an example of methanol import supply curves to PADD1 over alternative time periods.

These supply curves are used in the OS component in the same manner as described for the petroleum product supply curves in the preceding section. First, the oxygenate supply curves received from the WORLD model are adjusted to reflect changes in the WOP. These supply curves are then passed to the PMM component, where a new supply and demand balance is achieved. (The

WOP is obtained from the WOM component within the IEM). Second, the new quantities of U.S. MTBE and methanol from the PMM component imply a new WOP. The OS component again adjusts the set of oxygenate supply curves based on the new WOP calculated within the WOM. This interaction between the OS, WOM and the PMM is continued until a least cost mix of domestic and foreign oxygenates is obtained. That is, convergence is established when the import quantities (or prices) calculated in the current iteration are identical to the quantities from the prior iteration.

# C. Flow Diagram of PPS OS Model Structure

Figure 2-5 presents a flow diagram of the OS component of the IEM. As can be seen the WOM component provides the world oil price to the OS which adjusts the oxygenate import supply curves received from the WORLD LP. These adjusted curves are then passed to the PMM, and through iteration with the WOM, the PMM calculates new input prices and achieves a new U.S. supply-demand balance.

# D. Key OS Assumptions

The transportation demand module within NEMS forecasts total demand for high oxygen gasoline. The PMM will determine the quantity of oxygenates needed to satisfy that gasoline demand. The two oxygenates modeled within the OS component, MTBE and methanol, are treated as being competitive, and the PMM determines the demand for each separately.

Because of the expansion potential for the U.S. ethanol industry and the lack of commercial markets for other oxygenates, it is assumed that ethanol, ethyl tertiary butyl ether (ETBE), tertiary amyl methyl ether (TAME), and tertiary butyl alcohol (TBA) will all be supplied from domestic sources. The demand for these oxygenates is not expected to exceed domestic supply capabilities and foreign supplies are not expected to be widely available or less expensive than domestic supplies. Therefore, the IEM does not provide import supply curves for these oxygenates.

# E. Basis of OS Modeling Choices

The basis for modeling the OS component corresponds exactly to those for the PPS component. That is, WORLD can be used to calculate oxygenate supply curves under alternative assumptions about the world oil price, changes in refinery operations, changes in transportation costs and requirements, and environmental regulations. It allows for additions and retirement of refineries, and changes in their operation and structure. Because of its highly detailed nature, oxygenate import supply curves are now generated by the WORLD model for use in the NEMS. By passing these curves to the domestic PMM component of the NEMS, the OS modeling choice allows for an interactive, endogenous determination of the optimal level of U.S. petroleum product imports to be made within the NEMS.

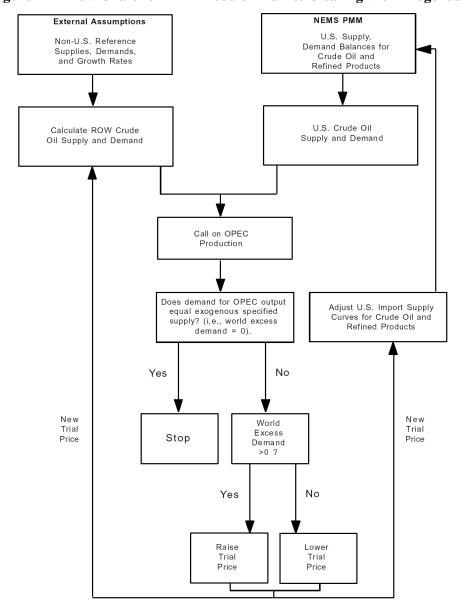
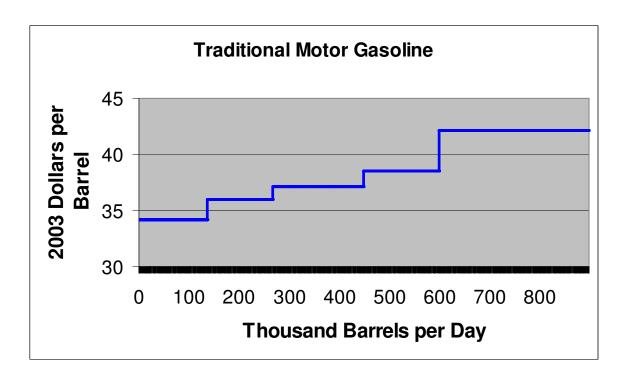


Figure 2-1. Flow Chart for IEM Module: Market Clearing with Exogenous OPEC Supply

Figure 2-2. 2010 Motor Gasoline and Jet Fuel Import Supply Curves to PADD 1



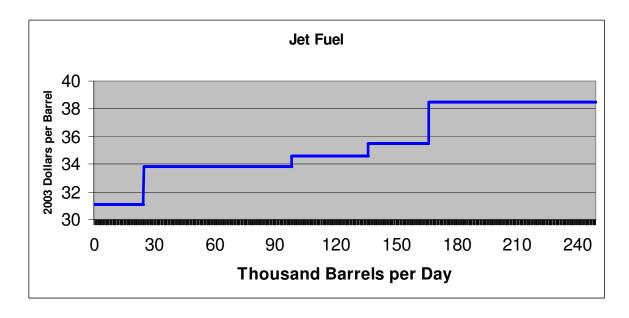


Figure 2-3. Flow Chart for Petroleum Product Supply Submodule

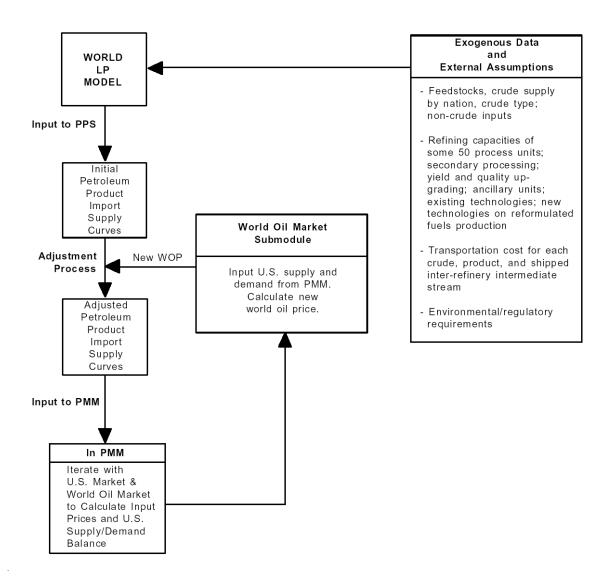


Figure 2-4. Methanol Import Supply Curves to PADD I, 2005, 2010, and 2015

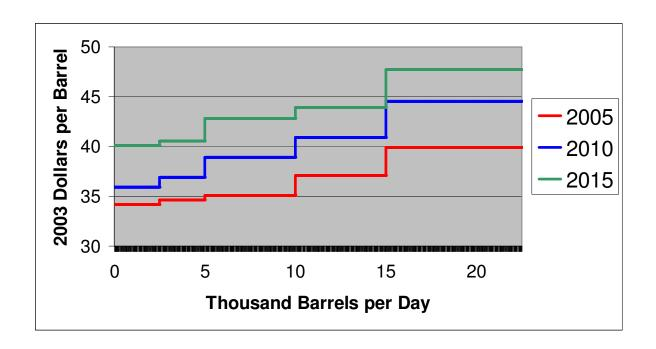
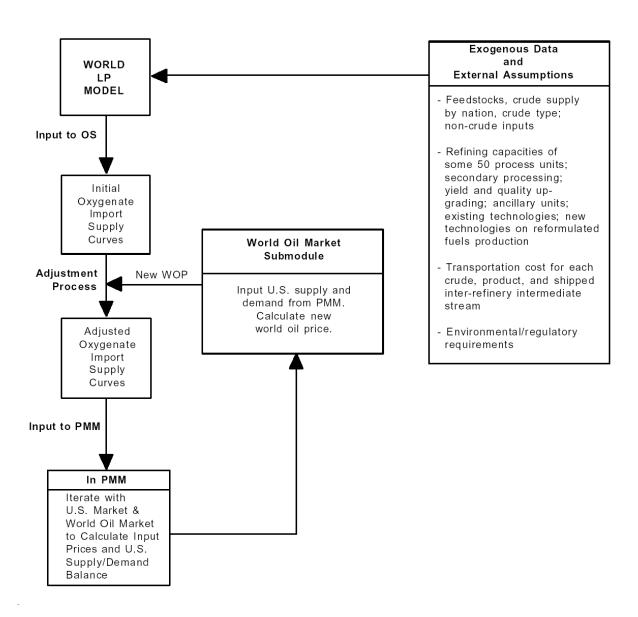


Figure 2-5. Flow Chart for Oxygenates Supply Submodule



## 3. MATHEMATICAL SPECIFICATIONS

#### A. World Oil Market

#### Crude Oil Demand:

U.S. crude oil demand is calculated within the PMM, while crude oil demand for other world regions is estimated using the following functional forms:

$$(1) D_{i,t} = RD_{i,t} \times \frac{(GDP_{i,t}/RDGP_{i,t})^{y_i}(D_{i,t-1}/RD_{i,t-1})^{a_i}(P_t/RP_t)^{b_i+f_iy_i}}{(GDP_{i,t-1}/RGDP_{i,t-1})^{a_iy_i}(P_{t-1}/RP_{t-1})^{a_if_iy_i}}$$

where the prefix R denotes reference values and

i = U.S., U.S. Territories, Canada, Mexico, Western Europe, Japan, Australia and New Zealand, Former Soviet Union, Eastern Europe, China, India, South Korea, Other Asia, Middle East, Africa, South and Central America

D = oil demand

**GDP** = gross domestic product

P = oil price = forecast year t y = income elasticity

= geometric Koyck-lag parameter

= price elasticity b f = feedback elasticity

All parameters and variables except for the oil price P are region specific in all equations for non-OPEC oil demand and supply, although common parameter value assumptions may be adopted for all regions or a subset of regions. Note that the composite price coefficient b + fy reflects that the demand impact of price changes occurs through two channels. The coefficient b represents the usual substitution and income effects resulting in movement along a demand curve in traditional microeconomic theory. The coefficient f reflects the feedback effect arising because higher prices also reduce income, and multiplying this by the income elasticity to obtain the product fy captures

the effect of income feedbacks on prices.9

#### Non-OPEC Crude Oil Supply:

Total crude oil supply is divided into conventional and unconventional output, with distinct parameter values in the supply functions for each type of production. U.S. crude oil supply is calculated within the PMM (based on supply curves constructed within the Oil and Gas Supply Module), while crude supply for other regions is estimated using the following functional forms:

(2a) 
$$S_{i,t}^{c} = RS_{i,t}^{c} \times (S_{i,t-1}^{c}/RS_{i,t-1}^{c})^{d_i} \times (P_t/RP_t)^{e_i}$$

(2b) 
$$S_{i,t}^{u} = RS_{i,t}^{u} \times (S_{i,t-1}^{u}/RS_{i,t-1}^{u})^{g_i} \times (P_t/RP_t)^{h_t}$$

$$(2c) S_{i,t} = S_{i,t}^{c} + S_{i,t}^{u}$$

where R, P, and t are defined as before and

 i = U.S., Canada, Mexico, Western Europe, Japan, Australia and New Zealand, Former Soviet Union, Eastern Europe, China, Other Asia, Middle East, Africa, South and Central America

S<sup>c</sup> = conventional oil supplies (includes crude oil, natural gas liquids, other liquids, and refinery processing gain)

S<sup>u</sup> = unconventional oil supplies (includes extraction from oil sands, ultra-heavy oils, shale oil, gas-to-liquids, and coal-to-liquids)

S = total non-OPEC liquids supply

d = geometric Koyck-lag conventional supply parameter

g = geometric Koyck-lag unconventional supply parameter

e = price elasticity of conventional supply

h = price elasticity of unconventional supply

#### Oil Market Equilibrium:

<sup>&</sup>lt;sup>9</sup> See Section 2.1B and "The Oil Market Simulation Model: Model Documentation Report" (System Sciences, Inc. for EIA, 1985) for further details on the model specification.

Equilibrium in the world market for crude oil requires that world oil demand equal the sum of supplies from non-OPEC conventional sources, non-OPEC unconventional sources, and OPEC production:

(3) 
$$\sum_{i} D_{i,t} + \Delta Stock_{t} = \sum_{i} S_{i,t} + OPEC_{t} + Disc_{t}$$

where D and S are defined as before and

 $OPEC_t = OPEC production$ 

 $\Delta$ Stock = change in oil inventories (> 0 implies stock build)

Disc = residual term

#### Crude Oil Import Supply Curve Adjustment:

Output from the WOM submodule is linked to the PMM via a set of crude oil import supply curves, which are externally derived from the WORLD LP model based on an assumed initial oil price. Crude oil import supply curves are distinguished by crude oil grade (see Table 2-1) and PADD location. In order to reflect changes in the WOP forecasted by the IEM, the price associated with each import supply quantity is adjusted by the difference between the current equilibrium price and its initial value:

(4) 
$$IMCRSC_{i,j,t} = (IMCRSC_{i,j,t} + Offset) / Deflator$$

where t is defined as before, and

IMCRSC = price component of the imported crude oil supply curve

i = crude oil grade

i = PADD

Offset = the difference between the NEMS forecasted price and the initial price

derived by the WORLD model

Deflator = GDP price deflator used for adjusting IEM prices to some other year's real

prices used by other modules within the NEMS.

## B. Petroleum Product Supply

### Petroleum Product Import Supply Curve Adjustment:

Within the PPS component of the IEM, petroleum product import supply curves are adjusted to reflect changes in the WOP during each iteration of the model until equilibrium supply-demand conditions are met. The adjustment process shifts import product supply curves up or down, but does not alter their shape (slope) after each iteration of the model. For example, if the WOP increases during model iteration to reflect new supply-demand conditions, this price increase is fully added to the product supply curves. This process is done for each of twelve refined products for each of five PADDs, and for each year of the model forecast. Refined product import supply curves are adjusted in the following manner within the PPS:

(5) 
$$IMPPSC_{i,i,t} = (IMPPSC_{i,i,t} + Offset) / Deflator$$

where t is defined as before, and

IMPPSC = price component of the imported refined product supply curve

i = refined product type

j = PADD

Offset = the difference between the NEMS forecasted price and the initial price

derived by the WORLD model

Deflator = GDP price deflator used for adjusting IEM prices to some other year's real

prices used by other modules within the NEMS.

## C. Oxygenates Supply

#### Methanol and MTBE Import Supply Curve Adjustment:

Within the OS component, methanol and MTBE import supply curves are adjusted to reflect changes in the forecasted WOP during each iteration of the IEM in the same manner as refined petroleum products are adjusted within the PPS. The adjustment process for oxygenates shifts these curves up (or down), but does not alter their shape. For example, if the current WOP increases, this price increase is fully added to the oxygenate supply curves. This process is done for methanol and MTBE for each of five PADDs, and for each year forecasted. The adjusted oxygenate import supply curves are calculated in the following manner within the OS:

(6) 
$$IMOXSC_{i,j,t} = (IMOXSC_{i,j,t} + Offset) / Deflator$$

where t is defined as before, and

IMOXSC = price component of the imported oxygenates supply curve

i = oxygenate type

j = PADD

Offset = the difference between the NEMS forecasted price and the initial price

derived by the WORLD model

Deflator = GDP price deflator used for adjusting IEM prices to some other year's real

prices used by other modules within the NEMS.

## D. Solution Methodology

The WOM module projects annual world oil prices and associated worldwide petroleum supply/demand balances. The solution algorithm in the model solves for the price at which the demand for OPEC oil (total demand less non-OPEC supply) intersects either the exogenously specified OPEC production path or the price-reaction function. A standard iterating procedure, the Newton-Raphson algorithm, is used to search for a price  $P^*$  at which total demand D = f(P) less non-OPEC supply S = g(P) equals the level of OPEC output  $X^{10}$ . The level of OPEC output can be determined from either the exogenously specified production path or the inverse  $X = h^{-1}(P)$  of the price reaction function.

The starting point for the algorithm is a set of reference quantities and prices. The reference price path is a projection that assumes prices remain constant in real terms throughout the forecast period. The reference quantities are derived using equations in the OMS model as a function of this assumed reference price path. These resulting reference values are projections of oil supply and demand that are consistent with historically observed quantities, world oil prices, GDP levels, and exchange rates. Each iteration gets closer to the solution, by adjusting the current estimate of the solution price up or down. It stops searching when the next adjustment to the price would be less than one-half cent.

#### Solution Method for Price Run:

The sequence of steps for obtaining an WOM price run solution is:

(a) User provides period t-1 historical values and reference paths of oil demand, supply, and GDP for each region.

Such solution techniques are discussed in *Mathematical Applications of Electronic Spreadsheets* by Deanne E. Arganbright (McGraw Hill, 1985). Here f, g, and h refer to functions and are unrelated to the parameters f and g in Section 3A.

- (b) User provides commercial and strategic inventory supplies as well as an assumed statistical discrepancy.
- (c) Based on a trial price, Equations (1) and (2c) are used to compute non-OPEC oil supplies and demands, with (2a) and (2b) substituted into (2c).
- (d) The difference between (1) and (2c) equals world excess demand, which is the call on OPEC production.
- (e) When an exogenous OPEC output path is specified, the demand for OPEC output from step (d) is compared to that level. If the call on OPEC output is greater (less) than OPEC supply, the trial price is raised (lowered) and steps (a)-(d) are repeated. If the call on OPEC output equals OPEC supply, the world oil market is in equilibrium at that price and the search process stops.

#### Solution Method for Production Run:

The sequence of steps for obtaining an OMS production run solution is:

- (a) User provides annual world oil prices over forecast period.
- (b) Assumed prices are substituted in Equations (1) and (2) to obtain annual regional non-OPEC production and demand.
- (c) User provides OPEC demand and commercial and strategic inventory supplies.
- (d) Regional demands are summed to obtain world demand.
- (e) Regional production levels are summed to obtain non-OPEC world production.
- (f) OPEC production is figured as the difference between world demand and non-OPEC world production, as implied by Equation (3).

## 4. VARIABLES, DATA, AND PARAMETERS

### A. Variable and Parameter Lists

A complete listing of variables and parameters for each of the IEM submodules is provided in Tables 4-1 and 4-2, respectively.

### B. WOM Data Sources and Estimation Methods

#### Estimation of Demand and Supply Functions:

In principle, the parameters of the foreign non-OPEC crude oil demand and supply functions represented by Equations (1), (2a), and (2b) could be estimated in a conventional fashion by applying regression analysis to a set of historically observed data. However, the values of these coefficients should also be consistent with the projections of macroeconomic activity, energy demand and supply, and domestic and international energy prices generated by other forecasting models. Therefore, the relevant oil demand and supply elasticities are derived using the results of simulations of such large-scale energy and macroeconomic models. The foreign-region coefficient estimates are calibrated to simulations of the World Energy Projection System (WEPS) and the Global Insight (formerly Data Resources Incorporated) macroeconomic model. These data sources, including values of U.S. functions in stand-alone mode, are listed in Table 4-3.

### C. PPS/OS Data Sources and Estimation Methods

Both the PPS and OS subcomponents of the IEM receive external input data from the WORLD LP model. The PPS receives price and quantity import data for ten refined products for each PADD, while the OS receive methanol and MTBE price and quantity import data for each PADD. These data are used to construct petroleum product and oxygenate import supply curves which are used by the PPM module of the NEMS to derive a supply/demand balance.

The OMS model, which is the predecessor of the WOM component of the IEM, was formerly operated on a stand-alone basis with U.S. oil demand and supply functions analogous to (1) and (2). The U.S. coefficient estimates of these functions were calibrated to simulations of the Short-term Integrated Forecasting System (STIFS), the Intermediate Future Forecasting System (IFFS), and the Data Resources, Inc. (DRI) macroeconomic model. Since the IEM now receives U.S. supply and demand data from the PMM, equations (1) and (2) no longer apply to the U.S. when the IEM is executed as a component of NEMS. However, the original specification can be retained if it is desired to run the IEM independently of other NEMS modules.

**Table 4-1. IEM Model Variables** 

World	Oil	Market	Component
-------	-----	--------	-----------

<u>Variable</u>	<u>Definition</u>	<u>Type</u>
$\mathbf{P}_{\mathrm{t}}$	World Oil Price	Endogenous
$\mathbf{D}_{\mathrm{i},\mathrm{t}}$	Demand for Oil	Endogenous
$RD_{i,t}$	Reference Demand for Oil	Exogenous
$RS_{i,t}$	Reference Oil Production	Exogenous
$GDP_{i,t}$	Gross National Product	U.S., Endogenous to NEMS (from Macroeconomic Module)
		Non-U.S., Exogenous
$S_{i,t}$	Total Oil Production	Endogenous
$S_{\mathrm{c,i,t}}$	Conventional Oil Production	Endogenous
$S_{\mathrm{u,i,t}}$	Unconventional Oil Production	Endogenous
$\mathbf{D}_{\mathrm{O,t}}$	Demand for OPEC Oil	Endogenous
POPEC	OPEC Oil Production	Endogenous
CU	OPEC Capacity Utilization	Endogenous
$Z_{t}$	Percent Change in P <sub>t</sub> from P <sub>t-1</sub>	Endogenous
$Q\_IMCR_{j,k,t}$	Crude Import Quantity Array	Exogenous
$P\_IMCR_{j,k,t}$	Crude Import Price Array	Exogenous
Offset	Difference between current WOP forecast (multiplied by a deflator) and initial oil price (in constant dollars)	Endogenous

**Table 4-1. IEM Model Variables (continued)** 

\_\_\_\_\_

# Petroleum Product Supply & Oxygenate Supply Components

<u>Variable</u>	<u>Definition</u>	<u>Type</u>
$P_t$	World Oil Price	Endogenous
Offset	Difference between current WOP forecast (multiplied by a price deflator) and initial oil price (in constant dollars)	Endogenous
$\mathbf{IMRGSC}_{\mathbf{j},\mathbf{t}}$	Reformulated Gasoline Import Supply Curve (price and quantity array)	Exogenous
$\mathbf{IMGSSC}_{j,t}$	Traditional Gasoline Import Supply Curve (price and quantity array)	Exogenous
$\mathbf{IMMDSC}_{j,t}$	No. 2 Heating Oil Import Supply Curve (price and quantity array)	Exogenous
$IMLDSC_{j,t}$	Low Sulfur Diesel (500 ppm) Import Supply Curve (price and quantity array)	Exogenous
$\mathrm{IMLRSC}_{\mathrm{j,t}}$	Low Sulfur Residual Fuel Import Supply Curve (price and quantity array)	Exogenous
$\mathbf{IMHRSC}_{j,t}$	High Sulfur Residual Fuel Import Supply Curve (price and quantity array)	Exogenous
$\mathbf{IMJFSC}_{j,t}$	Jet Fuel Import Supply Curve (price and quantity array)	Exogenous
$\mathbf{IMLPSC}_{j,t}$	Liquefied Petroleum Gases Import Supply Curve (price and quantity array)	Exogenous
$IMPFSC_{j,t}$	Petrochemical Feedstock Import Supply Curve (price and quantity array)	Exogenous
$\text{IMOTSC}_{j,t}$	Other Refined Products Import Supply Curve (price and quantity array)	Exogenous

**Table 4-1. IEM Model Variables (continued)** 

<u>Variable</u>	<u>Definition</u>	<u>Type</u>
$\mathrm{IMXGSC}_{\mathrm{j},\mathrm{t}}$	PADD V Reformulated Gasoline Blending Stocks for Oxygenated Blending (RBOB) Import Supply Curve (price and quantity array)	Exogenous
$\mathbf{IMOTSC}_{\mathbf{j},\mathbf{t}}$	Ultra Low Sulfur Diesel (15 ppm) Import Supply Curve (price and quantity array)	Exogenous
$\text{IMMESC}_{j,t}$	Methanol Import Supply Curve (price and quantity array)	Exogenous
$IMMTSC_{j,t} \\$	MTBE Import Supply Curve (price and quantity array)	Exogenous

#### Units of measure:

Oil quantities = millions of barrels per day (MMB/D)
Oil prices = real dollars per barrel
Incomes = real dollars
Petroleum product import quantities = millions of barrels
Petroleum product import prices = real dollars per barrel

For all demand-related variables, the subscript t is a time index in annual increments (e.g., t-1 denotes last year), the subscript i distinguishes consumption regions (U.S. [50 States], U.S. Territories, Canada, Mexico, Western Europe, Japan, Australia and New Zealand, Former Soviet Union, Eastern Europe, China, India, South Korea, Other Asia, Middle East, Africa, South and Central America), while the subscript j distinguishes PADDs, and the subscript k denotes products.

For all supply-related variables, the subscript t is a time index in annual increments (e.g., t-1 denotes last year), the subscript i distinguishes production regions (U.S. [50 States], Canada, Mexico, Western Europe, Japan, Australia and New Zealand, Russia, Caspian Area, Other FSU, Eastern Europe, China, Other Asia, Middle East, Africa, South and Central America, OPEC Asia, OPEC Middle East, OPEC North Africa, OPEC West Africa, OPEC South America), while the subscript i distinguishes PADDs, and the subscript k denotes products.

\_\_\_\_\_

#### **Table 4-2. WOM Model Parameters**

D-----

For all demand-related parameters, the subscript t is a time index in annual increments (e.g., t-1 denotes last year), the subscript i distinguishes consumption regions (U.S. [50 States], U.S. Territories, Canada, Mexico, Western Europe, Japan, Australia and New Zealand, Former Soviet Union, Eastern Europe, China, India, South Korea, Other Asia, Middle East, Africa, South and Central America).

For all supply-related parameters, the subscript t is a time index in annual increments (e.g., t-1 denotes last year), the subscript i distinguishes production regions (U.S. [50 States], Canada, Mexico, Western Europe, Japan, Australia and New Zealand, Russia, Caspian Area, Other FSU, Eastern Europe, China, Other Asia, Middle East, Africa, South and Central America, OPEC Asia, OPEC Middle East, OPEC North Africa, OPEC West Africa, OPEC South America).

D - C: -: 4: - --

<u>Parameter</u>	<u>Definition</u>
Demand Functions:	
$\mathbf{b_i}$	Price elasticity of oil demand
$\mathbf{y}_{\mathbf{i}}$	Income elasticity of oil demand
$\mathbf{a}_{\mathrm{i}}$	Koyck-lag demand parameter
$\mathbf{f_i}$	Demand feedback elasticity
Supply Functions:	
$e_{i}$	Price elasticity for conventional oil supply
$\mathbf{h_i}$	Price elasticity for unconventional oil supply
$\mathbf{d}_{\mathbf{i}}$	Koyck-lag parameter for conventional supply
$\mathbf{g}_{\mathrm{i}}$	Koyck-lag parameter for unconventional supply
i, j	Parameters of OPEC price reaction function

See "The Oil Market Simulation Model: Model Documentation Report" (System Sciences, Inc. for EIA, 1985) for details on parameter definitions and values.

\_\_\_\_\_

#### Table 4-3. Data Sources for Estimated WOM Parameters

#### ■ Short-Term Integrated Forecasting System (STIFS)

The STIFS short-term energy balance projections underlying <u>Annual Energy Outlook</u> nearterm forecasts are the source of implied short-term (one-year) elasticities of crude oil demand with respect to price, holding all other demand determinants constant.

#### ■ The National Energy Modeling System (NEMS)

NEMS produces domestic energy balances for low, mid, and high world oil price scenarios and, for the mid-price trajectory, both high and low income runs to evaluate sensitivities to variation in income. The three price and two income scenarios provide domestic oil supply/demand and one-year price and income elasticities of demand.

### ■ The World Energy Projection System (WEPS)

The WEPS outputs for the *International Energy Outlook* are also based on three price and two income sensitivity cases. Mid- to long-term price/income sensitivities of demand were obtained for Canada, Mexico, Western Europe, Japan, Australia and New Zealand, Former Soviet Union, Eastern Europe, China, India, South Korea, Other Asia, Middle East, Africa, South and Central America. Supply elasticities were also obtained for Canada, Mexico, Western Europe, Japan, Australia and New Zealand, Russia, Caspian Area, Other FSU, Eastern Europe, China, Other Asia, Middle East, Africa, South and Central America, OPEC Asia, OPEC Middle East, OPEC North Africa, OPEC West Africa, OPEC South America.

# The Global Insight (formerly Data Resources Incorporated) Domestic and International Macroeconomic Activity Models

These models were used to estimate the effects of varying world oil price levels on total economic activity (i.e., energy-economy feedback effects).

<u>Note</u>: In addition to these sources, model users have the discretion to specify alternative elasticities.

### APPENDIX A

## Generation of Import Supply Curves for Crude Oils, Refined Products, and Oxygenates

The representation of the world oil market in the National Energy Modeling System (NEMS) includes a long-term outlook relating to oil prices, worldwide macroeconomic activity, worldwide oil demand, assumptions concerning the expansion of Organization of Petroleum Exporting Countries (OPEC) oil production capacity, and non-OPEC oil supply. Not included in the world oil market representation in the NEMS is an explicit representation of the worldwide refining industry or the worldwide trade of crude oils and refined products. While an embedded worldwide refinery and transportation methodology was given some consideration during NEMS development, the additional model size, complexity, and data requirements made such an idea impractical.

For comprehensive issues relating to worldwide refining and trade, the Energy Information Administration (EIA) traditionally uses the World Oil Refining, Logistics, and Demand (WORLD) model (see EIA Model Documentation: WORLD Reference Manual, DOE/EIA-M058, March 14, 1994, Version 1.1). The WORLD model is a large-scale linear programming formulation of the world oil market. Since the levels and composition of petroleum imports to the United States has always been a critical area of interest, the decision was made to use the robust formulation of the WORLD model for the purpose of generating import supply curves for crude oils, refined products, and oxygenates. A library of import supply curves are derived external to the NEMS using the WORLD model. Each point on a supply curve is a function of year, world oil price, type of import, import level, and destination of import. Each point on a supply curve represents a complete run of the WORLD model. Over 1400 WORLD model runs are required to generate a complete set of import supply curves.

The intent of the generation of supply curves is to provide the NEMS with a flexible set of alternatives concerning crude imports versus product imports, import volumes, and import sources. For each import supply curve, a maximum import volume is provided based on analytical judgment. The import volume is segmented into three equal parts that define the three piece-wise linear steps of the import supply curve. For example, if the maximum gasoline import for PADD I is expected to be no greater than 330 thousand barrels per day in 2005, the three levels of import on the three piece-wise linear steps would be 110, 220, and 330 thousand barrels per day. Three runs of the WORLD model yield three unique gasoline prices associated with the three respective import volumes. The gasoline prices are the marginal prices off of the demand balance row for gasoline in PADD I. The import volumes across the three steps are achieved by varying gasoline demand in PADD I. As might be expected, the pressure on the world oil market to produce additional volumes of

gasoline for import into PADD I yields a traditional upward-sloping supply curve (see Figure 2.2). A similar methodology is used for generating the import supply curves for crude oils and oxygenates. All marginal costs are a function of the world oil price, transport costs (either tanker or pipeline), refining costs, and any costs associated with investment (additions to refining or tanker capacity).

An important advantage to using a detailed oil market model such as WORLD is the ability to backtrack once the NEMS has selected a set import supply curves. Using the NEMS selections, it becomes possible to backtrack through the WORLD model simulations in order to identify the sources of imported petroleum to the United States (see Appendix E).

### APPENDIX B

## **Estimation of Demand Equation Coefficients**

The parameters of the foreign oil demand function presented by Equation (1) were estimated by applying nonlinear regression analysis to a set of historically observed data for 1970-1997. The parameters to be estimated were a (the demand lag coefficient), b (the price elasticity), f (the feedback elasticity), and y (the income elasticity). In order to explain why nonlinear regression analysis was used it is necessary to briefly review the linear regression model.

$$(1) D_{i,t} = RD_{i,t} \times \frac{(GDP_{i,t}/RDGP_{i,t})^{y_i}(D_{i,t-1}/RD_{i,t-1})^{a_i}(P_t/RP_t)^{b_i+f_iy_i}}{(GDP_{i,t-1}/RGDP_{i,t-1})^{a_iy_i}(P_{t-1}/RP_{t-1})^{a_if_iy_i}}$$

Linear regression provides estimates and other inferential results for the parameters  $\beta = (\beta_1, \beta_2, \dots, \beta_p)^T$  in the model

$$Y_n = \beta_1 x_{n1} + \beta_2 x_{n2} + \dots + \beta_p x_{np} + Z_n$$
  
=  $(x_{n1}, \dots, x_{np}) \beta + Z_n$ .

The random variable  $Y_n$  represents the response for case n, n=1,2...,N and has a deterministic part and a stochastic part. The deterministic part,  $(x_{n1}, \ldots, x_{np}) \beta$ , depends on the parameters  $\beta$  and upon the predictor or regressor variables  $x_{np}$ , p=1,2,...,P. The stochastic part is represented by the random variable  $Z_n$  and is a disturbance which perturbs the response for that case. The subscript  $^T$  denotes the transpose of a matrix.

The model for N cases can be written Y = XB + Z where Y is the vector of random variables representing the data we may get, X is the NxP matrix of regressor variables, and Z is the vector of random variables representing the disturbances. The deterministic part, XB, is a function of the parameters and the regressor variables and gives the mathematical model or model function for the responses. The nonzero mean for  $Z_n$  can be incorporated into the model function so that E[Z] = 0 or E[Y] = XB. XB is then called the expectation function of the regression model. The matrix X is called the derivative matrix because the (n,p)th term is the derivative of the nth row of the expectation function with respect to the pth parameter. For a model to be linear the derivatives with respect to any of the parameters are independent of all the parameters. For a model to be nonlinear at least one of the derivatives of the expectation function with respect to the parameters.

If natural logarithms are taken of both sides of equation (1) the equation is as follows:

$$\begin{split} \log(D_{i,t}) &= \log(RD_{i,t}) + (y_i * \log(GDP_{i,t}/RGDP_{i,t})) - \\ (a_i * y_i * \log(GDP_{i,t-1}/RGDP_{i,t-1})) + (a_i * \log(D_{i,t-1}/RD_{i,t-1})) + \\ (((b_i + (f_i * y_i)) * \log(P_{i,t}/RP_{i,t})) - ((a_i * f_i * y_i) * \log(P_{i,t-1}/RP_{i,t-1})). \end{split}$$

Since

```
\begin{split} \partial \log(D_{i,t})/\partial a_i &= - \; \left(y_i \; * \; \log(GDP_{i,t-1}/RGDP_{i,t-1})\right) \; + \; \log(D_{i,t-1}/RD_{i,t-1})\right) \; - \\ & \left((f_i \; * \; y_i) \; * \; \log(P_{i,t-1}/RP_{i,t-1})\right), \\ \partial \log(D_{i,t})/\partial b_i &= \log(P_{i,t}/RP_{i,t}), \\ \partial \log(D_{i,t})/\partial f_i &= (y_i \; * \; \log(P_{i,t}/RP_{i,t})) \; - \; \left((a_i \; * \; y_i) \; * \; \log(P_{i,t-1}/RP_{i,t-1})\right), \\ \text{and} \\ \partial \log(D_{i,t})/\partial y_i &= \log(GDP_{i,t}/RGDP_{i,t}) \; - \; \left(a_i \; * \; \log(GDP_{i,t-1}/RGDP_{i,t-1})\right) \; + \\ & \left(f_i \; * \; \log(P_{i,t}/RP_{i,t})\right) \; - \; \left((a_i \; * \; f_i) \; * \; \log(P_{i,t-1}/RP_{i,t-1})\right), \end{split}
```

it is clear that at least one of the derivatives of the expectation function with respect to the parameters depends on at least one of the parameters and that this model is a nonlinear model.

The SAS procedure NLIN (NonLINear regression) was used to estimate the parameters  $a_i$ ,  $b_i$ ,  $f_i$ , and  $y_i$ . The procedure NLIN computes least squares or weighted least squares estimates for the parameters of a nonlinear model. In order to estimate nonlinear parameters using the procedure NLIN one must write the regression expression, declare parameter names, supply starting values for them, and possibly supply derivatives of the model with respect to the parameters. The NLIN procedure first examines the starting value specifications of the parameters. If a grid of values is specified, NLIN evaluates the residual sum of squares for each combination of values to determine the best set of values to start the iterative algorithm.

In the procedure NLIN the system of equations represented by the nonlinear model is

$$Y = F(\beta_0^*, \beta_1^*, ..., \beta_r^*, Z_1, Z_2, ..., Z_n) + \xi = F(\beta^*) + \xi$$

where Z is a matrix of independent variables,  $\beta^*$  is a vector of the unknown parameters,  $\xi$  is the error evctor, and F is a function of the independent variables and the parameters. The are two approaches to solving the minimum. The first approach is to minimize

$$L(\beta) = 0.5$$
 e'e where e = Y -  $F(\beta)$  and  $\beta$  is an estimate of  $\beta^*$ .

The second method is to sovle the nonlinear "normal" equations

$$X'F(\beta) = X'e \text{ where } X = \partial F/\partial \beta.$$

In the nonlinear situation, X and  $F(\beta)$  are functions of  $\beta$  and a closed-form solution generally does not exist. As a result, NLIN uses an iterative process where a starting value for  $\beta$  is chosen and continually improved until the error sum of squares e'e  $(L(\beta))$  is minimized. The iterative techniques which NLIN uses are similair to a series of linear regressions involving the matrix X evaluated for the current values of  $\beta$  and e=Y-F( $\beta$ ) where the residuals are evaluated for the current values of  $\beta$ . The iterative process begins at some point  $\beta_0$ . Then X and Y are used to compute a  $\Delta$  such that  $L(\beta_0+\alpha\Delta)< L(\beta_0)$ .

The iterative method used to estimate the parameters  $a_i$ ,  $b_i$ ,  $f_i$ , and  $y_i$  is the modified Gauss-Newton method. The Gauss-Newton method uses the Taylor series

 $\mathbf{F}(\beta) = \mathbf{F}(\beta_0) + \mathbf{F}(\beta - \beta_0) + \dots$  where  $\mathbf{X} = \partial \mathbf{F}/\partial \beta$  is evaluated at  $\beta = \beta_0$ .

Substituting the first two terms of this series into the normal equations gives

$$X'F(\beta) = X'Y$$

$$X'(F(\beta_0) + X(\beta-\beta_0)) = X'Y$$

$$(\mathbf{X}'\mathbf{X})(\beta-\beta_0) = \mathbf{X}'\mathbf{Y} - \mathbf{X}'\mathbf{F}(\beta_0)$$

$$(X'X)\Delta = X'e$$

and therefore

$$\Delta = (X'X)^{-1} X'e.$$

A Tukey biweight criterion was also used in the NLIN procedure to improve the estimation results. The weighting function used for the biweight is

$$w_i = (1 - (r_i/B)^2)^2$$
 if  $|r_i| \le B$  or  $w_i = 0$  if  $|r_i| > B$  where

r is |residual|/6,  $\acute{0}$  is a measure of the scale of the error, and B is a tuning constant. The biweight estimator depends on the measure of scale (like the standard deviation) and a tuning constant.

While performing various aspects of the nonlinear regression analysis in all of the regions it was discovered that the feedback elasticity coefficient repeatedly had insignificant t ratios and a high correlation with other parameters, indicating overparameterization. This suggests that the feedback elasticity coefficient could be zero and that a simpler model may be adequate. However, the value of this coefficient is already close to zero. As a result, the feedback coefficient in all the regions was set to a constant close to zero and then the parameters  $a_i$ ,  $b_i$ , and  $y_i$  were then estimated.

# **APPENDIX C**

# **Sample Input Data for Crude Oil Import Supply Curves**

*			PADD I		PADD III	PADD IV	PADD V
* YEAR:	2000	)					
			Quantities (S	Step 1)			
FLL			199.9	225.9	503.6	64.5	99.0
FMH			193.7	102.0	161.4	13.6	161.3
FHL			227.7	193.6	957.8	64.6	63.5
FHH			188.1	68.0	691.2		225.9
FHV			61.7	13.6	310.4	13.6	32.3
* Crude	Oil	Import	Prices (Step	1)			
FLL			24.58	23.76	25.48	23.74	23.39
FMH			23.75	22.10	22.51	22.44	23.69
FHL			23.21	21.48	23.08	20.86	21.99
FHH			21.37	22.07	21.14		20.89
FHV			18.73	17.94	18.09	17.50	18.65
* Crude	Oil	Import	Quantities (S				
FLL			199.9	225.9		64.5	99.0
FMH			193.7	102.0	161.4		
FHL			227.7	193.6	957.8		63.5
FHH			188.1	68.0	691.2	13.6	225.9
FHV	0'1	<b>-</b> .	61.7	13.6	310.4	13.6	32.3
	Oll	Import	Prices (Step		06.40	22.06	04.50
FLL			25.28	24.20	26.43		24.52
FMH			24.98	22.52 21.79	23.86	22.61	24.42
FHL			24.44 22.28	22.55	23.75 21.99	21.07 21.06	22.15 21.54
FHH FHV			19.54	18.25	18.90	17.76	19.43
	Oil	Tmnort	Quantities (S		10.90	17.70	19.43
FLL	OII	Import	70.6	79.7	177.7	22.8	34.9
FMH			68.4	36.0	57.0	4.8	57.0
FHL			80.3	68.4	338.0		22.4
FHH			66.4	24.0	244.0		79.7
FHV			21.7	4.8	109.6		11.4
* Crude	Oil	Import	Prices (Step	3)			
FLL		-	25.54	24.57	26.39	24.00	24.90
FMH			25.04	22.73	24.46	23.10	24.51
FHL			24.28	21.83	24.30	21.27	22.41
FHH			22.50	23.01	22.27	21.53	21.72
FHV			19.75	18.32	18.99	18.26	19.71
	Oil	Import	Quantities (S				
FLL			91.2	132.9	296.2	38.0	58.2
FMH			95.0	60.0	67.9	8.0	94.9
FHL			133.9	113.9			37.4
FHH			110.7	40.0	406.6	8.0	132.9
FHV	0'1	<b>-</b> .	36.3	8.0	182.7	8.0	19.0
	Oll	Import	Prices (Step		07 11	04.00	05 44
FLL			25.89	24.77	27.11	24.23	25.44
FMH			25.63 24.73	22.75	24.66	23.51	24.82
FHL			23.23	22.33 23.46	24.69 22.65	21.60 21.88	22.69 22.17
FHH FHV			20.17	18.50	19.18	18.37	20.40
	Oi1	Tmnor+	Quantities (S		T).TO	±0.07	20.40
FLL	$\circ$	TINPOT	280.8	332.2	740.6	94.9	145.5
FMH			275.4	150.0	223.9	20.0	237.2
			275.1	100.0	225.5	20.0	257.2

EIA / NEMS International Energy Module / Model Documentation Report

D111			224 0	004 7	1400 5	0.4.0	00 5
FHL FHH			334.8 276.7	284.7 100.0	1408.5 1016.5	94.9 20.0	93.5 332.2
FHV			90.7	20.0	456.6	20.0	47.5
* Crude	Oil	Import	Prices (Step 5				
FLL			27.67	25.19	29.00	24.32	28.23
FMH			28.24 26.97	22.97	27.85	23.60 21.76	26.87 24.19
FHL FHH			25.86	22.44 23.48	27.05 24.82	22.30	23.58
FHV			22.10	18.90	20.92	18.60	22.27
* YEAR:							
	Oil	Import	Quantities (St	_			105.0
FLL			204.0 204.0	100.0	408.0	20.0	136.0
FMH FHL			272.0	100.0 100.0	170.0 1224.0	13.6 20.0	170.0 68.0
FHH			204.0	100.0	748.0	13.6	238.0
FHV			68.0	100.0	340.0	13.6	34.0
* Crude	Oil	Import	Prices (Step 1				
FLL			27.38	26.68	28.37		26.91
FMH			26.47	26.21	26.16	24.85	26.06
FHL FHH			25.85 24.19	24.87 24.22	25.82 24.64	23.59 23.88	24.06 23.34
FHV			21.30	24.22	21.90	20.23	21.83
	Oil	Import	Quantities (St		21.50	20.25	21.03
FLL		1	204.0	50.0	408.0	20.8	136.0
FMH			204.0	50.0	170.0	13.8	170.0
FHL			272.0	70.0	1224.0	20.0	68.0
FHH			204.0	68.8	748.0	13.8	238.0
FHV * Crude	Oil	Import	68.0 Prices (Step 2	13.8	340.0	13.8	34.0
FLL	OTI	IMPOLC	28.36	26.93	29.63	27.32	28.01
FMH			27.47	26.38	26.87	25.10	26.50
FHL			27.02	25.24	26.59	23.61	24.87
FHH			24.96	24.25	25.33	24.04	24.59
FHV	0'1	- ·	22.17	20.48	22.41	20.70	22.72
* Crude FLL	Oll	Import	Quantities (St 72.0	50.0	144.0	15.0	48.0
FMH			72.0	50.0	60.0	4.8	60.0
FHL			96.0	72.0	432.0	24.0	24.0
FHH			72.0	24.0	264.0	4.8	84.0
FHV			24.0	4.8	120.0	4.8	12.0
	Oil	Import	Prices (Step 3		00 57	07.76	00 70
FLL			28.89 27.55	27.21 26.72	29.57 27.16	27.76 25.44	28.70 27.01
FMH FHL			27.30	25.70	26.81	23.94	25.54
FHH			25.50	24.45	25.76	24.49	24.77
FHV			22.96	20.93	22.77	20.76	23.22
	Oil	Import	Quantities (St	-			
FLL			120.0	140.0	240.0	15.0	80.0
FMH			120.0 160.0	50.0 70.0	100.0	8.0	100.0
FHL FHH			120.0	40.0	720.0 440.0	40.0 8.0	40.0 140.0
FHV			40.0	48.0	200.0	8.0	20.0
* Crude	Oil	Import	Prices (Step 4	1)			
FLL			29.52	27.63	30.15	28.16	29.44
FMH			28.37	27.19	27.50	25.68	27.48
FHL FHH			27.66 25.79	26.07 24.80	26.74 26.00	24.27 24.72	25.87 25.62
F HV			23.43	24.00	20.00	20.83	23.62
	Oil	Import	Quantities (St			23.00	20.02
FLL		1	300.0	50.0	600.0	15.0	200.0
FMH			300.0	50.0	250.0	20.0	250.0
FHL			400.0	70.0	1800.0	20.0	100.0
FHH			300.0	100.0	1100.0	20.0	350.0

FHV			100.0	40.0	500.0	20.0	50.0
* Crude	Oil	Import	Prices (Step 5	5)			
FLL			31.36	27.65	32.90	28.63	32.52
FMH			30.35	27.43	29.60	26.10	29.37
FHL			30.55	26.21	28.65	24.27	28.23
FHH			28.00	25.19	28.03	25.08	28.55
FHV			26.58	21.14	24.28	21.25	27.40
* YEAR:	2010	)					
			Quantities (St	tep 1)			
FLL		Ι.	240.5	111.0	444.0	18.5	166.5
FMH			259.0	111.0	203.5	18.5	
FHL			296.0	111.0	1369.0		
FHH			240.5	111.0	814.0	18.5	
FHV			74.0	111.0	370.0	18.5	
	Oil	Import	Prices (Step 1		0,0.0	10.0	0,.0
FLL	011	11111111111	21.97	21.07	21.66	20.99	20.56
FMH			20.79	19.19	19.99	19.22	20.77
FHL			20.75	18.72	19.00	17.47	
FHH			18.12	17.65	19.11	17.87	
FHV			14.24	13.77	14.71	14.15	15.58
	Oil	Import	Quantities (St		14.71	14.15	13.30
FLL	OII	Import	240.5	111.0	444.0	18.5	166.5
FMH			259.0	111.0	203.5	18.5	203.5
FHL			296.0	111.0	1369.0	18.5	
					814.0		
FHH			240.5	111.0		18.5	
FHV	0:1	T	74.0	111.0	370.0	18.5	37.0
	OII	Imborc	Prices (Step 2		22 56	01 00	01 66
FLL			23.94	21.15	22.56		21.66
FMH			21.86	19.63	21.36	19.36	21.52
FHL			21.12	18.78	20.22	17.66	20.03
FHH			18.97	17.93	20.02	18.31	19.06
FHV	017	<b>-</b> .	15.50	14.04	15.39	14.18	16.48
	Oll	Import	Quantities (St		1000	0.5.0	45.0
FLL			65.0	80.0	120.0	25.0	
FMH			70.0	30.0	55.0	15.0	
FHL			80.0	70.0	370.0	25.0	25.0
FHH			65.0	20.0	220.0	15.0	75.0
FHV			20.0	4.0	100.0	15.0	10.0
	Oil	Import	Prices (Step 3				
FLL			24.02	21.40	23.20	21.31	21.83
FMH			21.73	20.10	21.94	19.67	21.81
FHL			21.52	18.98	20.63	17.97	19.91
FHH			18.97	18.43	19.91	18.66	19.16
FHV			16.31	14.34	15.80	14.55	16.31
	Oil	Import	Quantities (St				
FLL			104.0	80.0	192.0	40.0	72.0
FMH			112.0	30.0	88.0	8.0	88.0
$\mathtt{FHL}$			128.0	70.0	592.0	40.0	40.0
FHH			104.0	20.0	352.0	8.0	120.0
FHV			32.0	4.0	160.0	8.0	16.0
* Crude	Oil	Import	Prices (Step 4	4)			
FLL			24.86	21.67	23.47	21.59	22.26
FMH			22.10	20.47	22.16	19.84	22.16
FHL			21.54	19.19	21.26	18.02	20.13
FHH			18.96	18.87	20.14	18.72	19.62
FHV			16.92	14.75	15.83	15.05	16.46
* Crude	Oil	Import	Quantities (St	tep 5)			
FLL			325.0	80.0	600.0	125.0	225.0
FMH			350.0	30.0	275.0	25.0	275.0
FHL			400.0	70.0	1850.0	125.0	125.0
FHH			325.0	20.0	1100.0	25.0	375.0
FHV			100.0	4.0	500.0	25.0	50.0
* Crude	Oil	Import	Prices (Step 5	5)			
		-					

FLL	28.76	22.04	26.40	21.66	25.09
FMH	24.17	20.47	25.67	20.02	24.78
FHL	24.39	19.62	23.89	18.16	20.98
FHH	20.74	19.01	21.81	19.04	22.52
FHV	20.22	14.95	17.53	15.15	18.24
* YEAR: 2015					
* Crude Oil Import					
FLL	252.0	144.0	468.0	80.0	180.0
FMH	288.0	72.0	216.0	18.0	216.0
FHL	288.0	144.0	1368.0	80.0	108.0
FHH	252.0	72.0	828.0	18.0	288.0
FHV	72.0	72.0	396.0	18.0	36.0
* Crude Oil Import	Prices (Step 1				
FLL	23.39	23.25	23.71	23.75	21.96
FMH	22.31	20.27	22.71	21.38	22.06
FHL	21.33	20.04	21.25	19.98	20.52
FHH	18.51	18.78	20.64	19.84	17.74
FHV	15.79	16.75	17.21	16.49	17.66
* Crude Oil Import	Quantities (St	ep 2)			
FLL	252.0	144.0	468.0	80.0	180.0
FMH	288.0	44.0	216.0	18.0	216.0
FHL	288.0	144.0	1368.0	80.0	108.0
FHH	252.0	72.0	828.0	18.0	288.0
FHV	72.0	18.0	396.0	18.0	36.0
* Crude Oil Import	Prices (Step 2	)			
FLL	24.79	23.56	24.86	24.15	23.58
FMH	23.31	20.40	23.55	21.81	22.80
FHL	21.84	20.26	21.57	20.38	21.44
FHH	19.52	18.97	21.56	20.03	19.30
FHV	17.23	16.94	18.11	16.49	18.83
* Crude Oil Import	Quantities (St	ep 3)			
FLL		56.0	169.0	39.0	65.0
FMH	104.0	52.0	78.0	6.5	78.0
FHL	104.0	43.0	494.0	39.0	39.0
FHH	91.0	26.0	299.0	6.5	104.0
FHV	26.0	6.5	143.0	6.5	13.0
* Crude Oil Import					
FLL	25.40	23.96	25.33	24.40	23.99
FMH	23.45	20.77	23.81	22.07	23.13
FHL	22.05	20.65	21.83	20.47	21.93
FHH	19.86	19.22	21.70	20.39	20.14
FHV	17.85	17.42	18.23	16.68	19.16
* Crude Oil Import					
FLL	105.0	80.0	195.0	45.0	75.0
FMH	120.0	60.0	90.0	7.5	90.0
FHL	120.0	65.0	570.0	45.0	45.0
FHH	105.0	30.0	345.0	7.5	120.0
FHV	30.0	7.5	165.0	7.5	15.0
* Crude Oil Import					
FLL	26.31	24.08	25.77	24.75	24.77
FMH	23.95	20.80	24.38	22.26	23.88
FHL	22.38	20.97	21.68	20.92	22.03
FHH	20.05	19.56	22.32	20.87	20.29
FHV	18.13	17.53	18.48	16.80	19.43
* Crude Oil Import				<del>-</del>	
FLL	350.0	200.0	650.0	150.0	250.0
F'MH	400.0	100.0	300.0	25.0	300.0
FHL	400.0	200.0	1900.0	150.0	150.0
FHH	350.0	100.0	1150.0	25.0	400.0
FHV	100.0	25.0	550.0	25.0	50.0
* Crude Oil Import			, , , , ,		• •
FLL	29.98	24.15	28.08	25.13	28.06
F'MH	26.00	21.17	26.48	22.59	26.04
		•			· · ·

FHL		24.12	21.33	23.02	21.30	23.99
FHH FHV		22.87 21.49	19.75 17.96	25.03 20.87	20.94 17.29	24.12 21.77
* YEAR:	2020	21.49	17.90	20.07	11.29	21.11
		rt Quantities (S	tep 1)			
FLL	1	262.5	200.0	490.0	122.5	175.0
FMH		315.0	175.0	245.0	50.5	227.5
FHL		280.0	200.0	1330.0	122.5	105.0
FHH		245.0	70.0	840.0	50.5	315.0
FHV		70.0	50.0	420.0	50.5	35.0
	Oil Impo	rt Prices (Step		06.04	26.60	25 62
FLL		24.53 23.86	26.02	26.24		25.62
FMH FHL		22.80	22.66 22.90	24.09 23.37	23.25 20.92	23.44 21.79
FHH		19.82	19.59	21.69	21.68	20.27
FHV		17.26	18.08	18.41	17.68	18.84
	Oil Impo	rt Quantities (S				
FLL	1	262.5	200.0	490.0	124.0	175.0
FMH		315.0	175.0	245.0	17.7	227.5
FHL		280.0	200.0	1330.0	124.0	105.0
FHH		245.0	70.0	840.0	17.7	315.0
FHV	013 -	70.0	17.5	420.0	17.7	35.0
	Oil Impo	rt Prices (Step 26.04		27.81	27.12	26 01
FLL FMH		25.02	26.03 22.99	25.61	23.29	26.81 24.77
FHL		23.90	23.01	24.59	21.10	22.95
FHH		20.95	19.63	22.83	22.03	21.32
FHV		19.03	18.47	18.92	17.96	20.13
* Crude	Oil Impo	rt Quantities (S	tep 3)			
FLL		112.5	55.0	210.0	52.5	75.0
FMH		135.0	75.0	105.0	7.5	97.5
FHL		120.0	95.0	570.0	52.5	45.0
FHH		105.0	30.0 7.5	360.0	7.5 7.5	135.0
FHV * Crude	Oil Impo	30.0 rt Prices (Step		180.0	7.5	15.0
FLL	OII IMPO	26.84	26.48	28.41	27.14	26.91
FMH		25.47	23.26	26.05	23.67	25.39
FHL		24.50	23.23	25.06	21.42	23.70
FHH		21.53	19.96	23.53	22.38	21.36
FHV		19.42	18.91	19.08	18.12	20.22
	Oil Impo	rt Quantities (S		0.1.0		== 0
FLL		112.5	55.0	210.0	52.5	75.0
FMH FHL		135.0 120.0	75.0 95.0	105.0 570.0	7.5 52.5	97.5 45.0
FHH		105.0	30.0	360.0	7.5	135.0
FHV		30.0	7.5	180.0	7.5	15.0
* Crude	Oil Impo	rt Prices (Step				
FLL	-	27.21	26.59	29.06	27.38	27.30
FMH		25.81	23.41	26.88	24.11	26.22
FHL		25.01	23.52	25.56	21.80	24.10
FHH		22.07	20.11	24.02	22.39	22.03
FHV	0:1 Tmno	20.28	19.09	19.47	18.51	21.15
r Crude FLL	οττ τιιίδο	rt Quantities (S 375.0	150.0	700.0	75.0	250.0
FMH		450.0	150.0	350.0	25.0	325.0
FHL		400.0	150.0	1900.0	75.0	150.0
FHH		350.0	100.0	1200.0	25.0	450.0
FHV		100.0	25.0	600.0	25.0	50.0
	Oil Impo	rt Prices (Step				
FLL		31.45	26.65	32.26	27.63	29.66
FMH		28.37	23.89	29.68	24.39	29.47
FHL		28.50 25.58	23.83	28.07 27.64	22.12	27.10
FHH		25.58	20.47	27.64	22.71	24.40

FHV			24.24	19.15	20.72	18.96	24.13
* YEAR:							
* Crude	Oil	Import	Quantities (St	ep 1)			
FLL			280.0	200.0	525.0	122.5	192.5
FMH			350.0	175.0	280.0	50.5	245.0
FHL			280.0	200.0	1365.0	122.5	140.0
FHH			280.0	70.0	875.0	50.5	350.0
FHV			70.0	70.0	420.0	50.5	35.0
* Crude	Oil	Import	Prices (Step 1	)			
FLL			27.25	28.94	29.03	28.11	27.44
FMH			25.16	24.20	26.63	24.65	25.52
FHL			25.34	25.32	25.12	23.95	24.27
FHH			21.73	22.59	23.98	22.52	21.44
FHV			19.36	19.62	20.47	19.17	19.80
* Crude	Oil	Import	Quantities (St	ep 2)			
FLL		-	280.0	200.0	525.0	122.5	192.5
FMH			350.0	175.0	280.0	50.5	245.0
FHL			280.0	200.0	1365.0	122.5	140.0
FHH			280.0	70.0	875.0	50.5	350.0
FHV			70.0	40.0	420.0	50.5	35.0
	Oil	Tmport	Prices (Step 2		120.0	00.0	30.0
FLL	011	Imporc	28.54	29.13	30.01	27.96	28.69
FMH			26.51	24.34	28.45	25.31	26.70
FHL			26.69	25.54	25.87	24.14	25.93
FHH			23.25	22.85	25.12	22.77	23.02
				20.36	21.07		
FHV	0 - 1	T	21.11		21.07	19.53	21.80
	OII	Import	Quantities (St		225 0	CO 0	00 E
FLL			120.0	55.0	225.0	60.0	82.5
FMH			150.0	75.0	120.0	7.5	105.0
FHL			120.0	95.0	585.0	60.0	60.0
FHH			120.0	30.0	375.0	7.5	150.0
FHV		_	30.0	30.0	180.0	7.5	15.0
	Oil	Import	Prices (Step 3				
FLL			29.48	29.73	30.99	28.63	29.69
FMH			27.19	24.68	28.63	25.41	27.53
$\mathtt{FHL}$			27.36	25.34	26.70	24.51	26.11
FHH			23.61	23.05	25.36	22.88	23.57
FHV			21.31	20.70	21.40	19.44	22.26
* Crude	Oil	Import	Quantities (St				
FLL			120.0	55.0	225.0	60.0	82.5
FMH			150.0	75.0	120.0	7.5	105.0
FHL			120.0	95.0	585.0	60.0	60.0
FHH			120.0	30.0	375.0	7.5	150.0
FHV			30.0	30.0	180.0	7.5	15.0
* Crude	Oil	Import	Prices (Step 4	)			
FLL			29.86	30.17	31.71	28.87	30.18
FMH			27.82	24.80	29.34	25.51	27.93
FHL			27.84	25.73	26.72	25.15	26.43
FHH			24.55	23.35	25.99	23.49	24.05
FHV			21.91	20.58	21.67	19.65	23.27
		T					
FLL	Oil	TIMBOLL	Ouantities (St	ep 51			
	Oil	Import	Quantities (St	-	750.0	200.0	275.0
F.MH	Oil	Import	400.0	150.0	750.0 400.0	200.0	275.0 350.0
FMH FHI.	Oil	Import	400.0 500.0	150.0 150.0	400.0	25.0	350.0
FHL	Oil	Import	400.0 500.0 400.0	150.0 150.0 150.0	400.0 1950.0	25.0 200.0	350.0 200.0
FHL FHH	Oil	Import	400.0 500.0 400.0 400.0	150.0 150.0 150.0 100.0	400.0 1950.0 1250.0	25.0 200.0 25.0	350.0 200.0 500.0
FHL FHH FHV		-	400.0 500.0 400.0 400.0 100.0	150.0 150.0 150.0 100.0 30.0	400.0 1950.0	25.0 200.0	350.0 200.0
FHL FHH FHV * Crude		-	400.0 500.0 400.0 400.0 100.0 Prices (Step 5	150.0 150.0 150.0 100.0 30.0	400.0 1950.0 1250.0 600.0	25.0 200.0 25.0 25.0	350.0 200.0 500.0 50.0
FHL FHH FHV * Crude FLL		-	400.0 500.0 400.0 400.0 100.0 Prices (Step 5	150.0 150.0 150.0 100.0 30.0	400.0 1950.0 1250.0 600.0	25.0 200.0 25.0 25.0	350.0 200.0 500.0 50.0
FHL FHH FHV * Crude FLL FMH		-	400.0 500.0 400.0 400.0 100.0 Prices (Step 5 33.28 30.75	150.0 150.0 150.0 100.0 30.0 )	400.0 1950.0 1250.0 600.0 34.35 33.12	25.0 200.0 25.0 25.0 28.90 25.71	350.0 200.0 500.0 50.0 34.33 30.86
FHL FHH FHV * Crude FLL FMH FHL		-	400.0 500.0 400.0 400.0 100.0 Prices (Step 5 33.28 30.75 31.18	150.0 150.0 150.0 100.0 30.0 ) 30.44 25.11 26.31	400.0 1950.0 1250.0 600.0 34.35 33.12 28.07	25.0 200.0 25.0 25.0 25.70 28.90 25.71 25.00	350.0 200.0 500.0 50.0 34.33 30.86 29.20
FHL FHH FHV * Crude FLL FMH		-	400.0 500.0 400.0 400.0 100.0 Prices (Step 5 33.28 30.75	150.0 150.0 150.0 100.0 30.0 )	400.0 1950.0 1250.0 600.0 34.35 33.12	25.0 200.0 25.0 25.0 28.90 25.71	350.0 200.0 500.0 50.0 34.33 30.86

# APPENDIX D

# Sample Input Data for Refined Product Import Supply Curves

*	PADD I		PADD III		PADD V
* YEAR: 2000	=====	======	======	======	=====
* Crude Oil Import Quan	titios (	Stop 1)			
	56.5	1.2	1.2	1.2	1.2
Reformulated Mogas	120.5	2.5	5.0	1.0	2.2
Conventional Mogas	80.3	0.5	2.5	1.3	2.2
Heating No. 2	3.7				
LS Diesel (500 ppm)		1.6	111.9	1.6	15.2
Low Sulfur Fuel Oil	18.0	1.2	1.2	1.2	1.0
High Sulfur Fuel Oil	18.5	0.9	3.5	1.2	7.6
Jet Fuel	15.9	0.6	0.6	0.6	21.0
LPG	3.5	13.4	3.0	0.9	0.4
Petchem. Feedstocks	5.0	2.5	84.6	2.5	2.5
Other Refined Prod.	4.5	0.1	2.0	0.5	0.5
Methanol	2.5	2.5	2.5	2.5	2.5
MTBE	2.3	1.8	2.5	3.7	2.4
RBOB	56.5	1.6	8.4	1.6	7.5
ULS Diesel (15 ppm)	9.6	0.3	0.5	0.3	0.4
* Crude Oil Import Pric					
Reformulated Mogas	34.62	34.36	33.86	33.38	34.34
Conventional Mogas	31.59	30.12	30.61	30.40	27.87
Heating No. 2	29.13	28.16	27.59	29.22	27.17
LS Diesel (500 ppm)	31.38	30.12	30.03	30.70	30.29
Low Sulfur Fuel Oil	21.00	19.93	20.74	17.99	19.94
High Sulfur Fuel Oil	18.04	17.23	17.21	13.38	15.87
Jet Fuel	30.16	29.04	28.58	28.12	29.06
LPG	19.93	19.53	19.15	16.21	18.82
Petchem. Feedstocks	24.53	24.42	24.65	24.27	21.65
Other Refined Prod.	21.79	21.09	21.35	18.60	19.58
Methanol	29.91	28.57	28.62	30.79	28.39
MTBE	42.17	42.65	42.36	43.39	39.99
RBOB	32.14	32.31	31.27	33.40	32.37
ULS Diesel (15 ppm)	31.41	31.27	30.54	31.15	30.33
* Crude Oil Import Quar		Step 2)			
Reformulated Mogas	169.4	3.8	3.8	3.8	3.8
Conventional Mogas	120.5	2.5	5.0	1.0	2.2
Heating No. 2	80.3	0.5	2.5	1.3	2.5
LS Diesel (500 ppm)	3.7	1.6	111.9	1.6	15.2
Low Sulfur Fuel Oil	54.0	3.8	3.8	3.8	3.1
High Sulfur Fuel Oil	55.6	2.8	10.4	3.8	22.7
Jet Fuel	47.8	1.9	1.9	1.9	63.0
LPG	31.5	121.0	27.4	7.6	3.6
Petchem. Feedstocks	5.0		84.6	2.5	2.5
Other Refined Prod.	40.5	1.2	18.0	4.5	4.5
Methanol	2.5	2.5	2.5	2.5	2.5
MTBE	2.3	1.8	2.5	3.7	2.4
RBOB	169.4	1.6	8.4	1.6	7.5
	86.4		4.0		3.6
ULS Diesel (15 ppm)		2.7	4.0	2.6	3.0
* Crude Oil Import Pric	_		24 60	24 40	25 24
Reformulated Mogas	35.92	34.82	34.62	34.42	35.34
Conventional Mogas	32.83	31.18	31.89	31.08	28.87
Heating No. 2	30.68	28.53	28.29	29.20	28.58
LS Diesel (500 ppm)	32.76	30.94	31.08	31.70	30.43
Low Sulfur Fuel Oil	21.24	21.07	21.38	18.52	20.32

High Sulfur Fuel Oil 19,10 17,92 19,14 14,25 17,52 det Fuel 20.62 21,22 19,44 17,32 20.00 Petchem. Feedstocks 24,90 24,88 24,96 25,68 22,60 Other Refined Prod. 22,87 22,55 29,41 29,75 31,00 MTBE 42,95 42,81 42,92 31,09 28,10 US Diesel (15 ppm) 34,77 32,27 31,71 32,87 31,34 *Crude Oil Import Quantities (Step 3) Reformulated Mogas 100.4 5.0 5.0 5.0 2.1 3.1 Esting No. 2 80,4 1.0 5.0 5.0 5.0 5.0 5.0 Esting Puel Oil 32,00 4.0 9,2 5.0 13.0 Jet Fuel Oil 13,00 4.0 9,2 5.0 13.0 Jet Fuel Oil 32,0 5.0 5.0 5.0 5.0 Set Fuel Oil Fuel Oil 32,0 5.0 5.0 5.0 Set Fuel Oil Fuel Oil 32,0 5.0 5.0 5.0 Set Fuel Oil 5.0 5.0 Set Fuel Oil 5.0 5.0 Set Fuel Oil 5.0 Set Fuel Oil 5.0 5.0 Set Fuel Oil 5.0 Set Fuel 5						
Pet	High Sulfur Fuel Oil	19.10	17.92	19.14	14.25	17.52
Petchem. Feedstocks	Jet Fuel	31.44	29.90	29.55	29.41	29.75
Other Refined Prod.         22.87         22.55         23.55         19.83         20.74           MENDE         42.95         42.81         42.92         43.32         40.41           RBOB         33.13         25.6         32.59         33.19         33.13           Use Diesel (15 ppm)         34.77         32.27         31.71         32.87         31.34           **Crude Oil Import Quantities (Step 3)         ***Crude Oil Import Quantities (Step 3)         ***Crude Oil Import Quantities (Step 3)         ***Crude Oil Import Quantities (Step 3)           Reating No. 2         80.4         1.0         5.0         5.0         5.0         5.0           Low Sulfur Fuel Oil         32.0         5.0         5.0         2.7         5.0         4.3         2.88         8.8         9.0         9.2         5.0         5.0<	LPG	20.62	21.22	19.44	17.32	20.00
Methanol 30.37 29.21 29.82 31.09 28.10 MTBE 42.95 42.81 42.92 43.2 40.41 RBOB 33.13 32.56 32.59 33.19 33.13 ULS Diesel (15 ppm) 34.77 32.27 31.71 32.87 31.33 4 **Crude Oil Import Quantities (Step 3)	Petchem. Feedstocks	24.90	24.58	24.96	25.68	22.60
MTBE	Other Refined Prod.	22.87	22.55	23.55	19.83	20.74
MTBE	Methanol	30.37	29.21	29.82	31.09	28.10
Name						
ULS Diesel (15 ppm) 34.77 32.27 31.71 32.87 31.34	RBOB					
* Crude 0il Import Quantities (Step 3) Reformulated Mogas 100.4 5.0 5.0 5.0 2.1 3.1 Heating No. 2 80.4 1.0 5.0 2.7 5.0 LS Diesel (500 ppm) 1.4 3.3 211.0 3.3 28.8 Low Sulfur Fuel 0il 32.0 5.0 5.0 5.0 4.1 High Sulfur Fuel 0il 32.0 5.0 5.0 5.0 4.1 LyG 15.1 57.7 22.8 7.5 4.0 Petchem. Feedstocks 5.0 4.9 84.6 5.0 5.0 Other Refined Prod. 20.2 1.4 10.0 5.0 5.0 MTBE 4.7 3.6 4.8 7.0 4.8 RBOB 10.4 3.3 10.0 3.3 310.0 U.S Diesel (15 ppm) 5.0 3.0 4.5 2.9 4.0 Heating No. 2 31.24 29.22 29.34 30.40 29.30 LS Diesel (500 ppm) 33.21 32.59 32.78 32.32 31.77 Low Sulfur Fuel 0il 22.66 21.88 22.51 18.49 21.56 High Sulfur Fuel 0il 19.92 18.60 19.91 16.38 17.42 Let Fuel 19.92 18.60 19.91 16.38 17.42 Let Fuel 0il 19.92 18.60 19.91 16.38 17.42 Let Fuel 32.99 30.74 30.57 30.94 31.00 LPG 20.07 21.76 19.84 18.11 21.35 Petchem. Feedstocks 25.67 25.08 25.60 26.53 23.3 Other Refined Prod. 23.54 23.89 24.32 21.74 21.16 Methanol 30.81 30.57 31.01 32.88 29.39 Other Refined Prod. 23.54 23.89 24.32 21.74 21.16 Methanol 30.81 30.57 31.01 32.88 29.39 Other Refined Prod. 23.54 23.89 24.32 21.74 21.16 Methanol 30.81 30.57 31.01 32.88 29.39 Other Refined Prod. 23.54 23.89 24.32 21.74 21.16 Methanol 30.81 30.57 31.01 32.88 29.39 Other Refined Prod. 23.54 23.89 24.32 21.74 21.16 Methanol 30.81 30.57 31.01 32.88 29.39 Other Refined Prod. 23.54 23.89 24.32 21.74 21.16 Methanol 30.81 30.57 31.01 32.88 29.39 Other Refined Prod. 28.8 22.9 5.0 3.0 LPG 10.0 28.8 22.9 5.0 5.0 5.0 5.0 5.0 5.0 LPG 10.0 28.8 22.9 5.0 5.0 5.0 5.0 5.0 5.0 LPG 10.0 28.8 22.9 5.0 5.0 5.0 5.0 5.0 5.0 5.0 LPG 10.0 28.8 22.9 5.0 5.0 5.0 5.0 5.0 5.0 5.0 5.0 5.0 5.0						
Reformulated Mogas 100.4 5.0 5.0 5.0 5.0 3.1 Reating No. 2 80.4 1.0 5.0 2.7 5.0 1.3 1 Reating No. 2 80.4 1.0 5.0 2.7 5.0 1.3 1.5 Diesel (500 ppm) 1.4 3.3 211.0 5.0 2.7 5.0 1.3 1 Low Sulfur Fuel Oil 32.0 5.0 5.0 5.0 4.1 High Sulfur Fuel Oil 33.9 4.0 9.2 5.0 13.0 Jet Fuel 24.6 2.5 2.5 2.6 35.0 LPG 15.1 57.7 22.8 7.5 4.0 LPG 15.1 57.7 22.8 7.5 4.0 Other Refined Prod. 20.2 1.4 10.0 5.0 5.0 5.0 Other Refined Prod. 20.2 1.4 10.0 5.0 5.0 5.0 MTBE 4.7 3.6 4.8 7.0 4.8 RBOB 100.4 3.3 10.0 3.3 10.0 ULS Diesel (15 ppm) 5.0 3.0 4.5 2.9 4.0 *Crude Oil Import Prices (Step 3) Reformulated Mogas 36.71 35.41 35.34 35.88 37.52 Conventional Mogas 33.97 32.14 33.01 32.85 30.65 Heating No. 2 31.24 29.22 29.34 30.40 29.30 LS Diesel (500 ppm) 33.21 32.59 32.78 32.32 31.77 Low Sulfur Fuel Oil 29.6 21.88 22.51 18.49 21.56 High Sulfur Fuel Oil 29.0 2.07 21.76 19.84 18.11 21.35 Petchem. Feedstocks 25.67 25.08 25.00 26.53 23.39 Other Refined Prod. 30.81 30.57 30.94 31.00 LPG 22.07 21.76 19.84 18.11 21.35 Petchem. Feedstocks 25.67 25.08 25.00 26.53 23.39 Other Refined Prod. 33.54 23.89 24.32 21.74 21.16 Methanol 30.81 30.57 30.94 41.90 41.26 RBOB 34.95 34.11 34.36 34.31 34.86 ULS Diesel (15 ppm) 34.94 33.32 25.7 5.0 5.0 5.0 1.2 Conventional Mogas 37.7 5.0 5.0 5.0 1.2 Conventional Mogas 37.7 5.0 5.0 5.0 2.1 1.6 Methanol 30.81 30.57 30.94 41.80 21.56 EMBOB 34.95 34.11 34.36 34.31 34.86 ULS Diesel (15 ppm) 34.94 33.32 33.34 35.88 29.39 MTBE 44.00 44.22 43.95 44.89 41.26 RBOB 34.95 34.11 34.36 34.31 34.86 ULS Diesel (15 ppm) 34.94 33.32 25.5 25.0 26.53 23.39 Other Refined Prod. 35.54 40.94 40.2 4.3 55 44.89 41.26 RBOB 35.7 5.0 5.0 5.0 5.0 5.0 5.0 5.0 5.0 5.0 5.0				01.71	02.07	01.01
Conventional Mogas   100.5   5.0   5.0   2.1   3.1				5 0	5 0	5.0
Heating No. 2 80.4 1.0 5.0 2.7 5.0 LS Diesel (500 ppm) 1.4 3.3 211.0 3.3 28.8 Low Sulfur Fuel Oil 32.0 5.0 5.0 5.0 4.1 High Sulfur Fuel Oil 33.9 4.0 9.2 5.0 13.0 Det Fuel 24.6 2.5 2.5 2.6 35.0 LPG 15.1 57.7 22.8 7.5 4.0 Petchem. Feedstocks 5.0 4.9 84.6 5.0 5.0 Other Refined Prod. 20.2 1.4 10.0 5.0 5.0 Methanol 5.0 5.0 5.0 Methanol 5.0 5.0 5.0 4.8 87.0 4.8 RBOB 100.4 3.3 10.0 3.3 10.0 ULS Diesel (15 ppm) 5.0 3.0 4.5 2.9 4.0 4.0 4.8 RBOB 100.4 3.3 10.0 3.3 10.0 \$\times Corventional Mogas 33.97 32.14 33.01 32.85 30.65 Heating No. 2 31.24 29.22 29.34 30.40 29.30 LPG LPG 19.91 16.38 17.42 Jet Fuel Oil 22.06 21.88 22.51 18.49 21.56 High Sulfur Fuel Oil 22.06 21.88 22.51 18.49 21.56 High Sulfur Fuel Oil 19.92 18.60 19.91 16.38 17.42 Jet Fuel 32.79 30.74 30.57 30.94 31.00 LPG 22.07 21.76 19.84 18.11 23.5 Petchem. Feedstocks 25.67 25.08 24.32 21.74 21.16 Methanol 30.81 30.57 30.94 31.00 LPG 22.07 21.76 23.54 23.89 24.32 21.74 21.16 Methanol 30.81 30.57 31.01 32.85 30.65 RBOB 34.95 34.11 34.36 34.31 32.89 32.32 33.9 Other Refined Prod. 23.54 23.89 24.32 21.74 21.16 Methanol 30.81 30.57 31.01 32.88 23.99 MTBE 44.00 44.22 43.95 44.89 41.26 RBOB 34.95 34.11 34.36 34.31 34.86 ULS Diesel (15 ppm) 34.94 33.32 33.45 33.16 32.66 *** Crude Oil Import Quantities (Step 4)** Reformulated Mogas 35.7 5.0 5.0 2.1 1.6 Reating No. 2 40.2 1.1 5.0 2.6 5.0 2.5 3.0 Epicsel (500 ppm) 1.4 3.3 20.5 5.0 2.1 1.6 Methanol 30.81 30.57 33.9 44.89 41.26 Epicsel (500 ppm) 1.4 3.3 20.5 3.3 27.8 Low Sulfur Fuel Oil 13.5 4.0 4.6 5.0 5.0 5.0 5.0 LPG 3.0 Sulfur Fuel Oil 13.5 4.0 4.6 5.0 5.0 5.0 5.0 5.0 5.0 5.0 5.0 5.0 5.0						
LS Diesel (500 ppm)						
Low Sulfur Fuel Oil 32.0 5.0 5.0 5.0 4.1 High Sulfur Fuel Oil 33.9 4.0 9.2 5.0 13.0  Jet Fuel 24.6 2.5 2.5 2.6 35.0  LPG 15.1 57.7 22.8 7.5 4.0 Other Refined Prod. 20.2 1.4 10.0 5.0 5.0 Other Refined Prod. 5.0 5.0 5.0 5.0  MEBE 4.7 3.6 4.8 7.0 4.8 RBOB 100.4 3.3 10.0 3.3 10.0  **Crude Oil Import Prices (Step 3) Reformulated Mogas 33.97 32.14 33.01 32.85  LS Diesel (500 ppm) 33.21 32.59 32.78 32.32 31.77  Low Sulfur Fuel Oil 22.06 21.88 22.51 18.49  Jet Fuel 32.79 30.74 30.57  Other Refined Prod. 23.54 23.89  Other Refined Prod. 30.81 30.57  All 35.84 35.88 37.52  Conventional Mogas 33.97 32.14 33.01 32.85  LS Diesel (500 ppm) 33.21 32.59 32.78 32.32 31.77  Low Sulfur Fuel Oil 22.06 21.88 22.51 18.49 21.56  High Sulfur Fuel Oil 19.92 18.60 19.91 16.38 17.42  Jet Fuel 32.79 30.74 30.57 30.94 31.00  LFG 22.07 21.76 19.84 18.11 21.35  Petchem. Feedstocks 25.67 25.08 25.60 26.53 23.39  Other Refined Prod. 23.54 23.89 24.32 21.74 21.16  Methanol 30.81 30.57 31.01 32.88 29.39  MTBE 44.00 44.22 43.95 44.89 41.26  RBOB 34.95 34.11 34.36 34.31 34.86  ULS Diesel (15 ppm) 34.94 33.32 33.45 33.16 32.66  **Crude Oil Import Quantities (Step 4)*  Reformulated Mogas 35.7 5.0 5.0 5.0 1.2  Conventional Mogas 34.4 5.0 5.0 2.1 1.6  Reating No. 2 40.2 1.1 5.0 2.6 5.0  LS Diesel (500 ppm) 1.4 3.3 20.5 3.3 27.8  LOW Sulfur Fuel Oil 13.5 4.0 4.6 5.0 5.0  LFG 15.0 5.0 5.0 5.0 5.0  LPG 15.0 5.0 5.0 5						
High Sulfur Fuel Oil 33.9 4.0 9.2 5.0 13.0  Jet Fuel 24.6 2.5 2.5 2.6 35.0  LPG 15.1 57.7 22.8 7.5 4.0  Petchem. Feedstocks 5.0 4.9 84.6 5.0 5.0  Other Refined Prod. 20.2 1.4 10.0 5.0 5.0  Methanol 5.0 5.0 5.0 5.0 5.0 5.0  Methanol 10.4 3.3 10.0 3.3 10.0  ULS Diesel (15 ppm) 5.0 3.0 4.5 2.9 4.0  **Crude Oil Import Prices (Step 3)**  Reformulated Mogas 36.71 35.41 33.31 32.88 37.52  Conventional Mogas 33.97 32.14 33.01 32.85  Heating No. 2 31.24 29.22 29.34 30.40 29.30  LS Diesel (500 ppm) 33.21 32.59 32.78 32.32 31.77  Low Sulfur Fuel Oil 19.92 18.60 19.91 16.38 17.42  Jet Fuel 32.79 30.74 30.57 30.0  LPG 22.07 21.76 19.84 18.11 21.35  Petchem. Feedstocks 25.67 25.08 25.60 26.53 23.9  Other Refined Prod. 23.54 23.89 24.32 21.74 21.16  Methanol 30.81 30.57 31.01 32.88 29.39  MTBE 44.00 44.22 43.95 44.89 11.2  RBOB 34.95 34.11 34.36 34.31 34.86  ULS Diesel (15 ppm) 34.94 33.32 33.45 33.16 32.66  **Crude Oil Import Quantities (Step 4)*  Reformulated Mogas 35.7 5.0 5.0 5.0 5.0 1.2  Conventional Mogas 34.4 5.0 5.0 5.0 5.0 4.1  High Sulfur Fuel Oil 13.5 4.0 4.6 5.0 5.8  ULS Diesel (500 ppm) 1.4 3.3 20.5 5.0 5.0 5.0 5.0  LS Diesel (500 ppm) 1.4 3.3 2.2 5.5 2.5 2.6 30.0  LPG 10.0 28.8 22.9 5.0 3.3 27.8  LS Diesel (500 ppm) 1.4 3.3 2.5 5.0 5.0 5.0 5.0 5.0  LS Diesel (500 ppm) 1.4 3.3 2.5 5.0 5.0 5.0 5.0 5.0  LS Diesel (500 ppm) 1.4 3.3 2.5 5.0 5.0 5.0 5.0 5.0  LS Diesel (500 ppm) 1.4 3.3 2.5 5.0 5.0 5.0 5.0 5.0  LPG 10.0 28.8 22.9 5.0 3.0  Petchem. Feedstocks 5.0 4.0 4.6 5.0 5.0  LPG 10.0 28.8 22.9 5.0 3.0  Petchem. Feedstocks 5.0 4.0 4.6 5.0 5.0  LPG 10.0 28.8 22.9 5.0 3.0  Petchem. Feedstocks 5.0 4.0 4.6 5.0 5.0  LPG 10.0 28.8 22.9 5.0 3.0  Petchem. Feedstocks 5.0 4.0 4.6 5.0 5.0  LPG 10.0 28.8 22.9 5.0 5.0 5.0  LPG 10.0 28.8 22.9 5.0 3.0  Petchem. Feedstocks 5.0 4.0 4.6 5.0 5.0  LPG 10.0 28.8 33.68 33.68 34.21 31.66  Heating No. 2 31.27 30.51 30.77 31.86 30.36  Hall Sulfur Fuel Oil 22.95 22.0 23.05 19.73 21.90  High Sulfur Fuel Oil 20.75 19.37 20.12 17.34 18.22  LPG 10.0 12.95 22.20 23.05 19.73 21.90  High Sulfur Fue	= =					
Jet Fuel         24.6         2.5         2.5         2.6         35.0           LPG         15.1         57.7         22.8         7.5         4.0           Petchem. Feedstocks         5.0         4.9         84.6         5.0         5.0           Other Refined Prod.         20.2         1.4         10.0         5.0         5.0           MEDB         4.7         3.6         4.8         7.0         4.8           RBOB         100.4         3.3         10.0         3.3         10.0           VCTude Oil Import Prices (Step 3)         8         4.5         2.9         4.0           Keformulated Mogas         36.71         35.41         35.34         35.88         37.52           Conventional Mogas         33.97         32.14         33.01         32.85         30.65           Heating No. 2         31.24         29.22         29.34         30.40         22.93           LS Diesel (500 ppm)         33.21         32.59         32.78         32.32         31.77           Low Sulfur Fuel Oil         19.92         18.60         19.91         16.38         17.42           Jet Fuel         32.79         30.74         30.57         30.94 </td <td></td> <td></td> <td></td> <td></td> <td></td> <td></td>						
Petchem. Feedstocks	=					
Petchem. Feedstocks 5.0 4.9 84.6 5.0 5.0 Cher Refined Prod. 20.2 1.4 10.0 5.0 5.0 5.0 Methanol 5.0 5.0 5.0 5.0 5.0 5.0 5.0 MTBE 4.7 3.6 4.8 7.0 4.8 RBOB 100.4 3.3 10.0 3.3 10.0 ULS Diesel (15 ppm) 5.0 3.0 4.5 2.9 4.0 *Crude Oil Import Prices (Step 3) ***  Reformulated Mogas 36.71 35.41 35.34 35.88 37.52 Conventional Mogas 33.97 32.14 33.01 32.85 30.65 Heating No. 2 31.24 29.22 29.34 30.40 29.30 LS Diesel (500 ppm) 33.21 32.59 32.78 32.32 31.77 Low Sulfur Fuel Oil 22.06 21.88 22.51 18.49 21.56 High Sulfur Fuel Oil 19.92 18.60 19.91 16.38 17.42 Jet Fuel 32.79 30.74 30.57 30.94 31.00 LPG 22.07 21.76 19.84 18.11 21.35 Petchem. Feedstocks 25.67 25.08 25.60 26.53 23.39 Other Refined Prod. 23.54 23.89 24.32 21.74 21.16 Methanol 30.81 30.57 31.01 32.88 29.39 MTBE 44.00 44.22 43.95 44.89 41.26 RBOB 34.95 34.11 34.36 34.31 34.86 ULS Diesel (15 ppm) 34.94 33.32 33.45 33.16 32.66 *Crude Oil Import Quantities (Step 4) Reformulated Mogas 35.7 5.0 5.0 2.1 1.6 Heating No. 2 40.2 1.1 5.0 2.6 5.0 2.1 1.6 Heating No. 2 40.2 1.1 5.0 2.6 5.0 2.1 1.6 Heating No. 2 40.2 1.1 5.0 2.6 5.0 2.1 1.6 Heating No. 2 40.2 1.1 5.0 2.6 5.0 5.0 4.1 LPG 10.0 28.8 22.9 5.0 3.0 ULS Diesel (50 ppm) 1.4 3.3 20.5 3.3 27.8 Low Sulfur Fuel Oil 16.0 5.0 5.0 5.0 5.0 4.1 LPG 10.0 28.8 22.9 5.0 3.0 ULS Diesel (50 ppm) 1.4 3.3 20.5 3.3 27.8 Low Sulfur Fuel Oil 16.0 5.0 5.0 5.0 5.0 4.1 LPG 10.0 28.8 22.9 5.0 3.0 ULS Diesel (50 ppm) 5.0 5.0 5.0 5.0 5.0 5.0 5.0 5.0 5.0 5.0						
Other Refined Prod.         20.2         1.4         10.0         5.0         5.0           Methanol         5.0         5.0         5.0         5.0         5.0           MTBE         4.7         3.6         4.8         7.0         4.8           RBOB         100.4         3.3         10.0         3.3         10.0           ULS Diesel (15 ppm)         5.0         3.0         4.5         2.9         4.0           * Crude Oil Import Prices (Step 3)         Reformulated Mogas         36.71         35.41         35.34         35.88         37.52           Conventional Mogas         33.97         32.14         33.01         32.85         30.65           Heating No. 2         31.24         29.22         29.34         30.40         29.30           LS Diesel (500 ppm)         33.21         32.59         32.78         32.32         31.77           Low Sulfur Fuel Oil         19.92         18.60         19.91         16.38         17.42           Jet Fuel         22.07         21.76         19.84         18.11         21.35           High Sulfur Fuel Oil         19.92         18.60         19.91         16.38         17.42           Jet Fuel						
Methanol 5.0 5.0 5.0 5.0 5.0 4.8 7.0 4.8 MTBE 4.7 3.6 4.8 7.0 4.8 RBOB 100.4 3.3 10.0 3.3 10.0 ULS Diesel (15 ppm) 5.0 3.0 4.5 2.9 4.0 **Crude Oil Import Prices (Step 3)**  Reformulated Mogas 36.71 35.41 35.34 35.88 37.52 Conventional Mogas 33.97 32.14 33.01 32.85 30.65 Heating No. 2 31.24 29.22 29.34 30.40 29.30 LS Diesel (500 ppm) 33.21 32.59 32.78 32.32 31.77 Low Sulfur Fuel Oil 22.06 21.88 22.51 18.49 21.56 High Sulfur Fuel Oil 19.92 18.60 19.91 16.38 17.42 Jet Fuel 32.79 30.74 30.57 30.94 31.00 LPG 22.07 21.76 19.84 18.11 21.35 Petchem. Feedstocks 25.67 25.08 25.60 26.53 23.39 Other Refined Prod. 23.54 23.89 24.32 21.74 21.16 Methanol 30.81 30.57 31.01 32.88 29.39 MTBE 44.00 44.22 43.95 44.89 41.26 RBOB 34.95 34.11 34.36 34.31 34.86 ULS Diesel (15 ppm) 34.94 33.32 33.45 33.16 32.66 **Crude Oil Import Quantities (Step 4)* Reformulated Mogas 35.7 5.0 5.0 5.0 5.0 1.2 Conventional Mogas 34.4 5.0 5.0 2.6 5.0 2.1 1.6 Heating No. 2 40.2 1.1 5.0 2.6 5.0 LS Diesel (500 ppm) 1.4 3.3 20.5 3.3 27.8  27.8 Low Sulfur Fuel Oil 13.5 4.0 4.6 5.0 5.0 4.1 High Sulfur Fuel Oil 13.5 4.0 4.6 5.0 5.0 4.1 High Sulfur Fuel Oil 13.5 4.0 4.6 5.0 5.0 4.1 High Sulfur Fuel Oil 13.5 4.0 4.6 5.0 5.0 5.0 5.0 5.0 5.0 5.0 5.0 5.0 5.0						
MTBE						
RBOB						
ULS Diesel (15 ppm)   5.0   3.0   4.5   2.9   4.0     * Crude Oil Import Prices (Step 3)     Reformulated Mogas   36.71   35.41   35.34   35.88   37.52     Conventional Mogas   33.97   32.14   33.01   32.85   30.65     Heating No. 2   31.24   29.22   29.34   30.40   29.30     LS Diesel (500 ppm)   33.21   32.59   32.78   32.32   31.77     Low Sulfur Fuel Oil   22.06   21.88   22.51   18.49   21.56     High Sulfur Fuel Oil   19.92   18.60   19.91   16.38   17.42     Jet Fuel   32.79   30.74   30.57   30.94   31.00     LPG   22.07   21.76   19.84   18.11   21.35     Petchem. Feedstocks   25.67   25.08   25.60   26.53   23.39     Other Refined Prod.   23.54   23.89   24.32   21.74   21.16     Methanol   30.81   30.57   31.01   32.88   29.39     MTBE   44.00   44.22   43.95   44.89   41.26     RBOB   34.95   34.11   34.36   34.31   34.86     ULS Diesel (15 ppm)   34.94   33.32   33.45   33.16   32.66     * Crude Oil Import Quantities (Step 4)     Reformulated Mogas   35.7   5.0   5.0   5.0   1.2     Conventional Mogas   34.4   5.0   5.0   5.0   5.0     LS Diesel (500 ppm)   1.4   3.3   20.5   3.3   27.8     Low Sulfur Fuel Oil   16.0   5.0   5.0   5.0   4.1     High Sulfur Fuel Oil   13.5   4.0   4.6   5.0   5.0     LPG   10.0   28.8   22.9   5.0   3.0     LPG   10.0   28.8   22.9   5.0   3.0     Petchem. Feedstocks   5.0   4.9   84.6   5.0   5.0     LPG   10.0   28.8   22.9   5.0   3.0     Petchem. Feedstocks   5.0   4.9   84.6   5.0   5.0     Cher Refined Prod.   5.8   1.4   3.3   5.0   1.6     Methanol   5.0   5.0   5.0   5.0   5.0     Petchem. Feedstocks   5.0   4.9   84.6   5.0   5.0     Petchem. Feedstocks   5.0   4.9   84.6   5.0   5.0     Petchem. Feedstocks   5.0   4.9   84.6   5.0   5.0     Petchem. Feedstocks   5.0   5.0   5.0   5.0   5.0     Petchem. Feedstocks   3.57   3.3   6.7   3.3   1.2     ULS Diesel (15 ppm)   5.0   3.0   4.5   2.9   4.0     * Crude Oil Import Prices (Step 4)     Reformulated Mogas   37.05   36.18   37.24   36.44   37.47     Conventional Mogas   33.67   33.48   32.48   34.22						
* Crude Oil Import Prices (Step 3) Reformulated Mogas						
Reformulated Mogas 36.71 35.41 35.34 35.88 37.52 Conventional Mogas 33.97 32.14 33.01 32.85 30.65 Heating No. 2 31.24 29.22 29.34 30.40 29.30 LS Diesel (500 ppm) 33.21 32.59 32.78 32.32 31.77 Low Sulfur Fuel Oil 22.06 21.88 22.51 18.49 21.56 High Sulfur Fuel Oil 19.92 18.60 19.91 16.38 17.42 Jet Fuel 32.79 30.74 30.57 30.94 31.00 LPG 22.07 21.76 19.84 18.11 21.35 Petchem. Feedstocks 25.67 25.08 25.60 26.53 23.39 Other Refined Prod. 23.54 23.89 24.32 21.74 21.16 Methanol 30.81 30.57 31.01 32.88 29.39 MTBE 44.00 44.22 43.95 44.89 41.26 RBOB 34.95 34.11 34.36 34.31 34.86 ULS Diesel (15 ppm) 34.94 33.32 33.45 33.16 32.66 *Crude Oil Import Quantities (Step 4) Reformulated Mogas 35.7 5.0 5.0 2.1 1.6 Heating No. 2 40.2 1.1 5.0 2.6 5.0 2.1 1.6 Heating No. 2 40.2 1.1 5.0 2.6 5.0 4.1 High Sulfur Fuel Oil 16.0 5.0 5.0 5.0 4.1 High Sulfur Fuel Oil 13.5 4.0 4.6 5.0 5.0 4.1 High Sulfur Fuel Oil 13.5 4.0 4.6 5.0 5.0 4.1 High Sulfur Fuel Oil 13.5 4.0 4.6 5.0 5.0 4.1 High Sulfur Fuel Oil 13.5 4.0 4.6 5.0 5.0 4.1 High Sulfur Fuel Oil 13.5 4.0 4.6 5.0 5.0 4.1 High Sulfur Fuel Oil 13.5 4.0 4.6 5.0 5.0 4.1 High Sulfur Fuel Oil 13.5 4.0 4.6 5.0 5.0 4.1 High Sulfur Fuel Oil 13.5 4.0 4.6 5.0 5.0 5.0 4.1 High Sulfur Fuel Oil 13.5 5.0 5.0 5.0 5.0 5.0 4.1 High Sulfur Fuel Oil 15.8 1.4 3.3 5.0 1.6 Methanol 5.0 5.0 5.0 5.0 5.0 5.0 5.0 4.1 High Sulfur Fuel Oil 15.8 1.4 3.3 5.0 1.6 Methanol 5.0 5.0 5.0 5.0 5.0 5.0 5.0 5.0 5.0 5.0				4.5	2.9	4.0
Conventional Mogas 33.97 32.14 33.01 32.85 30.65 Heating No. 2 31.24 29.22 29.34 30.40 29.30 LS Diesel (500 ppm) 33.21 32.59 32.78 32.32 31.77 Low Sulfur Fuel Oil 22.06 21.88 22.51 18.49 21.56 High Sulfur Fuel Oil 19.92 18.60 19.91 16.38 17.42 Jet Fuel 32.79 30.74 30.57 30.94 31.00 LPG 22.07 21.76 19.84 18.11 21.35 Petchem. Feedstocks 25.67 25.08 25.60 26.53 23.39 Other Refined Prod. 23.54 23.89 24.32 21.74 21.16 Methanol 30.81 30.57 31.01 32.88 29.39 MTBE 44.00 44.22 43.95 44.89 41.26 RBOB 34.95 34.11 34.36 34.31 34.86 ULS Diesel (15 ppm) 34.94 33.32 33.45 33.16 * Crude Oil Import Quantities (Step 4) Reformulated Mogas 35.7 5.0 5.0 5.0 1.2 Conventional Mogas 34.4 5.0 5.0 5.0 2.1 1.6 Heating No. 2 40.2 1.1 5.0 2.6 5.0 LS Diesel (500 ppm) 1.4 3.3 20.5 33 27.8 Low Sulfur Fuel Oil 13.5 4.0 4.6 5.0 5.8 Jet Fuel 19.7 2.5 2.5 2.6 30.0 LPG 10.0 28.8 22.9 5.0 3.0 LPG 10.0 28.8 22.9 5.0 3.0 Petchem. Feedstocks 5.0 4.9 84.6 5.0 5.0 Cher Refined Prod. 5.8 1.4 3.3 5.0 1.6 Methanol 5.0 5.0 5.0 5.0 5.0 Cher Refined Prod. 5.8 1.4 3.3 5.0 1.6 Methanol 5.0 5.0 5.0 5.0 5.0 WTBE 4.7 3.6 4.8 6.8 4.8 RBOB 35.7 3.3 6.7 3.3 1.2 ULS Diesel (15 ppm) 5.0 3.0 4.5 2.9 4.0 Reformulated Mogas 37.05 36.18 37.24 36.44 37.47 Conventional Mogas 33.68 33.68 33.68 34.21 31.66 Heating No. 2 31.27 30.51 30.77 31.86 30.36 LS Diesel (500 ppm) 33.67 33.48 32.48 34.22 32.39 Low Sulfur Fuel Oil 22.95 22.20 23.05 19.73 21.90 High Sulfur Fuel Oil 22.95 22.20 23.05 19.73 21.90 High Sulfur Fuel Oil 20.75 19.37 20.12 17.34 18.22 Jet Fuel 32.78 32.49 31.54 31.43 31.35						
Heating No. 2						
LS Diesel (500 ppm) 33.21 32.59 32.78 32.32 31.77 Low Sulfur Fuel Oil 22.06 21.88 22.51 18.49 21.56 High Sulfur Fuel Oil 19.92 18.60 19.91 16.38 17.42 Jet Fuel 32.79 30.74 30.57 30.94 31.00 LPG 22.07 21.76 19.84 18.11 21.35 Petchem. Feedstocks 25.67 25.08 25.60 26.53 23.39 Other Refined Prod. 23.54 23.89 24.32 21.74 21.16 Methanol 30.81 30.57 31.01 32.88 29.39 MTBE 44.00 44.22 43.95 44.89 41.26 RBOB 34.95 34.11 34.36 34.31 34.86 ULS Diesel (15 ppm) 34.94 33.32 33.45 33.16 32.66 * Crude Oil Import Quantities (Step 4) Reformulated Mogas 35.7 5.0 5.0 5.0 2.1 1.6 Heating No. 2 40.2 1.1 5.0 2.6 5.0 LS Diesel (500 ppm) 1.4 3.3 20.5 3.3 27.8 Low Sulfur Fuel Oil 16.0 5.0 5.0 5.0 4.1 High Sulfur Fuel Oil 13.5 4.0 4.6 5.0 5.8 Jet Fuel 19.7 2.5 2.5 2.6 30.0 LPG 10.0 28.8 22.9 5.0 3.0 Petchem. Feedstocks 5.0 4.9 84.6 5.0 5.0 Cher Refined Prod. 5.8 1.4 3.3 6.7 3.3 1.2 ULS Diesel (15 ppm) 5.0 3.0 4.5 2.9 4.0 Vertaken Feedstocks 5.0 4.9 84.6 5.0 5.0 Cher Refined Prod. 5.8 1.4 3.3 6.7 3.3 1.2 ULS Diesel (15 ppm) 5.0 3.0 4.5 2.9 4.0 Vertaken Feedstocks 5.0 4.9 84.6 5.0 5.0 Cher Refined Prod. 5.8 1.4 3.3 6.7 3.3 1.2 ULS Diesel (15 ppm) 5.0 3.0 4.5 2.9 4.0 Vertaken Feedstocks 5.0 5.0 5.0 5.0 5.0 WTBE 4.7 3.6 4.8 6.8 4.8 RBOB 35.7 3.3 6.7 3.3 6.7 3.3 1.2 ULS Diesel (15 ppm) 5.0 3.0 4.5 2.9 4.0 Vertaken Feedstocks 5.0 5.0 5.0 5.0 5.0 WTBE 4.7 3.6 4.8 6.8 4.8 RBOB 35.7 3.3 6.7 3.3 6.7 3.3 1.2 ULS Diesel (15 ppm) 5.0 3.0 4.5 2.9 4.0 Vertaken Feedstocks 5.0 5.0 5.0 5.0 5.0 WTBE 4.7 3.6 4.8 6.8 4.8 RBOB 35.7 3.3 6.7 3.3 6.7 3.3 1.2 ULS Diesel (500 ppm) 33.67 33.48 32.48 34.22 32.39 Low Sulfur Fuel Oil 22.95 22.20 23.05 19.73 21.90 LS Diesel (500 ppm) 33.67 33.48 32.48 34.22 32.39 Low Sulfur Fuel Oil 20.75 19.37 20.12 17.34 18.22 Jet Fuel 32.78 32.49 31.54 31.43 31.55		33.97	32.14	33.01	32.85	30.65
Low Sulfur Fuel Oil		31.24	29.22			
High Sulfur Fuel Oil 19.92 18.60 19.91 16.38 17.42  Jet Fuel 32.79 30.74 30.57 30.94 31.00  LPG 22.07 21.76 19.84 18.11 21.35  Petchem. Feedstocks 25.67 25.08 25.60 26.53 23.39  Other Refined Prod. 23.54 23.89 24.32 21.74 21.16  Methanol 30.81 30.57 31.01 32.88 29.39  MTBE 44.00 44.22 43.95 44.89 41.26  RBOB 34.95 34.11 34.36 34.31 34.86  ULS Diesel (15 ppm) 34.94 33.32 33.45 33.16 32.66  * Crude Oil Import Quantities (Step 4)  Reformulated Mogas 35.7 5.0 5.0 5.0 2.1 1.6  Heating No. 2 40.2 1.1 5.0 2.6 5.0  LS Diesel (500 ppm) 1.4 3.3 20.5 3.3 27.8  Low Sulfur Fuel Oil 16.0 5.0 5.0 5.0 4.1  High Sulfur Fuel Oil 13.5 4.0 4.6 5.0 5.8  Jet Fuel 19.7 2.5 2.5 2.6 30.0  LPG 10.0 28.8 22.9 5.0 3.0  Petchem. Feedstocks 5.0 4.9 84.6 5.0 5.0  Other Refined Prod. 5.8 1.4 3.3 5.0 1.6  Methanol 5.0 5.0 5.0 5.0 5.0  MTBE 4.7 3.6 4.8 6.8 4.8  RBOB 35.7 3.3 6.7 3.3 1.2  ULS Diesel (15 ppm) 5.0 3.0 4.5 2.9 4.0  * Crude Oil Import Prices (Step 4)  Reformulated Mogas 37.05 36.18 37.24 36.44 37.47  Conventional Mogas 33.68 33.68 33.68 33.68 34.21 31.66  Heating No. 2 31.27 30.51 30.77 31.86 30.36  LS Diesel (500 ppm) 33.67 33.48 32.48 34.22 32.39  Low Sulfur Fuel Oil 22.95 22.20 23.05 19.73 21.90  High Sulfur Fuel Oil 22.95 22.20 23.05 19.73 21.90  High Sulfur Fuel Oil 20.75 19.37 20.12 17.34 18.22  Jet Fuel 32.78 32.49 31.54 31.43 31.35	LS Diesel (500 ppm)	33.21	32.59	32.78		31.77
Jet Fuel         32.79         30.74         30.57         30.94         31.00           LPG         22.07         21.76         19.84         18.11         21.35           Petchem. Feedstocks         25.67         25.08         25.60         26.53         23.39           Other Refined Prod.         23.54         23.89         24.32         21.74         21.16           Methanol         30.81         30.57         31.01         32.88         29.39           MTBE         44.00         44.22         43.95         44.89         41.26           RBOB         34.95         34.11         34.36         34.31         34.86           ULS Diesel (15 ppm)         34.94         33.32         33.45         33.16         32.66           * Crude Oil Import Quantities (Step 4)         **	Low Sulfur Fuel Oil	22.06	21.88	22.51	18.49	21.56
LPG	High Sulfur Fuel Oil	19.92	18.60	19.91	16.38	17.42
Petchem. Feedstocks 25.67 25.08 25.60 26.53 23.39 Other Refined Prod. 23.54 23.89 24.32 21.74 21.16 Methanol 30.81 30.57 31.01 32.88 29.39 MTBE 44.00 44.22 43.95 44.89 41.26 RBOB 34.95 34.11 34.36 34.31 34.86 ULS Diesel (15 ppm) 34.94 33.32 33.45 33.16 32.66 * Crude Oil Import Quantities (Step 4) Reformulated Mogas 35.7 5.0 5.0 5.0 2.1 1.6 Heating No. 2 40.2 1.1 5.0 2.6 5.0 LS Diesel (500 ppm) 1.4 3.3 20.5 33.3 27.8 Low Sulfur Fuel Oil 16.0 5.0 5.0 5.0 4.1 High Sulfur Fuel Oil 13.5 4.0 4.6 5.0 5.8 Jet Fuel 19.7 2.5 2.5 2.6 30.0 LPG 10.0 28.8 22.9 5.0 3.0 Petchem. Feedstocks 5.0 4.9 84.6 5.0 5.0 Cher Refined Prod. 5.8 1.4 3.3 5.0 1.6 Methanol 5.0 5.0 5.0 5.0 5.0 MTBE 4.7 3.6 4.8 6.8 4.8 RBOB 35.7 3.3 6.7 3.3 1.2 ULS Diesel (15 ppm) 5.0 3.0 4.5 2.9 4.0 *Crude Oil Import Prices (Step 4) Reformulated Mogas 37.05 36.18 37.24 36.44 37.47 Conventional Mogas 33.68 33.68 33.68 34.21 31.66 Heating No. 2 31.27 30.51 30.77 31.86 30.36 LS Diesel (500 ppm) 33.67 33.48 32.48 34.22 32.39 Low Sulfur Fuel Oil 22.95 22.20 23.05 19.73 21.90 High Sulfur Fuel Oil 20.75 19.37 20.12 17.34 18.22 Jet Fuel 32.78 32.49 31.54 31.43 31.35	Jet Fuel	32.79	30.74	30.57	30.94	31.00
Petchem. Feedstocks 25.67 25.08 25.60 26.53 23.39 Other Refined Prod. 23.54 23.89 24.32 21.74 21.16 Methanol 30.81 30.57 31.01 32.88 29.39 MTBE 44.00 44.22 43.95 44.89 41.26 RBOB 34.95 34.11 34.36 34.31 34.86 ULS Diesel (15 ppm) 34.94 33.32 33.45 33.16 32.66 * Crude Oil Import Quantities (Step 4) Reformulated Mogas 35.7 5.0 5.0 5.0 2.1 1.6 Heating No. 2 40.2 1.1 5.0 2.6 5.0 LS Diesel (500 ppm) 1.4 3.3 20.5 33.3 27.8 Low Sulfur Fuel Oil 16.0 5.0 5.0 5.0 4.1 High Sulfur Fuel Oil 13.5 4.0 4.6 5.0 5.8 Jet Fuel 19.7 2.5 2.5 2.6 30.0 LPG 10.0 28.8 22.9 5.0 3.0 Petchem. Feedstocks 5.0 4.9 84.6 5.0 5.0 Cher Refined Prod. 5.8 1.4 3.3 5.0 1.6 Methanol 5.0 5.0 5.0 5.0 5.0 MTBE 4.7 3.6 4.8 6.8 4.8 RBOB 35.7 3.3 6.7 3.3 1.2 ULS Diesel (15 ppm) 5.0 3.0 4.5 2.9 4.0 *Crude Oil Import Prices (Step 4) Reformulated Mogas 37.05 36.18 37.24 36.44 37.47 Conventional Mogas 33.68 33.68 33.68 34.21 31.66 Heating No. 2 31.27 30.51 30.77 31.86 30.36 LS Diesel (500 ppm) 33.67 33.48 32.48 34.22 32.39 Low Sulfur Fuel Oil 22.95 22.20 23.05 19.73 21.90 High Sulfur Fuel Oil 20.75 19.37 20.12 17.34 18.22 Jet Fuel 32.78 32.49 31.54 31.43 31.35	LPG	22.07	21.76	19.84	18.11	21.35
Other Refined Prod. 23.54 23.89 24.32 21.74 21.16 Methanol 30.81 30.57 31.01 32.88 29.39 MTBE 44.00 44.22 43.95 44.89 41.26 RBOB 34.95 34.11 34.36 34.31 34.86 ULS Diesel (15 ppm) 34.94 33.32 33.45 33.16 32.66 * Crude Oil Import Quantities (Step 4) Reformulated Mogas 35.7 5.0 5.0 5.0 1.2 Conventional Mogas 34.4 5.0 5.0 2.1 1.6 Heating No. 2 40.2 1.1 5.0 2.6 5.0 LS Diesel (500 ppm) 1.4 3.3 20.5 3.3 27.8 Low Sulfur Fuel Oil 16.0 5.0 5.0 5.0 4.1 High Sulfur Fuel Oil 13.5 4.0 4.6 5.0 5.8 Jet Fuel 19.7 2.5 2.5 2.6 30.0 LPG 10.0 28.8 22.9 5.0 3.0 Petchem. Feedstocks 5.0 4.9 84.6 5.0 5.0 Cher Refined Prod. 5.8 1.4 3.3 5.0 1.6 Methanol 5.0 5.0 5.0 5.0 5.0 MTBE 4.7 3.6 4.8 6.8 4.8 RBOB 35.7 3.3 6.7 3.3 1.2 ULS Diesel (15 ppm) 5.0 3.0 4.5 2.9 4.0 * Crude Oil Import Prices (Step 4) Reformulated Mogas 37.05 36.18 37.24 36.44 37.47 Conventional Mogas 33.68 33.68 33.68 34.21 31.66 Heating No. 2 31.27 30.51 30.77 31.86 30.36 LS Diesel (500 ppm) 33.67 33.48 32.48 34.22 32.39 Low Sulfur Fuel Oil 22.95 22.20 23.05 19.73 21.90 High Sulfur Fuel Oil 22.95 22.20 23.05 19.73 21.90 High Sulfur Fuel Oil 20.75 19.37 20.12 17.34 18.22 Jet Fuel 32.78 32.49 31.54 31.43 31.35	Petchem. Feedstocks					
Methanol         30.81         30.57         31.01         32.88         29.39           MTBE         44.00         44.22         43.95         44.89         41.26           RBOB         34.95         34.11         34.36         34.31         34.86           ULS Diesel (15 ppm)         34.94         33.32         33.45         33.16         32.66           * Crude Oil Import Quantities (Step 4)         Reformulated Mogas         35.7         5.0         5.0         5.0         1.2           Conventional Mogas         34.4         5.0         5.0         2.1         1.6           Heating No. 2         40.2         1.1         5.0         2.6         5.0           LS Diesel (500 ppm)         1.4         3.3         20.5         3.3         27.8           Low Sulfur Fuel Oil         16.0         5.0         5.0         5.0         4.1           High Sulfur Fuel Oil         13.5         4.0         4.6         5.0         5.8           Jet Fuel         19.7         2.5         2.5         2.6         30.0           Petchem. Feedstocks         5.0         4.9         84.6         5.0         5.0           Other Refined Prod.         5.8 <td></td> <td></td> <td></td> <td>24.32</td> <td></td> <td></td>				24.32		
MTBE						
RBOB						
ULS Diesel (15 ppm) 34.94 33.32 33.45 33.16 32.66 * Crude Oil Import Quantities (Step 4) Reformulated Mogas 35.7 5.0 5.0 5.0 1.2 Conventional Mogas 34.4 5.0 5.0 2.1 1.6 Heating No. 2 40.2 1.1 5.0 2.6 5.0 LS Diesel (500 ppm) 1.4 3.3 20.5 3.3 27.8 Low Sulfur Fuel Oil 16.0 5.0 5.0 5.0 4.1 High Sulfur Fuel Oil 13.5 4.0 4.6 5.0 5.8 Jet Fuel 19.7 2.5 2.5 2.6 30.0 LPG 10.0 28.8 22.9 5.0 3.0 Petchem. Feedstocks 5.0 4.9 84.6 5.0 5.0 Other Refined Prod. 5.8 1.4 3.3 5.0 1.6 Methanol 5.0 5.0 5.0 5.0 5.0 MTBE 4.7 3.6 4.8 6.8 4.8 RBOB 35.7 3.3 6.7 3.3 1.2 ULS Diesel (15 ppm) 5.0 3.0 4.5 2.9 4.0 *Crude Oil Import Prices (Step 4) Reformulated Mogas 37.05 36.18 37.24 36.44 37.47 Conventional Mogas 33.68 33.68 33.68 34.21 31.66 Heating No. 2 31.27 30.51 30.77 31.86 30.36 LS Diesel (500 ppm) 33.67 33.48 32.48 34.22 32.39 Low Sulfur Fuel Oil 22.95 22.20 23.05 19.73 21.90 High Sulfur Fuel Oil 20.75 19.37 20.12 17.34 18.22 Jet Fuel 32.78 32.49 31.54 31.43 31.35						
* Crude Oil Import Quantities (Step 4) Reformulated Mogas						
Reformulated Mogas 35.7 5.0 5.0 5.0 1.2 Conventional Mogas 34.4 5.0 5.0 2.1 1.6 Heating No. 2 40.2 1.1 5.0 2.6 5.0 LS Diesel (500 ppm) 1.4 3.3 20.5 3.3 27.8 Low Sulfur Fuel Oil 16.0 5.0 5.0 5.0 4.1 High Sulfur Fuel Oil 13.5 4.0 4.6 5.0 5.8 Jet Fuel 19.7 2.5 2.5 2.6 30.0 LPG 10.0 28.8 22.9 5.0 3.0 Petchem. Feedstocks 5.0 4.9 84.6 5.0 5.0 Cher Refined Prod. 5.8 1.4 3.3 5.0 1.6 Methanol 5.0 5.0 5.0 5.0 MTBE 4.7 3.6 4.8 6.8 4.8 RBOB 35.7 3.3 6.7 3.3 1.2 ULS Diesel (15 ppm) 5.0 3.0 4.5 2.9 4.0 *Crude Oil Import Prices (Step 4) Reformulated Mogas 37.05 36.18 37.24 36.44 37.47 Conventional Mogas 33.68 33.68 33.68 34.21 31.66 Heating No. 2 31.27 30.51 30.77 31.86 30.36 LS Diesel (500 ppm) 33.67 33.48 32.48 34.22 32.39 Low Sulfur Fuel Oil 22.95 22.20 23.05 19.73 21.90 High Sulfur Fuel Oil 20.75 19.37 20.12 17.34 18.22 Jet Fuel				33.10	00.10	32.00
Conventional Mogas 34.4 5.0 5.0 2.1 1.6 Heating No. 2 40.2 1.1 5.0 2.6 5.0 LS Diesel (500 ppm) 1.4 3.3 20.5 3.3 27.8 Low Sulfur Fuel Oil 16.0 5.0 5.0 5.0 4.1 High Sulfur Fuel Oil 13.5 4.0 4.6 5.0 5.8 Jet Fuel 19.7 2.5 2.5 2.6 30.0 LPG 10.0 28.8 22.9 5.0 3.0 Petchem. Feedstocks 5.0 4.9 84.6 5.0 5.0 Other Refined Prod. 5.8 1.4 3.3 5.0 1.6 Methanol 5.0 5.0 5.0 5.0 5.0 MTBE 4.7 3.6 4.8 6.8 4.8 RBOB 35.7 3.3 6.7 3.3 1.2 ULS Diesel (15 ppm) 5.0 3.0 4.5 2.9 4.0 * Crude Oil Import Prices (Step 4) Reformulated Mogas 37.05 36.18 37.24 36.44 37.47 Conventional Mogas 33.68 33.68 33.68 34.21 31.66 Heating No. 2 31.27 30.51 30.77 31.86 30.36 Heating No. 2 31.27 30.51 30.77 31.86 30.36 LS Diesel (500 ppm) 33.67 33.48 32.48 34.22 32.39 Low Sulfur Fuel Oil 22.95 22.20 23.05 19.73 21.90 High Sulfur Fuel Oil 20.75 19.37 20.12 17.34 18.22 Jet Fuel 32.78 32.49 31.54 31.43 31.35				5 0	5 0	1 2
Heating No. 2						
LS Diesel (500 ppm) 1.4 3.3 20.5 3.3 27.8 Low Sulfur Fuel Oil 16.0 5.0 5.0 5.0 4.1 High Sulfur Fuel Oil 13.5 4.0 4.6 5.0 5.8 Jet Fuel 19.7 2.5 2.5 2.6 30.0 LPG 10.0 28.8 22.9 5.0 3.0 Petchem. Feedstocks 5.0 4.9 84.6 5.0 5.0 5.0 Other Refined Prod. 5.8 1.4 3.3 5.0 1.6 Methanol 5.0 5.0 5.0 5.0 MTBE 4.7 3.6 4.8 6.8 4.8 RBOB 35.7 3.3 6.7 3.3 1.2 ULS Diesel (15 ppm) 5.0 3.0 4.5 2.9 4.0 * Crude Oil Import Prices (Step 4) Reformulated Mogas 37.05 36.18 37.24 36.44 37.47 Conventional Mogas 33.68 33.68 33.68 34.21 31.66 Heating No. 2 31.27 30.51 30.77 31.86 30.36 LS Diesel (500 ppm) 33.67 33.48 32.48 34.22 32.39 Low Sulfur Fuel Oil 22.95 22.20 23.05 19.73 21.90 High Sulfur Fuel Oil 20.75 19.37 20.12 17.34 18.22 Jet Fuel 32.78 32.49 31.54 31.43 31.35						
Low Sulfur Fuel Oil 16.0 5.0 5.0 5.0 4.1 High Sulfur Fuel Oil 13.5 4.0 4.6 5.0 5.8 Jet Fuel 19.7 2.5 2.5 2.6 30.0 LPG 10.0 28.8 22.9 5.0 3.0 Petchem. Feedstocks 5.0 4.9 84.6 5.0 5.0 Other Refined Prod. 5.8 1.4 3.3 5.0 1.6 Methanol 5.0 5.0 5.0 5.0 MTBE 4.7 3.6 4.8 6.8 4.8 RBOB 35.7 3.3 6.7 3.3 1.2 ULS Diesel (15 ppm) 5.0 3.0 4.5 2.9 4.0 * Crude Oil Import Prices (Step 4) Reformulated Mogas 37.05 36.18 37.24 36.44 37.47 Conventional Mogas 33.68 33.68 33.68 34.21 31.66 Heating No. 2 31.27 30.51 30.77 31.86 30.36 LS Diesel (500 ppm) 33.67 33.48 32.48 34.22 32.39 Low Sulfur Fuel Oil 22.95 22.20 23.05 19.73 21.90 High Sulfur Fuel Oil 20.75 19.37 20.12 17.34 18.22 Jet Fuel 32.78 32.49 31.54 31.43 31.35						
High Sulfur Fuel Oil 13.5 4.0 4.6 5.0 5.8  Jet Fuel 19.7 2.5 2.5 2.6 30.0  LPG 10.0 28.8 22.9 5.0 3.0  Petchem. Feedstocks 5.0 4.9 84.6 5.0 5.0  Other Refined Prod. 5.8 1.4 3.3 5.0 1.6  Methanol 5.0 5.0 5.0 5.0 5.0 5.0  MTBE 4.7 3.6 4.8 6.8 4.8  RBOB 35.7 3.3 6.7 3.3 1.2  ULS Diesel (15 ppm) 5.0 3.0 4.5 2.9 4.0  * Crude Oil Import Prices (Step 4)  Reformulated Mogas 37.05 36.18 37.24 36.44 37.47  Conventional Mogas 33.68 33.68 33.68 34.21 31.66  Heating No. 2 31.27 30.51 30.77 31.86 30.36  LS Diesel (500 ppm) 33.67 33.48 32.48 34.22 32.39  Low Sulfur Fuel Oil 22.95 22.20 23.05 19.73 21.90  High Sulfur Fuel Oil 20.75 19.37 20.12 17.34 18.22  Jet Fuel 32.78 32.49 31.54 31.43 31.35						
Jet Fuel       19.7       2.5       2.5       2.6       30.0         LPG       10.0       28.8       22.9       5.0       3.0         Petchem. Feedstocks       5.0       4.9       84.6       5.0       5.0         Other Refined Prod.       5.8       1.4       3.3       5.0       1.6         Methanol       5.0       5.0       5.0       5.0       5.0         MTBE       4.7       3.6       4.8       6.8       4.8         RBOB       35.7       3.3       6.7       3.3       1.2         ULS Diesel (15 ppm)       5.0       3.0       4.5       2.9       4.0         * Crude Oil Import Prices (Step 4)       8       37.24       36.44       37.47         Conventional Mogas       33.68       33.68       33.68       34.21       31.66         Heating No. 2       31.27       30.51       30.77       31.86       30.36         LS Diesel (500 ppm)       33.67       33.48       32.48       34.22       32.39         Low Sulfur Fuel Oil       22.95       22.20       23.05       19.73       21.90         High Sulfur Fuel Oil       20.75       19.37       20.12       17.34 </td <td></td> <td></td> <td></td> <td></td> <td></td> <td></td>						
LPG 10.0 28.8 22.9 5.0 3.0 Petchem. Feedstocks 5.0 4.9 84.6 5.0 5.0 Other Refined Prod. 5.8 1.4 3.3 5.0 1.6 Methanol 5.0 5.0 5.0 5.0 5.0 MTBE 4.7 3.6 4.8 6.8 4.8 RBOB 35.7 3.3 6.7 3.3 1.2 ULS Diesel (15 ppm) 5.0 3.0 4.5 2.9 4.0 * Crude Oil Import Prices (Step 4) Reformulated Mogas 37.05 36.18 37.24 36.44 37.47 Conventional Mogas 33.68 33.68 33.68 34.21 31.66 Heating No. 2 31.27 30.51 30.77 31.86 30.36 LS Diesel (500 ppm) 33.67 33.48 32.48 34.22 32.39 Low Sulfur Fuel Oil 22.95 22.20 23.05 19.73 21.90 High Sulfur Fuel Oil 20.75 19.37 20.12 17.34 18.22 Jet Fuel 32.78 32.49 31.54 31.43 31.35						
Petchem. Feedstocks       5.0       4.9       84.6       5.0       5.0         Other Refined Prod.       5.8       1.4       3.3       5.0       1.6         Methanol       5.0       5.0       5.0       5.0       5.0         MTBE       4.7       3.6       4.8       6.8       4.8         RBOB       35.7       3.3       6.7       3.3       1.2         ULS Diesel (15 ppm)       5.0       3.0       4.5       2.9       4.0         * Crude Oil Import Prices (Step 4)       **						
Other Refined Prod. 5.8 1.4 3.3 5.0 1.6 Methanol 5.0 5.0 5.0 5.0 5.0 5.0 MTBE 4.7 3.6 4.8 6.8 4.8 RBOB 35.7 3.3 6.7 3.3 1.2 ULS Diesel (15 ppm) 5.0 3.0 4.5 2.9 4.0 * Crude Oil Import Prices (Step 4) Reformulated Mogas 37.05 36.18 37.24 36.44 37.47 Conventional Mogas 33.68 33.68 33.68 34.21 31.66 Heating No. 2 31.27 30.51 30.77 31.86 30.36 LS Diesel (500 ppm) 33.67 33.48 32.48 34.22 32.39 Low Sulfur Fuel Oil 22.95 22.20 23.05 19.73 21.90 High Sulfur Fuel Oil 20.75 19.37 20.12 17.34 18.22 Jet Fuel 32.78 32.49 31.54 31.43 31.35						
Methanol       5.0       5.0       5.0       5.0       5.0         MTBE       4.7       3.6       4.8       6.8       4.8         RBOB       35.7       3.3       6.7       3.3       1.2         ULS Diesel (15 ppm)       5.0       3.0       4.5       2.9       4.0         * Crude Oil Import Prices (Step 4)       ** <td></td> <td></td> <td></td> <td></td> <td></td> <td></td>						
MTBE       4.7       3.6       4.8       6.8       4.8         RBOB       35.7       3.3       6.7       3.3       1.2         ULS Diesel (15 ppm)       5.0       3.0       4.5       2.9       4.0         * Crude Oil Import Prices (Step 4)       ** <td< td=""><td></td><td></td><td></td><td></td><td></td><td></td></td<>						
RBOB 35.7 3.3 6.7 3.3 1.2 ULS Diesel (15 ppm) 5.0 3.0 4.5 2.9 4.0 * Crude Oil Import Prices (Step 4) Reformulated Mogas 37.05 36.18 37.24 36.44 37.47 Conventional Mogas 33.68 33.68 33.68 34.21 31.66 Heating No. 2 31.27 30.51 30.77 31.86 30.36 LS Diesel (500 ppm) 33.67 33.48 32.48 34.22 32.39 Low Sulfur Fuel Oil 22.95 22.20 23.05 19.73 21.90 High Sulfur Fuel Oil 20.75 19.37 20.12 17.34 18.22 Jet Fuel 32.78 32.49 31.54 31.43 31.35						
ULS Diesel (15 ppm) 5.0 3.0 4.5 2.9 4.0 * Crude Oil Import Prices (Step 4)  Reformulated Mogas 37.05 36.18 37.24 36.44 37.47 Conventional Mogas 33.68 33.68 33.68 34.21 31.66 Heating No. 2 31.27 30.51 30.77 31.86 30.36 LS Diesel (500 ppm) 33.67 33.48 32.48 34.22 32.39 Low Sulfur Fuel Oil 22.95 22.20 23.05 19.73 21.90 High Sulfur Fuel Oil 20.75 19.37 20.12 17.34 18.22 Jet Fuel 32.78 32.49 31.54 31.43 31.35						
* Crude Oil Import Prices (Step 4)  Reformulated Mogas 37.05 36.18 37.24 36.44 37.47  Conventional Mogas 33.68 33.68 33.68 34.21 31.66  Heating No. 2 31.27 30.51 30.77 31.86 30.36  LS Diesel (500 ppm) 33.67 33.48 32.48 34.22 32.39  Low Sulfur Fuel Oil 22.95 22.20 23.05 19.73 21.90  High Sulfur Fuel Oil 20.75 19.37 20.12 17.34 18.22  Jet Fuel 32.78 32.49 31.54 31.43 31.35						
Reformulated Mogas 37.05 36.18 37.24 36.44 37.47 Conventional Mogas 33.68 33.68 33.68 34.21 31.66 Heating No. 2 31.27 30.51 30.77 31.86 30.36 LS Diesel (500 ppm) 33.67 33.48 32.48 34.22 32.39 Low Sulfur Fuel Oil 22.95 22.20 23.05 19.73 21.90 High Sulfur Fuel Oil 20.75 19.37 20.12 17.34 18.22 Jet Fuel 32.78 32.49 31.54 31.43 31.35				4.5	2.9	4.0
Conventional Mogas       33.68       33.68       33.68       34.21       31.66         Heating No. 2       31.27       30.51       30.77       31.86       30.36         LS Diesel (500 ppm)       33.67       33.48       32.48       34.22       32.39         Low Sulfur Fuel Oil       22.95       22.20       23.05       19.73       21.90         High Sulfur Fuel Oil       20.75       19.37       20.12       17.34       18.22         Jet Fuel       32.78       32.49       31.54       31.43       31.35				-		
Heating No. 231.2730.5130.7731.8630.36LS Diesel (500 ppm)33.6733.4832.4834.2232.39Low Sulfur Fuel Oil22.9522.2023.0519.7321.90High Sulfur Fuel Oil20.7519.3720.1217.3418.22Jet Fuel32.7832.4931.5431.4331.35						
LS Diesel (500 ppm) 33.67 33.48 32.48 34.22 32.39 Low Sulfur Fuel Oil 22.95 22.20 23.05 19.73 21.90 High Sulfur Fuel Oil 20.75 19.37 20.12 17.34 18.22 Jet Fuel 32.78 32.49 31.54 31.43 31.35						
Low Sulfur Fuel Oil 22.95 22.20 23.05 19.73 21.90 High Sulfur Fuel Oil 20.75 19.37 20.12 17.34 18.22 Jet Fuel 32.78 32.49 31.54 31.43 31.35		31.27	30.51	30.77	31.86	30.36
High Sulfur Fuel Oil       20.75       19.37       20.12       17.34       18.22         Jet Fuel       32.78       32.49       31.54       31.43       31.35	LS Diesel (500 ppm)			32.48	34.22	32.39
Jet Fuel     32.78     32.49     31.54     31.43     31.35	Low Sulfur Fuel Oil	22.95	22.20	23.05	19.73	21.90
	High Sulfur Fuel Oil	20.75	19.37	20.12	17.34	18.22
	Jet Fuel		32.49	31.54	31.43	31.35
	LPG	22.11	22.16	20.77	18.87	22.58

Fetchem. Feedstocks						
Methanol         31,82         32,34         32,70         33,32         30,36           MTBE         45,66         45,66         44,82         45,68         42,92           BBD         34,34         35,57         35,38         36,18         34,82           ULS Dissel (15 ppm)         34,91         34,06         34,67         34,82           Corventional Mogas         181,0         7,5         7,5         7,5         7,5           Conventional Mogas         181,0         7,5         10.0         3,1         4,6           Heating No. 2         140,6         1,5         7,5         7,5         7,5           Low Sulfur Fuel Oil         60.8         5.8         13,8         7,5         7,5           Jet Fuel         54,0         3.8         3.8         3.9         74,5           Jet Fuel         54,0         3.8         3.8         3.9         74,5           Det Chem Redstocks         10.0         7,4         169,2         7,5         7,5           Petchem.         Feedstocks         10.0         7,4         169,2         7,5         7,5           Robance         7,5         7,5         7,5         7,5         7,		26.43	26.34	26.40	27.36	24.84
MTBE	Other Refined Prod.	23.72	24.70		22.19	22.01
Name	Methanol	31.82	32.34	32.70	33.32	30.36
ULS Diesel (15 ppm) 34.91 34.06 34.67 34.18 33.52   **Crude oil Import Prices (Step 5)**  Reformulated Mogas 181.0 7.5 7.5 7.5 5.6   Conventional Mogas 187.9 7.5 10.0 3.1 4.6   Reating No. 2 140.6 1.5 7.5 3.9 7.5   LS Diesel (500) ppm) 5.1 4.9 227.6 4.9 43.5   Low Sulfur Fuel oil 60.0 7.5 7.5 7.5 6.6   High Sulfur Fuel oil 60.8 5.8 13.8 7.5 24.5   Jef Fuel 54.0 3.8 3.8 3.9 74.5   LPG 30.0 110.5 38.0 10.5 5.5   Petchem. Feedstocks 10.0 7.4 169.2 7.5 7.5 7.5   Cher Refined Prod. 35.5 2.0 16.6 7.5 7.5 7.5   MTBE 7.0 5.4 7.2 10.6 7.2   RBOB 181.0 4.9 16.7 4.9 13.1   LUS Diesel (15 ppm) 35.0 4.5 6.8 4.4 6.0   ** Crude Oil Import Prices (Step 5)**  Reformulated Mogas 36.84 35.83 37.49 37.31 34.84   Reating No. 2 33.73 32.70 33.09 34.97 33.41   LS Diesel (500 ppm) 36.97 35.66 35.52 36.04 35.11   Low Sulfur Fuel Oil 21.57 20.01 21.94 20.88 19.38   Jef Fuel 36.10 34.78 32.57 34.06 32.2   Jef G 23.95 24.09 21.31 19.65 23.88   Petchem. Feedstocks 29.30 28.28 28.39 29.75 27.4   Ather Refined Prod. 25.55 26.32 27.05 25.02 22.79   Methanol 37.99 33.67 36.6 35.10 37.94 38.88   Jef G 39.16 36.90 39.16 36.90 39.16 37.94 38.86   Jef G 23.95 24.09 21.31 19.65 23.88   Petchem. Feedstocks 29.30 28.28 28.39 29.75 27.14   Ather Refined Prod. 25.55 26.32 27.05 25.02 22.79   Methanol Mogas 56.2 1.2 1.2 1.2 1.2 1.2   LPG 23.95 24.09 21.31 19.65 23.88   Petchem. Feedstocks 29.30 28.28 28.39 29.75 27.5   Methanol 37.49 47.46 47.29 48.76 45.43   RBOB 39.16 36.96 39.61 37.94 38.86   ULS Diesel (15 ppm) 36.63 36.10 37.10 36.22 35.26    * Crude Oil Import Quantities (Step 1)   Reformulated Mogas 56.2 1.2 1.2 1.2 1.2 1.2   LPG 3.5 1.2 1.2 1.2 1.2 1.2 1.2 1.2   LPG 3.5 1.2 1.2 1.2 1.2 1.2 1.2 1.2 1.2   LPG 3.5 1.2 1.2 1.2 1.2 1.2 1.2 1.2 1.2 1.2 1.2	MTBE	45.66	45.66	44.82	45.68	42.92
* Crude Oil Import Quantities (Step 5) Reformulated Mogas 187.9 7.5 7.5 7.5 5.6 Conventional Mogas 187.9 7.5 10.0 3.1 4.6 Heating No. 2 140.6 1.5 7.5 3.9 7.5 LS Dissel (500 ppm) 5.1 4.9 227.6 4.9 43.5 Low Sulfur Fuel Oil 60.0 7.5 7.5 7.5 7.5 6.1 High Sulfur Fuel Oil 60.8 5.8 13.8 7.5 24.5 Jet Fuel 0il 60.8 5.8 13.8 7.5 24.5 Jet Fuel 0il 60.8 5.8 13.8 7.5 24.5 Jet Fuel 0il 60.8 5.8 13.8 7.5 5.6 Detchem. Feedstocks 10.0 7.4 169.2 7.5 7.5 Fetchem. Feedstocks 10.0 7.4 169.2 7.5 7.5 Methanol 7.5 7.5 7.5 7.5 7.5 7.5 MTBE 7.0 5.4 7.2 10.6 7.5 5.8 Methanol 7.5 7.5 7.5 7.5 7.5 7.5 Reformulated Mogas 36.84 35.83 37.40 37.3 ULS Diesel (15 ppm) 53.0 4.5 6.8 4.4 6.0 * Crude Oil Import Prices (Step 5) Reformulated Mogas 36.84 35.83 37.49 37.31 34.84 Heating No. 2 33.73 32.70 33.09 34.97 33.14 LS Diesel (500 ppm) 36.97 35.66 35.52 36.04 35.11 Low Sulfur Fuel Oil 24.00 24.41 24.47 20.26 23.23 Jet Fuel 36.10 34.78 22.5 2.0 Jet Fuel 36.10 34.78 22.5 2.0 Jet Fuel 36.10 34.78 22.5 2.5 2.5 2.5 Reformulated Mogas 36.63 35.83 37.49 37.31 34.84 Petchem. Feedstocks 29.30 28.28 28.39 29.75 27.14 Other Refined Prod. 25.55 26.32 27.05 25.02 22.79 MTBE 47.49 47.46 47.29 48.76 45.43 BOB 39.16 36.96 39.61 37.94 38.80 ULS Diesel (15 ppm) 36.63 36.10 37.10 36.22 35.26 * YPAR: 2005 * Crude Oil Import Quantities (Step 1) Reformulated Mogas 56.2 1.2 1.2 1.2 1.2 1.2 LPG 3.5 2.5 2.5 2.5 2.5 2.5 Low Sulfur Fuel Oil 22.5 1.2 1.2 1.2 1.2 1.2 LPG 3.5 2.5 2.5 2.5 2.5 Low Sulfur Fuel Oil 22.5 5.5 2.5 2.5 Low Sulfur Fuel Oil 24.80 23.92 23.68 21.56 23.10 High Sulfur Fuel Oil 24.80 23.92 23.68 21.56 23.10 Heating No. 2 32.06 31.75 31.24 32.47 30.56 Low Sulfur Fuel Oil 2	RBOB	34.34	35.57	35.38	36.18	34.82
* Crude 0il Import Quantities (Step 5) Reformulated Mogas 187.9 7.5 7.5 7.5 5.6 Conventional Mogas 187.9 7.5 10.0 3.1 4.6 Heating No. 2 140.6 1.5 7.5 3.9 7.5 LS Diesel (500 ppm) 5.1 4.9 227.6 4.9 43.5 Low Sulfur Fuel Oil 60.0 7.5 7.5 7.5 7.5 6.1 High Sulfur Fuel Oil 60.8 5.8 13.8 7.5 24.5 Jet Fuel 54.0 3.8 3.8 3.9 74.5 Jet Fuel 7.0 7.4 169.2 7.5 7.5 7.5 Petchem. Feedstocks 10.0 7.4 169.2 7.5 7.5 Petchem. Feefined Prod. 35.5 2.0 16.6 7.5 5.8 Methanol 7.5 7.5 7.5 7.5 7.5 7.5 7.5 MTBE 7.0 5.4 7.2 10.6 7.2 RBOB 181.0 4.9 16.7 4.9 13.1 ULS Diesel (15 ppm) 53.0 4.5 6.8 4.4 6.0 ** Crude Oil Import Prices (Step 5)* Reformulated Mogas 39.05 37.47 38.88 39.04 40.62 Conventional Mogas 36.84 35.83 37.49 37.31 34.84 Heating No. 2 33.73 32.70 33.09 34.97 33.14 LS Diesel (500 ppm) 36.97 35.66 35.52 36.04 35.11 Low Sulfur Fuel Oil 24.00 24.41 24.47 20.26 23.23 Jet Fuel 36.10 34.78 22.57 34.06 32.42 LPG 23.95 24.09 21.31 19.65 23.88 Jet Fuel 36.10 34.78 22.57 34.06 32.42 LPG 23.95 24.09 21.31 19.65 23.88 Jet Fuel 36.10 34.78 22.57 5.02 22.79 MEBE 47.49 47.46 47.29 48.76 45.43 The Refined Prod. 25.55 26.32 27.05 25.02 22.79 MEBE 47.49 47.46 47.29 48.76 45.43 The Reformulated Mogas 56.2 1.2 1.2 1.2 1.2 Conventional Mogas 56.2 1.2 1.2 1.2 1.2 LPG 3.9 16.6 3.5 1.2 1.2 1.2 1.2 1.2 LPG 3.5 1.5 1.2 1.2 1.2 1.2 1.2 LPG 3.5 1.5 1.2 1.2 1.2 1.2 1.2 LPG 3.5 1.5 1.5 1.2 1.2 1.2 1.2 LPG 3.5 1.5 1.5 1.2 1.2 1.2 1.2 1.2 LPG 3.5 1.5 1.5 1.2 1.2 1.2 1.2 1.2 LPG 3.5 1.5 1.5 1.2 1.2 1.2 1.2 1.2 LPG 3.5 1.5 1.5 1.2 1.2 1.2 1.2 1.2 LPG 3.5 1.5 1.5 1.2 1.2 1.2 1.2 1.2 LPG 3.5 1.5 1.5 1.2 1.2 1.2 1.2 1.2 LPG 3.5 1.5 1.5 1.5 1.2 1.2 1.2 1.2 1.2 LPG 3.5 1.5 1.5 1.5 1.5 1.5 1.5 1.5 1.5 1.5 1	ULS Diesel (15 ppm)	34.91	34.06	34.67	34.18	33.52
Reformulated Mogas 181.0 7.5 7.5 7.5 5.6 Conventional Mogas 187.9 7.5 10.0 3.1 4.6 Heating No. 2 140.6 1.5 7.5 3.9 7.5 LS Diesel (500 ppm) 5.1 4.9 227.6 4.9 43.5 Low Sulfur Fuel Oil 60.0 7.5 7.5 7.5 7.5 6.1 High Sulfur Fuel Oil 60.8 5.8 13.8 7.5 24.5 Det Fuel 54.0 3.8 3.8 3.9 74.5 LPG 30.0 110.5 38.0 10.5 5.5 Petchem. Feedstocks 10.0 7.4 169.2 7.5 7.5 Other Refined Prod. 35.5 2.0 16.6 7.5 7.8 MTBE 7.0 5.4 7.2 10.6 7.5 MTBE 11.0 4.9 16.7 4.9 13.1 ULS Diesel (15 ppm) 53.0 4.5 6.8 4.4 6.0 **Crude Oil I Import Prices (Step 5) Reformulated Mogas 39.05 37.47 38.88 39.04 40.62 Conventional Mogas 36.84 35.83 37.49 37.31 34.84 Heating No. 2 33.73 32.70 33.09 34.97 33.14 LS Diesel (500 ppm) 36.97 35.66 35.52 36.04 35.11 Low Sulfur Fuel Oil 21.57 20.01 21.94 20.88 19.38 Hethon 19.6 12.4 00 24.41 24.47 20.26 23.23 High Sulfur Fuel Oil 21.57 20.01 21.94 20.88 19.38 Det Fuel 36.10 34.78 32.57 34.66 32.42 LPG 23.95 24.09 21.31 19.65 23.88 Fetchem. Feedstocks 29.30 28.28 28.39 29.75 27.14 Other Refined Prod. 25.55 26.32 27.05 25.02 22.79 Methanol 33.99 33.97 34.82 36.55 32.00 MTBE 47.49 47.46 47.29 48.76 45.43 RBOB 10.0 2.5 5.5 2.5 2.5 2.5 Low Sulfur Fuel Oil 22.5 1.2 1.2 1.2 LPG 23.95 24.09 21.31 19.65 23.88 ULS Diesel (150 ppm) 36.63 36.10 37.10 36.22 35.26  ** YEAR: 2005 ** Crude Oil I Import Quantities (Step 1) Reformulated Mogas 56.2 1.2 1.2 1.2 1.2 LPG 3.5 1.2 1.2 1.2 1.2 1.2 LPG 3.5 1.4 1.4 4.0 2.5 2.5 2.5 2.5 2.5 Low Sulfur Fuel Oil 22.5 1.2 1.2 1.2 1.2 LPG 3.5 1.4 1.0 4.0 0.9 0.4  ** PEAR: 2005 ** Crude Oil Import Prices (Step 1) Reformulated Mogas 37.67 36.57 37.31 36.72 38.33 ULS Diesel (15 ppm) 9.6 0.5 0.5 0.5  ** Crude Oil Import Prices (Step 1) Reformulated Mogas 37.67 36.57 37.31 36.72 38.33  ** Crude Oil Import Prices (Step 1) Reformulated Mogas 37.67 36.57 37.31 36.72 38.33  ** Crude Oil Import Prices (Step 1) Reformulated Mogas 37.67 36.57 37.31 36.72 38.33  ** Crude Oil Import Prices (Step 1) Reformulated Mogas 37.67 36.57 37.31 36						
Conventional Mogas				7.5	7.5	5.6
Heating No. 2						
LS Diesel (500 ppm) 5.1 4.9 227.6 4.9 43.5 Low Sulfur Fuel Oil 60.0 7.5 7.5 7.5 6.1 High Sulfur Fuel Oil 60.8 5.8 13.8 7.5 24.5 LPG 30.0 110.5 38.0 10.5 5.5 Petchem. Feedstocks 10.0 7.4 169.2 7.5 7.5 7.5 Other Refined Prod. 35.5 2.0 16.6 7.5 7.5 7.5 7.5 7.5 7.5 7.5 7.5 7.5 7.5						
Low Sulfur Fuel Oil 60.8 7.5 7.5 7.5 6.1 High Sulfur Fuel Oil 60.8 5.8 13.8 7.5 24.5 Jet Fuel 54.0 3.8 3.8 3.9 74.5 EVG 30.0 110.5 38.0 10.5 5.5 Petchem. Feedstocks 10.0 7.4 169.2 7.5 7.5 Chher Refined Prod. 35.5 2.0 16.6 7.5 7.5 Cher Refined Prod. 35.5 2.0 16.6 7.5 7.5 7.5 MTBE 7.0 5.4 7.2 10.6 7.2 RBOB 181.0 4.9 16.7 4.9 13.1 ULS Diesel (15 ppm) 53.0 4.5 6.8 4.4 6.0 **Crude Oil Import Prices (Step 5)** Reformulated Mogas 39.05 37.47 38.88 39.04 40.62 Conventional Mogas 36.84 35.83 37.49 37.31 34.84 Reating No. 2 33.73 32.70 33.09 34.97 33.14 LS Diesel (500 ppm) 36.97 35.66 35.52 36.04 35.11 Low Sulfur Fuel Oil 21.57 20.01 21.94 20.88 19.38 Jet Fuel 36.10 34.78 22.57 34.06 32.24 LPG 23.95 24.09 21.31 19.65 23.88 Petchem. Feedstocks 29.30 28.28 28.39 29.75 27.14 Other Refined Prod. 25.55 26.32 27.05 25.02 22.79 Methanol Mogas 39.16 36.96 39.61 37.94 38.86 ULS Diesel (15 ppm) 36.63 36.10 37.10 36.22 35.26 WIELD SULF Fuel Oil 24.7 49 47.46 47.29 48.76 45.43 RBOB 39.16 36.96 39.61 37.94 38.86 ULS Diesel (15 ppm) 36.63 36.10 37.10 36.22 35.26 WIELD SULF Fuel Oil 27.55 12.2 1.2 1.2 1.2 Conventional Mogas 120.0 2.5 5.0 2.5 7.5 Methanol Mogas 56.2 1.2 1.2 1.2 1.2 Conventional Mogas 120.0 2.5 5.0 2.5 2.5 2.5 2.5 2.5 Low Sulfur Fuel Oil 27.55 1.2 3.8 12.2 1.2 1.2 1.2 Conventional Mogas 120.0 2.5 5.0 2.5 2.5 2.5 2.5 2.5 2.5 2.5 2.5 2.5 2.5						
High Sulfur Fuel Oil   60.8   5.8   13.8   7.5   24.5     Det Fuel   54.0   3.8   3.8   3.9   74.5     LPG   30.0   110.5   38.0   10.5   5.5     Petchem. Feedstocks   10.0   7.4   169.2   7.5   7.5     Other Refined Prod.   35.5   2.0   16.6   7.5   5.8     Methanol   7.5   7.5   7.5   7.5   7.5   7.5     RBDB   181.0   4.9   16.7   4.9   13.1     ULS Diesel (15 ppm)   53.0   4.5   6.8   4.4   6.0     Conventional Mogas   39.05   37.47   38.88   39.04   40.62     Conventional Mogas   39.05   37.47   38.88   39.04   40.62     Conventional Mogas   36.84   35.83   37.49   37.31   34.84     Heating No. 2   33.73   32.70   33.09   34.97   33.14     LS Diesel (500 ppm)   6.6   35.52   36.04   35.11     Low Sulfur Fuel Oil   24.00   24.41   24.47   20.26   23.23     High Sulfur Fuel Oil   21.57   20.01   21.94   20.88   19.38     Lef Fuel   36.10   34.78   32.57   34.06   32.42     LPG   23.95   24.09   21.31   19.65   23.88     Petchem. Feedstocks   29.30   28.28   28.39   29.75   27.14     Other Refined Prod.   25.55   26.32   27.05   25.02   22.79     METBE   47.49   47.46   47.29   48.76   45.43     RBOB   39.16   36.96   39.61   37.94   38.86     * YEAR: 2005   * Crude Oil Import Quantities (Step I)     Reformulated Mogas   120.0   2.5   2.5   2.5   2.5     Low Sulfur Fuel Oil   27.5   1.2   1.2   1.2     Low Sulfur Fuel Oil   27.5   1.2   3.8   1.2   3.8     Methanol   33.99   33.97   34.82   36.55   2.5     * Crude Oil Import Quantities (Step I)     Reformulated Mogas   120.0   2.5   2.5   2.5   2.5     Conventional Mogas   120.0   2.5   2.5   2.5   2.5     Low Sulfur Fuel Oil   27.5   1.2   3.8   1.2   3.8     Methanol   27.5   1.2   3.8   1.2   3.8     Methanol   27.5   1.2   3.8   3.2   3.8     Methanol   27.5   1.2   3.8   3.2   3.8     Methanol   27.5   1.2   3.8   3.2   3.2     Migh Sulfur Fuel Oil   27.5   1.2   3.8   3.2   3.2     Migh Sulfur Fuel Oil   27.5   1.2   3.8   3.2   3.2     Migh Sulfur Fuel Oil   27.5   1.2   3.8   3.2   3.2     Migh Sulfur Fuel Oil   28.6   29.5   2.5   2.5   2.5   2.5						
Jef Fuel 54.0 3.8 3.8 3.9 74.5   Petchem. Feedstocks 10.0 7.4 169.2 7.5 7.5   Petchem. Feedstocks 10.0 7.4 169.2 7.5 7.5   Other Refined Prod. 35.5 2.0 16.6 7.5 5.8   Methanol 7.5 7.5 7.5 7.5 7.5 7.5   MTBE 7.0 5.4 7.2 10.6 7.2   BBOB 181.0 4.9 16.7 4.9 16.7 4.9 13.1   ULS Diesel (15 ppm) 53.0 4.5 6.8 4.4 6.0   * Crude Oil Import Prices (Step 5)   Reformulated Mogas 39.05 37.47 38.88 39.04 40.62   Conventional Mogas 36.84 35.83 37.49 37.31 34.84   Heating No. 2 33.73 32.70 33.09 34.97 33.14   LS Diesel (500 ppm) 36.97 35.66 35.52 36.04 35.11   Low Sulfur Fuel Oil 24.00 24.41 24.47 20.26 23.23   Jef Fuel 36.10 34.78 32.57 34.06 32.42   LFG 23.95 24.09 21.31 19.65 23.88   Petchem. Feedstocks 29.30 28.28 28.39 29.75 27.14   Other Refined Prod. 25.55 26.32 27.05 25.02 22.79   Methanol 33.99 33.97 34.82 36.55 32.02   MTBE 47.49 47.46 47.29 48.76 45.43   RBOB 39.16 36.96 39.61 37.94 28.86   ULS Diesel (15 ppm) 36.63 36.10 37.10 36.22 35.26   * YEAR: 2005 * * Crude Oil Import Quantities (Step 1)   Reformulated Mogas 56.2 1.2 1.2 1.2 1.2 1.2   LOW Sulfur Fuel Oil 22.5 1.2 1.2 1.2 1.2   LOW Sulfur Fuel Oil 22.5 1.2 1.2 1.2 1.2   LPG 3.5 14.0 4.0 0.9 0.4   Petchem. Feedstocks 5.0 2.5 2.5 2.5 2.5   LOW Sulfur Fuel Oil 27.5 1.2 3.8 1.2 1.2   LPG 3.5 14.0 4.0 0.9 0.4   Petchem. Feedstocks 5.0 2.5 1.2 1.2 1.2 1.2   LPG 3.5 14.0 4.0 0.9 0.4   Petchem. Feedstocks 5.0 2.5 1.2 5.5 2.5 2.5   Cheating No. 2 8.0 2.5 2.5 2.5 2.5 2.5 2.5   Cheating No. 2 8.0 2.5 2.5 2.5 2.5 2.5 2.5   Cheating No. 2 8.0 3.47 34.36 34.05 35.21 31.07   Reformulated Mogas 37.67 36.57 37.31 36.72 38.33   Conventional Mogas 37.67 36.57 3						
LPG						
Petchem. Feedstocks						
Other Refined Prod.         35.5         2.0         16.6         7.5	_					
Methanol         7.5         7.5         7.5         7.5         7.5         7.5         7.5         7.5         7.5         7.5         7.5         7.5         7.5         7.5         7.5         7.5         Regored         7.2         10.6         7.2         Rebor         7.2         10.6         7.2         Rebor         7.2         10.6         7.2         Rebor         7.2         10.6         7.2         10.7         2.0         13.1         10.1         13.1         10.1         13.1         10.1         13.1         10.1         13.1         13.1         10.1         13.1         10.1         13.1         10.1         13.1         10.1         13.1         10.1         13.1         10.1         13.1         10.1         13.1         14.1         14.2						
MTBE						
RBOB						
ULS Diesel (15 ppm) 53.0 4.5 6.8 4.4 6.0  * Crude Oil Import Prices (Step 5)  Reformulated Mogas 39.05 37.47 38.88 39.04 40.62  Conventional Mogas 36.84 35.83 37.49 37.31 34.84  Heating No. 2 33.73 32.70 33.09 34.97 33.14  LS Diesel (500 ppm) 36.97 35.66 35.52 36.04 35.11  Low Sulfur Fuel Oil 24.00 24.41 24.47 20.26 23.23  High Sulfur Fuel Oil 21.57 20.01 21.94 20.88 19.38  Jet Fuel 36.10 34.78 32.57 34.06 32.42  LPG 23.95 24.09 21.31 19.65 23.88  Petchem. Feedstocks 29.30 28.28 28.39 29.75 27.14  Other Refined Prod. 25.55 26.32 27.05 25.02 22.79  Methanol 33.99 33.97 34.82 36.55 32.02  MTBE 47.49 47.46 47.29 48.76 45.43  RBOB 39.16 36.96 39.61 37.94 38.86  ULS Diesel (15 ppm) 36.63 36.10 37.10 36.22 35.26  * YEAR: 2005  * Crude Oil Import Quantities (Step 1)  Reformulated Mogas 56.2 1.2 1.2 1.2 1.2  Conventional Mogas 120.0 2.5 5.0 2.5 2.5  LS Diesel (500 ppm) 12.0 2.55 5.5 2.5 2.5  Low Sulfur Fuel Oil 22.5 1.2 1.2 1.2 1.2  LPG 3.5 14.0 4.0 0.9 0.4  Petchem. Feedstocks 5.0 2.5 1.2 1.2 1.2 1.2  LPG 3.5 14.0 4.0 0.9 0.4  Petchem. Feedstocks 5.0 2.5 1.2 1.2 1.2 2.1  LPG 3.5 14.0 4.0 0.9 0.4  Petchem. Feedstocks 5.0 2.5 1.5 2.5  RBOB 56.2 2.5 2.5 2.5 2.5  RBOB 56.2 2						
* Crude Oil Import Prices (Step 5) Reformulated Mogas 39.05 37.47 38.88 39.04 40.62 Conventional Mogas 36.84 35.83 37.49 37.31 34.84 Heating No. 2 33.73 32.70 33.09 34.97 33.14 LS Diesel (500 ppm) 36.97 35.66 35.52 36.04 35.11 Low Sulfur Fuel Oil 24.00 24.41 24.47 20.26 23.23 High Sulfur Fuel Oil 21.57 20.01 21.94 20.88 19.38 Jet Fuel 36.10 34.78 32.57 34.06 32.42 LPG 23.95 24.09 21.31 19.65 23.88 Petchem. Feedstocks 29.30 28.28 28.39 29.75 27.14 Other Refined Prod. 25.55 26.32 27.05 25.02 22.79 Methanol 33.99 33.97 34.82 36.55 32.02 MTBE 47.49 47.46 47.29 48.76 45.43 RBOB 39.16 36.96 39.61 37.94 38.86 ULS Diesel (15 ppm) 36.63 36.10 37.10 36.22 35.26 * YEAR: 2005 * Crude Oil Import Quantities (Step 1) Reformulated Mogas 56.2 1.2 1.2 1.2 1.2 1.2 Conventional Mogas 120.0 2.5 5.0 2.5 7.5 Heating No. 2 80.0 2.5 5.0 2.5 2.5 LS Diesel (500 ppm) 12.0 2.5 5.0 2.5 2.5 Low Sulfur Fuel Oil 27.5 1.2 1.2 1.2 1.2 High Sulfur Fuel Oil 27.5 1.2 1.2 1.2 1.2 High Sulfur Fuel Oil 27.5 1.2 1.2 1.2 1.2 High Sulfur Fuel Oil 27.5 1.2 3.8 1.2 LPG 3.5 14.0 4.0 0.9 0.4 Petchem. Feedstocks 5.0 2.5 10.0 0.5 0.5 Methanol 2.5 2.5 2.5 2.5 2.5 MTBE 2.5 2.5 2.5 2.5 MTBE 3.5 2.5 2.5 2.5 2.5 MTBE 2.5 2.5 2.5 2.5 2.5 MTBE 3.5 2.5 2.5 2.5 2.5 MTBE 3.5 2.5 2.5 2.5 2.5 MTBE 3.5 2.5 2.5 2.5 2.5 2.5 MTBE 3.5 2.5 2.5 2.5 2.5 2.5 MTBE 3.5 2.5 2.5 2.5 2.5 2.5 MTBE 3.5 2.5 2.5 2.5 2.5 MTBE 3.5 2.5 2.5 2.5 2.5 MTBE 3.6 3.4 3.4 3.4 3.4 3.4 3.4 3.4 3.4 3.4 3.4						
Reformulated Mogas 39.05 37.47 38.88 39.04 40.62 Conventional Mogas 36.84 35.83 37.49 37.31 34.84 Heating No. 2 33.73 32.70 33.09 34.97 33.14 LS Diesel (500 ppm) 36.97 35.66 35.52 36.04 35.11 Low Sulfur Fuel Oil 24.00 24.41 24.47 20.26 23.23 High Sulfur Fuel Oil 21.57 20.01 21.94 20.88 19.38 Jet Fuel 36.10 34.78 32.57 34.06 32.42 LPG 23.95 24.09 21.31 19.65 23.88 Petchem. Feedstocks 29.30 28.28 28.39 29.75 27.14 Other Refined Prod. 25.55 26.32 27.05 25.02 22.79 Methanol 33.99 33.97 34.82 36.55 32.02 MTBE 47.49 47.46 47.29 48.76 45.43 RBOB 39.16 36.96 39.61 37.94 38.86 ULS Diesel (15 ppm) 36.63 36.10 37.10 36.22 35.26 *YEAR: 2005 *Crude Oil Import Quantities (Step 1) Reformulated Mogas 120.0 2.5 5.0 2.5 2.5 2.5 2.5 Low Sulfur Fuel Oil 22.5 1.2 1.2 1.2 1.2 1.2 Conventional Mogas 120.0 2.5 5.0 2.5 2.5 2.5 2.5 Low Sulfur Fuel Oil 27.5 1.2 3.8 1.2 8.8 Jet Fuel 16.2 1.2 1.2 1.2 1.2 1.2 1.2 Figh Sulfur Fuel Oil 27.5 1.2 3.8 1.2 8.8 Jet Fuel 16.2 1.2 1.2 1.2 1.2 1.2 1.2 Figh Sulfur Fuel Oil 27.5 1.2 3.8 1.2 8.8 Jet Fuel 16.2 1.2 1.2 1.2 1.2 1.2 1.2 1.2 1.2 1.2 1				6.8	4.4	6.0
Conventional Mogas 36.84 35.83 37.49 37.31 34.84 Heating No. 2 33.73 32.70 33.09 34.97 33.14 LS Diesel (500 ppm) 36.97 35.66 35.52 36.04 35.11 Low Sulfur Fuel Oil 24.00 24.41 24.47 20.26 23.23 High Sulfur Fuel Oil 21.57 20.01 21.94 20.88 19.38 Jet Fuel 36.10 34.78 32.57 34.06 32.42 LPG 23.95 24.09 21.31 19.65 23.88 Petchem. Feedstocks 29.30 28.28 28.39 29.75 27.14 Cher Refined Prod. 25.55 26.32 27.05 25.02 22.79 Methanol 33.99 33.97 34.82 36.55 32.02 MTBE 47.49 47.46 47.29 48.76 45.43 RBOB 39.16 36.96 39.61 37.94 38.86 ULS Diesel (15 ppm) 36.63 36.10 37.10 36.22 35.26 * YEAR: 2005 * Crude Oil Import Quantities (Step 1) Reformulated Mogas 56.2 1.2 1.2 1.2 1.2 Conventional Mogas 120.0 2.5 5.0 2.5 2.5 2.5 2.5 Low Sulfur Fuel Oil 22.5 1.2 1.2 1.2 1.2 1.2 LPG 1.3 Sulfur Fuel Oil 27.5 1.2 3.8 1.2 8.8 Jet Fuel 16.2 1.2 1.2 1.2 1.2 1.2 LPG 3.5 14.0 4.0 0.9 0.4 Petchem. Feedstocks 5.0 2.5 14.0 4.0 0.9 0.4 Petchem. Feedstocks 5.0 2.5 1.5 2.5 2.5 2.5 2.5 2.5 2.5 2.5 2.5 2.5 2	* Crude Oil Import Pric	es (Step	5)			
Heating No. 2 33.73 32.70 33.09 34.97 33.14 LS Diesel (500 ppm) 36.97 35.66 35.52 36.04 35.11 LOW Sulfur Fuel Oil 24.00 24.41 24.47 20.26 23.23 High Sulfur Fuel Oil 21.57 20.01 21.94 20.88 19.38 Jet Fuel 36.10 34.78 32.57 34.06 32.42 LFG 23.95 24.09 21.31 19.65 23.88 Petchem. Feedstocks 29.30 28.28 28.39 29.75 27.14 Other Refined Prod. 25.55 26.32 27.05 25.02 22.79 Methanol 33.99 33.97 34.82 36.55 32.02 MTBE 47.49 47.46 47.29 48.76 45.43 RBOB 39.16 36.96 39.61 37.94 38.86 ULS Diesel (15 ppm) 36.63 36.10 37.10 36.22 35.26 *YEAR: 2005 ** Crude Oil Import Quantities (Step 1) Reformulated Mogas 56.2 1.2 1.2 1.2 1.2 Conventional Mogas 120.0 2.5 5.0 2.5 2.5 2.5 2.5 LS Diesel (500 ppm) 12.0 2.5 5.0 2.5 2.5 2.5 2.5 Low Sulfur Fuel Oil 22.5 1.2 1.2 1.2 1.2 1.2 1.2 1.2 Ligh Sulfur Fuel Oil 22.5 1.2 1.2 1.2 1.2 1.2 Ligh Sulfur Fuel Oil 27.5 1.2 3.8 1.2 8.8 Jet Fuel 16.2 1.2 1.2 1.2 2.0 LPG 3.5 14.0 4.0 0.9 0.4 Petchem. Feedstocks 5.0 2.5 10.0 0.5 0.5 Methanol 2.5 2.5 2.5 2.5 2.5 2.5 0.5 Methanol 2.5 2.5 2.5 2.5 2.5 0.5 0.5 Methanol 2.5 2.5 2.5 2.5 2.5 2.5 0.5 0.5 Methanol 2.5 2.5 2.5 2.5 2.5 2.5 0.5 0.5 Methanol 2.5 2.5 2.5 2.5 2.5 2.5 0.5 0.5 0.5 Methanol 2.5 2.5 2.5 2.5 2.5 2.5 2.5 0.5 0.5 Methanol 2.5 2.5 2.5 2.5 2.5 2.5 0.5 0.5 0.5 Methanol 2.5 2.5 2.5 2.5 2.5 2.5 2.5 0.5 0.5 0.5 0.5 Methanol 2.5 2.5 2.5 2.5 2.5 2.5 2.5 0.5 0.5 0.5 0.5 0.5 0.5 0.5 0.5 0.5 0	Reformulated Mogas	39.05	37.47	38.88	39.04	40.62
Heating No. 2 33.73 32.70 33.09 34.97 33.14 LS Diesel (500 ppm) 36.97 35.66 35.52 36.04 35.11 LOW Sulfur Fuel Oil 24.00 24.41 24.47 20.26 23.23 High Sulfur Fuel Oil 21.57 20.01 21.94 20.88 19.38 Jet Fuel 36.10 34.78 32.57 34.06 32.42 LFG 23.95 24.09 21.31 19.65 23.88 Petchem. Feedstocks 29.30 28.28 28.39 29.75 27.14 Other Refined Prod. 25.55 26.32 27.05 25.02 22.79 Methanol 33.99 33.97 34.82 36.55 32.02 MTBE 47.49 47.46 47.29 48.76 45.43 RBOB 39.16 36.96 39.61 37.94 38.86 ULS Diesel (15 ppm) 36.63 36.10 37.10 36.22 35.26 *YEAR: 2005 ** Crude Oil Import Quantities (Step 1) Reformulated Mogas 56.2 1.2 1.2 1.2 1.2 Conventional Mogas 120.0 2.5 5.0 2.5 2.5 2.5 2.5 LS Diesel (500 ppm) 12.0 2.5 5.0 2.5 2.5 2.5 2.5 Low Sulfur Fuel Oil 22.5 1.2 1.2 1.2 1.2 1.2 1.2 1.2 1.2 1.2 1.2	Conventional Mogas	36.84	35.83	37.49	37.31	34.84
LS Diesel (500 ppm) 36.97 35.66 35.52 36.04 35.11 Low Sulfur Fuel Oil 24.00 24.41 24.47 20.26 23.23 High Sulfur Fuel Oil 21.57 20.01 21.94 20.88 19.38 Jet Fuel 36.10 34.78 32.57 34.06 32.42 LPG 23.95 24.09 21.31 19.65 23.88 Petchem. Feedstocks 29.30 28.28 28.39 29.75 27.14 Other Refined Prod. 25.55 26.32 27.05 25.02 22.79 Methanol 33.99 33.97 34.82 36.55 32.02 MTBE 47.49 47.46 47.29 48.76 45.43 RBOB 39.16 36.96 39.61 37.94 38.86 ULS Diesel (15 ppm) 36.63 36.10 37.10 36.22 35.26 * YEAR: 2005 * Crude Oil Import Quantities (Step 1) Reformulated Mogas 56.2 1.2 1.2 1.2 1.2 1.2 Conventional Mogas 120.0 2.5 5.0 2.5 2.5 LS Diesel (500 ppm) 12.0 2.5 5.0 2.5 2.5 Low Sulfur Fuel Oil 27.5 1.2 3.8 1.2 1.2 High Sulfur Fuel Oil 27.5 1.2 3.8 1.2 1.2 High Sulfur Fuel Oil 27.5 1.2 1.2 1.2 1.2 High Sulfur Fuel Oil 27.5 1.2 3.8 1.2 8.8 Jet Fuel 16.2 1.2 1.2 1.2 21.0 LPG 3.5 14.0 4.0 0.9 0.4 Petchem. Feedstocks 5.0 2.5 10.0 0.5 0.5 Wethanol 2.5 2.5 2.5 2.5 MTBE 2.5 2.5 2.5 2.5 MEBE 2.5 2.5 2.5 2.5 METBE 3.3 4.0 4.0 0.9 0.4 Petchem. Feedstocks 5.0 2.5 100.0 2.5 2.5 METBE 2.5 2.5 2.5 2.5 METBE 2.5 2.5 2.5 2.5 METBE 2.5 2.5 2.5 2.5 METBE 3.4 0 4.0 0.9 0.4 Petchem. Feedstocks 5.0 2.5 100.0 2.5 2.5 METBE 2.5 2.5 2.5 2.5 METBE 3.5 14.0 4.0 0.9 0.5  * Crude Oil Import Prices (Step 1) Reformulated Mogas 37.67 36.57 37.31 36.72 38.33 Conventional Mogas 33.47 34.36 34.05 35.21 31.07 Heating No. 2 32.06 31.75 31.24 32.47 30.56 LS Diesel (15 ppm) 9.6 0.5 0.5 0.5  * Crude Oil Import Prices (Step 1) Reformulated Mogas 37.67 36.57 37.31 36.72 38.33 Conventional Mogas 33.47 34.36 34.05 35.21 31.07 Heating No. 2 32.06 31.75 31.24 32.47 30.56 LS Diesel (500 ppm) 31.81 32.70 34.56 34.36 33.49 Low Sulfur Fuel Oil 22.10 21.88 21.18 17.79 21.74 Jet Fuel 34.02 31.85 32.10 32.68 32.39 LPG 23.41 23.19 23.43 20.38 23.25 Petchem. Feedstocks 27.68 26.51 27.56 28.15		33.73	32.70	33.09	34.97	33.14
Low Sulfur Fuel Oil 24.00 24.41 24.47 20.26 23.23 High Sulfur Fuel Oil 21.57 20.01 21.94 20.88 19.38 Jet Fuel 36.10 34.78 32.57 34.06 32.42 LPG 23.95 24.09 21.31 19.65 23.88 Petchem. Feedstocks 29.30 28.28 28.39 29.75 27.14 Other Refined Prod. 25.55 26.32 27.05 25.02 22.79 Methanol 33.99 33.97 34.82 36.55 32.02 MTBE 47.49 47.46 47.29 48.76 45.43 RBOB 39.16 36.96 39.61 37.94 38.86 ULS Diesel (15 ppm) 36.63 36.10 37.10 36.22 35.26 * YEAR: 2005 * Crude Oil Import Quantities (Step 1) Reformulated Mogas 56.2 1.2 1.2 1.2 1.2 Conventional Mogas 120.0 2.5 5.0 2.5 2.5 2.5 Low Sulfur Fuel Oil 22.5 1.2 1.2 1.2 1.2 High Sulfur Fuel Oil 27.5 1.2 3.8 1.2 8.8 1		36.97	35.66	35.52	36.04	
High Sulfur Fuel Oil 21.57 20.01 21.94 20.88 19.38  Jet Fuel 36.10 34.78 32.57 34.06 32.42  LPG 23.95 24.09 21.31 19.65 23.88  Petchem. Feedstocks 29.30 28.28 28.39 29.75 27.14  Other Refined Prod. 25.55 26.32 27.05 25.02 22.79  Methanol 33.99 33.97 34.82 36.55 32.02  MTBE 47.49 47.46 47.29 48.76 45.43  RBOB 39.16 36.96 39.61 37.94 38.86  ULS Diesel (15 ppm) 36.63 36.10 37.10 36.22 35.26  * YEAR: 2005  * Crude Oil Import Quantities (Step 1)  Reformulated Mogas 56.2 1.2 1.2 1.2 1.2 1.2  Conventional Mogas 120.0 2.5 5.0 2.5 7.5  Heating No. 2 80.0 2.5 5.0 2.5 7.5  LS Diesel (500 ppm) 12.0 2.5 5.0 2.5 2.5  LS Diesel (500 ppm) 12.0 2.5 5.0 2.5 2.5  LS Diesel (500 ppm) 12.0 2.5 1.2 1.2 1.2 1.2  High Sulfur Fuel Oil 27.5 1.2 3.8 1.2 8.8  Jet Fuel 16.2 1.2 1.2 1.2 21.0  LPG 3.5 14.0 4.0 0.9 0.4  Petchem. Feedstocks 5.0 2.5 100.0 2.5 2.5  Other Refined Prod. 4.5 0.5 2.0 0.5 0.5  MTBE 2.5 2.5 2.5 2.5  MTBE 3.34 34.0 34.05  ** Crude Oil Import Prices (Step 1)  Reformulated Mogas 37.67 36.57 37.31 36.72 38.33  Conventional Mogas 33.47 34.36 34.05 35.21 31.07  Heating No. 2 32.06 31.75 31.24 32.47 30.56  LS Diesel (500 ppm) 31.81 32.70 34.56 34.36 33.49  Low Sulfur Fuel Oil 24.80 23.92 23.68 21.56 23.10  High Sulfur Fuel Oil 24.80 23.92 23.68 21.56 23.10  High Sulfur Fuel Oil 22.10 21.88 21.18 17.79 21.74  Jet Fuel 34.02 31.85 32.10 32.68 32.39  LPG 23.41 23.19 23.43 20.38  Petchem. Feedstocks 27.68 26.51 27.56 28.15						
Jet Fuel 36.10 34.78 32.57 34.06 32.42 LPG 23.95 24.09 21.31 19.65 23.88 Petchem. Feedstocks 29.30 28.28 28.39 29.75 27.14 Other Refined Prod. 25.55 26.32 27.05 25.02 22.79 Methanol 33.99 33.97 34.82 36.55 32.02 MTBE 47.49 47.46 47.29 48.76 45.43 RBOB 39.16 36.96 39.61 37.94 38.86 ULS Diesel (15 ppm) 36.63 36.10 37.10 36.22 35.26 YEAR: 2005 ** Crude Oil Import Quantities (Step 1) Reformulated Mogas 56.2 1.2 1.2 1.2 1.2 1.2 Conventional Mogas 120.0 2.5 5.0 2.5 2.5 2.5 LS Diesel (500 ppm) 12.0 2.5 5.0 2.5 5.5 2.5 Low Sulfur Fuel Oil 27.5 1.2 3.8 1.2 1.2 1.2 1.2 High Sulfur Fuel Oil 27.5 1.2 3.8 1.2 1.2 1.2 1.2 High Sulfur Fuel Oil 27.5 1.2 3.8 1.2 1.2 21.0 LPG 3.5 14.0 4.0 0.9 0.4 Petchem. Feedstocks 5.0 2.5 1.5 2.5 2.5 Chernol Feedstocks 5.0 2.5 1.5 2.5 2.5 2.5 Chernol Feedstocks 5.0 2.5 1.5 2.5 2.5 2.5 2.5 Chernol Feedstocks 5.0 2.5 1.5 2.5 2.5 2.5 2.5 Chernol Feedstocks 5.0 2.5 1.2 1.2 1.2 1.2 1.2 1.2 1.2 1.2 1.2 1.2						
LPG						
Petchem. Feedstocks						
Other Refined Prod.         25.55         26.32         27.05         25.02         22.79           Methanol         33.99         33.97         34.82         36.55         32.02           MTBE         47.49         47.46         47.29         48.76         45.43           RBOB         39.16         36.96         39.61         37.94         38.86           ULS Diesel (15 ppm)         36.63         36.10         37.10         36.22         35.26           * YEAR:         2005         *         **<	_					
Methanol       33.99       33.97       34.82       36.55       32.02         MTBE       47.49       47.46       47.29       48.76       45.43         RBOB       39.16       36.96       39.61       37.94       38.86         ULS Diesel (15 ppm)       36.63       36.10       37.10       36.22       35.26         * YEAR:       2005       *						
MTBE						
RBOB						
ULS Diesel (15 ppm) 36.63 36.10 37.10 36.22 35.26 * YEAR: 2005 * Crude Oil Import Quantities (Step 1) Reformulated Mogas 56.2 1.2 1.2 1.2 1.2 Conventional Mogas 120.0 2.5 5.0 2.5 7.5 Heating No. 2 80.0 2.5 2.5 2.5 2.5 LS Diesel (500 ppm) 12.0 2.5 2.5 2.5 2.5 Low Sulfur Fuel Oil 22.5 1.2 1.2 1.2 1.2 High Sulfur Fuel Oil 27.5 1.2 3.8 1.2 8.8 Jet Fuel 16.2 1.2 1.2 1.2 21.0 LPG 3.5 14.0 4.0 0.9 0.4 Petchem. Feedstocks 5.0 2.5 100.0 2.5 2.5 Other Refined Prod. 4.5 0.5 2.0 0.5 0.5 Methanol 2.5 2.5 2.5 2.5 2.5 RBOB 56.2 2.5 2.5 2.5 2.5 TSRBOB 56.2 2.5 12.5 2.5 2.5 TSRBOB 56.2 2.5 12.5 2.5 2.5 ** Crude Oil Import Prices (Step 1) Reformulated Mogas 37.67 36.57 37.31 36.72 38.33 Conventional Mogas 33.47 34.36 34.05 35.21 31.07 Heating No. 2 32.06 31.75 31.24 32.47 30.56 LS Diesel (500 ppm) 31.81 32.70 34.56 34.36 33.49 Low Sulfur Fuel Oil 24.80 23.92 23.68 21.56 23.10 High Sulfur Fuel Oil 22.10 21.88 21.18 17.79 21.74 Jet Fuel 34.02 31.85 32.10 32.68 32.39 LPG 23.41 23.19 23.43 20.38 23.25 Petchem. Feedstocks 27.68 26.51 27.56 28.15 26.25						
* YEAR: 2005 * Crude Oil Import Quantities (Step 1) Reformulated Mogas 56.2 1.2 1.2 1.2 1.2 Conventional Mogas 120.0 2.5 5.0 2.5 7.5 Heating No. 2 80.0 2.5 2.5 2.5 2.5 LS Diesel (500 ppm) 12.0 2.5 2.5 2.5 2.5 Low Sulfur Fuel Oil 22.5 1.2 1.2 1.2 1.2 High Sulfur Fuel Oil 27.5 1.2 3.8 1.2 8.8 Jet Fuel 16.2 1.2 1.2 1.2 1.2 21.0 LPG 3.5 14.0 4.0 0.9 0.4 Petchem. Feedstocks 5.0 2.5 100.0 2.5 2.5 Other Refined Prod. 4.5 0.5 2.0 0.5 0.5 Methanol 2.5 2.5 2.5 2.5 2.5 MTBE 2.5 2.5 2.5 2.5 2.5 RBOB 56.2 2.5 12.5 2.5 2.5 2.5 ULS Diesel (15 ppm) 9.6 0.5 0.5 0.5 * Crude Oil Import Prices (Step 1) Reformulated Mogas 37.67 36.57 37.31 36.72 38.33 Conventional Mogas 33.47 34.36 34.05 35.21 31.07 Heating No. 2 32.06 31.75 31.24 32.47 30.56 LS Diesel (500 ppm) 31.81 32.70 34.56 34.36 33.49 Low Sulfur Fuel Oil 24.80 23.92 23.68 21.56 23.10 High Sulfur Fuel Oil 22.10 21.88 21.18 17.79 Jet Fuel 34.02 31.85 32.10 32.68 32.39 LPG 23.41 23.19 23.43 20.38 23.25 Petchem. Feedstocks 27.68 26.51 27.56 28.15						
* Crude Oil Import Quantities (Step 1) Reformulated Mogas 56.2 1.2 1.2 1.2 1.2 Conventional Mogas 120.0 2.5 5.0 2.5 7.5 Heating No. 2 80.0 2.5 2.5 2.5 2.5 LS Diesel (500 ppm) 12.0 2.5 2.5 2.5 2.5 Low Sulfur Fuel Oil 22.5 1.2 1.2 1.2 1.2 High Sulfur Fuel Oil 27.5 1.2 3.8 1.2 8.8 Jet Fuel 16.2 1.2 1.2 1.2 21.0 LPG 3.5 14.0 4.0 0.9 0.4 Petchem. Feedstocks 5.0 2.5 100.0 2.5 2.5 Mother Refined Prod. 4.5 0.5 2.0 0.5 0.5 Methanol 2.5 2.5 2.5 2.5 2.5 RBOB 56.2 2.5 12.5 2.5 2.5 WILS Diesel (15 ppm) 9.6 0.5 0.5 0.5 0.5 * Crude Oil Import Prices (Step 1) Reformulated Mogas 37.67 36.57 37.31 36.72 38.33 Conventional Mogas 33.47 34.36 34.05 35.21 31.07 Heating No. 2 32.06 31.75 31.24 32.47 30.56 LS Diesel (500 ppm) 31.81 32.70 34.56 34.36 33.49 Low Sulfur Fuel Oil 24.80 23.92 23.68 21.56 23.10 High Sulfur Fuel Oil 22.10 21.88 21.18 17.79 21.74 Jet Fuel 34.02 31.85 32.10 32.68 32.39 LPG 23.41 23.19 23.43 20.38 23.25 Petchem. Feedstocks 27.68 26.51 27.56 28.15 26.25		36.63	36.10	3/.10	36.22	35.26
Reformulated Mogas 56.2 1.2 1.2 1.2 1.2 1.2 Conventional Mogas 120.0 2.5 5.0 2.5 7.5 Heating No. 2 80.0 2.5 2.5 2.5 2.5 2.5 LS Diesel (500 ppm) 12.0 2.5 1.2 1.2 1.2 1.2 1.2 High Sulfur Fuel Oil 22.5 1.2 1.2 1.2 1.2 1.2 High Sulfur Fuel Oil 27.5 1.2 3.8 1.2 8.8 Jet Fuel 16.2 1.2 1.2 1.2 21.0 LPG 3.5 14.0 4.0 0.9 0.4 Petchem. Feedstocks 5.0 2.5 100.0 2.5 2.5 Other Refined Prod. 4.5 0.5 2.0 0.5 0.5 Methanol 2.5 2.5 2.5 2.5 2.5 2.5 2.5 MTBE 2.5 2.5 2.5 2.5 2.5 2.5 2.5 2.5 2.5 2.5						
Conventional Mogas         120.0         2.5         5.0         2.5         7.5           Heating No. 2         80.0         2.5         2.5         2.5         2.5           LS Diesel (500 ppm)         12.0         2.5         2.5         2.5         2.5           Low Sulfur Fuel Oil         22.5         1.2         1.2         1.2         1.2         1.2           High Sulfur Fuel Oil         27.5         1.2         3.8         1.2         8.8           Jet Fuel         16.2         1.2         1.2         1.2         1.2         2.1           LPG         3.5         14.0         4.0         0.9         0.4           Petchem. Feedstocks         5.0         2.5         100.0         2.5         2.5           Other Refined Prod.         4.5         0.5         2.0         0.5         0.5           Methanol         2.5         2.5         2.5         2.5         2.5         2.5           MTBE         2.5         2.5         2.5         2.5         2.5         2.5           RBOB         56.2         2.5         2.5         2.5         2.5         7.5           ULS Diesel (15 ppm)         9.6	<del>_</del>					
Heating No. 2 80.0 2.5 2.5 2.5 2.5 2.5 LS Diesel (500 ppm) 12.0 2.5 2.5 2.5 2.5 2.5 Low Sulfur Fuel Oil 22.5 1.2 1.2 1.2 1.2 1.2 High Sulfur Fuel Oil 27.5 1.2 3.8 1.2 8.8 Jet Fuel 16.2 1.2 1.2 1.2 21.0 LPG 3.5 14.0 4.0 0.9 0.4 Petchem. Feedstocks 5.0 2.5 100.0 2.5 2.5 Other Refined Prod. 4.5 0.5 2.0 0.5 0.5 Methanol 2.5 2.5 2.5 2.5 2.5 2.5 2.5 2.5 MTBE 2.5 2.5 2.5 2.5 2.5 2.5 2.5 2.5 2.5 MTBE 2.5 2.5 2.5 2.5 2.5 2.5 2.5 2.5 2.5 2.5						
LS Diesel (500 ppm) 12.0 2.5 2.5 2.5 2.5 Low Sulfur Fuel Oil 22.5 1.2 1.2 1.2 1.2 High Sulfur Fuel Oil 27.5 1.2 3.8 1.2 8.8 Jet Fuel 16.2 1.2 1.2 1.2 1.2 21.0 LPG 3.5 14.0 4.0 0.9 0.4 Petchem. Feedstocks 5.0 2.5 100.0 2.5 2.5 Other Refined Prod. 4.5 0.5 2.0 0.5 0.5 Methanol 2.5 2.5 2.5 2.5 2.5 2.5 2.5 2.5 2.5 MTBE 2.5 2.5 2.5 2.5 2.5 2.5 2.5 2.5 2.5 2.5			2.5			
Low Sulfur Fuel Oil 22.5 1.2 1.2 1.2 1.2 High Sulfur Fuel Oil 27.5 1.2 3.8 1.2 8.8 Jet Fuel 16.2 1.2 1.2 1.2 21.0 LPG 3.5 14.0 4.0 0.9 0.4 Petchem. Feedstocks 5.0 2.5 100.0 2.5 2.5 Other Refined Prod. 4.5 0.5 2.0 0.5 0.5 Methanol 2.5 2.5 2.5 2.5 2.5 2.5 2.5 MTBE 2.5 2.5 2.5 2.5 2.5 2.5 2.5 2.5 8BOB 56.2 2.5 12.5 2.5 2.5 2.5 2.5 8BOB 56.2 2.5 12.5 2.5 12.5 2.5 12.5 12.5 12.5		80.0	2.5	2.5	2.5	2.5
High Sulfur Fuel Oil       27.5       1.2       3.8       1.2       8.8         Jet Fuel       16.2       1.2       1.2       1.2       1.2       21.0         LPG       3.5       14.0       4.0       0.9       0.4         Petchem. Feedstocks       5.0       2.5       100.0       2.5       2.5         Other Refined Prod.       4.5       0.5       2.0       0.5       0.5         Methanol       2.5       2.5       2.5       2.5       2.5       2.5       2.5         MTBE       2.5       2.5       2.5       2.5       2.5       2.5       2.5       2.5         RBOB       56.2       2.5       12.5       2.5       7.5         ULS Diesel (15 ppm)       9.6       0.5       0.5       0.5       0.5         * Crude Oil Import Prices (Step 1)       Reformulated Mogas       37.67       36.57       37.31       36.72       38.33         Conventional Mogas       33.47       34.36       34.05       35.21       31.07         Heating No. 2       32.06       31.75       31.24       32.47       30.56         LS Diesel (500 ppm)       31.81       32.70       34.56       34	LS Diesel (500 ppm)	12.0	2.5	2.5	2.5	2.5
Jet Fuel       16.2       1.2       1.2       1.2       21.0         LPG       3.5       14.0       4.0       0.9       0.4         Petchem. Feedstocks       5.0       2.5       100.0       2.5       2.5         Other Refined Prod.       4.5       0.5       2.0       0.5       0.5         Methanol       2.5	Low Sulfur Fuel Oil	22.5	1.2	1.2	1.2	1.2
Jet Fuel       16.2       1.2       1.2       1.2       21.0         LPG       3.5       14.0       4.0       0.9       0.4         Petchem. Feedstocks       5.0       2.5       100.0       2.5       2.5         Other Refined Prod.       4.5       0.5       2.0       0.5       0.5         Methanol       2.5	High Sulfur Fuel Oil	27.5	1.2	3.8	1.2	8.8
LPG       3.5       14.0       4.0       0.9       0.4         Petchem. Feedstocks       5.0       2.5       100.0       2.5       2.5         Other Refined Prod.       4.5       0.5       2.0       0.5       0.5         Methanol       2.5       2.5       2.5       2.5       2.5       2.5       2.5       2.5         MTBE       2.5 <t< td=""><td></td><td>16.2</td><td>1.2</td><td>1.2</td><td>1.2</td><td>21.0</td></t<>		16.2	1.2	1.2	1.2	21.0
Petchem. Feedstocks       5.0       2.5       100.0       2.5       2.5         Other Refined Prod.       4.5       0.5       2.0       0.5       0.5         Methanol       2.5       2.5       2.5       2.5       2.5       2.5       2.5         MTBE       2.5       2.5       2.5       2.5       2.5       2.5       2.5       2.5         RBOB       56.2       2.5       12.5       2.5       7.5         ULS Diesel (15 ppm)       9.6       0.5       0.5       0.5       0.5         * Crude Oil Import Prices (Step 1)       8       8       36.57       37.31       36.72       38.33         Conventional Mogas       37.67       36.57       37.31       36.72       38.33         Conventional Mogas       33.47       34.36       34.05       35.21       31.07         Heating No. 2       32.06       31.75       31.24       32.47       30.56         LS Diesel (500 ppm)       31.81       32.70       34.56       34.36       33.49         Low Sulfur Fuel Oil       24.80       23.92       23.68       21.56       23.10         High Sulfur Fuel Oil       22.10       21.88       21.18	LPG				0.9	
Other Refined Prod.       4.5       0.5       2.0       0.5       0.5         Methanol       2.5       2.5       2.5       2.5       2.5       2.5       2.5         MTBE       2.5       2.5       2.5       2.5       2.5       2.5       2.5       2.5         RBOB       56.2       2.5       12.5       2.5       7.5         ULS Diesel (15 ppm)       9.6       0.5       0.5       0.5       0.5         * Crude Oil Import Prices (Step 1)       8       8       37.67       37.31       36.72       38.33         Conventional Mogas       37.67       36.57       37.31       36.72       38.33         Conventional Mogas       33.47       34.36       34.05       35.21       31.07         Heating No. 2       32.06       31.75       31.24       32.47       30.56         LS Diesel (500 ppm)       31.81       32.70       34.56       34.36       33.49         Low Sulfur Fuel Oil       24.80       23.92       23.68       21.56       23.10         High Sulfur Fuel Oil       22.10       21.88       21.18       17.79       21.74         Jet Fuel       34.02       31.85       32.10	Petchem. Feedstocks					
Methanol       2.5						
MTBE         2.5         2.5         2.5         2.5         2.5         2.5           RBOB         56.2         2.5         12.5         2.5         7.5           ULS Diesel (15 ppm)         9.6         0.5         0.5         0.5         0.5           * Crude Oil Import Prices (Step 1)         *						
RBOB 56.2 2.5 12.5 2.5 7.5 ULS Diesel (15 ppm) 9.6 0.5 0.5 0.5 0.5   * Crude Oil Import Prices (Step 1)   Reformulated Mogas 37.67 36.57 37.31 36.72 38.33   Conventional Mogas 33.47 34.36 34.05 35.21 31.07   Heating No. 2 32.06 31.75 31.24 32.47 30.56   LS Diesel (500 ppm) 31.81 32.70 34.56 34.36 33.49   Low Sulfur Fuel Oil 24.80 23.92 23.68 21.56 23.10   High Sulfur Fuel Oil 22.10 21.88 21.18 17.79 21.74   Jet Fuel 34.02 31.85 32.10 32.68 32.39   LPG 23.41 23.19 23.43 20.38 23.25   Petchem. Feedstocks 27.68 26.51 27.56 28.15 26.25						
ULS Diesel (15 ppm) 9.6 0.5 0.5 0.5 0.5 * Crude Oil Import Prices (Step 1)*  Reformulated Mogas 37.67 36.57 37.31 36.72 38.33 Conventional Mogas 33.47 34.36 34.05 35.21 31.07 Heating No. 2 32.06 31.75 31.24 32.47 30.56 LS Diesel (500 ppm) 31.81 32.70 34.56 34.36 33.49 Low Sulfur Fuel Oil 24.80 23.92 23.68 21.56 23.10 High Sulfur Fuel Oil 22.10 21.88 21.18 17.79 21.74 Jet Fuel 34.02 31.85 32.10 32.68 32.39 LPG 23.41 23.19 23.43 20.38 23.25 Petchem. Feedstocks 27.68 26.51 27.56 28.15						
* Crude Oil Import Prices (Step 1)  Reformulated Mogas 37.67 36.57 37.31 36.72 38.33  Conventional Mogas 33.47 34.36 34.05 35.21 31.07  Heating No. 2 32.06 31.75 31.24 32.47 30.56  LS Diesel (500 ppm) 31.81 32.70 34.56 34.36 33.49  Low Sulfur Fuel Oil 24.80 23.92 23.68 21.56 23.10  High Sulfur Fuel Oil 22.10 21.88 21.18 17.79 21.74  Jet Fuel 34.02 31.85 32.10 32.68 32.39  LPG 23.41 23.19 23.43 20.38 23.25  Petchem. Feedstocks 27.68 26.51 27.56 28.15 26.25						
Reformulated Mogas37.6736.5737.3136.7238.33Conventional Mogas33.4734.3634.0535.2131.07Heating No. 232.0631.7531.2432.4730.56LS Diesel (500 ppm)31.8132.7034.5634.3633.49Low Sulfur Fuel Oil24.8023.9223.6821.5623.10High Sulfur Fuel Oil22.1021.8821.1817.7921.74Jet Fuel34.0231.8532.1032.6832.39LPG23.4123.1923.4320.3823.25Petchem. Feedstocks27.6826.5127.5628.1526.25				0.5	0.5	0.5
Conventional Mogas       33.47       34.36       34.05       35.21       31.07         Heating No. 2       32.06       31.75       31.24       32.47       30.56         LS Diesel (500 ppm)       31.81       32.70       34.56       34.36       33.49         Low Sulfur Fuel Oil       24.80       23.92       23.68       21.56       23.10         High Sulfur Fuel Oil       22.10       21.88       21.18       17.79       21.74         Jet Fuel       34.02       31.85       32.10       32.68       32.39         LPG       23.41       23.19       23.43       20.38       23.25         Petchem. Feedstocks       27.68       26.51       27.56       28.15       26.25	<del>_</del>	_		27 21	26 70	20 22
Heating No. 232.0631.7531.2432.4730.56LS Diesel (500 ppm)31.8132.7034.5634.3633.49Low Sulfur Fuel Oil24.8023.9223.6821.5623.10High Sulfur Fuel Oil22.1021.8821.1817.7921.74Jet Fuel34.0231.8532.1032.6832.39LPG23.4123.1923.4320.3823.25Petchem. Feedstocks27.6826.5127.5628.1526.25	<del>_</del>					
LS Diesel (500 ppm) 31.81 32.70 34.56 34.36 33.49 Low Sulfur Fuel Oil 24.80 23.92 23.68 21.56 23.10 High Sulfur Fuel Oil 22.10 21.88 21.18 17.79 21.74 Jet Fuel 34.02 31.85 32.10 32.68 32.39 LPG 23.41 23.19 23.43 20.38 23.25 Petchem. Feedstocks 27.68 26.51 27.56 28.15 26.25						
Low Sulfur Fuel Oil 24.80 23.92 23.68 21.56 23.10 High Sulfur Fuel Oil 22.10 21.88 21.18 17.79 21.74 Jet Fuel 34.02 31.85 32.10 32.68 32.39 LPG 23.41 23.19 23.43 20.38 23.25 Petchem. Feedstocks 27.68 26.51 27.56 28.15 26.25						
High Sulfur Fuel Oil       22.10       21.88       21.18       17.79       21.74         Jet Fuel       34.02       31.85       32.10       32.68       32.39         LPG       23.41       23.19       23.43       20.38       23.25         Petchem. Feedstocks       27.68       26.51       27.56       28.15       26.25						
Jet Fuel       34.02       31.85       32.10       32.68       32.39         LPG       23.41       23.19       23.43       20.38       23.25         Petchem. Feedstocks       27.68       26.51       27.56       28.15       26.25						
LPG       23.41       23.19       23.43       20.38       23.25         Petchem. Feedstocks       27.68       26.51       27.56       28.15       26.25						
Petchem. Feedstocks 27.68 26.51 27.56 28.15 26.25	Jet Fuel	34.02	31.85	32.10	32.68	32.39
Petchem. Feedstocks 27.68 26.51 27.56 28.15 26.25	LPG	23.41	23.19	23.43	20.38	23.25
	Petchem. Feedstocks	27.68	26.51	27.56	28.15	26.25
	Other Refined Prod.	25.82	25.38	24.62	22.41	22.73

Methanol	33.45	32.93	33.01	33.29	31.52
MTBE	45.35	45.14	45.46	46.09	42.95
RBOB	36.88	36.11	36.83	37.18	36.62
ULS Diesel (15 ppm)	36.79	36.42	36.40	36.43	37.68
* Crude Oil Import Quan	tities (S	Step 2)			
Reformulated Mogas	168.7	3.8	3.8	3.8	3.8
Conventional Mogas	120.0	2.5	5.0	2.5	7.5
Heating No. 2	80.0	2.5	2.5	2.5	2.5
LS Diesel (500 ppm)	12.0	2.5	2.5	2.5	2.5
Low Sulfur Fuel Oil	67.5	3.8	3.8	3.8	3.8
High Sulfur Fuel Oil	82.5	3.8	11.2	3.8	26.2
Jet Fuel	48.7	3.8	3.8	3.8	63.0
LPG	31.5	126.0	36.0	7.6	3.6
Petchem. Feedstocks	5.0	2.5	100.0	2.5	2.5
Other Refined Prod.	40.5	4.5	18.0	4.5	4.5
Methanol	2.5	2.5	2.5	2.5	2.5
MTBE	2.5	2.5	2.5	2.5	2.5
RBOB	168.7	2.5	12.5	2.5	7.5
ULS Diesel (15 ppm)	86.4	4.5	4.5	4.5	4.5
* Crude Oil Import Price			4.5	4.5	4.5
Reformulated Mogas	39.15	37.28	38.01	37.95	39.68
	35.48	35.68	34.38	36.70	32.33
Conventional Mogas Heating No. 2	33.40	32.05	31.60	33.07	30.93
2					
LS Diesel (500 ppm)	32.91 26.26	33.23	34.71	35.09	34.85
Low Sulfur Fuel Oil		24.49	24.66	22.28	23.92
High Sulfur Fuel Oil	24.44	22.35	22.91	18.44	21.70
Jet Fuel	35.38	32.05	33.10	33.51	33.85
LPG	24.70	24.36	24.18	20.88	23.54
Petchem. Feedstocks	28.39	27.25	28.43	28.98	26.72
Other Refined Prod.	26.98	26.64	25.98	22.80	24.27
Methanol	33.78	33.88	32.67	34.13	31.46
MTBE	46.29	45.14	45.71	47.14	44.34
RBOB	37.51	36.29	37.57	36.89	37.37
ULS Diesel (15 ppm)	41.04	36.84	36.88	36.86	38.25
* Crude Oil Import Quan		Step 3)			
Reformulated Mogas	100.0	5.0	5.0	5.0	5.0
Conventional Mogas	100.0	5.0	5.0	5.0	10.0
Heating No. 2	80.0	5.0	5.0	5.0	5.0
LS Diesel (500 ppm)	5.0	5.0	5.0	5.0	5.0
Low Sulfur Fuel Oil	40.0	5.0	5.0	5.0	5.0
High Sulfur Fuel Oil	50.0	5.0	10.0	5.0	15.0
Jet Fuel	25.0	5.0	5.0	5.0	35.0
LPG	15.0	60.0	30.0	7.5	4.0
Petchem. Feedstocks	5.0	5.0	100.0	5.0	5.0
Other Refined Prod.	20.0	5.0	10.0	5.0	5.0
Methanol	5.0	5.0	5.0	5.0	5.0
MTBE	5.0	5.0	5.0	5.0	5.0
RBOB	100.0	5.0	15.0	5.0	10.0
ULS Diesel (15 ppm)	5.0	5.0	5.0	5.0	5.0
* Crude Oil Import Price					
Reformulated Mogas	40.61	38.96	39.92	39.32	40.26
Conventional Mogas	36.85	36.84	35.80	37.64	33.95
Heating No. 2	33.99	32.89	32.93	33.31	32.44
LS Diesel (500 ppm)	33.28	34.43	36.80	35.70	35.71
Low Sulfur Fuel Oil	27.04	25.86	26.48	22.17	25.52
High Sulfur Fuel Oil	24.52	23.90	23.01	19.47	22.52
Jet Fuel	35.09	33.66	33.54	33.82	34.14
LPG	25.00	25.04	24.20	22.90	24.48
Petchem. Feedstocks	28.87	28.89	29.67	30.57	27.17
Other Refined Prod.	28.28	26.87	26.65	24.69	25.28
Methanol	35.73	34.99	34.41	35.77	32.95
MTBE	47.84	46.66	46.61	48.46	44.64
RBOB	38.42	37.87	38.37	38.50	37.96
1/DOD	JU.42	51.01	50.57	50.50	21.20

ULS Diesel (15 ppm)	40.74	37.86	38.58	37.74	39.30
* Crude Oil Import Quan			30.30	37.74	37.30
Reformulated Mogas	50.0	5.0	5.0	5.0	5.0
Conventional Mogas	50.0	5.0	5.0	5.0	5.0
Heating No. 2	40.0	5.0	5.0	5.0	5.0
LS Diesel (500 ppm)	5.0	5.0	5.0	5.0	5.0
Low Sulfur Fuel Oil	20.0	5.0	5.0	5.0	5.0
High Sulfur Fuel Oil	20.0	5.0	5.0	5.0	10.0
Jet Fuel	20.0	5.0	5.0	5.0	30.0
LPG	10.0	30.0	30.0	5.0	3.0
Petchem. Feedstocks	5.0	5.0	100.0	5.0	5.0
Other Refined Prod.	10.0	5.0	10.0	5.0	5.0
Methanol	5.0	5.0	5.0	5.0	5.0
MTBE RBOB	5.0 50.0	5.0 5.0	5.0 10.0	5.0 5.0	5.0 5.0
ULS Diesel (15 ppm)	5.0	5.0	5.0	5.0	5.0
* Crude Oil Import Pric			3.0	J.0	3.0
Reformulated Mogas	41.22	39.49	40.72	41.22	42.10
Conventional Mogas	37.12	37.26	36.99	38.34	34.95
Heating No. 2	33.94	34.40	34.85	34.93	34.36
LS Diesel (500 ppm)	33.13	35.45	37.36	37.26	36.87
Low Sulfur Fuel Oil	27.47	27.14	27.81	22.94	26.95
High Sulfur Fuel Oil	25.22	24.81	24.18	20.60	22.44
Jet Fuel	35.34	34.80	34.79	35.20	35.23
LPG	26.49	25.31	24.89	22.91	25.31
Petchem. Feedstocks	29.65	29.50	30.63	31.02	28.17
Other Refined Prod.	28.73	28.75	27.11	26.17	25.72
Methanol	36.65	35.61 47.39	35.23 47.38	36.43 49.28	32.93
MTBE RBOB	49.06 38.64	38.11	38.71	38.40	45.45 39.12
ULS Diesel (15 ppm)	40.70	38.67	40.13	39.05	40.00
* Crude Oil Import Quan			10.10	33.00	10.00
Reformulated Mogas	187.5	7.5	7.5	7.5	7.5
Conventional Mogas	195.0	7.5	10.0	7.5	15.0
Heating No. 2	140.0	7.5	7.5	7.5	7.5
LS Diesel (500 ppm)	17.0	7.5	7.5	7.5	7.5
Low Sulfur Fuel Oil	75.0	7.5	7.5	7.5	7.5
High Sulfur Fuel Oil	90.0	7.5	15.0	7.5	30.0
Jet Fuel	55.0	7.5	7.5	7.5	74.5
LPG Petchem. Feedstocks	30.0 10.0	115.0 7.5	50.0 200.0	10.5 7.5	5.5 7.5
Other Refined Prod.	37.5	7.5 7.5	20.0	7.5 7.5	7.5
Methanol	7.5	7.5	7.5	7.5	7.5
MTBE	7.5	7.5	7.5	7.5	7.5
RBOB	187.5	7.5	25.0	7.5	15.0
ULS Diesel (15 ppm)	53.0	7.5	7.5	7.5	7.5
* Crude Oil Import Pric	es (Step 5	5)			
	45.17	41.56	43.30	43.34	44.47
Conventional Mogas	42.05	40.11	39.66	41.44	37.07
Heating No. 2	36.60	37.81	37.07	35.88	36.77
LS Diesel (500 ppm)	35.92 28.25	37.14	41.01	39.17	39.57
Low Sulfur Fuel Oil High Sulfur Fuel Oil	27.82	29.27 26.20	29.18 25.10	23.80 22.73	28.79 24.03
Jet Fuel	37.41	37.26	36.72	37.43	36.75
LPG	28.12	26.45	25.59	25.19	26.46
Petchem. Feedstocks	32.54	32.14	32.33	33.37	31.05
Other Refined Prod.	29.87	30.05	29.42	27.63	28.12
Methanol	39.82	38.19	37.35	38.93	34.47
MTBE	51.45	49.54	49.56	52.66	47.43
RBOB	41.18	40.37	41.61	40.02	41.19
ULS Diesel (15 ppm)	43.50	40.26	41.74	40.04	41.29
* YEAR: 2010					

<sup>\*</sup> YEAR: 2010 \* Crude Oil Import Quantities (Step 1)

Reformulated Mogas	59.7	1.2	1.2	1.2	1.2
Conventional Mogas	136.5	2.5	29.0	8.0	12.0
Heating No. 2	97.5	2.5	2.5	2.5	2.5
LS Diesel (500 ppm)	2.5	2.5	2.5	2.5	2.5
Low Sulfur Fuel Oil	23.7	1.2 1.2	1.2	1.2	1.2
High Sulfur Fuel Oil	29.5		4.0	1.2	9.0
Jet Fuel	24.5	1.2	1.2	1.2	31.5
LPG	4.0	16.1	4.6	1.0	0.5
Petchem. Feedstocks Other Refined Prod.	6.5 4.9	2.5 1.1	120.0	2.5 1.1	2.5 1.1
	2.5	2.5	2.5	2.5	2.5
Methanol MTBE	2.5	2.5	2.5	2.5	2.5
RBOB	59.7	2.5	13.5	2.5	24.5
ULS Diesel (15 ppm)	12.0	0.5	0.5	0.5	0.5
* Crude Oil Import Pric			0.5	0.5	0.5
Reformulated Mogas	33.24	32.97	32.00	31.16	32.36
Conventional Mogas	28.49	28.33	27.78	29.02	25.91
Heating No. 2	26.47	24.63	25.24	26.29	24.99
LS Diesel (500 ppm)	27.06	27.94	26.23	28.90	28.11
Low Sulfur Fuel Oil	18.64	16.28	17.71	13.93	17.25
High Sulfur Fuel Oil	15.38	14.38	15.08	12.30	14.08
Jet Fuel	25.91	26.28	25.37	25.50	26.28
LPG	16.07	16.92	15.80	12.95	16.68
Petchem. Feedstocks	21.08	21.00	21.05	20.63	19.69
Other Refined Prod.	20.43	18.49	19.00	14.67	16.70
Methanol	28.48	26.70	27.44	28.75	25.92
MTBE	39.64	39.47	39.28	40.73	37.63
RBOB	29.03	29.58	30.51	29.47	29.28
ULS Diesel (15 ppm)	30.67	29.13	27.85	29.62	29.10
* Crude Oil Import Quan					
Reformulated Mogas	179.2	3.8	3.8	3.8	3.8
Conventional Mogas	136.5	2.5	29.0	8.0	12.0
Heating No. 2	97.5	2.5	2.5	2.5	2.5
LS Diesel (500 ppm)	2.5	2.5	2.5	2.5	2.5
Low Sulfur Fuel Oil	71.2	3.8	3.8	3.8	3.8
High Sulfur Fuel Oil	88.5	3.8	12.0	3.8	27.0
Jet Fuel	73.5	3.8	3.8	3.8	94.5
LPG	36.0	144.9	41.4	9.0	4.5
Petchem. Feedstocks	6.5	2.5	120.0	2.5	2.5
Other Refined Prod.	44.1	9.9	36.0	9.9	9.9
Methanol	2.5	2.5	2.5	2.5	2.5
MTBE	2.5	2.5	2.5	2.5	2.5
RBOB	179.2	2.5	13.5	2.5	24.5
ULS Diesel (15 ppm)	108.0	4.5	4.5	4.5	4.5
* Crude Oil Import Pric	_				
Reformulated Mogas	35.31	33.39	32.94	32.49	33.59
Conventional Mogas	30.02	28.53	28.49	29.86	27.09
Heating No. 2	27.09	25.51	25.80	26.66	25.38
LS Diesel (500 ppm)	27.41	27.84	27.44	29.93	28.13
Low Sulfur Fuel Oil	20.67	18.02	18.77	15.23	17.49
High Sulfur Fuel Oil	17.31	15.26	16.39	13.17	15.60
Jet Fuel	28.19	27.26	26.72	26.99	28.45
LPG	18.21	17.22	17.30	13.83	17.47
Petchem. Feedstocks	22.88	21.65	22.46	21.58	19.99
Other Refined Prod.	21.49 28.86	20.22	20.29	15.64	17.91
Methanol	40.92	26.41 40.59	27.54	28.76 41.75	25.61
MTBE RBOB			40.32		37.68
	30.26 32.96	30.38 30.13	32.31 28.89	29.61 30.57	30.68 30.14
ULS Diesel (15 ppm) * Crude Oil Import Quan			20.03	30.37	30.14
Reformulated Mogas	125.0	5.0	5.0	5.0	5.0
Conventional Mogas	175.0	5.0	66.0	16.0	20.0
Heating No. 2	98.0	5.0	5.0	5.0	5.0
	20.0	J • J	- · ·	J • J	~ • ~

7.0.0	F 0	F 0	<b>5</b> 0	<b>5</b> 0	<b>5</b> 0
LS Diesel (500 ppm)	5.0	5.0	5.0	5.0	5.0
Low Sulfur Fuel Oil	43.0	5.0	5.0	5.0	5.0
High Sulfur Fuel Oil	53.0	5.0	10.0	5.0	16.0
Jet Fuel	38.0	5.0	5.0	5.0	53.0
LPG	25.0	101.0	39.0	9.0	5.0
Petchem. Feedstocks	6.0	5.0	125.0	5.0	5.0
Other Refined Prod.	23.0	9.0	23.0	9.0	9.0
Methanol	5.0	5.0	5.0	5.0	5.0
MTBE	5.0	5.0	5.0	5.0	5.0
RBOB	125.0	5.0	16.0	5.0	33.0
ULS Diesel (15 ppm)	5.0	5.0	5.0	5.0	5.0
* Crude Oil Import Price			24.00	22 (0	24 04
Reformulated Mogas	35.63	34.48	34.99	33.69	34.84
Conventional Mogas	30.96 28.44	29.17 26.08	29.22 26.98	30.79 27.86	27.99 27.28
Heating No. 2	29.47	29.61	28.23		29.64
LS Diesel (500 ppm)	29.47	18.82	19.92	30.55 16.49	18.96
Low Sulfur Fuel Oil High Sulfur Fuel Oil	17.68	17.29	16.95	14.95	15.98
Jet Fuel	28.82	28.09	27.83	27.46	29.38
LPG	19.00	18.37	17.44	15.60	18.68
Petchem. Feedstocks	23.91	22.00	23.57	22.72	20.68
Other Refined Prod.	23.91	20.56	21.49	17.28	18.96
Methanol	29.30	27.93	29.12	29.94	27.24
MTBE	41.42	41.14	40.93	42.56	39.30
RBOB	31.85	31.49	32.51	31.17	32.15
ULS Diesel (15 ppm)	33.37	31.11	30.11	31.13	30.95
* Crude Oil Import Quant			30.11	31.13	30.93
Reformulated Mogas	88.0	5.0	5.0	5.0	5.0
Conventional Mogas	150.0	5.0	79.0	16.0	16.0
Heating No. 2	49.0	5.0	5.0	5.0	5.0
LS Diesel (500 ppm)	5.0	5.0	5.0	5.0	5.0
Low Sulfur Fuel Oil	23.0	5.0	5.0	5.0	5.0
High Sulfur Fuel Oil	23.0	5.0	5.0	5.0	10.0
Jet Fuel	30.0	5.0	5.0	5.0	45.0
LPG	22.0	79.0	39.0	7.0	4.0
Petchem. Feedstocks	5.0	5.0	125.0	5.0	5.0
Other Refined Prod.	11.0	6.0	20.0	6.0	6.0
Methanol	5.0	5.0	5.0	5.0	5.0
MTBE	5.0	5.0	5.0	5.0	5.0
RBOB	88.0	5.0	11.0	5.0	16.0
ULS Diesel (15 ppm)	5.0	5.0	5.0	5.0	5.0
* Crude Oil Import Price	s (Step				
Reformulated Mogas	36.39	35.66	35.60	35.56	35.82
Conventional Mogas	32.14	30.54	31.26	32.24	29.02
Heating No. 2	29.37	27.91	28.39	29.08	28.47
LS Diesel (500 ppm)	30.98	30.40	29.52	32.36	31.01
Low Sulfur Fuel Oil	22.33	20.38	21.57	17.31	19.73
High Sulfur Fuel Oil	17.84	17.99	17.48	16.23	16.38
Jet Fuel	29.59	29.14	28.75	28.50	29.83
LPG	20.82	19.03	18.21	16.66	20.16
Petchem. Feedstocks	25.01	23.85	24.20	24.30	21.76
Other Refined Prod.	22.80	20.70	22.58	17.96	19.63
Methanol	30.92	29.10	29.25	30.57	28.23
MTBE	42.39	42.68	42.62	43.75	40.11
RBOB	33.11	32.29	34.04	32.58	33.10
ULS Diesel (15 ppm)	33.37	32.17	31.67	32.75	33.08
* Crude Oil Import Quant		Step 5)			
Reformulated Mogas	226.0	7.5	7.5	7.5	7.5
Conventional Mogas	299.0	7.5	101.5	24.0	30.0
Heating No. 2	171.0	7.5	7.5	7.5	7.5
LS Diesel (500 ppm)	7.5	7.5	7.5	7.5	7.5
Low Sulfur Fuel Oil	80.5	7.5	7.5	7.5	7.5
High Sulfur Fuel Oil	97.0	7.5	15.5	7.5	31.0

Jet Fuel	83.0	7.5	7.5	7.5	112.0
LPG	43.5	170.5	62.0	13.0	7.0
Petchem. Feedstocks	12.0	7.5	245.0	7.5	7.5
Other Refined Prod.	41.5	13.0	41.5	13.0	13.0
Methanol	7.5	7.5	7.5	7.5	7.5
MTBE	7.5	7.5	7.5	7.5	7.5
RBOB	226.0	7.5	27.0	7.5	49.0
ULS Diesel (15 ppm)	65.0	7.5	7.5	7.5	7.5
* Crude Oil Import Pric			7.5	7.5	, <b>.</b> 9
Reformulated Mogas	39.03	37.14	38.81	37.70	39.03
Conventional Mogas	35.17	32.26	32.95	34.70	31.98
Heating No. 2	32.67	29.96	31.31	31.81	30.84
LS Diesel (500 ppm)	33.30	33.49	32.93	34.98	32.49
Low Sulfur Fuel Oil	23.74	22.71	23.33	19.20	22.56
High Sulfur Fuel Oil	20.06	20.73	19.80	18.07	18.64
Jet Fuel	32.10	31.37	31.33	29.55	32.09
LPG	22.34	19.80	19.09	17.89	21.11
Petchem. Feedstocks	28.37	25.93	27.25	26.14	23.18
Other Refined Prod.			23.91	20.23	21.70
	24.77 33.27	21.94 30.30	31.98	32.05	29.56
Methanol	44.81	45.55	45.15	46.12	
MTBE				35.76	43.04 35.89
RBOB	35.61	34.67	36.49		
ULS Diesel (15 ppm)	34.96	34.76	34.80	35.21	34.79
* YEAR: 2015		34 1)			
* Crude Oil Import Quan			1 0	1 0	1 0
Reformulated Mogas	63.2	1.2	1.2	1.2	1.2
Conventional Mogas	152.5	2.5	52.5	14.0	16.5
Heating No. 2	115.0	2.5	2.5	2.5	2.5
LS Diesel (500 ppm)	2.5	2.5	2.5	2.5	2.5
Low Sulfur Fuel Oil	25.0	1.2	1.2	1.2	1.2
High Sulfur Fuel Oil	31.2	1.2	4.5	1.2	9.5
Jet Fuel	32.5	1.2	1.2	1.2	42.0
LPG	4.6	18.2	5.2	1.1	0.5
Petchem. Feedstocks	7.5	2.5	140.0	2.5	2.5
Other Refined Prod.	5.3	1.8	6.0	1.8	1.8
Methanol	2.5	2.5	2.5	2.5	2.5
MTBE	2.5	2.5	2.5	2.5	2.5
RBOB	63.2	2.5	14.0	2.5	41.5
ULS Diesel (15 ppm)	12.0	0.5	0.5	0.5	0.5
* Crude Oil Import Pric	-		22 60	22 65	26 01
Reformulated Mogas	35.51	33.96	33.60	33.65	36.01
Conventional Mogas	30.17	28.84	30.10	31.95	27.97
Heating No. 2	30.34	27.56	27.40	26.84	27.08
LS Diesel (500 ppm)	31.35	30.33	27.48	30.55	29.39
Low Sulfur Fuel Oil	20.62	19.38	19.21	16.84	18.26
High Sulfur Fuel Oil	17.95	15.79	17.15	14.03	16.68
Jet Fuel	28.10	27.62	27.71	26.74	27.85
LPG	18.38	18.60	16.32	15.56	18.50
Petchem. Feedstocks	23.26	22.49	22.23	24.15	19.71
Other Refined Prod.	21.03	19.86	20.67	15.71	19.09
Methanol	29.95	28.86	29.84	30.54	27.30
MTBE	42.50	41.66	42.25	42.82	40.47
RBOB	32.43	33.02	32.61	32.80	32.68
ULS Diesel (15 ppm)	30.39	30.29	29.60	31.34	30.31
* Crude Oil Import Quan		_	2 0	2 0	2 0
Reformulated Mogas	189.7	3.8	3.8	3.8	3.8
Conventional Mogas	152.5	2.5	52.5	14.0	16.5
Heating No. 2	115.0	2.5	2.5	2.5	2.5
LS Diesel (500 ppm)	2.5	2.5	2.5	2.5	2.5
Low Sulfur Fuel Oil	75.0	3.8	3.8	3.8	3.8
High Sulfur Fuel Oil	93.7	3.8	13.5	3.8	28.5
Jet Fuel	97.5 41 4	3.8	3.8	3.8	126.0
LPG	41.4	163.8	46.8	9.9	4.5

		0 5	1 40 0	0 5	0 5
Petchem. Feedstocks	7.5	2.5	140.0	2.5	2.5
Other Refined Prod.	47.7	16.2	54.0	16.2	16.2
Methanol	2.5	2.5	2.5	2.5	2.5
MTBE	2.5	2.5	2.5	2.5	2.5
RBOB	189.7	2.5	14.0	2.5	41.5
ULS Diesel (15 ppm)	108.0	4.5	4.5	4.5	4.5
* Crude Oil Import Pric			25 14	24 50	27 25
Reformulated Mogas	36.89	35.88	35.14	34.59	37.25
Conventional Mogas	31.21	29.32	31.38	32.46	28.29
Heating No. 2	31.01	28.26	27.55	27.64	27.12
LS Diesel (500 ppm)	31.09	30.16	28.52	30.94	29.55
Low Sulfur Fuel Oil	21.99	19.69	19.66	16.84	19.26
High Sulfur Fuel Oil	18.83	17.13	18.24	13.81	16.99
Jet Fuel	29.16	28.13	28.39	27.78	28.99
LPG	19.50	19.45	18.17	16.08	19.60
Petchem. Feedstocks	24.27	23.38	23.04	24.83	20.71
Other Refined Prod.	23.22	21.44	22.30	18.25	19.85
Methanol	30.77	28.95	30.55	31.76	28.45
MTBE	43.51	41.36	42.77	43.57	41.02
RBOB	33.65	33.25	33.43	34.18	33.19
ULS Diesel (15 ppm)	32.65	31.69	30.87	32.65	32.28
* Crude Oil Import Quan					
Reformulated Mogas	150.0	5.0	5.0	5.0	5.0
Conventional Mogas	250.0	5.0	128.0	28.0	30.0
Heating No. 2	115.0	5.0	5.0	5.0	5.0
LS Diesel (500 ppm)	5.0	5.0	5.0	5.0	5.0
Low Sulfur Fuel Oil	45.0	5.0	5.0	5.0	5.0
High Sulfur Fuel Oil	55.0	5.0	10.0	5.0	18.0
Jet Fuel	50.0	5.0	5.0	5.0	70.0
LPG	36.0	142.0	47.0	11.0	5.0
Petchem. Feedstocks	8.0	5.0	150.0	5.0	5.0
Other Refined Prod.	25.0	13.0	35.0	13.0	13.0
Methanol	5.0	5.0	5.0	5.0	5.0
MTBE	5.0	5.0	5.0	5.0	5.0
RBOB	150.0	5.0	17.0	5.0	55.0
ULS Diesel (15 ppm)	49.0	5.0	5.0	5.0	5.0
* Crude Oil Import Pric					
Reformulated Mogas	37.75	37.20	36.39	35.97	38.18
Conventional Mogas	32.53	31.83	32.30	33.25	29.56
Heating No. 2	30.97	29.52	29.26	28.72	27.84
LS Diesel (500 ppm)	32.56	30.96	30.33	32.71	30.41
Low Sulfur Fuel Oil	22.43	20.35	20.88	18.13	21.00
High Sulfur Fuel Oil	19.17	17.02	18.90	15.37	16.88
Jet Fuel	29.90	29.19	29.37	29.10	30.08
LPG	19.57	20.51	19.42	17.00	20.52
Petchem. Feedstocks	25.21	24.41	24.28	25.46	21.84
Other Refined Prod.	24.82	23.57	23.12	19.58	19.60
Methanol	32.44	30.23	31.01	32.42	29.29
MTBE	44.49	42.70	43.49	44.81	41.90
RBOB	34.59	33.88	35.32	35.31	34.62
ULS Diesel (15 ppm)	33.94	33.56	32.23	34.38	33.35
* Crude Oil Import Quan					
Reformulated Mogas	125.0	5.0	5.0	5.0	5.0
Conventional Mogas	250.0	5.0	153.0	28.0	28.0
Heating No. 2	58.0	5.0	5.0	5.0	5.0
LS Diesel (500 ppm)	5.0	5.0	5.0	5.0	5.0
Low Sulfur Fuel Oil	25.0	5.0	5.0	5.0	5.0
High Sulfur Fuel Oil	25.0	5.0	5.0	5.0	10.0
Jet Fuel	40.0	5.0	5.0	5.0	60.0
LPG	33.0	127.0	47.0	9.0	5.0
Petchem. Feedstocks	5.0	5.0	150.0	5.0	5.0
Other Refined Prod.	13.0	8.0	30.0	8.0	8.0
Methanol	5.0	5.0	5.0	5.0	5.0

MTHE  5.0  5.0  808  808  125.0  5.0  11.0  5.0  8.0  808  125.0  5.0  11.0  5.0  8.0  8.0  8.0  6.0  6.0  6.0  6.0  6					- 0	
ULS Diesel (15 ppm) 24.0 5.0 5.0 5.0 5.0 5.0   **Crude oil Import Prices (Step 4)**  Reformulated Mogas 38.97 38.99 37.60 37.41 39.76   Conventional Mogas 38.49 38.99 37.60 37.41 39.76   Conventional Mogas 38.40 3.54 38.75 38.89 30.25   29.33   LB Diesel (500 ppm) 34.16 32.77 32.24 33.12 31.58   Low Sulfur Fuel oil 22.69 20.96 22.17 18.07 21.66   High Sulfur Fuel oil 19.48 17.98 19.44 16.28 17.98   Jet Fuel 30.26 30.40 30.00 30.93 31.61   LPG 12.00 21.18 20.88 18.07 21.01   Petchem. Feedstocks 25.72 25.15 24.55 26.53 23.15   Other Refined Prod. 25.15 24.17 23.61 19.77 19.75   Methanol 34.15 31.45 32.74 33.00 30.35   MTDE 45.72 43.92 44.51 45.95 42.75   RBOB 34.95 35.92 36.62 37.77 35.27   ULS Diesel (15 ppm) 34.19 34.70 34.08 35.66 34.84   **Crude oil Import Quantities (Step 5)**  Reformulated Mogas 264.0 7.5 7.5 7.5 7.5 7.5   Realing No. 2 201.5 7.5 7.5 7.5 7.5 7.5   Heating No. 2 201.5 7.5 7.5 7.5 7.5 7.5   Low Sulfur Fuel oil 85.0 7.5 7.5 7.5 7.5 7.5   Low Sulfur Fuel oil 85.0 7.5 7.5 7.5 7.5 7.5   High Sulfur Fuel oil 102.5 7.5 7.5 7.5 7.5 7.5   MTDR 7.5 7.5 7.5 7.5 7.5 7.5 7.5   MTDR 7.5 7.5 7.5 7.5 7.5 7.5 7.5 7.5   MTDR 7.5 7.5 7.5 7.5 7.5 7.5 7.5 7.5   MTDR 7.5 7.5 7.5 7.5 7.5 7.5 7.5 7.5 7.5 7.5	MTBE	5.0	5.0	5.0	5.0	5.0
* Crude Oil Import Prices (Step 4) Reformulated Mogas						
Reformulated Mogas 38.97 38.99 37.60 37.41 39.76 Conventional Mogas 33.64 33.54 33.75 33.89 30.75 Beating No. 2 22.08 30.32 29.58 30.25 29.33 LS Diesel (500 ppm) 34.16 32.77 32.24 33.12 31.58 Low Sulfur Puel Oil 22.69 20.96 22.17 18.07 21.66 High Sulfur Fuel Oil 19.48 17.98 19.44 16.28 17.86 High Sulfur Fuel Oil 30.26 30.40 30.00 30.93 31.61 LPG 21.02 21.18 20.88 18.07 21.01 State Petchem. Feedstocks 25.72 25.15 24.55 26.53 23.15 Other Refined Prod. 25.15 24.17 23.61 19.77 19.75 Methanol 34.15 31.45 32.74 33.00 30.35 MTBE 45.72 43.92 44.51 45.95 42.75 RBOB 34.95 35.92 36.62 37.77 35.27 ULS Diesel (15 ppm) 34.19 34.70 34.08 35.66 34.84 **Crude Oil Import Quantities (Step 5)**Reformulated Mogas 264.0 7.5 7.5 7.5 7.5 7.5  7.5  7.5  7.5  7				5.0	5.0	5.0
Conventional Mogas   33.64   33.54   33.75   33.89   30.12     Reating No. 2   32.08   30.32   29.58   30.25   29.33     Lay Sulfur Fuel Oil   22.69   20.96   22.17   18.07   21.66     High Sulfur Fuel Oil   19.48   17.98   19.44   16.28   17.98     Jet Fuel   30.26   30.40   30.00   30.93   31.61     LPG   21.02   21.18   20.88   18.07   21.01     Petchem. Feedstocks   25.72   25.15   24.55   26.53   23.15     Other Refined Prod.   25.15   24.17   23.61   19.77   19.75     Methanol   34.15   31.45   32.74   33.00   30.35     MTBE   45.72   43.92   44.51   45.95   42.75     RBOB   34.95   35.92   36.62   37.77   35.27     RBOB   34.95   35.92   36.62   37.77   35.27     RBOB   34.95   35.92   36.62   37.77   35.27     REformulated Mogas   402.5   7.5   7.5   7.5   7.5     Conventional Mogas   402.5   7.5   7.5   7.5   7.5     Low Sulfur Fuel Oil   85.0   7.5   7.5   7.5   7.5     Petchem. Feedstocks   14.0   7.5   290.0   7.5   7.5     Petchem. Feedstocks   14.0   7.5   290.0   7.5   7.5     Petchem. Feedstocks   14.0   7.5   280.0   7.5   7.5   7.5     RBOB   264.0   7.5   280.0   7.5   7.5   7.5   7.5     RBOB   264.0   7.5   280.0   7.5   7.5   7.5   7.5   7.5     REformulated Mogas   40.20   42.20   40.02   40.38   41.66   40.02   40.38   40.02				27 60	27 41	20 76
Heating No. 2						
Is Diesel (500 ppm)   34.16   32.77   32.24   33.12   31.58     Low Sulffur Fuel Oil   19.48   17.98   19.44   16.28   17.98     Jet Fuel   30.26   30.40   30.00   30.93   31.61     LPG   21.02   21.18   20.88   18.07   21.01     Petchem. Feedstocks   25.72   25.15   24.55   26.53   22.15     Chher Refined Prod.   25.15   24.17   23.61   19.77   19.75     Methanol   34.15   31.45   32.74   33.00   30.33     MTBE   45.72   43.92   44.51   45.95   42.75     RBOB   34.95   35.92   36.62   37.77   35.27     REFORMULATED MARKED MAR						
Low Sulfur Fuel   Oil   22.69   20.96   22.17   18.07   21.66   Righ Sulfur Fuel   Oil   19.48   17.98   19.44   16.28   17.98   19.44   16.28   17.98   19.44   16.28   17.98   19.44   16.28   17.98   19.44   16.28   17.98   19.45   19.						
### Bigh Sulfur Fuel 0i1						
Jef Fuel 30.26 30.40 30.00 30.93 31.61  LPG 21.02 21.18 20.88 18.07 21.01  Petchem. Feedstocks 25.72 25.15 24.55 26.53 23.15  Other Refined Prod. 25.15 24.17 23.61 19.77 19.75  Methanol 34.15 31.45 32.74 33.00 30.35  MTBE 45.72 43.92 44.51 45.95 42.75  RBOB 34.95 35.92 36.62 37.77 35.27  ULS Diesel (15 ppm) 34.19 34.70 34.08 35.66 34.84  **Crude Oil Import Quantities (Step 5)  Reformulated Mogas 264.0 7.5 7.5 7.5 7.5 7.5  Conventional Mogas 402.5 7.5 193.0 42.0 45.5  Heating No. 2 201.5 7.5 7.5 7.5 7.5 7.5  LS Diesel (300 ppm) 7.5 7.5 7.5 7.5 7.5 7.5  High Sulfur Fuel Oil 85.0 7.5 16.5 7.5 7.5  Jef Fuel 110.0 7.5 7.5 7.5 7.5 7.5  Other Refined Prod. 45.5 19.5 62.5 19.5 19.5  Methanol 7.5 7.5 7.5 7.5 7.5  MEBB 264.0 7.5 7.5 7.5 7.5 7.5  MEGOrounlated Mogas 36.97 37.74 35.97 36.50 32.87  **Crude Oil Import Prices (Step 5)*  **Crude Oil Import Prices (Step 5)*  Reformulated Mogas 36.97 37.74 35.97 36.50 32.87  **Methanol No.2 33.23 32.13 32.02 33.40 31.05  LS Diesel (500 ppm) 36.19 34.57 34.87 35.96 33.89  Low Sulfur Fuel Oil 20.92 19.85 21.02 18.20 18.71  Jet Fuel 33.10 33.56 32.09 34.29 34.18  LPG 22.04 22.47 22.94 19.41 22.76  Petchem. Feedstocks 28.07 27.41 27.23 29.35 24.97  Other Refined Prod. 27.48 25.93 34.84 35.96  **YEAR: 2020  **YEAR: 2020  **YEAR: 2020  **Crude Oil Import Quantities (Step 1)  Reformulated Mogas 66.7 1.2 1.2 1.2 1.2  Conventional Mogas 169.0 2.5 76.5 19.5 2.5  Low Sulfur Fuel Oil 33.2 1.2 4.8 1.4 1.2 1.2  LPG 5.1 2.5 2.5 2.5 2.5 2.5 2.5  LOW Sulfur Fuel Oil 33.2 1.2 4.8 1.2 1.2 1.2  Reformulated Mogas 66.7 1.2 1.2 1.2 1.2  Reformulated Mogas 66.7 1.2 1.2 1.2 1.2  LPG 5.1 2.5 2.5 2.5 2.5 2.5 2.5  LOW Sulfur Fuel Oil 33.2 1.2 4.8 1.2 1.2 1.2  Reformulated Mogas 66.7 1.2 1.2 1.2 1.2  Reformulated Mogas 66.7 1.2 1.2 1.2 1.2  Reformulated M						
LPG	=					
Petchem. Feedstocks   25.72   25.15   24.55   26.53   23.15   24.17   23.61   19.77   19.75   25.15   24.17   23.61   19.77   19.75   25.15   24.17   23.61   29.77   29.75   27.55   27.57						
Other Refined Prod.         25.15         24.17         23.61         19.77         19.75           Methanol         34.15         31.45         32.74         33.00         30.35           MTBE         45.72         43.92         44.51         45.95         42.75           RBOB         34.95         35.92         36.62         37.77         35.27           CULS Diesel (15 ppm)         34.19         34.70         34.70         34.84           * Crude Oil Import Quantities (Step 5)         Reformulated Mogas         264.0         7.5         7.5         7.5         7.5           Conventional Mogas         264.0         7.5         7.5         7.5         7.5         7.5           Conventional Mogas         264.0         7.5         7.5         7.5         7.5         7.5           Conventional Mogas         264.0         7.5         7.5         7.5         7.5         7.5           Low Sulfur Fuel Oil         10.2         7.5 <td></td> <td></td> <td></td> <td></td> <td></td> <td></td>						
Methanol         34.15         31.45         32.74         33.00         30.35           RBOB         34.95         34.92         34.62         37.77         35.27           ULS Diesel (15 ppm)         34.19         34.70         34.08         35.66         34.84           * Crude Oil Import Quantities (Step 5)         Reformulated Mogas         264.0         7.5						
MTBE						
RBOB						
ULS Diesel (15 ppm) 34.19 34.70 34.08 35.66 34.84 * Crude Oil Import Quantities (Step 5)  Reformulated Mogas 264.0 7.5 7.5 7.5 7.5 7.5 Conventional Mogas 402.5 7.5 193.0 42.0 45.5 Heating No. 2 201.5 7.5 7.5 7.5 7.5 7.5 1.5 Low Sulfur Fuel Oil 85.0 7.5 7.5 7.5 7.5 7.5 1.5 Low Sulfur Fuel Oil 85.0 7.5 7.5 7.5 7.5 7.5 1.6 1.6 7.5 7.5 1.6 1.6 7.5 7.5 7.5 1.6 7.5 7.5 7.5 7.5 1.6 7.5 7.5 7.5 7.5 7.5 7.5 7.5 7.5 7.5 7.5						
* Crude Oil Import Quantities (Step 5) Reformulated Mogas 264.0 7.5 7.5 7.5 7.5 Conventional Mogas 402.5 7.5 193.0 42.0 45.5 Heating No. 2 201.5 7.5 7.5 7.5 7.5 7.5 LS Diesel (500 ppm) 7.5 7.5 7.5 7.5 7.5 Low Sulfur Fuel Oil 85.0 7.5 16.5 7.5 7.5 Light Sulfur Fuel Oil 102.5 7.5 16.5 7.5 7.5 Light Sulfur Fuel Oil 102.5 7.5 16.5 7.5 7.5 Low Sulfur Fuel Oil 102.5 7.5 16.5 7.5 7.5 Light Sulfur Fuel Oil 102.5 7.5 16.5 7.5 7.5 Light Sulfur Fuel Oil 10.0 7.5 7.5 7.5 7.5 149.0 LPG 57.5 225.5 73.0 15.5 7.5 Other Refined Prod. 45.5 19.5 62.5 19.5 19.5 Methanol 7.5 7.5 7.5 7.5 7.5 Other Refined Prod. 45.5 19.5 62.5 19.5 19.5 MIBE 7.5 7.5 7.5 7.5 7.5 7.5 7.5  ** Crude Oil Import Prices (Step 5) Reformulated Mogas 42.20 42.20 40.02 40.38 41.66 Conventional Mogas 36.97 37.74 35.97 36.50 32.87 Heating No. 2 33.23 32.13 32.02 33.40 31.05 LS Diesel (500 ppm) 36.19 34.57 34.87 35.96 33.89 Low Sulfur Fuel Oil 24.39 22.45 23.86 19.18 24.00 High Sulfur Fuel Oil 20.92 19.85 21.02 18.20 18.71 Lef Fuel 33.10 33.56 32.09 34.29 34.18 LPG 22.04 22.47 22.94 19.41 22.76 Petchem. Feedstocks 28.07 27.41 27.23 29.35 24.97 Other Refined Prod. 27.48 25.93 24.84 22.57 21.02 Methanol 37.15 34.25 35.23 35.48 33.14 MTBE 47.63 45.41 46.97 48.78 45.4 REOB 38.58 38.36 40.18 40.98 38.26 ULS Diesel (15 ppm) 36.81 37.26 35.23 35.48 33.14 MTBE 47.63 45.41 46.97 48.78 45.4 REOB 38.58 38.36 40.18 40.98 38.26 ULS Diesel (15 ppm) 32.5 2.5 2.5 2.5 2.5 Low Sulfur Fuel Oil 26.2 1.2 1.2 1.2 1.2 Conventional Mogas 66.7 1.2 1.2 1.2 1.2 Conventional Mogas						
Reformulated Mogas 264.0 7.5 7.5 7.5 7.5 Conventional Mogas 402.5 7.5 193.0 42.0 45.5 Heating No. 2 201.5 7.5 7.5 7.5 7.5 7.5 7.5 12.5 Diesel (500 ppm) 7.5 7.5 7.5 7.5 7.5 7.5 12.5 Diesel (500 ppm) 7.5 7.5 7.5 7.5 7.5 7.5 12.5 Low Sulfur Fuel Oil 85.0 7.5 7.5 7.5 7.5 16.5 16.5 7.5 13.0 Jet Fuel 110.0 7.5 7.5 7.5 7.5 149.0 Jet Fuel 57.5 225.5 73.0 15.5 7.5 149.0 Jet Fuel 57.5 225.5 73.0 15.5 7.5 7.5 Petchem. Feedstocks 14.0 7.5 290.0 7.5 7.5 7.5 Mthanol 7.5 7.5 7.5 7.5 7.5 7.5 Mthanol 7.5 7.5 7.5 7.5 7.5 7.5 7.5 7.5 Mthanol 7.5 7.5 7.5 7.5 7.5 7.5 7.5 7.5 7.5 7.5				34.00	33.00	34.04
Conventional Mogas   402.5   7.5   193.0   42.0   45.5     Heating No. 2   201.5   7.5   7.5   7.5   7.5   7.5   7.5     Low Sulfur Fuel Oil   85.0   7.5   7.5   7.5   7.5     High Sulfur Fuel Oil   102.5   7.5   7.5   7.5   7.5     High Sulfur Fuel Oil   102.5   7.5   16.5   7.5   7.5     High Sulfur Fuel Oil   102.5   7.5   16.5   7.5   7.5     Low Sulfur Fuel Oil   102.5   7.5   16.5   7.5   7.5     High Sulfur Fuel Oil   102.5   7.5   16.5   7.5   7.5     High Sulfur Fuel Oil   102.5   7.5   7.5   7.5   7.5     LPG	<del>_</del>			7 5	7 5	7 5
Heating No. 2 201.5 7.5 7.5 7.5 7.5						
LS Diesel (500 ppm) 7.5 7.5 7.5 7.5 7.5 7.5 Low Sulfur Fuel Oil 85.0 7.5 7.5 7.5 7.5 7.5 7.5 14; 18; 10 Sulfur Fuel Oil 102.5 7.5 16.5 7.5 33.0 Jet Fuel 110.0 7.5 7.5 7.5 7.5 149.0 LPG 57.5 225.5 73.0 15.5 7.5 149.0 LPG 57.5 225.5 73.0 15.5 7.5 7.5 149.0 LPG 57.5 225.5 73.0 15.5 7.5 7.5 149.0 LPG 57.5 225.5 73.0 15.5 7.5 7.5 7.5 7.5 7.5 7.5 7.5 7.5 7.5						
Low Sulfur Fuel Oil 85.0 7.5 7.5 7.5 7.5 149.0   Jet Fuel 110.0 7.5 7.5 7.5 7.5 149.0   LPG 57.5 225.5 73.0 15.5 7.5   Petchem. Feedstocks 14.0 7.5 290.0 7.5 7.5   Other Refined Prod. 45.5 19.5 62.5 19.5 19.5   Methanol 7.5 7.5 7.5 7.5 7.5 7.5 7.5   MTBE 7.5 7.5 7.5 7.5 7.5 7.5 7.5 7.5   MTBE 7.5 7.5 7.5 7.5 7.5 7.5 7.5 7.5   **Crude Oil Import Prices (Step 5)** Reformulated Mogas 42.20 42.20 40.02 40.38 41.66   Conventional Mogas 36.97 37.74 35.97 36.50 32.87   Heating No. 2 33.23 32.13 32.02 33.40 31.05   LS Diesel (500 ppm) 36.19 34.57 34.87 35.96 33.89   Low Sulfur Fuel Oil 20.92 19.85 21.02 18.20 18.71   Jet Fuel 33.10 33.56 32.09 34.29 34.18   LPG 22.04 22.47 22.94 19.41 22.76   Petchem. Feedstocks 28.07 27.41 27.23 29.35 24.97   Other Refined Prod. 27.48 25.93 24.84 22.57 21.02   Methanol 37.15 34.25 35.23 35.48 33.14   MTBE 47.63 45.41 46.97 48.78 35.26   WESTARRE 2020 **Crude Oil Import Quantities (Step 1)* Reformulated Mogas 16.9.0 2.5 76.5 19.5 20.5   Low Sulfur Fuel Oil 26.2 1.2 1.2 1.2 1.2   LS Diesel (500 ppm) 2.5 2.5 2.5 2.5 2.5   Low Sulfur Fuel Oil 33.2 1.2 4.8 1.2 9.8   Westarre 10.2 1.2 1.2 1.2 1.2 1.2   Low Sulfur Fuel Oil 33.2 1.2 4.8 1.2 9.8   Westarre 2020 **Crude Oil Import Quantities (Step 1)* Reformulated Mogas 16.9.0 2.5 76.5 19.5 20.5   Low Sulfur Fuel Oil 33.2 1.2 4.8 1.2 9.8   Jet Fuel 40.7 1.2 1.2 1.2 1.2 1.2   LPG 5.1 20.3 5.8 1.2 0.6   Petchem. Feedstocks 9.0 2.5 160.0 2.5 2.5   Cher Refined Prod. 5.6 2.4 8.0 2.4 2.4   Reformulated Mogas 16.9.0 2.5 76.5 19.5 20.5   Low Sulfur Fuel Oil 33.2 1.2 4.8 1.2 9.8   Jet Fuel 40.7 1.2 1.2 1.2 1.2 1.2   LPG 5.1 20.3 5.8 1.2 0.6   Petchem. Feedstocks 9.0 2.5 160.0 2.5 2.5   Cher Refined Prod. 5.6 2.4 8.0 2.4 2.4   Rethanol 2.5 2.5 2.5 2.5 2.5 2.5 2.5   Checkem. Feedstocks 9.0 2.5 160.0 2.5 2.5   Checkem. Feedstocks 9.0 2.5 2.5 2.5 2.5 2.5 2.5 2.5 2.5 2.5 2.5						
High Sulfur Fuel Oil 102.5 7.5 16.5 7.5 33.0  Jet Fuel 110.0 7.5 7.5 7.5 149.0  LPG 57.5 225.5 73.0 15.5 7.5  Petchem. Feedstocks 14.0 7.5 229.0 7.5 7.5  Other Refined Prod. 45.5 19.5 62.5 19.5 19.5  Other Refined Prod. 7.5 7.5 7.5 7.5 7.5  MTBE 7.5 7.5 7.5 7.5 7.5 7.5 7.5 7.5  RBOB 264.0 7.5 28.0 7.5 83.0  ULS Diesel (15 ppm) 96.5 7.5 7.5 7.5 7.5 7.5  * Crude Oil Import Prices (Step 5)  Reformulated Mogas 42.20 42.20 40.02 40.38 41.66  Conventional Mogas 36.97 37.7 35.97 36.50 32.87  Heating No. 2 33.23 32.13 32.02 33.40 31.05  LS Diesel (500 ppm) 36.19 34.57 34.87 35.96 33.89  Low Sulfur Fuel Oil 24.39 22.45 23.86 19.18 24.00  High Sulfur Fuel Oil 20.92 19.85 21.02 18.20 18.71  Jet Fuel 33.10 33.56 32.09 34.29 34.18  LPG 22.04 22.47 22.94 19.41 22.76  Petchem. Feedstocks 28.07 27.41 27.23 29.35 24.97  Other Refined Prod. 27.48 25.93 24.84 22.57 21.02  Methanol 37.15 34.25 35.23 35.48 33.14  MTBE 47.63 45.41 46.97 48.78 45.46  RBOB 38.58 38.36 40.18 40.98 38.26  ULS Diesel (15 ppm) 36.81 37.26 36.26 37.48 37.26  * YEAR: 2020  * Crude Oil Import Quantities (Step 1)  Reformulated Mogas 66.7 1.2 1.2 1.2 1.2  Conventional Mogas 169.0 2.5 76.5 19.5 20.5  Low Sulfur Fuel Oil 26.2 1.2 1.2 1.2  LS Diesel (500 ppm) 2.5 2.5 2.5 2.5  Low Sulfur Fuel Oil 33.2 1.2 4.8 1.2 9.8  Jet Fuel 40.7 1.2 1.2 1.2 1.2 1.2  LPG 5.1 20.3 5.8 1.2 9.8  Jet Fuel 40.7 1.2 1.2 1.2 1.2 1.2  LPG 5.1 20.3 5.8 1.2 0.6  Petchem. Feedstocks 9.0 2.5 160.0 2.5 2.5  LPG 5.1 20.3 5.8 1.2 0.6  Petchem. Feedstocks 9.0 2.5 160.0 2.5 2.5  Cher Refined Prod. 5.6 2.4 8.0 2.4 2.4  Methanol 2.5 2.5 2.5 2.5 2.5 2.5  Checker Fined Prod. 5.6 2.4 8.0 2.4  Methanol 2.5 2.5 2.5 2.5 2.5 2.5  Cher Refined Prod. 5.6 2.4 8.0 2.4  Methanol 2.5 2.5 2.5 2.5 2.5 2.5  Checker Fined Prod. 5.6 2.4 8.0 2.4  Methanol 2.5 2.5 2.5 2.5 2.5 2.5  Checker Refined Prod. 5.6 2.4 8.0 2.4  Methanol 2.5 2.5 2.5 2.5 2.5 2.5  Checker Refined Prod. 5.6 2.4 8.0 2.4  Methanol 2.5 2.5 2.5 2.5 2.5 2.5  Checker Refined Prod. 5.6 2.4 8.0 2.4  Methanol 2.5 2.5 2.5 2.5 2.5  Checker Refined Prod. 5.6						
Jef Fuel         110.0         7.5         7.5         7.5         149.0           LPG         57.5         225.5         73.0         15.5         7.5           Petchem. Feedstocks         14.0         7.5         229.0         7.5         7.5           Other Refined Prod.         45.5         19.5         62.5         19.5         19.5           Methanol         7.5         7.5         7.5         7.5         7.5         7.5           MTBE         7.5         7.5         7.5         7.5         7.5         7.5           RBOB         264.0         7.5         28.0         7.5         7.5           * Crude Oil Import Prices (Step 5)         **						
LPG 57.5 225.5 73.0 15.5 7.5 Petchem. Feedstocks 14.0 7.5 290.0 7.5 7.5 7.5 Other Refined Prod. 45.5 19.5 62.5 19.5 19.5 Methanol 7.5 7.5 7.5 7.5 7.5 7.5 7.5 7.5 7.5 7.5	=					
Petchem. Feedstocks 14.0 7.5 290.0 7.5 7.5 Other Refined Prod. 45.5 19.5 62.5 19.5 19.5 Methanol 7.5 7.5 7.5 7.5 7.5 7.5 7.5 7.5 MTBE 7.5 7.5 7.5 7.5 7.5 7.5 7.5 7.5 7.5 7.5						
Other Refined Prod.         45.5         19.5         62.5         19.5         19.5           Methanol         7.5         7.5         7.5         7.5         7.5         7.5           MTBE         7.5         7.5         7.5         7.5         7.5         7.5           RBOB         264.0         7.5         28.0         7.5         83.0           ULS Diesel (15 ppm)         96.5         7.5         7.5         7.5         7.5           * Crude Oil Import Prices (Step 5)         **						
Methanol         7.5         7.5         7.5         7.5         7.5         7.5         7.5         7.5         7.5         7.5         7.5         7.5         7.5         7.5         7.5         7.5         7.5         7.5         7.5         83.0         ULS Diesel (15 ppm)         96.5         7.5 </td <td></td> <td></td> <td></td> <td></td> <td></td> <td></td>						
MTBE         7.5         7.5         7.5         7.5         7.5         83.0           ULS Diesel (15 ppm)         96.5         7.5         28.0         7.5         83.0           * Crude Oil Import Prices (Step 5)         **         Reformulated Mogas         42.20         42.20         40.02         40.38         41.66           Conventional Mogas         36.97         37.74         35.97         36.50         32.87           Heating No. 2         33.23         32.13         32.02         33.40         31.05           LS Diesel (500 ppm)         36.19         34.57         34.87         35.96         33.89           Low Sulfur Fuel Oil         24.39         22.45         23.86         19.18         24.00           High Sulfur Fuel Oil         20.92         19.85         21.02         18.20         18.71           Jet Fuel         33.10         33.56         32.09         34.29         34.18           LPG         22.04         22.47         22.94         19.41         22.76           Petchem. Feedstocks         28.07         27.41         27.23         29.35         24.97           Other Refined Prod.         27.48         25.93         24.84         22.57 <td></td> <td></td> <td></td> <td></td> <td></td> <td></td>						
RBOB						
ULS Diesel (15 ppm) 96.5 7.5 7.5 7.5 7.5 7.5 *Crude Oil Import Prices (Step 5)  Reformulated Mogas 42.20 42.20 40.02 40.38 41.66 Conventional Mogas 36.97 37.74 35.97 36.50 32.87 Heating No. 2 33.23 32.13 32.02 33.40 31.05 LS Diesel (500 ppm) 36.19 34.57 34.87 35.96 33.89 Low Sulfur Fuel Oil 24.39 22.45 23.86 19.18 24.00 High Sulfur Fuel Oil 20.92 19.85 21.02 18.20 18.71 Jet Fuel 33.10 33.56 32.09 34.29 34.18 LPG 22.04 22.47 22.94 19.41 22.76 Petchem. Feedstocks 28.07 27.41 27.23 29.35 24.97 Other Refined Prod. 27.48 25.93 24.84 22.57 21.02 Methanol 37.15 34.25 35.23 35.48 33.14 MTBE 47.63 45.41 46.97 48.78 45.46 RBOB 38.58 38.36 40.18 40.98 38.26 ULS Diesel (15 ppm) 36.81 37.26 36.26 37.48 20.20 *Crude Oil Import Quantities (Step 1) Reformulated Mogas 66.7 1.2 1.2 1.2 1.2 Conventional Mogas 169.0 2.5 76.5 19.5 20.5 Heating No. 2 132.5 2.5 2.5 2.5 2.5 2.5 LS Diesel (500 ppm) 2.5 2.5 2.5 2.5 2.5 2.5 LS Diesel (500 ppm) 2.5 2.5 2.5 2.5 2.5 2.5 LD General Prod. 40.7 1.2 1.2 1.2 1.2 1.2 High Sulfur Fuel Oil 33.2 1.2 4.8 1.2 9.8 Jet Fuel 40.7 1.2 1.2 1.2 1.2 1.2 LP Gretchem. Feedstocks 9.0 2.5 160.0 2.5 2.5 2.5 LPG Petchem. Feedstocks 9.0 2.5 160.0 2.5 2.5 2.5 Cher Refined Prod. 5.6 2.4 8.0 2.4 2.4 Methanol 2.5 2.5 2.5 2.5 2.5 2.5 2.5 2.5 MTBE 2.5 2.5 2.5 2.5 2.5 2.5 2.5 2.5 2.5 2.5						
* Crude Oil Import Prices (Step 5) Reformulated Mogas						
Reformulated Mogas 42.20 42.20 40.02 40.38 41.66 Conventional Mogas 36.97 37.74 35.97 36.50 32.87 Heating No. 2 33.23 32.13 32.02 33.40 31.05 LS Diesel (500 ppm) 36.19 34.57 34.87 35.96 33.89 Low Sulfur Fuel Oil 24.39 22.45 23.86 19.18 24.00 High Sulfur Fuel Oil 20.92 19.85 21.02 18.20 18.71 Jet Fuel 33.10 33.56 32.09 34.29 34.18 LPG 22.04 22.47 22.94 19.41 22.76 Petchem. Feedstocks 28.07 27.41 27.23 29.35 24.97 Other Refined Prod. 27.48 25.93 24.84 22.57 21.02 Methanol 37.15 34.25 35.23 35.48 33.14 MTBE 47.63 45.41 46.97 48.78 45.46 RBOB 38.58 38.36 40.18 40.98 38.26 ULS Diesel (15 ppm) 36.81 37.26 36.26 37.48 37.26 *YEAR: 2020 *Crude Oil Import Quantities (Step 1) Reformulated Mogas 66.7 1.2 1.2 1.2 1.2 Conventional Mogas 169.0 2.5 76.5 19.5 20.5 Heating No. 2 132.5 2.5 2.5 2.5 2.5 2.5 2.5 Low Sulfur Fuel Oil 26.2 1.2 1.2 1.2 1.2 1.2 1.2 1.2 Ligh Sulfur Fuel Oil 26.2 1.2 1.2 1.2 1.2 1.2 1.2 Ligh Sulfur Fuel Oil 33.2 1.2 4.8 1.2 9.8 Jet Fuel 40.7 1.2 1.2 1.2 1.2 1.2 1.2 Ligh Sulfur Fuel Oil 33.2 1.2 4.8 1.2 9.8 Jet Fuel 40.7 1.2 1.2 1.2 1.2 1.2 1.2 LPG 5.1 20.3 5.8 1.2 0.6 Petchem. Feedstocks 9.0 2.5 160.0 2.5 2.5 2.5 Under Refined Prod. 5.6 2.4 8.0 2.4 2.4 Methanol 2.5 2.5 2.5 2.5 2.5 2.5 2.5 2.5 MTBE 2.5 2.5 2.5 2.5 2.5 2.5 2.5 2.5 2.5 2.5				7.5	7.5	7.5
Conventional Mogas 36.97 37.74 35.97 36.50 32.87 Heating No. 2 33.23 32.13 32.02 33.40 31.05 LS Diesel (500 ppm) 36.19 34.57 34.87 35.96 33.89 Low Sulfur Fuel Oil 24.39 22.45 23.86 19.18 24.00 High Sulfur Fuel Oil 20.92 19.85 21.02 18.20 18.71 Jet Fuel 33.10 33.56 32.09 34.29 34.18 LPG 22.04 22.47 22.94 19.41 22.76 Petchem. Feedstocks 28.07 27.41 27.23 29.35 24.97 Other Refined Prod. 27.48 25.93 24.84 22.57 21.02 Methanol 37.15 34.25 35.23 35.48 33.14 MTBE 47.63 45.41 46.97 48.78 45.46 RBOB 38.58 38.36 40.18 40.98 38.26 ULS Diesel (15 ppm) 36.81 37.26 36.26 37.48 27.26 20.02 * Crude Oil Import Quantities (Step 1) Reformulated Mogas 66.7 1.2 1.2 1.2 1.2 Conventional Mogas 169.0 2.5 76.5 19.5 20.5 Heating No. 2 132.5 2.5 2.5 2.5 2.5 2.5 2.5 Low Sulfur Fuel Oil 26.2 1.2 1.2 1.2 1.2 1.2 High Sulfur Fuel Oil 33.2 1.2 4.8 1.2 9.8 Jet Fuel 40.7 1.2 1.2 1.2 1.2 1.2 High Sulfur Fuel Oil 33.2 1.2 4.8 1.2 9.8 Jet Fuel 40.7 1.2 1.2 1.2 1.2 1.2 1.2 High Sulfur Fuel Oil 33.2 1.2 4.8 1.2 9.8 Jet Fuel 40.7 1.2 1.2 1.2 1.2 1.2 High Sulfur Fuel Oil 33.2 1.2 4.8 1.2 9.8 Jet Fuel 40.7 1.2 1.2 1.2 1.2 1.2 1.2 High Sulfur Fuel Oil 33.2 1.2 4.8 1.2 9.8 Jet Fuel 40.7 1.2 1.2 1.2 1.2 1.2 1.2 1.2 1.2 1.2 1.2				40 02	40 38	41 66
Heating No. 2						
LS Diesel (500 ppm) 36.19 34.57 34.87 35.96 33.89 Low Sulfur Fuel Oil 24.39 22.45 23.86 19.18 24.00 High Sulfur Fuel Oil 20.92 19.85 21.02 18.20 18.71 Jet Fuel 33.10 33.56 32.09 34.29 34.18 LPG 22.04 22.47 22.94 19.41 22.76 Petchem. Feedstocks 28.07 27.41 27.23 29.35 24.97 Other Refined Prod. 27.48 25.93 24.84 22.57 21.02 Methanol 37.15 34.25 35.23 35.48 33.14 MTBE 47.63 45.41 46.97 48.78 45.46 RBOB 38.58 38.36 40.18 40.98 38.26 ULS Diesel (15 ppm) 36.81 37.26 36.26 37.48 20.20 * Crude Oil Import Quantities (Step 1) Reformulated Mogas 66.7 1.2 1.2 1.2 1.2 Conventional Mogas 169.0 2.5 76.5 19.5 20.5 Heating No. 2 132.5 2.5 2.5 2.5 2.5 Low Sulfur Fuel Oil 26.2 1.2 1.2 1.2 1.2 High Sulfur Fuel Oil 33.2 1.2 4.8 1.2 9.8 Jet Fuel 40.7 1.2 1.2 1.2 1.2 1.2 1.2 High Sulfur Fuel Oil 33.2 1.2 4.8 1.2 9.8 Jet Fuel 40.7 1.2 1.2 1.2 1.2 52.5 LPG 5.1 20.3 5.8 1.2 0.6 Petchem. Feedstocks 9.0 2.5 160.0 2.5 2.5 2.5 0.6 Other Refined Prod. 5.6 2.4 8.0 2.4 2.4 Methanol 2.5 2.5 2.5 2.5 2.5 2.5 0.5 0.5 0.5 0.5 0.5 0.5 0.5 0.5 0.5 0						
Low Sulfur Fuel Oil 24.39 22.45 23.86 19.18 24.00 High Sulfur Fuel Oil 20.92 19.85 21.02 18.20 18.71 Jet Fuel 33.10 33.56 32.09 34.29 34.18 LPG 22.04 22.47 22.94 19.41 22.76 Petchem. Feedstocks 28.07 27.41 27.23 29.35 24.97 Other Refined Prod. 27.48 25.93 24.84 22.57 21.02 Methanol 37.15 34.25 35.23 35.48 33.14 MTBE 47.63 45.41 46.97 48.78 45.46 RBOB 38.58 38.36 40.18 40.98 38.26 ULS Diesel (15 ppm) 36.81 37.26 36.26 37.48 27.26 YEAR: 2020 ** Crude Oil Import Quantities (Step 1) Reformulated Mogas 66.7 1.2 1.2 1.2 1.2 Conventional Mogas 169.0 2.5 76.5 19.5 20.5 Heating No. 2 132.5 2.5 2.5 2.5 2.5 2.5 2.5 LS Diesel (500 ppm) 2.5 2.5 2.5 2.5 2.5 2.5 2.5 Low Sulfur Fuel Oil 26.2 1.2 1.2 1.2 1.2 High Sulfur Fuel Oil 33.2 1.2 4.8 1.2 9.8 Jet Fuel 40.7 1.2 1.2 1.2 1.2 1.2 1.2 LPG 52.5 LPG 5.1 20.3 5.8 1.2 0.6 Petchem. Feedstocks 9.0 2.5 160.0 2.5 2.5 2.5 2.5 Cher Refined Prod. 5.6 2.4 8.0 2.4 2.4 Methanol 2.5 2.5 2.5 2.5 2.5 2.5 2.5 2.5 Cher Refined Prod. 5.6 2.4 8.0 2.4 2.4 Methanol 2.5 2.5 2.5 2.5 2.5 2.5 2.5 2.5 2.5 2.5						
High Sulfur Fuel Oil 20.92 19.85 21.02 18.20 18.71  Jet Fuel 33.10 33.56 32.09 34.29 34.18  LPG 22.04 22.47 22.94 19.41 22.76  Petchem. Feedstocks 28.07 27.41 27.23 29.35 24.97  Other Refined Prod. 27.48 25.93 24.84 22.57 21.02  Methanol 37.15 34.25 35.23 35.48 33.14  MTBE 47.63 45.41 46.97 48.78 45.46  RBOB 38.58 38.36 40.18 40.98 38.26  ULS Diesel (15 ppm) 36.81 37.26 36.26 37.48 37.26  * YEAR: 2020  * Crude Oil Import Quantities (Step 1)  Reformulated Mogas 66.7 1.2 1.2 1.2 1.2  Conventional Mogas 169.0 2.5 76.5 19.5 20.5  Heating No. 2 132.5 2.5 2.5 2.5 2.5  LS Diesel (500 ppm) 2.5 2.5 2.5 2.5 2.5  Low Sulfur Fuel Oil 26.2 1.2 1.2 1.2 1.2  High Sulfur Fuel Oil 33.2 1.2 4.8 1.2 9.8  Jet Fuel 40.7 1.2 1.2 1.2 1.2 52.5  LPG 5.1 20.3 5.8 1.2 0.6  Petchem. Feedstocks 9.0 2.5 160.0 2.5 2.5  Other Refined Prod. 5.6 2.4 8.0 2.4 2.4  Methanol 2.5 2.5 2.5 2.5 2.5 2.5  MTBE						
Jet Fuel       33.10       33.56       32.09       34.29       34.18         LPG       22.04       22.47       22.94       19.41       22.76         Petchem. Feedstocks       28.07       27.41       27.23       29.35       24.97         Other Refined Prod.       27.48       25.93       24.84       22.57       21.02         Methanol       37.15       34.25       35.23       35.48       33.14         MTBE       47.63       45.41       46.97       48.78       45.46         RBOB       38.58       38.36       40.18       40.98       38.26         ULS Diesel (15 ppm)       36.81       37.26       36.26       37.48       37.26         * YEAR: 2020       *						
LPG       22.04       22.47       22.94       19.41       22.76         Petchem. Feedstocks       28.07       27.41       27.23       29.35       24.97         Other Refined Prod.       27.48       25.93       24.84       22.57       21.02         Methanol       37.15       34.25       35.23       35.48       33.14         MTBE       47.63       45.41       46.97       48.78       45.46         RBOB       38.58       38.36       40.18       40.98       38.26         ULS Diesel (15 ppm)       36.81       37.26       36.26       37.48       37.26         * YEAR: 2020       *       * Crude Oil Import Quantities (Step 1)       * Reformulated Mogas       66.7       1.2       1.2       1.2       1.2         Conventional Mogas       169.0       2.5       76.5       19.5       20.5         Heating No. 2       132.5       2.5       2.5       2.5       2.5         LS Diesel (500 ppm)       2.5       2.5       2.5       2.5       2.5         Low Sulfur Fuel Oil       33.2       1.2       4.8       1.2       9.8         Jet Fuel       40.7       1.2       1.2       1.2       5.8	2					
Petchem. Feedstocks       28.07       27.41       27.23       29.35       24.97         Other Refined Prod.       27.48       25.93       24.84       22.57       21.02         Methanol       37.15       34.25       35.23       35.48       33.14         MTBE       47.63       45.41       46.97       48.78       45.46         RBOB       38.58       38.36       40.18       40.98       38.26         ULS Diesel (15 ppm)       36.81       37.26       36.26       37.48       37.26         * YEAR:       2020       * <td></td> <td></td> <td></td> <td></td> <td></td> <td></td>						
Other Refined Prod.       27.48       25.93       24.84       22.57       21.02         Methanol       37.15       34.25       35.23       35.48       33.14         MTBE       47.63       45.41       46.97       48.78       45.46         RBOB       38.58       38.36       40.18       40.98       38.26         ULS Diesel (15 ppm)       36.81       37.26       36.26       37.48       37.26         * YEAR: 2020       *						
Methanol       37.15       34.25       35.23       35.48       33.14         MTBE       47.63       45.41       46.97       48.78       45.46         RBOB       38.58       38.36       40.18       40.98       38.26         ULS Diesel (15 ppm)       36.81       37.26       36.26       37.48       37.26         * YEAR: 2020       * <t< td=""><td></td><td></td><td></td><td></td><td></td><td></td></t<>						
MTBE       47.63       45.41       46.97       48.78       45.46         RBOB       38.58       38.36       40.18       40.98       38.26         ULS Diesel (15 ppm)       36.81       37.26       36.26       37.48       37.26         * YEAR: 2020       *						
RBOB						
ULS Diesel (15 ppm)       36.81       37.26       36.26       37.48       37.26         * YEAR: 2020       * Crude Oil Import Quantities (Step 1)       * Crude Oil Import Quantities (Step 1)       * Conventional Mogas       66.7       1.2       1.5       2.5						
* YEAR: 2020 * Crude Oil Import Quantities (Step 1) Reformulated Mogas 66.7 1.2 1.2 1.2 1.2 Conventional Mogas 169.0 2.5 76.5 19.5 20.5 Heating No. 2 132.5 2.5 2.5 2.5 2.5 LS Diesel (500 ppm) 2.5 2.5 2.5 2.5 2.5 Low Sulfur Fuel Oil 26.2 1.2 1.2 1.2 1.2 High Sulfur Fuel Oil 33.2 1.2 4.8 1.2 9.8 Jet Fuel 40.7 1.2 1.2 1.2 52.5 LPG 5.1 20.3 5.8 1.2 0.6 Petchem. Feedstocks 9.0 2.5 160.0 2.5 2.5 Other Refined Prod. 5.6 2.4 8.0 2.4 2.4 Methanol 2.5 2.5 2.5 2.5 2.5 2.5 MTBE 2.5 2.5 2.5 2.5 2.5 2.5						
* Crude Oil Import Quantities (Step 1) Reformulated Mogas 66.7 1.2 1.2 1.2 1.2 Conventional Mogas 169.0 2.5 76.5 19.5 20.5 Heating No. 2 132.5 2.5 2.5 2.5 2.5 LS Diesel (500 ppm) 2.5 2.5 2.5 2.5 2.5 Low Sulfur Fuel Oil 26.2 1.2 1.2 1.2 1.2 High Sulfur Fuel Oil 33.2 1.2 4.8 1.2 9.8 Jet Fuel 40.7 1.2 1.2 1.2 52.5 LPG 5.1 20.3 5.8 1.2 0.6 Petchem. Feedstocks 9.0 2.5 160.0 2.5 2.5 Other Refined Prod. 5.6 2.4 8.0 2.4 2.4 Methanol 2.5 2.5 2.5 2.5 2.5 2.5 MTBE 2.5 2.5 2.5 2.5 2.5 2.5						
Reformulated Mogas       66.7       1.2       1.2       1.2       1.2       1.2       1.2         Conventional Mogas       169.0       2.5       76.5       19.5       20.5         Heating No. 2       132.5       2.5       2.5       2.5       2.5       2.5         LS Diesel (500 ppm)       2.5       2.5       2.5       2.5       2.5       2.5         Low Sulfur Fuel Oil       26.2       1.2       1.2       1.2       1.2       1.2         High Sulfur Fuel Oil       33.2       1.2       4.8       1.2       9.8         Jet Fuel       40.7       1.2       1.2       1.2       52.5         LPG       5.1       20.3       5.8       1.2       0.6         Petchem. Feedstocks       9.0       2.5       160.0       2.5       2.5         Other Refined Prod.       5.6       2.4       8.0       2.4       2.4         Methanol       2.5       2.5       2.5       2.5       2.5       2.5         MTBE       2.5       2.5       2.5       2.5       2.5       2.5       2.5		tities (S	Step 1)			
Conventional Mogas       169.0       2.5       76.5       19.5       20.5         Heating No. 2       132.5       2.5       2.5       2.5       2.5       2.5         LS Diesel (500 ppm)       2.5       2.5       2.5       2.5       2.5       2.5         Low Sulfur Fuel Oil       26.2       1.2       1.2       1.2       1.2       1.2       1.2         High Sulfur Fuel Oil       33.2       1.2       4.8       1.2       9.8         Jet Fuel       40.7       1.2       1.2       1.2       52.5         LPG       5.1       20.3       5.8       1.2       0.6         Petchem. Feedstocks       9.0       2.5       160.0       2.5       2.5         Other Refined Prod.       5.6       2.4       8.0       2.4       2.4         Methanol       2.5       2.5       2.5       2.5       2.5       2.5         MTBE       2.5       2.5       2.5       2.5       2.5       2.5       2.5	<u> </u>		<del>-</del>	1.2	1.2	1.2
Heating No. 2       132.5       2.5       2.5       2.5       2.5         LS Diesel (500 ppm)       2.5       2.5       2.5       2.5       2.5         Low Sulfur Fuel Oil       26.2       1.2       1.2       1.2       1.2       1.2         High Sulfur Fuel Oil       33.2       1.2       4.8       1.2       9.8         Jet Fuel       40.7       1.2       1.2       1.2       52.5         LPG       5.1       20.3       5.8       1.2       0.6         Petchem. Feedstocks       9.0       2.5       160.0       2.5       2.5         Other Refined Prod.       5.6       2.4       8.0       2.4       2.4         Methanol       2.5       2.5       2.5       2.5       2.5       2.5         MTBE       2.5       2.5       2.5       2.5       2.5       2.5       2.5						
LS Diesel (500 ppm) 2.5 2.5 2.5 2.5 2.5 Low Sulfur Fuel Oil 26.2 1.2 1.2 1.2 1.2 High Sulfur Fuel Oil 33.2 1.2 4.8 1.2 9.8 Jet Fuel 40.7 1.2 1.2 1.2 52.5 LPG 5.1 20.3 5.8 1.2 0.6 Petchem. Feedstocks 9.0 2.5 160.0 2.5 2.5 Other Refined Prod. 5.6 2.4 8.0 2.4 2.4 Methanol 2.5 2.5 2.5 2.5 2.5 2.5 2.5 MTBE 2.5 2.5 2.5 2.5 2.5 2.5						
Low Sulfur Fuel Oil       26.2       1.2       1.2       1.2       1.2         High Sulfur Fuel Oil       33.2       1.2       4.8       1.2       9.8         Jet Fuel       40.7       1.2       1.2       1.2       52.5         LPG       5.1       20.3       5.8       1.2       0.6         Petchem. Feedstocks       9.0       2.5       160.0       2.5       2.5         Other Refined Prod.       5.6       2.4       8.0       2.4       2.4         Methanol       2.5       2.5       2.5       2.5       2.5       2.5         MTBE       2.5       2.5       2.5       2.5       2.5       2.5						
High Sulfur Fuel Oil       33.2       1.2       4.8       1.2       9.8         Jet Fuel       40.7       1.2       1.2       1.2       52.5         LPG       5.1       20.3       5.8       1.2       0.6         Petchem. Feedstocks       9.0       2.5       160.0       2.5       2.5         Other Refined Prod.       5.6       2.4       8.0       2.4       2.4         Methanol       2.5       2.5       2.5       2.5       2.5         MTBE       2.5       2.5       2.5       2.5       2.5       2.5						
Jet Fuel       40.7       1.2       1.2       1.2       52.5         LPG       5.1       20.3       5.8       1.2       0.6         Petchem. Feedstocks       9.0       2.5       160.0       2.5       2.5         Other Refined Prod.       5.6       2.4       8.0       2.4       2.4         Methanol       2.5       2.5       2.5       2.5       2.5         MTBE       2.5       2.5       2.5       2.5       2.5       2.5						
LPG       5.1       20.3       5.8       1.2       0.6         Petchem. Feedstocks       9.0       2.5       160.0       2.5       2.5         Other Refined Prod.       5.6       2.4       8.0       2.4       2.4         Methanol       2.5       2.5       2.5       2.5       2.5       2.5         MTBE       2.5       2.5       2.5       2.5       2.5       2.5	=					
Petchem. Feedstocks       9.0       2.5       160.0       2.5       2.5         Other Refined Prod.       5.6       2.4       8.0       2.4       2.4         Methanol       2.5       2.5       2.5       2.5       2.5       2.5         MTBE       2.5       2.5       2.5       2.5       2.5       2.5						
Other Refined Prod.       5.6       2.4       8.0       2.4       2.4         Methanol       2.5       2.5       2.5       2.5       2.5         MTBE       2.5       2.5       2.5       2.5       2.5						
Methanol       2.5       2.5       2.5       2.5         MTBE       2.5       2.5       2.5       2.5						
MTBE 2.5 2.5 2.5 2.5						
	RBOB					

ULS Diesel (15 ppm)	12.0	0.5	0.5	0.5	0.5
* Crude Oil Import Price					
Reformulated Mogas	38.25	37.01	36.83	35.72	38.59
Conventional Mogas	32.89	31.44	32.93	34.70	30.80
Heating No. 2	32.72	29.97	30.26	29.46	29.82
LS Diesel (500 ppm)	33.36	31.22	30.01	32.57	32.42
Low Sulfur Fuel Oil	21.34	20.90	20.96	18.20	20.46
High Sulfur Fuel Oil	19.11	17.42	18.98	15.89	18.19
Jet Fuel	30.78	30.00 20.12	28.78	28.76	30.54
LPG Petchem. Feedstocks	20.08 24.02	24.59	19.29 23.02	17.32 26.19	20.29 23.00
Other Refined Prod.	23.79	23.20	21.69	16.36	19.88
Methanol	31.53	30.53	32.05	32.37	28.66
MTBE	44.41	43.15	44.67	45.30	40.84
RBOB	35.42	35.85	35.08	37.25	35.81
ULS Diesel (15 ppm)	31.55	32.96	32.94	33.21	32.84
* Crude Oil Import Quant					
Reformulated Mogas	200.2	3.8	3.8	3.8	3.8
Conventional Mogas	169.0	2.5	76.5	19.5	20.5
Heating No. 2	132.5	2.5	2.5	2.5	2.5
LS Diesel (500 ppm)	2.5	2.5	2.5	2.5	2.5
Low Sulfur Fuel Oil	78.7	3.8	3.8	3.8	3.8
High Sulfur Fuel Oil	99.7	3.8	14.2	3.8	29.2
Jet Fuel	122.2	3.8	3.8	3.8	157.5
LPG	45.9	182.7	52.2	10.8	5.4
Petchem. Feedstocks	9.0	2.5	160.0	2.5	2.5
Other Refined Prod.	50.4	21.6	72.0	21.6	21.6
Methanol	2.5	2.5	2.5	2.5	2.5
MTBE	2.5	2.5	2.5	2.5	2.5
RBOB	200.2	2.5 4.5	15.0	2.5 4.5	58.0
ULS Diesel (15 ppm) * Crude Oil Import Price	108.0		4.5	4.5	4.5
Reformulated Mogas	39.68	37 <b>.</b> 77	38.32	37.45	39.46
Conventional Mogas	33.53	31.79	33.54	35.47	30.75
Heating No. 2	33.73	30.70	30.43	29.54	30.05
LS Diesel (500 ppm)	34.33	31.73	30.97	32.74	32.04
Low Sulfur Fuel Oil	23.94	21.20	21.97	19.38	21.91
High Sulfur Fuel Oil	20.44	18.32	19.95	17.04	18.85
Jet Fuel	32.16	31.23	29.74	29.91	32.06
LPG	21.57	20.81	20.72	18.17	21.15
Petchem. Feedstocks	24.99	25.25	24.14	27.06	23.00
Other Refined Prod.	25.29	23.88	22.72	19.37	20.04
Methanol	31.64	31.27	32.59	32.86	29.32
MTBE	45.80	43.86	45.54	45.52	42.33
RBOB	37.83	35.92	36.78	37.84	37.50
ULS Diesel (15 ppm)	34.66	33.92	34.51	35.48	34.10
* Crude Oil Import Quant			Г О	Г О	Г 0
Reformulated Mogas	175.0	5.0	5.0	5.0	5.0
Conventional Mogas Heating No. 2	325.0 133.0	5.0 5.0	189.0 5.0	39.0 5.0	40.0 5.0
LS Diesel (500 ppm)	5.0	5.0	5.0	5.0	5.0
Low Sulfur Fuel Oil	48.0	5.0	5.0	5.0	5.0
High Sulfur Fuel Oil	58.0	5.0	10.0	5.0	19.0
Jet Fuel	63.0	5.0	5.0	5.0	88.0
LPG	46.0	183.0	56.0	12.0	6.0
Petchem. Feedstocks	9.0	5.0	175.0	5.0	5.0
Other Refined Prod.	28.0	16.0	48.0	16.0	16.0
Methanol	5.0	5.0	5.0	5.0	5.0
MTBE	5.0	5.0	5.0	5.0	5.0
RBOB	175.0	5.0	18.0	5.0	78.0
ULS Diesel (15 ppm)	49.0	5.0	5.0	5.0	5.0
* Crude Oil Import Price			20 10	20.05	40 11
Reformulated Mogas	39.84	39.60	39.13	38.85	40.11

Conventional Mogas	34.55	33.44	34.47	36.86	32.63
Heating No. 2	33.86	31.28	31.08	31.16	30.82
LS Diesel (500 ppm)	35.02	33.67	32.80	33.86	33.70
Low Sulfur Fuel Oil	24.69	22.62	23.05	20.60	22.28
High Sulfur Fuel Oil	22.12	20.10	20.89	17.84	19.70
Jet Fuel	33.62	32.87	31.28	31.48	32.81
LPG	22.01	21.20	21.11	19.44	22.54
Petchem. Feedstocks	26.26	26.28	25.53	27.95	24.16
Other Refined Prod.	25.81	24.90	23.94	21.08	20.75
Methanol	33.13	32.26	33.41	34.38	31.55
MTBE	47.40	45.34	46.12	47.18	43.29
RBOB	38.56	37.82	39.02	38.80	38.09
ULS Diesel (15 ppm)	35.57	35.71	35.77	36.53	35.34
* Crude Oil Import Quant			- ^		
Reformulated Mogas	163.0	5.0	5.0	5.0	5.0
Conventional Mogas	350.0	5.0	226.0	39.0	39.0
Heating No. 2	66.0	5.0	5.0	5.0	5.0
LS Diesel (500 ppm)	5.0	5.0	5.0	5.0	5.0
Low Sulfur Fuel Oil	28.0	5.0	5.0	5.0	5.0
High Sulfur Fuel Oil	28.0	5.0	5.0	5.0	10.0
Jet Fuel	50.0	5.0	5.0	5.0	75.0
LPG	45.0	176.0	56.0	11.0	6.0
Petchem. Feedstocks	5.0	5.0	175.0	5.0	5.0
Other Refined Prod.	14.0	9.0	40.0	9.0	9.0
Methanol	5.0	5.0	5.0	5.0	5.0
MTBE	5.0	5.0 5.0	5.0 12.0	5.0 5.0	5.0 39.0
RBOB	163.0 25.0	5.0	5.0	5.0	5.0
ULS Diesel (15 ppm) * Crude Oil Import Price			3.0	3.0	3.0
Reformulated Mogas	40.84	41.13	41.10	40.36	41.22
Conventional Mogas	36.53	35.54	36.94	37.73	33.76
Heating No. 2	34.84	32.59	32.03	31.77	32.76
LS Diesel (500 ppm)	35.85	34.89	34.27	35.40	34.59
Low Sulfur Fuel Oil	25.20	23.43	23.52	21.81	23.39
High Sulfur Fuel Oil	22.54	21.58	21.16	19.29	20.10
Jet Fuel	34.70	34.40	32.79	33.10	33.89
LPG	22.78	22.21	22.39	20.33	23.60
Petchem. Feedstocks	27.65	27.05	26.24	29.86	25.56
Other Refined Prod.	26.16	25.46	24.66	22.04	21.58
Methanol	35.24	33.81	34.14	35.55	33.22
MTBE	48.94	47.19	46.42	48.44	44.83
RBOB	38.85	39.59	40.35	40.67	38.98
ULS Diesel (15 ppm)	36.61	37.41	37.46	38.70	35.80
* Crude Oil Import Quant		cep 5)			
Reformulated Mogas	302.5	7.5	7.5	7.5	7.5
Conventional Mogas	506.5	7.5	284.0	58.5	60.0
Heating No. 2	232.0	7.5	7.5	7.5	7.5
LS Diesel (500 ppm)	7.5	7.5	7.5	7.5	7.5
Low Sulfur Fuel Oil	90.5	7.5	7.5	7.5	7.5
High Sulfur Fuel Oil	109.5	7.5	17.0	7.5	34.0
Jet Fuel	138.0	7.5	7.5	7.5	186.5
LPG	71.0	281.0	85.0	17.5	9.0
Petchem. Feedstocks	16.0	7.5	335.0	7.5	7.5
Other Refined Prod.	49.0	24.5	84.0	24.5	24.5
Methanol	7.5	7.5	7.5	7.5	7.5
MTBE	7.5	7.5	7.5	7.5	7.5
RBOB	302.5	7.5	30.0	7.5	116.5
ULS Diesel (15 ppm)	97.0	7.5	7.5	7.5	7.5
* Crude Oil Import Price					
Reformulated Mogas	42.89	43.41	43.00	42.80	43.08
Conventional Mogas	38.69	37.49	39.58	40.10	36.23
Heating No. 2	37.66	35.57	33.51	34.14	34.67
LS Diesel (500 ppm)	37.61	37.75	38.21	38.30	35.96

Low Sulfur Fuel Oil	28.22	25.28	26.01	24.50	25.99
High Sulfur Fuel Oil	24.76	24.62	23.35	21.39	22.06
Jet Fuel	38.00	36.14	35.49	35.04	36.60
LPG	24.72	23.54	24.59	21.38	25.40
Petchem. Feedstocks	31.35	29.25	29.26	31.78	28.26
Other Refined Prod.	28.63	26.70	27.30	25.41	22.37
Methanol	38.69	37.16	35.00	37.31	36.11
MTBE	51.00	50.48	48.67	50.55	48.40
RBOB	42.24	43.12	45.58	43.30	42.24
ULS Diesel (15 ppm)	39.77	39.37	39.95	41.29	38.54
* YEAR: 2025	33.11	33.37	33.33	11.29	30.31
* Crude Oil Import Quant	ities (S	ten 1)			
Reformulated Mogas	70.2	1.2	1.2	1.2	1.2
Conventional Mogas	225.0	2.5	100.0	25.0	25.0
<del>_</del>	150.0	2.5	2.5	2.5	23.0
Heating No. 2					
LS Diesel (500 ppm)	2.5	2.5	2.5	2.5	2.5
Low Sulfur Fuel Oil	27.5	1.2	1.2	1.2	1.2
High Sulfur Fuel Oil	35.0	1.2	5.0	1.2	10.0
Jet Fuel	48.7	1.2	1.2	1.2	63.0
LPG	5.6	22.4	6.4	1.4	0.6
Petchem. Feedstocks	10.0	2.5	180.0	2.5	2.5
Other Refined Prod.	6.0	3.0	10.0	3.0	3.0
Methanol	2.5	2.5	2.5	2.5	2.5
MTBE	2.5	2.5	2.5	2.5	2.5
RBOB	70.2	2.5	15.5	2.5	75.0
ULS Diesel (15 ppm)	12.0	0.5	0.5	0.5	0.5
* Crude Oil Import Price	es (Step	1)			
Reformulated Mogas	42.78	40.33	40.64	40.46	42.58
Conventional Mogas	35.58	34.34	36.38	38.09	35.03
Heating No. 2	35.96	33.53	34.02	33.02	31.49
LS Diesel (500 ppm)	36.82	34.69	33.12	36.32	35.03
Low Sulfur Fuel Oil	24.03	23.21	23.79	20.64	22.09
High Sulfur Fuel Oil	22.44	21.20	20.58	18.75	19.18
Jet Fuel	34.70	33.29	32.81	32.26	33.72
LPG	22.68	23.17	21.22	19.38	23.32
Petchem. Feedstocks	27.66	27.21	25.88	27.63	24.70
Other Refined Prod.	26.21	23.68	23.91	20.03	22.94
Methanol	33.56	33.83	34.13	35.17	32.17
					46.24
MTBE	48.51	47.60	48.19	50.05	
RBOB	38.32	37.06	38.01	37.82	38.64
ULS Diesel (15 ppm)	35.77	37.35	35.72	37.19	37.00
* Crude Oil Import Quant			2 0	2 2	2 2
Reformulated Mogas	210.7	3.8	3.8	3.8	3.8
Conventional Mogas	225.0	2.5	100.0	25.0	25.0
Heating No. 2	150.0	2.5	2.5	2.5	2.5
LS Diesel (500 ppm)	2.5	2.5	2.5	2.5	2.5
Low Sulfur Fuel Oil	82.5	3.8	3.8	3.8	3.8
High Sulfur Fuel Oil	105.0	3.8	15.0	3.8	30.0
Jet Fuel	146.2	3.8	3.8	3.8	189.0
LPG	50.4	201.6	57.6	12.6	5.4
Petchem. Feedstocks	10.0	2.5	180.0	2.5	2.5
Other Refined Prod.	54.0	27.0	90.0	27.0	27.0
Methanol	2.5	2.5	2.5	2.5	2.5
MTBE	2.5	2.5	2.5	2.5	2.5
RBOB	210.7	2.5	15.5	2.5	75.0
ULS Diesel (15 ppm)	108.0	4.5	4.5	4.5	4.5
* Crude Oil Import Price			1.0	1.0	1.5
Reformulated Mogas	43.28	41.80	42.01	40.67	43.60
Conventional Mogas	36.30	35.44	36.85	38.25	34.58
Heating No. 2	36.16 37.32	33.65	33.42	33.14	32.78
LS Diesel (500 ppm)		36.41	35.35 23.97	36.55	36.83
Low Sulfur Fuel Oil	26.01	23.90	23.97	21.28	23.74
High Sulfur Fuel Oil	23.57	21.04	22.75	19.35	20.22

Jet Fuel	36.21	33.82	33.87	33.78	35.49
LPG	24.54	24.43	21.97	20.68	24.57
Petchem. Feedstocks	28.94	27.48	27.88	28.34	25.89
Other Refined Prod.	27.42	26.01	26.34	22.09	24.85
Methanol	35.48	34.49	35.32	35.83	32.59
MTBE	48.57	47.58	49.19	50.30	46.81
RBOB	40.66	37.80	39.24	38.54	40.36
ULS Diesel (15 ppm)	37.13	38.10	37.09	39.74	38.73
* Crude Oil Import Quant			37.03	33 <b>.</b> 71	30.73
Reformulated Mogas	200.0	5.0	5.0	5.0	5.0
Conventional Mogas	450.0	5.0	250.0	50.0	50.0
	150.0				
Heating No. 2		5.0	5.0	5.0	5.0
LS Diesel (500 ppm)	5.0	5.0	5.0	5.0	5.0
Low Sulfur Fuel Oil	50.0	5.0	5.0	5.0	5.0
High Sulfur Fuel Oil	60.0	5.0	10.0	5.0	20.0
Jet Fuel	75.0	5.0	5.0	5.0	105.0
LPG	56.0	224.0	64.0	14.0	6.0
Petchem. Feedstocks	10.0	5.0	200.0	5.0	5.0
Other Refined Prod.	30.0	20.0	60.0	20.0	20.0
Methanol	5.0	5.0	5.0	5.0	5.0
MTBE	5.0	5.0	5.0	5.0	5.0
RBOB	200.0	5.0	19.0	5.0	100.0
ULS Diesel (15 ppm)	50.0	5.0	5.0	5.0	5.0
* Crude Oil Import Price					
Reformulated Mogas	44.93	44.56	42.75	42.55	43.59
Conventional Mogas	38.03	37.42	37.71	39.22	35.58
Heating No. 2	37.45	36.04	35.11	34.82	34.48
2	38.24	37.01			
LS Diesel (500 ppm)			36.41	38.05	37.81
Low Sulfur Fuel Oil	27.60	24.97	25.12	22.26	24.97
High Sulfur Fuel Oil	24.89	23.84	23.04	19.52	20.61
Jet Fuel	37.71	35.12	35.55	35.88	36.19
LPG	25.79	24.85	24.32	22.02	24.92
Petchem. Feedstocks	29.40	29.68	28.30	29.95	27.15
Other Refined Prod.	29.21	28.12	27.82	22.97	25.72
Methanol	36.95	37.09	36.20	37.66	34.97
MTBE	51.15	50.03	49.35	51.81	47.97
RBOB	41.32	39.56	40.74	40.33	41.57
ULS Diesel (15 ppm)	38.78	39.47	38.39	40.02	39.33
* Crude Oil Import Quant					
Reformulated Mogas	200.0	5.0	5.0	5.0	5.0
Conventional Mogas	450.0	5.0	300.0	50.0	50.0
Heating No. 2	75.0	5.0	5.0	5.0	5.0
LS Diesel (500 ppm)	5.0	5.0	5.0	5.0	5.0
Low Sulfur Fuel Oil	30.0	5.0	5.0	5.0	5.0
High Sulfur Fuel Oil	30.0	5.0	5.0	5.0	10.0
Jet Fuel	60.0	5.0	5.0	5.0	90.0
LPG	56.0	224.0	64.0	14.0	6.0
Petchem. Feedstocks	5.0	5.0	200.0	5.0	5.0
Other Refined Prod.	15.0	10.0	50.0	10.0	10.0
Methanol	5.0	5.0	5.0	5.0	5.0
MTBE	5.0	5.0	5.0	5.0	5.0
RBOB	200.0	5.0	13.0	5.0	50.0
ULS Diesel (15 ppm)	25.0	5.0	5.0	5.0	5.0
* Crude Oil Import Price					
Reformulated Mogas	46.94	44.93	45.08	43.94	44.55
Conventional Mogas	40.17	38.85	39.20	40.09	37.15
Heating No. 2	37.93	36.66	35.37	37.25	35.35
LS Diesel (500 ppm)	38.62	37.60	37.06	39.37	38.78
= =					
Low Sulfur Fuel Oil	27.97	26.15	25.81	22.33	25.79
High Sulfur Fuel Oil	25.75	24.53	24.05	21.32	21.45
Jet Fuel	38.56	36.96	36.50	36.96	36.75
LPG	26.93	25.05	25.27	22.43	25.02
Petchem. Feedstocks	30.84	29.76	29.81	30.56	27.59

Other Refined Prod. Methanol MTBE RBOB ULS Diesel (15 ppm) * Crude Oil Import Quant	30.01	28.50	27.94	24.10	26.17
	39.45	37.93	37.88	39.08	36.43
	51.48	51.04	51.85	52.20	49.11
	42.16	41.63	42.37	41.76	42.41
	39.47	39.74	40.62	41.51	41.69
Reformulated Mogas Conventional Mogas Heating No. 2 LS Diesel (500 ppm) Low Sulfur Fuel Oil High Sulfur Fuel Oil	340.5 675.0 262.5 7.5 95.0 115.0	7.5 7.5 7.5 7.5 7.5 7.5 7.5	7.5 375.0 7.5 7.5 7.5 17.5	7.5 75.0 7.5 7.5 7.5 7.5	7.5 75.0 7.5 7.5 7.5 35.0
Jet Fuel LPG Petchem. Feedstocks Other Refined Prod. Methanol	165.0	7.5	7.5	7.5	223.5
	84.0	336.0	96.0	21.0	9.0
	17.5	7.5	380.0	7.5	7.5
	52.5	30.0	105.0	30.0	30.0
	7.5	7.5	7.5	7.5	7.5
MTBE RBOB ULS Diesel (15 ppm) * Crude Oil Import Price Reformulated Mogas	7.5 340.5 97.5 s (Step 5) 49.71	7.5 7.5 7.5 ) 47.82	7.5 31.5 7.5 47.65	7.5 7.5 7.5 46.55	7.5 150.0 7.5
Conventional Mogas Heating No. 2 LS Diesel (500 ppm) Low Sulfur Fuel Oil High Sulfur Fuel Oil Jet Fuel	43.32	41.31	41.89	42.34	39.51
	39.92	38.34	37.01	39.32	38.05
	42.21	41.20	40.36	42.89	40.82
	29.83	28.54	27.65	25.80	28.51
	27.69	26.88	26.59	23.64	22.74
	41.32	38.40	39.16	40.84	40.08
LPG Petchem. Feedstocks Other Refined Prod. Methanol MTBE RBOB ULS Diesel (15 ppm)	28.81	26.63	27.21	23.57	26.95
	33.86	33.27	31.71	34.82	29.46
	32.25	31.36	31.23	26.77	27.15
	43.21	42.64	41.42	41.98	40.27
	53.65	55.15	53.91	54.59	52.03
	45.67	44.27	46.30	45.33	45.89
	42.10	42.11	42.50	43.72	42.92

## **APPENDIX E**

# **Sample Imported Petroleum by Source**

Reference Case (Million Barrels per Day	)						Annual Growth 2002-2025
Sources	2002						(percent)
Crude Oil							
Canada	1.45	1.52	1.78	2.12	2.32	2.44	2.3%
Mexico	1.50						
North Sea	0.76						
OPEC	4.09						
Latin America	1.20						
North Africa	0.03						
West Africa	0.59						
Indonesia	0.05						
Persian Gulf	2.22						
Other Middle East	0.05						
Other Latin America	0.56		0.64				
Other Africa	0.51	0.72	0.87	1.17	1.28	1.42	4.6%
Other Asia	0.22	0.23	0.27	0.31	0.28	0.26	0.7%
	====	====	====	====	====	====	
Total Crude Oil	9.14	9.84	11.29	13.53	14.53	15.76	2.4%
Light Refined Products							
Canada	0.44	0.45	0.46	0.45	0.50	0.71	2.1%
Northern Europe	0.17						
Southern Europe	0.08						
OPEC	0.17						
Latin America	0.10						
North Africa	0.03						
West Africa	0.03						
Indonesia	0.01		0.02				
Persian Gulf							
	0.02		0.09				
Caribbean Basin	0.32						
Asian Exporters	0.12						
Other	0.07						
Total Light Refined Prod		1.46					
Heavy Refined Products							
Canada	0.09	0.10	0 12	0.13	0.17	0.18	3.1%
Northern Europe	0.14		0.08				
Southern Europe	0.02						
OPEC	0.35		0.59				5.0%
Latin America					0.34		
North Africa	0.19		0.13				
West Africa		0.02		0.14			
Indonesia Persian Gulf	0.01						
	0.04						
Caribbean Basin	0.23			0.34			
Asian Exporters	0.10		0.13				
Other	0.09		0.09				
Total Heavy Refined Prod			1.36				
Total Petroleum	11.53	12.51	14.19	16.56	18.50	20.70	2.6%