ENFORCEMENT BUREAU January 13, 2005





Enforcement Bureau

2004 Objectives: Checklist

Local Competition Enf.
 Universal Service Enf.
 Do-Not-Call Enf.

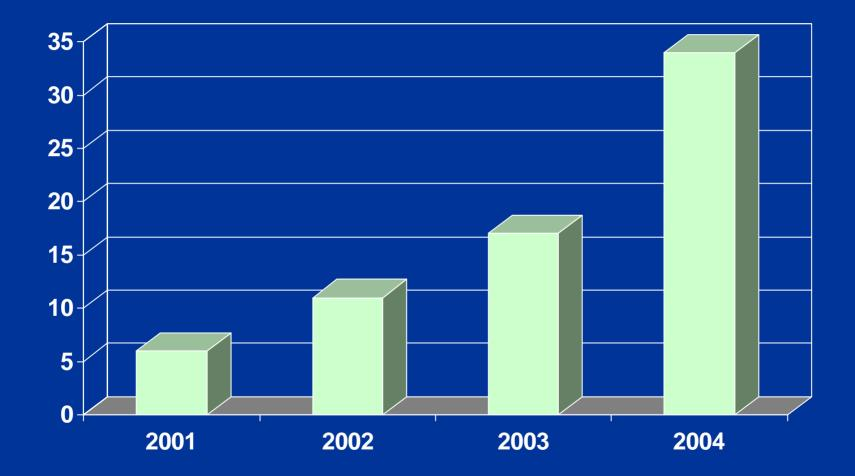
Wireless LNP Enf.
Indecency Enf.
Public Safety Enf.

EB & the FCC Strategic Goals



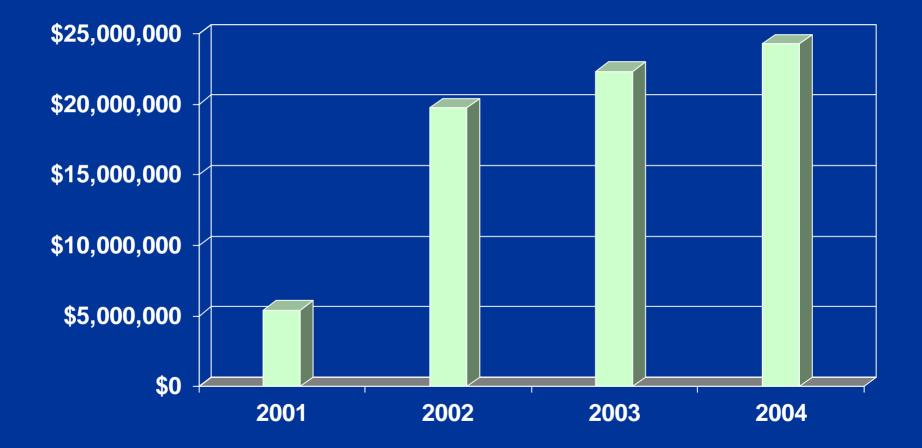
- BROADBAND
- COMPETITION
- SPECTRUM
- MEDIA
- HOMELAND SECURITY
- MODERNIZING THE FCC

Major New Enforcement Actions



Note: Chart includes NALs and pre-NAL consent decrees involving more than \$100,000 for common carriers, or more than \$25,000 for others.


Amount of New Enforcement Actions



Note: Chart includes NALs and pre-NAL consent decree amounts

Local Competition Enforcement

- Largest-ever NAL (\$9 million)
- \$6 million forfeiture affirmed by D.C. Circuit
- Section 272 audit enforcement
- Numbering consent decree
- Granted discrimination formal complaint
- Mediation



Competition/Broadband

Universal Service Enforcement



Nonpayment

Lifeline/Linkup Outreach

• \•

Schools & Libraries

Competition/Broadband

DO NOT CALL

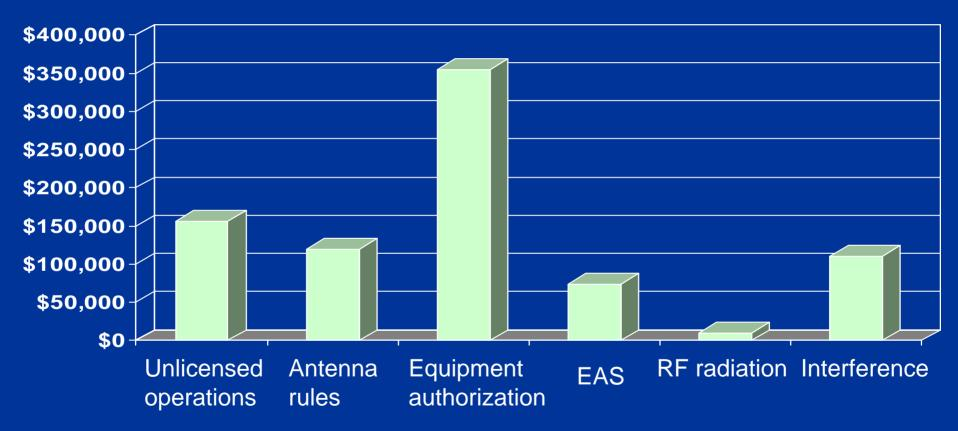
- 100 investigations
- Two major consent decrees
- More than a dozen citations





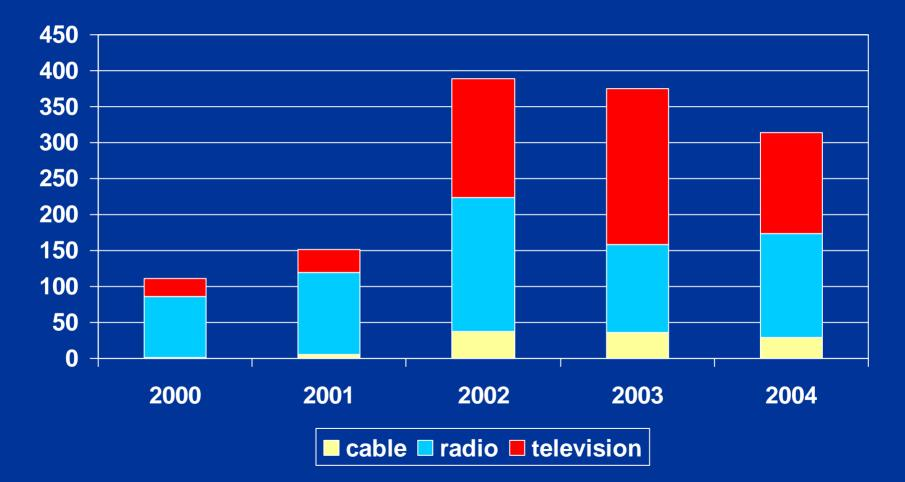
Spectrum Management

New Spectrum Enforcement in 2004



Media

Programs Subject to Indecency Complaints



Media

Media Enforcement



Children's Television



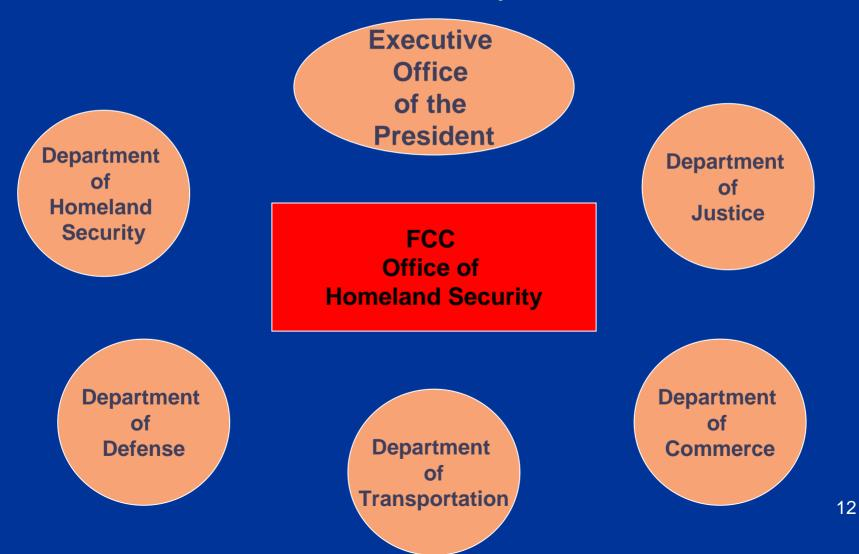
Public File



Main Studio

Homeland Security

EB's Homeland Security Interagency Relationships



Homeland Security

DNC & RNC Conventions














Modernizing the FCC



Met Statutory Complaint Deadlines
 Met Speed of Disposal Goals – 97.8%
 Issued More Than 700 Items

Modernizing the FCC

FCC University/Training

 \mathbf{G}

Over 650 Courses



New Technology Training

1st Homeland Security CLE 85% EB Participation

Graduate Degree Program (Three Participants)

Knowledge Sharing Program (57 Participants)

Modernizing the FCC



100

100

100

Carlos De Carlos



Looking Toward the Future



Corrections to Slides 4 and 5

	Major New Enforcement Actions	Amount of New Enforcement Actions
2000	19	\$15.0 million
2001	10	\$6.8 million
2002	13	\$25.8 million
2003	16	\$21.1 million
2004	34	\$27.6 million