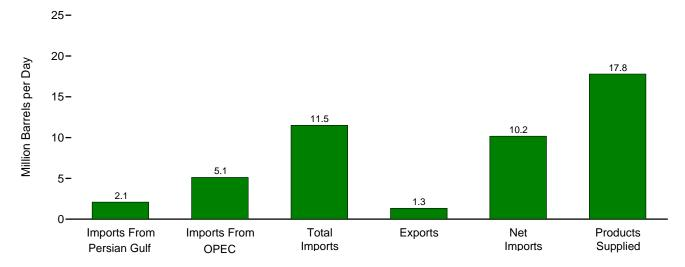
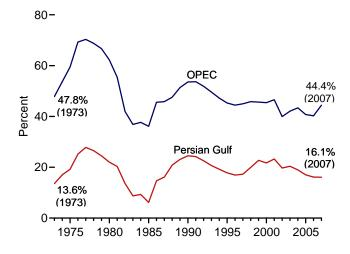
Figure 3.3a Petroleum Trade: Overview

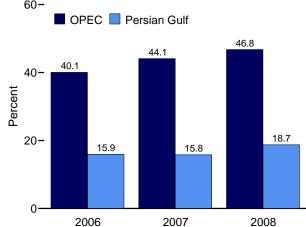
Overview, September 2008



Imports From OPEC and Persian Gulf as Share of Total Imports, 1973-2007

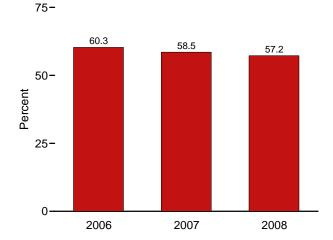
Imports From OPEC and Persian Gulf as Share of Total Imports, January-September





Net Imports as Share of Products Supplied, 1973-2007

Net Imports as Share of Products Supplied, January-November



Notes: • OPEC=Organization of the Petroleum Exporting Countries. • Because vertical scales differ, graphs should not be compared.

Web Page: http://www.eia.doe.gov/emeu/mer/petro.html. Source: Table 3.3a.