# DIRECT-CURRENT RESISTIVITY DATA FROM 94 SITES IN NORTHEASTERN PALM BEACH COUNTY, FLORIDA

U.S. GEOLOGICAL SURVEY

Open-File Report 88-464

Prepared in cooperation with

PALM BEACH COUNTY



DIRECT-CURRENT RESISTIVITY DATA FROM 94 SITES
IN NORTHEASTERN PALM BEACH COUNTY, FLORIDA

By Cathleen J. Peterson

U.S. GEOLOGICAL SURVEY

Open-File Report 88-464

Prepared in cooperation with PALM BEACH COUNTY



Tallahassee, Florida 1988 DEPARTMENT OF THE INTERIOR

DONALD PAUL HODEL, Secretary

U.S. GEOLOGICAL SURVEY

Dallas L. Peck, Director

For additional information write to:

District Chief U.S. Geological Survey Suite 3015 227 North Bronough Street Tallahassee, Florida 32301 Copies of this report can be purchased from:

Books and Open-File Reports Section U.S. Geological Survey Federal Center, Building 810 Box 25425 Denver, Colorado 80225

#### CONTENTS

			Page
Abstra	ct		- 1
		on	
		referencesreferencesreferences	
		ILLUSTRATIONS	
Figure	1.	Map showing location of Palm Beach County and the area of investigation	- 2
	2.	Map showing location of direct-current resistivity soundings	. A

### ABBREVIATIONS AND CONVERSION FACTORS

The inch-pound units used in this report may be converted to metric (International System) units by the following factors:

Multiply inch-pound unit	<u>B</u> y	<u>To obtain metric unit</u>
foot (ft) ohm-foot (ohm-ft) mile (mi) square mile (mi <sup>2</sup> )	0,3048 0.3048 1.609 2.590	meter (m) ohm-meter (ohm-m) kilometer (km) square kilometer (km²)

Sea level: In this report "sea level" refers to the National Geodetic Vertical Datum of 1929 (NGVD of 1929)--a geodetic datum derived from a general adjustment of the first-order level nets of both the United States and Canada, formerly called "Mean Sea Level Datum of 1929."

## DIRECT-CURRENT RESISTIVITY DATA FROM 94 SITES IN NORTHEASTERN PALM BEACH COUNTY, FLORIDA

#### By Cathleen J. Peterson

#### ABSTRACT

Direct-current resistivity data were collected from 94 vertical electric sounding profiles in northeastern Palm Beach County, Florida. Direct-current resistivity data, which may be used to determine locations and thicknesses of shallow, semipermeable marls or locate zones of high chloride concentration, are presented in this report. The resistivity data consist of field data, smoothed data, layer resistivity from smoothed data, and Cartesian graphs of resistivity in relation to depth for 94 sites located in northeastern Palm Beach County, Florida.

#### INTRODUCTION

The current and anticipated demands for water of suitable quality from the surficial aquifer system has recently become an important consideration in the predevelopmental planning of northern Palm Beach County. Although construction of single-family residences in this predominantly undeveloped area is increasing, the area is not scheduled for any public water and sewer services before the year 2000; projections indicate 15,000 to 20,000 homes served by individual wells and septic tanks will exist in the area of investigation by that time (Palm Beach County Department of Planning, Building, and Zoning, 1980).

The U.S. Geological Survey, in cooperation with Palm Beach County, collected data for the first phase of an investigation in this area from October 1, 1985, to February 28, 1986. This report is one of several planned for an ongoing 3-year investigation intended to increase the data available about the water quality, hydraulic characteristics, and geology of the surficial aquifer system in the area.

The area of investigation encompasses about 323 mi² in northeastern Palm Beach County (fig. 1) and is bounded to the west by a north-south line extending from the Martin County line to the junction of the M-1 Canal and Levee 8 Canal, to the east by Florida's Turnpike, to the north by the Martin County line, and to the south by the C-51 Canal. There is little topographic relief in the area of investigation, with elevations ranging between 15 and 25 feet above sea level. The land surface is frequently inundated because of poor drainage and near-surface marls, which retard rainfall infiltration to the surficial aquifer system. The area has been altered by major transportation arteries, such as Florida's Turnpike and State Road 710 (SR 710), and drainage canals, such as the C-51 Canal, C-18 Canal, and M-1 Canal (fig. 1). The M-1 Canal in the southern part of the area moves water eastward from Levee 8 Canal to lakes used as sources of public-supply water. The C-18 Canal drains the

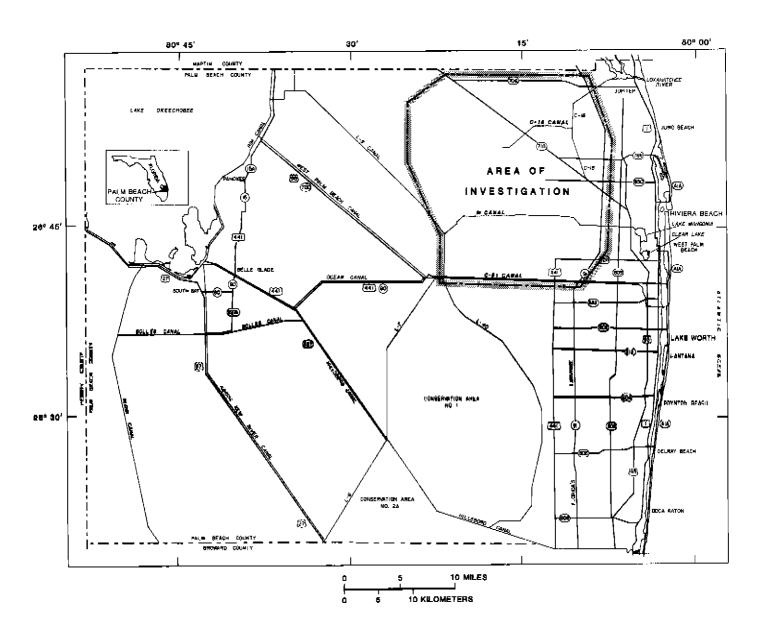


Figure 1.--Location of Palm Beach County and the area of investigation.

northern part of the area and empties into the Loxahatchee River estuary. Small canals and ponds excavated for fill material are located throughout the area (Fischer, 1980).

The direct-current resistivity method has been used to locate freshwater-saltwater interfaces (Zohdy and others, 1969; Mills and Ryder, 1977), to locate contaminated waters (Cartwright and McComas, 1968), and to study geologic or hydrologic properties of surficial aquifers (Fretwell and Stewart, 1981; Stodghill and Stewart, 1984). This method requires less time and manpower than other methods, is economical, and provides data which are readily resolved with the use of high-speed computers to solve extensive mathematical equations.

This report presents direct-current resistivity data consisting of field data, smoothed data, layer resistivity from smoothed data, and Cartesian graphs of resistivity (in ohm-feet) in relation to depth (in feet) for 94 sites in the area of investigation. Such data help to determine the locations and thicknesses of semipermeable marls between land surface and 50 feet below land surface, to locate zones of high chloride concentrations in the surficial aquifer, and to provide a predevelopment data base of geophysical information.

#### **METHODS**

Direct-current resistivity soundings were obtained at 94 sites in north-eastern Palm Beach County (fig. 2) using a direct-current resistivity meter and a Wenner electrode configuration (Zohdy and others, 1974). Very low frequency current is introduced into the ground using two electrodes, and the potential difference (voltage) is measured between a second pair of electrodes located in a straight line between the outer electrodes. In the Wenner configuration, the distance between each of the electrodes is the same, and the potential difference is an indicator of the hydrostratigraphic composition of the earth from land surface to a depth proportional to the electrode spacing. The potential differences measured may be affected by porosity, water-quality, and physical and cultural (manmade) characteristics of the earth materials.

About 50 miles of surface geophysical transects were run along seven east-west cross sections and four north-south cross sections. Most soundings were at 1- to 2-mile intervals along dirt roadways, making it possible to obtain data from long straight transects. Because the area is largely undeveloped, very few cultural features exist which may affect the resistivity data. In areas where development had occurred, sites were located sufficient distances from cultural features.

Direct-current resistivity data were obtained using an electrode configuration known as the Wenner array (Zohdy and others, 1974). This array has four electrodes equally spaced at ground surface along a straight line. The resistivity meter measures current (I) in amperes and potential difference ( $\Delta V$ ) in volts. Values are derived from these measurements using a specific formula for the Wenner array:

$$\rho_{_{A}} = \alpha \pi a (\Delta V/I)$$

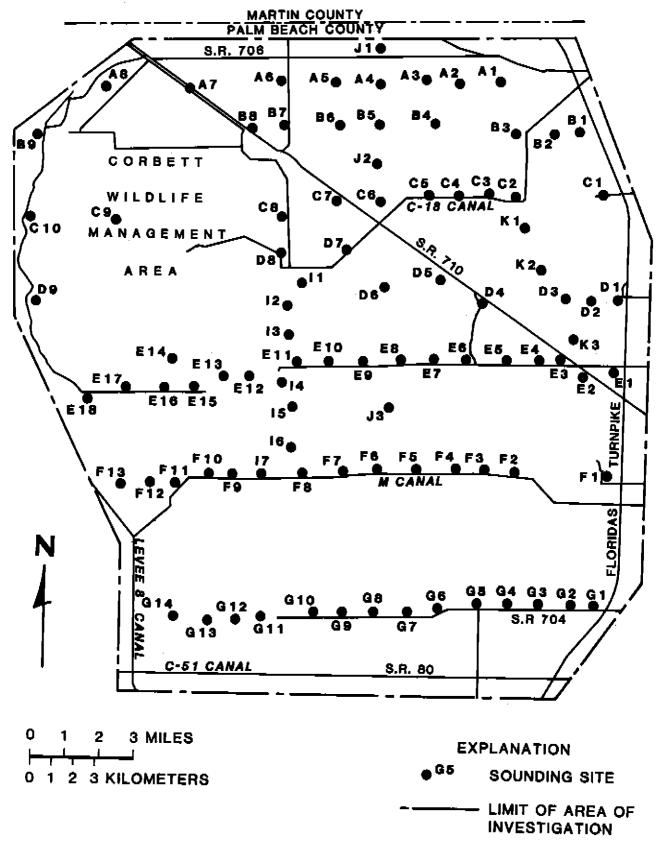


Figure 2.--Location of direct-current resistivity soundings in the area of investigation.

Apparent resistivity is the calculated result derived from the actual measured field parameters using the aforementioned formula.

The form of field data curves obtained is a function of the resistivities and layer thicknesses as well as that of the electrode configuration (array). Field curves are smoothed to fit theoretical master curves, thereby obtaining "smoothed data." Smoothed data values are entered into a computer program derived by Zohdy and Bisdorf (1975), referred to as "Computer Program for the Forward Calculation and Automatic Inversion of Wenner Sounding Curves." This program greatly simplifies calculation due to evaluation of difficult integrals. The output of the program is "layer resistivity from smoothed data." Layer resistivity from smoothed data provides depth, thickness, and resistivity data for layers at each sounding site.

Field data, smoothed data, layer resistivity from smoothed data, and Cartesian graphs of resistivity in relation to depth for 94 sites in north-eastern Palm Beach County are presented at the end of this report.

#### SELECTED REFERENCES

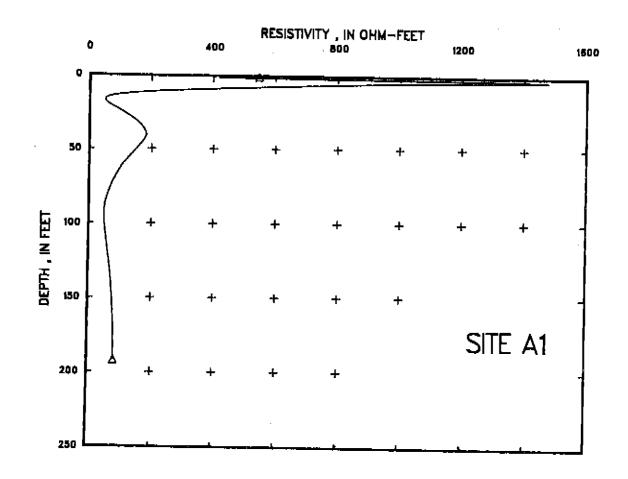
- Cartwright, K., and McComas, M.R., 1968, Geophysical surveys in the vicinity of sanitary landfills in northeastern Illinois: National Water Well Association, Ground Water Journal, v. 6, no. 5, p. 23-30.
- Fischer, J.N., 1980, Evaluation of a cavity-riddled zone of the shallow aquifer near Riviera Beach, Palm Beach County, Florida: U.S. Geological Survey Water-Resources Investigations 80-60, 39 p.
- Fretwell, J.D., and Stewart, M.T., 1981, Resistivity study of a coastal karst terrain, Florida: National Water Well Association, Ground Water Journal, v. 19, no. 2, p. 156-162.
- Miller, W.L., 1988, Description and evaluation of the effects of urban and agricultural development on the surficial aquifer system, Palm Beach County, Florida: U.S. Geological Survey Water-Resources Investigations Report 88-4056, 58 p.
- Miller, W.L., and Lietz, A.C., 1976, Quality-of-water data, Palm Beach County, Florida, 1970-75: U.S. Geological Survey Open-File Report 76-784, 100 p.
- Mills, L.R., and Ryder, P.D., 1977, Saltwater intrusion in the Floridan aquifer, coastal Citrus and Hernando Counties, Florida, 1975: U.S. Geological Survey Water-Resources Investigations 77-100, 1 sheet.
- Palm Beach County Department of Planning, Building, and Zoning, 1980: Comprehensive Plan, 83 p.
- Rodis, H.G., and Land, L.F., 1976, The shallow aquifer--a prime freshwater resource in eastern Palm Beach County, Florida: U.S. Geological Survey Water-Resources Investigations 76-21, 12 p.

- Scott, W.B., 1977, Hydraulic conductivity and water quality of the shallow aquifer, Palm Beach County, Florida: U.S. Geological Survey Water-Resources Investigations 76-119, 22 p.
- Stodghill, Allan, and Stewart, M.T., 1984, Resistivity investigation of the Coastal Ridge aquifer hydrostratigraphy, Martin County, Florida: South Florida Water Management District Technical Publication 84-5, 273 p.
- Swayze, L.J., and Miller, W.L., 1983, Hydrogeology of a zone of secondary permeability in the surficial aquifer of eastern Palm Beach County, Florida: U.S. Geological Survey Water-Resources Investigations Report 83-4249, 39 p.
- U.S. Environmental Protection Agency, 1983, National revised primary drinking water regulations; advance notice of proposed rulemaking: Federal Register, v. 48, no. 194, part II, October 5, 1983, p. 45502-45521.
- Zohdy, A.A.R., and Bisdorf, R.J., 1975, Computer programs for the forward calculation and automatic inversion of Wenner sounding curves: Springfield, Va., National Technical Information Service Publication PB-247-265/AS.
- Zohdy, A.A.R., Eaton, G.P., and Mabey, D.R., 1974, Application of surface geophysics to ground-water investigations: U.S. Geological Survey Techniques of Water-Resources Investigations, Book 2, Chap. D1, 116 p.
- Zohdy, A.A.R., Jackson, D.B., Mattick, R.E., and Peterson, D.L., 1969, Geophysical surveys for ground water at White Sands missile range, New Mexico: U.S. Geological Survey Open-File Report 79-841, 31 p.

DIRECT-CURRENT RESISTIVITY DATA

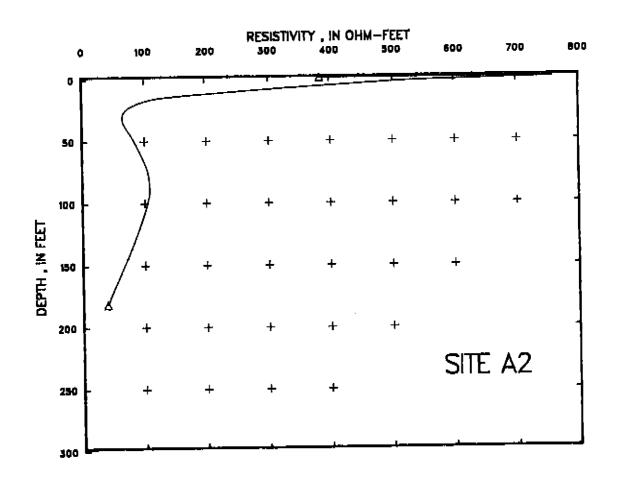
Field data, smoothed data, layer resistivity from smoothed data, and Cartesian graph of resistivity in relation to depth for site A1

Field	d deta Apparent	Smoot)	ned data Apparent	Lay	er remintivit; smoothed dat	
A-spacing	resistivity	A-spacing	resistivity	Thickness	Depth	Resistivity
(feet)	(chm-feet)	(feet)	(chm-feet)	(feet)	(feet)	(ohm-feet)
1.000	170,000	1.000	170.000	0.0700	0.0700	208.9751
2.000	323,000	2.000	323,000	0.0018	0.0718	, 9859
3.000	377.000	3,000	377.000	0.0184	0.0902	295,6240
4.000	431,000	4.000	431,000	0.0029	0.0831	6.888.1123
5.000	408.000	5.000	480,000	0.0923	0.1854	65.0783
7,000	540,000	7.000	540,000	0.1484	0.3318	70.8834
10,000	511,000	10.000	511,000	0.1581	0.4910	259.1427
15.000	363.000	15,000	363.000	0.4018	0.8927	543.6021
20.000	287.000	20.000	287.000	0.5957	1.4884	438.3649
30,000	170,000	30,000	170.000	0.4000	1.9784	736,2800
40.000	118.000	40,000	130.000	0.4050	2.3834	1,142,8909
50,000	121.000	50.000	121,000	0.7976	3.1810	1,142,6808
70.000	107.000	70.000	107,000	1.8610	5.0420	
100,000	90,000	100.000	83,000	3.4621		946.1680
150.000	67,000	150,000	70.000	2,7740	8.5042 11.2782	490.4889
200.000	54.000	200.000	54.000	3.5260		203.2114
300,000	38.000	300.000	39.000		14,8041	82.4638
400.000	25.000	400,000	25.000	4.8658 5.7731	19.4699	39.1844
	25.500	100,000	25.000	13.8574	28.2430 40.1004	118.0023
				20.2075		163.7030
				28.1030	60.3079	108.5829
				33.5543	88,4109	49.3841
					121.9652	84.5698
				89.9580	191.9232	84.6543



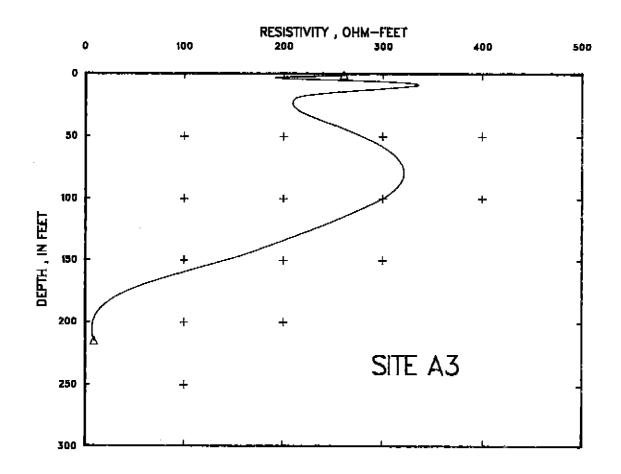
Field data, smoothed data, layer resistivity from smoothed data, and Cartesian graph of resistivity in relation to depth for site A2

Field	d duta	Smoot	had data	Lay	r resistivity smoothed date	r from
A-spacing (feet)	Apparent resistivity (phm-feet)	A-spacing (feat)	Apparent resistivity (ohm-feet)	Thickness (feet)	Depth (fest)	Resistivit (ohm-feet)
1.000 2.000 3.000 4.000 5.000 7.000 10.000 15.000 20.000 40.000 50.000 100.000 150.000 150.000 400.000	252.000 359.000 458.000 467.000 449.000 413.000 263.000 215.000 108.000 94.000 82.000 81.000 67.000 25.000	1.000 2.000 3.000 4.000 5.000 7.000 10.000 15.000 20.000 30.000 50.000 70.000 100.000 150.000 200.000	252.000 380.000 440.000 467.000 460.000 440.000 283.000 215.000 135.000 108.000 84.000 81.000 67.000 54.000 55.000	0.1000 0.0488 0.0687 0.1047 0.1479 0.2131 0.2663 0.6980 0.8916 0.9788 0.9988 1.8929 2.8208 4.4704 3.9482 7.5128 8.2832 9.2578 19.8505 29.8996 48.5871 41.7748	0.1000 0.1468 0.2154 0.3161 0.4640 0.6772 0.9435 1.6415 2.5331 3.5119 4.5035 9.4241 13.8945 17.3534 33.8466 42.9544 82.7545 141.4416 163.2164	176.7573 177.0251 172.4848 165.7429 168.5416 218.1511 383.5479 750.2861 677.6305 574.1305 574.1305 574.783 328.6865 188.4278 114.2011 73.05517 73.2179 94.8512 108.8123 175.5278 38.7218



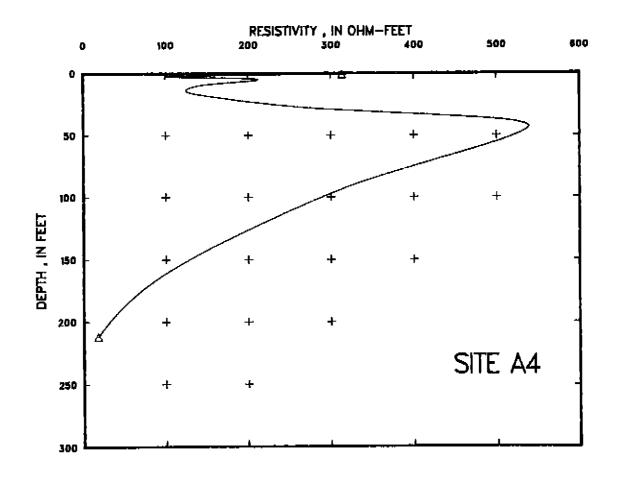
Field data, smoothed data, layer resistivity from smoothed data, and Cartasian graph of resistivity in relation to depth for site A3

Fiel	d data	Smootl	hed data	Lay	er resistivit;	y from
	Apparent		Apperent		amouthed dat	A
A-spacing	resistivity	A-spacing	resistivity	Thickness	Depth	Resistivity
(feet)	(chm-feet)	(feet)	(chm-feet)	(feet)	(feet)	(ohm-feat)
1.000	323.000	1.000	323.000	0.1000	0.1000	339.8077
2.000	467.000	2,000	300,000	0.0468	0.1468	339.8922
3,000	296,000	3,000	296,000	0.0687	0.2154	340.2757
4,000	279,000	4,000	279,000	0.1008	0,3162	340,3048
5,000	287.000	5.000	287.000	0.1479	0.4642	337.3911
7.000	282.000	7,000	282.000	0.2170	0.6812	325.8091
10.000	296,000	10,000	206,000	0,3183	0.9995	312.7889
15,000	310,000	15.000	310,000	0,8963	1,8858	280,1864
20,000	305,000	20,000	305,000	0,8856	2,9813	231,7681
30,000	296.000	30,000	296.000	0.9936	3,8749	230,1988
40,000	300,000	40.000	300.000	0.9971	4,8720	200,3317
50.000	305.000	50.000	305.000	1.9269	6.8989	374.5808
70.000	289.000	70.000	289.000	2.9069	9.8058	400.8031
100.000	260,000	100,000	260,000	4,9976	14.8034	311.2159
150,000	215.000	150.000	215.000	4,9407	19.7441	254.5783
200.000	144.000	200.000	144.000	9.9505	29.6946	257,8085
900.000	38.000	300,000	58.000	9.9976	39.6922	293,2930
400,000	19.000	400.000	18.000	9.9212	49,6134	331,3172
				19,5718	60,1851	378.7368
				29.8057	98.9909	369,6484
				47.1390	146.1298	101.8385
				28.6904	174.8202	52.7929
				40.2664	215.0868	11.1065



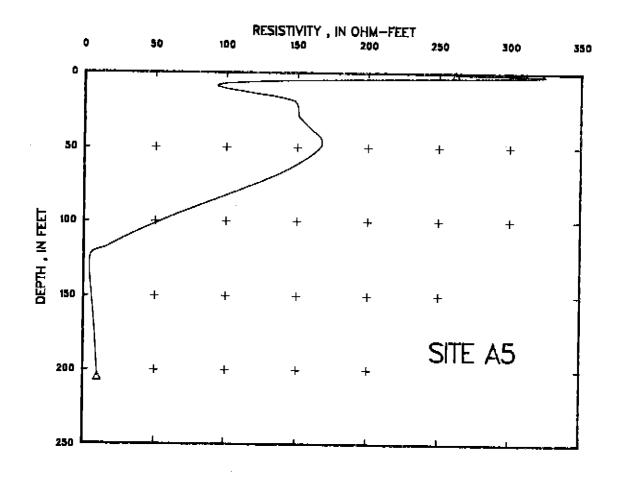
Field data, smoothed data, layer resistivity from smoothed data, and Cartesian graph of resistivity in relation to depth for site A4

Field	data	<u> </u>		Laye	r resistivity smoothed date	from
A-spacing (fest)	Apparent resistivity (ohm-f <b>qet</b> )	A-specing (feet)	Apparent resistivity (ohm-feet)	Thickness (feet)	Depth (feet)	Resistivit (chm-feet)
1,000 2,000 3,000 4,000 5,000 7,000 10,000 20,000 30,000 70,000 150,000 200,000 300,000 400,000	314,000 215,000 170,000 169,000 170,000 170,000 153,000 161,000 179,000 232,000 267,000 275,000 283,000 208,000 154,000 108,000 28,000	1.000 2.000 3.000 4.000 5.000 7.000 10.000 20.000 30.000 70.000 100.000 100.000 200.000 200.000 200.000	314.000 215.000 152.000 158.000 150.000 170.000 153.000 161.000 191.000 232.000 267.000 300.000 283.000 209.000 154.000 28.000	0.1000 0.0488 0.0687 0.1008 0.1479 0.2171 0.3158 0.6872 0.8743 0.9948 0.9948 0.9948 2.9678 4.9076 4.9076 4.9076 4.9654 7.3699 7.4863 17.6573 29.8638 46.2380 36.2401 38.5475	0.1000 0.1468 0.2154 0.3162 0.4641 0.8812 0.9970 1.8842 2.7585 3.7533 4.7331 4.7179 9.6857 14.5934 19.5876 28.5430 35.8128 43.3881 61.0564 61.02591 177.4992 212.0467	384.0123 381.9848 383.7130 380.0151 396.8999 382.2880 313.1630 47.8020 99.9216 150.3874 207.7840 200.6181 144.3250 124.6367 274.8015 468.4301 538.3119 472.3148 323.5867 185.8346 73.3261 17.6304



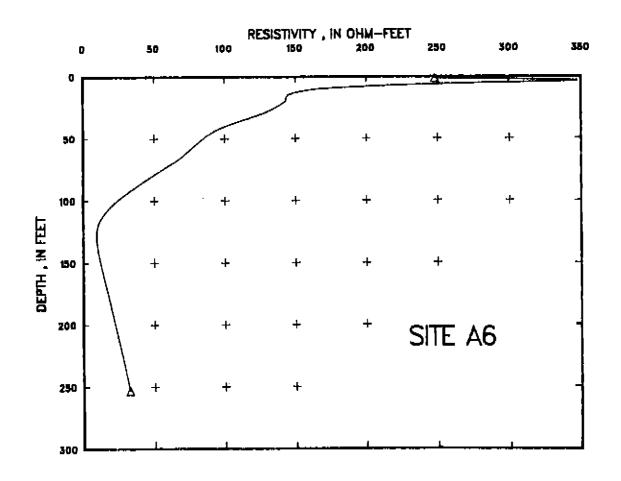
Field data, smoothed data, laver resigtivity from smoothed data, and Cartesian graph of resistivity in relation to depth for site A5

Fiel	d data	Smooti	ned data	Laye	er resistivit	y from
	Apparent	•	Apparent		smoothed dat	
A-spacing	resistivity	A-spacing	resistivity	Thickness	Depth	Resistivity
(feet)	(chm-feet)	(feat)	(ohm-feet)	(feet)	(feet)	(ohm-feet)
1,000	242.000	1.000	242,000	0.1000	0,1000	214.1403
2,000	269.000	2.000	269,000	0.0468	0.1468	214.1293
3.000	296.000	3.000	270,000	0.0687	0.2154	212.9045
4.000	237,000	4.000	250.000	0.1008	0.3162	211.1062
5.000	256,000	5.000	235.000	0.1479	0.4642	213.0119
7.000	195.000	7.000	195.000	0.2168	0,6810	227,2307
10.000	153,000	10.D00	153.000	0.3151	0.9960	261.3140
15.000	134,000	15.000	134.000	0.9730	1.9691	320.6220
20.000	134,000	20.000	134.000	0.8941	2.9632	309.7833
30.000	137,000	30.000	137.000	0.9921	3.9553	235.3135
40.000	133,000	40.000	133.000	0.9455	4.9008	167.5813
50,000	130.000	50.000	130.000	1,7604	6,6612	112.4240
70,000	113.000	70.000	113.000	2,6826	9.3439	93.0699
100,000	90.000	100.000	90.000	4.9388	14.2827	120.4553
150.000	40.000	150,000	40.000	4.9964	19.2791	147.9216
200.000	25.000	200.000	25.000	9.9912	29,2703	150,6992
300,000	19.000	300.000	19.000	9,9626	39,2329	160.9532
400.000	17.000	400,000	17,000	9.9520	49.1849	166.6172
				19.9135	69.0984	135.2580
				28,1991	95.2973	65,6270
				23,1893	118,4868	14,4147
				12.5332	131.0200	3.7994
				73.9265	204.8464	9.8598



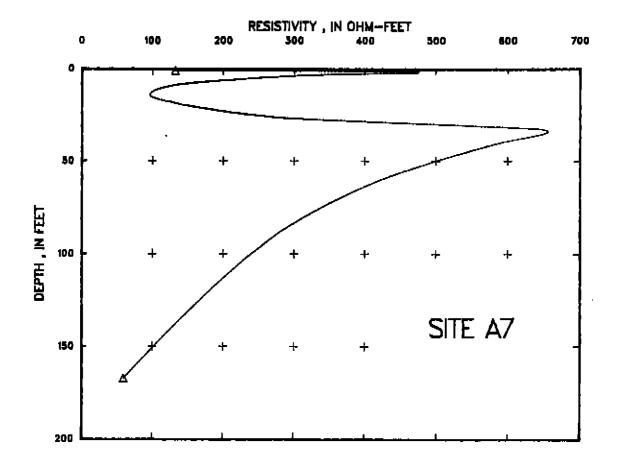
Field data, smoothed data, lever resistivity from smoothed data, and Certesian graph of resistivity in relation to depth for site AG

Field	d data	Smoot	ned dete	Lay	r resistivity	
A-spacing (feet)	Apperent resistivity (ohm-feet)	A-spacing (feet)	Apparent resistivity (ohm-fest)	Thickness (feet)	smoothed data Depth (feet)	Resistivity (ohm-feet)
1,000 2,000 3,000 4,000 5,000 10,000 15,000 20,000 40,000 50,000 100,000 150,000 200,000 100,000 200,000	251.000 289.000 350.000 265.000 262.000 284.000 202.000 138.000 115.000 94.000 75.000 54,000 38.000 28.000 38.000	1,000 2,000 3,000 4,000 7,000 10,000 15,000 20,000 40,000 50,000 100,000 150,000 200,000 40,000	251.000 289.000 285.000 280.000 282.000 284.000 224.000 190.000 133.000 115.000 94.000 75.000 23.000 23.000 28.000 35.000	0.1000 0.0468 0.0687 0.1006 0.1479 0.2171 0.3185 0.9883 0.9782 0.9985 1.9614 2.8463 4.7733 4.863 4.7733 4.8610 9.7455 9.5422 8.4008 18.3032 23.4535 26.0191 37.0991 98.8593	0.1000 0.1458 0.2154 0.3161 0.4640 0.8811 0.9880 2.9861 3.9813 4.9212 9.7675 14.5408 29.1673 38.7085 48.1101 66.4133 89.8857 115.8858 152.98441	238.9382 239.4680 239.3249 237.7838 236.7718 236.7011 248.0650 347.0154 327.2856 281.1639 185.5317 144.5245 142.7813 127.2494 102.2840 86.4241 87.3851 12.77813 27.7813 27.7813



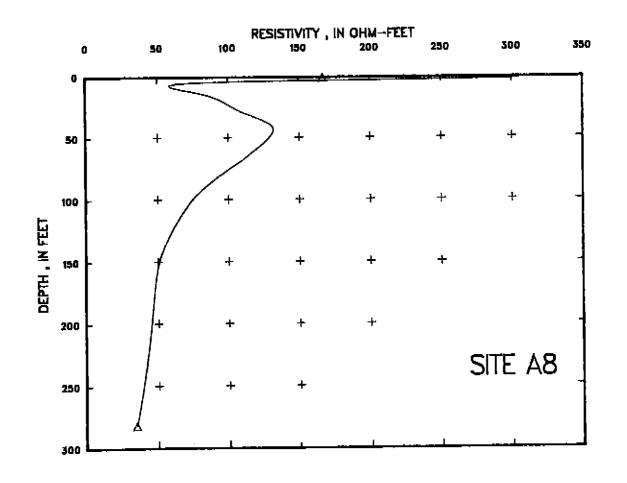
Field data, amouthed data, layer resistivity from amouthed data, and Cartesian graph of resistivity in relation to depth for site AZ

Fiel	d data	Smoot	hed data	Lay	er resistivity smoothed data	y irom
A-spacing (fest)	Apparent resistivity (chm-feet)	A-spacing (fest)	Apparent resistivity (ohm-feet)	Thickness (feet)	Depth (feet)	Resistivity (obs-feet)
1.000 2.000 3.000 4.000 5.000 15.000 30.000 30.000 70.000 100.000 150.000 200.000 300.000	89,000 167,000 210,000 237,000 242,000 239,000 215,000 188,000 250,000 251,000 289,000 251,000 188,000 161,000 63,000 58,000	1.000 2.000 3.000 4.000 5,000 10,000 15.000 20,000 40,000 50.000 70.000 100.000 150.000 200.000	99.000 187.000 210.000 237.000 242.000 239.000 158.000 179.000 195.000 230.000 231.000 289.000 251.000 188.000 145.000	0.1000 0.0463 0.0681 0.1008 0.1478 0.2161 0.2608 0.4638 0.6794 0.8674 0.8674 0.8674 0.8674 0.8674 0.8674 0.8674 0.8674 0.8674 0.8674 0.8674 0.8674 0.8674 0.8674 0.8688 1.9884 2.7980 4.9517 8.6127 5.8175 7.1623 18.4243 28,9251 45,0583 33,7831	0.1000 0.1463 0.2144 0.3151 0.4629 0.6790 0.8598 1.4437 2.1231 3.02043 5.9927 6.7887 13.3017 18.2534 26,8661 32,6637 36.8459 58.2703 88.19536 167.0367	71.2549 84.5553 81.6553 81.67680 65.7680 77.6005 132.1365 475.3430 474.9409 365.9370 296.7418 213.7002 134.2161 126.7412 289.8705 591.1057 434.5785 279.1349 144.2239 59.1697



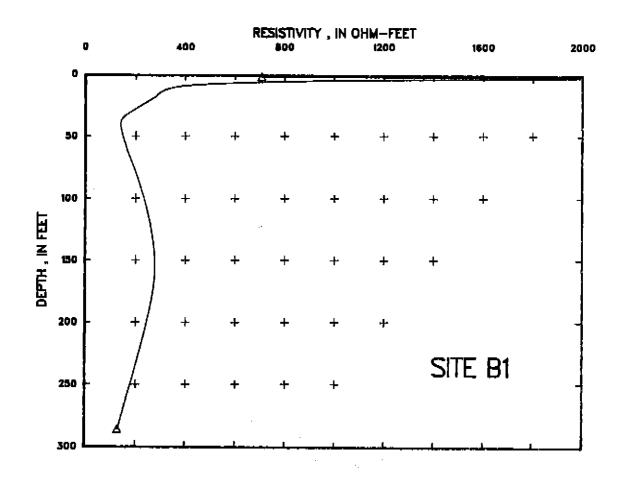
Field data, smoothed data, layer resistivity from amouthed data, and Cartesian graph of resistivity in relation to depth for site A8

Fiel	data	Smoot]		Laye	r resistivity	TION _
A-spacing (feet)	Apparent resistivity (ohm-feet)	A-spacing (fest)	Apparent resistivity (ohm-feet)	Thickness (fget)	Depth (feet)	Resistivit (ohm-feet)
1.000 2.000 3.000 4.000 5.000 10.000 15.000 20.000 40.000 50.000 100.000 100.000 100.000 100.000 100.000 100.000 100.000	144,000 179,000 189,000 136,000 126,000 90,000 90,000 92,000 100,000 94,000 80,000 81,000 81,000 38,000 19,000 24,000	1,000 2,000 3,000 4,000 7,000 10,000 20,000 30,000 40,000 50,000 100,000 150,000 200,000 200,000 200,000	144.000 179.000 189.000 176.000 155.000 128.000 92.000 90.000 92.000 100.000 100.000 90.000 72.000 72.000 72.000 72.000	0.1000 0.0488 0.0687 0.1008 0.1478 0.2171 0.3084 0.8473 0.9748 0.9724 0.6810 1.6334 2.6637 4.9503 4.9988 8.8140 9.7148 9.8133 20.0000 29.1710 48.2862 48.9077 91.1483	0.1000 0.1468 0.2152 0.4640 0.6815 1.8368 2.8117 3.78651 6.2885 8.9825 18.9323 28.6463 38.5614 68.3744 97.58315 190.7895	123.4604 124.7304 124.2473 121.2582 117.3900 124.3158 166.8438 302.8601 258.0538 151.2783 62.6928 60.2425 79.8214 93.2912 108.7654 129.0216 129.9976 109.2847 76.1030 46.0584 34.4875



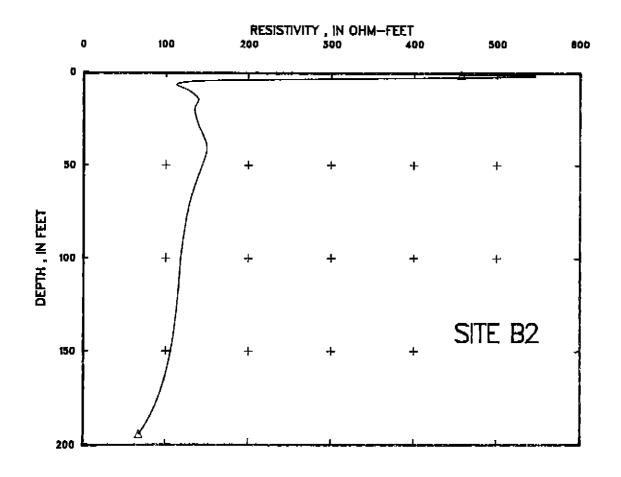
field\_data, smoothed data, layer\_registivity from smoothed data, and Cartesian graph of resistivity in relation to depth for site B1

Field	d data	<u>Smoot</u>	hed deta	Lay	er resistivit	
	Apparent		Apparent		emoothed dat	
A-spacing	resistivity	A-spacing	resistivity	Thickness	Depth	Resistivit
(feet)	(ohm-feet)	(feet)	(ohm-feet)	(feet)	(feet)	(ohm-feet)
1,000	520.000	1.000	520.000	0.1000	0.1000	390.1417
2,000	800.000	2.000	800,000	0.0468	0.1468	394.1945
3,000	942,000	3.000	942,000	0.0687	0.2154	384.5778
4.000	1,040,000	4.000	1,040,000	0,1007	0.3161	368.2693
5.000	1,032,000	5.000	1,032,000	0.1478	0.4639	359.9854
7,000	816,000	7.000	816.000	0,2161	0.6800	421.7304
10,000	850.000	10.000	850.000	0.2827	0,9627	707.5009
15.000	500.000	15.000	500.000	0.8058	1.5683	1,809,6057
20.000	377.000	20.000	377,000	0.8013	2.3696	1.849.3137
30.000	253,000	30.000	253,000	0.8704	3.3401	1,373.5864
40.000	215.000	40.000	215,000	0.0067	4.3367	1,003.7092
50,000	202.000	50,000	202.000	1.8809	6.2277	850.9578
70,000	195.000	70.000	195,000	2,5838	8.6115	398.4907
100,000	188,000	100.000	188.000	4.3440	13,1584	307.4382
150,000	188,000	130,000	188.000	4.5595	17,7159	280,2298
200.000	200,000	200.000	200,000	8.8745	26.5904	207.1359
300.000	157,000	300.000	157.000	8.5308	35.1212	147.1078
400.000	112.000	400.000	112.000	8.0432	44.1645	143.5530
				19,5364	63.7008	173.1048
				29.0801	93,6809	227.7180
				49,1179	142.7088	278.3495
				49,9232	182.7220	254.1801
				92,8535	285.5855	131.5877



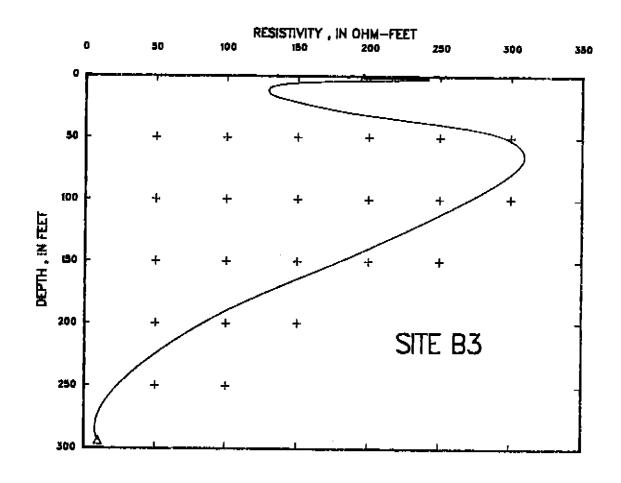
Field data, smoothed data, layer resistivity from smoothed data, and Cartesian graph of resistivity in relation to depth for site B2

Fiel	d data	Smoot	ned date	Laye	er resistivit	
	Apparent	·	Apparent		smoothed date	
A-spacing	resistivity	A-spacing (feet)	resistivity (ohm-feet)	Thickness (feet) _	Depth (feet)	Resistivity (chm-feet)
(fest)	(ohm-feet)	(1695)	(0000-1000)		14447	, (C.M. 4444)
1.000	377.000	1.000	377.000	0.1000	0.1000	377,3301
2.000	502.000	2.000	502,000	0.046B	0.1468	377.9841
3,000	404.000	3.000	404,000	0.0587	0.2154	375.2421
4.000	283,000	4,000	290.000	0.1008	0.3162	370.0990
5,000	247.000	5,000	260.000	0.1478	0.4641	369,6310
7.000	226,000	7.000	220.000	0.2170	0,8811	390,3482
10.000	188.000	10.000	188.000	0.3149	0.9960	456.0243
15.000	161.000	15.000	161.000	0.9817	1.9777	526,9898
20.000	154.000	20.000	154.000	0.0819	2.9597	340,8227
30,000	148.000	30.000	148,000	0.8804	3.8401	194,3040
40.000	158,000	40.000	158.000	0.8147	4.6548	133,0285
50.000	157.000	50.000	157.000	1.6809	6.3357	112,4862
70.000	132.000	70.000	132.000	2.8343	9.1700	126,5591
100,000	125.000	100.000	126,000	4.9309	14.1008	130,4195
150,000	134.000	150.000	134.000	4.9507	19.0515	134,4713
200.000	108.000	200.000	108.000	9.9649	29.0165	140.2831
300,000	38.000	300.000	38.000	9.0996	39.0160	149,4388
400.000	50.000	300.000	00,000	9.0034	49.0094	144,2360
400.000	30,00			19.8751	68.8844	129, 1545
				29,7587	98,6412	117.8654
				48.4247	148.0659	106,3306
				45.8882	194.0651	67,4772



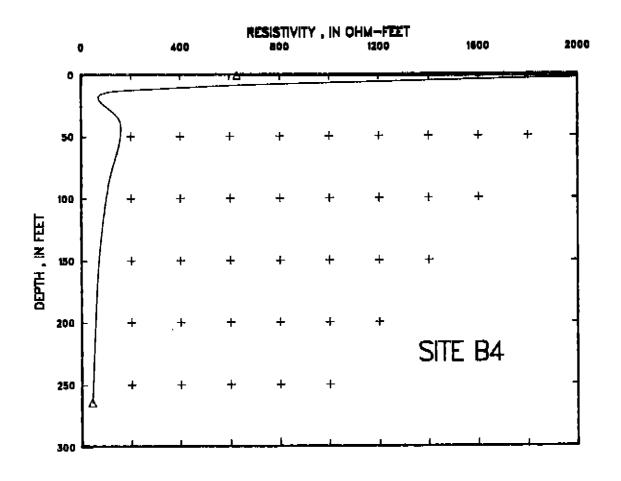
Field date, smoothed date, layer resistivity from smoothed date, and Cartesian graph of resistivity in relation to depth for site \$3

Field	d data	Smootl	ned data	Lay	er resistivit	y from
	Apparent		Apparent		amoothed dat	8
A-spacing	resistivity	A-spacing	resistivity	Thickness	Depth	Resistivity
(feet)	(ohm-feet)	(feet)	(ghm-feet)	(feet)	(feet)	(ohm-feet)
1,000	170.000	1,000	170,000	0,1000	0.1000	170,2192
2.000	215.000	2,000	215,000	0.0468	0.1468	170.0339
3.000	215,000	3.000	215.000	0.0587	0.2154	169,0806
4.000	205.000	4.000	205.000	0.1008	0.3162	167.3910
5.000	184.000	5,000	184.000	0,1479	0.4641	167,1378
7.000	176,000	7,000	176.000	0.2171	0.6812	173,6888
10.000	170,000	10.000	170.000	0.3166	0.9978	195.7722
15.000	148.000	15,000	148,000	0,9774	1.0752	240.6042
20.000	147,000	20.000	147.000	0.8959	2.0721	227,4449
30,000	156.000	30.000	158.000	0.9945	3.9866	186,6833
40.000	179.000	40.000	179.000	0.9840	4.9506	159.5371
50.000	183,000	50.000	193,000	1,9514	6.9020	139.9155
70,000	220,000	70.000	220,000	2,9387	9.8407	129.9192
100,000	251.000	100.000	251.000	4.9550	14.7957	130.3513
150.000	215.000	150.000	215.000	4.9975	19.7932	143.9904
200.000	179,000	200.000	179,000	9.8374	29,6306	185,1807
300.000	75,000	300.000	95.000	9.3032	38.9338	248.1419
400.000	39,000	400.000	39.000	9.0696	48.0034	292.1651
500,000	21.000	500.000	21,000	18.5498	66.5532	309.1816
				29,4824	98.0357	276.4694
				49,4661	145.5018	187.8364
				43.7185	189.2183	100.2464
				54.6034	243.8217	28.9846
				49.6404	203.4621	10.2269



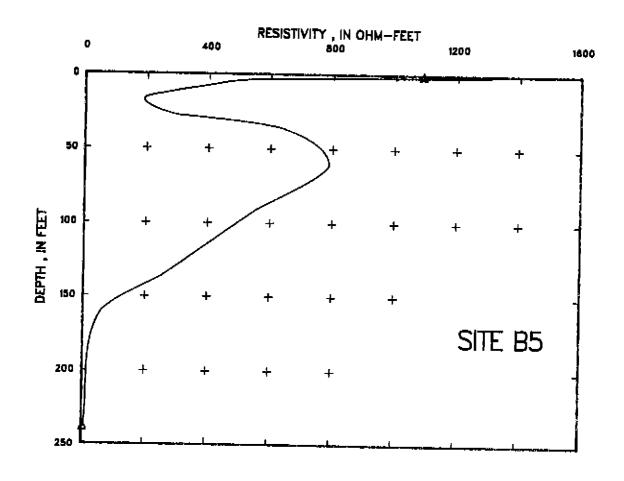
Field data, smoothed data, layer resistivity from smoothed data, and Cartesian graph of resistivity in relation to depth for site B4

Fiel	d data	Smootl	hed deta	Leyer resistivity from smoothed deta		
A-spacing (feet) _	Apparent resistivity (ohm-feet)	A-spacing (feet)	Apparent resistivity (ohm-feet)	Thickness (feet)	Depth (feet)	Resistivity (ohm-feet)
1,000 2,000 3,000 4,000 5,000 10,000 15,000 20,000 40,000 50,000 100,000 150,000 100,000 150,000 200,000	601.000 825.000 825.000 1,148.000 1,121.000 1,30.000 897.000 608.000 395.000 207.000 151.000 126,000 117.000 81.000 72.000 54.000	1.000 2.000 3.000 4.000 7.000 10.000 15.000 20.000 30.000 40.000 70.000 100.000 150.000 200.000 300.000	601.000 825.000 969.000 1,148.000 1,200.000 1,130.000 807.000 305.000 207.000 151.000 126.000 110.000 88.000 72.000 54.000 42.000	0.1000 0.0488 0.0686 0.1008 0.1479 0.2171 0.3115 0.8388 0.7469 0.7469 0.8438 1.8907 2.7699 3.4722 2.4342 5.6032 9.0008 8.8867 19.7594 28.5916 45.7455 44.8835	0.1000 0.1488 0.2154 0.3162 0.6811 0.98315 2.5780 3.4218 4.3673 9.1372 12.6094 15.0435 20.5459 28.8475 39.5343 59.8352 133.6307 178.6142	490.7856 484.0726 480.226 480.226 481.1500 627.8995.7991 1,995.562 1,716.9804 258,746 97.746 97.758 16.657 108.870 77.757 80.351



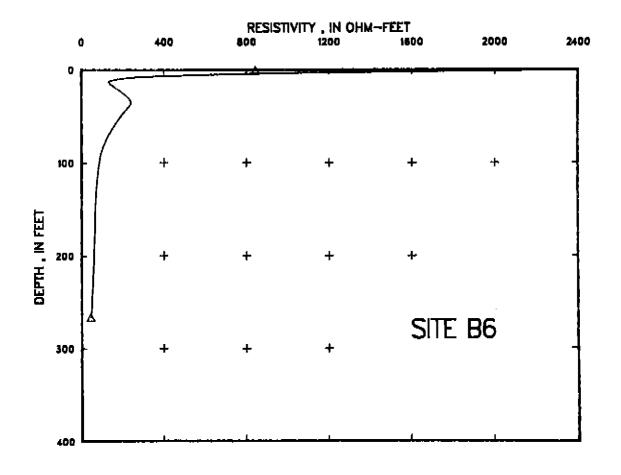
Field data, amouthed data, layer resistivity from amouthed data, and Cartesian graph of resistivity in relation to depth for site 85

Apparent enistivity obm-feet) 585,000 754,000 753,000 718,000 573,000 521,000	A-spacing (feet) 1,000 2,000 3,000 4,000 5,000	Apparent resistivity (chm-feet) 565.000 754.000 753.000 718.000	Thickness (fest) 0.1000 0.0488 0.0887	er resistivity smoothed data Depth (feet) 0.1000 0.1468 0.2154	Resistivity (ohm-feet) 396,2571 402,1328
585,000 754,000 753,000 718,000 673,000	1,000 2,000 3,000 4,000	(chm-feet) 565.000 754.000 753.000	0.1000 0.0468 0.0887	Depth (feet) 0.1000 0.1468	Resistivity (phm-feet) 396,2671 402,1328
754,000 753,000 718,000 673,000	2,000 3,000 4,000	754.000 753.000	0.0468 0.0887	0.1000 0.1408	396,2871 402,1328
753,000 718,000 673,000	3,000 4,000	753.000	0.0887		
673,000	4.000				392,753
			0.1007	0.3161	374.8840
	7,000	673.000 580,000	0.1479 0.2083	0.4641 0.6724	384.8704 350.0807
467.000 417.000	10.000	467.000	0.2403	0.9127	1,001.4032
395.000	20.000				1,255.4126 823.3524
	30.000	350.000	0.8812	3.7404	611.0832
408.000	50.000	400.000			500.7717 442.8605
	70.000	421.000	2,8437	0.4586	369.6483
336.000	150.000	336.000	4.4231		246.547; 190.940;
	200.000	250,000	9,8689	28.3258	297.3996
50.000	400.000	50.000			633.0996 868.3157
52.000	500.000	52.000	17.5818	61,8514	789.2181
					555,4056 252,4973
			24,1114	181.0851	59.7824
			38.2756 39.1328	188,3407 238.4734	14.3852 5.0358
	395.000 377.000 359.000 408.000 421.000 43.000 336.000 234.000 113.000	\$95.000	395.000         20.000         360.000           377.000         30.000         350.000           359.000         40.000         370.000           408.000         50.000         400.000           421.000         70.000         421.000           413.000         100.000         413.000           336.000         150.000         336.000           234.000         200.000         250.000           113.000         300.000         113.000           50.000         400.000         50.000	395.000	395.000         20.000         360.000         0.9699         2.7581           377.000         30.000         350.000         0.8612         3.7404           359.000         40.000         370.000         0.9628         4.7029           408.000         50.000         400.000         1.9121         6.6150           421.000         70.000         421.000         2.8437         8.4586           413.000         100.000         413.000         4.4752         13.9336           336.000         150.000         336.000         4.4231         18.3569           234.000         200.000         250.000         8.8889         28.3258           113.000         300.000         113.000         8.4264         36.7522           50.000         400.000         50.000         7.6274         44.3786           52.000         500.000         52.000         17.5818         61.8514           20.004         40.001         50.000         17.5818         61.8514           20.005         43.0840         135.9537         24.1114         181.0651           38.2758         198.3407         198.3407



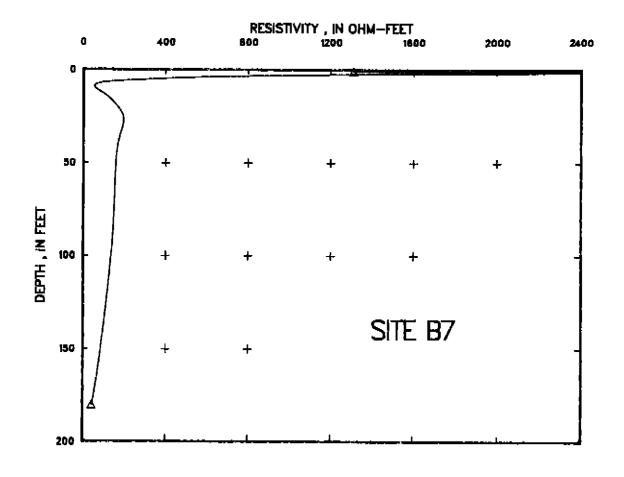
Field data, smoothed data, layer resistivity from smoothed data, and Certesian graph of resistivity in relation to depth for site 36

Fiel	data	Smoot	hed data	Layer resistivity from smoothed data		
A-spacing (fegt)	Apparent resistivity (ohm-feet)	A-specing (feet)	Apperent resistivity (ohm-feet)	Thickness (feet)	Depth (feet)	Resistivity (ohm-feet)
1,000 2,000 3,000 4,000 5,000 10,000 15,000 20,000 30,000 40,000 100,000 150,000 150,000 300,000 400,000	556,000 679,000 988,000 1,077,000 687,000 678,000 287,000 194,000 190,000 188,000 157,000 126,000 94,000 72,000 53,000 41,000	1.000 2.000 3.000 4.000 7.000 10.000 15.000 20.000 40.000 50.000 100.000 100.000 200.000	558.000 879.000 1,000.000 1,077.000 1,000.000 840.000 801.000 377.000 194.000 199.000 188.000 94.000 94.000 94.000 126.000 94.000 53.000	0.1000 0.0488 0.0687 0.1077 0.1479 0.2135 0.2505 0.5807 0.6322 0.9811 0.9914 1.8389 2.2723 3.3327 3.3327 3.9752 8.8808 9.8821 9.8000 18.8907 25.1477 43.2188 45.2210	0,1000 0,1468 0.2154 0.3161 0.4640 0.6774 1.5167 2.3510 3.33215 6.1624 8.4347 11.7674 15.7425 25,4234 35,4035 45,3055 84.1962 90.3432 133.5627 17937 266.3091	375.992 377.189 367.004 350.213 350.213 452.036 843.642 1,806.931 1,341.901 862.706 884.356 281.403 146.300 139.309 200.221 241.273 208.274 44.539



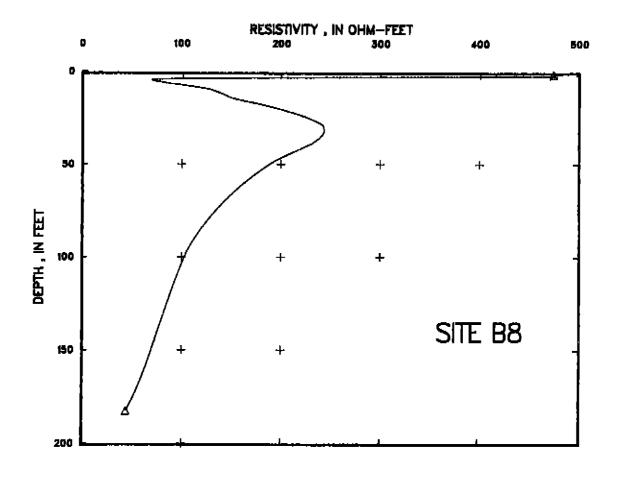
Field data, amouthed data, layer resistivity from smoothed data, and Certesian graph of resistivity in relation to depth for site B7

Fiel	Field data		Smoothed data		Leyer resistivity from		
	Apparent		Apparent	<u>emoothed</u> data			
A-specing	resistivity	A-spacing	resistivity	Thickness	Depth	Resistivity	
(feet)	(phm-faet)	(feet)	(ohm-feat)	(feet)	(feet)	(ohm-feet)	
1,000	547.000	1.000	547.000	0.1000	0.1000	327,0278	
2.000	848.000	2.000	845.000	0.0488	0.1468	323,6177	
3.000	915.000	3.000	015,000	0.0888	0.2154	309.8146	
4.000	881.000	4.000	851.000	0.1008	0.3160	295,4133	
5.000	718.000	5.000	718.000	0.1479	0.4638	321,9943	
7.000	559.000	7.000	559.000	0.2010	0.6648	508.3974	
10.000	305.000	10.000	305.000	0.1899	0.8548	1,307.5784	
15.000	256,000	15.000	200.000	0.5433	1.3981	2,369.8308	
20.000	158,000	20.000	184,000	0.9364	2.3346	1,302.5522	
30,000	156,000	30,000	150,000	0.8828	3,3273	883,1127	
40.000	152.000	40.000	152.000	0.9204	4,2477	548.5533	
50.000	152,000	50.000	152.000	1.4788	5.7266	259,5231	
70.000	163.000	70.000	145.000	1.4274	7.1539	83,7840	
100,000	128.000	100,000	126,000	2.7615	0.9155	58,2247	
150,000	121.000	150.000	100.000	4.7330	14.6485	121.2892	
200.000	63.000	200,000	70,000	9,9562	24.6047	185,2220	
300.000	38,000	300.000	38.000	0.0000	34,6046	179.6281	
400.000	42,000			9.9583	44,5629	161.4170	
				19,9082	64,4711	152.6082	
				29.7777	94.2488	140.3789	
				47.4569	141.7057	95.7736	
				38.5721	180.2778	44.7846	



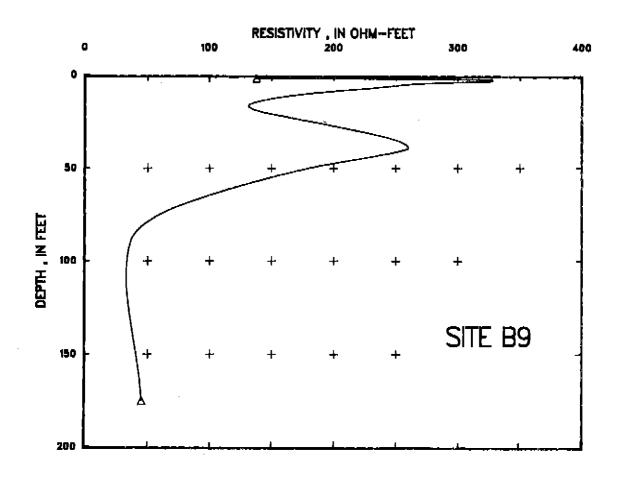
Field data, amouthed data, layer resistivity from amouthed data, and Certesian graph of resistivity in relation to depth for site 86

Field	d deta	Smoothed data		Layer resistivity from		
A-spacing	Apparent resistivity	A-spacing	Apparent resistivity	Thickness	smoothed date Depth	Resistivity
(fast)	(ohm-feet)	(feet)	(ohm-feet)	(feet)	(feet)	(phm-feet)
1.000	332.000	1,000	332.000	0.1000	0.1000	313.7084
2.000	341.000	2.000	341.000	0,0468	0.1468	315,2208
3.000	268,000	3.000	269,000	0.0887	0.2154	310.9323
4,000	208,000	4.000	208,000	0.1008	0.3162	304.3626
5,000	178,000	5,000	170.000	0.1478	0,4841	307.4689
7.000	138.000	7.000	148,000	0.2159	0,6800	352.0084
10.000	144.000	10.000	140,000	0.3031	0.8831	474,0782
15,000	148.000	15,000	145.000	0.9906	1.0737	441.2701
20,000	152,000	20,000	152.000	0.8761	2,8519	177.8650
30.000	172,000	30,000	172,000	0.7127	3,5646	85.7067
40.000	187,000	40,000	167,000	0.7445	4,3091	70.4720
50.000	181.000	50.000	181,000	1.6192	6.1282	85,9687
70.000	176.000	70.000	168.000	2.9904	9.1186	127.9768
100.000	144.000	100.000	144.000	4.9845	14.1031	151,6698
150.000	94.000	150.000	94,000	4.6389	18.0420	191,2368
200,000	72.000	200.000	58.000	0,3334	28,2753	241.3574
300.000	21.000	300.000	21.000	9.7355	38.0108	231.4355
400,000	21.000			0,0009	48.0007	192,3008
				19.7005	87,7102	145.8088
				26.3933	86.1035	105,1355
				45.3684	141.4718	74,2575
				40.4932	181.9651	43,8685



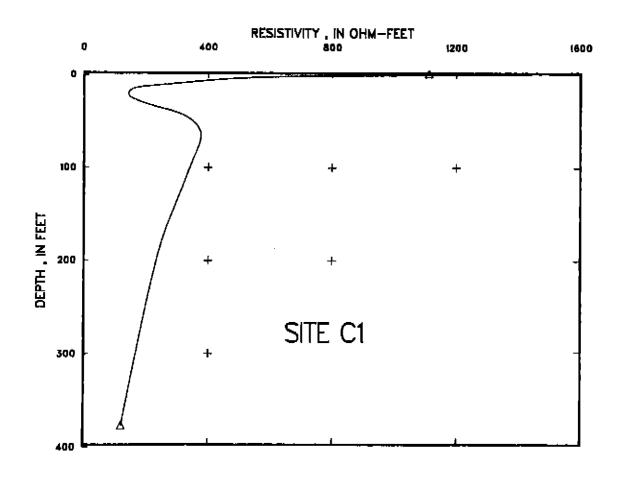
Field data, smoothed data, lever resistivity from smoothed data, and Cartesian graph of resistivity in relation to depth for site 88

Fiel.	d data	Smoothed data		Layer resistivity from		
_	Apparent		Apparent		smoothed dat	4
A-specing	resistivity	A-spacing	resistivity	Thickness	Depth	Resistivity
(fost)	(ohm-feet)	(feet)	(chm-feet)	(feet)	(feet)	(ohm-feet)
1.000	125,000	1.000	128.000	0.1000	0.1000	100.6351
2.000	179.000	2,000	179,000	0.0488	0.1468	101.8053
3.000	188.000	3.000	205,000	0.0887	0.2154	102,1810
4,000	215.000	4,000	215.000	0.1008	0.3162	100.4935
5,000	229,000	5,000	228,000	0.1478	0.4840	98.1516
7.000	232,000	7.000	232,000	0,2171	0,6812	97.7696
10.000	215.000	10.000	215.000	0.3071	0.8883	137,7495
15,000	202,000	15,000	202.000	0,7391	1.7274	327.5832
20,000	179,000	20.000	178,000	0.8802	2,6076	327.7963
30.000	188.000	30.000	188.000	0.9735	3,5810	279.1834
40.000	169,000	40.000	178,000	0.9945	4.5755	256.5100
50,000	161.000	50.000	161,000	1.9995	6,5751	227.1245
70.000	110,000	70.000	130,000	2.9564	9.5315	178.3498
100.000	90,000	100.000	80,000	4.7922	14.3237	135.5220
150.000	47.000	150,000	54,000	4.9265	19,2502	141.6043
200.000	34,000	200.000	34.000	9,8083	29,0585	217.6540
300,000	14,000	300,000	14,000	9.5801	38.6366	259.9815
	. 141400	400,000	14,000	9.8720	48.6106	183.5754
				17.5064	66.1170	88.2352
				20.2166	88.3336	37.9302
				40,5401	125.6737	35.1156
				47,7587	174.6324	45.6018



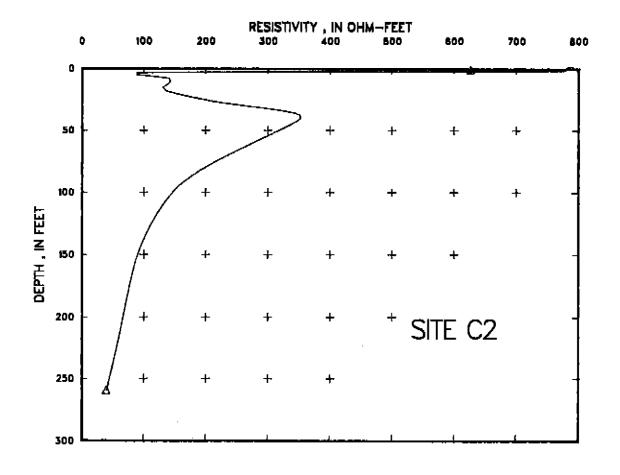
Field data, smoothed data, layer resistivity from smoothed data, and Cartesian graph of resistivity in relation to depth for site C1

Fiel	d dete	ld data Smoothed data		Layer resistivity from			
	Apparent		Apperent		ampothed data		
A-spacing	resistivity	A-specing	resistivity	Thickness	Dopth	Resistivity	
(feet)	(ohm-faet)	(feet)	(ohm-feet)	(feet)	(faet)	(ohm-feet)	
1.000	718.000	1.000	718,000	0,1000	0.1000	537,8179	
2,000	989.000	2,000	969,000	0,0468	0.1488	530.2780	
3.000	942.000	3,000	942.000	0,0686	0.2154	516.7483	
4.000	897.000	4,000	897.000	0.1007	0,3162	508.8787	
5.000	B52,000	5,000	820.000	0.1479	0,4640	542.927	
7.000	628.000	7.000	690,000	0.2111	0.6751	705.5752	
10.000	529.000	10,000	529,000	0.2764	0.9515	1,111.2820	
15,000	377,000	15,000	377,000	0.8811	1,6326	1.425.3845	
20,000	287.000	20.000	287,000	0.9983	2,8300	1,051,5352	
30,000	234.000	30.000	234,000	0.9843	3.8152	770,9292	
40.000	230.000	40.000	230,000	0.8576	4.7728	615,4593	
50.000	242,000	50,000	242,000	1,8751	6,6478	495.0925	
70,000	257,000	70,000	257.000	2.7546	9,4025	363.903€	
100.000	287.000	100,000	287,000	4.3276	13,7301	253.0664	
150.000	289.000	150.000	260,000	3.9879	17.7180	159,8177	
200,000	289.000	200.000	288,000	8.7115	26,4295	147.2949	
300,000	188.000	300.000	210,000	9.0492	36.3787	223.7412	
400.000	215.000	400.000	180,000	9.7184	45.0981	321,7381	
500,000	157,000	500,000	157.000	19.0362	65,1343	378.8848	
500,000	157,000	555,000	227.000	28.6077	94.7421	348.5110	
				40.9608	144.7110	291,2386	
				49.4173	194.1292	230.5202	
				95.3444	259,4735	174.892	
				80,1098	379.5833	120,8444	



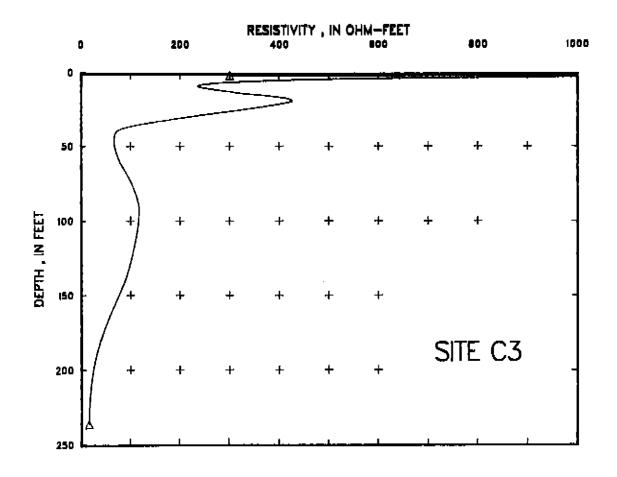
Field data, amouthed data, layer resistivity from smoothed data, and Cartesian graph of resistivity in relation to depth for site C2

Fiel	d data	Smoot	ned data	Layer resistivity from			
	Apparent		Apparent		smoothed date		
A-apacing	resistivity	A-spacing	resistivity	Thickness	Depth	Resistivity	
(feet)	(chm-feet)	(feet)	(ohm-faet)	(feet)	(feet) _	(ohm-feet)	
1.000	558.000	1,000	556,000	0.1000	0.1000	480,0569	
2.000	538.000	2.000	538.000	0.0468	0.1458	493,3121	
3.000	484,000	3,000	484.000	0.0687	0.2154	481.2701	
4,000	330.000	4,000	330.000	0.1008	0.3162	482,2988	
5,000	251.000	5.000	251.000	0.1478	0.4641	477,1424	
7,000	182.000	7,000	162.000	0,2160	0.6811	500.7477	
10.000	153,000	10.000	153.000	0.3125	0.9936	626,1750	
15.000	148.000	15.000	148.000	0.9625	1,9561	785.0771	
20.000	153.000	20.000	153.000	0.9574	2.9134	405.8289	
30.000	172.000	30,000	172,000	0.7220	3.6355	159.9080	
40.000	190.000	40,000	190.000	0,6052	4.2407	86.2934	
50.000	187.000	50.000	197.000	1,4856	5.7262	88.9549	
70.000	201,000	70.000	201.000	2,8020	6.6282	140,8623	
100.000	188.000	100.000	188,000	4.9120	13.5403	137,5380	
150.000	134.000	150,000	134,000	4.9492	18,4884	135.1461	
200.000	90.000	200.000	100,000	9,6161	28,1075	222,6976	
300.000	63,000	300,000	53,000	8.5115	36.6190	343,3635	
400,000	21.000	400.000	21,000	9,0902	45.7092	336,7830	
400,000	21.000	400.000	11,000	18,9034	65.6127	253,6902	
				28.0893	94.6020	158,5630	
				44.8993	139,5013	98.6472	
				43.7896	183,2708	73.4600	
				75.3480	259,6166	39.8673	



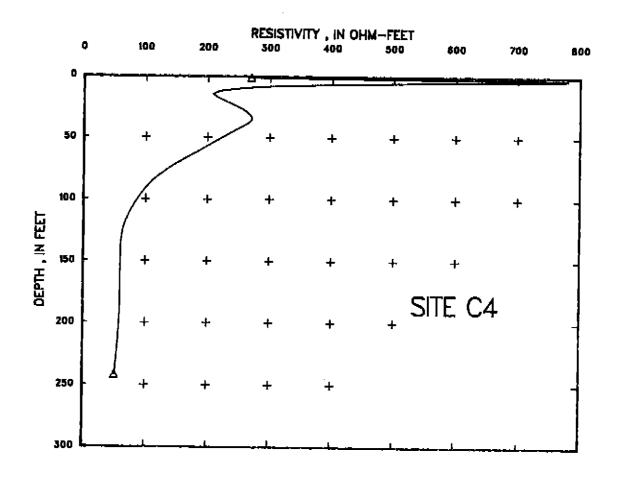
Field data, smoothed data, layer resistivity from smoothed data, and Cartesian graph of resistivity in relation to depth for site C3

Field data		Smoothed date		Layer resistivity from		
A-spacing (feet)	Apparent resistivity (phm-feet)	A-spacing (feet)	Apperent resistivity (ohm-fest)	Thickness (feet)	Depth (feet)	Resistivity (ohm-feet)
1.000 2.000 3.000 4.000 5.000 10.000 15.000 20.000 30.000 40.000 50.000 100.000 100.000 100.000 100.000 100.000	251.000 377.000 458.000 458.000 458.000 458.000 458.000 350.000 323.000 245.000 201.000 170.000 126.000 99.000 81.000 54.000	1.000 2.000 3.000 4.000 5.000 7.000 10.000 20.000 30.000 40.000 50.000 100.000 100.000 200.000	251.000 377.000 458.000 490.000 493.000 458.000 350.000 323.000 245.000 201.000 170.000 126.000 98.000 74.000 31.000	0.1000 0.9458 0.0687 0.1008 0.1476 0.2170 0.2885 0.3620 0.7525 0.9813 0.9803 1.8634 2.7685 4.9827 4.9827 4.9328 9.8225 7.4745 5.9874 17.2478 29.7770 48.4155 39.4543 57.7648	0.1000 0.1468 0.2154 0.3182 0.4638 0.9693 1.3313 2.0851 4.05188 5.95188 8.6874 13.5810 18.6123 28.2343 35.7068 42.7068 42.7068 59.7310 138.1463 177.3956	178.776 181.469 182.337 177.157 164.55 174.125 300.487 1,602.476 1,603.426 642.889 444,361 235.747 235.747 235.747 235.785 238.488 98.550 79.051 118.090 90.416 41.300



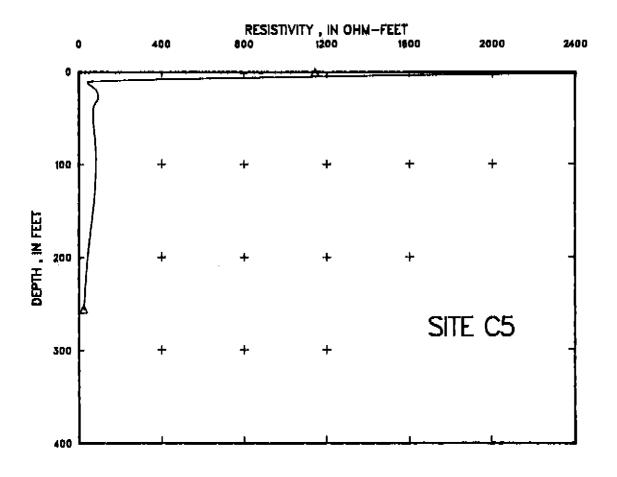
Field data, amouthed data, layer resistivity from smoothed data, and Cartesian graph of resistivity in relation to depth for site C4

Field	ddata	Smoot	hed data	Lav	er resistivit	y from
	Apparent		Apparent		smoothed dat	
A-spacing (feet)	resistivity (ohm-feet)	A-spacing (fest)	resistivity (ohm-feet)	Thickness (feet)	Depth (feet)	Resistivity (ohm-feet)
1.000	305.000	1.000	220.000	0.0800	0.0900	149.5715
2.000 3.000	287.000 431.000	2.000 3.000	320.000 370.000	0.0421	0.1321	149.4509
4.000	395.000	4.000	410,000	0.0618 0.0907	0.1939 0.2645	145,8100 141,7488
5.000 7.000	449.000 445.000	5.000	449.000	0.0618	0,1939	145.8100
10.000	368.000	7.000 10.000	445.000 380.000	0.1911 0.2815	0.6087 0.8702	190.2391 269.4711
15.000 20.000	283.000 259.000	15.000	320.000	0.7469	1.6171	441.8850
30,000	237,000	20.000 30.000	288,000 255,000	0.6598 0.7365	2.2768 3.0133	738.7124 787.8840
40.000 50.000	226.000 202.000	40,000	226.000	0.8431	3.8584	847,0822
70.000	182.000	<b>5</b> 0.000 70.000	210.000 182.000	1.8000 2.5883	5,6563 8,2446	469.7178 209.6072
100.000 150.000	134.000 94.000	100.000	134,000	4.1580	12,4025	216.4597
200.000	72,000	150.000 200,000	84,000 50,000	4.3157 8.0582	16,7183 25,6765	213.2395 251,2222
300.000 400.000	38.000	300,000	38.000	8.0983	34,6747	270.8567
400.000	21.000	400.000	21.000	8. <b>9548</b> 17.4277	43,5294 51,0571	243.9614 183.3662
				23.7966	84.8537	110.0572
				36,1046 39,3256	120.9583 150.2839	65.0041 50.6238
				81,1323	241.4163	51,5225



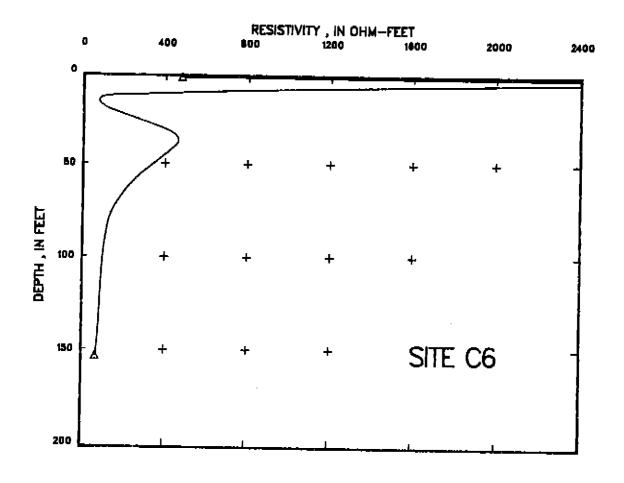
Field data, smoothed data, lever resistivity from smoothed data, and Cartesian graph of resistivity in relation to depth for site C5

Field	d deta	Smoot!	hed data	Laye	r resistivity	
A-specing	Apparent resistivity	A-specing (feet)	Apperent resistivity (ohm-feet)	Thickness (feet)	amoothed data Depth (feet)	Resistivity (ohm-feet)
1.000	745.000	1.000	745.000	0,1000	0,1000	509,042
2.000	1,256.000	2.000	1,258.000	0,0467	0,1467	507,798
3,000	1,346.000	3.000	1,348.000	0,0686	0,2154	495,511
4.000	1,292.000	4.000	1,420,000	0.1007	0.3161	476.077
5.000	1,346.000	5.000	1,348,000	0.1479	0.4640	484.232
7.000	1,163,000	7.000	1,183,000	0.2128	0.6768	828.014
10.000	763,000	10.000	753,000	0.2521	0.8388	1,142.911
15,000	336,000	15.000	236.000	0.6518	1.6008	2,375.408
20,000	179,000	20.000	178.000	0.8549	2.4556	2,229.331
30,000	108,000	30.000	108.000	0.9652	3.4209	1,877.487
40,000	93,000	40.000	93.000	0.9999	4.4208	1,503.825
50.000	81.000	50.000	81.000	1.0100	6.3407	968.356
70.000	75.000	70.000	75.000	2.2602	8.6088	405.021
100.000	72.000	100.000	72.000	2.0144	10.6232	93.910
150.000	83.000	150.000	58.000	1.6744	12.2977	41.635
200.000 38.000 300.000 31.000 400.000 19.000	36.000 31.000	200.000 300.000 400.000	47,000 31,000 19,000	7,5486 9,0325 8,6233 18,4109	19.8482 28.8788 37.5021 55.9129	82,210 92,755 89,070 69,273
				29.4988 49.0718 46.1750 75.0048	85.4117 134,4636 180.6566 255.6634	81,058 72,676 48,794 22,306



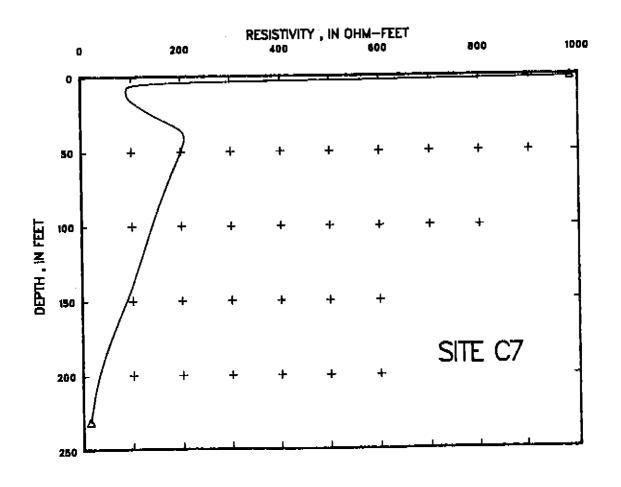
Field data, smoothed data, layer resistivity from smoothed data, and Certesian graph of resistivity in relation to depth for site C6

Field data		Smoothed data		Layer resistivity from		
A	Apparent		Apparent	smoothed data		
A-spacing (feet)	resistivity (ohm-feet)	A-spacing (feet)	resistivity (ohm-feet)	Thickness (feet)	Depth (feet)	Resistivity (ohm-fest)
1.000 2.000 3.000 4.000 5,000 7,000	374.000 825.000 1,050.000 1,220.000 1,300.000	1,000 2,000 3,000 4,000 5,000 7,000	574.000 825.000 1,050.000 1,220.000 1,300.000 1,382.000	0.0900 0.0421 0.0618 0.0807 0.1331 0.1848	0.0900 0.1321 0.1839 0.2546 0.4177 0.6126	446.5824 451.7536 459.5411 451.3346 438.2030 410.3943
10.000 15.000 20.000 30.000 40.000 50.000 70.000 100.000 200.000 300.000 400.000	1,076.000 740.000 413.000 295.000 276.000 278.000 239.000 170.000 106.000 72.000 19.000	10.000 15.000 20.000 30.000 40.000 50.000 70.000 100.000 150.000 200.000	1,076.000 740.000 413.000 298.000 284.000 270.000 170.000 108.000 72.000 19.000	0.2860 0.7088 0.3201 0.5157 0.7235 1.7575 2.5888 2,9241 1.7378 6.2885 8.9483	0.8988 1,6074 1,9275 2.4433 3.1670 4.9244 7,4832 10.4173 12.1551 16.4438 27.3920 35.9588	478.2894 1,188.5806 4,642.7773 3,648.0810 2,726.9885 1,897.0584 973.0172 298.2943 88.9573 128.7463 357.0700 463.4280
				17.7864 22,7823 37.1236 37.6066	53.7430 76,5253 113.6489 151.2555	275.804 131,181 90.932 70.489



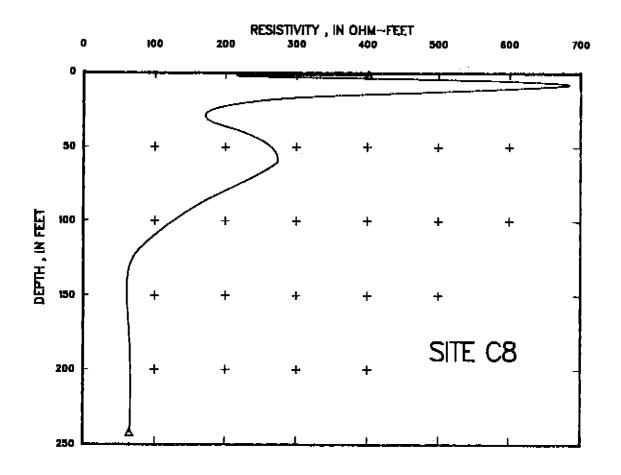
Field data, amouthed data, layer resignivity from amouthed data, and Cartesian graph of resistivity in relation to depth for site C7

Field data		Smpothed date		Layer resistivity from		
A-spacing (feet)	Apparent resistivity (ohm-feet)	A-apacing (feet)	Apparent resistivity (ohm-fset)	Thickness (feet)	Depth (feet)	Resistivity (ohm-feet)
1.000 2.000 3.000 4.000 5.000 7.000 10,000 20.000 40.000 50.000 70.000 150.000 200.000 150.000 200.000	810.000 537.000 700.000 544.000 429.000 264.000 125.000 123.000 132.000 131.000 139.000 144.000 108.000 72.000 55.000 10.000	1.000 2.000 3.000 4.000 7.000 10.000 15.000 20.000 30.000 40.000 70.000 150.000 200.000 200.000	810.000 837.000 700.000 544.000 428.000 157.000 128.000 132.000 142.000 150.000 145.000 145.000 108.000 72.000 36.000 19.000	0.1000 0.0488 0.0886 0.1005 0.1479 0.2171 0.3180 0.9992 0.9875 0.8449 0.7158 1.2868 2.1396 4.2850 4.7318 9.8980 9.6427 9.7567 19.8642 28.8322 47.4143 39.7078 48.0993	0.1000 0.1488 0.2154 0.3162 0.4841 0.6812 0.9992 1.9984 2.9880 4.5265 5.7932 7.8328 12.1878 16.9288 38.5713 46.3280 68.2922 86.1244 143.5387 189.2465 231.3458	905,0594 907,8802 904,481 898,8481 897,0302 919,2340 984,0714 854,2139 840,8158 347,3583 197,0548 113,9708 91,8781 92,2476 101,781 203,8581 144,5604 98,5537 48,3442



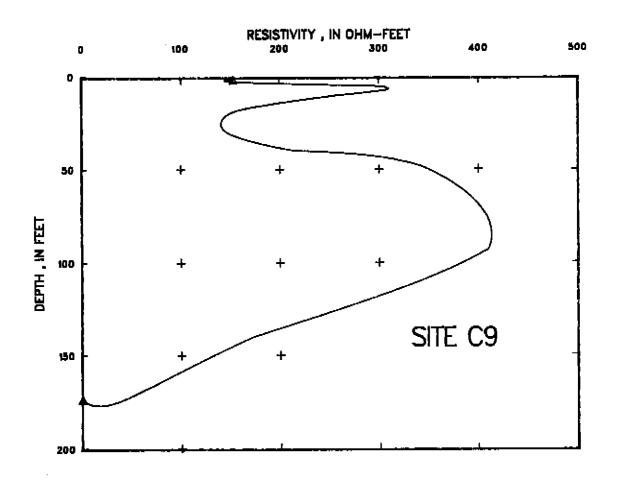
Field data, amouthed data, layer resistivity from smoothed data, and Cartesian graph of resistivity in relation to depth for site C8

Field	d data	Smoot	hed data	Lave	r resistivit	v from
	Apparent		Apparent	<b>-</b>	smoothed dat	
A-spacing	resistivity	A-spacing	resistivity	Thickness	Depth	Resistivity
(feet)	(ohm-feet)	(feet)	(chm-feet)	(feet)	(feet)	(chm-feet)
1.000	386.000	1.000	366.000	0.0900	0.0900	430.6538
2.000	305,000	2.000	305.000	0.0421	0.1321	430.4584
3,000	323.000	3,000	323,000	0.0518	0.1039	426.8300
4.000	337,000	4.000	337.000	0.0907	0.2846	426.2542
5.000	350.000	5.000	350.000	0.1331	0.4177	436.3577
7.000	389.000	7.000	369.000	0.1952	0.6128	456,3203
10.000	475,000	10.000	450.000	0.2662	0.8891	401,1574
15.000	404.000	15.000	404.000	0.8449	1.7440	222.9503
20.000	377.000	20,000	377,000	0.8938	2.6378	253.5582
30.000	269.000	30,000	300.000	0.8590	3,5068	389.2278
40,000	269.000	40.000	289.000	0.8191	4.3259	503.6865
50.000	251,000	50.000	251,000	1.5720	5.8979	630.6604
70.000	220.000	70.000	220,000	2.4483	8.3463	679.8820
100.000	179.000	100.000	179.000	4.4984	12.8427	487.8258
150.000	121.000	150.000	121.000	4.2444	17.0871	285.0573
200,000	90.000	200.000	90.000	7.8442	24.8313	179.6347
300,000	54.000	300.000	54.000	8.4534	33.3847	182.4486
400.000	19.000	400.000	19.000	8.9547	42.3394	238,3976
			20.000	17,9918	60.3312	272,6208
				25.8598	86,1911	169.7843
				34.8944	121.0854	73.5722
				37.3903	158.4757	62.3665
				83.0380	241,5118	65.0821
				00.000	741 1 3110	03.0021



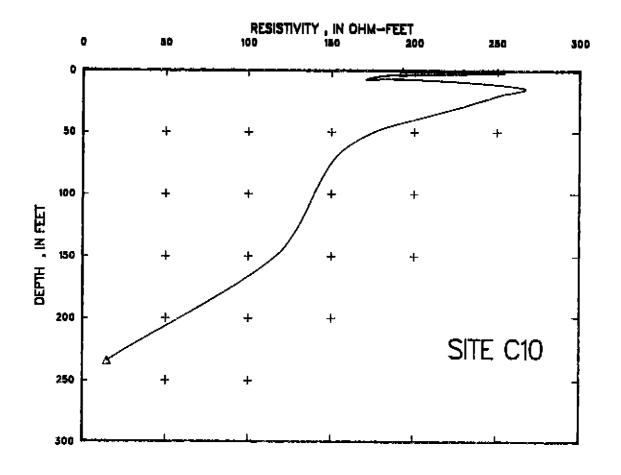
Field data, smoothed data, layer resistivity from smoothed data, and Cartesian graph of resistivity in relation to depth for site CS

Fiel	d data	Smoot.	had data	Laye	er resistivit	
	Apparent	·	Apparent		amoothed date	
A-spacing	resistivity	A-spacing	resistivity	Thickness	Depth	Resistivity
(feet)	(chm-feet)	(feet)	(chm-feet)	(feet)	(feet)	(ohm-fest)
1.000	167,000	1.000	167.000	0.1000	0.1000	169.2435
		2.000	157.000	0.0468	0.1458	169.0117
2.000	167.000		176.000	0.0887	0.2154	169.6108
3.000	176,000	3.000		0.1008	0.3162	170.6010
4.000	184.000	4.000	164.000	0.1478	0.4641	170.7609
5.000	192.000	5.000	192.000			185.9674
7.000	220.000	7.000	220,000	0.2171	0.6812	153.4034
10.000	230.000	10.000	230.000	0.3170	0.9991	
15,000	220.000	15.000	220.000	0.9979	1,9970	147.8359
20,000	223,000	20.000	223.000	0,9895	2,9885	185.8854
30.000	208,000	30.000	20B.000	0,8368	3.9253	248.3156
40.000	198,000	40.000	188,000	0,8088	4.8352	298.2162
50.000	206.000	50,000	206.000	1.8740	8.7092	308.8467
100.000	237,000	100.000	237,000	2,9829	9.6920	255.0272
150.000	199,000	150.000	198,000	4.8508	14,6428	167.4569
200.000	126,000	200.000	125,000	4.5355	10,4783	148.0317
300.000	63,000	300.000	63,000	9.6275	29.3058	148.8229
400.000	28.000	400.000	26.000	0.8744	39.1802	213,4582
400.000	20.000	400,000	20.000	8,6488	47.8288	342,5842
				44,5470	82,3766	409.3441
				47,4507	139.8274	171.5248
				30,8570	170.7844	52.5048
					172.9487	0.6322
				2.1543	1/0.070/	V. 0022



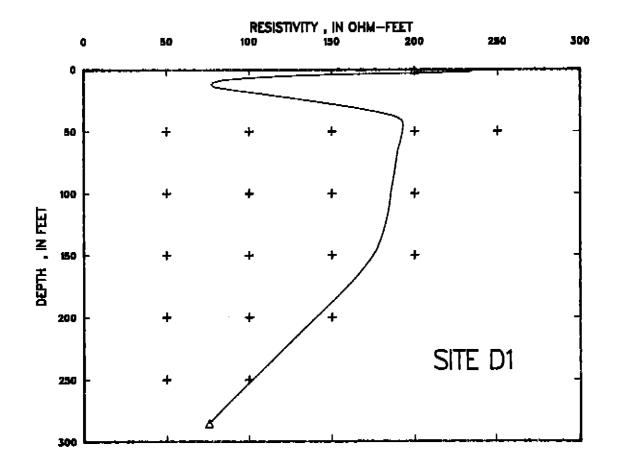
Field data, smoothed data, layer resistivity from smoothed data, and Cartesian graph of resistivity in relation to depth for site C10

Fiel	d deta	Smoot	ned data	Layer resistivity from		
	Apparent	<u>'</u>	Apparent		smoothed date	
A-apacing	resistivity	A-spacing	resistivity	Thickness	Depth	Resistivity
(feet)	(ohm-feat)	(feet)	(ohm-feet)	(feet)	(feet)	(ohm-feet)
1,000	170,000	1,000	170.000	0.1000	0.1000	153,5092
2.000	187,000	2.000	202.000	0.0468	0.1458	154,1818
3.000	210,000	3.000	210.000	0.0686	0.2154	153,1117
4.000	208.000	4.000	208.000	0.1008	0.3161	150.9267
5.000	208.000	5,000	206.000	0.1479	0.4641	149.5680
7.000	214.000	7.000	204.000	0.2170	0.6811	158.3782
10.000	206,000	10.000	210.000	0.3132	0.9943	192,7691
15.000	242.000	15.000	230,000	0.9544	1.9487	254,2737
20,000	215.000	20,000	215.000	0.9957	2.8454	225,2544
30,000	226.000	30.000	226,000	0.9945	3,8398	184.4129
40.000	226,000	40.000	228.000	0.9923	4,9321	170.5440
50.000	202.000	50.000	202.000	1.9970	6.9291	183.1497
70.000	182.000	70.000	182.000	2.9634	9.8925	232.2939
100.000	179,000	100.000	160.000	4.8793	14.7718	267.0340
150.000	121.000	150,000	121.000	4.9700	19.7418	252,7226
200,000	90.000	200,000	90.000	9,8800	29.7318	228.9059
300,000	38.000	300.000	38.000	9.8497	39,5615	202,1317
400.000	18.000	400.000	18.000	9.8739	49.5554	177.0418
				19.5439	69.0994	153.3502
				29.3485	98.4479	139.9958
				48.5439	145.9918	119.3640
				43.8630	190.8548	70.9708
				44.0100	234.8738	14,6018



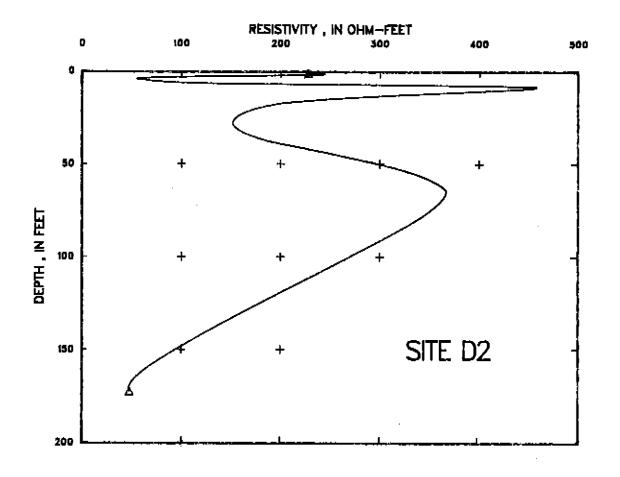
Field data, smoothed data, layer registivity from smoothed data, and Cartesian graph of registivity in relation to depth for site D1

Fiel	i data	Smoot	ned data	Laye	or resistivity	
A-spacing	Apparent resistivity	A-spacing	Apparent resistivity (ohm-fset)	Thickness (feet)	smoothed dat Depth (feet)	Resistivity (ohm-feet)
<u>(feet)</u>	(ohm-feet)	(feet)	(OIM-IBAL)		177777	
1.000 2.000 3.000 4.000 5.000 7.000 10.000 20.000 30.000 40.000 50.000 70.000 150.000	179.000 197.000 198.000 175.000 144.000 128.000 109.000 104.000 129.000 139.000 144.000 153.000	1,000 2,000 3,000 4,000 5,000 7,000 15,000 20,000 30,000 40,000 70,000 100,000	179.000 197.000 198.000 183.000 175.000 144.000 126.000 109.000 121.000 132.000 148.000 148.000 148.000	0.1000 0.0488 0.0667 0.1008 0.1479 0.2168 0.3152 0.9802 0.9817 0.9662 1.8745 2.7521 4.7785	0.1000 0.1468 0.2154 0.3162 0.4641 0.6809 0.9961 1,9763 2.8755 3.86755 4.8354 8.8100 8.5621 14.3386	163.9426 163.1527 162.2042 161.7768 164.4878 175.3966 199.6493 234.6232 213.6334 170.6361 136.9591 105.1958 81,3686 78.8770 103.0167
200.000 300.000 400.000	144.000 108.000 72.000	200.000 300.000 400.000	144,000 108,000 72,000	9.5847 9.2717 9.4727 19.4455 29.6538 49.9026 49.7217 89.2332	28.9205 36.1922 47.6648 87.1103 98.7639 148.8885 198.3881 285.8213	152.0111 187.6660 192.6703 189.3771 185.6712 176.3568 143.3221 75.4029



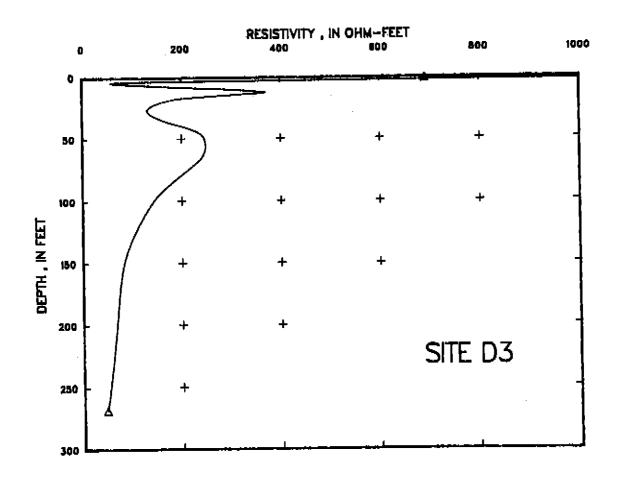
Field data, smoothed data, layer resistivity from smoothed data, and Cartesian graph of resistivity in relation to depth for site D2

Fiel	d deta	Smoot	Smoothed data		Layer resistivity from		
	Apparent		Apparent		smoothed det		
A-spacing (feet)	resistivity (ohm-feet)	A-spacing (feet)	resistivity (ohm-feet)	Thickness (feet)	Depth (feet)	Resistivity (ohm-feet)	
14447	(OIIII TESC)	(1880)		(1440)	(1000)	19480 84447	
1.000	206.000	1.000	206,000	0,1000	0.1000	195,1439	
2.000	179.000	2.000	179,000	0,0468	0.1488	195.5270	
3.000	159,000	3,000	159.000	0.0686	0.2153	194.1850	
4.000	151,000	4.000	145.000	0.1008	0.3161	192.4601	
5.000	144,000	5.000	130,000	0.1477	0.4638	103.0615	
7.000	132.000	7.000	132,000	0.2169	0.6808	204.1753	
10.000	152,000	10.000	148,000	0,3164	0.9972	227,8741	
15.000	215,000	15.000	205,000	0.9993	1,0965	217.2267	
20.000	197.000	20.000	202,000	0.9134	2.9100	107.7594	
30.000	188.000	30,000	188.000	0.7949	3.7048	50.9598	
40.000	194.000	40.000	194.000	0.8952	4.6000	64.7151	
50,000	215.000	50,000	215.000	1.8692	6.5692	136,8690	
70.000	231.000	70,000	228.000	1.6638	8,2330	457.7034	
100.000	208.000	100.000	206,000	4.1968	12.4288	329.5677	
150.000	179.000	150.000	170,000	4.9960	17.4258	197.3980	
200,000	113.000	200,000	120.000	0.8570	27.2828	151.6882	
300,000	75.000			9.9971	37.2709	185.7962	
				6,3789	46.6588	272.1704	
				17,4380	64.0978	367.3172	
				29.4637	03.5614	291.1055	
				45.7816	139,3430	127.4258	
				32.9003	172,2433	47.9429	



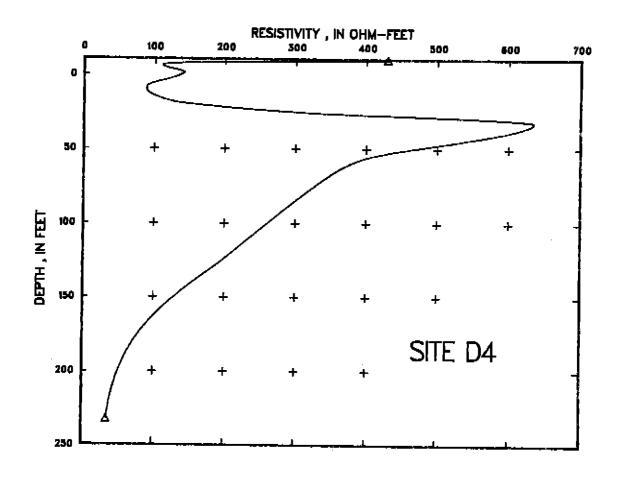
Field data, smoothed data, layer resistivity from smoothed data, and Cartesian graph of resistivity in relation to depth for site 53

Field	datm	Smoot)	ned data	Layer resistivity from smoothed data		
A-spacing (fpet)	Apparent resistivity (ohm-feet)	A-apacing (feat)	Apparent resistivity (ohm-feet)	Thickness (feet)	Depth (feet)	Resistivity (ohm-feet)
1.000 2.000 3.000 4.000 5.000 7.000 10.000 20.000 30.000 50.000 70.000 100.000 100.000 200.000 300.000	547.000 772.000 592.000 466.000 372.000 251.000 233.000 197.000 188.000 188.000 188.000 182.000 152.000 152.000 154.000 90.000 56.000	1.000 2.000 3.000 4.000 5.000 7.000 10.000 15.000 20.000 30.000 50.000 70.000 150.000 200.000 200.000 400.000	547,000 772,000 592,000 465,000 372,000 251,000 202,000 197,000 188,000 188,000 188,000 188,000 188,000 188,000 188,000 188,000 188,000 188,000 125,000 95,000 56,000 21,000	0.1000 0,0488 0.0687 0.1008 0.1077 0.2171 0.2991 0.7579 0.8940 0.7280 0.4728 1.0663 2.9393 4.5567 4.9078 9.2895 9.9807 9.7736 19.7494 20,3588 44.7350 44.4765 63.4338	0.1000 0.1488 0.2154 0.3182 0.4640 0.6811 0.9802 1.7361 3.9361 3.9383 12.4849 17.4022 38.8830 48.4385 66,187580 258.1918	458,5750 463,8612 463,8612 453,8632 453,8633 451,1865 681,945; 1,481,519 581,653 226,419 55,597 371,330 194,461 131,256 240,286 238,424 152,865 70,672 46,204



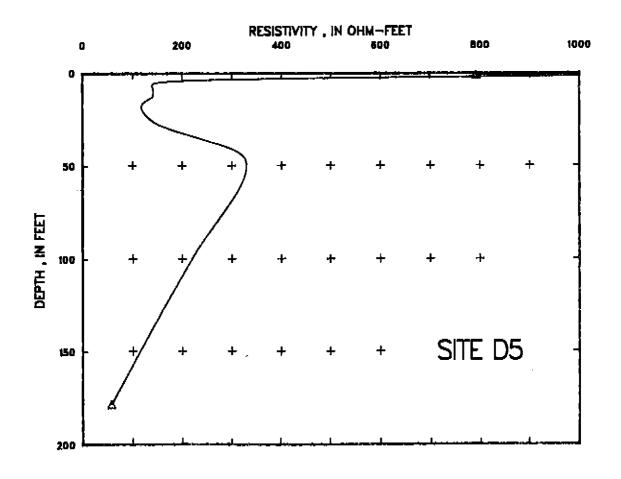
Field data, amouthed data, layer resistivity from smoothed data, and Cartesian graph of resistivity in relation to depth for site D4

Field	i data	Smoothed data		Layer resistivity from		
	Apparent		Apparent		smoothed data	
A-spacing	resistivity	A-specing	resistivity	Thickness	Depth	Resistivity
(feet)	(ohm-feet)	(feet)	(ohm-feet)	(feet)	(feet)	(ohm-feet)
1.000	152,000	1,000	152,000	0.1000	0.1000	89.4849
2.000	215,000	2,000	210.000	0.0468	0.1468	88.1769
3.000	207.000	3.000	207.000	0.0886	0.2154	84,1379
4.000	194.000	4.000	194.000	0,1007	0.3161	82,2992
5.000	184.000	5,000	184.000	0.1467	0.4628	100.0846
7.000	157.000	7,000	157.000	0.1828	0.6456	184.5338
10.000	135.000	10.000	142.000	0.1792	0.8248	428.7932
15.000	135.000	15,000	135.000	0.8489	1.6737	341.1352
20.000	133.000	20.000	133.000	0.0959	2.6696	105.7234
30.000	148.000	30.000	148.000	0.9493	3.6189	131.0691
40.000	185,000	40.000	165,000	0.9356	4.5545	111,2608
50.000	179.000	50.000	166.000	1.9469	6.5014	118.3907
70.000	228.000	70.000	226.000	2.9965	8.4979	142.3847
80,000	230,000	80.000	230.000	4.9314	14.4293	114.6495
100,000	220.000	100.000	229.000	4,7882	19,2175	88,1810
150,000	215.000	150,000	210,000	9.9593	29,1768	135,7651
200,000	179,000	200,000	170.000	6.9300	36.1068	350.0238
300,000	94,000	300,000	105.000	5,0451	41,1520	634.6995
400.000	72.000	400,000	72,000	14.3146	55,4665	507,4363
		400,000	72,000	6.9305	64.3970	398,9568
				19.5287	63.9256	323,1072
				48.9234	132,6492	191.5451
				40.4027	173.2519	66.3698
				60,1229	233,3748	35,1200



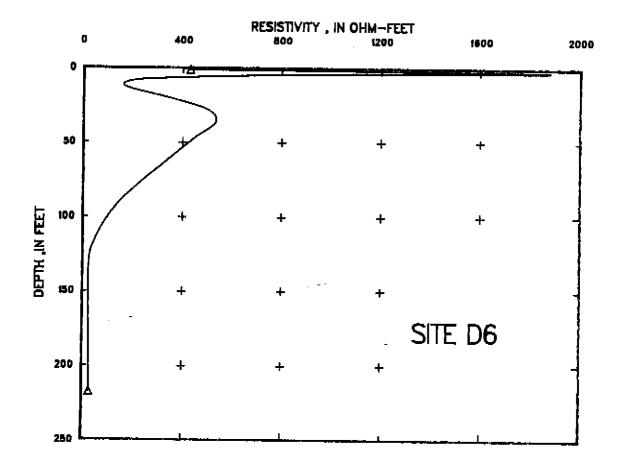
Field data, amouthed data, layer resistivity from amouthed data, and Cartesian graph of resistivity in relation to dayth for site D5

Field	d data	Smoot	hed data	Laye	er resistivity smoothed date	/ from
A-spacing (feet)	Apperent resistivity (ohm-feet)	A-spacing (feat)	Apparent resistivity (ohm-feet)	Thickness (feet)	Depth (feet)	Resistivity (ohm-feat)
1,000 2,000 3,000 4,000 5,000 10,000 15,000 20,000 40,000 50,000 100,000 150,000 200,000 150,000 200,000	529.000 779.000 596.000 477.000 405.000 204.000 174.000 163.000 173.000 175.000 185.000 185.000 186.000 187.000 100.000 57.000	1,000 2,000 3,000 4,000 7,000 10,000 15,000 20,000 40,000 50,000 70,000 100,000 150,000 200,000	529,000 720,000 586,000 477,000 408,000 295,000 220,000 174,000 163,000 173,000 192,000 202,000 188,000 181,000 181,000 101,000	0.1000 0.0458 0.0687 0.1007 0.1479 0.2147 0.2857 0.8950 0.8758 0.7744 1.5118 2.6104 4.6812 4.6713 9.9495 9.3490 6.8222 18.8585 29.8988	0.1000 0.1468 0.2154 0.3164 0.6768 0.6768 0.9549 1.8494 2.7187 4.4935 6.8154 13.2986 17.9879 27.2565 46.9472 94.9472 141.8656 176.4623	434,3567 435,1124 424,1806 411,8926 418,7874 507,5797 782,1592 1,086,6992 319,6261 196,0643 141,5962 142,075 140,3827 117,8787 327,215 309,925 231,306 156,906



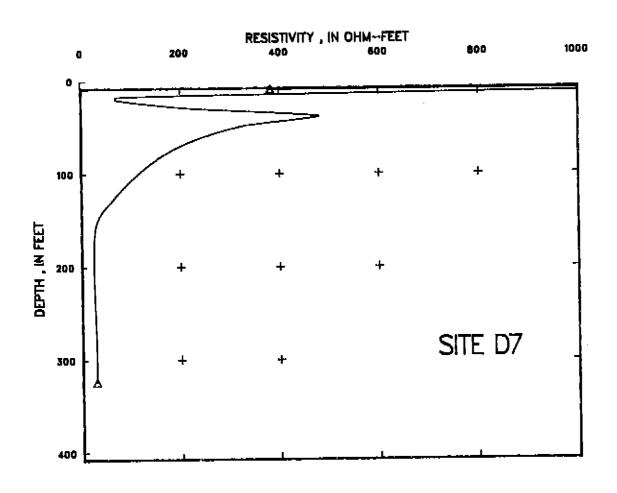
Field data, smoothed data, lever resistivity from smoothed data, and Certesian graph of resistivity in relation to depth for site D6

Field data		Smoothed data		Layer resistivity from		
	Apparent	'	Apparent		amouthed dat	B
A-spacing	resistivit <del>y</del>	A-spacing	resistivity	Thickness	Depth	Resistivity
(feet)	(ohm-feet)	(feet)	(ohm-feet)	(feat)	(feet)	(ohm-feet)
1.000	413.000	1,000	413,000	0.1000	0.1000	334,1290
2.000	500,000	2.000	800,000	0.0468	0.1488	331.973
3.000	834,000	3.000	834.000	0.0687	0.2154	336.8733
4.000	861.000	4.000	861.000	0.1008	0.3162	329.5942
5.000	987.000	5.000	800.000	0,1477	0.4639	308,324
7.000	540.000	7,000	380,000	0,2170	0.6808	311.000
10.000	574.000	10,000	450.000	0.3096	0.0005	429.5614
15,000	323,000	15,000	380,000	0.8410	1.6315	1,326.5496
20.000	341.000	20,000	341.000	0.8817	2.2932	1,679.4583
30.000	323.000	30,000	323.000	0.9371	3.2302	1,238,6602
40.000	359.000	40,000	340.000	0.0980	4.2282	834.4429
50.000	354.000	50,000	354.000	1.8258	6.0540	480.9880
70.000	301.000	70.000	301.000	2.1976	8,2516	209.8143
100.000	215.000	100.000	215.000	3.9330	12.1847	164.0867
150.000	108.000	150,000	120.000	4.9458	17.1305	273.8496
200.000	90.000	200.000	75.000	0.4539	26.5844	486.0026
300.000	38.000	300,000	38.000	D. 5005	38,0849	533.1730
400.000	25.000	400.000	25.000	9.9401	46.0250	455,0282
				19.6557	65.6807	311,1973
				24.7323	90.4130	143.8693
				26.7253	117.1363	44.0797
				24.5680	141.7062	23,6737
				75.8228	217.3200	29,9597



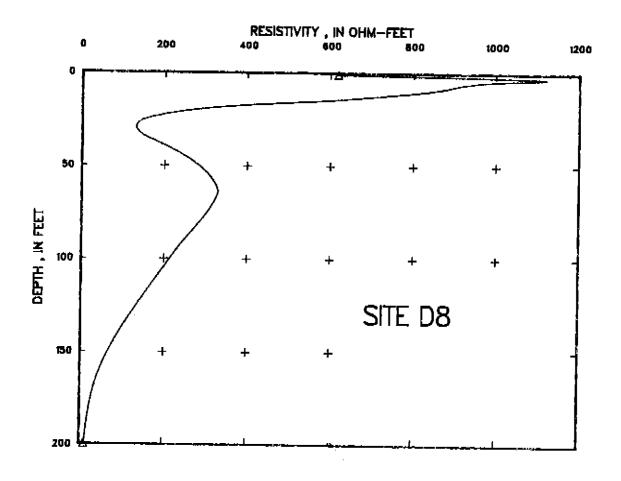
Field data, smoothed data, layer resistivity from smoothed data, and Cartesian graph of resistivity in relation to depth for site D7

Fi ala	d data	Smoot	hed data	Laye	r resistivity amouthed data	rirom
A-spacing (feet)	Apparent resistivity (ohm-feet)	A-spacing (feet)	Apparent resistivity (ohm-feet)	Thickness (feet)	Depth (feet)	Resistivity (ohm-feet)
1.000 2.000 3.000 4.000 5.000 10.000 15.000 20.000 40.000 50.000 100.000 100.000 100.000 200.000 400.000 500.000	305.000 558.000 807.000 933.000 1,031.000 879.000 286.000 233.000 188.000 194.000 170.000 170.000 144.000 121.000 50.000 31.000 39.000	1,000 2,000 3,000 5,000 7,000 10,000 15,000 20,000 40,000 50,000 100,000 150,000 200,000 300,000 400,000 500,000	305.000 556.000 807.000 933.000 1,031.000 679.000 296.000 233.000 188.000 170.000 144.000 85.000 55.000 31.000 27.000	0.1000 0.0488 0.0687 0.1008 0.1476 0.2171 0.2658 0.3077 0.4142 0.7511 0.9828 1.9565 2.2089 2.0269 2.0269 2.9778 9.8928 8.1878 9.8372 19.6088 25.9895 36.4628 29.0618 73.8850 88.7370	0,1000 0,1468 0,2154 0,3182 0,4638 0,6808 0,9668 1,2745 1,6887 2,4398 3,4024 5,3588 7,5678 9,5878 12,5724 22,5724 30,7701 40,6074 60,2171 87,2667 123,6697 1	221.577; 223.292; 227.429; 221.111; 204.315; 214.742; 381.618; 2,722.818; 3,387.523; 2,037.378; 1,779.127; 283.208; 59.133; 89.439; 228.218; 479.28; 283.28; 283.28; 479.28; 283.28; 284.295; 126.100; 56.853; 26.244; 25.490; 28.034



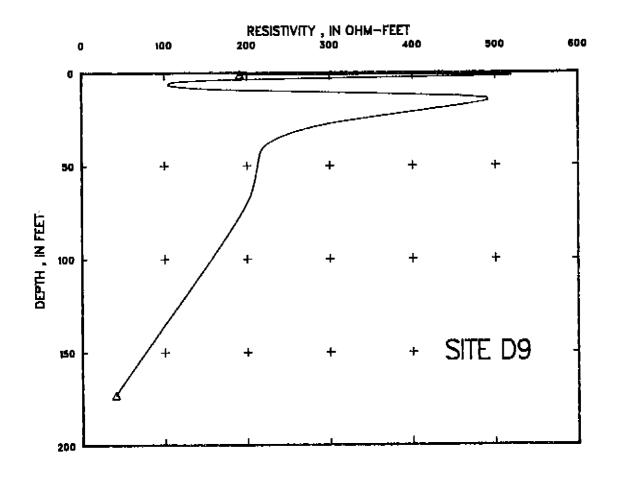
Field data, smoothed data, layer resistivity from smoothed data, and Cartesian graph of resistivity in relation to depth for site D8

Field data		Smoothed data		Layer resistivity from		
	Apparent		Apparent	,	smoothed dat	
A-spacing	resistivity	A-spacing	resistivity	Thickness	Depth	Resistivity
(feet)	<u>(chm-feet)</u>	(feet)	(ohm-faet)	(feet)	(feet)	(chm-feet)
1.000	510,000	1.000	610,000	0,1000	0.1000	551,7974
2.000	1,058.000	2,000	740.000	0,0468	0.1468	554.5140
3.000	834,000	3.000	834,000	0,0687	0.2154	554.2301
4.000	861.000	4.000	861,000	0,1008	0.3162	
5.000	852.000	5.000	852.000	0.1479	0.4641	548.3020
7.000	1,005,000	7.000	860.000	0.2171	0.6813	538.1830
10.000	807.000	10,000	807.000	0,3171	0.9983	549.7085
15,000	700.000	15,000	700.000	0.9440	1,9423	617.4498
20,000	448.000	20,000	449.000	0.9364	2.8788	916.9780
30,000	296,000	30,000	296.000	0.9793	3,8580	1,118.6439
40,000	266,000	40,000	288.000	0.9962	4.8542	1,047.9282
50,000	247.000	50,000	247,000	1.9999	8.8541	967.1876
70.000	220.000	70.000	220,000	2.9957	9.8498	903.8496
100.000	197.000	100,000	180.000	4,8628	14.7126	836.4810
150.000	134.000	150.000	134.000	4.2073		607.3481
200,000	72.000	200.000	72.000		18.9199	318.9080
300,000	27.000	300,000	27.000	6.7771 0.2410	25.6970	146,3571
400.000	21,000	400,000	21.000	8.2412 9.8820	33.9381	148,6096
		400,000	21.000		43.8202	238.8536
				19.8429	63.6631	330.1542
				29.8754	93,3384	236.8899
				41.7854	135.1238	106.4068
				20.5161	164.6399	40.2204
				35.9333	200.5732	11.7850



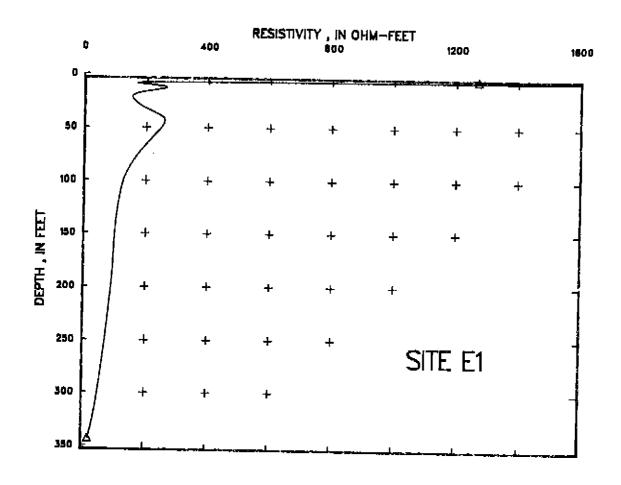
Field data, smoothed data, layer registivity from emoothed data, and Cartesian graph of resistivity in relation to depth for site DS

Fiel	d data	Smoot.	ed data	Layer resistivity from smoothed data		
A-spacing (feet)	Apparent resistivity (ohm-feet)	A-spacing (feet)	Apparent resistivity (chm-feet)	Thickness (feet)	Depth (feet)	Resistivity (chm-feet)
1.000 2.000 3.000 4.000 5.000 7.000 10.000 15.000 20.000 40.000 50.000 100.000 150.000 200.000 400.000	170.000 251,000 269,000 202.000 224.000 232.000 215.000 256.000 256.000 258.000 242.000 220.000 179.000 108.000 72.000 27.000	1,000 2,000 3,000 4,000 7,000 10,000 20,000 30,000 40,000 70,000 100,000 150,000 200,000	170.000 251.000 269.000 269.000 209.000 200.000 215.000 251.000 256.000 256.000 242.000 220.000 179.000 108.000 27.000	0.1000 0,0467 0.0888 0.1008 0.1479 0.2171 0.3060 0.6809 0.9285 0.9849 0.8980 1.7398 2.6833 3.8835 4.1706 9.9583 9.9058 9.8787 19.7764 29.0831 43.7834	0.1000 0.1467 0.2153 0.3150 0.4840 0.6810 0.9870 1.6879 2.5984 3.5813 4.4793 8.2024 13.0859 17.2564 27.1216 47.0003 66.7788 139.6432 173.0601	137.9022 148.0858 132.4096 137.4066 133.5811 132.1958 191.1839 517.0112 403.4297 225.9583 139.4037 105.2940 431.6358 467.283 229.1313 213.1457 202.892 229.1313 213.1457 162.8441 93.2001



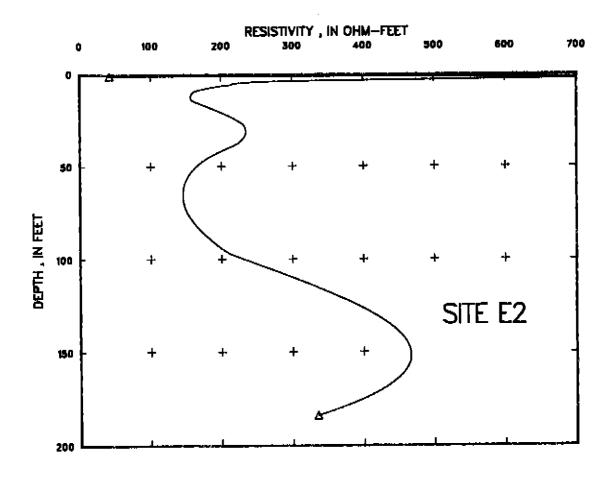
Field date, smoothed data, layer resistivity from smoothed data, and Cartesian graph of resistivity in relation to depth for site E1

Pield data		Smoothed data		Layer resistivity from		
<b>.</b>	Apparent	_	Apparent	=u.y.	smoothed dat	y irom
A-spacing <u>(fe</u> st)	resistivity (chm-feet)	A-spacing (feet)	resistivity (ohm-feet)	Thickness (feet)	Depth (feet)	Resistivity (chm-feet)
1,000 2,000 4,000 6,000 10,000 12,000 15,000 20,000 30,000 70,000 70,000 150,000 200,000 300,000 400,000	61.000 75.300 119.000 145.000 176.000 170.000 172.000 215.000 184.000 201.000 197.000 197.000 215.000 215.000 161.000	1.000 2.000 4.000 6.000 10.000 12.000 16.000 20.000 40.000 50.000 70.000 100.000 200.000	61.000 75.300 119.000 145.000 161.000 170.000 172.000 180.000 198.000 194.000 197.000 215.000 215.000 215.000	0.1000 0.0468 0.0667 0.1008 0.1479 0.2162 0.3109 0.9859 0.5041 1.5472 1.9154 1.9951 1.9985 3.9862 3.9856 9.6539 9.6723 9.8723 9.8723 9.8463 19.6810 29.6676 39.2172	0.1000 0.1468 0.2154 0.3162 0.4841 0.6803 0.9912 1.9771 2.4813 4.0284 5.9438 7.9369 9.9375 13.9337 17.9195 27.5734 37.4450 67.0860 96.7538 135.9708	51.1359 50.8394 61.6973 62.9876 62.4488 54.8311 42.2013 67,4899 692.3601 285.2762 213.2484 178.2773 160.0064 157.3918 180.1386 231.3122 223.6274 171.9050 145.3054 208.7279 439.2458 334.5553



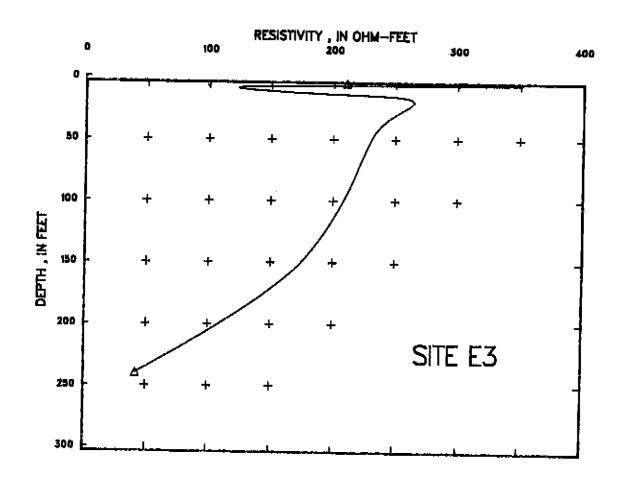
Field data, smoothed data, layer resistivity from smoothed data, and Certesian graph of resistivity in relation to depth for site E2

Fiel	d data	Smoothed data		Layer resistivity from		
A-spacing (feet)	Apparent resistivity (ohm-feet)	A-spacing (feet)	Apparent resistivity (ohm-feet)	Thickness (feet)	emoothed date Depth (feet)	Resistivity (ohm-feet)
1.000 2.000 4.000 8.000 10.000 12.000 15.000 20.000 40.000 50.000 100.000 100.000 200.000 300.000 400.000 500.000	1,047.000 1,088.000 712.000 440.000 343.000 283.000 251.000 209.000 209.000 209.000 198.000 196.000 126.000 126.000 126.000 126.000 126.000 127.000	1,000 2,000 4,000 6,000 5,000 10,000 12,000 20,000 30,000 40,000 70,000 100,000 200,000 300,000 400,000 500,000	1,047.000 1,088.000 712.000 440.000 343.000 283.000 251.000 209.000 209.000 198.000 190.000 167.000 126.000 100.000 63.000 25.000 17.000	0.1000 0.0488 0.0667 0.1008 0.1479 0.2171 0.3117 0.8635 1.7659 1.3195 1.8852 1.9309 2.7713 4.4942 8.8191 9.8549 9.8823 18.7444 28,1535 46,4324 47.3441 88.0608 62.5291	0.1000 0.1488 0.2152 0.3152 0.4641 0.8812 0.9929 1.9585 3.7424 5.0818 6.7632 10.5941 13.3658 27.6733 47.5238 47.5238 47.5238 141.9352 189.3003 27.3611 339.8902	988.845; 993.363; 993.363; 978.300; 978.300; 998.398; 1,289.625; 1556.125; 539.920; 186.327; 262.190; 252.352; 193.977; 152.224; 188,187; 255.628; 186.203; 127.388; 101.037; 92.431; 22.333



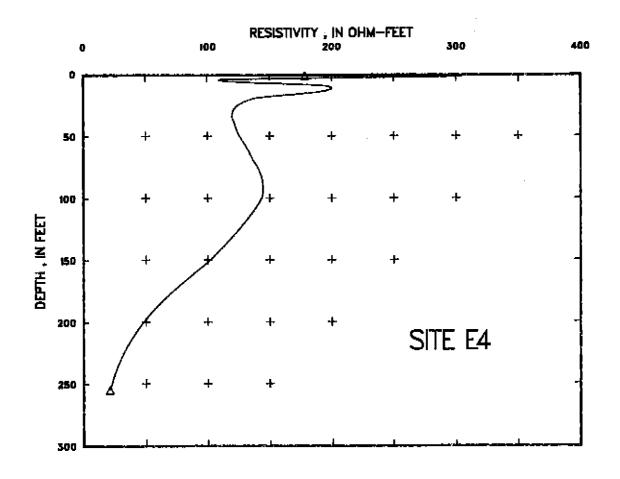
Field data, amouthed data, layer resistivity from smoothed data, and Cartesian graph of resistivity in relation to depth for site \$3

<u> </u>	Field data Smoothed data		Layer resistivity from			
4-44	Apparent		Apparent	,	amoothed dat	
A-specing (fest)	resistivity (chm-feet)	A-spacing ( <u>feet</u> )	resistivity (Ohm-feet)	Thickness (feet)	Depth (feet)	Resistivity (chm-feet)
1.000 2.000 3.000 4.000 5.000 10.000 12.000 15.000 20.000 30.000 40.000 50.000 150.000 150.000 200.000 200.000	144.000 215.000 215.000 167.000 168.000 168.000 168.000 215.000 225.000 220.000 220.000 205.000 188.000 188.000 188.000 188.000 188.000	1.000 2.000 3.000 5.000 7.000 10.000 12.000 20.000 30.000 40.000 50,000 100.000 150.000 200.000 300.000	144.000 215.000 215.000 187.000 198.000 198.000 198.000 215.000 226.000 226.000 220.000 220.000 206.000 148.000 148.000 50.000	0.1000 0.0466 0.0684 0.1007 0.1479 0.2134 0.2228 0.8053 0.8072 0.8714 0.9508 1.8588 2.8831 1.9025 2.6326 4.6319 8.9090 8.9635 9.9077 18.9876 29.9448 45.2734 66.3632	0,1000 0,1466 0,2151 0,3158 0,46392 0,9620 1,7848 3,7380 4,6845 8,6455 9,6286 11,5311 14,3837 19,1045 39,0880 49,0853 99,0278 148,4726 194,7460 263,3112	112,6561 123,3867 104.3373 106.5512 109.5926 128.0632 209.5148 346.1417 229.0577 131.1638 124.8337 131.4037 135.4667 240.3037 262.8894 261.4985 245.5477 234.9078 228.9895 220.1753 220.1753 220.1753 220.1753 220.1753 220.1753 220.1753



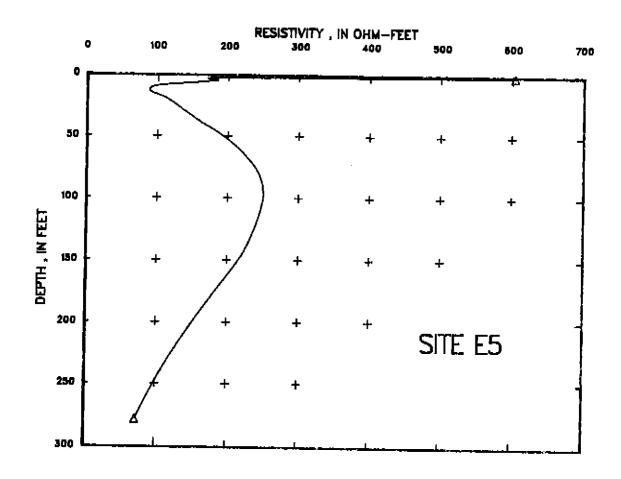
Field data, smoothed data, layer resistivity from smoothed data, and Cartesian graph of resistivity in relation to depth for site E4

Fiel	d data	Smoot	Field dataSmoothed data		Layer resistivity from		
	Apparent		Apparent		smoothed date		
A-spacing	resistivity	A-spacing	resistivity	Thickness	Depth	Resistivit	
(feet)	(ohm-feet)	(feet)	(ohm-feet)	(feat)	(feet)	(chm-feet)	
1.000	144.000	1,000	144.000	0.1000	0,1000	117.6156	
2,000	179,000	2.000	179.000	0.0468	0.1458	118.8833	
	191.000	3.000	191.000	0.0686	0.2154	117.8536	
3.000	179.000	4.000	178,000	0,1008	0.3162	114.3572	
4.000		5,000	170.000	0.1478	0.4540	111,3054	
5.000	170.000		176,000	0,2168	0.5808	122.6439	
7.000	176.000	7.000	170,000	0.3004	0.9812	178.4653	
10,000	170.000	10.000		A 9490	1,6251	303.4361	
15.000	161,000	15.000	161.000	0.0430	2.8228	211.2606	
20.000	151.000	20.000	151.000	0.0597	3.7826	131.1850	
30.00D	148,000	30.000	148.000		4.7235	108.8154	
40.000	143.000	40,000	140.000	0.9400		129.2252	
50.000	134.000	50.000	130.000	1.9783	6.7018		
70.000	126,000	70,000	126.000	2.0308	9.6326	198.0056	
100.000	126,000	100.000	120.000	4,9666	14.5983	188.2723	
150.000	94.000	150.000	94.000	4.8440	19.5433	137.2027	
200.000	68.000	200,000	74.000	9.8219	29.3852	120.2557	
300,000	43.000	300,000	43.000	9.9232	39,2884	121.6133	
400.000	25.000	400,000	25.000	9.9619	49,2502	125.2849	
,,,,,,				20.0000	69.2502	136.5728	
				29.9721	99.2223	143.7170	
				40.1235	148,3458	103.2739	
				43.1397	191.4854	55.3200	
				63.3443	254.8297	21.2417	



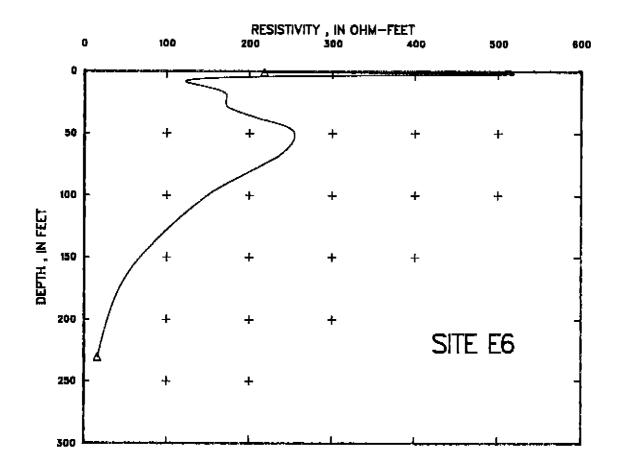
Field data, smoothed data, layer resistivity from smoothed data, and Cartesian graph of resistivity in relation to depth for site E5

Field data		Smoothed data		Layer resistivity from		
	Apparent		Apparent		smoothed dat	8
A-spacing	resistivity	A-specing	resistivity	Thickness	Depth	Resistivity
(feat)	(ghm-feet)	(feet)	(ohm-feet)	(feet)	(feet)	(ohm-feet)
1.000	607,000	1,000	807.000	0,1000	0.1000	723.5478
2.000	377.000	2,000	377,000	0.0487	0.1467	720.7079
3.000	251,000	3,000	251,000	0.0687	0.2154	725.5563
4.000	230,000	4.000	230,000	0.1008	0.3162	738.7106
5.000	166.000	5.000	188.000	0.1478	0.4641	745.7983
7.000	161,000	7.000	151.000	0.2171	0.6812	720.0671
10,000	125,000	10,000	126.000	0.3163	0.9975	603.0582
15.000	122,000	15,000	122.000	0.9068	1.8043	305,6508
20.000	123.000	20.000	123,000	0.8387	2.7430	175.3748
30.000	129.000	30,000	129.000	0.9253	3.6683	180.5791
40.000	133.000	40.000	133,000	0.9585	4.6268	184.1967
50.000	143.000	50.000	143.000	1,8727	6.4995	146.8319
70,000	163,000	70,000	163.000	2.6224	9.1219	96,7930
100,000	170.000	100,000	170.000	4.6100	13.7326	88.0160
150,000	215.000	150.000	174.000	4.0571	18.6900	111.0676
200.000	181.000	200.000	150.000	9.9855	28.6754	137.0731
300.000	94.000	300.000	118.000	9.8377	38.5131	161.6818
400,000	83.000	400,000	70.000	9.6111	46.1242	180.4953
				18.7065	66.8307	226.0003
				28.2883	95.1189	249.7950
				49.5527	144.6716	210.8855
				49.4117	194.0833	158.9718
				63.6019	277.6852	71.4830



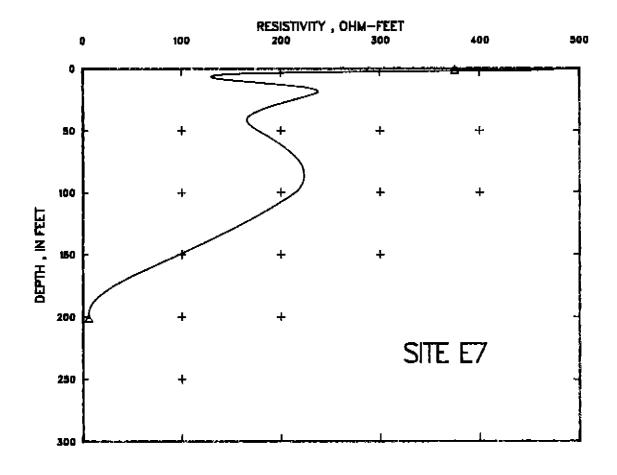
Field data, emoothed data, layer resistivity from smoothed data, and Cartesian graph of resistivity in relation to depth for site E6

Fie1	d deta	Smootl	hed data	Layer resistivity from		
	Apparent	•	Apparent		amoothed data	
A-spacing	resistivity	A-spacing	resistivity	Thickness	Depth	Resistivit
(feat)	(ohm-feet)	(fest)	(chm-feet)	(feet)	(fest)	(ohm-feet)
1.000	215,000	1.000	215.000	0.1000	0,1000	183.7667
2,000	268,000	2.000	269,000	0.0468	0,1466	184.6941
3.000	322,000	3.000	322,000	0.0887	0,2154	185.6621
4.000	315.000	4,000	315.000	0.1007	0.3162	184.1539
5.000	287.000	5,000	287.000	0,1479	0.4640	177.8984
7,000	251,000	7.000	251,000	0.2171	0.6811	177,7953
10.000	215,000	10.000	215,000	0.3150	0,9962	217.5143
15.000	188.000	15,000	168.000	0.6365	1.8327	444.6363
20,000	179,000	20,000	179.000	0.8866	2.7192	515.8317
30.000	174,000	30.000	174.000	0.9868	3.7191	332,8196
40.000	179,000	40.000	179,000	0.9510	4.6701	215,2351
50.000	193,000	50,000	185,000	1.7599	6,4300	141.4124
70.000	188,000	70.000	168.000	2.7197	9,1496	122.7915
100,000	161.000	100.000	181,000	4.8444	14.0841	155.6412
150.000	121,000	150.000	121.000	4.8854	19.0895	172.1098
200,000	90,000	200.000	90.000	9.9965	28,0860	172.0738
300.000	38,000	300.000	38,000	9.8694	38,9553	213.5886
400.000	25,000	400.000	23.000	9.8241	48,5794	253.0940
	2011			19,7816	68.3610	<u>2</u> 34.9290
				29.4311	87,7821	153.6736
				43.3378	141.1208	80.6038
				36.0803	177.2101	40.9260
				53,3947	230.6048	16.0908



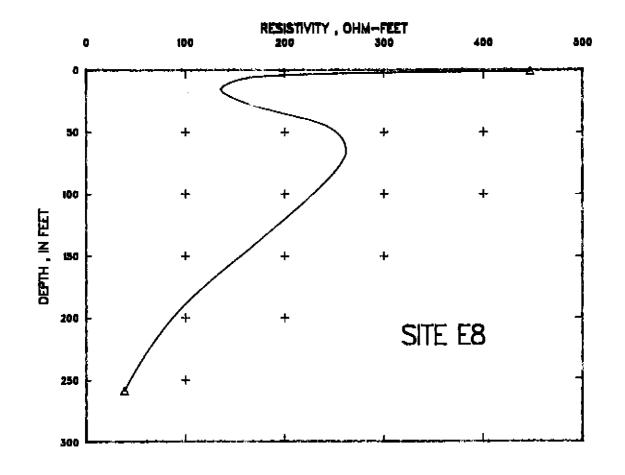
Field data, smoothed data, layer resistivity from smoothed data, and Cartesian graph of resistivity in relation to depth for site E7

Field	d data	Smoot	ned data	Layer resistivity from smoothed date		
	Apparent		Apparent			
A-spacing	resistivity	A-spacing	resistivity	Thickness	Depth	Resistivit
(feet)	(chm-feet)	(Îeet)	(chm-feet)	(feet)	(feet)	(ohm-feet)
1.000	188.000	1.000	188,000	0.1000	0.1000	125.5900
2.000	272.000	2.000	272,000	0.0468	0.1468	125.6469
3.000	270,000	3,000	270,000	0.0886	0.2154	121.4181
4.000	258.000	4.000	258,000	0.1007	0.3161	116.7190
5,000	245.000	5,000	245,000	0.1479	0.4640	125.4521
7.000	205.000	7,000	205.000	0,2048	0.6687	186.4046
10,000	100,000	10.000	190.000	0,2316	0.9004	375.0805
15.000	173.000	15.000	180.000	0.8052	1.7055	459.7577
20.000	195.000	20,000	188.000	0.9978	2,7033	299,5850
30.000	195.000	30,000	195,000	0.9744	3.6778	202.8549
40.000	192,000	40.000	192,000	0.9343	4.6121	153.6118
50.000	192,000	50.000	190,000	1.8599	5.4720	129,9129
70.000	178.000	70,000	175,000	2.9470	9.4190	146.6549
100.000	157,000	100.000	167.000	4,9514	14.3704	212,4174
150.000	134,000	150.000	134.000	4,9061	10.2766	237,2742
200.000	90.000	200.000	90,000	9.9981	29.2747	195,2076
300.000	38.000	300.000	38,000	9,9299	39,2045	166,6134
400.000	25,000	400.000	25,000	9.8770	49.1816	174,8076
400.000	25,000	400.000	25,000	19.8878	69,0693	211.7266
				28.8676	98.9370	216.5726
				46,6010	145.5379	110,4070
				29.2426	174.7805	32,3947
				26.1892	200.9698	6.3826



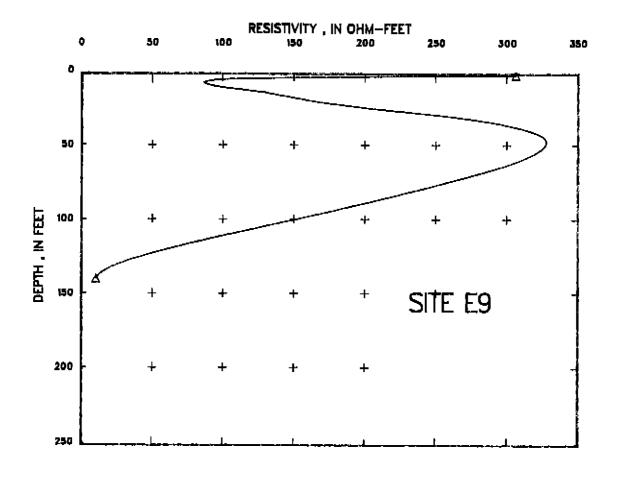
Field data, smoothed data, layer resistivity from smoothed data, and Certesian graph of resistivity in relation to depth for site E6

. Fiel	d data	Smoot	ned data	Laye	or resistivity	
·	Apparent	·	Apparent		smoothed date	
A-spacing	resistivity	A-spacing	resistivity	Thickness	Dopth	Resistivity
(test)	(ohm-feet)	(foot)	(chm-feat)	(feet)	(feet)	(chm-feet)
1.000	161.000	1,000	161,000	0.1000	0.1000	101.9579
2,000	251.000	2.000	251,000	0.0468	0.1468	100,8022
3.000	258.000	3,000	256,000	0.0588	0.2154	97,0447
4,000	258.000	4,000	258.000	0.1007	0.3161	94.0494
5.000	235,000	5.000	256.000	0,1478	0.4638	103.7949
6.000	226,000	6.000	226,000	0.2020	0.6658	158.6201
7,000	232.000	7.000	232,000	0.2215	0.8874	331.2279
10,000	197,000	10.000	197.000	0.7444	1.6318	447.2004
15.000	215.000	15.000	180,000	0.8688	2.6006	329.0446
20,000	161.000	20,000	161,000	0.0994	3,6000	256,6523
30.000	168.000	30,000	166.000	0.9874	4,5874	211.2200
40.000	179.000	40.000	179,000	0.8743	5.5817	163.8736
50.000	179.000	50.000	179,000	0.8670	8.5287	167.5122
70.000	195.000	70.000	188.000	2.8950	9.4237	151.1148
100.000	188.000	100.000	188.000	4.8578	14.2816	137,4315
150.000	161.000	150,000	151,000	4.8341	19.2157	138.1071
200.000	125,000	200.000	125,000	9.9997	29.2155	168.7200
300.000	75,000	300.000	75,000	8.7544	38,9698	214.5077
400.000	39,000	400.000	39,000	9.5540	48.5239	247.0313
400.000	50.000	400.000	••••	18,2505	87.7744	261,8495
				29.8528	97,6272	232,6033
				49,2058	145,5320	161.6929
				44,0521	191.7851	97.4099
				67.5272	259.3123	36,4344



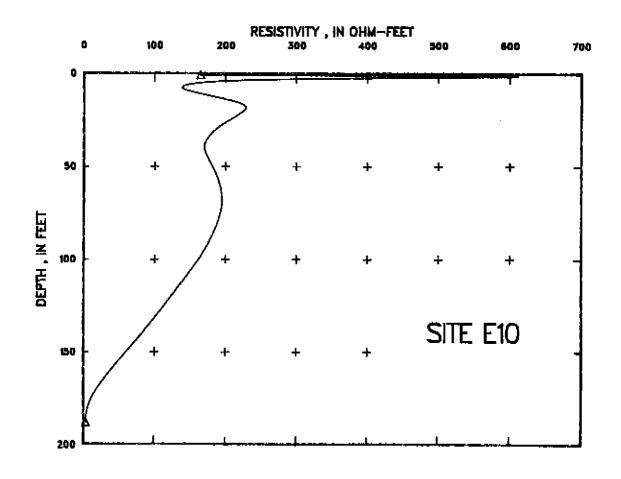
Field data, smoothed data, layer resistivity from smoothed data, and Cartesian graph of resistivity in relation to depth for site E9

Field data		Smoot	hed date	Lay	er resistivit	
	Apparent		Apparent		smoothed dat	
-apacing	resistivity	A-spacing	resistivity	Thickness	Depth	Resistivit
(feet)	(chm-feet)	(feet)	(ohm-feet)	(feet)	(feet)	(chm-feet)
1.000	107.000	1,000	107.000	0.0800	0.0800	61.6021
2.000	181.000	2,000	161.000	0.0374	0.1174	63,5860
3.000	187.000	3,000	187.000	0.0549	0.1723	59,4822
4.000	181.000	4,000	161.000	0.0802	0.2325	51.9180
5.000	181.000	5,000	161.000	0.1180	0.3705	52,9227
6,000	145.000	6.000	145,000	0,1636	0.5341	85,9165
7,000	138,000	7.000	138,000	0,1658	0.6999	203.9444
10.000	128.000	10.000	126.000	0.5329	1,2328	305.8657
15.000	128,000	15.000	126,000	0.7383	1.9711	237,1043
		20.000	136.000	0.7975	2.7686	185,8138
20.000	138.000	30.000	156.000	0.7930	3.5816	143,4508
30.000	158.000				4.3331	114.4609
40,000	169,000	40.000	169.000	0.7715		
50,000	179.000	50.000	179.000	0.7536	5.0887	96.9728
70,000	188.000	70,000	188.000	2.2661	7.3528	86.1470
100.000	179.000	100,000	179.000	3.0623	11,3151	99.4968
150,000	148,000	150,000	148.000	3,9782	15.2933	128,4375
200.000	113.000	200,000	113.000	7.6850	22,9793	167.2786
300.000	43.000	300,000	43,000	7.2596	30.2368	221.0735
400.000	30.000	400.000	38,000	8.9094	37.1483	278,1818
				13.7025	50,8508	325.4720
				22.5245	73,4753	300.6389
				39.3589	112.8342	189.3574
				20,0512	141.8853	50.0951
				23.6525	165,7370	10.2228



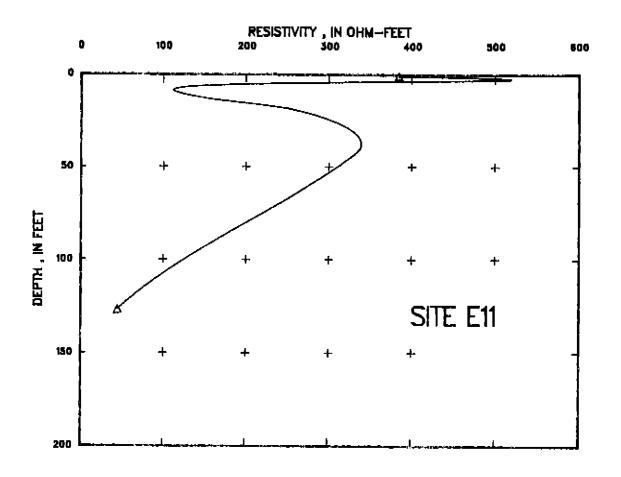
Field date, amouthed date, layer resistivity from smoothed date, and Cartesian graph of resistivity in relation to depth for site 210

Fiel-	d data	Smoot	Smoothed data		Layer resistivity from		
	Apparent		Apparent	<del></del>	emoothed data		
A-specing	resistivity	A-spacing	resistivity	Thickness	Depth	Resistivity	
(fget)	(ohm-feet)	(feet)	(ohm-feet)	(feet)	(feet)	(ohm-feet)	
1,000	144.000	1,000	144.000	0.1000	0.1000	109.5425	
2.000	287,000	2,000	287.000	0.0460	0.1460	136.7285	
3.000	269,000	3,000	269.000	0,0679	0.2139	93.2945	
4.000	268,000	4.000	266.000	D.1008	0.3147	107.0738	
	242.000	5,000	242.000	0.1479	0.4628	110.2470	
5.000	214,000	7,000	220,000	0.2171	0.6797	106.8345	
7.000		10.000	215,000	0.3004	0.9801	164.4241	
10.000	215.000	15.000	202.000	0.5206	1,5007	607.4440	
15,000	215.000	20.000	197.000	D.8333	2,3430	469.2658	
20.000	197.000	30,000	191.000	0.9984	3.3414	297.6949	
30,000	191.000		183.000	0.9755	4.3168	208.0471	
40.000	163.000	40.000		1.8623	6.1701	148,6342	
50,000	179.000	50.000	180.000	2,8721	9.0512	142.1669	
70,000	178.000	70.000	176.000	4,8992	14.0504	198,0624	
100,000	144.000	100.000	148,000	4,9522	19.0026	229,1591	
150,000	108,000	150.000	108.000	9.8888	28,0014	190.7491	
200.000	54.000	200.000	68.000	9.8415	38,9330	169.4979	
300.000	30.000	300.000	30.000			170.5271	
400.000	19,000	400.000	19,000	9.9871	48.0201	195.5092	
				19.9908	68,8109		
				20,8187	98.7296	164.8839	
				43.4511	142.1807	78.4593	
				25.8515	168.1321	22.4474	
				20.2402	188.3724	3.7678	



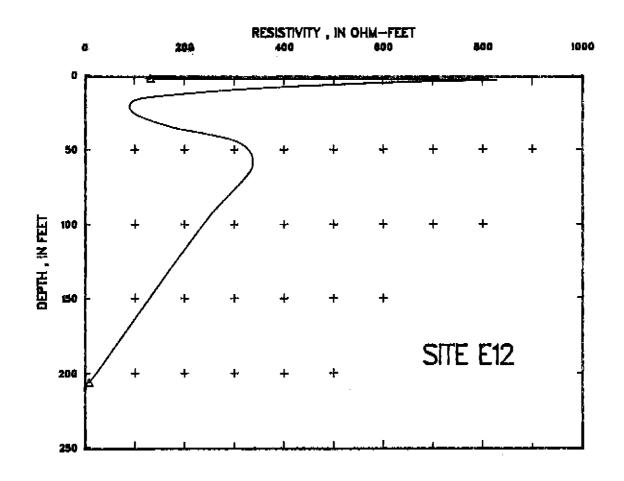
Field data, smoothed data, layer resistivity from smoothed data, end Cartesian graph of resistivity in relation to depth for site E11

Field deta		Smoot:	hed data	Lay	er resistivit	from
	Apparent	<del></del>	Apparent	-	smoothed data	
A-spacing (feet)	resistivity (chm-feet)	A-spacing (feet)	resistivity (ohm-feet)	Thickness (feet)	Depth (feet)	Resistivity (chm-feet)
1.000 2.000 3.000 4.000	358,000 393,000 538,000 431,000	1,000 2,000 3,000 4,000	356,000 385,000 538.000 431.000	0,1000 0,0458 0,0585 0.1008	0.1000 0.1488 0.2153 0.3151	356.3304 356.3666 354.4504 351.5571
5,000 7,000 10,000 15,000 20,000	323.000 245.000 197.000 220.000 178.000	5.000 7.000 10.000 15.000	323.000 245.000 107.000 220.000	0.1479 0.2171 0.3179 0.9771 0.9875	0.4540 0.5612 0.9991 1,9762 2.9635	347.9383 353.2463 383.9610 491.2894 511.8284
30,000 40,000 50,000	230.000 251.000 293.000	20.000 30.000 40.000 50.000	179.000 239.000 251.000 283.000	0.0016 0.0270 1,6362	3,9352 4,8822 8,5385	370.8943 245.0799 147.3079
70.000 100.000 150.000 200,000	264,000 199,000 135,000 54.000	70,000 100,000 150,000 200.000	254,000 199,000 135,000 54.000	2,4957 4,9133 4,8724 9,3935	9.0342 13.9474 18.8198 28,2133	111.4201 159.5151 251.5409 318.5363
				9.5370 9.8361 18.9597 27.7072 31.5467	37.7504 47.5864 67.5462 95.2534 126.8001	339.0151 317,2119 248,2665 141.9129 45.1954



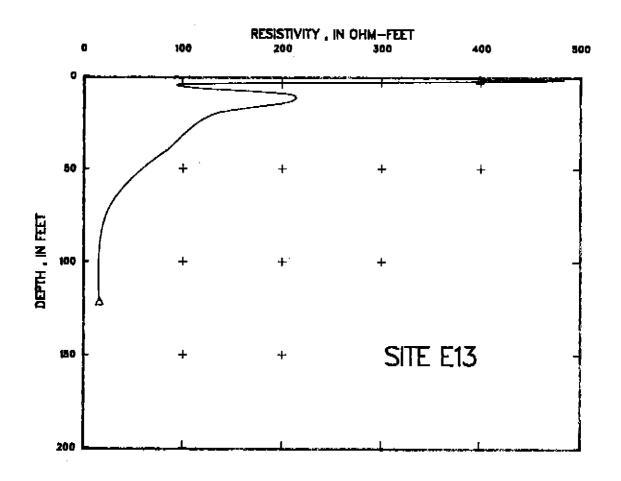
Field data, smoothed data, layer resistivity from smoothed data, and Cartesian graph of resistivity in relation to depth for site E12

Fiel	dete		Smoothed data		Layer remistivity from		
	Apparent		Apperent		smoothed data		
A-spacing	resistivity	A-apacing	resistivity	Thickness	Depth	Resistivity	
(fost)	(ohm-feet)	(feet)	(ohm-feet)	(feet)	(fust)	(ohm-fest)	
1.000	117.000	1,000	117,000	0.1000	0.1000	53,9599	
2,000	179.000	2,000	179.000	0.0468	0,1488	64,6651	
	234.000	3,000	234.000	D.0687	0,2154	63,5836	
3,000		4.000	269,000	0,1007	0.3162	80,7252	
4.000	260.000		310,000	0.1478	0.4640	78,7422	
5.000	310.000	5.000		0.2167	0.8807	68,3208	
7.000	364.000	7.000	364.000	0.2975	0.0782	131,3374	
10.000	350.000	10.000	359.000		1,5308	352.7023	
15,000	289.000	15.000	269.000	0,6527	2.0844	809.1423	
20,000	233.000	20,000	233.000	0,4638	2,7127	782.5201	
30,000	194.000	30.000	194.000	0.8182		850.2499	
40,000	176.000	40,000	175.000	0.7853	3,4880	508.2530	
50.000	184,000	50.000	184,000	1,8833	5.3813	326.0888	
70.000	201.000	70.000	201.000	2,9865	8.3578	185.5188	
100,000	188.000	100,000	188.000	4.4343	12.8021		
150,000	181.000	150,000	161.000	3,9256	16.7277	95.8280	
200.000	108.000	200.000	124.000	0.0020	25.7306	101.1390	
300.000	56.000	300.000	36.000	6.0154	35.8440	189.3814	
400,000	25.000	400.000	25.000	8,6855	44.3305	308,2681	
				17.8245	62,1540	334.3573	
				20.7875	81.8424	253.5900	
				48,1030	140.0454	148,5739	
				38,5599	178.6153	<b>66,1088</b>	
				26,4811	205.0764	8.7832	



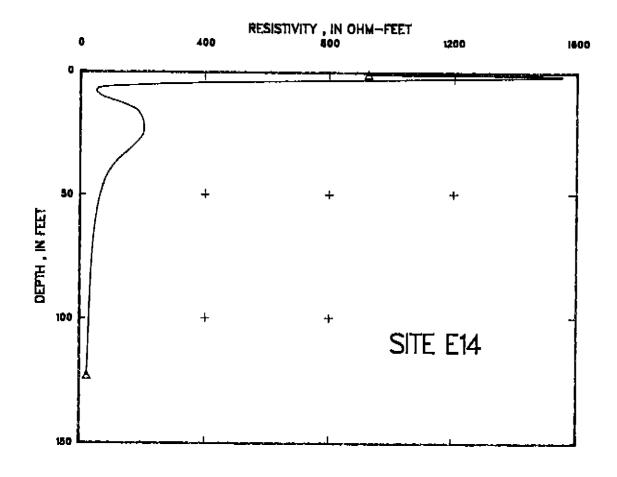
Pield data, smoothed data, layer resistivity from smoothed data, and Cartesian graph of resistivity in relation to depth for site E13

Fiel-	d deta	Smoot)	hed data	Layer resistivity from		
	Apperent		Apparent	<del></del>	amouthed dat	<u> </u>
A-apacing	resistivity	A-specing	resistivity	Thickness	Depth	Resistivity
(feet)	(ohm-feet)	(feet)	(ohm-feet)	(feet)	(fest)	(ohm-feet)
1,000	314.000	1,000	314,000	0.1000	0.1000	205,0071
2.000	358,000	2.000	356,000	0.0468	0.1468	294.9895
3.000	251.000	3.000	251.000	0.0687	0.2154	291,6347
4.000	214,000	4,000	214.000	0.1008	0,3162	286.4476
5.000	188.000	5.000	188,000	0.1479	0.4641	288,3610
7.000	178,000	7.000	178,000	0,2166	0.8807	316.0115
10.000	170,000	10.000	170,000	0.3098	0.9905	398.5723
15.000	157,000	15.000	157,000	0.9745	1.9650	450.4988
20.000	138,000	20.000	138.000	0.8501	2,9151	232.1667
30,000	126,000	30,000	125.000	0.8049	3,7200	118,8041
40,000	109.000	40.000	109,000	0.8018	4.5218	93,6991
50.000	84.000	50.000	84.000	1.8885	5.4102	121.5968
70.000	58.000	70,000	59.000	2,9662	9,3764	208.5775
100.000	31,000	100.000	31.000	4,9902	14,3666	198.4815
150.000	19,000	150,000	19,000	4.8734	19,2401	135,0450
200,000	10,000	200.000	10.000	8.5007	28.7407	104.6831
	*			9,4001	38,1408	86,5935
				8.9374	47,0782	53.7601
				15.2644	82.3426	35,024B
				19,6032	81.9458	18.0642
				38 6663	120.6321	16,0259



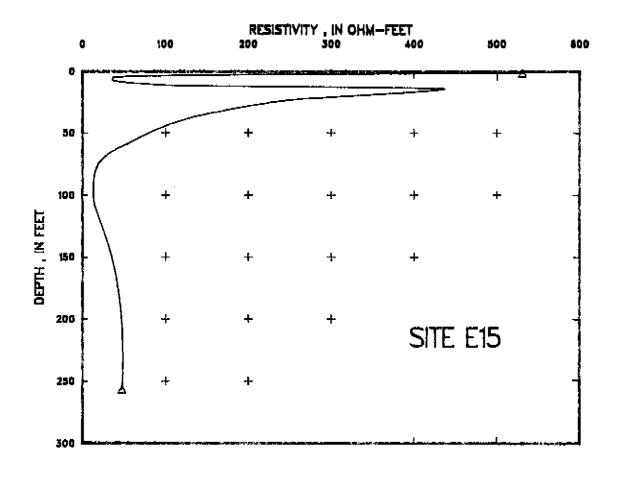
Field data, smoothed data, layer resistivity from smoothed data, and Cartesian graph of resistivity in relation to depth for site E14

Field deta		Smoothed date		Layer resistivity from		
	Apparent	•	Apparent	smoothed data		
A-spacing	resistivity	A-specing	resistivity	Thickness	Depth	Resistivity
(foet)	(ohm-fest)	(feet)	(ohm-feet)	(feet)	(feet)	(ohm-feet)
1.000	691,000	1.000	591,000	0.1000	0.1000	563.6532
2.000	921.000	2.000	921,000	0.0465	0.1465	649.7726
3,000	879.000	3,000	878,000	0.0682	0.2148	491.3071
4.000	637.000	4.000	837,000	0.1007	0.3134	528,3646
5.000	628.000	5.000	628.000	0.1479	0.4632	565,5670
7.000	410.000	7.000	410.000	0.2157	0.6789	635,0881
10.000	241.000	10,000	241.000	0.2955	0.9744	926.9143
15.000	160.000	15.000	160,000	0.8356	1.8101	1.551.3144
20.000	130.000	20.000	130,000	0,9880	2.7981	1,187,7317
30.000	138.000	30,000	138.000	0.8634	3.7615	699.1420
40.000	111,000	40.000	111,000	0.8382	4.5976	392.6851
50,000	99,000	50,000	99,000	1.2056	5,8032	158.4738
70,000	66,000	70.000	66.000	1,2161	7.0194	54.3098
100.000	45.000	100,000	45.000	3.6690	10,7083	78.0176
150.000	27,000	150,000	27.000	4,0993	15,7077	182,7255
200.000	18.000	200,000	18.000	9.0598	25,8873	201,1284
			20.000	5,5156	35,2829	123.6780
				8.7254	44.0082	78,4283
				15,7878	50.7455	45.8441
				23.4099	63.1335	34.5302
				39.5873	122.7426	24.7831



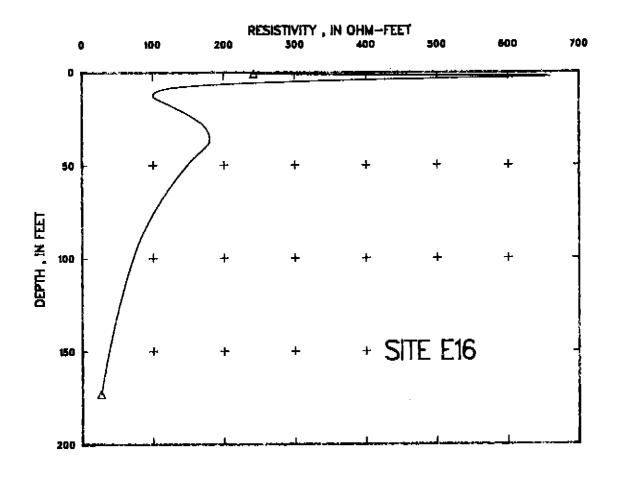
Field data, smoothed data, lever resistivity from smoothed data, and Certesian graph of resistivity in relation to depth for site E15

Fiel	Field data Smoothed data		Layer resistivity from			
	Apparent		Apparent		smoothed data	
l-spacing	resistivity	A-spacing	resistivity	Thickness	Depth	Resistivity
(feet)	(ohm-feet)	(feet)	(ohm-feet)	(feet)	(fost)	(ohm-feet)
1.000	206.000	1.000	206,000	0.1000	0.1000	120.0062
2.000	287,000	2.000	287.000	0.0468	0,1468	118.5629
3.000	259,000	3.000	269,000	0.0686	0.2154	113.1427
4,000	233,000	4,000	233.000	0.1007	0.3160	100.0035
5,000	197,000	5.000	197.000	0.1470	0,4631	131.5659
7,000	151,000	7.000	151,000	0,1853	0.6484	238.8015
10,000	117,000	10.000	117,000	0.1741	0,8224	588.9669
15.000	117,000	15.000	104.000	0.7909	1.6133	530,6293
20,000	111.000	20.000	111,000	0.0004	2,6127	296.6808
30,000	135,000	30,000	135.000	0.9088	3,5216	159.0242
40.000	122.000	40,000	130,000	0.7438	4.2654	62.7125
50.000	121.000	50,000	121.000	1.1204	5.3948	36,9781
70.000	100,000	70,000	100,000	2.1576	7.5524	35.2010
100.000	54.000	100.000	70,000	4.8184	12,3708	120.0021
150,000	35,000	150.000	38,000	2,3623	14.7331	437.2718
200,000	25.000	200,000	30,000	6.3416	23.0747	280,0209
300.000	36.000	300.000	28,000	9.8844	33.0591	164.9577
400.000	25,000	400,000	10,000	9.6622	42,7213	108.0966
500,000	28.000	400,000	10.000	16.3546	58,0859	54.5007
	20.000			18.5458	75,6315	16.6738
				32,8305	108,4620	14.6704
				49.9780	158,4380	38.3017
				98.7870	257,2058	47,6231



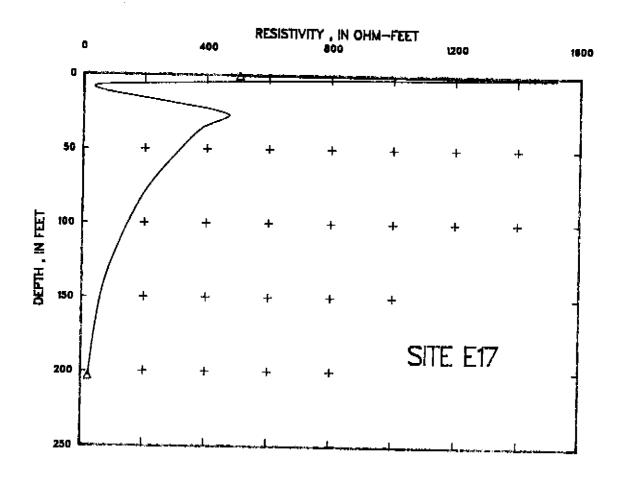
Field data, amouthed data, layer resistivity from amouthed data, and Cartesian graph of resistivity in relation to depth for site E16

Field	d data	Smoot	hed data	Laye	Layer resistivity from amouthed data		
A-spacing (feet)	Apperent resistivity (ohm-feet)	A-spacing (feat)	Apparent resistivity (ohm-feet)	Thickness (feet)	Depth (feet)	Resistivity (chm-feet)	
1.000 2.000 3.000 4.000 5.000 7.000 10.000 20.000 30.000 40.000 50.000 100.000 150.000 200.000	242.000 300.000 457.000 431.000 206.000 276.000 135.000 136.000 148.000 122.000 117.000 100.000 67.000 25.000	1.000 2.000 3.000 4.000 7.000 10.000 15.000 20.000 40.000 70.000 70.000 150.000 150.000 200.000	242.000 300.000 457.000 431.000 206.000 276.000 179.000 135.000 136.000 130.000 120.000 100.000 61.000 33.000 33.000	0.1000 0.0468 0.0687 0.1009 0.1479 0.2171 0.3170 0.8875 0.8252 0.9672 0.9672 0.9672 0.9672 0.9672 0.9675 4.6443 9.9662 9.975 19.441 27,3808 41,4770 35,8856	0.1000 0.1468 0.2154 0.3162 0.4641 0.9811 0.9857 2.7119 3.6781 4.5171 8.9532 13.2209 18.0614 38.0376 48.0052 67.4193 84.7698 136.2769 173.1625	218.6108 220.0381 219.6873 215.8348 208.9643 208.9194 242.0988 441.6769 859.0745 520.8295 363.2843 217.8169 124.3047 169.1581 152.9328 114.4781 45.4861 26.1894	



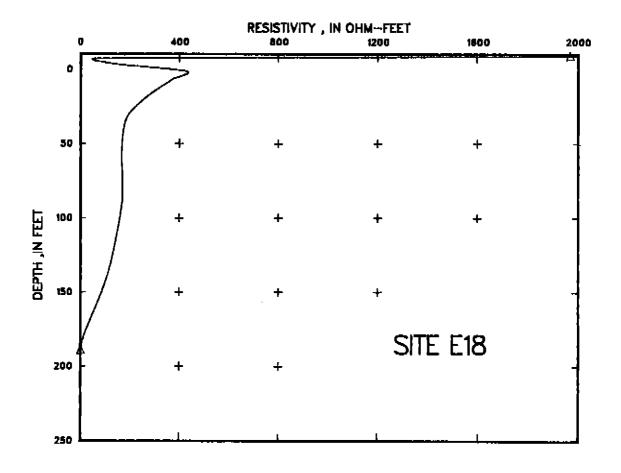
Field data, smoothed data, layer resistivity from smoothed data, and Cartesian graph of resistivity in relation to depth for site E17

Field data		Smoothed data		Layer resistivity from		
. –	Apparent	•	Apparent		amouthed dat	
A-spacing	resistivity	A-spacing	resistivity	Thickness	Depth	Resistivity
(feet)	(ohm-feet)	(feet)	(chm-feet)	(feet)	(feet)	(ohm-feet)
1.000	484.000	1.000	484.000	0.0900	0.0900	362,0220
2.000	736,000	2.000	736,000	0.0421	0.1321	391,9937
3.000	807,000	3.000	807,000	0.0618	0.1939	391.8923
4,000	754.000	4.000	754.000	0.0907	0.2846	375,1656
5,000	718,000	5.000	718.000	0.1327	0.4173	345,4036
7.000	415.000	7,000	415.000	0.1952	0.6125	348,7246
10,000	278,000	10,000	278,000	0.2768	0.8893	502.3976
15.000	175,000	15,000	175.000	0.5160	1.5053	1.369.7637
20.000	178.000	20.000	179,000	0.7301	2.2354	1,401.7283
30.000	207.000	30,000	207,000	0.8847	3.1202	1,052,7029
40.000	213,000	40,000	220,000	0.8884	4,0085	711.4786
50,000	251.000	50,000	251.000	1.5484	5.5569	366,8253
70.000	207,000	70.000	220.000	1.4271	6.0840	106.5885
100.000	201.000	100,000	195,000	1,6680	8.6520	35.9778
150.000	121,000	130.000	130.000	3.9858	12.6378	93.0341
200.000	84.000	200,000	84.000	7.7056	20.3435	319,4410
300.000	42.000	300.000	42.000	6.6879	27.2314	470.2357
400.000	19,000	400.000	18,000	8.2114	35,4428	365.8683
				17.8784	53.3212	300.1533
				28,4380	79.7591	198.8468
				39,2838	110,0429	107.6646
				33.5745	132,8174	57.6784
				51.0905	203.7079	23.7944



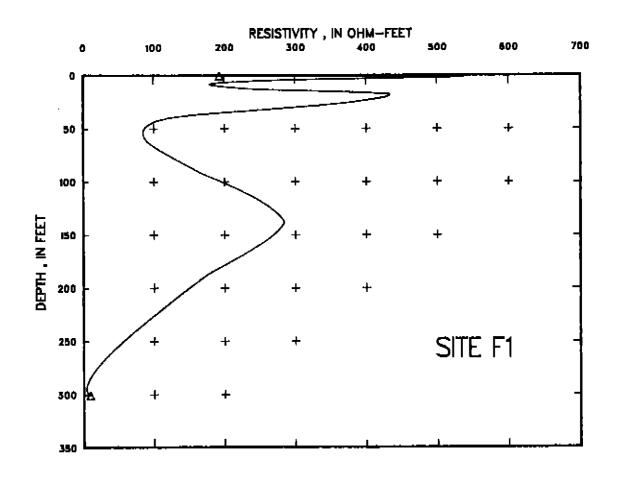
Field data, smoothed data, layer resistivity from smoothed data, and Cartesian graph of resistivity in relation to dapth for site E18

Layer resistivity from			Smoothed data		Field data	
	emoothed date		Apparent		Apparent	
Resistivit	Depth	Thickness	resistivity	A-spacing	resistivity	A-spacing
(ohm-feet)	(feet)	(feet)	(ohm-fast)	(feet)	(ohm-feet)	(feet)
561,883	0.1000	0,1000	789.000	1.000	789.000	1.000
565,569	0.1468	0.0468	869.000	2,000	989.000	2.000
549,180	0.2154	0.0687	754.000	3,000	754.000	3.000
520.800	0.3161	0.1006	502,000	4.000	502.000	4.000
548.046	0,4640	0.1479	354,000	5.000	354.000	5.000
850.083	0.6673	0.2033	251,000	7.000	251,000	7.000
1,968.946	0,8760	0.2087	206,000	10.000	208,000	10.000
1,628,717	1.7706	0,8946	220,000	15,000	220.000	15.000
509.761	2,8487	0.8781	230,000	20.000	230.000	20.000
138.723	3.1580	0.5003	269,000	30.000	259.000	30,000
47,913	3.4632	0.3052	248,000	40.000	248,000	40,000
51.565	4,4160	0.8529	229.000	50.000	229,000	50.000
166.480	7.3683	2.8523	212.000	70.000	212.000	70.000
430.052	11,5077	4.1304	161,000	100,000	161.000	100.000
378,988	16,2195	4.7110	121,000	150,000	121,000	130,000
283.453	26.2185	0.0060	72.000	200.000	72,000	200,000
213.192	36,0490	8,8306	29,000	300.000	20.000	300.000
178.685	45.7027	0.6536	19.000	400.000	18.000	400.000
167.718	65.1318	10,4201	221200	400.000	10.000	400.000
170.205	84.7620	20,6303				
113.588	141.6149	45,8520				
37.560	173.2873	31,6742				
4.168	191.0708	17.7834				



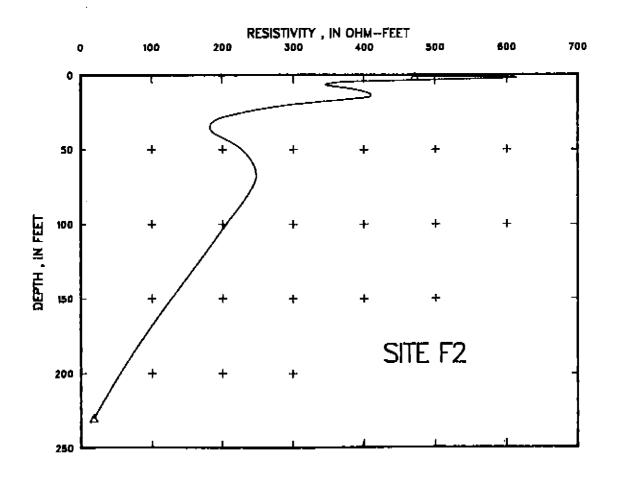
Field data, smoothed data, layer resistivity from smoothed data, and Cartesian graph of resistivity in relation to depth for site F1

Field data		Smoot	Smoothed data		r resistivity	from
A-specing (feet)	Apparent remistivity (ohm-feet)	A-spacing (feet)	Apparent resistivity (ohm-feet)	Thickness (feet)	ampothed date Depth (feet)	Resistivity (ohm-feet)
1.000 2.000 3.000 4.000 5.000 7.000 10.000 15.000 20.000 40.000 50.000 100.000 150.000 200.000 400.000	152,000 233,000 269,000 261,000 336,000 251,000 242,000 269,000 269,000 193,000 178,000 161,000 164,000 94,000 30,000	1.000 2.000 3.000 4.000 5.000 7.000 10.000 20.000 30.000 40.000 50.000 100.000 150.000 200.000 300.000	132.000 233.000 269.000 336.000 251.000 242.000 269.000 269.000 208.000 193.000 176.000 161.000 144.000 94.000 30.000	0.1000 0.0468 0.0667 0.1008 0.1478 0.2169 0.2911 0.6457 0.8033 0.9486 0.9993 1.6535 2.8462 4.9998 4.4996 9.5821 9.1704 7.9860 17.2827 28.2827 28.28487 49.6923 45.3467 49.6058	0.1000 0.1468 0.2162 0.4840 0.6809 0.9727 2.4210 3.3686 4.3686 5.3224 8.1685 14.1685 14.1685 14.5912 37.7215 45.7215 4	115.6427 117.8485 116.373 113.1543 108.1721 119.1736 192.8958 320.4628 425.8900 334.1165 232.6810 178.7004 253.5774 432.3915 342.6562 162.8087 96.5095 91.1011 158.2775 284.4308 175.4775 284.6577 10.0805



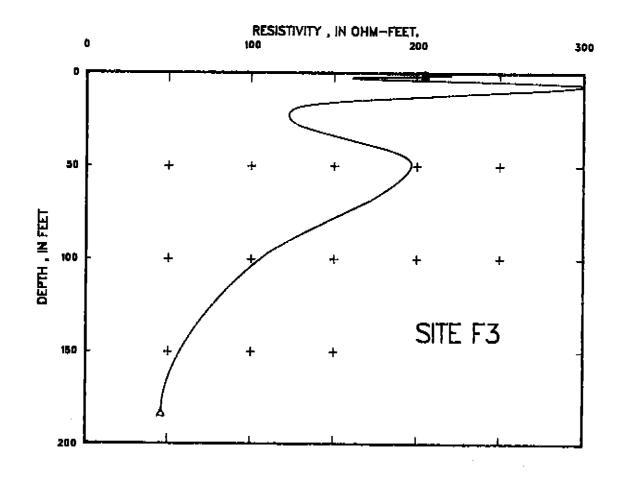
Field data, smoothed data, layer resistivity from smoothed data, and Cartesian graph of resistivity in relation to depth for site F2

Fiel	d data	Smoot,	ned data	Layer resistivity from		
	Apparent	<del></del>	Apparent	<del>***</del> ·	smoothed date	Resistivity
A-spacing	resistivity	A-specing	resistivity	Thickness	Depth	
(feet)	(chm-feet)	(feet)	(chm-feet)	(feet)	(feet)	(ohm-feet)
	494 000	1.000	431,000	0.1000	0.1000	399,3306
1,000	431.000		502,000	0.0468	0,1468	401,1308
2.000	502.000	2,000	484,000	0,0686	0,2154	399,5380
3.000	484.000	3,000		0,1008	0.3152	394.3110
4.000	502.000	4.000	502.000	0.1478	0.4641	389.7842
5,000	449.000	5.000	449.000		0.6812	402.7187
7.000	408.000	7.000	408,000	0.2171	0.0012	470.9268
10.000	413,000	10,000	413.000	0.3158		613.0531
15.000	377.000	15.000	377,000	0.9646	1.9615	
20,000	341.000	20,000	341.000	0,9978	2.8593	547.0174
30,000	269,000	30,000	269.000	0,9927	3.9520	434.2289
40.000	255,000	40,000	255.000	0,9767	4.8307	388.6841
50,000	251.000	50.000	251.000	1.9605	6.8913	345.0289
70,000	214.000	70.000	214.000	2.9910	9.8831	367.7053
100,000	188.000	100,000	188.000	4.9995	14.8826	406.8472
150.000	148,000	150,000	148.000	4.8770	19,7598	296,4532
200.000	100.000	200,000	100.000	9.1671	28.9267	195.2017
300.000	51.000	300.000	51.000	9.4783	38.4050	185,4780
400.000	23.000	400.000	23,000	9.9220	48,3270	221,5453
400.000	23.000	400,000		19,8934	68.3203	247,2109
				29,7528	98.0732	207.8623
				48,9123	144.0854	135.2875
				40.7897	185.7751	74.5803
				44.1676	229.9427	17.8473



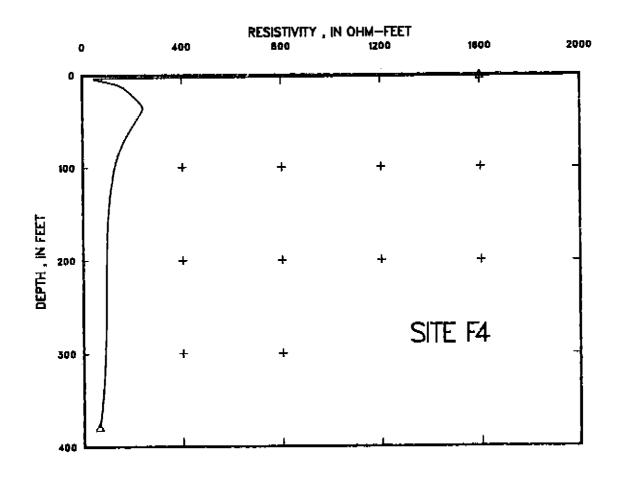
Field data, smoothed data, layer resistivity from smoothed data, and Cartesian graph of resistivity in relation to depth for site F3

Field data		Smoothed data		Layer resistivity from		
	Apparent		Apparent			
A-spacing (feet)	resistivity (ohm-feet)	A-specing (feet)	resistivity (ohm-feet)	Thickness (feet)	Depth (feet)	Resistivity (ohm-feet)
1.000 2.000 3.000 4.000 5.000 10.000 15.000 20.000 30.000 50.000 70.000 150.000 150.000 200.000 300.000	108.000 172.000 143.000 161.000 170.000 214.000 225.000 181.000 181.000 165.000 152.000 157.000 156.000 92.000 77.000 58.000	1.000 2.000 3.000 4.000 5.000 7.000 10.000 15.000 20.000 40.000 50.000 100.000 150.000 200.000	108.000 172.000 143.000 161.000 205.000 225.000 205.000 180.000 172.000 165.000 152.000 157.000 157.000 126.000 92.000 77.000	0.1000 0.0487 0.0488 0.1008 0.1476 0.2032 0.2489 0.8953 0.9976 0.9960 0.9445 1.7804 2.8918 4.7514 9.7720 9.8584 19.9973 28.7863	0.1000 0.1467 0.2153 0.3181 0.46369 0.9138 1.8091 2.8068 6.5224 4.7419 6.5324 14.3809 19.1322 28.80821 48.7505 68.7477 97.5340	75.5099 88.6034 70.4608 71.9845 78.4854 115.4370 204.5420 210.2385 181.3646 178.7858 232.0167 299.2003 274.6460 177.6090 127.0939 128.6708 169.7869 196.5613 172.2578



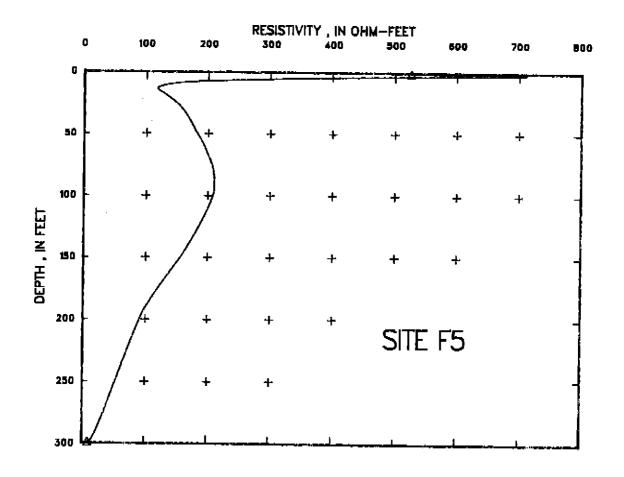
Field data, smoothed data, layer resignivity from smoothed data, and Certesian graph of resistivity in relation to depth for site F4

Field	i dets	Smoot	Smoothed data		Layer resistivity from smoothed data		
A-specing (feet)	Apparent resistivity (ohm-feet)	A-spacing (fest)	Apparent resistivity (ohm-feet)	Thickness (feet)	Depth (feet)	Resistivity (ohm-feat)	
1.000 2.000 3.000 4.000 5.000 7.000 10.000 20.000 30.000 40.000 50.000 150.000 150.000 300.000 300.000 300.000	1,005.000 1,277.000 679.000 646.000 523.000 270.000 168.000 156.000 170.000 158.000 206.000 138.000 135.000 135.000 75.000 75.000 75.000 75.000	1.000 2.000 3.000 4.000 5.000 10.000 15.000 20.000 40.000 70.000 150.000 200.000 200.000	108,000 172,000 143,000 161,000 178,000 205,000 205,000 180,000 172,000 165,000 152,000 157,000 126,000 92,000 92,000	0.1000 0.0467 0.0686 0.1008 0.1476 0.2032 0.2469 0.8953 0.9975 0.9975 0.9906 1.7804 2.8818 4.9558 4.7720 9.9879 19.879 19.879 19.979 19.979 19.979 19.979 19.979	0.1000 0.1467 0.2153 0.3181 0.4637 0.6669 0.9138 1.8098 2.8068 3.7974 6.5323 8.4241 14.3809 19.1322 28.8042 38.8021 65.8416 94.8980 142.2479 190.0980 287.0125 378.8555	75.5099 68.6034 70.4845 71.9845 71.9845 115.4370 204.595 161.3846 178.7858 232.016 177.6096 127.0939 128.8768 169.6113 191.7918 103.3291 83.8914 61.1070	



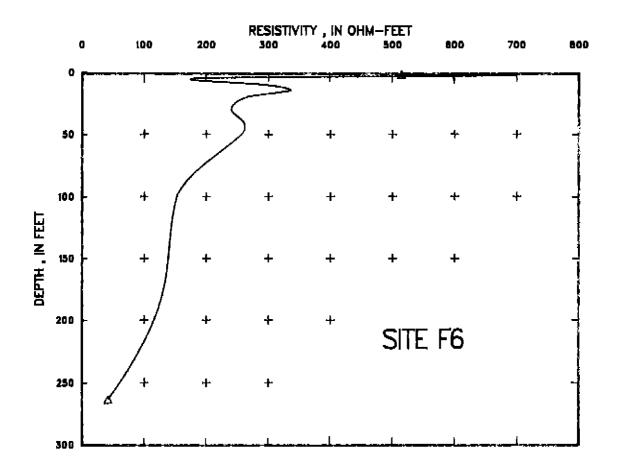
Field data, amonthed data, layer resistivity from smoothed data, and Cartesian graph of resistivity in relation to depth for site F5

Field data		Smoot1	Smoothed data		Layer resistivity from		
	Apparent		Apparent		smoothed dat		
A-spacing	resistivity	A-apacing	resistivity	Thickness	Depth	Resistivit	
(feet)	(ohm-feat)	(feet)	(chm-feet)	(fget)	(fəət)	(ohm-feet)	
1,000	528.000	1.000	448,000	0,1000	0,1000	395,6120	
2.000	538.000	2,000	538,000	0.0467	0.1467	393.7267	
3.000	458.000	3,000	540.000	0.0687	0.2154	389.8636	
4.000	502.000	4.000	502.000	0.1008	0.3161	363.6910	
5.000	448,000	5,000	478,000	0.1479	0.4641	386.1829	
7.000	396,000	7,000	396,000	0.2167	0.6607	421.5009	
10.000	278,000	10.000	278.000	0.3106	0.9914	525.1516	
15.000	202.000	15.000	202.000	0.9422	1,9336	707.9429	
20,000	179,000	20.000	179.000	0,9917	2.9252	645.5450	
30,000	158,000	30.000	156.000	0.9937	3,8189	503,1962	
40,000	189.000	40.000	168,000	0,9684	4,8873	390,0418	
50,000	188.000	50,000	150.000	1.6223	6,7095	267,9390	
70,000	183.000	70,000	160,000	2.4737	9.1832	161.8098	
100,000	170.000	100,000	170.000	4.1378	13.3210	117.9297	
150,000	148.000	150,000	148.000	4.6559	17.9769	127.5725	
200.000	108,000	200,000	112.000	9.8905	27.8674	153,4165	
300.000	75,000	300,000	75.000	8.0884	37.6558	168,3340	
400.000	42,000	400.000	42.000	0.9987	47,8545	179,3446	
500.000	24.000	500.000	24.000	10.8944	67,7489	199,6515	
				29,8153	97.5841	209.0078	
				49.6930	147.2572	159.9745	
				45,9622	193.2194	97.0605	
				72,1278	265.3472	41.3082	
				33,8755	299.2227	8.9575	



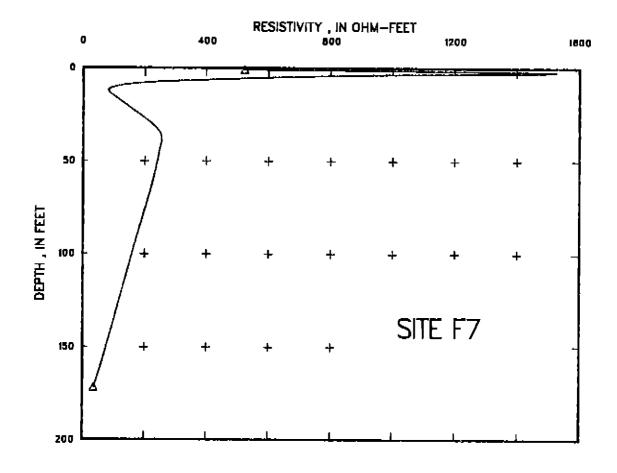
Field data, smoothed data, layer resistivity from smoothed data, and Cartesian graph of resistivity in relation to depth for site F6

Pi⊕1:	d data	<u>Տաօր է</u>	hed data	Lay	or resistivity	
-spacing	Apparent resistivity	A-spacing	Apparent resistivity	Thickness	smoothed date Depth	Resistivity
(feet)	(ohm-feet)	(feet)	(ohm-feet)	(feet)	(feet)	(ohm-feet)
1,000	404.000	1.000	404.000	0.1000	0,1000	360.8251
2.000	478.000	2,000	478.000	0,0468	0.1468	362.7518
	458,000	3.000	458.000	0.0687	0.2154	358.8979
3.000	359.000	4.000	370,000	0.1008	0.3162	350,4576
4.000		5.000	340.000	0.1479	0.4641	347.7357
5.000	350.000	7.000	295.000	0.2167	0,8808	383,8483
7.000	295.000	10.000	287.000	0.3060	0,9666	513,6224
10.000	287.000		282.000	0.8347	1.9215	679.8168
15,000	282.000	15.000		0.9918	2.9133	425.4238
20,000	269.000	20.000	269,000	0.8975	3.8108	241.7411
30,000	261.000	30.000	261.000	0,8558	4.6866	170.1008
40,000	262.000	40.000	262,000		6.5250	188,4325
50.000	260.000	50.000	260.000	1.8584	9.5249	289,0303
70.000	239,000	70.000	239,000	2.9990	14.4837	335.8324
100.000	188.000	100.000	188.000	4.9588		265.5745
150.000	161.000	150,000	161.000	4.9740	19.4577	
200.000	72.000	200.000	130.000	0.9162	29.3759	239.3302
300,000	75.000	300.000	72.000	8,9914	39.3673	259.4133
400,000	25,000	400.000	25,00 <b>0</b>	8.9919	49.3593	256,8802
500,000	24,000			19.7308	69.0900	208.1916
				28,5371	07.6271	153.2442
				48.1354	145.7625	136.0130
				47.9058	193.6683	119.5875
				69.4880	263.1343	41.1962



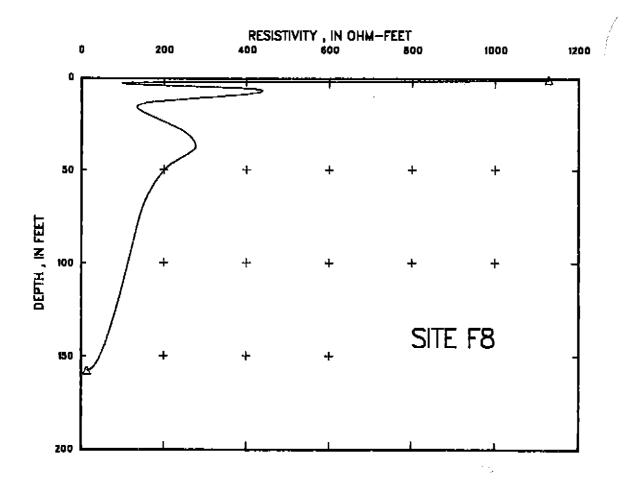
Field data, smoothed data, layer resistivity from smoothed data, and Cartesian graph of resistivity in relation to depth for site F7

fiel	d_date	Smoot	Smoothed data		Layer resistivity from		
	Apparent	<u>-</u>	Apparent	smoothed data			
A-spacing	resistivity	A-spacing	resistivity	Thickness	Depth	Resistivity	
(feet)	(ohm-feet)	(feet)	(ohm-feat)	(feet)	(feet)	(ohm-feet)	
1,000	422,000	1,000	422.000	0.1000	0.1000	422,0096	
2.000	664,000	2.000	664,000	0.0468	0.1408	426,5689	
3.000	915.000	3.000	915.000	0,0687	0.2154	425.9637	
4.000	1,005,000	4.000	1,005.000	0.1008	0.3162	416.0808	
5.000	852,000	5,000	852.000	0.1478	0.4540	398,9736	
7.000	628.000	7.000	628,000	0.2171	0.0011	405,6408	
10.000	502.000	10.000	502,000	0,3127	0.0039	520,8669	
15.000	269,000	15,000	269,000	0.7938	1.7877	1,152.9541	
20.000	215.000	20,000	215,000	0.8079	2.5956	1,524,8457	
30.000	205.000	30.000	205,000	0.9744	3.5700	1,123,8302	
40.000	222.000	40.000	212.000	0,9931	4.5630	778.3260	
50.000	215.000	50,000	215.000	1,8055	6,3606	445.2156	
70,000	226.000	70,000	226.000	2.1011	8,4706	189.8457	
100.000	197.000	100.000	197,000	2.9196	11.3903	87.6799	
150.000	161.000	150.000	161,000	4.0067	15.3970	101,3337	
200.000	108,000	200.000	108.000	9,9581	25,3551	185.0803	
300.000	19.000	300,000	19.000	9.8418	35.1969	250.2109	
400.000	17,000	,		9.9235	45,1204	246.0822	
	·			19.0008	65.1202	216.8598	
				29.5478	94.6680	168.4539	
				44.8615	139.3294	95,1496	
				32.6813	172.0107	37,4915	



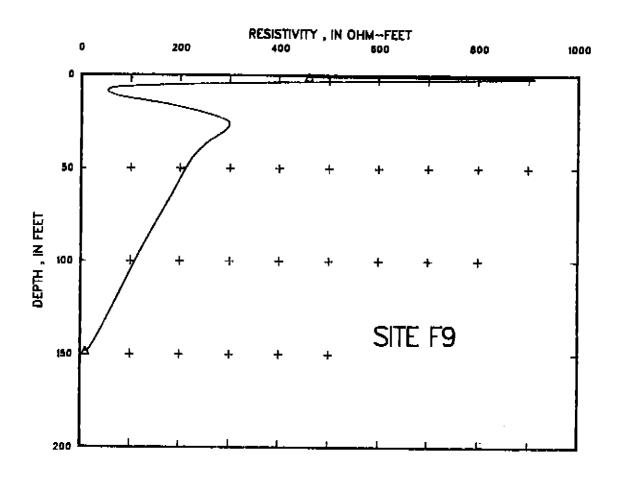
Field data, smoothed data, layer resistivity from smoothed data, and Cartesian graph of resistivity in relation to depth for site F8

Field data		Smoot	Smoothed data		Layer resistivity from		
	Apparent		Apparent		smoothed dat		
A-spacing	resistivity	A-spacing	resistivity	Thickness	Depth	Resistivity	
(Îeet)	(ohm-feet)	(feet)	(ohm-feet)	(fact)	(feet)	(chm-feet)	
1.000	736.000	1.000	736,000	0.1000	0.1000	672,7408	
2.000	664,000	2.000	664,000	0.0468	0.1468	675,7817	
3.000	511.000	3.000	511,000	0.0887	0.2154	663,5631	
4.000	359.000	4.000	359,000	0.1008	0.3162	848.9756	
5.000	298.000	5.000	298,000	0.1478	0.4641	670.2543	
7.000	327,000	7.000	300.000	0,2140	0.8781	818.5600	
10.000	280.000	10.000	285,000	0,2965	0.9747	1,127.7353	
15,000	256.000	15.000	250,000	0.9987	1.9734	756,5784	
20,000	215.000	20.000	215,000	0.6894	2.6427	183,1872	
30,000	229,000	30.000	229,000	0.6187	3.2815	105.8976	
40,000	222,000	40,000	222.000	0.9111	4.1725	177.5456	
50,000	202,000	50,000	202,000	1.9098	B.0823	417,5992	
70.000	170.000	70.000	170,000	2.9517	D.0341	398.3514	
100.000	117.000	100,000	136,000	4.5038	13.5379	186.012	
150.000	81.000	150.000	81.000	4,6003	16.1391	144.6551	
200.000	63.000	200,000	46,000	9,9882	28.1263	241.0438	
300,000	14,000	300.000	14,000	9.8873	38.0136	275,6853	
400.000	18,000	*********	•	9.9293	47.8428	208.8817	
	10.000			19,1928	67.1358	152.2406	
				28.0807	95.2264	117.8113	
				41.7906	137.0170	66.5657	
				20.4929	157.5099	14,8184	



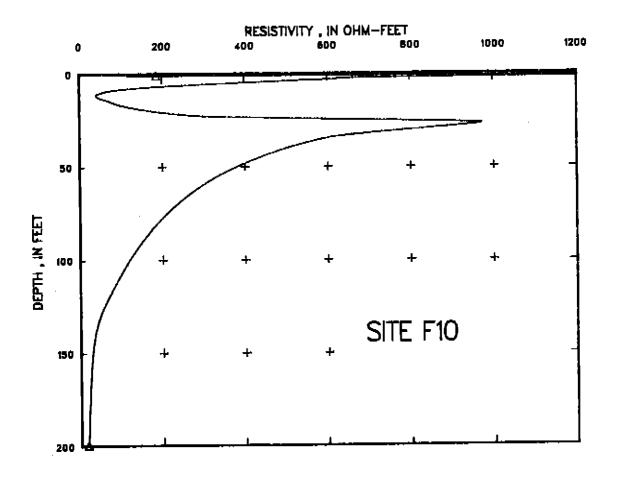
Field data, smoothed data, layer resistivity from smoothed data, and Cartesian graph of resistivity in relation to depth for site F8

F1+1	d data	Smoothed data		Leyer resistivity from		
	Apparent	· ·	Apparent		smoothed dat	
A-spacing (feet)	resistivity (ohm-feat)	A-spacing	resistivity	Thickness	Depth	Remistivity
	(OIM-IEEL)	(feet)	(ohm-feet)	(feet)	(feet)	(ohm-feet)
1,000	298,000	1.000	296,000	0.1000	0.1000	296.8892
2,000	528,000	2.000	628,000	0.0468	0.1468	206.7164
3,000	519,000	3,000	619,000	0.0687	0.2154	294,3219
4.000	574.000	4.000	574,000	0.1007	0.3162	283.8624
5,000	449.000	5,000	449,000	0.1478	0.4640	277,5664
7.000	371.000	7,000	320,000	0.2167	0.6807	309,1154
10.000	205,000	10.000	206,000	0.2984	0.9791	457.6664
15,000	134.000	15,000	134,000	0.7811	1,7602	905,7650
20,000	154.000	20.000	165,000	0.9532	2.7134	763.8474
30,000	188.000	30,000	188,000	0.9901	3,7034	479,4884
40.000	201,000	40,000	201.000	0.9025	4.6059	289,9603
50.000	202,000	50,000	202.000	1.4385	6.0444	136,6254
70.000	195.000	70.000	105,000	1,6477	7.6921	57.4537
100.000	179.000	100,000	179.000	4.1443	11,8354	75.9724
150.000	108,000	150.000	108.000	4.8655	16.7018	188,9641
200,000	54,000	200.000	54.000	8,6619	25,3637	298.5108
300,000	19.000	300.000	19,000	9.6235	34,9874	260.4111
				9,9699	44,8573	222.6983
				19.8917	64,8489	181.5979
				28.4797	93.3288	122.2788
				37.8679	131.1965	51.5786
				17,4084	148.8059	10.7854



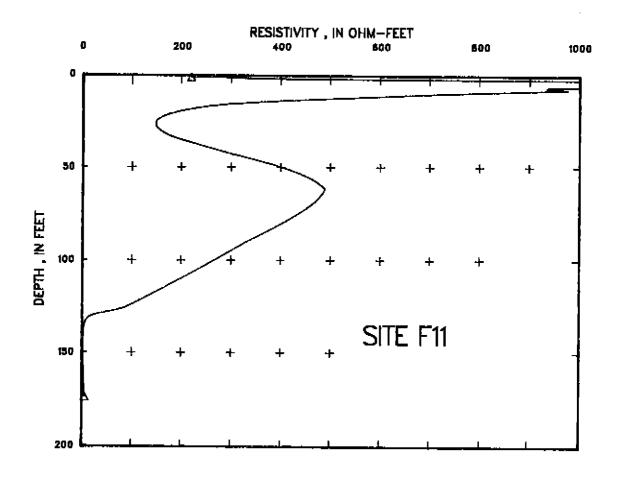
Field data, smoothed data, layer resistivity from smoothed data, and Cartesian graph of resistivity in relation to depth for site F10

Field	data	Smoot	ned data	Leye	Leyer resistivity from smoothed data		
A-spacing (feet)	Apparent resistivity (ohm-feet)	A-apacing (feet)	Apperent resistivity (phm-feet)	Thickness (feet)	Depth (feet)	Resistivity (ohm-feet)	
1,000 2,000 3,000 4,000 5,000 10,000 15,000 20,000 40,000 50,000 100,000 100,000 200,000 400,000	152,000 377,000 350,000 395,000 395,000 352,000 233,000 188,000 221,000 237,000 238,000 236,000 206,000 134,000 54,000 57,000 18,000	1.000 2.000 3.000 4.000 5.000 7.000 10.000 30.000 30.000 50.000 70.000 100.000 150.000 200.000 400.000	152.000 377.000 405.000 420.000 410.000 352.000 233.000 188.000 179.000 237.000 250.000 251.000 251.000 37.000 37.000 37.000 37.000	0.1000 0.0486 0.0885 0.1008 0.1478 0.2171 0.2806 0.3814 0.7782 0.9597 1.9733 2.3738 2.7155 4.0933 8.4885 4.2105 7.0436 19.5887 28.5587 28.5887 27.8039 52.5740	0.1000 0.1455 0.2158 0.4636 0.6807 0.9812 1.3228 1.3275 3.2970 5.2706 10.3459 14.4327 27.1352 34.1818 53.752 34.1818 53.752 34.1818 53.752 34.1818 53.752	101.753 114.112: 95.724: 98.526: 102.461: 165.329: 1,054.229: 2,615.017: 864.145: 519.933: 373.364: 150.294: 68.286: 280.857: 672.417: 610.298: 347.000: 179.007: 298.347.000: 179.007: 298.347.000: 179.007: 298.347.000: 179.007: 298.347.000: 179.007: 298.347.000: 179.007: 298.347.000: 179.007: 298.347.000: 179.007: 298.347.000: 179.007: 298.347.000: 179.007: 298.347.000: 179.007: 298.347.000: 179.007: 298.347.000: 179.007: 298.347.000: 298.347.00	



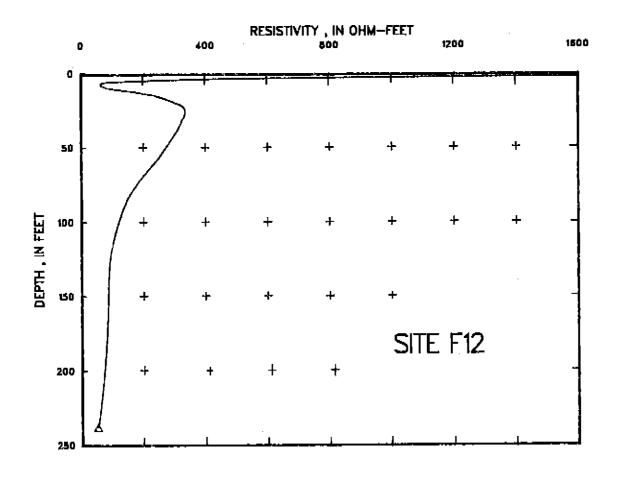
Field data, smoothed data, layer resistivity from smoothed data, and Cartesian graph of Resistivity in relation to depth for site F11

Field data		Smoot	Smoothed data		Layer resistivity from		
	Apparent		Apparent	smoothed data			
A-spacing	resistivity	A-spacing	resistivity	Thickness	Depth	Resistivity	
(feet)	(ohm-feet)	(feet)	(ohm-feet)	(feet)	(feet)	(ohm-feet)	
1,000	260.000	1.000	260,000	0.1000	0.1000	221,7053	
2,000	359.000	2.000	359,000	0.0467	0.1467	220.0675	
3.000	511.000	3,000	470,000	0.0687	0.2154	222,5325	
4.000	574,000	4,000	574.000	0.1008	0.3162	224,5269	
5.000	718,000	7.000	750,000	0.1479	0.4641	222,6624	
7.000	581,000	10.000	772.000	0.2170	0.6811	214.0784	
10,000	772.000	15.000	673.000	0.3184	0.9995	218.9805	
15.000	673.000	20.000	590,000	0.8166	1.9151	385.7485	
20,000	700,000	30.000	400.000	0.3697	2.2858	1,869.9822	
30,000	323,000	40.000	330.000	0.1313	2.4170	7,505.1250	
40.000	301,000	50,000	287.000	2.1578	4.5748	1,662.9543	
50.000	287,000	70.000	276.000	2.9744	7.5490	976.6558	
70.000	276.000	100.000	225.000	4.7407	12.2897	521.9198	
100.000	233.000	150.000	134.000	3.0082	18.2879	285.8804	
150.000	134.000	200.000	88,000	7.2331	23,5210	153.0113	
200.000	88,000	300,000	38.000	8.6977	32.4187	175,3075	
300.000	38.000	400.000	21.000	10.0000	42.4187	300.3730	
400.000	21.000	***************************************		16.3798	60.7985	488.6136	
				20.0702	80.7687	323.0813	
				34,9261	125,6948	85.1744	
				7.3891	133,0838	7,2513	
				40.3913	173.4751	7.0610	



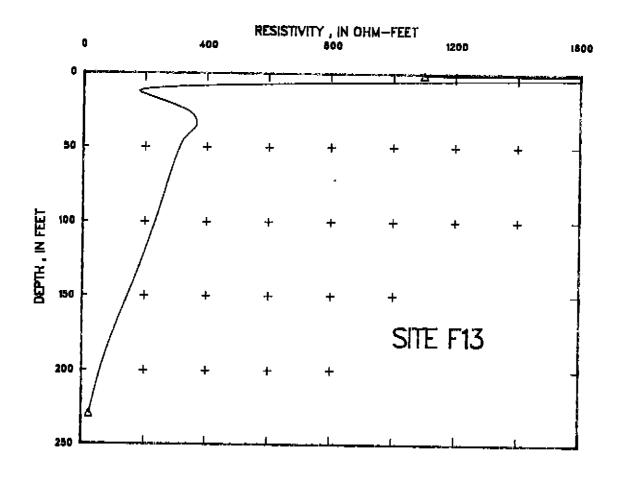
Field data, smoothed data, layer resistivity from smoothed data, and Cartesian graph of resistivity in relation to depth for site F12

Field	data	Smoothed data		Layer resistivity from		
	Apparent		Apparent		amoothed dat	
spacing	resistivity	A-spacing	resistivity	Thickness	Depth	Resistivity
(feet)	(ohm-fast)	(feet)	(phm-feet)	<u>(feet)</u>	(feet)	(ohm-fggt)
			/75 000	0.0900	0.0800	539.518
1.000	475.000	1.000	475.000	0.0106	0.1006	16.530
2.000	843.000	2.000	643.000		0.1171	1,473.548
3.000	834,000	3.000	B34.000	0.0165		4,091.130
4.000	754,000	4.000	754.000	0,0163	0.1334	
5,000	628.000	5.000	626.000	0.1197	0,2531	216.499
7,000	433,000	7.000	433.000	0.1835	0,4366	201.523
10,000	269.000	10,000	269.000	0.1852	0,6218	937.132
15.000	215.000	15,000	215,000	0.3588	0.9806	3,082.1380
20.000	197,000	20,000	197,000	0.8114	1.7920	1,411.708
30.000	234.000	30.000	234.000	0.8737	2,6657	671. <b>757</b> -
	233.000	40.000	233.000	0.7774	3,4431	397.986
40,000		50.000	251.000	1,2085	4.8516	181,871
50.000	251.000	70.000	239.000	1.2677	5.9193	66.413
70.000	239.000		215.000	3.5480	0.4673	93.722
100.000	215.000	100.000		4.4536	13.9209	228.915
150.000	134,000	150,000	134,000	8.3040	22,2249	330,788
200,000	<b>108</b> .000	200.000	108.000		30.8990	323.783
300,000	57.000	300.000	57.000	8.6740		303.311
40D.000	10,000	400.000	19.000	8.8941	39.7930	244,308
				17.0555	57.7508	
				25.3018	83.1516	150.211
				38.0139	122.0654	92.357
				40.7491	162.8145	82.973
				74.3406	237.1841	50.584



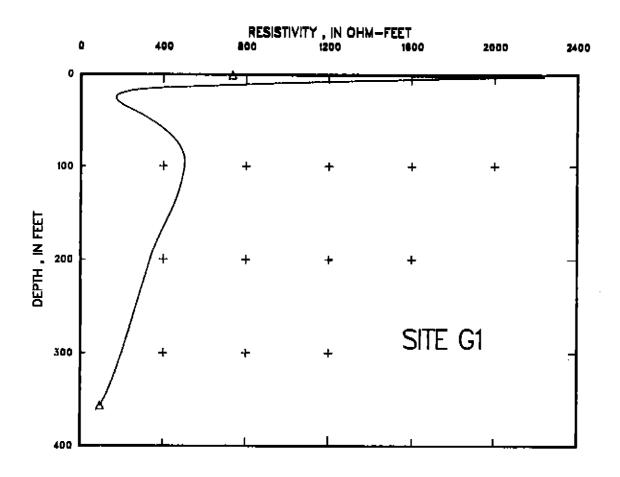
Field data, amouthed data, layer resistivity from amouthed data, and Cartesian graph of resistivity in relation to depth for site F13

Field data		Smoothed data		Layer resistivity from		
•	Apparent	١	Apparent		smoothed dat	
A-specing	resistivity	A-spacing	resistivity	Thickness	Depth	Resistivity
(feet)	(ohm-feet)	(feat)	(ohm-feet)	(feet)	(fest)	(chm-feet)
1.000	900.000	1,000	900,000	0,1000	0.1000	704.8896
2.000	1,274,000	2.000	1,274.000	0.0488	0.1468	709.4021
3.000	1,588.000	3.000	1.588.000	0.0887	0.2154	699,8190
4.000	1,578.000	4,000	1,578,000	0.1007	0.3162	673.7910
5.000	1,435.000	5,000	1,435,000	0.1478	0.4640	654.5131
7.000	1,319,000	7,000	1.250.000	0.2168	0.6807	729.4536
10.000	887.000	10,000	900.000	0.2972	0.9779	1,097.1609
15,000	565.000	15.000	460.000	0.7000	1,6780	2,625,8765
20,000	377.000	20.000	377.000	0.8452	2.5232	2,700,3682
30,000	377.000	30.000	320,000	0.9869	3.5101	1,978,3313
40,000	348.000	40,000	305,000	0.9917	4.5018	1,428,4741
50.000	332,000	50.000	300,000	1.8341	6.3359	873.6702
70.000	312,000	70.000	285,000	2.2195	8.5554	401.3569
100.000	250,000	100.000	250,000	3.1153	11.6707	191.3107
150,000	188.000	150.000	188.000	4.0705	15.7412	211.1571
200.000	128.000	200,000	126.000	9.8748	25.6161	337.5180
300.000	63.000	300,000	63,000	9.9775	35,5935	385.2942
400.000	23.000	400.000	23.000	9.9135	45,5070	322,2296
				18,6831	65,1901	285.7211
				29.1957	04.3858	242.2697
				48.2374	140.5232	163.3357
				39.0527	160.5758	90.2544
				48.5077	220.1735	25.8762



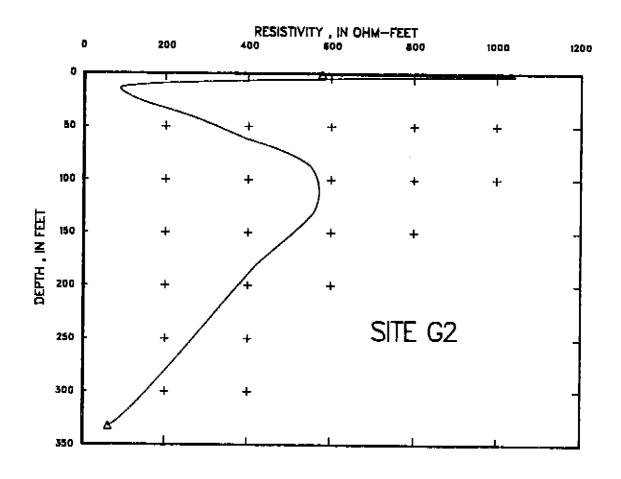
Field data, smoothed data, layer resistivity from smoothed data, and Cartesian graph of resistivity in relation to depth for site G1

Field data		Smoothed data		Layer resistivity from		
A-spacing (feet)	Apparent realstivity (ohm-feet)	A-spacing (feet)	Apparent resistivity (ohm-feet)	Thickness (feet)	peothed data Depth (feet)	Resistivity (chm-feet)
1.000 2.000 3.000 4.000 5.000 7.000 10.000 20,000 30.000 70.000 100.000 150.000 200.000 300.000 300.000 300.000	673.000 1,059.000 996.000 1,077.000 1,166.000 1,362.000 646.000 431.000 323.000 320.000 350.000 350.000 323.000 242.000 201.000	1.000 2.000 3.000 4.000 5.000 10.000 15.000 20.000 40.000 70.000 100.000 100.000 20.000 20.000 20.000 20.000	673,000 950.000 1,200.000 1,280.000 1,300.000 1,362.000 1,166.000 848.000 431.000 323.000 320.000 350.000 350.000 323,000 265.000 201.000	0.1000 0.0468 0.0687 0.1007 0.1478 0.2171 0.3096 0.8002 0.7729 0.8024 0.9611 1.9973 2.9265 4.2977 3.5643 6.8537 8.6803 9.8763 19.6763 19.6763 19.6763 19.6763	0.1000 0.1468 0.2154 0.3162 0.4840 0.6811 0.9908 1.7908 2.5638 3.4562 4.4174 6.4147 9.3413 13.6390 17.2030 32.7372 42.6135 82.3085 91.1625 140.8656 190.8561 285.9656	559.3981 558.7651 552.7760 536.8772 523.9997 537.1476 732.9052 1,533.1950 2,225.3930 2,081.4426 1,847.0403 1,522.3657 1,522.3657 1,523.8757 275.0844 171.3481 196.8600 283.6156 417.5777 502.7001 450.5678 349.0651 220.6802



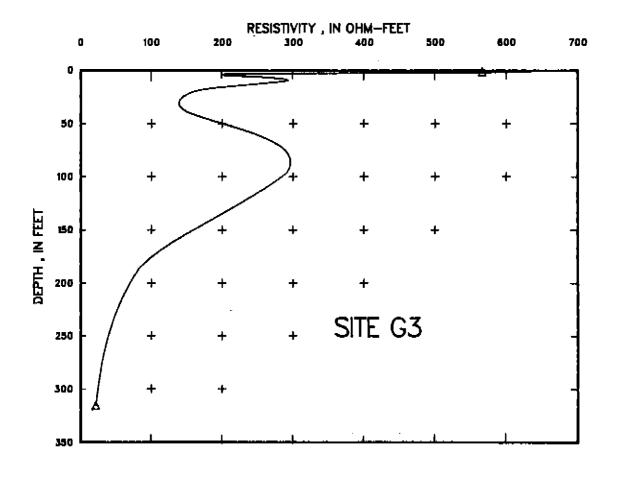
Field data, amouthed data, layer resistivity from smoothed data, and Cartesian graph of resistivity in relation to depth for site G2

Field	d data	Smoot	hed data	Lay	er resistivit	y from
_	Apparent -		Apparent		smoothed dat	
A-spacing	resistivity	A-spacing	resistivity	Thickness	Depth	Resistivity
(feet)	(ohm-feet)	(feet)	(ohm-feet)	(feet)	(fast)	(chm-feet)
1.000	475.000	1.000	475.000	0,1000	0.1000	424.1412
2.000	664.000	2.000	654.000	0,0467	0,1467	423.0936
3.000	700,000	3.000	700.000	0,0567	0.2154	417.7716
4.000	718.000	4.000	718,000	0.1008	0.3162	407.8593
5.000	673.000	5,000	673,000	0.1479	0.4640	404.8876
7,000	559.000	7,000	559,000	0.2189	0.6809	438.9927
10.000	413.000	10.000	413.000	0.3085	0.9894	574,2850
15,000	269,000	15,000	259.000	0.8735	1.8629	985.5262
20,000	197.000	20.000	197,000	0.9338	2.7988	1,030.0786
30.000	188,000	30.000	188.000	0,8982	3,7930	636,489
40,000	100,000	40.000	180,000	0,8920	4.7850	847,2095
50,000	215,000	50.000	215.000	1.8766	6,6616	432,6063
70.000	225,000	70.000	228,000	2.4087	9,0703	225, 1292
100,000	358,000	100.000	358,000	3.3376	12,4079	106.5803
150,000	377.000	150.000	377,000	3.7612	16.1691	89.6750
200.000	350,000	200.000	359,000	B.6206	25.7897	136,3346
300,000	242,000	300,000	242,000	9.8650	35,8547	210.265
400.000	151,000	400.000	151,000	9.3166	44.0713	200.1044
500,000	94.000	500,000	94.000	17.2366	62,2080	305.4156
		,	041000	24,0989	85,3068	545.525
				44,2874	130,5843	555.2144
				48.6785	180.2720	416.0507
				63.5829	273.8550	212,1148
				58,3214	332,1772	61,2475
				,		V4.67/J



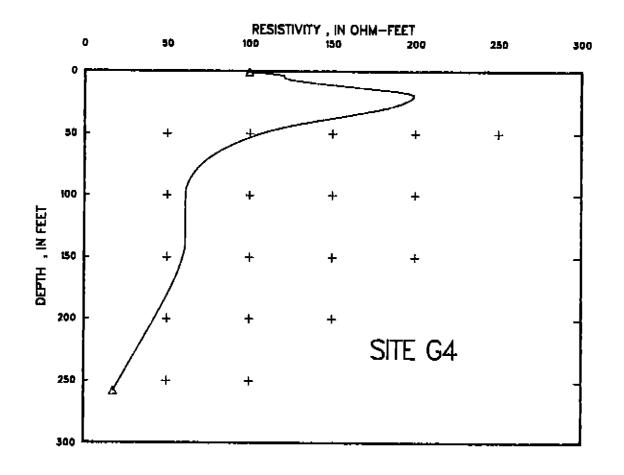
Field data, amouthed data, layer resistivity from amouthed data, and Cartesian graph of resistivity in relation to depth for sits G3

Field deta		Smoothed date		Layer remistivity from		
	Apparent		Apperent		smoothed dat	B - 1 - 1 - 1 - 1 - 1
A-spacing	resistivity	A-spacing	resistivity	Thickness	Depth	Resistivity
(feet)	(ohm-feet)	(feet)	(ohm-feet)	(feet)	(feet)	(ohm-feet)
1.000	431,000	1.000	431.000	0.1000	0.1000	380,8820
2.000	449.000	2,000	448.000	0.0468	0.1468	382.7338
3.000	404.000	3,000	404.000	0.0687	0.2154	378.0280
4.000	360,000	4.000	350.000	0,1008	0.3162	370,3030
5.000	318.000	5.000	318.000	0.1478	0.4841	373.0841
7,000	289,000	7.000	289.000	0.2160	0,6801	425.3856
10.000	260,000	10.000	280.000	0.3042	0,9843	586.3473
15.000	229.000	15.000	229,000	0.9821	1.9664	573.8169
20.000	215,000	20.000	215.000	0.9471	2.9135	207.1992
30.000	105,000	30.000	105.000	0.8875	3,8010	200.6685
40.000	187.000	40,000	187.000	0.9339	4.7340	203.2466
50.000	184.000	50.000	184.000	1.9878	6.7227	260.9967
70.000	188.000	70.000	188.000	3.0000	9.7227	292.6376
100 000	197.000	100.000	190.000	4.9090	14.6317	217.4937
150.000	188.000	150.000	165.000	4.7359	10,3575	162.9538
200,000	145.000	200,000	135.000	9.4807	28.8482	139,1129
300,000	161.000	300.000	78.000	9.8375	38.6857	149,2807
400.000	50.000	400.000	50.000	0.0833	48.6691	104.1585
500.000	48.000	500.000	31.000	18.8246	67.5937	273.6471
200.000	45,000	200.000	*****	28.7801	96.3738	280,4944
				49.1806	145,5544	171.2220
				41.4805	167.0446	82.0886
				66,7342	253.7790	37 5724
				61,6215	315.4005	21.6596



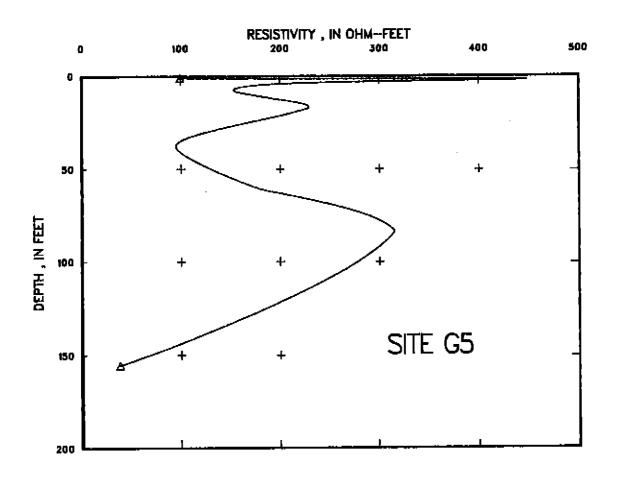
Field data, amouthed data, layer resistivity from smoothed data, and Cartesian graph of resistivity in relation to depth for site G4

Field	d data	Smoot	ned deta	Layer resistivity from		
	Apparent		Apparent	Maria de la composición dela composición de la composición de la composición de la composición de la composición dela composición de la co	smoothed date	
A-spacing	resistivity	A-specing	resistivity	Thickness	Depth	Resistivity (ohm-feet)
(fest)	(chm-faet)	(feet)	(ohm-fest)	(feet)	(foot)	TOTAL TARCY
1.000	90,000	1,000	90,000	0.1000	0.1000	81,4708
2.000	100.000	2.000	100.000	0.0466	0.1468	81,6603
3.000	105.000	3.000	105.000	0.0886	0.2154	81,1997
4.000	115,000	4.000	110.000	0.1008	0.3182	80.7272
5.000	112,000	5.000	115,000	0.1479	0.4841	81.2360
7.000	125,000	7.000	120,000	0.2168	0.6508	87.1360
10,000	125,000	10,000	128,000	0.3152	0,0000	99.5357
15.000	135,000	15,000	140.000	0.9899	1.0859	107.5857
20.000	144,000	20,000	144,000	0.9907	2.0767	114.0210
30,000	151,000	30,000	151,000	0.9906	3.9672	120,4835
40.000	144,000	40,000	144.000	0.9942	4.9814	120,6815
50,000	135,000	50,000	135.000	1.9901	6,8515	123.2437
70.000	119.000	70,000	119.000	2,9557	9.9072	139,2304
100.000	90.000	100.000	90.000	4,7724	14.6796	175,1780
150.000	66.000	150.000	66,000	4.7371	19.4167	188.1347
200.000	50.000	200.000	50.000	9.8587	29.2764	183.3197
300.000	38.000	300.000	29.000	9,9573	39.2437	144,2011
400.000	19,000	400.000	19.000	9.7135	46.9572	110.3282
500.000	22,000			18.4743	67,4315	78.6696
				Ž7.2970	94.7285	81.5457
				47.7692	142.5176	61.0713
				46.5303	189.0479	47.0873
				69,4582	258.5060	17,9185



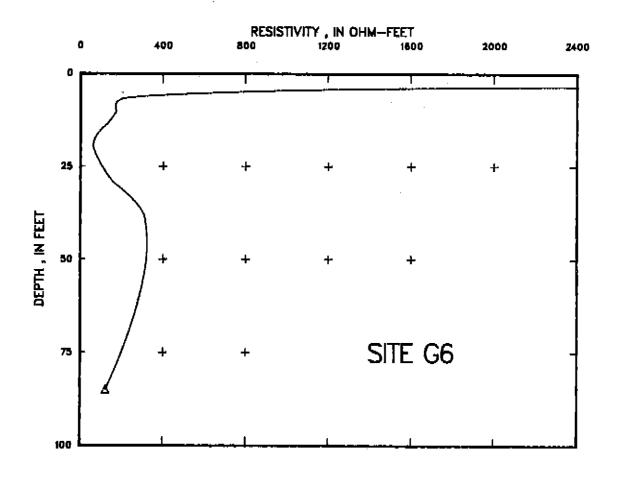
Field data, smoothed data, layer resistivity from smoothed data, and Cartesian graph of resistivity in relation to depth for site 05

Field	d date	Smoothed date		Layer remistivity from smoothed data		
A-spacing (feet)	Apperent resistivity (ohm-feet)	A-spacing (feet)	Apperent resistivity (ohm-feet)	Thickness (feet)	Depth (feet)	Resistivit (ohm-feet)
1.000 2.000 3.000 4.000 5.000 7.000 10.000 20.000 30.000 40.000 100.000 100.000 100.000 100.000 300.000	144.000 179.000 215.000 230.000 202.000 214,000 206.000 188.000 176.000 161.000 161.000 151.000 151.000 151.000 38.000 38.000 37.000	1.000 2.000 3.000 4.000 5.000 10.000 15.000 20.000 30.000 40.000 50.000 150.000 150.000 200,000	144.000 179.000 215.000 230.000 222.000 214.000 208.000 180.000 170.000 164.000 158.000 151.000 145.000 121.000 88.000	0.0900 0.0420 0.0618 0.0907 0.1331 0.1932 0.2837 0.7802 0.6609 0.8773 0.8959 1.7543 2.6484 4.4973 4.4973 4.4923 8.8881 8.2024 5.6425 17.8995 22.6883 44.8839	0.0800 0.1320 0.1838 0.2845 0.4176 0.6108 0.8045 1.8548 2.9157 3.1928 4.0888 2.8432 8.4918 12.9888 17.4411 28.3292 34.6115 43.2540 80.9535 83.62104 125.3842	132.9807 132.2639 135.8520 136.9368 131.9588 106.4713 98.8575 289.0393 210.3373 2163.9688 154.6287 228.4113 157.0420 100.3878 179.8519 314.4871 37.3203



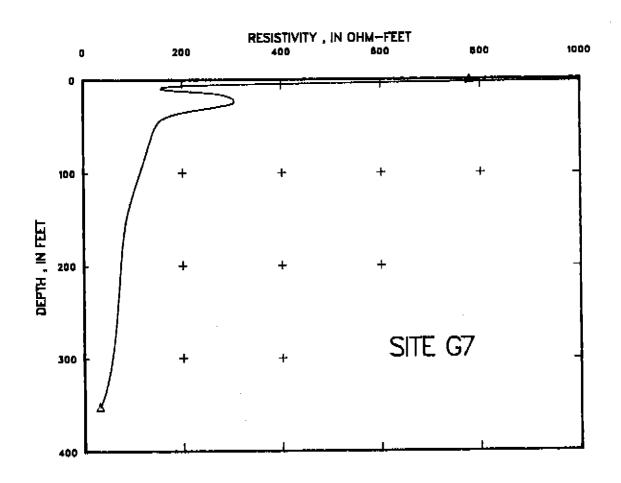
Field data, smoothed data, layer resistivity from smoothed data, and Cartesian graph of resistivity in relation to depth for site G6

Fiel	d data	Smoot	hed date	Laye	r resistivity	y from
	Apperent		Apparent		smoothed dat	
A-spacing (feet)	resistivity (ohm-feet)	A-specing (feet)	remistivity (chm-feet)	Thickness (feet)	Depth (feet)	Resistivity (chm-feet)
1.000	2,000,000	1.000	2,000.000	0.1000	0.1000	1,448.0679
2,000 3,000	2,449.000 2,763.000	2.000 3.000	2,449,000 2,763.000	0.0468 0.0687	0.1468 0.2154	1,459.4795 1,435.5539
4.000 5.000	2,512,000 1,397,000	4.000	2,512,000	0.1007	0.3182	1,380.0410
7.000	909.000	5.000 7.000	1,600,000 909,000	0.1479 0.2149	0.4840 0.6790	1,378,5334 1,674,6216
10.000 15.000	534.000 258.000	10,000 15,000	534.000 270.000	0.2812	0.9602	2,740.5073
20.000	237.000	20.000	215,000	0.7382 0.0719	1.6984 2.6703	5,339.2275 3,836,0464
30.000 40.000	170,000 174,000	30.000 40.000	170.000 155.000	0.9804 0.8141	3.6307 4.4448	2,072,6157 1,103,8018
50.000	174.000	50.000	150.000	1.2053	5.6501	469.1224
70.000 100.000	147,000 126,000	70.000 100.000	142.000 126.000	1.3859 3.1380	7.0380 10.1739	193.8703 173.9196
150,000 200,000	126,000	150.000	54.000	3.4059	13.5786	130,1941
200.000	126.000			5.6276 9.6672	19,2076 29,0748	60.9507 158.7873
				9.1088	38.1836	300.3411
				10.1301 27.7086	57,3137 85.0203	295.7901 123.9674



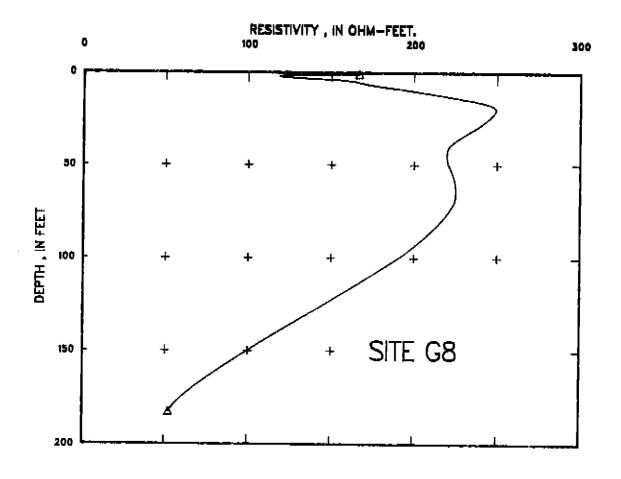
Field data, smoothed data, layer resistivity from smoothed data, and Cartesian graph of resistivity in relation to depth for site G7

FI-1	d data	Smoot)	hed data	Laye	r resistivit	
	Apparent	•	Apparent		amoothed dat	
A-specing	resistivity	A-apacing	resistivity	Thickness	Dapth	Restativity
(feet)	(ohm-feet)	(feet)	(chm-feet)	(feet)	(fest)	(ohm-feet)
1.000	440.000	1,000	440.000	0.1000	0,1000	286,3250
	843.000	2.000	843.000	0.0468	0.1488	291,036
2.000	1.067.000	3,000	1,067.000	0,0087	0.2154	283,0514
3.000		4.000	920.000	0.1006	0.3180	284,702
4.000	754.000		800,000	0.1477	0.4637	257.924
5,000	807.000	5.000	588,000	0,2135	0.6772	340,418
7.000	352,000	7,000		0,2327	0.9099	777,623
10.000	332,000	10.000	400.000	0.2275	1.1374	4.895.491
15,000	350.000	15.000	320.000		1.9441	1,681.489
20.000	395.000	20.000	255,000	0,8087		1,082.013
30.000	178.000	30,000	250,000	0,8837	2,9378	697.601
40.000	172,000	40.000	210.000	0.9718	3.8096	
50,000	185.000	50.000	200.000	1.6899	5.5995	373.2289
70.000	166.000	70.000	180,000	2,0785	7.6780	179.857
100.000	155.000	100.000	155,000	4,0977	11,7757	169.218
150.000	125.000	150.000	110,000	4,9858	15.7414	275.489
200,000	108,000	200.000	80.000	0.0053	28.7367	301.022
300.000	57.000	300.000	57.000	9.5541	38.2908	108.145
400,000	36,000	400,000	40.000	9,2150	45.5067	153.250
500.000	22,000	500,000	22.000	18,5007	64.1074	135,802
200.000	22,000	*****		28.2149	92.3224	118.033
				48.0850	138.4074	80.920
		•		45,1423	184.5497	75,788
				91,8792	275.4289	61,303
				75.6677	352.0966	30.175



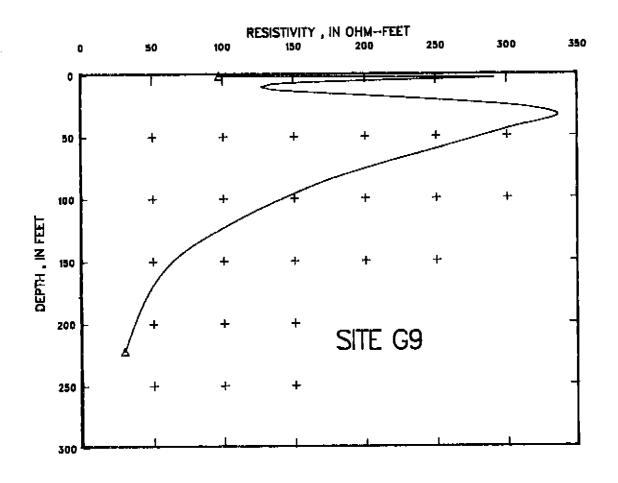
Field data, smoothed data, layer resistivity from smoothed data, and Cartesian graph of resistivity in relation to depth for site GB

Fiel	d data	Smoot	Smoothed data		Layer resistivity from		
	Apparent	<u> </u>	Apparent		smoothed dat		
A-spacing	resistivity	A-spacing	resistivity	Thickness	Depth	Resistivity	
(fest)	(ohm-feet)	(fest)	(ohm-feet)	(feet)	(feet)	(ohm-feet)	
1.000	178.000	1.000	179,000	0.1000	0.1000	206.6313	
2.000	151.000	2,000	151.000	0.0468	0.1458	202,0093	
3,000	121.000	3,000	140.000	0,0686	0.2154	212.8542	
4.000	151,000	4.000	148,000	0.1008	0.3162	211.6538	
5.000	148,000	5.000	148.000	0.1479	0.4641	207.4287	
7.000	157,000	7.000	157.000	0.2159	0.6810	194.8865	
10.000	170,000	10.000	170,000	0.3160	0.9969	186.4041	
15.000	188.000	15.000	188,000	0,9683	1.0652	120.7152	
20.000	197.000	20,000	197.000	0,9928	2.9580	124.9419	
30,000	213.000	30.000	213.000	0.0004			
40.000	215.000	40.000			3.8575	147.2321	
50.000	197,000		215,000	0.9934	4.9509	162.4887	
70.000		50,000	210.000	1.9796	6,8305	173,6740	
100,000	195.000	70.000	202,000	2.9371	0.8676	196,8007	
150,000	188.000	100,000	188.000	4.6193	14,6869	230,8302	
	188.000	150.000	145.000	4.8351	18,5220	248.9777	
200.000	108.000	200.000	108.000	0.8913	29.4133	237.9858	
300.000	54,000	300.000	70.000	9.0012	39.4044	221.3300	
400.000	50.000			9.9959	49.4004	220,3167	
				19.9866	69.3669	224,2911	
				29.8642	99.2511	191.9316	
				45,8840	145.1352	108.4780	
				37,4966	182.6317	52.4785	



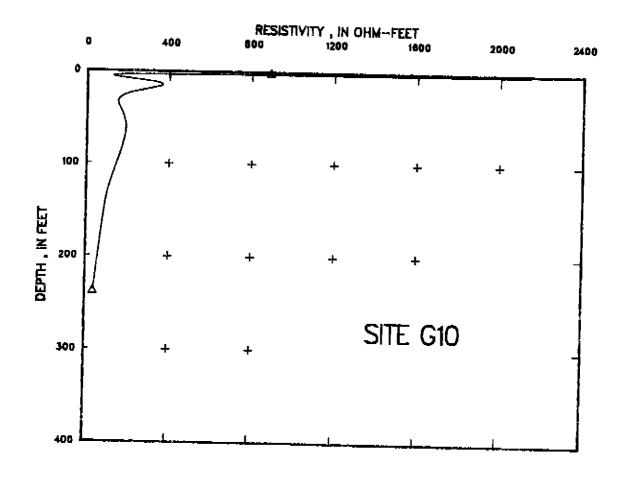
Field data, smoothed data, layer resistivity from smoothed data, and Cartesian graph of resistivity in relation to depth for site G9

Fiel	d data	Smoot	hed data	Laye	r resistivity emocthed data	from
A-spacing (feet)	Apparent resistivity (ohm-feet)	A-spacing (feet)	Apparent resistivity (ohm-feet)	Thickness (feet)	Depth (feet)	Resistivity (chm-feet)
1,000 2,000 3,000 4,000 5,000 10,000 15,000 20,000 40,000 50,000 100,000 150,000 200,000 300,000 400,000	179,000 133,000 151,000 161,000 188,000 151,000 161,000 175,000 179,000 210,000 222,000 224,000 214,000 188,000 121,000 126,000 43,000 19,000	1.000 2.000 3.000 4.000 7.000 10.000 15.000 20.000 30.000 40.000 70.000 100.000 150.000 200.000 300.000	179.000 133.000 151.000 170.000 188.000 160.000 175.000 179.000 210.000 224.000 224.000 214.000 168.000 121.000 85.000 43.000	0.0900 0,0421 0.0618 0.0607 0.1330 0.1954 0.2825 0.8435 0.7609 0.6256 1.7984 2.6373 4.4584 4.4085 8.0220 8.1441 6.8637 17.9855 26.3140 38.5662 35.1732 62.0340	0.0900 0.1321 0.1938 0.2846 0.4178 0.6130 0.6955 1.7388 2.8243 3.3852 4.2108 6.0082 6.6465 13.1028 17.5131 25.5334 33.6775 42.3412 80.3268 86.5407 126.2072 161.3802 223.4142	202.8428 201.1436 203.1411 209.1819 214.8438 205.5390 157.8016 98.0868 168.1128 265.8382 270.2738 134.7229 138.0196 198.6157 300.5228 338.9904 308.6392 242.242.4902 97.7109 57.0416 30.8773



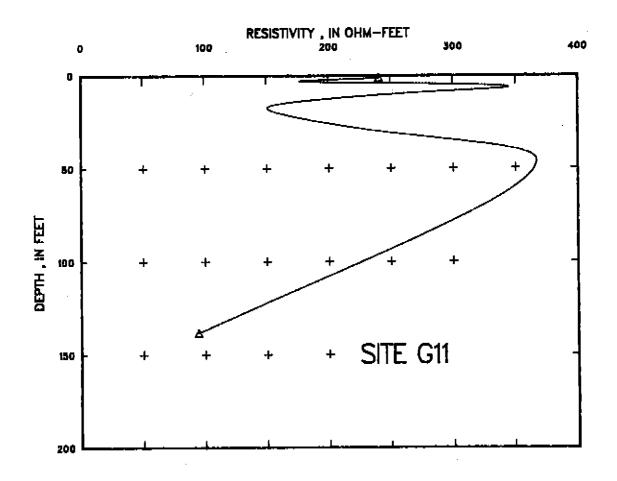
Field data, smoothed data, layer resistivity from smoothed data, and Cartesian graph of resistivity in relation to depth for site 610

Field data		Smoothed data		Layer resistivity from			
A	Apparent		Apparent	smoothed data			
A-spacing (feet)	resistivity (ohm-feet)	A-spacing (feet)	resistivity (ohm-feet)	Thickness (feet)	Depth (feet)	Resistivity (ohm-feet)	
1.000 2.000 3.000 4.000 5.000 7.000 10.000 15.000 20.000 40.000 50.000 70.000 150.000 200.000 200.000 300.000	754.000 879.000 1,087.000 954.000 578.000 440.000 314.000 251.000 226.000 201.000 187.000 163.000 121.000 72.000 54.000	1.000 2.000 3.000 4.000 5.000 10.000 15.000 20.000 50.000 70.000 150.000 200.000 300.000 400.000	754.000 1,000.000 1,067.000 900.000 650.000 440.000 320.000 280.000 225.000 201.000 197.000 182.000 163.000 121.000 90.000 54.000	0.0800 0.0421 0.0618 0.0907 0.1954 0.2710 0.6396 0.8629 0.7080 1.0410 1.8209 4.4812 4.4928 8.5319 8.780 8.6469 17.8986 26.8832 41.7247 40.0311 69.4126	0.0900 0.1321 0.1938 0.2846 0.4173 0.6127 0.6837 1.5233 2.3637 3.2467 3.9546 4.9957 6.8188 11.2779 15.7779 15.7779 24.3026 32.4806 41.1275 59.0261 85.6893 127.4140 167.4451 238.8577	812.048; 627.689; 627.499; 600.067; 553.837; 580.4546; 887.9296 2,139.5676 1,581.6337; 398.6586; 168.4347; 136.9646; 298.7372; 365.2726; 150.7925; 163.3585; 191.4367; 186.4367; 186.4367; 187.7389;	



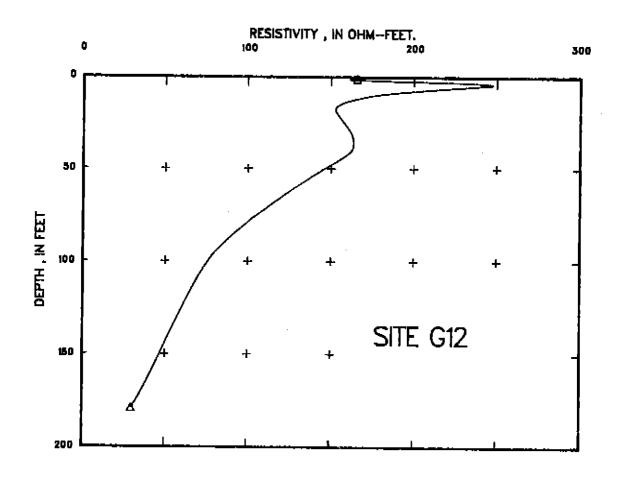
Field data, amouthed data, layer resistivity from amouthed data, and Cartesian graph of resistivity in relation to depth for site G11

Field data		Smoothed data		Layer resistivity from smoothed data		
A-spacing (feet)	Apperent resistivity (ohm-feet)	A-specing (feet)	Apparent resistivity (ohm-feet)	Thickness (feet)	Depth (feet)	Resistivity (ohm-feet)
1,000 2,000 3,000 4,000 5,000 10,000 15,000 20,000 40,000 50,000 100,000 150,000 150,000 200,000	09,000 251,000 191,000 208,000 238,000 231,000 233,000 221,000 231,000 251,000 251,000 251,000 261,000 261,000 261,000 261,000 261,000	1.000 2.000 3.000 4.000 5.000 7.000 10.000 20.000 30.000 40.000 50.000 70.000 100.000	178.000 210.000 200.000 205.000 210.000 239.000 251.000 229.000 220.000 240.000 240.000 245.000 245.000 245.000 245.000	0.1000 0.0468 0.0687 0.1078 0.1478 0.2134 0.3035 0.9981 0.9988 0.9219 1.8595 2.9091 4.8301 4.8650 8.8128 9.1573 9.2651 19.6478 29.6434	0.1000 0.1468 0.2154 0.3182 0.4840 0.6774 0.9810 1.9770 2.9770 3.9578 4.8793 9.7383 14.5685 19.4534 28.3236 47.7887 97.1798 137.9867	152,8554 151,5931 149,4987 149,4115 158,9987 192,0464 240,8788 209,9773 176,5120 233,5049 315,13340 254,3959 165,2095 157,2095 157,2095 234,2123 366,4702 386,4702 386,7465 235,7091 94,8287



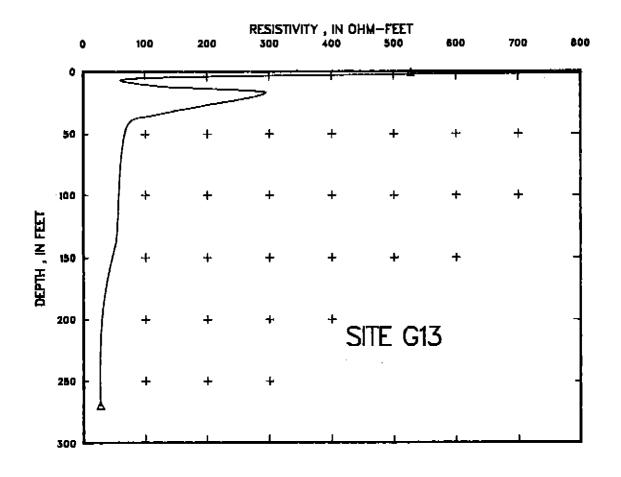
Field data, smoothed data, layer resistivity from smoothed data, and Cartesian graph of resistivity in relation to depth for site G12

Fiel	d data	Smoothed data		Layer resistivity from		
	Apparent		Apparent		smoothed dat	
A-spacing (feet)	resistivity (ohm-faet)	A-specing (feet)	resistivity (ohm-feet)	Thickness (feet)	Depth (feet)	Resistivity (chm-feet)
1,000	179.000	1,000	179,000	0,1000	0.1000	178,7192
2,000	179.000	2.000	179.000	0,0458	0.1468	178.9222
3.000	195.000	3.000	195.000	0.0687	0.2154	178,4815
4,000	197.000	4.000	197.000	0.1008	0.3162	179,9224
5,000	206.000	5.000	208.000	0.1477	0.4640	178,4568
7.000	207.000	7,000	207.000	0.2171	0.6810	173,6515
10.000	197.000	10,000	197.000	0.3183	0.0003	165,3484
15.000	188.000	15.000	188,000	0.9999	1.0002	177.0598
20.000	178.000	20.000	179.000	0.9785	2.9777	226,3464
30,000	167.000	30,000	167.000	0.8754	3,9530	245,8821
40.000	165.000	40.000	165.000	0.9900	4.9430	238,1562
50.000	153.000	50.000	153.000	2.0000	8.9430	210.7384
70.000	138.000	70,000	138.000	2.9608	9.9236	178.3802
100.000	117.000	100,000	104.000	4.9372	14,8607	155.1777
150.000	71.000	150,000	71.000	4.8641	18,8249	153.0901
200,000	63.000	200,000	48.000	9.8828	29.8076	161,5456
300,000	15.000	300.000	10.000	9,9926	39.8003	162.2162
				8.9328	40.7331	145.7839
				19,4306	69.1639	113.8530
				27.5855	96.7505	77.8086
				43.4551	140,2056	51,7388
				38.4810	178,6865	29,9074



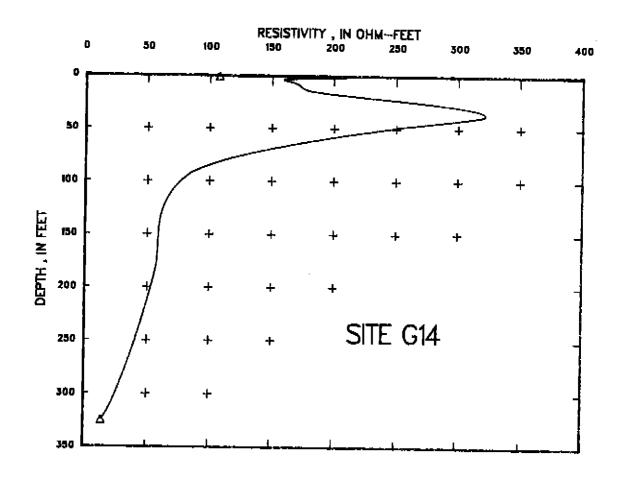
Field data, smoothed data, layer registivity from amouthed data, and Cartesian graph of resistivity in relation to depth for site G13

Field data		Smoothed data		Layer remistivity from smoothed data		
A-spacing (feet)	Apparent resistivity (ohm-feet)	A-spacing (fest)	Apparent resistivity (ohm-feet)	Thickness (feet)	Depth (feet)	Resistivity (ohm-feet)
1.000 2.000 3.000 4.000 5.000 10.000 15.000 20.000 40.000 50.000 150.000 200.000 300.000 400.000 500.000	296.000 395.000 377,000 385.000 341.000 168.000 148.000 153.000 153.000 154.000 121.000 81.000 57.000 50.000 38.000 36.000	1.000 2.000 3.000 4.000 5.000 7.000 10.000 15.000 30.000 40.000 150.000 150.000 200.000 200.000 300.000	298,000 395,000 400,000 385,000 341,000 188,000 148,000 149,000 149,000 121,000 75,000 57,000 48,000 38,000 36,000	0.1000 0.0458 0.0686 0.1007 0.1479 0.2085 0.2662 0.7543 0.9631 0.9665 0.8620 1.3327 2.0902 4.9750 4.2598 9.8348 9.3245 8.4925 44.9007 47.5587 43.8258 88.6722	0.1000 0.1468 0.2154 0.3161 0.6726 0.9187 1.6731 2.6581 3.6226 4.4646 5.7973 7.8875 12.8636 17.1286 17.1281 36.3827 44.6751 69.7758 137.3827 44.6751 69.7758	200.3131 201.0286 195.2088 187.3198 188.2275.9397 526.7261 789.0184 552.152 322.9040 182.1883 86.6573 82.0124 139.0850 294.4025 203.1331 105.7042 69.3124 57.4896 33.6577 27.2758



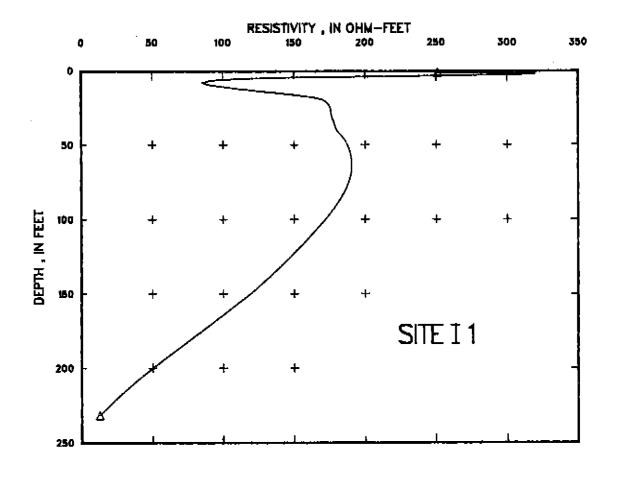
Field data, amouthed data, layer resistivity from smoothed data, and Cartesian graph of resistivity in relation to depth for site G14

Field data		Smoothed data		Layer resistivity from		
A-apaoing	Apparent resistivity	· · · · · · · · · · · · · · · · · · ·	Apparent		amouthed dat	
(feet)	(ohm-feet)	A-spacing (feet)	resistivity (ohm-feet)	Thickness (feat)	Depth (feet)	Resistïvit; (ohm-feet)
1.000 2.000 3.000 4.000 5.000 7.000 10.000 15.000 20.000 50.000 70.000 150.000 200.000 150.000 200.000 200.000	251,000 358,000 129,000 133,000 144,000 157,000 161,000 178,000 188,000 208,000 211,000 168,000 153,000 38,000 39,000 21,000	1.000 2.000 3.000 4.000 5.000 7.000 10.000 15.000 20.000 30.000 50.000 70.000 100.000 100.000 200.000 300.000	78.000 110.000 129.000 140.000 144.000 157.000 188.000 175.000 189.000 208.000 211.000 188.000 150.000 104.000 75.000 43.000 21.000	0.1000 0.0468 0.0686 0.1007 0.1478 0.2157 0.2804 0.7375 0.9848 0.9910 1.9782 2.9751 4.9593 4.8404 9.1166 9.3219 9.9563 19.3256 25.3564 41.7554 45.1510 84.1356 50.7247	0.1000 0.1458 0.2154 0.3161 0.46797 0.9601 1.8976 2.6247 3.6096 4.6008 8.5799 14.5142 19.3549 14.5142 19.3549 14.5142 19.3549 14.5142 19.3549 14.5142 19.3549 14.5142 19.3549 14.5142 19.3549 26.4713	58.8893 57,5033 56.8441 54.8235 53.4516 63.5546 107.2087 208.1540 179.7785 158.8757 158.86855 168.9545 172.3623 190.8922 218.7962 297.2535 319.9913 255.2668 158.0527 84.5680 60.3798 57.4286 37.0524



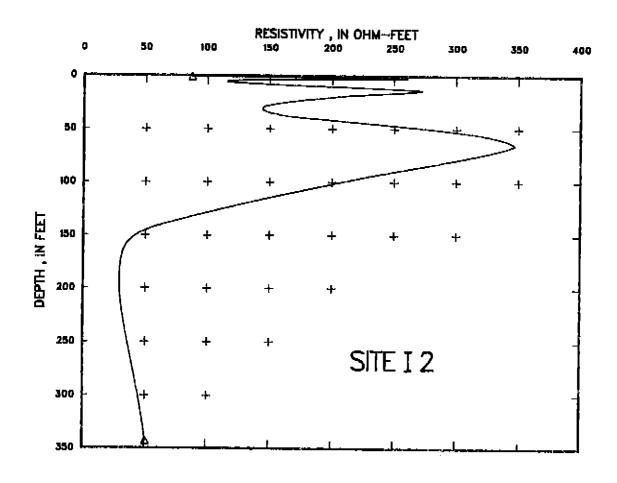
Field data, smoothed data, layer resistivity from smoothed data, and Cartesian graph of resistivity in relation to depth for site II

Fiel-	data	Smoothed data		Lay	Layer resistivity from		
	Apparent		Apparent		smoothed date		
A-spacing	resistivity	A-spacing	resistivity	Thickness	Depth	Resistivity	
(feet)	(ohm-feet)	(feet)	(ohm-feet)	(fest)	(feet)	(chm-feet)	
1,000	215.000	1.000	215.000	0,1000	0.1000	215.2641	
2,000	269.000	2.000	259.000	0.0468	0.1468	214,8258	
3,000	312,000	3.000	312,000	0,0587	0.2154	213,5501	
4.000	212,000	4,000	212,000	0.1008	0.3162	211.0088	
5.000	184,000	5,000	184.D00	0.1479	0.4641	210.2627	
7.000	151.000	7,000	151.000	0.2171	0.6812	219.4028	
10.000	135,000	10.000	135,000	0.3161	0.0972	251,0291	
15.000	148.000	15.000	140.000	0.9702	1,9674	319.2982	
20,000	144,000	20.000	144,000	0.8981	2.9665	261.9966	
30.000	159,000	30.000	152,000	0.9701	3.0366	189,3564	
40.000	151,000	40,000	151.000	0.9039	4.8404	128,9691	
50.000	166,000	50.000	166.000	1,7085	6.5489	90.9024	
70.000	163,000	70.000	172.000	2,7664	9,3153	69.4532	
100.000	170,000	100.000	170,000	4,8877	14.3131	131.8803	
150.000	181.000	150.000	161,000	4.9048	19.2180	169.8792	
200,000	126.000	200.000	126.000	9.8588	28.0768	178.1088	
300.000	38.000	300.000	51.000	9.9039	38,9807	180.0709	
400.000	19,000	400.000	19,000	9,8986	48.8794	187.2501	
400.000	10.000	400.000	20,000	19,8543	68.7337	190.1112	
				29.0994	98.7331	172.8443	
				48.7996	147.5327	121.8215	
				42,2477	189,7803	63.6680	
				41.3034	231,0836	12.9292	



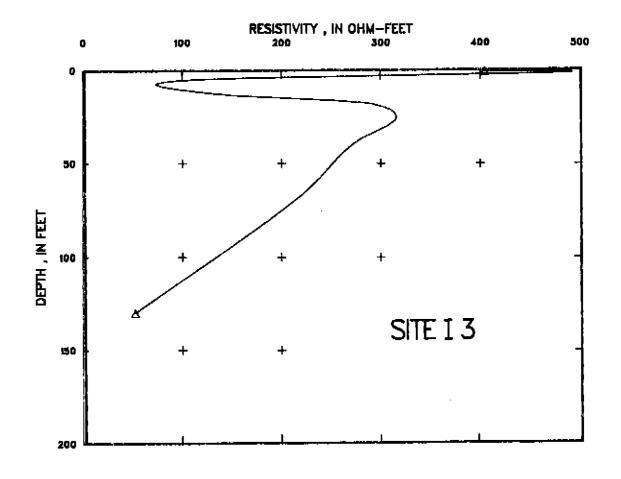
Field data, amouthed data, layer resistivity from amouthed data, and Cartesian graph of resistivity in relation to depth for site I2

Field data		Smoothed deta		Lav	er remistivity	r from
	Apparent		Apparent	20,	smoothed date	
A-spacing	resistivity	A-spacing	resistivity	Thickness	Depth	Resistivity
(feet)	(ohm-feet)	(feet)	(ohm-feat)	(feet)	(feet)	(chm-feet)
1,000	00.000	1,000	90.000	0.1000	0.1000	75 0500
2.000	117.000	2,000	117.000	0.0468	0.1000	75.3680
3.000	140.000	3,000	140,000	0.0687	0.1466	75.6263
4.000	154.000	4.000	154.000	0.1008		76,2206
5.000	152,000	5.000	152.000	0.1479	0.3162	75.6498
7.000	151,000	7.000	151.000		0.4641	72.7094
10.000	170,000	10.000	170.000	0,2171	0.6811	72.1252
15.000	188.000	15.000		0,3157	0.9668	87.2802
20,000	179.000		188,000	0.8158	1,8124	191.2654
30,000	176.000	20,000	178,000	0.8118	2,6242	260.0801
40.000	187.000	30,000	176,000	0.0077	3,6119	177.0500
50,000		40,000	187,000	0.9926	4,6045	130.3023
70.000	193,000	50.000	193.000	1.9736	6.5781	117.0150
	195.000	70.000	195.000	2,9579	9.5359	170.3257
100.000	179.000	100,000	179.000	4.4227	13.9586	272.2231
150.000	134.000	150,000	134.000	4,9409	18.8995	213.7278
200.000	90.000	200.000	90.000	9.6747	28.7742	145.7897
300,000	54.000	300.000	54.000	9.9983	38.7725	167.7522
400,000	50.000	400.000	32.000	9.3548	48.1274	257.4595
500,000	21.000	500.000	21.000	17,3973	65.5247	347.0820
				29.9883		
					95.5130	225.6112
				40.3728	135.8657	77.3883
				20,8295	165.6132	31.8056
				78,6420	245,4572	35.4077
				97.3390	342.7981	51,1337



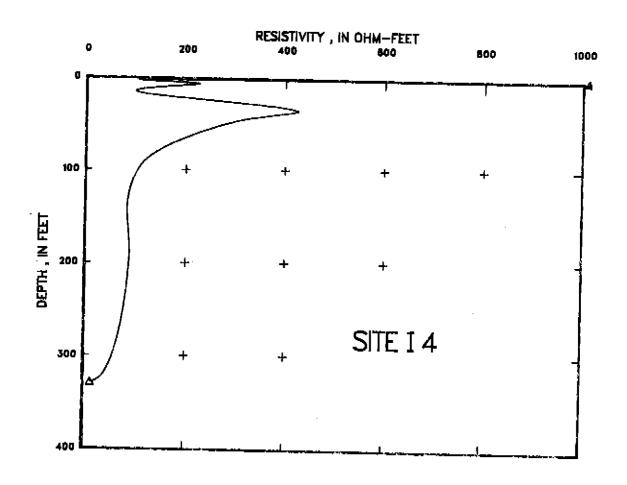
Field data, smoothed data, layer resistivity from smoothed data, and Cartesian graph of resistivity in relation to depth for site I3

Fisl	d data	Smooti	ned data	Laye	r resistivity	from
A-spacing (feet)	Apparent resistivity (ohm-feet)	A-spacing (feet)	Apperent resistivity (ohm-feet)	Thickness (feet)	nmoothed date Depth (feet)	Resistivity (ohm-feet)
1.000 2.000 3.000 4.000 5.000 7.000 10.000 15.000 20.000 40.000 50.000 70.000 100.000 200.000	332.000 341.000 349.000 273.000 274.000 176.000 170.000 148.000 197.000 201.000 208.000 197.000 185.000 186.000 104.000 50.000 50.000	1.000 2.000 3.000 4.000 5.000 7.000 10.000 20.000 30.000 70.000 100.000 150.000	332.000 380.000 349.000 305.000 285.000 200.000 170.000 148.000 201.000 201.000 208.000 195.000 104.000 50.000	0.1000 0.0468 0.0887 0.1079 0.1079 0.2184 0.3108 0.9859 0.9975 0.9349 0.8337 1.4866 2.5024 4.9985 4.2771 8.8838 9.6718 9.8258 19.8851 28.7694 35.0464	0.1000 0.1468 0.2154 0.3162 0.4641 0.6805 0.99572 2.9548 3.8897 4.7234 6.2101 8.7125 13.7110 17.9881 26.8819 36.5539 56.4683 95.2378	301.4785 298.9184 296.3993 293.3974 298.2797 329.3655 403.2961 485.6312 366.1035 225.0351 139.6573 84.1882 77.0993 151.6183 285.7523 313.3282 280.4760 256.5308 220.4069 146.0999



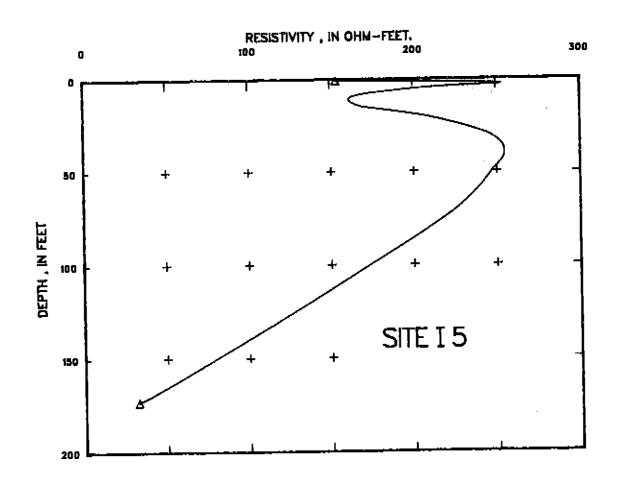
Field data, smoothed data, layer resistivity from smoothed data, and Cartesian graph of resistivity in relation to depth for site I4

Layer resistivity smoothed data ckness Depth	<u>.                                    </u>
ckness Depth	B1-41 14
foot) /fmat)	Resistivity
feet)         (feet)           .1000         0.1000           .0468         0.1468           .0686         0.2153           .1007         0.3161           .1421         0.4582           .1414         0.5998           .1749         0.7746           .8994         1.7740           .8213         2.5953           .6880         3.4632           .9823         6.4288           .9813         9.4101           .9766         14.0170           .9766         18.9936           .3021         27.2957           .8471         35.1429           .5408         44.6834           .8669         84.5504           .2284         91.7787           .3828         136.1615           .8884         .0500	(chm-fget)  176.9846 175.1946 164.753 164.7783 239.8765 599.6858 1,011.0112 368.6747 131.2820 113.7791 157.9993 227.8711 171.5218 101.6302 136.6552 318.4139 427.0281 317.1825 201.7108 115.3694 84.8029 91.2656
	9813 9.4101 8068 14.0170 9766 18.9936 3021 27.2957 8471 35.1429 5408 44.6834 8669 64.5504 2284 81.7787 3828 136.1615



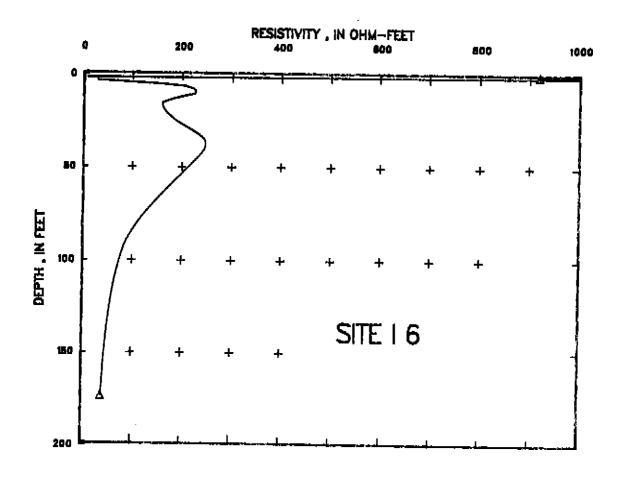
Field data, smoothed data, layer resistivity from smoothed data, and Cartesian arath of resistivity in relation to depth for site I3

Piel	d data	Smoot	hed data	Lay	r resistivity smoothed dete	TYOM
A-spacing (feet)	Apparent resistivity (ohm-feet)	A-spacing (feet)	Apparent resistivity (ohm-feet)	Thickness (feet)	Depth (feet)	Resistivit; (chm-feet)
1.000 2.000 3.000 4.000 5.000 7.000 10.000 15.000 20.000 40.000 50.000 100.000 150.000 200.000 40.000	135,000 179,000 199,000 201,000 207,000 175,000 187,000 202,000 212,000 215,000 215,000 215,000 215,000 30,000 30,000	1.000 2.000 3.000 4.000 7.000 10.000 15.000 20.000 30.000 50.000 100.000 150.000 200.000	135.000 178.000 199.000 201.000 202.000 207.000 179.000 197.000 202.000 212.000 215.000 245.000 148.000 108.000	0.1000 0.0488 0.0687 0.1008 0.1479 0.2171 0.3167 0.9591 0.8912 1.0000 1.9912 2.9733 4.9863 4.9663 9.7560 9.8151 9.9236 19.9236 19.9236 19.9236 19.9236 19.9236	0.1000 0.1465 0.2154 0.3162 0.4641 0.6812 0.9912 3.8923 4.8923 6.8835 6.8568 14.8430 19.8112 20.5571 39,3822 49,3058 69.3018 98.9344 142.9963 172.9785	135.0074 135.6888 135.4814 133.8011 131.5945 133.6277 153.185 222.2812 252.9218 230.1786 207.1863 161.6778 168.7070 205.3864 244.5243 264.6194 247.2016 226.4898 175.1986 92.9503 32.4996



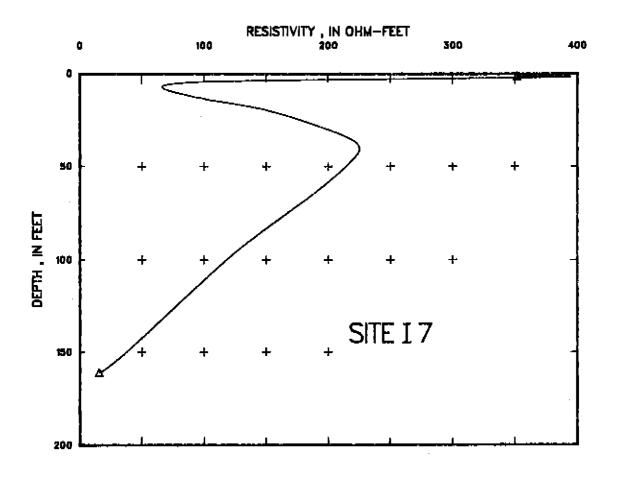
Field data, smoothed data, layer resistivity from smoothed data, and Cartesian graph of resistivity in relation to depth for site I6

Field data		Smoothed data Layer re		r resistivity from		
4	Apparent			smoothed deta		
A-spacing (feet)	resistivity (ohm-feet)	A-spacing (feet)	resistivity (ohm-feet)	Thickness (fact)	Depth (feet)	Resistivity
1,000 2,000 3,000 4,000 5,000 10,000 15,000 20,000 30,000 40,000 70,000 150,000 150,000 200,000 300,000	873.000 610.000 323.000 233.000 173.000 187.000 141.000 151.000 163.000 175.000 175.000 175.000 175.000 91.000 84.000 21.000	1,000 2,000 3,000 4,000 5,000 7,000 10,000 13,000 20,000 40,000 50,000 70,000 100,000 150,000 200,000	673,000 610,000 323,000 233,000 173,000 130,000 141,000 163,000 163,000 159,000 175,000 120,000 60,000 53,000	0.1000 0.0488 0.0685 0.1008 0.1479 0.2167 0.3042 0.9089 0.7048 0.1222 0.4601 1.1284 2.5825 4.2724 4.9823 9.8079 9.3179 9.7010 19.9060 26.8225 41.1515	0.1000 0.1468 0.2154 0.3161 0.4640 0.8850 1.9738 2.6785 2.6086 4.4072 6.9698 11.3424 26.1323 35.5042 16.3244 26.1323 35.5042 174.9337 133.0852	(obm-feet)  828,1338 833,0080 628,5172 814,1573 607,1487 608,3845 918,7955 879,5809 203,7928 13,8898 28,4278 28,4278 28,4278 28,4278 28,4278 28,421 163,6072 224,2314 159,0454 168,2346 243,2001 233,4124 161,3311 85,9227 52,4594



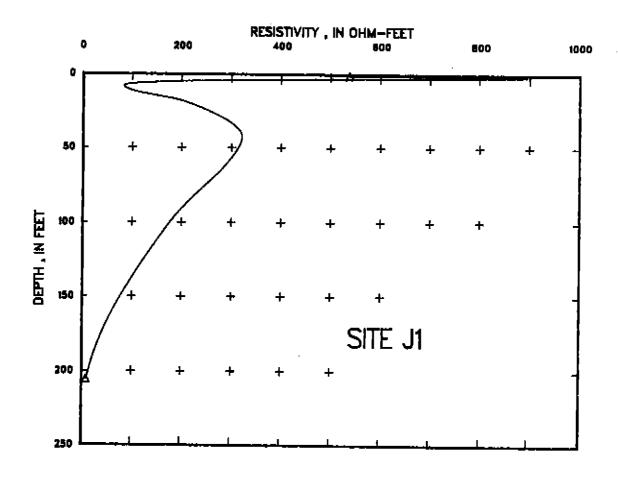
Field data, smoothed data, layer resistivity from smoothed data, and Cartesian graph of resistivity in relation to depth for site I7

Field	d date _	<u> </u>		r resistivity		
A-specing (feet)	Apparent resistivity (chm-feet)	A-spacing (feet)	Apparent resistivity (chm-feat)	Thickness (feet)	emoothed date Depth (feet)	Resistivity (ohm-feet)
1.000 2.000 3.000 4.000 5.000 10.000 15.000 20.000 40.000 50.000 100.000 150.000 200.000 150.000 200.000	260.000 287.000 248,000 208.000 179.000 1417.000 117.000 122.000 135.000 144.000 157.000 157.000 157.000 157.000 158.000 169.000 189.000 189.000	1.000 2.000 3.000 4.000 5.000 7.000 10.000 20.000 30.000 40.000 50.000 70.000 100.000 150.000 200.000	260.000 287.000 248.000 208.000 179.000 144.000 117.000 122.000 135.000 144.000 153.000 157.000 126.000 94.000 54.000	0.1000 0.0468 0.0687 0.1008 0.1479 0.2151 0.3048 0.9776 0.9775 0.8613 0.6103 1.6028 2.7369 4.0816 4.6524 9.2850 9.1867 9.5416 19.9197 29.3608 41.3360 23.3822	0.1000 0.1468 0.2154 0.3182 0.4641 0.6792 0.9840 1.9618 2.9371 3.9183 4.62314 8.9863 13.9589 16.8124 28.0773 37.2670 46.8086 66.7281 137.4250 160.7873	294.0481 292.0021 228.6439 228.79748 236.0360 273.7874 351.6837 369.8053 224.2357 132.3898 88.3081 67.5953 71.9339 105.0266 146.7822 191.6148 222.8733 218.4516 184.127 124.3163 57.7388 15.5428



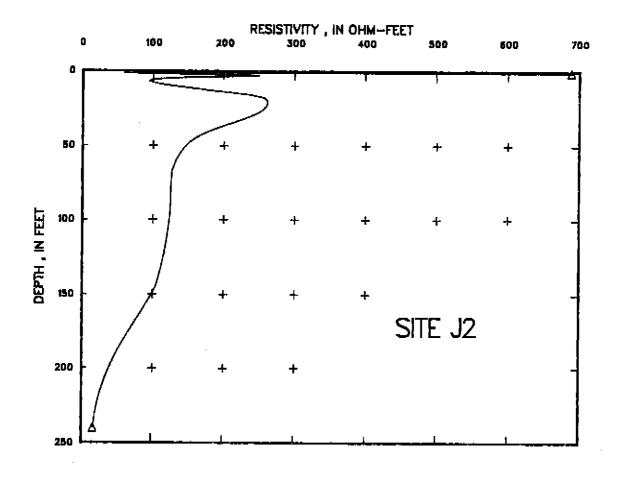
Field date, smoothed date, layer resistivity from smoothed date, and Certesian graph of resistivity in relation to depth for site J1

Field data		Smoothed data		Layer resistivity from		
A	Apparent	_	Apparent		emoothed dat	
A-spacing	resistivity	A-spacing	remistivity	Thickness	Depth	Resistivity
(fest)	(ohm-feet)	(feet)	(phm-feet)	(feet)	(feet)	(ohm-feet)
1.000	350.000	1,000	350,000	0.1000	0.1000	260.2188
2.000	487.000	2,000	467.000	0.0468	0.1468	257,2892
3,000	511.000	3.000	511,000	0.0888	0.2154	250.3469
4.000	467,000	4.000	457,000	0.1007	0.3161	243.4803
5.000	399.000	5,000	389,000	0.1479	0.4641	253.7296
7.000	314.000	7,000	314.000	0.2127	0.6767	323,5054
10,000	215.000	10.000	215,000	0.2735	0.9503	538,7291
15,000	175.000	15.000	175,000	0.7818	1.7321	892.8839
20,000	170,000	20.000	179,000	0.9791	2.7112	663.3136
30.000	188,000	30.000	188,000	0.9788	3.6900	412.6614
40,000	201.000	40,000	201.000	0.8883	4.5783	254,9310
50.000	215.000	50,000	215.000	1.4907	6,0690	134.9933
70.000	226.000	70.000	226.000	2,0870	8,1660	82,2166
100.000	197.000	100.000	197.000	4.6325	12,7985	112,6839
150.000	122.000	150.000	138,000	4.9522	17,7608	194,5821
200,000	113.000	200.000	100.000	9.4344	27.1952	285.8566
300,000	38.000	300.000	38,000	9,3119	36,5071	310.3425
400,000	18,000	400.000	19,000	9.5019	46,0090	318.4735
				19.8422	65.8512	276.7336
				29.4861	95.3373	187.2585
				43.3764	138.7137	97.4882
				33.5884	172,3131	42.9681
				33,3341	205,6472	9,5163



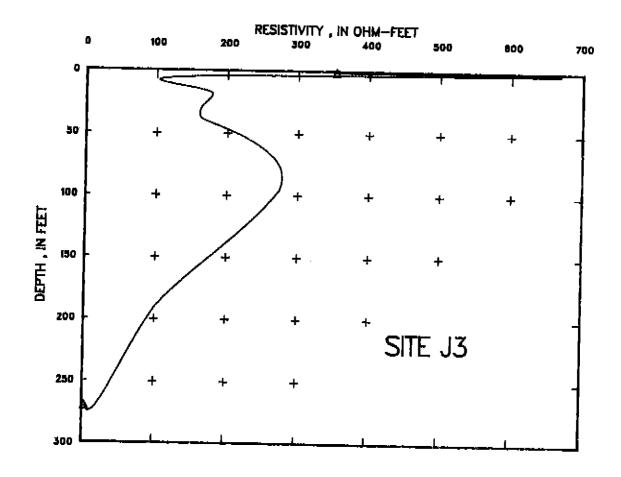
Field data, amouthed data, layer resistivity from amouthed data, and Cartesian araph of resistivity in relation to depth for site JZ

Field data		Smoothed data		Ļay	er resistivit	
_	Apparent		Apparent		smoothed dat	
A-spacing	resistivity	A-spacing	resistivity	Thickness	Depth	Resistivity
(feet)	(ohm-feet)	(feet)	(ohm-feet)	(feet)	(feat)	(chm-feet)
1.000	867.000	1.000	867.000	0,1000	0.1000	1,456.6526
2.000	322.000	2.000	322.000	0,0468	0.1468	1,440.6294
3.000	188.000	3.000	188.000	0,0687	0.2154	1,455.9087
4.000	251.000	4.000	170,000	0.1008	0.3162	1,495.1523
5.000	194.000	5,000	160.000	0.1478	0.4840	1,526.4116
7.000	139.000	7.000	149,000	0.2161	0.6802	1,308.5561
10,000	147.000	10,000	147.000	0.2863	0.9665	688,6439
15.000	160,000	15,000	160.000	0,4124	1.3789	89,5381
20.000	167.000	20.000	167.000	0,8077	2.1866	127.7948
30.000	180,000	30.000	180,000	0.9999	3.1864	248.6216
40.000	187.000	40.000	187.000	0.9668	4.1532	174.2288
50,000	175.000	50.000	175.000	1.7278	5,8810	101.5735
70.000	157.000	70.000	157.000	2.6172	8,6982	105,3090
100,000	178.000	100.000	138.000	4.9411	13,6393	185.3504
150,000	105.000	150.000	105.000	4.6350	18,2742	256.8293
200.000	84.000	200,000	78.000	9.6834	27.9576	249.4900
300,000	42.000	300,000	42.000	9.6648	37.9525	193.6867
400.000	28.000	400,000	28.000	9,8166	47.7691	151,6031
				19.3150	67.0842	126,5508
				29.4095	95.4937	123.5656
				48.5057	144.9994	103.7441
				41.3685	186.3878	52.7020
				53.7252	240.0930	16.5952



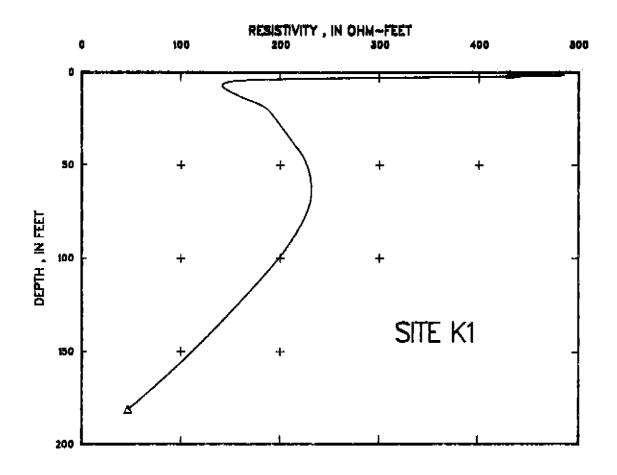
Field data, smoothed data, layer resistivity from smoothed data, and Cartesian graph of resistivity in relation to depth for site J3

Field	d data .	Smoothed data		Layer resistivity from		y from
	Apparent		Apperent		emoothed dat	
A-spacing	resistivity	A-spacing	resistivity	Thickness	Depth	Resistivity
(feet)	(ohm-feet)	(feet)	(ohm-feet)	(fest)	(feet)	(ohm-feet)
1.000	242,000	1.000	242.000	0.1000	0,1000	185,8984
2.000	377,000	2.000	377.000	0.0458	0.1468	186,6159
3.000	323,000	3.000	380.000	0,0667	0,2154	182,3679
4.000	359.000	4.000	358,000	0.1007	0.3161	175.1502
5.000	301.000	5,000	301,000	0.1479	0.4640	174.5514
7.000	232.000	7.000	232,000	0.2152	0.6792	210.5620
10,000	197.000	10,000	197,000	0.2798	0.9589	352.2631
15.000	175,000	15.000	165.000	0.7448	1.7037	668.3975
20.000	167,000	20.000	167.000	0.8687	2.6724	493,9185
30,000	164.000	30,000	164,000	0.9834	3.8558	306.2048
40.000	166.000	40,000	166.000	0.9088	4.5624	196,6377
50,000	175.000	50,000	175.000	1.6400	5.2024	123,3126
70.000	182.000	70,000	182.000	2.5888	8.7709	102,7873
100.000	197.000	100.000	197,000	4.9275	13.6985	142.7983
150.000	175,000	150,000	175,000	4.9961	18.6946	176.1938
200.000	126.000	200,000	130.000	0.0938	28.6884	164.3633
300.000	81.000	300,000	61.000	9.9944	38.6826	159,2056
400,000	72.000	400,000	48.000	9.8628	48.5456	204,1516
500,000	24.000	500,000	24.000	18.9410	67.4666	260,1722
		•		28,8624	96.3491	273,4898
				40.7641	146,1132	185.5273
				44,6326	180,7458	100.3632
				63,9529	254,6987	36.3517
				15.7777	270.4764	3.7604



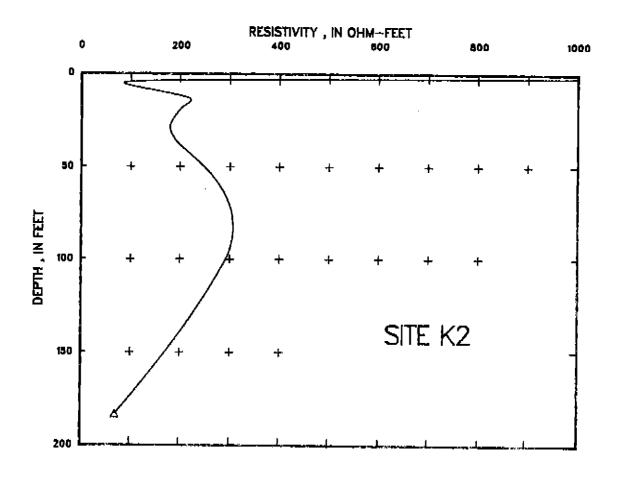
Field data, smoothed data, layer resistivity from smoothed data, and Certesian graph of resistivity in relation to depth for site K1

. Fiel	d data	Smoot	hed date	Lay	er resistivit; smoothed dat	
	Apparent		Apperent			
A-spacing	resistivity	A-specing	resistivity	Thickness	Depth	Resistivity
(feat)	(ohm-feet)	(fept)	(ohm-feet)	(feet)	(feet)	(chm-feet)
1.000	377.000	1.000	377,000	0.1000	0.1000	366.4792
2.000	395.000	2.000	395,000	0.0488	0.1458	356.6000
3.000	323.000	3.000	323,000	0.0887	0.2154	364.2285
4.000	291.000	4.000	285.000	0,1008	0.3182	360,3445
5.000	256.000	5.000	258.000	0,1479	0.4641	361,2380
7.000	220.000	7.000	220,000	0.2170	0.6811	379.1417
10.000	179.000	10.000	179.000	0.3160	0.0972	430.7668
15,000	186,000	15,000	174.000	0.8925	1.9898	459.5424
20.000	179.000	20,000	178,000	0.9751	2,9840	296.6999
30.000	178.000	30.000	178,000	0.9085	3.8734	193.7371
40.000	187.000	40.000	187.000	D.8886	4,7621	155.0587
50.000	188.000	50.000	188,000	1.8288	6.5909	141.5776
70,000	188,000	70.000	188.000	2,8860	9.4769	145,8565
100.000	188.000	100.000	175.000	4,9702	14.4471	164,7002
150.000	135,000	150.000	135.000	4.0000	10.4471	185,4859
200.000	00.000	200.000	80.000	0.0788	29.4238	200.8134
300.000	42.000	300.000	42.000	8.8443	39.3581	214,5608
		***************************************		9.9174	49.2855	225, 1413
				19,6740	89.1595	230.1724
				29.0812	99,1407	100.8985
				47.0195	146,1602	110.4167
				35,0973	181.2575	48.7725



Field data, smoothed data, layer resistivity from smoothed data, and Cartesian graph of resistivity in relation to depth for site K2

Fiel	d data	Smoot	hed data	Lary	er resistivit	y from
	Apparent		Apparent		smoothed dat	
A-spacing	resistivity	A-spacing	resistivity	Thickness	Depth	Resistivity
(fest)	(ohm-faet)	(feet)	(ohm-feet)	(feet)	(feet)	(ohun-feet)
1,000	628.000	1.000	528,000	0.1000	0.1000	526.7321
2.000	754.000	2,000	7.54.000	0.0468	0.1468	524.0051
3,000	819.000	3.000	519,000	0.0686	0.2154	511.2386
4.000	431.000	4.000	480,000	0.1007	0.3162	499.4077
5.000	386.000	5,000	386,000	0.1479	0.4841	522.3207
7.000	264,000	7.000	264.000	0.2125	0.8766	665.1329
10.000	187,000	10.000	197,000	0.2810	0.9575	1,032.0171
15.000	188,000	15.000	188.000	0,9378	1.8854	1,112,2656
20,000	197.000	20.000	197,000	0.9551	2.8506	533.7788
30.000	199,000	30,000	199,000	0.7598	3.6101	235.5486
40.000	201.000	40,000	201.000	0.8108	4.2200	121.8125
50.000	206,000	50.000	206.000	1,2316	5,4525	84.7916
70.000	207.000	70,000	207,000	2.7075	8,1500	128.9507
100.000	208.000	100.000	206,000	4.9965	13.1565	218.5891
150.000	188,000	150,000	188.000	4.9968	18,1533	202.7937
200,000	128,000	200.000	126.000	9,8450	28,0984	177,8188
300,000	83.000	300.000	63,000	0.8944	38,0927	107.8851
400.000	50.000		·	0.8513	47.8440	240.5844
				10,1201	67.0842	294.0115
				29,2600	98.3242	297.1729
				49.0817	145.4059	182.1125
				37.5874	182.0733	70,2053



Field data, amouthed data, layer resistivity from amouthed data, and Cartesian graph of resistivity in relation to depth for site K3

Field data		Smoot	Smoothed data		Layer resistivity fro	
	Apparent		Apparent		smoothed dat	
A-spacing	remistivity	A-spacing	resistivity	Thickness	Depth	Resistivit
(feet)	(ohm-feet)	(feet)	(chm-feet)	(feet)	(feet)	(ohm-feet)
1.000	287.000	1.000	287.000	0.1000	0,1000	256.0089
2.000	359.000	2,000	359.000	0.0468	0.1468	257.9568
3.000	296.000	3,000	325,000	0.0887	0,2154	258.3846
4,000	280.000	4.000	290,000	0.1008	0.3162	254,2061
5.000	269.000	5.000	269.000	0.1479	0.4841	245.6295
7,000	232.000	7.000	232,000	0,2171	0.6812	251.4341
10,000	215.000	10.000	210,000	0.3085	0.0007	338,7853
15.000	188,000	15.000	188.000	0.8837	1,6743	557.6954
20.000	179.000	20,000	179,000	0,9958	2.8701	333,1406
30.000	172.000	30.000	172.000	0,8987	3.7688	163.1658
40.000	169.000	40.000	169,000	0.8667	4.6355	140.058B
50.000	152,000	50.000	180.000	1.8769	6.5125	150,2068
70.000	151.000	70.000	151.000	2,9932	9.5057	201.8080
100.000	117.000	100.000	117,000	4.9833	14,4880	192.2827
150.000	81.000	150.000	81.000	4.8935	19,3825	152.2924
200.000	72.000	200.000	50.000	9,9171	29.2996	156.0915
300.000	19.000	300.000	19.000	9.8929	39.2925	186.2980
400.000	18.000	000.000	10.000	8,8808	49.2733	193.2671
400.000	10.000			19.9226	69.1958	163.1219
				28.5601	97.7559	109,6570
				41.9012	130,6571	59.0120
				32,0385	171,6956	25.5170

