### State of Vermont

Michael K. Smith Secretary of Administration

> Patrick Flood Commissioner, DAIL

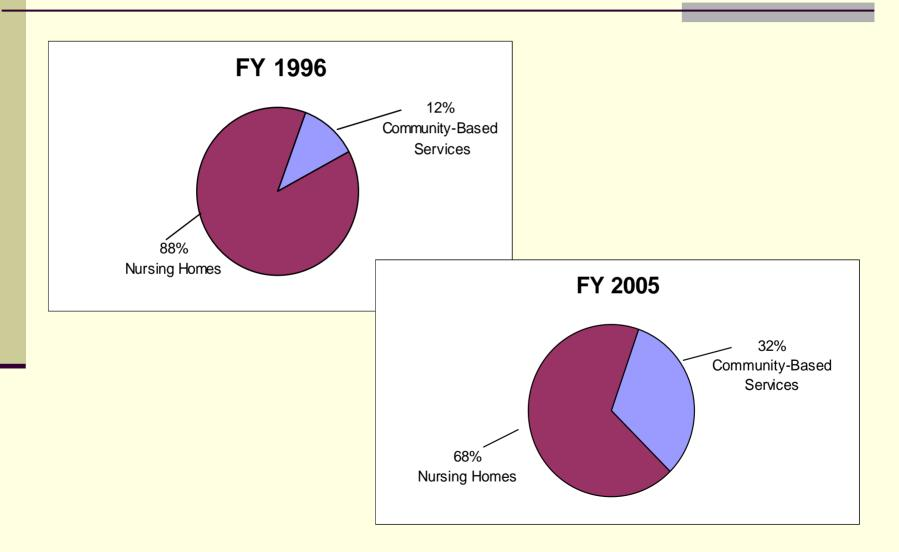


# Shifting the Balance Act 160

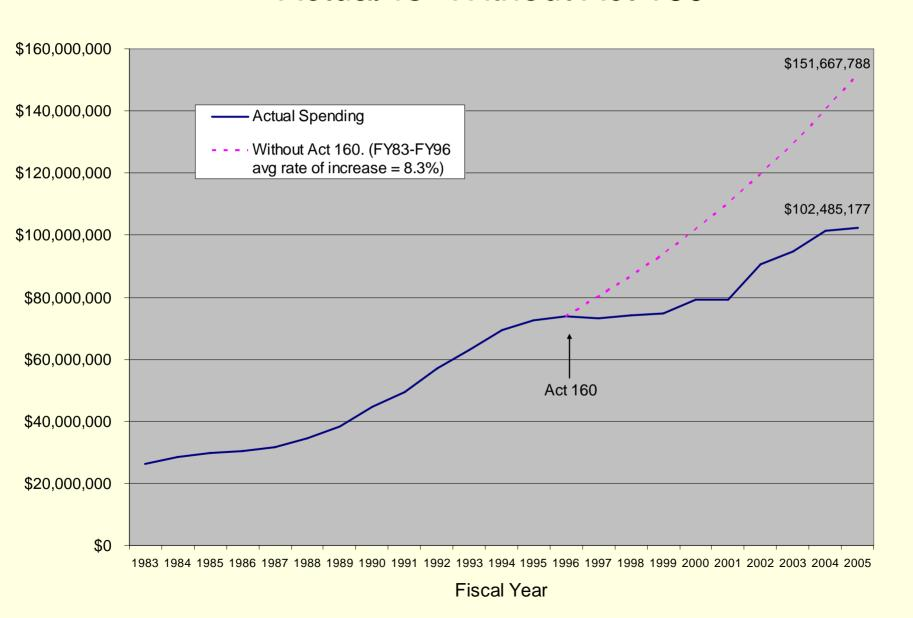
Vermont Department of Disabilities, Aging, and Independent Living

The reductions required in subsection (a) of this section shall be redirected in fiscal year 1997 to fund home and community-based services. For fiscal year 1998 and thereafter, the reductions required in subsection (a) of this section shall be redirected in that fiscal year to fund both home community-based services and programs designed to reduce the number of nursing home beds. Any general funds that are redirected but not spent during any fiscal year shall be transferred to the long-term care special administration fund which is hereby created.

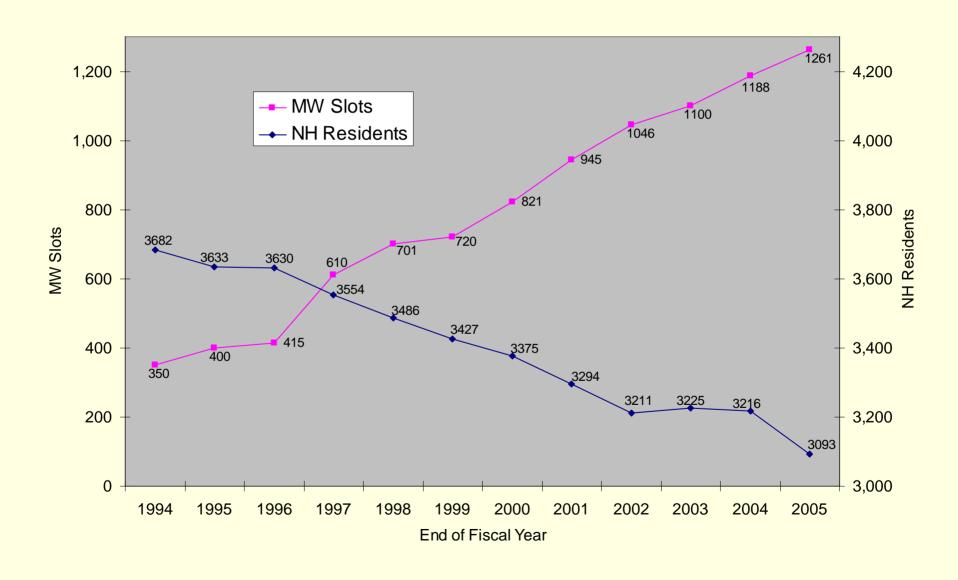
## Public Expenditures for Long Term Care



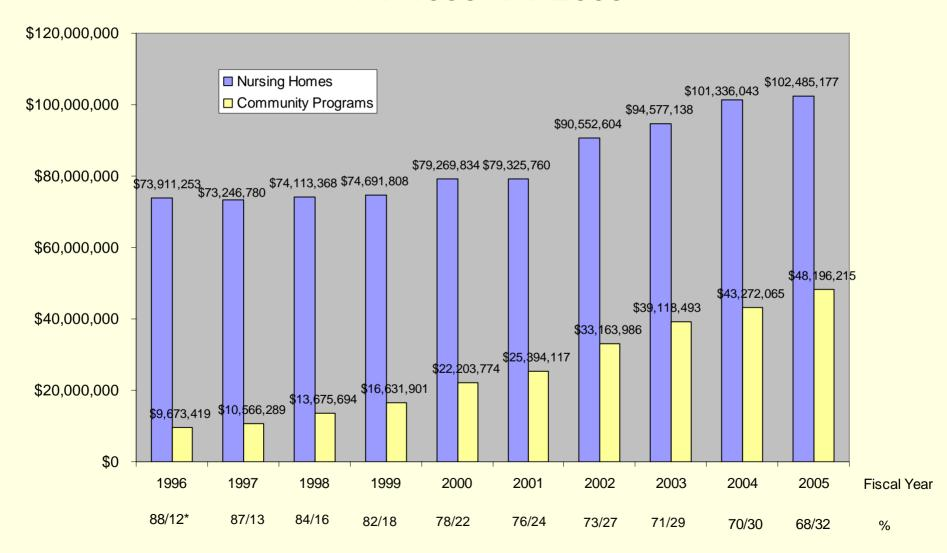
# Nursing Home Medicaid Expenditures Actual vs "Without Act 160" \*



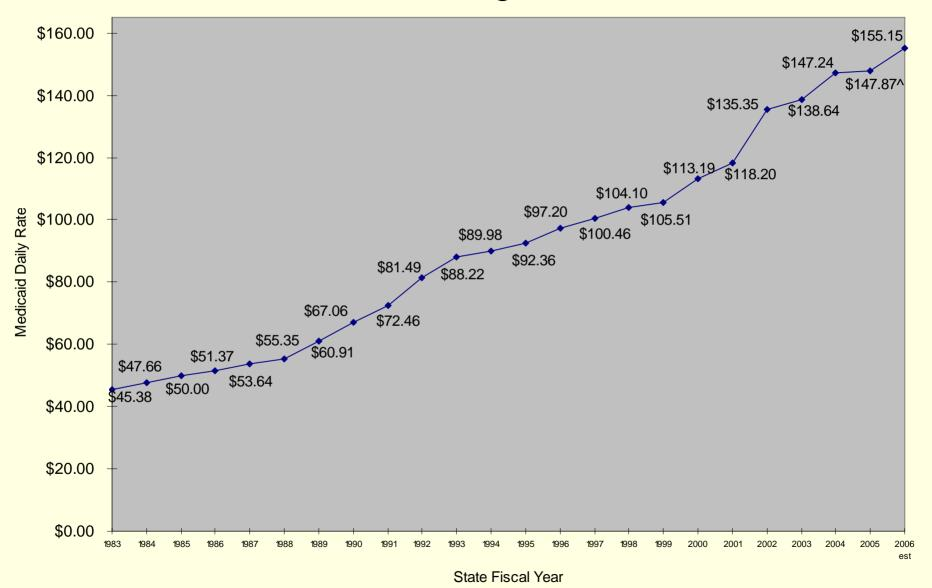
#### Decline in Vermont's Nursing Home Residents vs Growth in H&CB\* Medicaid Waiver Slots



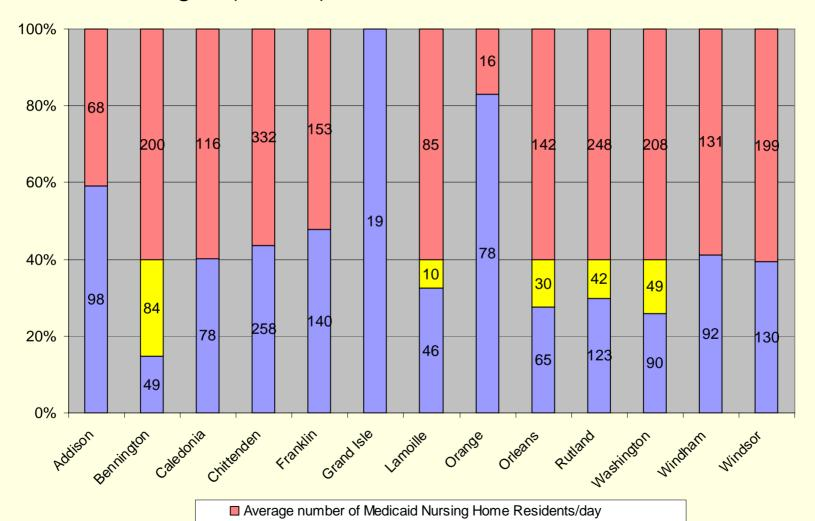
# Comparison of Public Expenditures for Nursing Homes and Home & Community-Based Programs FY 1996--FY 2005



# Average Medicaid Daily Rate\* for VT Nursing Home Beds

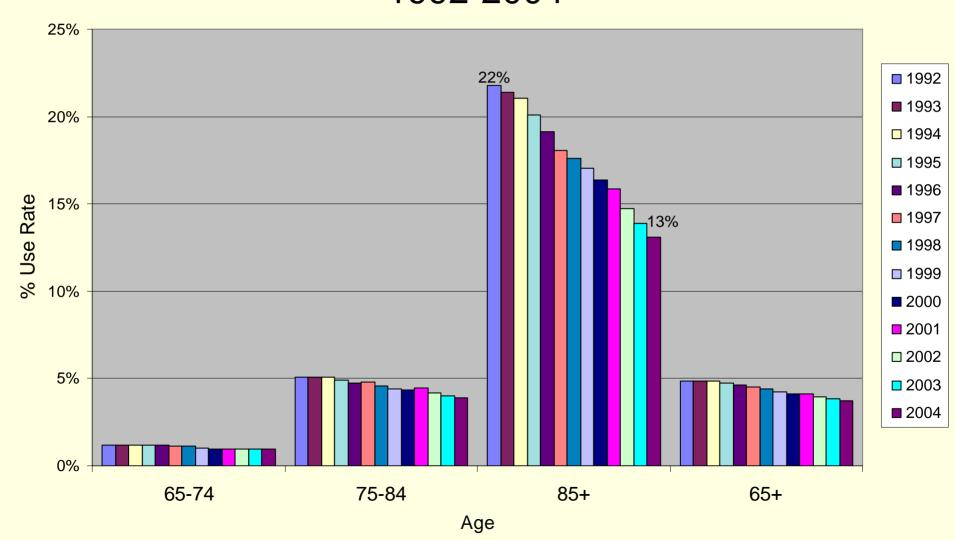


# Medicaid *Choices for Care:* Nursing Home Residents and Home & Community-Based Participants--March 2006 Changes (Yellow) Needed to Achieve 60/40 Balance



□ Nursing Home Resident Reductions or HCBS Participant Increases
 □ HCBS (Home & Community Based Services) "Active" Participants

# Percent of Vermont Elders Residing in Nursing Homes--By Age 1992-2004



# Saving a Nursing Home

#### Problem:

- 120 beds
- 30-40 empty beds
- Losing \$500,000 per year
- Needed some, not all of the beds

#### What We Did:

- Right size to 80 beds
- Increase rate to cover fixed costs
- Used some savings for additional slots
- Home is fine, 98% full and making a small profit

# Vermont's 1115 Long-Term Care Waiver Proposal

Choices for Care

## "Services Consumers Prefer"

# Goals for this Proposal

- Provide choice and equal access
- Serve more people
- Manage the costs of long term care
- Improve the system
- Create a balanced system
- Prevention

# Keys to Success

- Expand, but manage entitlement to both nursing home care and home-based care
- Give consumers choice and equal access
- Serve more people as funds become available

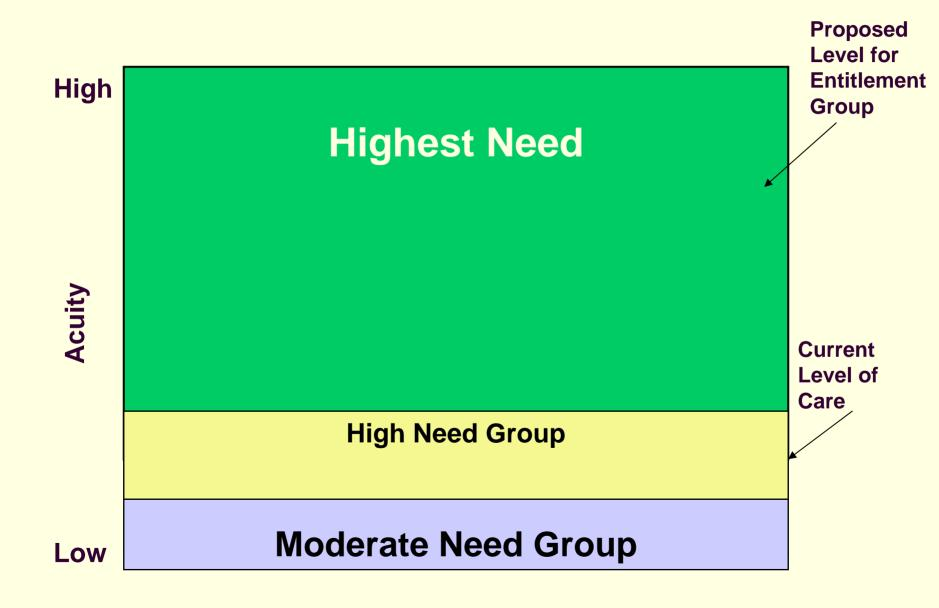
### **EXISTING SYSTEM**

High **Nursing Home Home & Community-Based Waiver Enhanced Residential Care Waiver** Acuity **Not Nursing Home Level of Care** 

Eligibility threshold


Low

#### 1115 ELIGIBILITY




### **EXISTING SYSTEM**

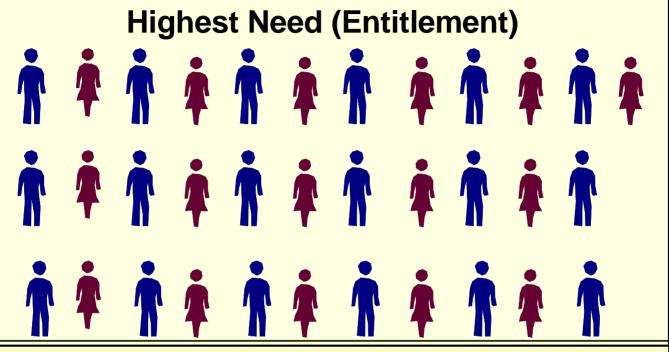
Nursing Home Entitlement 2200



Waiver Services
1200 Eligible but not Entitled



#### 1115 PROPOSAL



**High Need Group** 



**Moderate Need Group** 



# Important Elements

- Increase Public Information
- Increase Quality Assurance
- Community Ombudsman
- Cash and Counseling

# Important Elements

- Preventive services for Moderate Needs Group
- Expand Resource Limit to \$10,000 for homebased care – with cost sharing
- Promote Long-Term Care Insurance

#### **Demonstration Elements**

- Predictors of Institutional Placement?
- Cost Effectiveness?
- Prevention and delay of institutional care?
- Improved customer satisfaction

#### Demonstration Elements

- Improved service array and system capacity?
- Impact on nursing home acuity and census?
- Impact of educational programs?

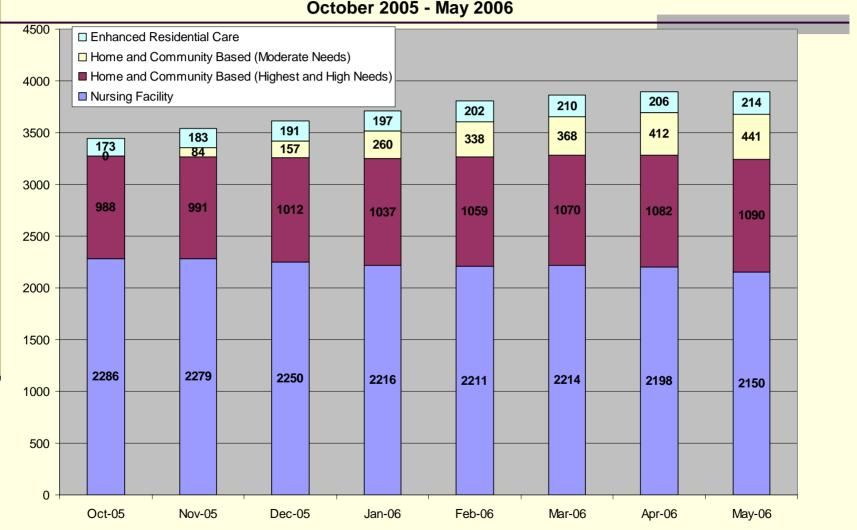
# **Budget Neutrality**

#### 7.28% Annual Growth

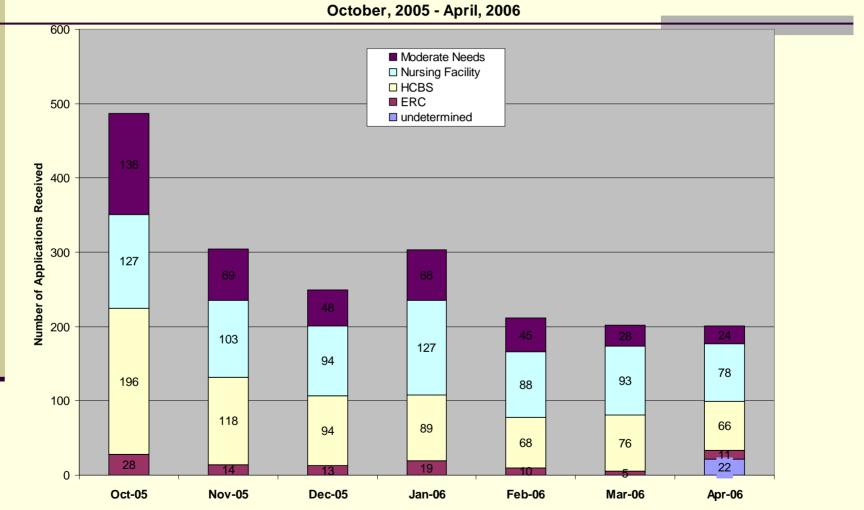
Inflation

Case Load

#### Choices for Care: Total Number of Enrolled Participants October 2005 - May 2006



#### Choices for Care Applications Received by Month, by Service Program October, 2005 - April, 2006



Choices for Care: Average Monthly Costs of Approved Plans of Care
October, 2005 - May, 2006

