## **ACS 2005 Summary File: Technical Documentation Prototype**

American Community Survey Office U.S. Census Bureau

## TABLE OF CONTENTS

## **CHAPTERS**

1	Abstract	. 3
2	How to Use the ACS Summary File	. 9
3	Subject Locator	
4	Summary Level Sequence Chart	
5	List of Detailed Tables	
6	Data Dictionary	
7	Accuracy of the Data	
8	User Updates	
AI A	ACS Geographic Terms and Concepts	. 71
В	Subject Definitions	
C	Data Collection and Processing Procedures	
D	Questionnaire	
Е	Data Products and User Assistance	
F	<u>Maps</u>	
G	Code Lists	80
Η	Examples of Standard Error Calculations	81
т .	Sample SAS Programs	0.4

#### **CONTENTS**

Citation
Type of File
Subject Content
Geographic Content
Document Overview
User Updates

#### **CITATION**

U.S. Census Bureau, American Community Survey 2005 Summary File: Technical Documentation.

#### TYPE OF FILE

Summary statistics.

#### SUBJECT CONTENT

The American Community Survey (ACS) is the largest household survey in the United States, with an annual sample size of about 3 million addresses. Every year the ACS supports the release of single-year estimates for geographic areas with populations of 65,000 or more.

This release of the American Community Survey Summary File (ACS-SF) is a prototype using the 2005 detailed tables (a.k.a. "base tables"). The Census Bureau ACS programming staff plans to begin implementation of the production summary file series no later than December 2007. This prototype of the ACS-SF is meant to provide data users with an early version of the ACS-SF. We encourage data users to provide comments on this prototype to help us design and implement the full version of the ACS-SF. Please send any comments you have via email to: <a href="mailto:nicholas.m.spanos@census.gov">nicholas.m.spanos@census.gov</a>. Throughout 2007 we may issue updates and corrections to this prototype ACS-SF. We will keep users aware of these updates via the <a href="mailto:ACS-Alert">ACS-Alert</a> from the ACS website: <a href="mailto:www.census.gov/acs/www">www.census.gov/acs/www</a>.

The ACS-SF contains the sample data, which is information about the characteristics of local communities compiled from the questions asked of a sample of people and housing units. The topics listed below are covered by the ACS and focus on demographic, social, housing, and economic characteristics and cover a broad spectrum of geographic areas in the United States and Puerto Rico.

#### Demographic:

0	Sex	o Age
0	Households by type	o Race
0	Relationship	o Hispanic origin

#### Social:

0	School enrollment	Educational attain	nment
0	Fertility	Residence one ye	ar ago
0	Veteran status	Disability status	
0	U.S. citizenship status	Language spoken	at home
0	Martial status	Place of birth	
0	Year of entry	Ancestry	
0	Grandparents caring for children	World region of b	oirth of foreign born

#### **Economic:**

0	Employment status	o Commuting to work
0	Class of worker	<ul> <li>Income and benefits</li> </ul>
0	Industry	o Occupation
0	Poverty status	

#### Housing:

0	Housing occupancy	0	Housing tenure
0	Units in structure	0	Year structure built
0	Number of rooms	0	Number of bedrooms
0	House heating fuel	0	Housing value
0	Occupants per room	0	Vehicles available
0	Mortgage status and costs	0	Utility cost
0	Year householder moved into unit	0	Gross rent

The statistics produced from the ACS describe the characteristics of population and housing in the United States and Puerto Rico. The Census Bureau uses the data collected by the ACS to create estimates and variances, which are termed statistics, for these characteristics. The ACS releases statistics in several forms – totals, proportions, percentages, means, medians, averages, and ratios. There are three sets of data files in identical format with one field per estimate. One file contains the estimates, another file contains the standard errors, and the third file contains the margin of error.

The ACS-SF contains a total of 1207 unique detailed tables (a.k.a. "base tables"). Of these tables, ID's beginning with the letter "C" are collapsed versions of tables (i.e. these tables have fewer detailed cells). These detailed tables include both U.S. and Puerto Rico population and housing characteristics for the housing unit population and for a limited

list of race and Hispanic or Latino groups. Population and housing items may be cross-tabulated. Selected aggregates and medians are also provided. A complete listing of subjects in this file is found in the section, "Subject Locator".

#### **GEOGRAPHIC CONTENT**

The ACS Summary File includes all detailed tables for all geographies published by the 2005 ACS. The main directory of the ACS-Summary File's FTP server (<a href="ftp://www2.census.gov/acs/summaryfile">ftp://www2.census.gov/acs/summaryfile</a>) contains documentation on using the ACS-SF and 54 subdirectories, for the United States, the 50 states, the District of Columbia, and Puerto Rico. The tables are identical for all files, but the geographic coverage differs.

This abstract lists the most frequently accessed geographic levels. The "Summary Level Sequence Chart" section outlines the hierarchical and inventory geographic summaries in their entirety. Two summary level sequence charts are provided: one for the state files and one for the final national file.

#### State Files

ACS-SF for states, the District of Columbia, and Puerto Rico provides data for these areas:

- State
- o County
- o County subdivision
- o Place

ACS-SF for states also has inventory (complete) summaries for the following geographic areas:

- o State
- County
- o Place
- o Congressional district (109<sup>th</sup> Congress)
- o Public Use Microdata Area (PUMA)

#### **National Files**

The ACS-SF national file provides summary data for the entire United States. The file structure includes, but is not limited to, the following geographic entities:

- United States
- o Region
- Division
- o State
- o County
- o County subdivision
- o Place

- o Metropolitan statistical area
- Combined statistical area
- o New England City and Town Area (NECTA)
- o Urban area
- o Congressional district (109<sup>th</sup> Congress)
- o Public Use Microdata Area (PUMA)

#### **DOCUMENT OVERVIEW**

A brief summary of the chapters in the documentation is listed below:

- 1. <u>Chapter 1: Abstract</u> contains an overview of the American Community Survey (ACS) and how to use the ACS Summary File technical documentation.
- 2. <u>Chapter 2: How to Use the Summary File</u> gives users the background information on the data tables. It also describes the naming conventions on the table names, and it gives a brief summary of the geographies.
- 3. <u>Chapter 3: Subject Locator</u> is an index designed to help users quickly identify the tables in the summary file. This index is arranged in alphabetical order by the name of a subject.
- 4. <u>Chapter 4: Summary Level Sequence Chart</u> has a detailed list on the geographies and their summary level. The summary level is a three-character code that the ACS uses for identifications on geographies. The summary level is used in the production of the ACS data.
- 5. <u>Chapter 5: List of Detailed Tables</u> contains information on the file identification, the table's identification number, title of the table, how many cells are the table, the start position for the table, and the sequence numbers.
- 6. <u>Chapter 6: Data Dictionary</u> includes the table shells. A table shell is an overview of the table including the table identification, the title, and the stubs (label for the rows).
- 7. <u>Chapter 7: Accuracy of the Data</u> provides data users with a basic understanding of the sample design, estimation methodology, and accuracy of the data.
- 8. <u>Chapter 8: User Updates</u> informs data users about corrections, errata, and related information. Users can find unique characteristics, changes, or corrections associated with the data. American Community Survey Notes and Errata, which contain user updates for individual files, are located on <a href="http://www.census.gov/acs/www/UseData/Errata.htm">http://www.census.gov/acs/www/UseData/Errata.htm</a>.

Additional reference materials can be found in the appendices of this document:

- A. Appendix A gives a brief explanation of the Census Bureau's common terms as well as details on specific geographic areas presented in the American Community Survey data products. Information on American Community Survey geographic terms and concepts can be found in Appendix A.
- B. Appendix B identifies and defines 53 population variables, and 42 housing variables to help users understand the results of the American Community Survey. These definitions include information on how the data were collected and how they are presented in data products. Subject definitions can be found in Appendix B
- C. <u>Appendix C</u> gives an overview on American Community Survey's collection methods and procedures. Data Collection and Processing Procedures are located in Appendix C.
- D. The ACS questionnaire is in Appendix D.
- E. Information on data products and user assistance can be found in Appendix E.
- F. Appendix F contains maps of areas published by the 2005 ACS for the "nation", "counties and places", "PUMAs", "Core Based Statistical Areas", "the 108th Congressional District", and "the 109th Congressional District".
- G. <u>Appendix G</u> contains ACS code lists for "Ancestry", "Hispanic Origin", "Industry", "Language", "Occupation", "Place of Birth, Migration, and Place of Work", "Race", and "State".
- H. <u>Appendix H</u> consists of the document "Examples of Standard Error Calculations" which contains examples based on the real data to demonstrate the use of the formulas referenced in the Accuracy of the Data Document in Chapter 7.
- I. FTP documentations can be found in <u>Appendix I</u>. The documents also include the ReadMe file and sample SAS programs.

#### **USER UPDATES**

The section on User Updates informs data users about corrections, errata, and related explanatory information. These updates provide information about unique characteristics, changes, or corrections. However, sometimes this information becomes available too late to be reflected in the tables or related documentation. American Community Survey user updates are available on the Census Bureau's Internet site at <a href="http://www.census.gov/acs/www/UseData/Errata.htm">http://www.census.gov/acs/www/UseData/Errata.htm</a>. Users also can register to receive user updates by e-mail by contacting Customer Services Center, Marketing Services Office, U.S. Census Bureau on 301-763-INFO (<a href="webmaster@census.gov">webmaster@census.gov</a>).

A problem was recently discovered in the collection of the 2005 travel time to work data for Coweta County, Georgia. No other characteristics appear to have been affected. The data tables containing travel time estimates for Coweta County have been removed or altered on the American FactFinder. A excel <u>spreadsheet file</u> will contain the list of all affected tables along with a description of the action taken for each table. For each table, an explanatory note is provided for the users. This problem is currently under review and users will be notified as soon as corrected data are available.

As stated earlier, this summary file is a prototype and we welcome any user comments or suggestions. Please send any comments or suggestions you have via email to: nicholas.m.spanos@census.gov.

## **Chapter 2 How to Use the ACS Summary File**

#### **CONTENTS**

INTRODUCTION	9
DATA FORMAT AND ACCESS TOOLS	9
FILE NAMING CONVENTIONS	10
Figure 2.1 Zip File Naming Convention Example	11
Figure 2.2 ASCII File Naming Convention Example	11
READING THE GEOGRAPHIC HEADER RECORD	11
Table 2.1 Geographic Header Record for the ACS Summary File	12
GEOGRAPHIC HIERARCHY PRIMER	13
Figure 2.3 Hierarchy of ACS Geographic Entities	13
RECORD IDENTIFICATION	14
Figure 2.4 Linking Geographic Header File to the Data Files	14
DATA STRUCTURE AND SEGMENTATION	15
Figure 2.5 Contents in an ACS Summary File Overview	15

#### **INTRODUCTION**

"How to Use the ACS Summary File" is intended to be used as a guide for data users to the American Community Survey (ACS) summary file and the documentation. New users should review this chapter before using the ACS Summary File.

#### **DATA FORMAT AND ACCESS TOOLS**

All ACS Summary File (ACS-SF) are available in the .zip format, which is a compressed format to reduce the file size. Users can download the .zip files through the File Transfer Protocol (FTP) from the American Community Survey FTP site located at URL: <a href="mailto:ftp://www2.census.gov/acs/summaryfile/">ftp://www2.census.gov/acs/summaryfile/</a>. The ACS-SF will need to be unzipped before they can be read. There are many free file extraction tools available on the World Wide Web. Users may perform keyword searches on search engines to see what is available. Before installing the software, be sure to check for the system requirements and select the appropriate download. Most file extraction tools also have tutorials available to guide users on how to use the software. Generally, users will find the tutorial for a particular tool through the website that offers the download.

Many operating systems today also have file extraction tools readily available in the software. In this case, users may use the extraction tool that comes with the operating system, and to find out how to unzip files in an operating system, users can perform a web search or visit the operating system's official website.

The FTP site has 54 directories for the data, which include the United States, the 50 states, Washington D.C., Puerto Rico, and example SAS programs. In each directory, there is a geography file for the selected area, and the .zip files are then organized by the geographies. For the user's convenience, if users want the .zip files for all the geographies under a particular directory, the file all\_<state/dc/pr/us>.zip contains all the files in the directory. This allows the users to save time and not have to download each individual file.

After unzipping the ACS-SF, three ASCII (plain text) files are available, of which one file is for the estimates, one is for the margins of error and the last one is for the standard errors. Each ACS-SF includes detailed tables for all of the geographics published in 2005 and a geographic header record file in a fixed field; the geographic header record file's data portion includes a geographic link in the comma-delimited format. For more information on the files and their purposes refer to the <a href="README"><u>README</u></a> file in the main directory on the FTP site.

#### **FILE NAMING CONVENTIONS**

The .zip file names for all of the geographic header files follow a predefined structure. For the ACS-SF, all geography header files are named <state abbreviation>geo.2005-1y<r>. The state abbreviation is the United States Postal Service (USPS) two-character abbreviation for the state. The geo field includes a 7-character geographic sequence, of which the first three characters are always "000" and the last four characters increment from 0001~0150. The "r" indicates the release time period of the product. The "r" field is only used after the initial file release, and any subsequent releases, the "r" field is replaced by an alpha sequence letter (a, b, etc.). The extension .2005-1yr is used for both the state files and the national file, for single year estimates. The naming convention will enable a user and/or a computer program to determine the contents of a file from its name. See Figure 2.1 and Figure 2.2 for an overview of the file naming conventions.

Figure 2.1 Zip File Naming Convention Example

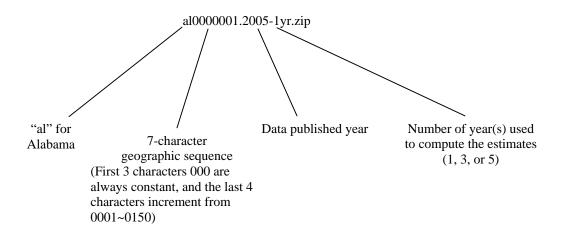
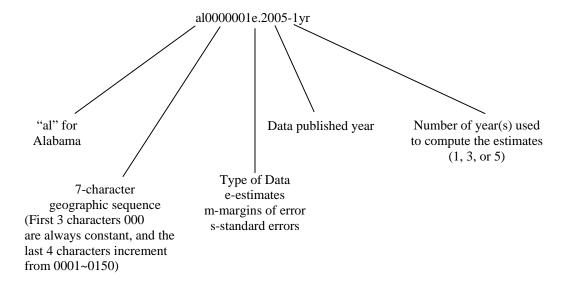


Figure 2.2 ASCII File Naming Convention Example



#### READING THE GEOGRAPHIC HEADER RECORD

The geographic header record (see Table 2.1 below) provides the data dictionary reference name, description and size. A slightly different presentation of the geographic header record appears in the identification section in Chapter 6: the Data Dictionary. In Table 2.1, the information in each summary level column is a guide to the presence or absence of additional geographic information on that specific summary level. In each row of a particular geographic area code, there is a listing of the summary levels that contain the area code. For example, the "CTY" code does not contain information for the state summary level 040; this is perfectly logical.

Table 2.1 Geographic Header Record for the ACS Summary File

Data Dictionary Reference Name	Description	Field Size	Starting Position	Geographic Summary Levels
RECORD CODES				
FILEID	Always equal to ACS Summary File identification	6	1	All Summary Levels
STUSAB	State postal abbreviation, "PR" or "US"	2	7	All Summary Levels
SUMLEVEL	Summary level	3	9	All Summary Levels
COMPONENT	Component identification number	2	12	All Summary Levels
LOGRECNO	Starts with "0000001" for the first record and increments for each one	7	14	All Summary Levels
GEOGRAPHIC AREA CODES				
US	US = 1 or missing	1	21	010
REGION	Census Region	1	22	020
DIVISION	Census Division	1	23	030
ST	Federal Information Processing Standards state code	2	24	040, 050, 060, 140, 155, 160, 312, 352, 500, 795, 901, 940, 950, 960, 970
CTY	County of current residence	3	26	050, 060, 140, 155, 940
MCD	Minor Civil Division of current residence	3	29	060
PL	Place of current residence	4	32	155, 160, 312, 352
AINDN	American Indian and Alaska Native Area	4	36	200, 250
CBSA	Metropolitan and Micropolitan Statistical Area	5	40	310, 312, 314, 332, P10, P11, P12
METDIV	Metropolitan Division	5	45	314
CSA	Combined Statistical Area	3	50	330, 332, 337, P09
CNECTA	New England City and Town Combined Statistical Area	3	53	335
NECTA	New England City and Town Area	5	56	335, 337, 350, 352, 355, P14, P15, P16
NECTADIV	New England City and Town Area Division	5	61	355
UA	Urban Area	5	66	400
CD2000	106 Congressional District	2	71	500
BST	Federal Information Processing Standards state code	2	73	795, 901
PUMA5	New England City and Town Area Division	5	75	795, 901
SDELM	School District (Elementary)	5	80	950
SDSEC	School District (Secondary)	5	85	960
SDUNI	School District (Unified)	5	90	970
UR	Urban/Rural	1	95	010, 020, 030, 040
MEMI	Metropolitan/Micropolitan Indicator Flag	1	96	010, 020, 030, 040
MEMIR	Metropolitan/Micropolitan Indicator Recode. It is = 1 when MEMI is = 1 or 2, and it is 0 otherwise. It is needed for component 52.	1	97	010, 020, 030, 040
PCI	Principal City Indicator	1	98	010, 020, 030, 040
CD1990	1990 Congressional District	2	99	500
FIPSMCD	Federal Information Processing Standards state and Minor Civil Division code	5	101	060
FIPSPL	Place code (Federal Information Processing Standards)	5	106	155, 160, 312, 352
GEOID	Geographic identification	40	111	All Summary Levels
NAME	Name of an area	200	151	All Summary Levels

#### **GEOGRAPHIC HIERARCHY PRIMER**

Detailed information on ACS summary levels can be found in Chapter 4. Chapter 4 identifies each geographic level and provides the code for the level. Figure 2.3 provides an example of the various geographic hierarchies used in the American Community Survey. Take some time to review this chart to become familiar with the different hierarchies. For a complete list of ACS tables that are restricted by geography, visit: <a href="http://www.census.gov/acs/www/Products/users\_guide/ACS2005\_Data\_Product\_Geographic\_Restriction.xls">http://www.census.gov/acs/www/Products/users\_guide/ACS2005\_Data\_Product\_Geographic\_Restriction.xls</a>

Nation (Summary Level 010) **AIANHHs** (Summary Level 250) Metropolitan **Statistical Areas** Regions (Summary Level 312) (Summary Level 020) **Urbanized** Areas (Summary Level 400) **Combined** Metropolitan **Divisions Statistical Areas Divisions** (Summary Level 030) (Summary Level (Summary Level 330) 314) **Core Based States Statistical Areas** (Summary Level 040) (Summary Level 310) **PUMAs** (Summary Level 795) Congressional Districts (109<sup>th</sup>) (Summary Level 500) **Counties** (Summary Level 050) **Places** (Summary Level 160) School **Districts** (Summary Level 950,

Figure 2.3 Hierarchy of ACS Geographic Entities

Note: For the American Community Survey the United States is the 50 states, the District of Columbia, and includes Puerto Rico. AIANHH refers to Census-designated American Indian Area, Alaska Native Area, Hawaiian Homeland Area lands. PUMA refers to Public Use Microdata Area.

County Subdivisions (Minor Civil Divisions) (Summary Level 060)

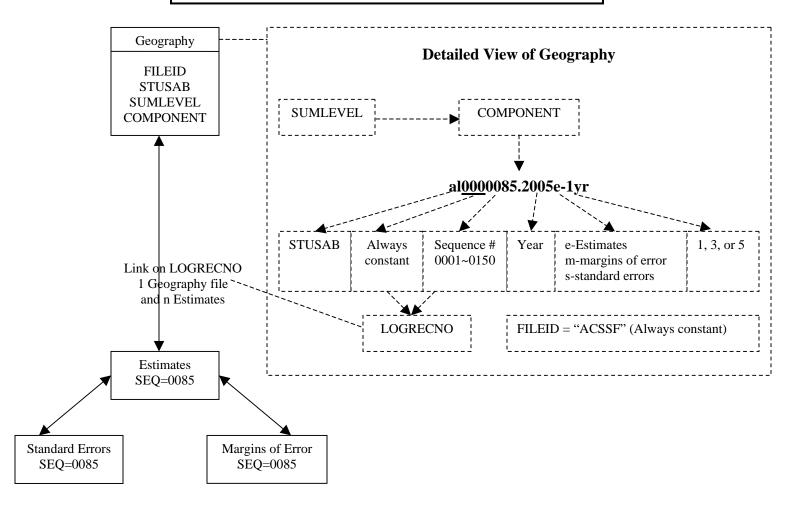
960, 970)

#### **RECORD IDENTIFICATION**

File identification (FILEID), state/U.S. abbreviation (STUSAB), summary levels (SUMLEV), and the geographic component codes (GEOCOMP) are critical elements in identifying the geographic level for each record. The STUSAB field identifies the highest level of geography for the file. In state files, it identifies the individual state. For SF-3 files, the following FILEID and STUSAB codes are used. Figure 2.4 shows the linking mechanisms between the geography and the data files.

Figure 2.4 Linking Geographic Header File to the Data Files

Worked Example: User wants to get all of the county data for table Bxxxxx, which is found on the file with SEQ=0085. Show exact linking mechanism among all files.



Note: Users also need to know which other tables are in SEQ 0085 and how many cells they have. In other words, users need to know which of the cells in the sequence actually belong to table Bxxxxx.

#### **DATA STRUCTURE AND SEGMENTATION**

Each ACS-SF consists of 451 physical files: one geographic header file and 450 data files, of which 150 contain estimates, 150 contain standard errors, and 150 contain margins of error. The larger size of the tables made it necessary to divide the files into smaller segments. Small file size will allow users to work with only the table they need. Additional information on file/table segmentation can be found in Chapter 5: List of Tables. For more details on reading the data records see Chapter 6: Data Dictionary.

A logical unique record number is assigned to all files for a specific geographic entity. This is done so that all records for a specific entity can be linked together across files. Besides the logical record number, other identifying fields are also carried over from the geographic header file to the table files. These are file identification, state/U.S. abbreviation, and characteristic. For SAS users, a SAS program for importing the data files will be provided in the main directory of the ACS-Summary File's FTP site on: <a href="http://www2.census.gov/acs/summaryfile/">http://www2.census.gov/acs/summaryfile/</a>

Alabama Directory

al0000001.2005-1yr.zip

al0000001m.2005-1yr
(150 Margins of Error Files)

al0000001e.2005-1yr
(150 Estimates Files)

al0000001s.2005-1yr
(150 Standard Errors Files)

Figure 2.5 Contents in an ACS Summary File Overview

# **Chapter 3 Subject Locator**

## **CONTENTS**

INTRODUCTION	. 17
TABLE BY SUBJECT	. 17
Age of Householder	. 17
Ancestry	. 17
Bedrooms	. 17
Citizenship Status	. 18
Class of Worker	. 18
Disability	. 19
Earnings	. 21
Educational Attainment	. 23
Employment Status	. 23
Fertility	. 24
Food Stamps	. 25
Foreign-Born Place of Birth	. 26
Grandparents	. 26
Heating Fuel	. 28
Hispanic Origin	. 28
Household Type and Household Size	. 28
Households and Families	. 29
Imputation	. 30
Income	. 33
Industry	. 40
Journey to Work	. 40
Kitchen Facilities	. 43
Language	. 43
Marital Status	. 44
Migration	. 45
Occupancy and Vacancy	. 46
Occupation	. 46
Owner Costs	. 47
Owner Statistics	. 48
Place of Birth-Domestic	. 48
Place of Work	. 49
Plumbing Facilities	. 50
Poverty	. 51
Race	. 53
Race of Householder	. 54
Relationship	. 54
Renter Statistics	
Rooms	. 55

School Enrollment	55
Sex and Age	56
Telephone Service Available	57
Tenure	57
Units in Structure	58
Value of Home	58
Vehicles Available	59
Veteran	59
Work Status	60
Year Householder Moved Into Unit	60
Year of Entry	61
Year Structure Built	61

#### **INTRODUCTION**

Subject Locator lists tables by subject alphabetically. Users can look up a subject to see a list of tables that are associated with a particular topic. This is useful as a quick reference to the data tables that are available at the American Community Survey. In addition, by clicking on the link of the table title below, users will see a table shell for the table; a table shell shows the line numbers and the stub without the actual data.

#### **TABLE BY SUBJECT**

Age of Householder		
Table Title	Table ID	Release Date
Age Of Householder By Meals Included In Rent	B25055	10/3/2006
Tenure By Age Of Householder	B25007	10/3/2006
Ancestry		
Table Title	Table ID	Release Date
First Ancestry Reported	B04001	8/15/2006
Second Ancestry Reported	B04002	8/15/2006
Total Ancestry Reported	B04003	8/15/2006
People Reporting Single Ancestry	B04004	8/15/2006
People Reporting Multiple Ancestry	B04005	8/15/2006
People Reporting Ancestry	B04006	8/15/2006
Ancestry	B04007	8/15/2006
Bedrooms		
Table Title	Table ID	Release Date
Bedrooms	B25041	10/3/2006

Tenure By Bedrooms	B25042	10/3/2006
Citizenship Status	_	
Table Title	Table ID	Release Date
<u>Citizenship Status In The United States</u>	B05001	8/15/2006
Sex By Age By Citizenship Status	B05003	8/15/2006
Sex By Age By Citizenship Status (White Alone)	B05003A	8/15/2006
Sex By Age By Citizenship Status (Black Or African American Alone)	B05003B	8/15/2006
Sex By Age By Citizenship Status (American Indian And Alaska Native	B05003C	8/15/2006
Alone) Sex By Age By Citizenship Status (Asian Alone)	B05003D	8/15/2006
Sex By Age By Citizenship Status (Native Hawaiian And Other Pacific	B05003E	8/15/2006
Islander Alone)	DOSOOSE	0/13/2000
Sex By Age By Citizenship Status (Some Other Race Alone)	B05003F	8/15/2006
Sex By Place Of Birth By Year Of Entry For The Foreign-Born Population	B05008	8/15/2006
Year Of Entry By Citizenship Status In The United States	B05005	8/15/2006
Sex By Age By Citizenship Status (Two Or More Races)	B05003G	8/15/2006
Sex By Age By Citizenship Status (Hispanic Or Latino)	B05003I	8/15/2006
Median Age By Citizenship Status By Sex	B05004	8/15/2006
Sex By Age By Citizenship Status (White Alone, Not Hispanic Or Latino)	В05003Н	8/15/2006
Class of Worker	T = ==	1
Table Title	Table ID	Release Date
Sex By Class Of Worker For The Civilian Employed Population 16 Years	B24080	8/29/2006
And Over		
Class Of Worker By Median Earnings In The Past 12 Months (In 2005	B24081	8/29/2006
<u>Inflation-Adjusted Dollars</u> ) For The Civilian Employed Population 16 Years And Over		
Sex By Class Of Worker And Median Earnings In The Past 12 Months (In	B24082	8/29/2006
2005 Inflation-Adjusted Dollars) For The Civilian Employed Population 16	B2 1002	0,23,2000
Years And Over		
Sex By Class Of Worker For The Full-Time, Year-Round Civilian	B24090	8/29/2006
Employed Population 16 Years And Over		
Class Of Worker By Median Earnings In The Past 12 Months (In 2005	B24091	8/29/2006
Inflation-Adjusted Dollars) For The Full-Time, Year-Round Civilian		
Employed Population 16 Years And Over		
Sex By Class Of Worker And Median Earnings In The Past 12 Months (In	B24092	8/29/2006
2005 Inflation-Adjusted Dollars) For The Full-Time, Year-Round Civilian		
Employed Population 16 Years And Over		

Disability		
Table Title	Table ID	Release Date
Disability Status By Sex By Age By Employment Status For The Civilian Noninstitutionalized Population 16 To 64 Years (Two Or More Races)	B18020G	8/29/2006
Sensory Disability By Sex By School Enrollment By Educational Attainment For The Civilian Noninstitutionalized Population 18 To 34 Years	B18011	10/3/2006
Mental Disability By Sex By Age By Employment Status For The Civilian Noninstitutionalized Population 16 To 64 Years	B18023	10/3/2006
Disability Status By Sex By Age By Employment Status For The Civilian  Noninstitutionalized Population 16 To 64 Years (White Alone, Not  Hispanic Or Latino)	B18020H	8/29/2006
Disability Status By Sex By Age By Employment Status For The Civilian Noninstitutionalized Population 16 To 64 Years (Asian Alone)	B18020D	8/29/2006
Disability Status By Sex By Age By Employment Status For The Civilian Noninstitutionalized Population 16 To 64 Years (Native Hawaiian And Other Pacific Islander Alone)	B18020E	8/29/2006
Disability Status By Sex By Age By Employment Status For The Civilian Noninstitutionalized Population 16 To 64 Years (Some Other Race Alone)	B18020F	8/29/2006
Sensory Disability By Sex By Age By Poverty Status For The Civilian Noninstitutionalized Population 5 Years And Over	B18031	10/3/2006
Disability Status By Sex By Age By Employment Status For The Civilian Noninstitutionalized Population 16 To 64 Years (Hispanic Or Latino)	B18020I	8/29/2006
Physical Disability By Sex By Age By Employment Status For The Civilian Noninstitutionalized Population 16 To 64 Years	B18022	10/3/2006
Mental Disability By Sex By Age By Poverty Status For The Civilian  Noninstitutionalized Population 5 Years And Over	B18033	10/3/2006
Sensory Disability By Sex By Age By Employment Status For The Civilian Noninstitutionalized Population 16 To 64 Years	B18021	10/3/2006
Physical Disability By Sex By Age By Poverty Status For The Civilian Noninstitutionalized Population 5 Years And Over	B18032	10/3/2006
Disability Status By Sex By Age By Poverty Status For The Civilian  Noninstitutionalized Population 5 Years And Over	B18030	8/29/2006
Sex By Age By Employment Disability By Employment Status For The Civilian Noninstitutionalized Population 16 To 64	B18026	10/3/2006
Go-Outside-Home Disability By Sex By Age By Employment Status For The Civilian Noninstitutionalized Population 16 To 64 Years	B18025	10/3/2006

Disability Status By Sex By Age By Employment Status For The Civilian Noninstitutionalized Population 16 To 64 Years (Black Or African	B18020B	8/29/2006
American Alone)		
Disability Status By Sex By Age By Employment Status For The Civilian Noninstitutionalized Population 16 To 64 Years (White Alone)	B18020A	8/29/2006
Sex By Age By Mental Disability For The Civilian Noninstitutionalized  Population 5 Years And Over	B18005	8/15/2006
Sex By Age By Physical Disability For The Civilian Noninstitutionalized  Population 5 Years And Over	B18004	8/15/2006
Sex By Age By Sensory Disability For The Civilian Noninstitutionalized Population 5 Years And Over	B18003	8/15/2006
Sex By Age By Disability Status For The Civilian Noninstitutionalized  Population 5 Years And Over	B18002	8/15/2006
Sex By Age By Go-Outside-Home Disability For The Civilian  Noninstitutionalized Population 16 Years And Over	B18007	8/15/2006
Sex By Age By Number Of Disabilities For The Civilian Noninstitutionalized Population 5 Years And Over	B18001	8/15/2006
Sex By Age By Self-Care Disability For The Civilian Noninstitutionalized Population 5 Years And Over	B18006	8/15/2006
Disability Status By Sex By Age By Employment Status For The Civilian  Noninstitutionalized Population 16 To 64 Years	B18020	8/29/2006
Mental Disability By Sex By School Enrollment By Educational Attainment For The Civilian Noninstitutionalized Population 18 To 34 Years	B18013	10/3/2006
Physical Disability By Sex By School Enrollment By Educational Attainment For The Civilian Noninstitutionalized Population 18 To 34 Years	B18012	10/3/2006
Disability Status By Sex By School Enrollment By Educational Attainment For The Civilian Noninstitutionalized Population 18 To 34 Years	B18010	8/29/2006
Disability Status By Sex By Age By Employment Status For The Civilian Noninstitutionalized Population 16 To 64 Years (American Indian And Alaska Native Alone)	B18020C	8/29/2006
Sex By Age By Employment Disability For The Civilian Noninstitutionalized Population 16 To 64 Years	B18008	8/15/2006

Earnings		
Table Title	Table ID	Release Date
Median Earnings In The Past 12 Months (In 2005 Inflation-Adjusted Dollars) By Sex By Work Experience In The Past 12 Months For The Population 16 Years And Over With Earnings In The Past 12 Months (White Alone, Not Hispanic Or Latino)	B20017H	8/29/2006
Sex By Work Experience In The Past 12 Months By Earnings In The Past 12 Months (In 2005 Inflation-Adjusted Dollars) For The Population 16 Years And Over (Some Other Race Alone)	B20005F	8/29/2006
Median Earnings In The Past 12 Months (In 2005 Inflation-Adjusted Dollars) By Sex By Work Experience In The Past 12 Months For The Population 16 Years And Over With Earnings (Hispanic Or Latino)	B20017I	8/29/2006
Sex By Work Experience In The Past 12 Months By Earnings In The Past 12 Months (In 2005 Inflation-Adjusted Dollars) For The Population 16 Years And Over (White Alone, Not Hispanic Or Latino)	В20005Н	8/29/2006
Median Earnings In The Past 12 Months (In 2005 Inflation-Adjusted Dollars) By Sex By Work Experience In The Past 12 Months For The Population 16 Years And Over With Earnings In The Past 12 Months (Two Or More Races)	B20017G	8/29/2006
Median Earnings In The Past 12 Months (In 2005 Inflation-Adjusted Dollars) By Sex By Work Experience In The Past 12 Months For The Population 16 Years And Over With Earnings In The Past 12 Months (Some Other Race Alone)	B20017F	8/29/2006
Median Earnings In The Past 12 Months (In 2005 Inflation-Adjusted Dollars) By Sex By Work Experience In The Past 12 Months For The Population 16 Years And Over With Earnings In The Past 12 Months (Native Hawaiian And Other Pacific Islander Alone)	B20017E	8/29/2006
Median Earnings In The Past 12 Months (In 2005 Inflation-Adjusted Dollars) By Sex By Work Experience In The Past 12 Months For The Population 16 Years And Over With Earnings In The Past 12 Months (Asian Alone)	B20017D	8/29/2006
Median Earnings In The Past 12 Months (In 2005 Inflation-Adjusted Dollars) By Sex By Work Experience In The Past 12 Months For The Population 16 Years And Over With Earnings In The Past 12 Months (American Indian And Alaska Native Alone)	B20017C	8/29/2006
Median Earnings In The Past 12 Months (In 2005 Inflation-Adjusted Dollars) By Sex By Work Experience In The Past 12 Months For The Population 16 Years And Over With Earnings In The Past 12 Months (Black Or African American Alone)	B20017B	8/29/2006
Median Earnings In The Past 12 Months (In 2005 Inflation-Adjusted Dollars) By Sex By Work Experience In The Past 12 Months For The Population 16 Years And Over With Earnings In The Past 12 Months (White Alone)	B20017A	8/29/2006

Median Earnings In The Past 12 Months (In 2005 Inflation-Adjusted Dollars) By Sex By Work Experience In The Past 12 Months For The Population 16 Years And Over With Earnings In The Past 12 Months	B20017	8/29/2006
Sex By Work Experience In The Past 12 Months By Earnings In The Past 12 Months (In 2005 Inflation-Adjusted Dollars) For The Population 16 Years And Over (Hispanic Or Latino)	B20005I	8/29/2006
Sex By Work Experience In The Past 12 Months By Earnings In The Past 12 Months (In 2005 Inflation-Adjusted Dollars) For The Population 16 Years And Over (Two Or More Races)	B20005G	8/29/2006
Sex By Work Experience In The Past 12 Months By Earnings In The Past 12 Months (In 2005 Inflation-Adjusted Dollars) For The Population 16 Years And Over (Native Hawaiian And Other Pacific Islander Alone)	B20005E	8/29/2006
Sex By Work Experience In The Past 12 Months By Earnings In The Past 12 Months (In 2005 Inflation-Adjusted Dollars) For The Population 16 Years And Over (White Alone)	B20005A	8/29/2006
Sex By Work Experience In The Past 12 Months By Earnings In The Past 12 Months (In 2005 Inflation-Adjusted Dollars) For The Population 16 Years And Over (Asian Alone)	B20005D	8/29/2006
Sex By Work Experience In The Past 12 Months By Earnings In The Past 12 Months (In 2005 Inflation-Adjusted Dollars) For The Population 16 Years And Over	B20005	8/29/2006
Median Earnings In The Past 12 Months (In 2005 Inflation-Adjusted Dollars) By Sex By Educational Attainment For The Population 25 Years And Over	B20004	8/29/2006
Aggregate Earnings In The Past 12 Months (In 2005 Inflation-Adjusted Dollars) By Sex By Work Experience For The Population 16 Years And Over With Earnings	B20003	8/29/2006
Median Earnings In The Past 12 Months (In 2005 Inflation-Adjusted Dollars) By Sex For The Population 16 Years And Over With Earnings In The Past 12 Months	B20002	8/29/2006
Sex By Work Experience In The Past 12 Months By Earnings In The Past 12 Months (In 2005 Inflation-Adjusted Dollars) For The Population 16 Years And Over (Black Or African American Alone)	B20005B	8/29/2006
Sex By Work Experience In The Past 12 Months By Earnings In The Past 12 Months (In 2005 Inflation-Adjusted Dollars) For The Population 16 Years And Over (American Indian And Alaska Native Alone)	B20005C	8/29/2006
Sex By Earnings In The Past 12 Months (In 2005 Inflation-Adjusted Dollars) For The Population 16 Years And Over With Earnings In The Past 12 Months	B20001	8/29/2006

<b>Educational Attainment</b>		
Table Title	Table ID	Release Date
Poverty Status In The Past 12 Months By Sex By Educational Attainment For The Population 25 Years And Over	B15004	8/29/2006
Sex By Educational Attainment For The Population 25 Years And Over (Hispanic Or Latino)	B15002I	8/15/2006
Sex By Educational Attainment For The Population 25 Years And Over (White Alone, Not Hispanic Or Latino)	B15002H	8/15/2006
Sex By Educational Attainment For The Population 25 Years And Over (Two Or More Races)	B15002G	8/15/2006
Sex By Educational Attainment For The Population 25 Years And Over (American Indian And Alaska Native Alone)	B15002C	8/15/2006
Sex By Age By Educational Attainment For The Population 18 Years And Over	B15001	8/15/2006
Sex By Educational Attainment For The Population 25 Years And Over	B15002	8/15/2006
Sex By Educational Attainment For The Population 25 Years And Over (White Alone)	B15002A	8/15/2006
Sex By Educational Attainment For The Population 25 Years And Over (Black Or African American Alone)	B15002B	8/15/2006
Sex By Educational Attainment For The Population 25 Years And Over (Asian Alone)	B15002D	8/15/2006
Sex By Educational Attainment For The Population 25 Years And Over (Native Hawaiian And Other Pacific Islander Alone)	B15002E	8/15/2006
Sex By Educational Attainment For The Population 25 Years And Over (Some Other Race Alone)	B15002F	8/15/2006
Employment Status		
Table Title	Table ID	Release Date
Sex By Age By Employment Status For The Population 16 Years And Over	B23001	8/29/2006
Sex By Age By Employment Status For The Population 16 Years And Over (White Alone)	B23002A	8/29/2006
Sex By Age By Employment Status For The Population 16 Years And Over (Black Or African American Alone)	B23002B	8/29/2006
Sex By Age By Employment Status For The Population 16 Years And Over (Asian Alone)	B23002D	8/29/2006
Presence Of Own Children Under 18 Years In Married-Couple Families By Work Experience Of Householder And Spouse	B23010	8/29/2006
Sex By Age By Employment Status For The Population 16 Years And Over (Some Other Race Alone)	B23002F	8/29/2006
		L

Sex By Age By Employment Status For The Population 16 Years And	B23002G	8/29/2006
Over (Two Or More Races)		
Sex By Age By Employment Status For The Population 16 Years And	B23002H	8/29/2006
Over (White Alone, Not Hispanic Or Latino)	Dagoogi	0/20/2005
Sex By Age By Employment Status For The Population 16 Years And	B23002I	8/29/2006
Over (Hispanic Or Latino)	<b>D</b> 22002	0/20/2005
Presence Of Own Children Under 18 Years By Age Of Own Children Under 18 Years By Employment Status For Females 20 To 64 Years	B23003	8/29/2006
Poverty Status In The Past 12 Months By Disability Status By Employment Status For The Population 20 To 64 Years	B23005	8/29/2006
Educational Attainment By Employment Status For The Population 25 To 64 Years	B23006	8/29/2006
Presence And Age Of Own Children Under 18 Years By Family Type By Employment Status	B23007	8/29/2006
Age Of Own Children Under 18 Years In Families And Subfamilies By Living Arrangements By Employment Status Of Parents	B23008	8/29/2006
Presence And Age Of Own Children Under 18 Years By Family Type By Number Of Workers In Family In The Past 12 Months	B23009	8/29/2006
Sex By Age By Employment Status For The Population 16 Years And Over (American Indian And Alaska Native Alone)	B23002C	8/29/2006
Sex By Age By Employment Status For The Population 16 Years And Over (Native Hawaiian And Other Pacific Islander Alone)	B23002E	8/29/2006
T (114		
<b>Fertility</b> Table Title	T-1-1- ID	D-1 D-4-
	Table ID	Release Date
Women 15 To 50 Years Who Had A Birth In The Past 12 Months By Marital Status (Black Or African American Alone)	B13004B	8/29/2006
Marital Status By Age For Women 15 To 50 Years	B13001	8/15/2006
Women 15 To 50 Years Who Had A Birth In The Past 12 Months By Marital Status And Age	B13002	8/15/2006
Women 15 To 50 Years Who Had A Birth In The Past 12 Months By Marital Status	B13004	8/29/2006
Women 15 To 50 Years Who Had A Birth In The Past 12 Months By  Marital Status (White Alone)	B13004A	8/29/2006
Women 15 To 50 Years Who Had A Birth In The Past 12 Months By Marital Status (American Indian And Alaska Native Alone)	B13004C	8/29/2006
Women 15 To 50 Years Who Had A Birth In The Past 12 Months By Marital Status (Asian Alone)	B13004D	8/29/2006
Women 15 To 50 Years Who Had A Birth In The Past 12 Months By Marital Status (Native Hawaiian And Other Pacific Islander Alone)	B13004E	8/29/2006

Women 15 To 50 Years Who Had A Birth In The Past 12 Months By	B13004F	8/29/2006
Marital Status (Some Other Race Alone)		
Women 15 To 50 Years Who Had A Birth In The Past 12 Months By Marital Status (Two Or More Races)	B13004G	8/29/2006
Women 15 To 50 Years Who Had A Birth In The Past 12 Months By	B13010	8/29/2006
Marital Status And Poverty Status In The Past 12 Months		
Women 16 To 50 Years Who Had A Birth In The Past 12 Months By Marital Status And Labor Force Status	B13012	8/29/2006
Women 15 To 50 Years Who Had A Birth In The Past 12 Months By  Marital Status (White Alone, Not Hispanic Or Latino)	B13004H	8/29/2006
Women 15 To 50 Years Who Had A Birth In The Past 12 Months By  Marital Status And Educational Attainment	B13014	8/29/2006
Women 15 To 50 Years Who Had A Birth In The Past 12 Months By Marital Status And Citizenship Status	B13008	8/29/2006
Women 15 To 50 Years Who Had A Birth In The Past 12 Months By Marital Status (Hispanic Or Latino)	B13004I	8/29/2006
Food Stamps		
Table Title	Table ID	Release Date
Receipt Of Food Stamps In The Past 12 Months By Race Of Householder (American Indian And Alaska Native Alone)	B22005C	8/29/2006
Receipt Of Food Stamps In The Past 12 Months By Race Of Householder (Native Hawaiian And Other Pacific Islander Alone)	B22005E	8/29/2006
Receipt Of Food Stamps In The Past 12 Months By Race Of Householder (Some Other Race Alone)	B22005F	8/29/2006
Receipt Of Food Stamps In The Past 12 Months By Race Of Householder (Two Or More Races)	B22005G	8/29/2006
Receipt Of Food Stamps In The Past 12 Months By Race Of Householder (Hispanic Or Latino)	B22005I	8/29/2006
Receipt Of Food Stamps In The Past 12 Months By Family Type By Number Of Workers In Family In The Past 12 Months	B22007	8/29/2006
Median Household Income In The Past 12 Months (In 2005 Inflation-Adjusted Dollars) By Receipt Of Food Stamps In The Past 12 Months	B22008	8/29/2006
Aggregate Food Stamp Benefits In The Past 12 Months (In 2005 Inflation-Adjusted Dollars) For Households	B22009	8/29/2006
Receipt Of Food Stamps In The Past 12 Months By Race Of Householder (White Alone, Not Hispanic Or Latino)	B22005H	8/29/2006
Receipt Of Food Stamps In The Past 12 Months By Race Of Householder (Black Or African American Alone)	B22005B	8/29/2006

Receipt Of Food Stamps In The Past 12 Months By Race Of Householder (White Alone)	B22005A	8/29/2006
Receipt Of Food Stamps In The Past 12 Months By Race Of Householder (Asian Alone)	B22005D	8/29/2006
Receipt Of Food Stamps In The Past 12 Months By Presence Of People 60 Years And Over For Households	B22001	8/29/2006
Receipt Of Food Stamps In The Past 12 Months By Presence Of Children Under 18 Years By Household Type For Households	B22002	8/29/2006
Receipt Of Food Stamps In The Past 12 Months By Poverty Status In The Past 12 Months For Households	B22003	8/29/2006
Receipt Of Food Stamps In The Past 12 Months By Disability Status For Households	B22004	8/29/2006
Foreign-Born Place of Birth		
Table Title	Table ID	Release Date
Place Of Birth For The Foreign-Born Population	B05006	8/15/2006
Chandranata		
Grandparents Table Title	Table ID	Release Date
Grandparents Living With Own Grandchildren Under 18 Years By	B10051H	8/15/2006
Responsibility For Own Grandchildren, Presence Of Parent Of	B10031H	8/13/2000
Grandchildren And Age Of Grandparent (White Alone, Not Hispanic Or		
Latino)		
Grandparents Living With Own Grandchildren Under 18 Years By	B10051G	8/15/2006
Responsibility For Own Grandchildren, Presence Of Parent Of		
Grandchildren And Age Of Grandparent (Two Or More Races)		
Grandparents Living With Own Grandchildren Under 18 Years By	B10051I	8/15/2006
Responsibility For Own Grandchildren, Presence Of Parent Of		
Grandchildren And Age Of Grandparent (Hispanic Or Latino)		
Grandparents Living With Own Grandchildren Under 18 Years By	B10051F	8/15/2006
Responsibility For Own Grandchildren, Presence Of Parent Of		
Grandchildren And Age Of Grandparent (Some Other Race Alone)		
Grandparents Living With Own Grandchildren Under 18 Years By	B10051E	8/15/2006
Responsibility For Own Grandchildren, Presence Of Parent Of		
Grandchildren And Age Of Grandparent (Native Hawaiian And Other Pacific Islander Alone)		
Grandparents Living With Own Grandchildren Under 18 Years By	B10051A	8/15/2006
Responsibility For Own Grandchildren, Presence Of Parent Of		3, 12, 2300
Grandchildren And Age Of Grandparent (White Alone)		

Grandparents Living With Own Grandchildren Under 18 Years By Responsibility For Own Grandchildren, Presence Of Parent Of Grandchildren And Age Of Grandparent (American Indian And Alaska Native Alone)	B10051C	8/15/2006
Grandparents Living With Own Grandchildren Under 18 Years By Responsibility For Own Grandchildren, Presence Of Parent Of Grandchildren And Age Of Grandparent (Black Or African American Alone)	B10051B	8/15/2006
Tenure Of Grandparents Living With Own Grandchildren Under 18 Years By Responsibility For Own Grandchildren, Presence Of Parent Of Grandchildren, And Age Of Grandparent	B10061	10/3/2006
Grandchildren Under 18 Years Living With A Grandparent Householder  By Age Of Grandchildren	B10001	10/3/2006
Median Family Household Income For Family Households With Grandparent Householders Living With Own Grandchildren Under 18 Years By Responsibility For Own Grandchildren And Presence Of Parent Of Grandchildren	B10010	10/3/2006
Grandparents Living With Own Grandchildren Under 18 Years By Responsibility For Own Grandchildren By Length Of Time Responsible For Own Grandchildren For The Population 30 Years And Over By Age Of Grandparent	B10050	8/15/2006
Citizenship Status By Grandparents Responsible For Own Grandchildren Under 18 Years By Presence Of Parent Of Grandchildren And Age Of Grandparent	B10053	10/3/2006
Language And Ability To Speak English Of Grandparents Living With Own Grandchildren Under 18 Years By Responsibility For Own Grandchildren, Presence Of Parent Of Grandchildren, And Age Of Grandparent	B10054	10/3/2006
Grandparents Living With Own Grandchildren Under 18 Years By Responsibility For Own Grandchildren, Presence Of Parent Of Grandchildren And Age Of Grandparent (Asian Alone)	B10051D	8/15/2006
Households With Grandparents Living With Own Grandchildren Under 18 Years By Responsibility For Own Grandchildren And Presence Of Parent Of Grandchildren	B10063	10/3/2006
Units In Structure Of Grandparents Living With Own Grandchildren Under 18 Years By Responsibility For Own Grandchildren, Presence Of Parent Of Grandchildren, And Age Of Grandparent	B10060	10/3/2006
Poverty Status In The Past 12 Months Of Grandparents Living With Own Grandchildren Under 18 Years By Responsibility For Own Grandchildren, Presence Of Parent Of Grandchildren, And Age Of Grandparent	B10059	10/3/2006
Employment Status Of Grandparents Living With Own Grandchildren Under 18 Years By Responsibility For Own Grandchildren By Presence Of Parent Of Grandchildren And Age Of Grandparent	B10058	10/3/2006

Marital Status By Grandparents Living With Own Grandchildren Under 18 Years By Responsibility For Own Grandchildren, Presence Of Parent Of Grandchildren, And Age Of Grandparent	B10057	8/15/2006
Sex Of Grandparents Living With Own Grandchildren Under 18 Years By Responsibility For Own Grandchildren, Presence Of Parent Of Grandchildren, And Age Of Grandparent	B10056	8/15/2006
Disability Status Of Grandparents Living With Own Grandchildren Under  18 Years By Responsibility For Own Grandchildren, Presence Of Parent  Of Grandchildren, And Age Of Grandparent	B10055	10/3/2006
Heating Fuel		
Table Title	Table ID	Release Date
Tenure By House Heating Fuel	B25117	10/3/2006
House Heating Fuel	B25040	10/3/2006
Hispanic Origin		
Table Title	Table ID	Release Date
Hispanic Or Latino Origin By Specific Origin	B03001	8/15/2006
Hispanic Or Latino Origin By Race	B03002	8/15/2006
Household Type and Household Size		
Table Title	Table ID	Release Date
Tenure By Household Type And Presence And Age Of Own Children	B25115	10/3/2006
Tenure By Household Size By Age Of Householder	B25116	10/3/2006
Occupants Per Room (American Indian And Alaska Native Alone	D05014C	10/2/2006
	B25014C	10/3/2006
<u>Householder</u> )		
Householder) Occupants Per Room (White Alone, Not Hispanic Or Latino Householder)	B25014H	10/3/2006
<u>Householder</u> )		
Householder) Occupants Per Room (White Alone, Not Hispanic Or Latino Householder) Occupants Per Room (Asian Alone Householder) Occupants Per Room (Native Hawaiian And Other Pacific Islander Alone Householder)	B25014H B25014D	10/3/2006 10/3/2006
Householder) Occupants Per Room (White Alone, Not Hispanic Or Latino Householder) Occupants Per Room (Asian Alone Householder) Occupants Per Room (Native Hawaiian And Other Pacific Islander Alone	B25014H B25014D B25014E	10/3/2006 10/3/2006 10/3/2006
Householder) Occupants Per Room (White Alone, Not Hispanic Or Latino Householder) Occupants Per Room (Asian Alone Householder) Occupants Per Room (Native Hawaiian And Other Pacific Islander Alone Householder) Tenure By Plumbing Facilities By Occupants Per Room	B25014H B25014D B25014E B25016	10/3/2006 10/3/2006 10/3/2006 10/3/2006
Householder) Occupants Per Room (White Alone, Not Hispanic Or Latino Householder) Occupants Per Room (Asian Alone Householder) Occupants Per Room (Native Hawaiian And Other Pacific Islander Alone Householder) Tenure By Plumbing Facilities By Occupants Per Room Tenure By Age Of Householder By Occupants Per Room	B25014H B25014D B25014E B25016 B25015	10/3/2006 10/3/2006 10/3/2006 10/3/2006 10/3/2006
Householder) Occupants Per Room (White Alone, Not Hispanic Or Latino Householder) Occupants Per Room (Asian Alone Householder) Occupants Per Room (Native Hawaiian And Other Pacific Islander Alone Householder) Tenure By Plumbing Facilities By Occupants Per Room Tenure By Age Of Householder By Occupants Per Room Occupants Per Room (Hispanic Or Latino Householder)	B25014H B25014D B25014E B25016 B25015 B25014I	10/3/2006 10/3/2006 10/3/2006 10/3/2006 10/3/2006 10/3/2006
Householder) Occupants Per Room (White Alone, Not Hispanic Or Latino Householder) Occupants Per Room (Asian Alone Householder) Occupants Per Room (Native Hawaiian And Other Pacific Islander Alone Householder) Tenure By Plumbing Facilities By Occupants Per Room Tenure By Age Of Householder By Occupants Per Room Occupants Per Room (Hispanic Or Latino Householder) Occupants Per Room (Two Or More Races Householder)	B25014H B25014D B25014E B25016 B25015 B25014I B25014G	10/3/2006 10/3/2006 10/3/2006 10/3/2006 10/3/2006 10/3/2006 10/3/2006
Householder) Occupants Per Room (White Alone, Not Hispanic Or Latino Householder) Occupants Per Room (Asian Alone Householder) Occupants Per Room (Native Hawaiian And Other Pacific Islander Alone Householder) Tenure By Plumbing Facilities By Occupants Per Room Tenure By Age Of Householder By Occupants Per Room Occupants Per Room (Hispanic Or Latino Householder) Occupants Per Room (Two Or More Races Householder) Tenure By Household Size	B25014H B25014D B25014E B25016 B25015 B25014I B25014G B25009	10/3/2006 10/3/2006 10/3/2006 10/3/2006 10/3/2006 10/3/2006 10/3/2006 10/3/2006
Householder) Occupants Per Room (White Alone, Not Hispanic Or Latino Householder) Occupants Per Room (Asian Alone Householder) Occupants Per Room (Native Hawaiian And Other Pacific Islander Alone Householder) Tenure By Plumbing Facilities By Occupants Per Room Tenure By Age Of Householder By Occupants Per Room Occupants Per Room (Hispanic Or Latino Householder) Occupants Per Room (Two Or More Races Householder) Tenure By Household Size Average Household Size Of Occupied Housing Units By Tenure Tenure By Household Type (Including Living Alone) And Age Of	B25014H B25014D B25014E B25016 B25015 B25014I B25014G B25009 B25010	10/3/2006 10/3/2006 10/3/2006 10/3/2006 10/3/2006 10/3/2006 10/3/2006 10/3/2006

Tenure By Occupants Per Room	B25014	10/3/2006
Occupants Per Room (White Alone Householder)	B25014A	10/3/2006
Occupants Per Room (Black Or African American Alone Householder)	B25014B	10/3/2006
Households and Families		
Table Title	Table ID	Release Date
Household Type By Relatives And Nonrelatives For Population In Households (White Alone)	B11002A	8/15/2006
Household Type By Relatives And Nonrelatives For Population In Households (Black Or African American Alone)	B11002B	8/15/2006
Household Type By Relatives And Nonrelatives For Population In Households (American Indian And Alaska Native Alone)	B11002C	8/15/2006
Household Type By Relatives And Nonrelatives For Population In Households (Asian Alone)	B11002D	8/15/2006
Household Type By Relatives And Nonrelatives For Population In Households (Native Hawaiian And Other Pacific Islander Alone)	B11002E	8/15/2006
Household Type By Relatives And Nonrelatives For Population In Households (Some Other Race Alone)	B11002F	8/15/2006
Household Type By Relatives And Nonrelatives For Population In Households	B11002	8/15/2006
Household Type (Including Living Alone) (White Alone, Not Hispanic Or Latino)	B11001H	8/15/2006
Household Type (Including Living Alone) (Two Or More Races)	B11001G	8/15/2006
Household Type (Including Living Alone) (Some Other Race Alone)	B11001F	8/15/2006
Household Type (Including Living Alone) (Native Hawaiian And Other Pacific Islander Alone)	B11001E	8/15/2006
Household Type (Including Living Alone) (Asian Alone)	B11001D	8/15/2006
Household Type (Including Living Alone) (Black Or African American Alone)	B11001B	8/15/2006
Household Type (Including Living Alone) (White Alone)	B11001A	8/15/2006
Household Type (Including Living Alone)	B11001	8/15/2006
Household Type By Relatives And Nonrelatives For Population In Households (Two Or More Races)	B11002G	8/15/2006
Household Type By Relatives And Nonrelatives For Population In Households (White Alone, Not Hispanic Or Latino)	B11002H	8/15/2006
Household Type By Household Size	B11016	10/3/2006
Households By Presence Of Nonrelatives	B11015	10/3/2006
Population In Subfamilies By Subfamily Type By Relationship	B11014	10/3/2006
Subfamily Type By Presence Of Own Children Under 18 Years	B11013	10/3/2006
Household Type By Tenure	B11012	10/3/2006

Household Type By Units In Structure	B11011	10/3/2006
Nonfamily Households By Sex Of Householder By Living Alone By Age	B11010	8/15/2006
Of Householder	211010	0,12,2000
Unmarried-Partner Households And Household Type By Sex Of Partner	B11009	10/3/2006
Households By Presence Of People 65 Years And Over, Household Size	B11007	8/15/2006
And Household Type		
Households By Presence Of People 60 Years And Over By Household	B11006	8/15/2006
Type Households By Presence Of People Under 18 Years By Household Type	B11005	8/15/2006
Family Type By Presence And Age Of Related Children Under 18 Years	B11003	8/15/2006
Family Type By Presence And Age Of Own Children Under 18 Years	B11004	8/15/2006
Household Type By Relatives And Nonrelatives For Population In	B11003	8/15/2006
Households (Hispanic Or Latino)	B110021	8/13/2000
Household Type (Including Living Alone) (American Indian And Alaska Native Alone)	B11001C	8/15/2006
Household Type (Including Living Alone) (Hispanic Or Latino)	B11001I	8/15/2006
Imputation		
Table Title	Table ID	Release Date
Imputation Of Age	B99012	8/15/2006
Imputation Of Means Of Transportation To Work For Workplace	B99086	10/3/2006
Geography		
Imputation Of Time Arriving At Work From Home For Workplace	B99087	10/3/2006
Geography  Institute Of Travel Time To Work For Workship on Constraints	D00000	10/2/2006
Imputation Of Travel Time To Work For Workplace Geography	B99088	10/3/2006
Imputation Of Vehicles Available For Workers For Workplace Geography	B99089	10/3/2006
Imputation Of Relationship	B99092	8/15/2006
Imputation Of Age For Teenagers 15 To 18 Years	B99093	10/3/2006
Imputation Of Kitchen Facilities	B992510	10/3/2006
Imputation Of House Heating Fuel	B992511	10/3/2006
Imputation Of Selected Monthly Owner Costs For Owner-Occupied	B992523	10/3/2006
Housing Units	7000710	10/0/000
Imputation Of Vehicles Available	B992512	10/3/2006
Imputation Of Vehicles Available For Workers	B99085	8/29/2006
Imputation Of Travel Time To Work	B99084	8/29/2006
Imputation Of Race	B99021	8/15/2006
Imputation Of Hispanic Or Latino Origin	B99031	8/15/2006
Imputation Of Citizenship Status	B99051	8/15/2006
Imputation Of Year Of Entry	B99052	8/15/2006
Imputation Of Place Of Birth	B99061	8/15/2006
Imputation Of Mobility Status For The Population 1 Year And Over	B99071	8/15/2006

Over       B         Imputation Of Place Of Work       B         Imputation Of Private Vehicle Occupancy       B         Imputation Of Time Leaving Home To Go To Work       B         Imputation Of Telephone Service Available       B         Imputation Of Grandparents Responsible For Grandchildren Under 18       B	399072 399081 399082 399083 3992513 399103	8/15/2006 8/29/2006 8/29/2006 10/2/2006
Imputation Of Place Of Work       B         Imputation Of Private Vehicle Occupancy       B         Imputation Of Time Leaving Home To Go To Work       B         Imputation Of Telephone Service Available       B         Imputation Of Grandparents Responsible For Grandchildren Under 18       B	399082 399083 3992513	8/29/2006 8/29/2006
Imputation Of Private Vehicle Occupancy       B         Imputation Of Time Leaving Home To Go To Work       B         Imputation Of Telephone Service Available       B         Imputation Of Grandparents Responsible For Grandchildren Under 18       B	399083 3992513	8/29/2006
Imputation Of Telephone Service Available       B         Imputation Of Grandparents Responsible For Grandchildren Under 18       B	3992513	
Imputation Of Grandparents Responsible For Grandchildren Under 18  B		10/2/2006
Imputation Of Grandparents Responsible For Grandchildren Under 18  B	399103	10/3/2006
V		8/15/2006
<u>Years</u>		
Imputation Of Mental Disability For The Civilian Noninstitutionalized B	399184	8/15/2006
Population 5 Years And Over		
Imputation Of Marital Status For Females 15 To 50 Years  B	399131	8/15/2006
Imputation Of Meals Included In Rent B	3992514	10/3/2006
Imputation Of Rooms B	399254	10/3/2006
Imputation Of Contract Rent B	3992515	10/3/2006
Imputation Of Rent Asked B	3992516	10/3/2006
Imputation Of Gross Rent B	3992518	10/3/2006
Imputation Of Value B	3992519	10/3/2006
Imputation Of Price Asked B	3992520	10/3/2006
Imputation Of Mortgage Status And Selected Monthly Owner Costs  B	3992522	10/3/2006
Imputation Of Length Of Time Grandparent Responsible For Own B	399104	8/15/2006
Grandchildren Under 18 Years For The Population 30 Years And Over In		
<u>Households</u>		
	399132	8/15/2006
	399141	8/15/2006
1	399183	8/15/2006
Population 5 Years And Over		
	399182	8/15/2006
Population 5 Years And Over		
-	399181	8/15/2006
Population 5 Years And Over		
Imputation Of Poverty Status In The Past 12 Months For Families B	399172	8/29/2006
1	399171	8/29/2006
<u>Individuals</u>		0.44.7.40.00.4
<del></del>	399163	8/15/2006
Over         Imputation Of Language Spoken At Home For The Population 5 Years         B	399162	8/15/2006
And Over	177102	0/13/2000
	399161	8/15/2006
	399151	8/15/2006
Over Over		
1	399142	8/15/2006
Enrolled In School		

Imputation Of Marital Status For The Population 15 Years And Over	B99121	8/15/2006
Imputation Of Sex	B99011	8/15/2006
Imputation Of Nonfamily Household Income In The Past 12 Months Percent Of Income Imputed	B99194	8/29/2006
Imputation Of Earnings In The Past 12 Months For The Population 16 Years And Over - Percent Of Earnings Imputed	B99201	8/29/2006
Imputation Of Family Income In The Past 12 Months Percent Of Income Imputed	B99193	8/29/2006
Imputation Of Household Income In The Past 12 Months - Percent Of Income Imputed	B99192	8/29/2006
Imputation Of Individuals' Income In The Past 12 Months For The Population 15 Years And Over - Percent Of Income Imputed	B99191	8/29/2006
Imputation Of Employment Disability For The Civilian Noninstitutionalized Population 16 To 64 Years	B99187	8/15/2006
Imputation Of Work Status In The Past 12 Months For The Population 16 Years And Over	B99215	8/29/2006
Imputation Of Occupation For The Full-Time, Year-Round Civilian Employed Population 16 Years And Over	B99245	8/29/2006
Imputation Of Industry For The Full-Time, Year-Round Civilian Employed Population 16 Years And Over	B99244	8/29/2006
Imputation Of Class Of Worker For The Civilian Employed Population 16 Years And Over	B99243	8/29/2006
Imputation Of Occupation For The Civilian Employed Population 16 Years And Over	B99242	8/29/2006
Imputation Of Industry For The Civilian Employed Population 16 Years And Over	B99241	8/29/2006
Imputation Of Food Stamps Receipt	B99218	8/29/2006
Imputation Of Weeks Worked In The Past 12 Months For The Population 16 Years And Over	B99217	8/29/2006
Imputation Of Usual Hours Worked Per Week In The Past 12 Months For The Population 16 Years And Over	B99216	8/29/2006
Imputation Of Mortgage Status	B992521	10/3/2006
Imputation Of Employment Status For The Population 16 Years And Over	B99214	8/29/2006
Imputation Of Go-Outside-Home Disability For The Civilian Noninstitutionalized Population 16 Years And Over	B99186	8/15/2006
Imputation Of Veteran Status For The Population 18 Years And Over	B99211	8/15/2006
Imputation Of Vacancy Status	B99253	10/3/2006
Imputation Of Grandparents Living With Grandchildren Under 18 Years	B99102	8/15/2006
Imputation Of Year Structure Built	B99256	10/3/2006

	T	1
Imputation Of Self-Care Disability For The Civilian Noninstitutionalized	B99185	8/15/2006
Population 5 Years And Over		
Imputation Of Bedrooms	B99258	10/3/2006
Imputation Of Year Householder Moved Into Unit	B99257	10/3/2006
Imputation Of Units In Structure	B99255	10/3/2006
Imputation Of Plumbing Facilities	B99259	10/3/2006
Imputation Of Period Of Military Service For Civilian Veterans 18 Years	B99212	8/15/2006
And Over		
Imputation Of Class Of Worker For The Full-Time, Year-Round Civilian	B99246	8/29/2006
Employed Population 16 Years And Over		
Imputation Of Tenure	B99252	10/3/2006
		<u> </u>
Income		
Table Title	Table ID	Release Date
Median Household Income In The Past 12 Months (In 2005 Inflation-	B19013E	8/29/2006
Adjusted Dollars) (Native Hawaiian And Other Pacific Islander Alone		
<u>Householder</u> )		
Median Household Income In The Past 12 Months (In 2005 Inflation-	B19013C	8/29/2006
Adjusted Dollars) (American Indian And Alaska Native Alone		
Householder)		
Household Income In The Past 12 Months (In 2005 Inflation-Adjusted	B19001C	8/29/2006
Dollars) (American Indian And Alaska Native Alone Householder)		
Household Income In The Past 12 Months (In 2005 Inflation-Adjusted	B19001D	8/29/2006
Dollars) (Asian Alone Householder)		
Median Household Income In The Past 12 Months (In 2005 Inflation-	B19013F	8/29/2006
Adjusted Dollars) (Some Other Race Alone Householder)		
Median Household Income In The Past 12 Months (In 2005 Inflation-	B19013D	8/29/2006
Adjusted Dollars) (Asian Alone Householder)		
Median Household Income In The Past 12 Months (In 2005 Inflation-	B19013B	8/29/2006
Adjusted Dollars) (Black Or African American Alone Householder)		
Aggregate Household Income In The Past 12 Months (In 2005 Inflation-	B19025E	8/29/2006
Adjusted Dollars) (Native Hawaiian And Other Pacific Islander Alone		
Householder)		
Aggregate Household Income In The Past 12 Months (In 2005 Inflation-	B19025F	8/29/2006
Adjusted Dollars) (Some Other Race Alone Householder)		
Aggregate Household Income In The Past 12 Months (In 2005 Inflation-	B19025G	8/29/2006
Adjusted Dollars) (Two Or More Races Householder)		
Aggregate Household Income In The Past 12 Months (In 2005 Inflation-	B19025H	8/29/2006
Adjusted Dollars) (White Alone, Not Hispanic Or Latino Householder)		
Aggregate Household Income In The Past 12 Months (In 2005 Inflation-	B19025I	8/29/2006
Adjusted Dollars) (Hispanic Or Latino Householder)	21,0201	3. 23, 2300

Age Of Householder By Household Income In The Past 12 Months (In 2005 Inflation-Adjusted Dollars)	B19037	8/29/2006
Age Of Householder By Household Income In The Past 12 Months (In 2005 Inflation-Adjusted Dollars) (White Alone Householder)	B19037A	8/29/2006
Age Of Householder By Household Income In The Past 12 Months (In 2005 Inflation-Adjusted Dollars) (Black Or African American Alone Householder)	B19037B	8/29/2006
Median Household Income In The Past 12 Months (In 2005 Inflation-Adjusted Dollars)	B19013	8/29/2006
Household Income In The Past 12 Months (In 2005 Inflation-Adjusted Dollars) (Hispanic Or Latino Householder)	B19001I	8/29/2006
Median Household Income In The Past 12 Months (In 2005 Inflation-Adjusted Dollars) (White Alone Householder)	B19013A	8/29/2006
Aggregate Household Income In The Past 12 Months (In 2005 Inflation-Adjusted Dollars) (Asian Alone Householder)	B19025D	8/29/2006
Aggregate Household Income In The Past 12 Months (In 2005 Inflation-Adjusted Dollars)	B19025	8/29/2006
Median Household Income In The Past 12 Months (In 2005 Inflation-Adjusted Dollars) (Two Or More Races Householder)	B19013G	8/29/2006
Median Household Income In The Past 12 Months (In 2005 Inflation-Adjusted Dollars) (White Alone, Not Hispanic Or Latino Householder)	B19013H	8/29/2006
Median Household Income In The Past 12 Months (In 2005 Inflation-Adjusted Dollars) (Hispanic Or Latino Householder)	B19013I	8/29/2006
Median Household Income In The Past 12 Months (In 2005 Inflation-Adjusted Dollars) By Household Size	B19019	8/29/2006
Aggregate Household Income In The Past 12 Months (In 2005 Inflation-Adjusted Dollars) (Black Or African American Alone Householder)	B19025B	8/29/2006
Aggregate Household Income In The Past 12 Months (In 2005 Inflation-Adjusted Dollars) (American Indian And Alaska Native Alone Householder)	B19025C	8/29/2006
Median Nonfamily Household Income In The Past 12 Months (In 2005 Inflation-Adjusted Dollars) (White Alone Householder)	B19202A	8/29/2006
Per Capita Income In The Past 12 Months (In 2005 Inflation-Adjusted Dollars) (Black Or African American Alone)	B19301B	8/29/2006
Nonfamily Household Income In The Past 12 Months (In 2005 Inflation-Adjusted Dollars)	B19201	8/29/2006
Household Income In The Past 12 Months (In 2005 Inflation-Adjusted Dollars) (Some Other Race Alone Householder)	B19001F	8/29/2006
Household Income In The Past 12 Months (In 2005 Inflation-Adjusted Dollars) (Two Or More Races Householder)	B19001G	8/29/2006

Household Income In The Past 12 Months (In 2005 Inflation-Adjusted Dollars) (White Alone, Not Hispanic Or Latino Householder)	B19001H	8/29/2006
Aggregate Household Income In The Past 12 Months (In 2005 Inflation-Adjusted Dollars) (White Alone Householder)	B19025A	8/29/2006
Aggregate Income In The Past 12 Months (In 2005 Inflation-Adjusted Dollars)	B19313	8/29/2006
Aggregate Nonfamily Household Income In The Past 12 Months (In 2005 Inflation-Adjusted Dollars)	B19214	8/29/2006
Median Nonfamily Household Income In The Past 12 Months (In 2005 Inflation-Adjusted Dollars) (Hispanic Or Latino Householder)	B19202I	8/29/2006
Median Nonfamily Household Income In The Past 12 Months (In 2005 Inflation-Adjusted Dollars) (White Alone, Not Hispanic Or Latino Householder)	В19202Н	8/29/2006
Median Nonfamily Household Income In The Past 12 Months (In 2005 Inflation-Adjusted Dollars) (Two Or More Races Householder)	B19202G	8/29/2006
Median Nonfamily Household Income In The Past 12 Months In 2005 Inflation-Adjusted Dollars (Some Other Race Alone Householder)	B19202F	8/29/2006
Median Nonfamily Household Income In The Past 12 Months In 2005 Inflation-Adjusted Dollars (Native Hawaiian And Other Pacific Islander Alone Householder)	B19202E	8/29/2006
Median Nonfamily Household Income In The Past 12 Months (In 2005 Inflation-Adjusted Dollars) (Asian Alone Householder)	B19202D	8/29/2006
Median Nonfamily Household Income In The Past 12 Months (In 2005  Inflation-Adjusted Dollars) (American Indian And Alaska Native Alone Householder)	B19202C	8/29/2006
Median Nonfamily Household Income In The Past 12 Months (In 2005 Inflation-Adjusted Dollars) (Black Or African American Alone Householder)	B19202B	8/29/2006
Median Nonfamily Household Income In The Past 12 Months (In 2005 Inflation-Adjusted Dollars) By Sex Of Householder By Living Alone By Age Of Householder	B19215	8/29/2006
Aggregate Nonfamily Household Income In The Past 12 Months (In 2005 Inflation-Adjusted Dollars) By Sex Of Householder By Living Alone By Age Of Householder	B19216	8/29/2006
Per Capita Income In The Past 12 Months (In 2005 Inflation-Adjusted Dollars) (Hispanic Or Latino)	B19301I	8/29/2006
Per Capita Income In The Past 12 Months (In 2005 Inflation-Adjusted Dollars) (White Alone, Not Hispanic Or Latino)	B19301H	8/29/2006
Per Capita Income In The Past 12 Months (In 2005 Inflation-Adjusted Dollars) (Two Or More Races)	B19301G	8/29/2006
Per Capita Income In The Past 12 Months (In 2005 Inflation-Adjusted Dollars) (Some Other Race Alone)	B19301F	8/29/2006

Per Capita Income In The Past 12 Months (In 2005 Inflation-Adjusted Dollars) (Native Hawaiian And Other Pacific Islander Alone)	B19301E	8/29/2006
Per Capita Income In The Past 12 Months (In 2005 Inflation-Adjusted Dollars) (Asian Alone)	B19301D	8/29/2006
Per Capita Income In The Past 12 Months (In 2005 Inflation-Adjusted Dollars) (American Indian And Alaska Native Alone)	B19301C	8/29/2006
Per Capita Income In The Past 12 Months (In 2005 Inflation-Adjusted Dollars) (White Alone)	B19301A	8/29/2006
Per Capita Income In The Past 12 Months (In 2005 Inflation-Adjusted Dollars)	B19301	8/29/2006
Family Income In The Past 12 Months (In 2005 Inflation-Adjusted Dollars) (Some Other Race Alone Householder)	B19101F	8/29/2006
Family Income In The Past 12 Months (In 2005 Inflation-Adjusted Dollars) (Two Or More Races Householder)	B19101G	8/29/2006
Median Family Income In The Past 12 Months (In 2005 Inflation-Adjusted Dollars) (Hispanic Or Latino Householder)	B19113I	8/29/2006
Median Family Income In The Past 12 Months (In 2005 Inflation-Adjusted Dollars) By Family Size	B19119	8/29/2006
Median Family Income In The Past 12 Months (In 2005 Inflation-Adjusted Dollars) By Number Of Earners In Family	B19121	8/29/2006
Median Family Income In The Past 12 Months (In 2005 Inflation-Adjusted Dollars) By Presence Of Own Children Under 18 Years	B19125	8/29/2006
Median Family Income In The Past 12 Months (In 2005 Inflation-Adjusted Dollars) By Family Type By Presence Of Own Children Under 18 Years	B19126	8/29/2006
Aggregate Family Income In The Past 12 Months (In 2005 Inflation-Adjusted Dollars)	B19127	8/29/2006
Aggregate Family Income In The Past 12 Months (In 2005 Inflation- Adjusted Dollars) By Family Type By Presence Of Own Children Under 18 Years	B19128	8/29/2006
Aggregate Family Income In The Past 12 Months (In 2005 Inflation-Adjusted Dollars) By Number Of Workers In Family	B19129	8/29/2006
Aggregate Family Income In The Past 12 Months (In 2005 Inflation-Adjusted Dollars) By Family Type By Age Of Householder	B19130	8/29/2006
Median Family Income In The Past 12 Months (In 2005 Inflation-Adjusted Dollars) (White Alone, Not Hispanic Or Latino Householder)	B19113H	8/29/2006
Median Family Income In The Past 12 Months (In 2005 Inflation-Adjusted Dollars) (Two Or More Races)	B19113G	8/29/2006
Family Income In The Past 12 Months (In 2005 Inflation-Adjusted Dollars) (White Alone, Not Hispanic Or Latino Householder)	B19101H	8/29/2006
Family Income In The Past 12 Months (In 2005 Inflation-Adjusted Dollars) (Hispanic Or Latino Householder)	B19101I	8/29/2006

Median Family Income In The Past 12 Months (In 2005 Inflation-Adjusted Dollars)	B19113	8/29/2006
Median Family Income In The Past 12 Months (In 2005 Inflation-Adjusted Dollars) (White Alone Householder)	B19113A	8/29/2006
Median Family Income In The Past 12 Months (In 2005 Inflation-Adjusted Dollars) (Black Or African American Alone Householder)	B19113B	8/29/2006
Median Family Income In The Past 12 Months (In 2005 Inflation-Adjusted Dollars) (American Indian And Alaska Native Alone Householder)	B19113C	8/29/2006
Median Family Income In The Past 12 Months (In 2005 Inflation-Adjusted Dollars) (Asian Alone Householder)	B19113D	8/29/2006
Median Family Income In The Past 12 Months (In 2005 Inflation-Adjusted Dollars) (Native Hawaiian And Other Pacific Islander Alone Householder)	B19113E	8/29/2006
Median Family Income In The Past 12 Months (In 2005 Inflation-Adjusted Dollars) (Some Other Race Alone Householder)	B19113F	8/29/2006
Family Type By Presence Of Own Children Under 18 Years By Family Income In The Past 12 Months (In 2005 Inflation-Adjusted Dollars)	B19131	8/29/2006
Median Nonfamily Household Income In The Past 12 Months (In 2005 Inflation-Adjusted Dollars)	B19202	8/29/2006
Age Of Householder By Household Income In The Past 12 Months (In 2005 Inflation-Adjusted Dollars) (American Indian And Alaska Native Alone Householder)	B19037C	8/29/2006
Sex By Work Experience In The Past 12 Months By Income In The Past 12 Months (In 2005 Inflation-Adjusted Dollars) For The Population 15 Years And Over	B19325	8/29/2006
Aggregate Income In The Past 12 Months (In 2005 Inflation-Adjusted Dollars) For The Population 15 Years And Over (Hispanic Or Latino)	B19313I	8/29/2006
Aggregate Income In The Past 12 Months (In 2005 Inflation-Adjusted Dollars) For The Population 15 Years And Over (White Alone, Not Hispanic Or Latino)	B19313H	8/29/2006
Aggregate Income In The Past 12 Months (In 2005 Inflation-Adjusted Dollars) For The Population 15 Years And Over (Two Or More Races)	B19313G	8/29/2006
Aggregate Income In The Past 12 Months (In 2005 Inflation-Adjusted Dollars) For The Population 15 Years And Over (Some Other Race Alone)	B19313F	8/29/2006
Aggregate Income In The Past 12 Months (In 2005 Inflation-Adjusted Dollars) For The Population 15 Years And Over (Native Hawaiian And Other Pacific Islander Alone)	B19313E	8/29/2006
Aggregate Income In The Past 12 Months (In 2005 Inflation-Adjusted Dollars) For The Population 15 Years And Over (Asian Alone)	B19313D	8/29/2006
Aggregate Income In The Past 12 Months (In 2005 Inflation-Adjusted Dollars) For The Population 15 Years And Over (American Indian And Alaska Native Alone)	B19313C	8/29/2006

Aggregate Income In The Past 12 Months (In 2005 Inflation-Adjusted Dollars) For The Population 15 Years And Over (Black Or African American Alone)	B19313B	8/29/2006
Median Income In The Past 12 Months (In 2005 Inflation-Adjusted Dollars) By Sex By Work Experience In The Past 12 Months For The Population 15 Years And Over With Income	B19326	8/29/2006
Aggregate Public Assistance Income In The Past 12 Months (In 2005 Inflation-Adjusted Dollars) For Households	B19067	8/29/2006
Age Of Householder By Household Income In The Past 12 Months (In 2005 Inflation-Adjusted Dollars) (Asian Alone Householder)	B19037D	8/29/2006
Age Of Householder By Household Income In The Past 12 Months (In 2005 Inflation-Adjusted Dollars) (Native Hawaiian And Other Pacific Islander Alone Householder)	B19037E	8/29/2006
Age Of Householder By Household Income In The Past 12 Months (In 2005 Inflation-Adjusted Dollars) (Some Other Race Alone Householder)	B19037F	8/29/2006
Age Of Householder By Household Income In The Past 12 Months (In 2005 Inflation-Adjusted Dollars) (Two Or More Races Householder)	B19037G	8/29/2006
Age Of Householder By Household Income In The Past 12 Months (In 2005 Inflation-Adjusted Dollars) (White Alone, Not Hispanic Or Latino Householder)	В19037Н	8/29/2006
Age Of Householder By Household Income In The Past 12 Months (In 2005 Inflation-Adjusted Dollars) (Hispanic Or Latino Householder)	B19037I	8/29/2006
Aggregate Household Income In The Past 12 Months (In 2005 Inflation-Adjusted Dollars) By Age Of Householder	B19050	8/29/2006
Earnings In The Past 12 Months For Households	B19051	8/29/2006
Wage Or Salary Income In The Past 12 Months For Households	B19052	8/29/2006
Aggregate Income In The Past 12 Months (In 2005 Inflation-Adjusted Dollars) For The Population 15 Years And Over (White Alone)	B19313A	8/29/2006
Self-Employment Income In The Past 12 Months For Households	B19053	8/29/2006
Aggregate Social Security Income In The Past 12 Months (In 2005 Inflation-Adjusted Dollars) For Households	B19065	8/29/2006
Aggregate Supplemental Security Income (SSI) In The Past 12 Months (In 2005 Inflation-Adjusted Dollars) For Households	B19066	8/29/2006
Aggregate Retirement Income In The Past 12 Months (In 2005 Inflation-Adjusted Dollars) For Households	B19069	8/29/2006
Aggregate Other Types Of Income In The Past 12 Months (In 2005 Inflation-Adjusted Dollars) For Households	B19070	8/29/2006
Family Income In The Past 12 Months (In 2005 Inflation-Adjusted Dollars)	B19101	8/29/2006
Family Income In The Past 12 Months (In 2005 Inflation-Adjusted Dollars) (White Alone Householder)	B19101A	8/29/2006

Family Income In The Past 12 Months (In 2005 Inflation-Adjusted Dollars) (American Indian And Alaska Native Alone Householder)  Family Income In The Past 12 Months (In 2005 Inflation-Adjusted Dollars) (Asian Alone Householder)  Aggregate Interest, Dividends, Or Net Rental Income In The Past 12 Months (In 2005 Inflation-Adjusted Dollars) For Households  Aggregate Self-Employment Income In The Past 12 Months (In 2005 Inflation-Adjusted Dollars) For Households  Interest, Dividends, Or Net Rental Income In The Past 12 Months For Households  Social Security Income In The Past 12 Months For Households  Supplemental Security Income (SSI) In The Past 12 Months For Households  Public Assistance Income In The Past 12 Months For Households  B19057  Retirement Income In The Past 12 Months For Households  B19058  Retirement Income In The Past 12 Months For Households  B19059  Retirement Income In The Past 12 Months For Households  B19060  Aggregate Earnings In The Past 12 Months For Households  B19060  Aggregate Earnings In The Past 12 Months (In 2005 Inflation-Adjusted Dollars) For Households  Aggregate Wage Or Salary Income In The Past 12 Months (In 2005 Inflation-Adjusted Dollars) Household Income In The Past 12 Months (In 2005 Inflation-Adjusted Dollars)  (Native Hawaiian And Other Pacific Islander Alone Householder)  Household Income In The Past 12 Months (In 2005 Inflation-Adjusted Dollars) Household Income In The Past 12 Months (In 2005 Inflation-Adjusted Dollars)  (Native Hawaiian And Other Pacific Islander Alone Householder)  Household Income In The Past 12 Months (In 2005 Inflation-Adjusted Dollars)  (Native Hawaiian And Other Pacific Islander Alone Householder)  Household Income In The Past 12 Months (In 2005 Inflation-Adjusted Dollars)  (Native Hawaiian And Other Pacific Islander Alone Householder)  Household Income In The Past 12 Months (In 2005 Inflation-Adjusted Dollars)  Household Income In The Past 12 Months (In 2005 Inflation-Adjusted Dollars)  Household Income In The Past 12 Months (In 2005 Inflation-Adju	Family Income In The Past 12 Months (In 2005 Inflation-Adjusted Dollars) (Black Or African American Alone Householder)	B19101B	8/29/2006
Family Income In The Past 12 Months (In 2005 Inflation-Adjusted Dollars) (Asian Alone Householder).   B19101D   8/29/2006	Family Income In The Past 12 Months (In 2005 Inflation-Adjusted Dollars)	B19101C	8/29/2006
Aggregate Interest, Dividends, Or Net Rental Income In The Past 12 Months (In 2005 Inflation-Adjusted Dollars) For Households  Aggregate Self-Employment Income In The Past 12 Months (In 2005 Inflation-Adjusted Dollars) For Households  Interest, Dividends, Or Net Rental Income In The Past 12 Months For Households Social Security Income In The Past 12 Months For Households  Supplemental Security Income (SSI) In The Past 12 Months For Households  Public Assistance Income In The Past 12 Months For Households  B19055  B29/2006  Public Assistance Income Or Food Stamps In The Past 12 Months For Households  Retirement Income In The Past 12 Months For Households  B19057  B29/2006  Public Assistance Income In The Past 12 Months For Households  Retirement Income In The Past 12 Months For Households  B19059  B29/2006  Other Types Of Income In The Past 12 Months For Households  Aggregate Earnings In The Past 12 Months For Households  Aggregate Wage Or Salary Income In The Past 12 Months (In 2005 Inflation-Adjusted Dollars) For Households  Aggregate Wage Or Salary Income In The Past 12 Months (In 2005 Inflation-Adjusted Dollars) (Native Hawaiian And Other Pacific Islander Alone Householder)  Household Income In The Past 12 Months (In 2005 Inflation-Adjusted Dollars) (Black Or African American Alone Householder)  Household Income In The Past 12 Months (In 2005 Inflation-Adjusted Dollars) (White Alone Householder)  Household Income In The Past 12 Months (In 2005 Inflation-Adjusted Dollars) (White Alone Householder)  Household Income In The Past 12 Months (In 2005 Inflation-Adjusted Dollars) (White Alone Householder)  Household Income In The Past 12 Months (In 2005 Inflation-Adjusted Dollars) (White Alone Householder)  Household Income In The Past 12 Months (In 2005 Inflation-Adjusted Dollars)  Household Income In The Past 12 Months (In 2005 Inflation-Adjusted B19001 8/29/2006 Dollars)	Family Income In The Past 12 Months (In 2005 Inflation-Adjusted Dollars)	B19101D	8/29/2006
Aggregate Self-Employment Income In The Past 12 Months (In 2005 Inflation-Adjusted Dollars) For Households.  Interest, Dividends, Or Net Rental Income In The Past 12 Months For Households Social Security Income In The Past 12 Months For Households B19055 Supplemental Security Income (SSI) In The Past 12 Months For Households Public Assistance Income In The Past 12 Months For Households B19057 B19058 B29/2006 Public Assistance Income Or Food Stamps In The Past 12 Months For Households Retirement Income In The Past 12 Months For Households B19059 B29/2006 Other Types Of Income In The Past 12 Months For Households Aggregate Earnings In The Past 12 Months For Households B19060 Aggregate Earnings In The Past 12 Months (In 2005 Inflation-Adjusted Dollars) For Households Aggregate Wage Or Salary Income In The Past 12 Months (In 2005 Inflation-Adjusted Dollars) Family Income In The Past 12 Months (In 2005 Inflation-Adjusted Dollars) Household Income In The Past 12 Months (In 2005 Inflation-Adjusted Dollars) Household Income In The Past 12 Months (In 2005 Inflation-Adjusted Dollars) Household Income In The Past 12 Months (In 2005 Inflation-Adjusted Dollars) Household Income In The Past 12 Months (In 2005 Inflation-Adjusted B19001A 8/29/2006 Dollars) (White Alone Householder) Household Income In The Past 12 Months (In 2005 Inflation-Adjusted B19001A 8/29/2006 Dollars) (White Alone Householder) Household Income In The Past 12 Months (In 2005 Inflation-Adjusted B19001A 8/29/2006 Dollars) (White Alone Householder) Household Income In The Past 12 Months (In 2005 Inflation-Adjusted B19001B 8/29/2006 Dollars) Household Income In The Past 12 Months (In 2005 Inflation-Adjusted B19001B 8/29/2006 Dollars) Household Income In The Past 12 Months (In 2005 Inflation-Adjusted B19001B 8/29/2006 Dollars)	Aggregate Interest, Dividends, Or Net Rental Income In The Past 12	B19064	8/29/2006
Households   Social Security Income In The Past 12 Months For Households   B19055   8/29/2006   Supplemental Security Income (SSI) In The Past 12 Months For   B19056   8/29/2006   Households   B19057   8/29/2006   Households   B19057   8/29/2006   Households   B19057   8/29/2006   Public Assistance Income In The Past 12 Months For Households   B19058   8/29/2006   Households   B19058   8/29/2006   Households   B19059   8/29/2006   Households   B19059   8/29/2006   Magregate Earnings In The Past 12 Months For Households   B19060   8/29/2006   Aggregate Earnings In The Past 12 Months (In 2005 Inflation-Adjusted Dollars) For Households   B19061   8/29/2006   Magregate Wage Or Salary Income In The Past 12 Months (In 2005 Inflation-Adjusted Dollars) For Households   Family Income In The Past 12 Months (In 2005 Inflation-Adjusted Dollars)   B19062   8/29/2006   Mative Hawaiian And Other Pacific Islander Alone Householder)   Household Income In The Past 12 Months (In 2005 Inflation-Adjusted Dollars)   B19001B   8/29/2006   Household Income In The Past 12 Months (In 2005 Inflation-Adjusted Dollars)   B19001A   8/29/2006   Household Income In The Past 12 Months (In 2005 Inflation-Adjusted Dollars)   B19001A   8/29/2006   Household Income In The Past 12 Months (In 2005 Inflation-Adjusted Dollars)   B19001A   8/29/2006   Household Income In The Past 12 Months (In 2005 Inflation-Adjusted Dollars)   B19001A   8/29/2006   B19001A   B19001A   B19001A   B19001B   B1	Aggregate Self-Employment Income In The Past 12 Months (In 2005	B19063	8/29/2006
Supplemental Security Income (SSI) In The Past 12 Months For HouseholdsB190568/29/2006Public Assistance Income In The Past 12 Months For HouseholdsB190578/29/2006Public Assistance Income Or Food Stamps In The Past 12 Months For HouseholdsB190588/29/2006Retirement Income In The Past 12 Months For HouseholdsB190598/29/2006Other Types Of Income In The Past 12 Months For HouseholdsB190608/29/2006Aggregate Earnings In The Past 12 Months (In 2005 Inflation-Adjusted Dollars) For HouseholdsB190618/29/2006Aggregate Wage Or Salary Income In The Past 12 Months (In 2005 Inflation-Adjusted Dollars) For HouseholdsB190628/29/2006Family Income In The Past 12 Months (In 2005 Inflation-Adjusted Dollars) (Native Hawaiian And Other Pacific Islander Alone Householder)B19101E8/29/2006Household Income In The Past 12 Months (In 2005 Inflation-Adjusted Dollars) (White Alone Householder)B19001A8/29/2006Household Income In The Past 12 Months (In 2005 Inflation-Adjusted Dollars) (White Alone Householder)B190018/29/2006Household Income In The Past 12 Months (In 2005 Inflation-Adjusted Dollars)B190018/29/2006Household Income In The Past 12 Months (In 2005 Inflation-Adjusted Dollars)B190018/29/2006	· · · · · · · · · · · · · · · · · · ·	B19054	8/29/2006
Households   Public Assistance Income In The Past 12 Months For Households   B19057   8/29/2006	Social Security Income In The Past 12 Months For Households	B19055	8/29/2006
Public Assistance Income Or Food Stamps In The Past 12 Months For HouseholdsB190588/29/2006Retirement Income In The Past 12 Months For HouseholdsB190598/29/2006Other Types Of Income In The Past 12 Months For HouseholdsB190608/29/2006Aggregate Earnings In The Past 12 Months (In 2005 Inflation-Adjusted Dollars) For HouseholdsB190618/29/2006Aggregate Wage Or Salary Income In The Past 12 Months (In 2005 Inflation-Adjusted Dollars) For HouseholdsB190628/29/2006Family Income In The Past 12 Months (In 2005 Inflation-Adjusted Dollars) (Native Hawaiian And Other Pacific Islander Alone Householder)B19101E8/29/2006Household Income In The Past 12 Months (In 2005 Inflation-Adjusted Dollars) (Black Or African American Alone Householder)B19001B8/29/2006Household Income In The Past 12 Months (In 2005 Inflation-Adjusted Dollars) (White Alone Householder)B19001A8/29/2006Household Income In The Past 12 Months (In 2005 Inflation-Adjusted Dollars)B190018/29/2006Household Income In The Past 12 Months (In 2005 Inflation-Adjusted Dollars)B190018/29/2006	* * *	B19056	8/29/2006
Retirement Income In The Past 12 Months For Households   B19059   8/29/2006     Other Types Of Income In The Past 12 Months For Households   B19060   8/29/2006     Aggregate Earnings In The Past 12 Months (In 2005 Inflation-Adjusted Dollars) For Households   B19061   8/29/2006     Aggregate Wage Or Salary Income In The Past 12 Months (In 2005 Inflation-Adjusted Dollars) For Households   B19062   8/29/2006     Inflation-Adjusted Dollars) For Households   B19062   8/29/2006     Family Income In The Past 12 Months (In 2005 Inflation-Adjusted Dollars) (Native Hawaiian And Other Pacific Islander Alone Householder)   B19101E   8/29/2006     Household Income In The Past 12 Months (In 2005 Inflation-Adjusted Dollars) (Black Or African American Alone Householder)   B19001A   8/29/2006     Household Income In The Past 12 Months (In 2005 Inflation-Adjusted Dollars) (White Alone Householder)   B19001A   8/29/2006     Household Income In The Past 12 Months (In 2005 Inflation-Adjusted Dollars)   B19001A   8/29/2006     Household Income In The Past 12 Months (In 2005 Inflation-Adjusted Dollars)   B19001B   8/29/2006     Household Income In The Past 12 Months (In 2005 Inflation-Adjusted Dollars)   B19001B   8/29/2006     Household Income In The Past 12 Months (In 2005 Inflation-Adjusted Dollars)   B19001B   8/29/2006	Public Assistance Income In The Past 12 Months For Households	B19057	8/29/2006
Other Types Of Income In The Past 12 Months For HouseholdsB190608/29/2006Aggregate Earnings In The Past 12 Months (In 2005 Inflation-Adjusted Dollars) For HouseholdsB190618/29/2006Aggregate Wage Or Salary Income In The Past 12 Months (In 2005 Inflation-Adjusted Dollars) For HouseholdsB190628/29/2006Family Income In The Past 12 Months (In 2005 Inflation-Adjusted Dollars) (Native Hawaiian And Other Pacific Islander Alone Householder)B19101E8/29/2006Household Income In The Past 12 Months (In 2005 Inflation-Adjusted Dollars) (Black Or African American Alone Householder)B19001B8/29/2006Household Income In The Past 12 Months (In 2005 Inflation-Adjusted Dollars) (White Alone Householder)B19001A8/29/2006Household Income In The Past 12 Months (In 2005 Inflation-Adjusted Dollars)B190018/29/2006Household Income In The Past 12 Months (In 2005 Inflation-Adjusted Dollars)B190018/29/2006	-	B19058	8/29/2006
Aggregate Earnings In The Past 12 Months (In 2005 Inflation-Adjusted Dollars) For Households  Aggregate Wage Or Salary Income In The Past 12 Months (In 2005 Inflation-Adjusted Dollars) For Households  Family Income In The Past 12 Months (In 2005 Inflation-Adjusted Dollars) (Native Hawaiian And Other Pacific Islander Alone Householder)  Household Income In The Past 12 Months (In 2005 Inflation-Adjusted Dollars) (Black Or African American Alone Householder)  Household Income In The Past 12 Months (In 2005 Inflation-Adjusted Dollars) (White Alone Householder)  Household Income In The Past 12 Months (In 2005 Inflation-Adjusted Dollars) (White Alone Householder)  Household Income In The Past 12 Months (In 2005 Inflation-Adjusted Dollars) (White Alone Householder)  Household Income In The Past 12 Months (In 2005 Inflation-Adjusted Dollars)  Household Income In The Past 12 Months (In 2005 Inflation-Adjusted Dollars)  Household Income In The Past 12 Months (In 2005 Inflation-Adjusted Dollars)  Household Income In The Past 12 Months (In 2005 Inflation-Adjusted Dollars)  Household Income In The Past 12 Months (In 2005 Inflation-Adjusted Dollars)  Household Income In The Past 12 Months (In 2005 Inflation-Adjusted Dollars)  Household Income In The Past 12 Months (In 2005 Inflation-Adjusted Dollars)	Retirement Income In The Past 12 Months For Households	B19059	8/29/2006
Dollars) For Households   Aggregate Wage Or Salary Income In The Past 12 Months (In 2005 Inflation-Adjusted Dollars) For Households   B19062   8/29/2006	Other Types Of Income In The Past 12 Months For Households	B19060	8/29/2006
Inflation-Adjusted Dollars) For HouseholdsFamily Income In The Past 12 Months (In 2005 Inflation-Adjusted Dollars) (Native Hawaiian And Other Pacific Islander Alone Householder)B19101E8/29/2006Household Income In The Past 12 Months (In 2005 Inflation-Adjusted Dollars) (Black Or African American Alone Householder)B19001B8/29/2006Household Income In The Past 12 Months (In 2005 Inflation-Adjusted Dollars) (White Alone Householder)B19001A8/29/2006Household Income In The Past 12 Months (In 2005 Inflation-Adjusted Dollars)B190018/29/2006Household Income In The Past 12 Months (In 2005 Inflation-Adjusted)B19001E8/29/2006		B19061	8/29/2006
Native Hawaiian And Other Pacific Islander Alone Householder)   Household Income In The Past 12 Months (In 2005 Inflation-Adjusted Dollars) (Black Or African American Alone Householder)   Household Income In The Past 12 Months (In 2005 Inflation-Adjusted Dollars) (White Alone Householder)   Household Income In The Past 12 Months (In 2005 Inflation-Adjusted Dollars)   B19001   8/29/2006     Household Income In The Past 12 Months (In 2005 Inflation-Adjusted Dollars)   B19001   8/29/2006   B19001E   8/29/2006		B19062	8/29/2006
Dollars) (Black Or African American Alone Householder)   Household Income In The Past 12 Months (In 2005 Inflation-Adjusted Dollars) (White Alone Householder)   Household Income In The Past 12 Months (In 2005 Inflation-Adjusted Dollars)   B19001   8/29/2006     Household Income In The Past 12 Months (In 2005 Inflation-Adjusted B19001E   8/29/2006		B19101E	8/29/2006
Dollars) (White Alone Householder)Household Income In The Past 12 Months (In 2005 Inflation-Adjusted Dollars)B190018/29/2006Household Income In The Past 12 Months (In 2005 Inflation-Adjusted)B19001E8/29/2006		B19001B	8/29/2006
Dollars) Household Income In The Past 12 Months (In 2005 Inflation-Adjusted B19001E 8/29/2006		B19001A	8/29/2006
	,	B19001	8/29/2006
Dollars) (Native Hawaiian And Other Pacific Islander Alone Householder)	Household Income In The Past 12 Months (In 2005 Inflation-Adjusted Dollars) (Native Hawaiian And Other Pacific Islander Alone Householder)	B19001E	8/29/2006
Median Household Income In The Past 12 Months (In 2005 Inflation- Adjusted Dollars) By Age Of Householder  B19049  8/29/2006	·	B19049	8/29/2006

Industry		
Table Title	Table ID	Release Date
Sex By Industry For The Civilian Employed Population 16 Years And	B24030	8/29/2006
Over		
Industry By Median Earnings In The Past 12 Months (In 2005 Inflation-	B24031	8/29/2006
Adjusted Dollars) For The Civilian Employed Population 16 Years And		
<u>Over</u>		
Sex By Industry And Median Earnings In The Past 12 Months (In 2005)	B24032	8/29/2006
Inflation-Adjusted Dollars) For The Civilian Employed Population 16		
Years And Over	7.40.40	0.400.400.4
Sex By Industry For The Full-Time, Year-Round Civilian Employed	B24040	8/29/2006
Population 16 Years And Over		
Industry By Median Earnings In The Past 12 Months (In 2005 Inflation-	B24041	8/29/2006
Adjusted Dollars) For The Full-Time, Year-Round Civilian Employed		
Population 16 Years And Over		
Sex By Industry And Median Earnings In The Past 12 Months (In 2005	B24042	8/29/2006
Inflation-Adjusted Dollars) For The Full-Time, Year-Round Civilian		
Employed Population 16 Years And Over		
Industry By Occupation For The Civilian Employed Population 16 Years	B24050	8/29/2006
And Over		
Industry By Class Of Worker For Civilian Employed Population 16 Years	B24070	8/29/2006
And Over		
Journey to Work		<b>T</b>
Table Title	Table ID	Release Date
Means Of Transportation To Work By Educational Attainment	B08117	8/29/2006
Aggregate Travel Time To Work (In Minutes) Of Workers By Educational	B08118	8/29/2006
<u>Attainment</u>		
Means Of Transportation To Work By Workers' Earnings In The Past 12	B08119	8/29/2006
Months (In 2005 Inflation-Adjusted Dollars)		
Aggregate Travel Time To Work (In Minutes) Of Workers By Workers'	B08120	8/29/2006
Earnings In The Past 12 Months (In 2005 Inflation-Adjusted Dollars)		
Median Earnings In The Past 12 Months (In 2005 Inflation-Adjusted	B08121	8/29/2006
Dollars) By Means Of Transportation To Work	200121	0,23,2000
Means Of Transportation To Work By Poverty Status In The Past 12	B08122	8/29/2006
Months	B00122	0/29/2000
Aggregate Travel Time To Work (In Minutes) Of Workers By Poverty	B08123	8/29/2006
Status In The Past 12 Months	D00123	0,27,2000
	D00124	9/20/2006
Means Of Transportation To Work By Occupation	B08124	8/29/2006
Aggregate Travel Time To Work (In Minutes) Of Workers By Marital	B08116	8/29/2006
Status Of The World Provide Activities and the Control of the Cont	D00117	0/20/2005
Means Of Transportation To Work By Marital Status	B08115	8/29/2006

Aggregate Travel Time To Work (In Minutes) Of Workers (American	B08106C	8/29/2006
Indian And Alaska Native Alone)	DOOTOOC	8/29/2000
Aggregate Travel Time To Work (In Minutes) Of Workers (Asian Alone)	B08106D	8/29/2006
Aggregate Travel Time To Work (In Minutes) Of Workers (Native	B08106E	8/29/2006
Hawaiian And Other Pacific Islander Alone)		
Aggregate Travel Time To Work (In Minutes) Of Workers (Some Other	B08106F	8/29/2006
Race Alone)		
Aggregate Travel Time To Work (In Minutes) Of Workers (Two Or More	B08106G	8/29/2006
Races) Means Of Transportation To Work By Citizenship Status	B08111	8/29/2006
Aggregate Travel Time To Work (In Minutes) Of Workers By Citizenship	B08111	8/29/2006
Status	DU0112	8/29/2000
Means Of Transportation To Work By Language Spoken At Home And	B08113	8/29/2006
Ability To Speak English		
Aggregate Travel Time To Work (In Minutes) Of Workers By Language	B08114	8/29/2006
Spoken At Home And Ability To Speak English		
Aggregate Travel Time To Work (In Minutes) Of Workers By Occupation	B08125	8/29/2006
Means Of Transportation To Work By Industry	B08126	8/29/2006
Means Of Transportation To Work By Tenure	B08137	10/3/2006
Aggregate Travel Time To Work (In Minutes) Of Workers By Tenure	B08138	10/3/2006
Means Of Transportation To Work By Household Type	B08139	10/3/2006
Aggregate Travel Time To Work (In Minutes) Of Workers By Household	B08140	10/3/2006
Type  Means Of Transportation To Work By Vehicles Available	B08141	10/3/2006
Means Of Transportation To Work By Vehicles Available		
Aggregate Travel Time To Work (In Minutes) Of Workers By Vehicles Available	B08142	10/3/2006
Household Size By Vehicles Available	B08201	10/3/2006
Household Size By Number Of Workers In Household	B08202	10/3/2006
Aggregate Travel Time To Work (In Minutes) Of Workers By Means Of	B08136	8/29/2006
Transportation To Work		
Aggregate Travel Time To Work (In Minutes) Of Workers By Travel Time	B08135	8/29/2006
To Work		
Aggregate Travel Time To Work (In Minutes) Of Workers By Industry	B08127	8/29/2006
Means Of Transportation To Work By Class Of Worker	B08128	8/29/2006
Aggregate Travel Time To Work (In Minutes) Of Workers By Class Of	B08129	8/29/2006
Worker  Manage Of Transport of the Transport of the Property of Wards State And Country	D00120	9/20/2006
Means Of Transportation To Work By Place Of WorkState And County Level	B08130	8/29/2006
Aggregate Travel Time To Work (In Minutes) Of Workers By Place Of	B08131	8/29/2006
WorkState And County Level	200101	5, 27, 2000
Means Of Transportation To Work By Time Leaving Home To Go To	B08132	8/29/2006
Work		

Aggregate Travel Time To Work (In Minutes) Of Workers By Time	B08133	8/29/2006
Leaving Home To Go To Work		
Means Of Transportation To Work By Travel Time To Work	B08134	8/29/2006
Number Of Workers In Household By Vehicles Available	B08203	10/3/2006
Sex Of Workers By Means Of Transportation	B08006	8/29/2006
Aggregate Travel Time To Work (In Minutes) Of Workers (Hispanic Or Latino)	B08106I	8/29/2006
Aggregate Travel Time To Work (In Minutes) Of Workers By Sex	B08013	8/29/2006
Aggregate Travel Time To Work (In Minutes) Of Workers By Age	B08102	8/29/2006
Means Of Transportation To Work By Age	B08101	8/29/2006
Sex Of Workers By Place Of WorkState And County Level	B08007	8/29/2006
Place Of Work For Workers 16 Years And OverNot Metropolitan/Micropolitan Statistical Area Level	B08018	8/29/2006
Place Of Work For Workers 16 Years And OverMicropolitan Statistical Area Level	B08017	8/29/2006
Place Of Work For Workers 16 Years And OverMetropolitan Statistical  Area Level	B08016	8/29/2006
Aggregate Number Of Vehicles (Car, Truck, Or Van) Used In Commuting  By Workers 16 Years And Over By Sex	B08015	8/29/2006
Sex Of Workers By Vehicles Available	B08014	10/3/2006
Sex Of Workers By Travel Time To Work	B08012	8/29/2006
Sex Of Workers By Time Leaving Home To Go To Work	B08011	8/29/2006
Sex Of Workers By Place Of WorkMinor Civil Division Level For 12 Selected States (CT, ME, MA, MI, MN, NH, NJ, NY, PA, RI, VT, WI)	B08009	8/29/2006
Sex Of Workers By Place Of WorkPlace Level	B08008	8/29/2006
Aggregate Travel Time To Work (In Minutes) Of Workers (White Alone, Not Hispanic Or Latino)	В08106Н	8/29/2006
Aggregate Travel Time To Work (In Minutes) Of Workers (Black Or African American Alone)	B08106B	8/29/2006
Means Of Transportation To Work (Black Or African American Alone)	B08105B	8/29/2006
Means Of Transportation To Work (Asian Alone)	B08105D	8/29/2006
Means Of Transportation To Work (Native Hawaiian And Other Pacific Islander Alone)	B08105E	8/29/2006
Means Of Transportation To Work (Some Other Race Alone)	B08105F	8/29/2006
Means Of Transportation To Work (American Indian And Alaska Native Alone)	B08105C	8/29/2006
Means Of Transportation To Work (Two Or More Races)	B08105G	8/29/2006
Means Of Transportation To Work (White Alone, Not Hispanic Or Latino)	B08105H	8/29/2006
Means Of Transportation To Work (Hispanic Or Latino)	B08105I	8/29/2006
Aggregate Travel Time To Work (In Minutes) Of Workers (White Alone)	B08106A	8/29/2006

Means Of Transportation To Work (White Alone)	B08105A	8/29/2006
Median Age By Means Of Transportation To Work	B08103	8/29/2006
Kitchen Facilities		
Table Title	Table ID	Release Date
Kitchen Facilities For All Housing Units	B25051	10/3/2006
Tenure By Kitchen Facilities	B25053	10/3/2006
<del></del>		
Kitchen Facilities For Occupied Housing Units (Two Or More Races Householder)	B25052G	10/3/2006
Kitchen Facilities For Occupied Housing Units (Some Other Race Alone	B25052F	10/3/2006
Householder)	B230321	10/3/2000
Kitchen Facilities For Occupied Housing Units (Native Hawaiian And	B25052E	10/3/2006
Other Pacific Islander Alone Householder)		
Kitchen Facilities For Occupied Housing Units (Hispanic Or Latino	B25052I	10/3/2006
Householder)		
Kitchen Facilities For Occupied Housing Units (White Alone, Not	B25052H	10/3/2006
Hispanic Or Latino)		
Kitchen Facilities For Occupied Housing Units (Asian Alone	B25052D	10/3/2006
Householder)	7,7,7,7,7	10/2/2004
Kitchen Facilities For Occupied Housing Units (American Indian And	B25052C	10/3/2006
Alaska Native Alone Householder)		
Kitchen Facilities For Occupied Housing Units (Black Or African	B25052B	10/3/2006
American Alone Householder)		
Kitchen Facilities For Occupied Housing Units (White Alone	B25052A	10/3/2006
Householder)	<u> </u>	10/2/200
Kitchen Facilities For Occupied Housing Units	B25052	10/3/2006
Kitchen Facilities By Meals Included In Rent	B25054	10/3/2006
Languaga		
Language	Table ID	Dalaga Data
Table Title	Table ID	Release Date
Nativity By Language Spoken At Home By Ability To Speak English For The Population 5 Years And Over (Native Hawaiian And Other Pacific	B16005E	10/3/2006
Islander Alone)		
Poverty Status In The Past 12 Months By Age By Language Spoken At	B16009	10/3/2006
Home For The Population 5 Years And Over	B10007	10/3/2000
Nativity By Language Spoken At Home By Ability To Speak English For	B16005H	10/3/2006
The Population 5 Years And Over (White Alone, Not Hispanic Or Latino)	<b>D</b> 1000311	10/3/2000
Language Spoken At Home By Ability To Speak English For The	B16001	8/15/2006
Population 5 Years And Over	D10001	0/13/2000
*	D16002	10/2/2006
Household Language By Linguistic Isolation	B16002	10/3/2006
Age By Language Spoken At Home By Ability To Speak English For The	B16004	8/15/2006
Population 5 Years And Over		

Nativity By Language Spoken At Home By Ability To Speak English For The Population 5 Years And Over	B16005	10/3/2006
Nativity By Language Spoken At Home By Ability To Speak English For The Population 5 Years And Over (White Alone)	B16005A	10/3/2006
Nativity By Language Spoken At Home By Ability To Speak English For The Population 5 Years And Over (Black Or African American Alone)	B16005B	10/3/2006
Nativity By Language Spoken At Home By Ability To Speak English For The Population 5 Years And Over (American Indian And Alaska Native Alone)	B16005C	10/3/2006
Nativity By Language Spoken At Home By Ability To Speak English For The Population 5 Years And Over (Asian Alone)	B16005D	10/3/2006
Nativity By Language Spoken At Home By Ability To Speak English For The Population 5 Years And Over (Some Other Race Alone)	B16005F	10/3/2006
Educational Attainment And Employment Status By Language Spoken At Home For The Population 25 Years And Over	B16010	10/3/2006
Citizenship Status By Age By Language Spoken At Home For The Population 5 Years And Over	B16008	10/3/2006
Age By Language Spoken At Home For The Population 5 Years And Over	B16007	8/15/2006
Language Spoken At Home By Ability To Speak English For The Population 5 Years And Over (Hispanic Or Latino)	B16006	10/3/2006
Nativity By Language Spoken At Home By Ability To Speak English For The Population 5 Years And Over (Hispanic Or Latino)	B16005I	10/3/2006
Nativity By Language Spoken At Home By Ability To Speak English For The Population 5 Years And Over (Two Or More Races)	B16005G	10/3/2006
Marital Status		
Table Title	Table ID	Release Date
Median Age At First Marriage	B12007	8/15/2006
Marital Status By Sex By Labor Force Participation	B12006	8/29/2006
Sex By Marital Status For The Population 15 Years And Over (Hispanic Or Latino)	B12002I	8/15/2006
Sex By Marital Status For The Population 15 Years And Over (White Alone, Not Hispanic Or Latino)	B12002H	8/15/2006
Sex By Marital Status For The Population 15 Years And Over (Two Or More Races)	B12002G	8/15/2006
Sex By Marital Status For The Population 15 Years And Over (Some Other Race Alone)	B12002F	8/15/2006
Sex By Marital Status For The Population 15 Years And Over (Native Hawaiian And Other Pacific Islander Alone)	B12002E	8/15/2006
Median Age At First Marriage (White Alone)	B12007A	8/15/2006
Median Age At First Marriage (Black Or African American Alone)	B12007B	8/15/2006

Modion Ago At First Marriago (Amorican Indian And Alaska Neti	D12007C	0/15/2006
Median Age At First Marriage (American Indian And Alaska Native Alone)	B12007C	8/15/2006
Median Age At First Marriage (Asian Alone)	B12007D	8/15/2006
Median Age At First Marriage (Some Other Race Alone)	B12007F	8/15/2006
Median Age At First Marriage (Two Or More Races)	B12007G	8/15/2006
Median Age At First Marriage (White Alone, Not Hispanic Or Latino)	B12007H	8/15/2006
Median Age At First Marriage (Hispanic Or Latino)	B12007I	8/15/2006
Median Age At First Marriage (Native Hawaiian And Other Pacific	B12007E	8/15/2006
<u>Islander Alone)</u>		
Sex By Marital Status For The Population 15 Years And Over (Asian	B12002D	8/15/2006
Alone)  Say Dy Marital Status For The Depulation 15 Years And Over (American	D12002C	9/15/2006
Sex By Marital Status For The Population 15 Years And Over (American Indian And Alaska Native Alone)	B12002C	8/15/2006
	B12005	8/29/2006
Marital Status By Citizenship Status  Say Dy Marital Status By And For The Population 15 Vegra And Over	B12003	8/29/2006
Sex By Marital Status By Age For The Population 15 Years And Over	B12002 B12001	8/15/2006
Sex By Marital Status For The Population 15 Years And Over		
Sex By Marital Status For The Population 15 Years And Over (White Alone)	B12002A	8/15/2006
Sex By Marital Status For The Population 15 Years And Over (Black Or	B12002B	8/15/2006
African American Alone)		
Migration		
Migration Table Title	Table ID	Release Date
Table Title	Table ID	Release Date
	Table ID B07012	Release Date 8/29/2006
Table Title  Residence 1 Year Ago By Poverty Status In The Past 12 Months In The		
Table Title  Residence 1 Year Ago By Poverty Status In The Past 12 Months In The  United States	B07012	8/29/2006
Table Title  Residence 1 Year Ago By Poverty Status In The Past 12 Months In The United States  Residence 1 Year Ago By Household Type In The United States	B07012 B07014	8/29/2006 10/3/2006
Table Title  Residence 1 Year Ago By Poverty Status In The Past 12 Months In The United States  Residence 1 Year Ago By Household Type In The United States  Movers Between Regions In The United States  Residence 1 Year Ago Metropolitan Statistical Area Level In The United States	B07012 B07014 B07101 B07201	8/29/2006 10/3/2006 8/15/2006 8/15/2006
Table Title  Residence 1 Year Ago By Poverty Status In The Past 12 Months In The United States  Residence 1 Year Ago By Household Type In The United States  Movers Between Regions In The United States  Residence 1 Year Ago Metropolitan Statistical Area Level In The United States  Residence 1 Year Ago Micropolitan Statistical Area Level In The United States	B07012 B07014 B07101	8/29/2006 10/3/2006 8/15/2006
Table Title  Residence 1 Year Ago By Poverty Status In The Past 12 Months In The United States  Residence 1 Year Ago By Household Type In The United States  Movers Between Regions In The United States  Residence 1 Year Ago Metropolitan Statistical Area Level In The United States  Residence 1 Year Ago Micropolitan Statistical Area Level In The United States	B07012 B07014 B07101 B07201 B07202	8/29/2006 10/3/2006 8/15/2006 8/15/2006 8/15/2006
Table Title  Residence 1 Year Ago By Poverty Status In The Past 12 Months In The United States  Residence 1 Year Ago By Household Type In The United States  Movers Between Regions In The United States  Residence 1 Year Ago Metropolitan Statistical Area Level In The United States  Residence 1 Year Ago Micropolitan Statistical Area Level In The United States  Residence 1 Year Ago Micropolitan Statistical Area Level In The United States  Residence 1 Year Ago Not Metropolitan/Micropolitan Statistical Area	B07012 B07014 B07101 B07201	8/29/2006 10/3/2006 8/15/2006 8/15/2006
Table Title  Residence 1 Year Ago By Poverty Status In The Past 12 Months In The United States  Residence 1 Year Ago By Household Type In The United States  Movers Between Regions In The United States  Residence 1 Year Ago Metropolitan Statistical Area Level In The United States  Residence 1 Year Ago Micropolitan Statistical Area Level In The United States  Residence 1 Year Ago Micropolitan Statistical Area Level In The United States  Residence 1 Year Ago Not Metropolitan/Micropolitan Statistical Area Level In The United States	B07012 B07014 B07101 B07201 B07202 B07203	8/29/2006 10/3/2006 8/15/2006 8/15/2006 8/15/2006
Table Title  Residence 1 Year Ago By Poverty Status In The Past 12 Months In The United States  Residence 1 Year Ago By Household Type In The United States  Movers Between Regions In The United States  Residence 1 Year Ago Metropolitan Statistical Area Level In The United States  Residence 1 Year Ago Micropolitan Statistical Area Level In The United States  Residence 1 Year Ago Not Metropolitan/Micropolitan Statistical Area Level In The United States  Residence 1 Year Ago Not Metropolitan/Micropolitan Statistical Area Level In The United States  Residence 1 Year Ago State, County And Place Level In The United	B07012 B07014 B07101 B07201 B07202	8/29/2006 10/3/2006 8/15/2006 8/15/2006 8/15/2006
Table Title  Residence 1 Year Ago By Poverty Status In The Past 12 Months In The United States  Residence 1 Year Ago By Household Type In The United States  Movers Between Regions In The United States  Residence 1 Year Ago Metropolitan Statistical Area Level In The United States  Residence 1 Year Ago Micropolitan Statistical Area Level In The United States  Residence 1 Year Ago Micropolitan Statistical Area Level In The United States  Residence 1 Year Ago Not Metropolitan/Micropolitan Statistical Area Level In The United States	B07012 B07014 B07101 B07201 B07202 B07203	8/29/2006 10/3/2006 8/15/2006 8/15/2006 8/15/2006
Table Title  Residence 1 Year Ago By Poverty Status In The Past 12 Months In The United States  Residence 1 Year Ago By Household Type In The United States  Movers Between Regions In The United States  Residence 1 Year Ago Metropolitan Statistical Area Level In The United States  Residence 1 Year Ago Micropolitan Statistical Area Level In The United States  Residence 1 Year Ago Not Metropolitan/Micropolitan Statistical Area Level In The United States  Residence 1 Year Ago Not Metropolitan/Micropolitan Statistical Area Level In The United States  Residence 1 Year Ago State, County And Place Level In The United States	B07012  B07014  B07101  B07201  B07202  B07203  B07204	8/29/2006 10/3/2006 8/15/2006 8/15/2006 8/15/2006 8/15/2006
Table Title  Residence 1 Year Ago By Poverty Status In The Past 12 Months In The United States  Residence 1 Year Ago By Household Type In The United States  Movers Between Regions In The United States  Residence 1 Year Ago Metropolitan Statistical Area Level In The United States  Residence 1 Year Ago Micropolitan Statistical Area Level In The United States  Residence 1 Year Ago Not Metropolitan/Micropolitan Statistical Area Level In The United States  Residence 1 Year Ago State, County And Place Level In The United States  Residence 1 Year Ago By Race (Some Other Race Alone) In The United States  Residence 1 Year Ago By Race (American Indian And Alaska Native	B07012  B07014  B07101  B07201  B07202  B07203  B07204	8/29/2006 10/3/2006 8/15/2006 8/15/2006 8/15/2006 8/15/2006
Table Title  Residence 1 Year Ago By Poverty Status In The Past 12 Months In The United States  Residence 1 Year Ago By Household Type In The United States  Movers Between Regions In The United States  Residence 1 Year Ago Metropolitan Statistical Area Level In The United States  Residence 1 Year Ago Micropolitan Statistical Area Level In The United States  Residence 1 Year Ago Not Metropolitan/Micropolitan Statistical Area Level In The United States  Residence 1 Year Ago Not Metropolitan/Micropolitan Statistical Area Level In The United States  Residence 1 Year Ago State, County And Place Level In The United States  Residence 1 Year Ago By Race (Some Other Race Alone) In The United States	B07012  B07014  B07101  B07201  B07202  B07203  B07204  B07004F	8/29/2006 10/3/2006 8/15/2006 8/15/2006 8/15/2006 8/15/2006 8/15/2006
Residence 1 Year Ago By Poverty Status In The Past 12 Months In The United States  Residence 1 Year Ago By Household Type In The United States  Movers Between Regions In The United States  Residence 1 Year Ago Metropolitan Statistical Area Level In The United States  Residence 1 Year Ago Micropolitan Statistical Area Level In The United States  Residence 1 Year Ago Micropolitan Statistical Area Level In The United States  Residence 1 Year Ago Not Metropolitan/Micropolitan Statistical Area Level In The United States  Residence 1 Year Ago State, County And Place Level In The United States  Residence 1 Year Ago By Race (Some Other Race Alone) In The United States  Residence 1 Year Ago By Race (American Indian And Alaska Native Alone) In The United States  Residence 1 Year Ago By Race (Black Or African American Alone) In The	B07012  B07014  B07101  B07201  B07202  B07203  B07204  B07004F	8/29/2006 10/3/2006 8/15/2006 8/15/2006 8/15/2006 8/15/2006 8/15/2006
Table Title  Residence 1 Year Ago By Poverty Status In The Past 12 Months In The United States  Residence 1 Year Ago By Household Type In The United States  Movers Between Regions In The United States  Residence 1 Year Ago Metropolitan Statistical Area Level In The United States  Residence 1 Year Ago Micropolitan Statistical Area Level In The United States  Residence 1 Year Ago Not Metropolitan/Micropolitan Statistical Area Level In The United States  Residence 1 Year Ago State, County And Place Level In The United States  Residence 1 Year Ago By Race (Some Other Race Alone) In The United States  Residence 1 Year Ago By Race (American Indian And Alaska Native Alone) In The United States	B07012  B07014  B07101  B07201  B07202  B07203  B07204  B07004F  B07004C	8/29/2006 10/3/2006 8/15/2006 8/15/2006 8/15/2006 8/15/2006 8/15/2006 8/15/2006

Median Income In The Past 12 Months (In 2005 Inflation-Adjusted	B07011	8/29/2006
Dollars) By Residence 1 Year Ago In The United States		
Residence 1 Year Ago By Individual Income In The Past 12 Months (In	B07010	8/29/2006
2005 Inflation-Adjusted Dollars) In The United States		
Residence 1 Year Ago By Race (Asian Alone) In The United States	B07004D	8/15/2006
Median Age By Residence 1 Year Ago In The United States	B07002	8/15/2006
Residence 1 Year Ago By Sex In The United States	B07003	8/15/2006
Residence 1 Year Ago By Age In The United States	B07001	8/15/2006
Residence 1 Year Ago By Race (Native Hawaiian And Other Pacific Islander Alone) In The United States	B07004E	8/15/2006
Residence 1 Year Ago By Race (Two Or More Races) In The United States	B07004G	8/15/2006
Residence 1 Year Ago By Race (White Alone, Not Hispanic Or Latino) In The United States	В07004Н	8/15/2006
Residence 1 Year Ago By Tenure In The United States	B07013	10/3/2006
Residence 1 Year Ago By Race (Hispanic Or Latino) In The United States	B07004I	8/15/2006
Residence 1 Year Ago By Citizenship Status In The United States	B07007	8/15/2006
Residence 1 Year Ago By Marital Status In The United States	B07008	8/15/2006
Residence 1 Year Ago By Educational Attainment In The United States	B07009	8/15/2006
Residence 1 Year Ago By Race (White Alone) In The United States	B07004A	8/15/2006
Occupancy and Vacancy		
Table Title	Table ID	Release Date
Total Population In Occupied Housing Units By Tenure	B25008	10/3/2006
Housing Units	B25001	10/3/2006
Vacant - Current Residence Elsewhere	B25005	10/3/2006
Occupancy Status	B25002	10/3/2006
Vacancy Status	B25004	10/3/2006
	l	1
Occupation		
Table Title	Table ID	Release Date
Sex By Occupation For The Civilian Employed Population 16 Years And	D24040G	8/29/2006
	B24010G	0/29/2000
Over (Two Or More Races)	B24010G	0/29/2000
Over (Two Or More Races)  Occupation By Median Earnings In The Past 12 Months (In 2005 Inflation-	B24010G B24011	8/29/2006
Occupation By Median Earnings In The Past 12 Months (In 2005 Inflation-Adjusted Dollars) For The Civilian Employed Population 16 Years And		
Occupation By Median Earnings In The Past 12 Months (In 2005 Inflation-Adjusted Dollars) For The Civilian Employed Population 16 Years And Over	B24011	8/29/2006
Occupation By Median Earnings In The Past 12 Months (In 2005 Inflation-Adjusted Dollars) For The Civilian Employed Population 16 Years And Over  Sex By Occupation For The Civilian Employed Population 16 Years And		
Occupation By Median Earnings In The Past 12 Months (In 2005 Inflation-Adjusted Dollars) For The Civilian Employed Population 16 Years And Over  Sex By Occupation For The Civilian Employed Population 16 Years And Over (White Alone)	B24011 B24010A	8/29/2006 8/29/2006
Occupation By Median Earnings In The Past 12 Months (In 2005 Inflation-Adjusted Dollars) For The Civilian Employed Population 16 Years And Over  Sex By Occupation For The Civilian Employed Population 16 Years And	B24011	8/29/2006

	7.40407	0/00/000
Sex By Occupation For The Civilian Employed Population 16 Years And	B24010I	8/29/2006
Over (Hispanic Or Latino)		
Sex By Occupation For The Civilian Employed Population 16 Years And	B24010F	8/29/2006
Over (Some Other Race Alone)		
Sex By Occupation For The Civilian Employed Population 16 Years And	B24010E	8/29/2006
Over (Native Hawaiian And Other Pacific Islander Alone)		
Sex By Occupation For The Civilian Employed Population 16 Years And	B24010D	8/29/2006
Over (Asian Alone)		
Sex By Occupation And Median Earnings In The Past 12 Months (In 2005)	B24012	8/29/2006
Inflation-Adjusted Dollars) For The Civilian Employed Population 16		
Years And Over	D24010	0/20/2006
Sex By Occupation For The Civilian Employed Population 16 Years And	B24010	8/29/2006
Over Sex By Occupation And Median Earnings In The Past 12 Months (In 2005)	B24022	8/29/2006
Inflation-Adjusted Dollars) For The Full-Time, Year-Round Civilian	D24022	8/29/2000
Employed Population 16 Years And Over		
	D24021	0/20/2006
Occupation By Median Earnings In The Past 12 Months (In 2005 Inflation-	B24021	8/29/2006
Adjusted Dollars) For The Full-Time, Year-Round Civilian Employed Population 16 Years And Over		
Sex By Occupation For The Full-Time, Year-Round Civilian Employed	B24020	8/29/2006
Population 16 Years And Over		
Sex By Occupation For The Civilian Employed Population 16 Years And	B24010H	8/29/2006
Over (White Alone, Not Hispanic Or Latino)		
Occupation By Class Of Worker For The Civilian Employed Population 16	B24060	8/29/2006
Years And Over		
Sex By Occupation For The Civilian Employed Population 16 Years And	B24010C	8/29/2006
Over (American Indian And Alaska Native Alone)		
	•	
Owner Costs		
Table Title	Table ID	Release Date
Median Selected Monthly Owner Costs (Dollars) By Mortgage Status	B25088	10/3/2006
Mortgage Status And Selected Monthly Owner Costs	B25087	10/3/2006
Aggregate Selected Monthly Owner Costs (Dollars) By Mortgage Status	B25089	10/3/2006
Mortgage Status By Selected Monthly Owner Costs As A Percentage Of	B25091	10/3/2006
Household Income In The Past 12 Months	220071	10,0,200
Mortgage Status By Household Income In The Past 12 Months (In 2005)	B25098	10/3/2006
Inflation-Adjusted Dollars)	D23070	10/3/2000
Monthly Housing Costs	B25104	10/3/2006
Median Selected Monthly Owner Costs As A Percentage Of Household Income In The Past 12 Months	B25092	10/3/2006
IIICOME III THE FAST 12 IVIOHUIS		

Tenure By Housing Costs As A Percentage Of Household Income In The Past 12 Months	B25106	10/3/2006
Median Monthly Housing Costs (Dollars)	B25105	10/3/2006
Mortgage Status By Median Real Estate Taxes Paid (Dollars)	B25103	10/3/2006
Mortgage Status By Real Estate Taxes Paid	B25102	10/3/2006
Mortgage Status By Monthly Housing Costs As A Percentage Of Household Income In The Past 12 Months	B25101	10/3/2006
Mortgage Status By Ratio Of Value To Household Income In The Past 12 Months	B25100	10/3/2006
Mortgage Status By Median Household Income In The Past 12 Months (In 2005 Inflation-Adjusted Dollars)	B25099	10/3/2006
Mortgage Status By Median Value (Dollars)	B25097	10/3/2006
Selected Monthly Owner Costs	B25094	10/3/2006
Mortgage Status	B25081	10/3/2006
Owner Statistics		
Table Title	Table ID	Release Date
Age Of Householder By Gross Rent As A Percentage Of Household Income In The Past 12 Months	B25072	10/3/2006
Age Of Householder By Selected Monthly Owner Costs As A Percentage Of Household Income In The Past 12 Months	B25093	10/3/2006
Place of Birth-Domestic		
Table Title	Table ID	Release Date
Place Of Birth By Race (White Alone, Not Hispanic Or Latino) In The	B06004H	8/15/2006
<u>United States</u> <u>Place Of Birth By Race (Native Hawaiian And Other Pacific Islander</u>	B06004E	8/15/2006
Alone) In The United States		
Median Age By Place Of Birth In The United States	B06002	8/15/2006
Place Of Birth By Race (Asian Alone) In The United States	B06004D	8/15/2006
Place Of Birth By Race (American Indian And Alaska Native Alone) In The United States	B06004C	8/15/2006
Place Of Birth By Race (Black Or African American Alone) In The United States	B06004B	8/15/2006
Place Of Birth By Citizenship Status	B05002	8/15/2006
Place Of Birth By Age In The United States	B06001	8/15/2006
Place Of Birth By Race (White Alone) In The United States	B06004A	8/15/2006
Place Of Birth By Race (Some Other Race Alone) In The United States	B06004F	8/15/2006
Place Of Birth By Race (Two Or More Races) In The United States	B06004G	8/15/2006
Place Of Birth By Household Type In The United States	B06014	10/3/2006

Place Of Birth By Poverty Status In The Past 12 Months In The United States	B06012	8/29/2006
Place Of Birth By Individual Income In The Past 12 Months (In 2005)	B06010	8/29/2006
Inflation-Adjusted Dollars) In The United States		
Place Of Birth By Educational Attainment In The United States	B06009	8/15/2006
Place Of Birth By Marital Status In The United States	B06008	8/15/2006
Place Of Birth By Language Spoken At Home And Ability To Speak	B06007	8/15/2006
English In The United States		
Place Of Birth By Race (Hispanic Or Latino) In The United States	B06004I	8/15/2006
Place Of Birth By Tenure In The United States	B06013	10/3/2006
Place Of Birth By Sex In The United States	B06003	8/15/2006
Median Income In The Past 12 Months (In 2005 Inflation-Adjusted	B06011	8/29/2006
Dollars) By Place Of Birth In The United States		
	•	
Place of Work		
Table Title	Table ID	Release Date
Sex Of Workers By Travel Time To Work For Workplace Geography	B08412	10/3/2006
Means Of Transportation To Work By Citizenship Status For Workplace	B08511	10/3/2006
Geography		
Means Of Transportation To Work By Language Spoken At Home And	B08513	10/3/2006
Ability To Speak English For Workplace Geography		
Means Of Transportation To Work By Marital Status For Workplace	B08515	10/3/2006
Geography	D00510	10/0/2005
Means Of Transportation To Work By Workers' Earnings In The Past 12	B08519	10/3/2006
Months (In 2005 Inflation-Adjusted Dollars) For Workplace Geography	200221	10/0/000
Median Earnings In The Past 12 Months (In 2005 Inflation-Adjusted	B08521	10/3/2006
Dollars) By Means Of Transportation To Work For Workplace Geography		
Means Of Transportation To Work By Poverty Status In The Past 12	B08522	10/3/2006
Months For Workplace Geography		
Means Of Transportation To Work By Industry For Workplace Geography	B08526	10/3/2006
Means Of Transportation To Work For Workplace Geography (Hispanic	B08505I	10/3/2006
Or Latino)	DOGGGGII	10/2/2006
Means Of Transportation To Work For Workplace Geography (White	B08505H	10/3/2006
Alone, Not Hispanic Or Latino)	D005050	10/2/2005
Means Of Transportation To Work For Workplace Geography (Two Or	B08505G	10/3/2006
More Races) Means Of Transportation To Work For Workplace Geography (Some Other	B08505F	10/3/2006
Race Alone)	D003031	10/3/2000
Means Of Transportation To Work For Workplace Geography (Native	B08505E	10/3/2006
Hawaiian And Other Pacific Islander Alone)	DOODODE	10/3/2000
Means Of Transportation To Work For Workplace Geography (Asian	B08505D	10/3/2006
means of Transportation to Work For Workplace Geography (Asian	שנטנטטע	10/3/2000

Alone)		
Means Of Transportation To Work For Workplace Geography (Black Or	B08505B	10/3/2006
African American Alone)		
Means Of Transportation To Work For Workplace Geography (White	B08505A	10/3/2006
Alone)		
Median Age By Means Of Transportation To Work For Workplace	B08503	10/3/2006
Geography		
Means Of Transportation To Work By Age For Workplace Geography	B08501	10/3/2006
Means Of Transportation To Work By Occupation For Workplace Geography	B08524	10/3/2006
Means Of Transportation To Work By Class Of Worker For Workplace Geography	B08528	10/3/2006
Means Of Transportation To Work By Time Arriving At Work From Home For Workplace Geography	B08532	10/3/2006
Sex Of Workers By Means Of Transportation For Workplace Geography	B08406	10/3/2006
Means Of Transportation To Work By Vehicles Available For Workplace Geography	B08541	10/3/2006
Means Of Transportation To Work By Household Type For Workplace Geography	B08539	10/3/2006
Means Of Transportation To Work By Tenure For Workplace Geography	B08537	10/3/2006
Aggregate Travel Time To Work (In Minutes) Of Workers By Means Of	B08536	10/3/2006
Transportation To Work For Workplace Geography		
Means Of Transportation To Work By Educational Attainment For Workplace Geography	B08517	10/3/2006
Means Of Transportation To Work By Travel Time To Work For Workplace Geography	B08534	10/3/2006
Means Of Transportation To Work For Workplace Geography (American Indian And Alaska Native Alone)	B08505C	10/3/2006
Plumbing Facilities		
Table Title	Table ID	Release Date
Plumbing Facilities For Occupied Housing Units (American Indian And Alaska Native Alone Householder)	B25048C	10/3/2006
Plumbing Facilities For Occupied Housing Units (Black Or African American Alone Householder)	B25048B	10/3/2006
Plumbing Facilities For Occupied Housing Units (Asian Alone Householder)	B25048D	10/3/2006
Plumbing Facilities For Occupied Housing Units (Native Hawaiian And Other Pacific Islander Alone Householder)	B25048E	10/3/2006
Plumbing Facilities For Occupied Housing Units (Some Other Race Alone Householder)	B25048F	10/3/2006

	D05040G	10/0/0006
Plumbing Facilities For Occupied Housing Units (Two Or More Races Householder)	B25048G	10/3/2006
Plumbing Facilities For Occupied Housing Units (White Alone, Not	B25048H	10/3/2006
Hispanic Or Latino Householder)	<b>D2</b> 30 1011	10/3/2000
Plumbing Facilities For Occupied Housing Units (Hispanic Or Latino	B25048I	10/3/2006
Householder)		
Tenure By Plumbing Facilities	B25049	10/3/2006
Plumbing Facilities For Occupied Housing Units	B25048	10/3/2006
Plumbing Facilities For All Housing Units	B25047	10/3/2006
Plumbing Facilities For Occupied Housing Units (White Alone	B25048A	10/3/2006
<u>Householder</u> )		
Poverty		
Table Title	Table ID	Release Date
Ratio Of Income To Poverty Level In The Past 12 Months Of Families By	B17022	8/29/2006
Family Type By Presence Of Related Children Under 18 Years By Age Of		
Related Children		
Poverty Status In The Past 12 Months Of Related Children Under 18 Years	B17006	8/29/2006
By Family Type By Age Of Related Children Under 18 Years		
Poverty Status In The Past 12 Months By Sex By Age (Asian Alone)	B17001D	8/29/2006
Poverty Status In The Past 12 Months Of Individuals By Household Type	B17021	8/29/2006
Poverty Status In The Past 12 Months Of Unrelated Individuals 15 Years	B17007	8/29/2006
And Over By Sex By Age		
Aggregate Income Deficit (Dollars) In The Past 12 Months Of Unrelated	B17008	8/29/2006
Individuals By Sex		
Poverty Status By Work Experience Of Unrelated Individuals By	B17009	8/29/2006
Householder Status		
Poverty Status In The Past 12 Months Of Families By Family Type By	B17010	8/29/2006
Presence Of Related Children Under 18 Years By Age Of Related		
<u>Children</u>		
Poverty Status In The Past 12 Months Of Families By Family Type By	B17010A	8/29/2006
Presence Of Related Children Under 18 Years By Age Of Related Children		
(White Alone Householder)	D17010D	0/20/2006
Process of Polytra Children Linder 18 Years By Age Of Polytra Children	B17010B	8/29/2006
Presence Of Related Children Under 18 Years By Age Of Related Children (Black Or African American Alone Householder)		
Poverty Status In The Past 12 Months By Age (Hispanic Or Latino)	B17020I	8/29/2006
Poverty Status In The Past 12 Months Of Individuals By Sex By	B17005	8/29/2006
Employment Status		0.45.5.45.0.5
Poverty Status In The Past 12 Months Of Individuals By Sex By Work	B17004	8/29/2006
<u>Experience</u>		

	Т	
Poverty Status In The Past 12 Months Of Individuals By Sex By Educational Attainment	B17003	8/29/2006
Poverty Status In The Past 12 Months By Sex By Age	B17001	8/29/2006
Poverty Status In The Past 12 Months By Sex By Age (White Alone)	B17001A	8/29/2006
Poverty Status In The Past 12 Months By Sex By Age (Black Or African American Alone)	B17001B	8/29/2006
Poverty Status In The Past 12 Months By Sex By Age (American Indian And Alaska Native Alone)	B17001C	8/29/2006
Poverty Status In The Past 12 Months By Sex By Age (Native Hawaiian And Other Pacific Islander Alone)	B17001E	8/29/2006
Poverty Status In The Past 12 Months By Sex By Age (Some Other Race Alone)	B17001F	8/29/2006
Poverty Status In The Past 12 Months By Sex By Age (Two Or More Races)	B17001G	8/29/2006
Poverty Status In The Past 12 Months By Sex By Age (White Alone, Not Hispanic Or Latino)	B17001H	8/29/2006
Poverty Status In The Past 12 Months By Sex By Age (Hispanic Or Latino)	B17001I	8/29/2006
Ratio Of Income In The Past 12 Months To Poverty Level	B17002	8/29/2006
Poverty Status In The Past 12 Months Of Families By Family Type By Presence Of Related Children Under 18 Years By Age Of Related Children (American Indian And Alaska Native Alone	B17010C	8/29/2006
Poverty Status In The Past 12 Months Of Families By Family Type By Presence Of Related Children Under 18 Years By Age Of Related Children (Asian Alone Householder)	B17010D	8/29/2006
Poverty Status In The Past 12 Months By Age (American Indian And Alaska Native Alone)	B17020C	8/29/2006
Poverty Status In The Past 12 Months Of Families By Household Type By Number Of Related Children Under 18 Years	B17012	8/29/2006
Poverty Status In The Past 12 Months Of Families By Household Type By Number Of Persons In Family	B17013	8/29/2006
Poverty Status In The Past 12 Months Of Families By Household Type By Number Of Workers In Family	B17014	8/29/2006
Poverty Status In The Past 12 Months Of Families By Family Type By Social Security Income By Supplemental Security Income (SSI) And Cash Public Assistance Income	B17015	8/29/2006
Poverty Status In The Past 12 Months Of Families By Family Type By Work Experience Of Householder And Spouse	B17016	8/29/2006
Poverty Status In The Past 12 Months By Age (Black Or African American Alone)	B17020B	8/29/2006
Poverty Status In The Past 12 Months By Household Type By Age Of Householder	B17017	8/29/2006

Poverty Status In The Past 12 Months By Age (White Alone)	B17020A	8/29/2006
Aggregate Income Deficit (Dollars) In The Past 12 Months For Families	B17011	8/29/2006
By Family Type		
Poverty Status In The Past 12 Months Of Families By Family Type By	B17010I	8/29/2006
Presence Of Related Children Under 18 Years By Age Of Related Children		
(Hispanic Or Latino)		
Poverty Status In The Past 12 Months Of Families By Family Type By	B17010H	8/29/2006
Presence Of Related Children Under 18 Years By Age Of Related Children		
(White Alone, Not Hispanic Or Latino Householder)		
Poverty Status In The Past 12 Months Of Families By Family Type By	B17010E	8/29/2006
Presence Of Related Children Under 18 Years By Age Of Related Children		
(Native Hawaiian And Other Pacific Islander Alone		
Poverty Status In The Past 12 Months By Age (White Alone, Not Hispanic	B17020H	8/29/2006
Or Latino)	D.15020.G	0/20/2005
Poverty Status In The Past 12 Months By Age (Two Or More Races)	B17020G	8/29/2006
Poverty Status In The Past 12 Months By Age (Some Other Race Alone)	B17020F	8/29/2006
Poverty Status In The Past 12 Months Of Families By Family Type By	B17010F	8/29/2006
Presence Of Related Children Under 18 Years By Age Of Related Children (Some Other Race Alone Householder)		
<del></del>		
Poverty Status In The Past 12 Months Of Families By Household Type By	B17019	10/3/2006
Tenure  Percentry Status In The Post 12 Months By Age (Notive Howeiien And Other	D17020E	8/29/2006
Poverty Status In The Past 12 Months By Age (Native Hawaiian And Other Pacific Islander Alone)	B17020E	8/29/2000
Poverty Status In The Past 12 Months By Age (Asian Alone)	B17020D	8/29/2006
Poverty Status In The Past 12 Months Of Families By Family Type By	B17020D	8/29/2006
Presence Of Related Children Under 18 Years By Age Of Related Children	<b>D</b> 17010 <b>G</b>	0/27/2000
(Two Or More Races Householder)		
Poverty Status In The Past 12 Months Of Families By Household Type By	B17018	8/29/2006
Educational Attainment Of Householder	D17016	0/29/2000
Race		
Table Title	Table ID	Release Date
Native Hawaiian And Other Pacific Islander Alone By Selected Groups	B02007	8/15/2006
Native Hawaiian And Other Pacific Islander Alone Or In Combination	B02007	8/15/2006
With One Or More Other Races	102012	0/13/2000
Race	B02001	8/15/2006
Race	B02003	8/15/2006
American Indian And Alaska Native Alone For Selected Tribal Groupings	B02005	8/15/2006
Asian Alone By Selected Groups	B02006	8/15/2006
White Alone Or In Combination With One Or More Other Races	B02008	8/15/2006
Black Or African American Alone Or In Combination With One Or More	B02008 B02009	8/15/2006
DIACK OF ATTICAL ATTICAL ATORE OF THE COMBINIATION WITH ONE OF WOLF	DU2009	0/13/2000

Other Races		
American Indian And Alaska Native Alone Or In Combination With One	B02010	8/15/2006
Or More Other Races	<b>D</b> 02010	0/13/2000
Asian Alone Or In Combination With One Or More Other Races	B02011	8/15/2006
Some Other Race Alone Or In Combination With One Or More Other	B02013	8/15/2006
Races		
December 11 11 11 11 11 11 11 11 11 11 11 11 11		
Race of Householder  Table Title	Table ID	Release Date
Race Of Householder	B25006	10/3/2006
Race of Householder	D23000	10/3/2000
Relationship		
Table Title	Table ID	Release Date
Presence Of Unmarried Partner Of Householder By Household Type For	B09008	10/3/2006
Children Under 18 Years In Households		
Relationship By Household Type (Including Living Alone) For The	B09017	8/15/2006
Population 65 Years And Over		
Household Type (Including Living Alone) By Relationship For The	B09016	8/15/2006
Population In Households		
Receipt Of Supplemental Security Income (SSI), Cash Public Assistance	B09010	10/3/2006
Income, Or Food Stamps In The Past 12 Months By Household Type For		
Children Under 18 Years In Households		
Own Children Under 18 Years By Family Type And Age	B09002	10/3/2006
Household Type And Relationship To Householder For Children Under 18 Years In Households	B09003	8/15/2006
Population Under 18 Years In Households By Household Type And Age	B09001	10/3/2006
Of Children In Households		
Renter Statistics	Γ	Γ
Table Title	Table ID	Release Date
Household Income In The Past 12 Months (In 2005 Inflation-Adjusted	B25122	10/3/2006
Dollars) By Gross Rent	D 4 7 0 7 7	10/0/000
Aggregate Gross Rent (Dollars)	B25065	10/3/2006
Median Gross Rent (Dollars)	B25064	10/3/2006
Gross Rent Production (Particular)	B25063	10/3/2006
Aggregate Rent Asked (Dollars)	B25062	10/3/2006
Rent Asked	B25061	10/3/2006
Aggregate Contract Rent (Dollars)	B25060	10/3/2006
Upper Contract Rent Quartile (Dollars)	B25059	10/3/2006
Median Contract Rent (Dollars)	B25058	10/3/2006

Aggregate Gross Rent (Dollars) By Year Structure Built	B25112	10/3/2006
Lower Contract Rent Quartile (Dollars)	B25057	10/3/2006
Contract Rent	B25056	10/3/2006
Median Gross Rent By Year Householder Moved Into Unit	B25113	10/3/2006
Aggregate Gross Rent By Year Householder Moved Into Unit	B25114	10/3/2006
Aggregate Gross Rent (Dollars) By Units In Structure	B25066	10/3/2006
Inclusion Of Utilities In Rent	B25069	10/3/2006
Bedrooms By Gross Rent	B25068	10/3/2006
Aggregate Gross Rent (Dollars) By Meals Included In Rent	B25067	10/3/2006
Household Income By Gross Rent As A Percentage Of Household Income	B25074	10/3/2006
In The Past 12 Months		
Units In Structure By Gross Rent As A Percentage Of Household Income In The Past 12 Months	B25073	10/3/2006
Median Gross Rent As A Percentage Of Household Income In The Past 12  Months (Dollars)	B25071	10/3/2006
Gross Rent As A Percentage Of Household Income In The Past 12 Months	B25070	10/3/2006
Median Gross Rent By Year Structure Built	B25111	10/3/2006
Rooms		
Table Title	Table ID	Release Date
Rooms	B25017	10/3/2006
Median Number Of Rooms	B25018	10/3/2006
Aggregate Number Of Rooms	B25019	10/3/2006
Tenure By Rooms	B25020	10/3/2006
Median Number Of Rooms By Tenure	B25021	10/3/2006
Aggregate Number Of Rooms By Vacancy Status	B25023	10/3/2006
Aggregate Number Of Rooms By Tenure	B25022	10/3/2006
	l .	l
School Enrollment		
Table Title	Table ID	Release Date
School Enrollment By Level Of School For The Population 3 Years And	B14001G	8/15/2006
Over (Two Or More Races)		
Sex By College Or Graduate School Enrollment By Type Of School By	B14004	8/15/2006
Age For The Population 15 Years And Over		
Sex By School Enrollment By Level Of School By Type Of School For The Population 3 Years And Over	B14002	8/15/2006
School Enrollment By Level Of School For The Population 3 Years And	B14001H	8/15/2006
Over (White Alone, Not Hispanic Or Latino)	3 3 2	
Sex By School Enrollment By Educational Attainment By Employment	B14005	8/29/2006
Status For The Population 16 To 19 Years		
School Enrollment Table Title School Enrollment By Level Of School For The Population 3 Years And Over (Two Or More Races)  Sex By College Or Graduate School Enrollment By Type Of School By Age For The Population 15 Years And Over  Sex By School Enrollment By Level Of School By Type Of School For The Population 3 Years And Over  School Enrollment By Level Of School For The Population 3 Years And Over (White Alone, Not Hispanic Or Latino)  Sex By School Enrollment By Educational Attainment By Employment	Table ID B14001G B14004 B14002 B14001H	Release Date 8/15/2006 8/15/2006 8/15/2006 8/15/2006

Poverty Status In The Past 12 Months By School Enrollment By Level Of	B14006	8/29/2006
School For The Population 3 Years And Over		
School Enrollment By Level Of School For The Population 3 Years And	B14001I	8/15/2006
Over (Hispanic Or Latino)		
School Enrollment By Level Of School For The Population 3 Years And	B14001F	8/15/2006
Over (Some Other Race Alone)		
School Enrollment By Level Of School For The Population 3 Years And	B14001E	8/15/2006
Over (Native Hawaiian And Other Pacific Islander Alone)		
School Enrollment By Level Of School For The Population 3 Years And	B14001D	8/15/2006
Over (Asian Alone)		
School Enrollment By Level Of School For The Population 3 Years And	B14001C	8/15/2006
Over (American Indian And Alaska Native Alone)		
School Enrollment By Level Of School For The Population 3 Years And	B14001B	8/15/2006
Over (Black Or African American Alone)		
School Enrollment By Level Of School For The Population 3 Years And	B14001A	8/15/2006
Over (White Alone)		
School Enrollment By Level Of School For The Population 3 Years And	B14001	8/15/2006
<u>Over</u>		
Sex By School Enrollment By Type Of School By Age For The Population	B14003	8/15/2006
3 Years And Over		
Sex and Age	T	Τ
Table Title	Table ID	Release Date
Modian Aga Dy Cay (Nativa Hayyaiian And Othan Dacific Islands Alens)		
Median Age By Sex (Native Hawaiian And Other Pacific Islander Alone)	B01002E	8/15/2006
Median Age By Sex (Asian Alone)	B01002D	8/15/2006
Median Age By Sex (Asian Alone)  Median Age By Sex (American Indian And Alaska Native)	B01002D B01002C	8/15/2006 8/15/2006
Median Age By Sex (Asian Alone)	B01002D	8/15/2006
Median Age By Sex (Asian Alone)  Median Age By Sex (American Indian And Alaska Native)  Median Age By Sex (Black Or African American Alone)  Sex By Age (Native Hawaiian And Other Pacific Islander Alone)	B01002D B01002C	8/15/2006 8/15/2006
Median Age By Sex (Asian Alone)  Median Age By Sex (American Indian And Alaska Native)  Median Age By Sex (Black Or African American Alone)	B01002D B01002C B01002B	8/15/2006 8/15/2006 8/15/2006
Median Age By Sex (Asian Alone)  Median Age By Sex (American Indian And Alaska Native)  Median Age By Sex (Black Or African American Alone)  Sex By Age (Native Hawaiian And Other Pacific Islander Alone)	B01002D B01002C B01002B B01001E	8/15/2006 8/15/2006 8/15/2006 8/15/2006
Median Age By Sex (Asian Alone)  Median Age By Sex (American Indian And Alaska Native)  Median Age By Sex (Black Or African American Alone)  Sex By Age (Native Hawaiian And Other Pacific Islander Alone)  Median Age By Sex	B01002D B01002C B01002B B01001E B01002	8/15/2006 8/15/2006 8/15/2006 8/15/2006 8/15/2006
Median Age By Sex (Asian Alone)  Median Age By Sex (American Indian And Alaska Native)  Median Age By Sex (Black Or African American Alone)  Sex By Age (Native Hawaiian And Other Pacific Islander Alone)  Median Age By Sex  Sex By Age (Hispanic Or Latino)	B01002D B01002C B01002B B01001E B01002 B01001I	8/15/2006 8/15/2006 8/15/2006 8/15/2006 8/15/2006 8/15/2006
Median Age By Sex (Asian Alone)  Median Age By Sex (American Indian And Alaska Native)  Median Age By Sex (Black Or African American Alone)  Sex By Age (Native Hawaiian And Other Pacific Islander Alone)  Median Age By Sex  Sex By Age (Hispanic Or Latino)  Sex By Age (White Alone, Not Hispanic Or Latino)	B01002D B01002C B01002B B01001E B01002 B01001I B01001H	8/15/2006 8/15/2006 8/15/2006 8/15/2006 8/15/2006 8/15/2006 8/15/2006
Median Age By Sex (Asian Alone)  Median Age By Sex (American Indian And Alaska Native)  Median Age By Sex (Black Or African American Alone)  Sex By Age (Native Hawaiian And Other Pacific Islander Alone)  Median Age By Sex  Sex By Age (Hispanic Or Latino)  Sex By Age (White Alone, Not Hispanic Or Latino)  Median Age By Sex (Some Other Race Alone)	B01002D B01002C B01002B B01001E B01002 B01001I B01001H B01002F	8/15/2006 8/15/2006 8/15/2006 8/15/2006 8/15/2006 8/15/2006 8/15/2006 8/15/2006
Median Age By Sex (Asian Alone)  Median Age By Sex (American Indian And Alaska Native)  Median Age By Sex (Black Or African American Alone)  Sex By Age (Native Hawaiian And Other Pacific Islander Alone)  Median Age By Sex  Sex By Age (Hispanic Or Latino)  Sex By Age (White Alone, Not Hispanic Or Latino)  Median Age By Sex (Some Other Race Alone)  Median Age By Sex (Two Or More Races)	B01002D B01002C B01002B B01001E B01001 B01001H B01002F B01002G	8/15/2006 8/15/2006 8/15/2006 8/15/2006 8/15/2006 8/15/2006 8/15/2006 8/15/2006
Median Age By Sex (Asian Alone)  Median Age By Sex (American Indian And Alaska Native)  Median Age By Sex (Black Or African American Alone)  Sex By Age (Native Hawaiian And Other Pacific Islander Alone)  Median Age By Sex  Sex By Age (Hispanic Or Latino)  Sex By Age (White Alone, Not Hispanic Or Latino)  Median Age By Sex (Some Other Race Alone)  Median Age By Sex (Two Or More Races)  Median Age By Sex (White Alone, Not Hispanic Or Latino)	B01002D B01002C B01002B B01001E B01002 B01001I B01001H B01002F B01002G B01002H	8/15/2006 8/15/2006 8/15/2006 8/15/2006 8/15/2006 8/15/2006 8/15/2006 8/15/2006 8/15/2006 8/15/2006
Median Age By Sex (Asian Alone)  Median Age By Sex (American Indian And Alaska Native)  Median Age By Sex (Black Or African American Alone)  Sex By Age (Native Hawaiian And Other Pacific Islander Alone)  Median Age By Sex  Sex By Age (Hispanic Or Latino)  Sex By Age (White Alone, Not Hispanic Or Latino)  Median Age By Sex (Some Other Race Alone)  Median Age By Sex (Two Or More Races)  Median Age By Sex (White Alone, Not Hispanic Or Latino)  Median Age By Sex (White Alone, Not Hispanic Or Latino)  Median Age By Sex (White Alone)	B01002D B01002C B01002B B01001E B01002 B01001I B01002F B01002F B01002G B01002H	8/15/2006 8/15/2006 8/15/2006 8/15/2006 8/15/2006 8/15/2006 8/15/2006 8/15/2006 8/15/2006 8/15/2006 8/15/2006
Median Age By Sex (Asian Alone)  Median Age By Sex (American Indian And Alaska Native)  Median Age By Sex (Black Or African American Alone)  Sex By Age (Native Hawaiian And Other Pacific Islander Alone)  Median Age By Sex  Sex By Age (Hispanic Or Latino)  Sex By Age (White Alone, Not Hispanic Or Latino)  Median Age By Sex (Some Other Race Alone)  Median Age By Sex (Two Or More Races)  Median Age By Sex (White Alone, Not Hispanic Or Latino)  Median Age By Sex (White Alone, Not Hispanic Or Latino)  Median Age By Sex (White Alone)  Sex By Age (Two Or More Races)	B01002D B01002C B01002B B01001E B01002 B01001I B01002F B01002G B01002H B01002A B01001G	8/15/2006 8/15/2006 8/15/2006 8/15/2006 8/15/2006 8/15/2006 8/15/2006 8/15/2006 8/15/2006 8/15/2006 8/15/2006 8/15/2006
Median Age By Sex (Asian Alone)  Median Age By Sex (American Indian And Alaska Native)  Median Age By Sex (Black Or African American Alone)  Sex By Age (Native Hawaiian And Other Pacific Islander Alone)  Median Age By Sex  Sex By Age (Hispanic Or Latino)  Sex By Age (White Alone, Not Hispanic Or Latino)  Median Age By Sex (Some Other Race Alone)  Median Age By Sex (Two Or More Races)  Median Age By Sex (White Alone, Not Hispanic Or Latino)  Median Age By Sex (White Alone, Not Hispanic Or Latino)  Median Age By Sex (White Alone)  Sex By Age (Two Or More Races)  Sex By Age (Two Or More Races)	B01002D B01002C B01002B B01001E B01002 B01001H B01002F B01002G B01002H B01002A B01001G B01001A	8/15/2006 8/15/2006 8/15/2006 8/15/2006 8/15/2006 8/15/2006 8/15/2006 8/15/2006 8/15/2006 8/15/2006 8/15/2006 8/15/2006 8/15/2006

Sex By Age	B01001	8/15/2006
Total Population	B01003	8/15/2006
Median Age By Sex (Hispanic Or Latino)	B01002I	8/15/2006
Sex By Age (Some Other Race Alone)	B01001F	8/15/2006
	I	l
Telephone Service Available		
Table Title	Table ID	Release Date
Telephone Service Available (Asian Alone Householder)	B25043D	10/3/2006
Telephone Service Available (Hispanic Or Latino Householder)	B25043I	10/3/2006
Tenure By Telephone Service Available By Age Of Householder	B25043	10/3/2006
Telephone Service Available (White Alone Householder)	B25043A	10/3/2006
Telephone Service Available (Black Or African American Alone	B25043B	10/3/2006
Householder)	D05040G	10/0/0005
<u>Telephone Service Available (American Indian And Alaska Native Alone</u> Householder)	B25043C	10/3/2006
Telephone Service Available (Native Hawaiian And Other Pacific Islander	B25043E	10/3/2006
Alone Householder)	B23013E	10/3/2000
Telephone Service Available (White Alone, Not Hispanic Or Latino	B25043H	10/3/2006
Householder)	2200.011	10,0,200
Telephone Service Available (Some Other Race Alone Householder)	B25043F	10/3/2006
Telephone Service Available (Two Or More Races Householder)	B25043G	10/3/2006
Tenure		
Table Title	Table ID	Release Date
Tenure By Household Income In The Past 12 Months (In 2005 Inflation-Adjusted Dollars)	B25118	10/3/2006
Tenure (American Indian And Alaska Native Alone Householder)	B25003C	10/3/2006
Tenure By Educational Attainment Of Householder	B25013	10/3/2006
Tenure (Native Hawaiian And Other Pacific Islander Alone Householder)	B25003E	10/3/2006
Tenure (Two Or More Races Householder)	B25003G	10/3/2006
Tenure (White Alone, Not Hispanic Or Latino Householder)	B25003H	10/3/2006
Tenure (Black Or African American Alone Householder)	B25003B	10/3/2006
Median Household Income The Past 12 Months (In 2005 Inflation-	B25119	10/3/2006
Adjusted Dollars) By Tenure		
Aggregate Household Income In The Past 12 Months (In 2005 Inflation-Adjusted Dollars) By Tenure And Mortgage Status	B25120	10/3/2006
Tenure (Asian Alone Householder)	B25003D	10/3/2006
Tenure By Selected Physical And Financial Conditions	B25003D B25123	10/3/2006
Tenure (Some Other Race Alone Householder)	B25003F	10/3/2006
<u>Tenure</u>	B25003	10/3/2006

Tenure (White Alone Householder)	B25003A	10/3/2006
Tenure (Hispanic Or Latino Householder)	B25003I	10/3/2006
Units in Structure		
Table Title	Table ID	Release Date
Units In Structure By Rooms	B25028	10/3/2006
Units In Structure (Hispanic Or Latino Householder)	B25028 B25032I	10/3/2006
Tenure By Units In Structure  Tenure By Units In Structure	B250321 B25032	10/3/2006
Units In Structure By Plumbing Facilities	B25032 B25030	10/3/2006
Units In Structure By Bedrooms  Haite In Structure	B25029	10/3/2006
Units In Structure	B25024	10/3/2006
Units In Structure By Vacancy Status	B25025	10/3/2006
Units In Structure By Residence Status	B25026	10/3/2006
Units In Structure By Year Structure Built	B25027	10/3/2006
Units In Structure (Black Or African American Alone Householder)	B25032B	10/3/2006
Units In Structure (American Indian And Alaska Native Alone Householder)	B25032C	10/3/2006
Units In Structure (White Alone Householder)	B25032A	10/3/2006
Total Population In Occupied Housing Units By Tenure By Units In	B25032A	10/3/2006
Structure	<b>B</b> 23033	10/3/2000
Units In Structure (White Alone, Not Hispanic Or Latino Householder)	B25032H	10/3/2006
Units In Structure (Two Or More Races Householder)	B25032G	10/3/2006
Units In Structure By Kitchen Facilities	B25031	10/3/2006
Units In Structure (Some Other Race Alone Householder)	B25032F	10/3/2006
Units In Structure (Native Hawaiian And Other Pacific Islander Alone	B25032E	10/3/2006
<u>Householder</u> )		
Units In Structure (Asian Alone Householder)	B25032D	10/3/2006
Value of Home		
Table Title	Table ID	Release Date
Median Value By Year Structure Built	B25107	10/3/2006
Aggregate Value (Dollars) By Age Of Householder	B25079	10/3/2006
Value	B25075	10/3/2006
Aggregate Value (Dollars) By Units In Structure	B25080	10/3/2006
Aggregate Value (Dollars) By Year Householder Moved Into Unit	B25110	10/3/2006
Median Value By Year Householder Moved Into Unit	B25109	10/3/2006
Household Income In The Past 12 Months (In 2005 Inflation-Adjusted	B25121	10/3/2006
Dollars) By Value	525121	10/3/2000
Aggregate Value (Dollars) By Year Structure Built	B25108	10/3/2006
Mortgage Status By Value	B25096	10/3/2006

Aggregate Price Asked (Dollars)	B25086	10/3/2006
Median Value (Dollars) For Mobile Homes	B25080 B25083	10/3/2006
Lower Value Quartile (Dollars)	B25076	10/3/2006
Median Value (Dollars)	B25070	10/3/2006
	B25077	10/3/2006
Upper Value Quartile (Dollars)  Deigo Askad		
Price Asked	B25085	10/3/2006
Aggregate Value (Dollars) By Mortgage Status	B25082	10/3/2006
Vehicles Available		
Table Title	Table ID	Release Date
Vehicles Available (Asian Alone Householder)	B25044D	10/3/2006
Vehicles Available (Native Hawaiian And Other Pacific Islander Alone	B25044E	10/3/2006
Householder)		
Vehicles Available (Black Or African American Alone Householder)	B25044B	10/3/2006
Vehicles Available (Two Or More Races Householder)	B25044G	10/3/2006
Vehicles Available (White Alone, Not Hispanic Or Latino Householder)	B25044H	10/3/2006
Vehicles Available (Hispanic Or Latino Householder)	B25044I	10/3/2006
Tenure By Vehicles Available By Age Of Householder	B25045	10/3/2006
Aggregate Number Of Vehicles Available By Tenure	B25046	10/3/2006
Vehicles Available (White Alone Householder)	B25044A	10/3/2006
Tenure By Vehicles Available	B25044	10/3/2006
Vehicles Available (Some Other Race Alone Householder)	B25044F	10/3/2006
Vehicles Available (American Indian And Alaska Native Alone	B25044C	10/3/2006
<u>Householder)</u>		
Veteran		
Table Title	Table ID	Release Date
Sex By Age By Veteran Status For The Civilian Population 18 Years And	B21001D	8/15/2006
Over (Asian Alone)		
Sex By Age By Veteran Status For The Civilian Population 18 Years And Over (White Alone)	B21001A	8/15/2006
Sex By Age By Veteran Status For The Civilian Population 18 Years And	B21001B	8/15/2006
Over (Black Or African American Alone)	D21001D	0/13/2000
Age By Veteran Status By Poverty Status In The Past 12 Months By	B21006	8/29/2006
Disability Status For The Civilian Population 18 Years And Over	<b>B</b> 21000	0/27/2000
Age By Veteran Status By Employment Status For The Civilian Population	B21005	8/29/2006
<u>18 To 64 Years</u>		
Median Income In The Past 12 Months (In 2005 Inflation-Adjusted Dollars) By Veteran Status By Sex For The Civilian Population 18 Years	B21004	8/29/2006
And Over With Income		

		1
Sex By Age By Veteran Status For The Civilian Population 18 Years And Over (American Indian And Alaska Native Alone)	B21001C	8/15/2006
Veteran Status By Educational Attainment For The Civilian Population 25	B21003	8/15/2006
Years And Over	<b>B21</b> 003	0/12/2000
Period Of Military Service For Civilian Veterans 18 Years And Over	B21002	8/15/2006
Sex By Age By Veteran Status For The Civilian Population 18 Years And	B21001I	8/15/2006
Over (Hispanic Or Latino)	<b>B</b> 210011	0/13/2000
Sex By Age By Veteran Status For The Civilian Population 18 Years And	B21001H	8/15/2006
Over (White Alone, Not Hispanic Or Latino)		
Sex By Age By Veteran Status For The Civilian Population 18 Years And	B21001G	8/15/2006
Over (Two Or More Races)		
Sex By Age By Veteran Status For The Civilian Population 18 Years And	B21001F	8/15/2006
Over (Some Other Race Alone)		
Sex By Age By Veteran Status For The Civilian Population 18 Years And	B21001	8/15/2006
Over	<b>B2</b> 1001	0,15,2000
Sex By Age By Veteran Status For The Civilian Population 18 Years And	B21001E	8/15/2006
Over (Native Hawaiian And Other Pacific Islander Alone)		
Work Status		
Table Title	Table ID	Release Date
Mean Weeks Worked In The Past 12 Months For Workers 16 To 64 Years	B23021	10/3/2006
Mean Usual Hours Worked In The Past 12 Months For Workers 16 To 64	B23020	10/3/2006
Years	B23020	10/3/2000
Median Age By Sex For Workers 16 To 64 Years	B23013	10/3/2006
Aggregate Weeks Worked In The Past 12 Months By Sex For Workers 16	B23019	10/3/2006
To 64 Years		
Work Status In The Past 12 Months By Age By Employment Status For	B23004	8/29/2006
The Civilian Population 65 Years And Over		
Sex By Disability Status By Work Status In The Past 12 Months By Usual	B23011	8/29/2006
Hours Worked Per Week In The Past 12 Months By Weeks Worked In The	<b>B2</b> 3011	0/29/2000
Past 12 Months For The Population 16 To 64 Years		
Aggregate Usual Hours Worked In The Past 12 Months By Sex For	B23018	10/3/2006
Workers 16 To 64 Years	D23010	10/3/2000
Year Householder Moved Into Unit		
Table Title	Table ID	Release Date
Year Householder Moved Into Unit (Asian Alone Householder)	B25038D	10/3/2006
Tenure By Year Householder Moved Into Unit	B25038	10/3/2006
Year Householder Moved Into Unit (Black Or African American Alone	B25038B	10/3/2006
Householder)	2230300	10/5/2000
Median Year Householder Moved Into Unit By Tenure	B25039	10/3/2006
<del></del>	I	I

Year Householder Moved Into Unit (Hispanic Or Latino Householder)	B25038I	10/3/2006
Year Householder Moved Into Unit (American Indian And Alaska Native	B25038C	10/3/2006
Alone Householder)		
Year Householder Moved Into Unit (White Alone, Not Hispanic Or Latino	B25038H	10/3/2006
<u>Householder</u> )		
Year Householder Moved Into Unit (Two Or More Races Householder)	B25038G	10/3/2006
Year Householder Moved Into Unit (Some Other Race Alone	B25038F	10/3/2006
<u>Householder</u> )		
Year Householder Moved Into Unit (Native Hawaiian And Other Pacific	B25038E	10/3/2006
<u>Islander Alone Householder</u> )		
Year Householder Moved Into Unit (White Alone Householder)	B25038A	10/3/2006
	J	
Year of Entry		
Table Title	Table ID	Release Date
Place Of Birth By Year Of Entry By Citizenship Status For The Foreign-	B05007	8/15/2006
Born Population		
Year Structure Built		
Table Title	Table ID	Release Date
Plumbing Facilities By Occupants Per Room By Year Structure Built	B25050	10/3/2006
Year Structure Built	B25034	10/3/2006
Tenure By Year Structure Built	B25036	10/3/2006
Median Year Structure Built By Tenure	B25037	10/3/2006
Median Year Structure Built	B25035	10/3/2006

### **Chapter 4**

### **Summary Level Sequence Chart**

#### 2005 American Community Survey Data Products SUMMARY LEVEL SEQUENCE

Geographic Component	Summary Level
00, 01, 43, 52, 55-58, 60-62	010 United States <sup>1</sup>
00, 01, 43, 52, 55-58, 60-62	020 Region <sup>1</sup>
00, 01, 43, 52, 55-58, 60-62	030 Division <sup>1</sup>
00, 01, 43, 52, 55-58, 60-62	040 State <sup>2</sup>
00	050 State-County <sup>3</sup>
00	060 State-County-County Subdivision (functioning government) <sup>4</sup>
00	160 State-Place
00	500 State-Congressional District (109th)
00	795 State-Public Use Microdata Area (5%)
00	950 State-School District (Elementary)
00	960 State-School District (Secondary)
00	970 State-School District (Unified)
00	250 American Indian Area/Alaska Native Area/Hawaiian Home Land
00	310 Metropolitan Statistical Area/Micropolitan Statistical Area
00	312 Metropolitan Statistical Area/Micropolitan Statistical Area-State-Principal City
00	314 Metropolitan Statistical Area/Micropolitan Statistical Area-Metropolitan Division
00	330 Combined Statistical Area
00	335 Combined New England City and Town Area
00	350 New England City and Town Area State Principal City
00	352 New England City and Town Area (NECTA) NECTA Division
00 00	355 New England City and Town Area (NECTA)-NECTA Division 400 Urban Area
	TOO CIOMITICA

<sup>&</sup>lt;sup>1</sup>Land area, water area, population counts, and housing unit counts for the United States, Regions, and Divisions do not include Puerto Rico.

<sup>&</sup>lt;sup>2</sup>State, District of Columbia, or Puerto Rico.

<sup>&</sup>lt;sup>3</sup>Parish in Louisiana, Borough or Census Area in Alaska, and Municipio in Puerto Rico; in Maryland, Missouri, Nevada, and Virginia, one or more cities are independent of counties and are treated as statistical equivalents of counties; the entire District of Columbia, which has no counties, is treated as a county equivalent.

<sup>&</sup>lt;sup>4</sup>County subdivisions are limited to those with a functional status of "A", "B", or "C", or those contained within a county with at least one county subdivision with a functional status of "A", "B", or "C", provided that the County Subdivision geocode is not "00000".

### **Summary Levels**

Sumlevel	Summary Level Name
010	United States
020	Region
030	Division
040	State
050	State-County
060	State-County-County Subdivision
160	State-Place
250	American Indian Area/Alaska Native Area/Hawaiian Home Land
310	Metropolitan Statistical Area/Micropolitan Statistical Area
312	Metropolitan Statistical Area/Micropolitan Statistical Area-State-Principal
	City
314	Metropolitan Statistical Area-Metropolitan Division
330	Combined Statistical Area
335	Combined New England City and Town Area
350	New England City and Town Area
352	New England City and Town Area-State-Principal City
355	New England City and Town Area (NECTA)-NECTA Division
400	Urban Area
500	State-Congressional District (109th)
795	State-Public Use Microdata Area (5%)
950	State-School District (Elementary)
960	State-School District (Secondary)
970	State-School District (Unified)

### Summary Levels - Geographic Component other than 00

Sumlevel	Geographic	a
	Components	Summary Level Name
010	01, 43, 52, 55, 56,	United States
	57, 58, 60, 61, 62	
020	01, 43, 52, 55, 56,	Region
	57, 58, 60, 61, 62	
030	01, 43, 52, 55, 56,	Division
	57, 58, 60, 61, 62	
040	01, 43, 52, 55, 56,	State
	57, 58, 60, 61, 62	

### **Geographic Components**

Geo	
Comp#	Geographic Component Description
00	Not in any geographic component
01	Urban
43	Rural
52	In metropolitan or micropolitan statistical area
55	Not in metropolitan or micropolitan statistical area
56	In metropolitan statistical area
57	In metropolitan statistical area—in principal city
58	In metropolitan statistical area—not in principal city
60	In micropolitan statistical area
61	In micropolitan statistical area—in principal city
62	In micropolitan statistical area—not in principal city

# Chapter 5 List of Detailed Tables

File ID	Table ID	Sequence Number		Number of Cells	Total	Title
ACSSF	B01001	0001	7	49 CELLS		SEX BY AGE
						Universe: Total population
ACSSF	B01001A	0001	56	31 CELLS		SEX BY AGE (WHITE ALONE)
						Universe: White alone population
ACSSF	B01001B	0001	87	31 CELLS		SEX BY AGE (BLACK OR AFRICAN AMERICAN ALONE)
						Universe: Black or African American alone population
ACSSF	B01001C	0001	118	31 CELLS		SEX BY AGE (AMERICAN INDIAN AND ALASKA NATIVE ALONE)
						Universe: American Indian and Alaska Native alone population
ACSSF	B01001D	0001	149	31 CELLS		SEX BY AGE (ASIAN ALONE)
						Universe: Asian alone population
ACSSF	B01001E	0001	180	31 CELLS		SEX BY AGE (NATIVE HAWAIIAN AND OTHER PACIFIC ISLANDER ALONE)
						Universe: Native Hawaiian and Other Pacific Islander alone population
ACSSF	B01001F	0001	211	31 CELLS	235	SEX BY AGE (SOME OTHER RACE ALONE)
						Universe: Some other race alone population
ACSSF	B01001G	0002	7	31 CELLS		SEX BY AGE (TWO OR MORE RACES)
						Universe: Two or more races population
ACSSF	B01001H	0002	38	31 CELLS		SEX BY AGE (WHITE ALONE, NOT HISPANIC OR LATINO)
						Universe: White alone, not Hispanic or Latino population
ACSSF	B01001I	0002	69	31 CELLS		SEX BY AGE (HISPANIC OR LATINO)
						Universe: Hispanic or Latino population
ACSSF	B01002	0002	100	4 CELLS		MEDIAN AGE BY SEX
						Universe: Total population
ACSSF	B01002A	0002	131	4 CELLS		MEDIAN AGE BY SEX (WHITE ALONE)
						Universe: White alone population
ACSSF	B01002B	0002	162	4 CELLS		MEDIAN AGE BY SEX (BLACK OR AFRICAN AMERICAN ALONE)

						Universe: Black or African American alone population
ACSSF	B01002C	0002	193	4 CELLS		MEDIAN AGE BY SEX (AMERICAN INDIAN AND ALASKA NATIVE)
						Universe: American Indian and Alaska Native alone population
ACSSF	B01002D	0002	197	4 CELLS		MEDIAN AGE BY SEX (ASIAN ALONE)
						Universe: Asian alone population
ACSSF	B01002E	0002	201	4 CELLS		MEDIAN AGE BY SEX (NATIVE HAWAIIAN AND OTHER PACIFIC ISLANDER ALONE)
						Universe: Native Hawaiian and Other Pacific Islander alone population
ACSSF	B01002F	0002	205	4 CELLS		MEDIAN AGE BY SEX (SOME OTHER RACE ALONE)
						Universe: Some other race alone population
ACSSF	B01002G	0002	209	4 CELLS		MEDIAN AGE BY SEX (TWO OR MORE RACES)
						Universe: Two or more races population
ACSSF	В01002Н	0002	213	4 CELLS		MEDIAN AGE BY SEX (WHITE ALONE, NOT HISPANIC OR LATINO)
						Universe: White alone, not Hispanic or Latino population
ACSSF	B01002I	0002	217	4 CELLS		MEDIAN AGE BY SEX (HISPANIC OR LATINO)
						Universe: Hispanic or Latino population
ACSSF	B01003	0002	221	1 CELL	215	TOTAL POPULATION

•

•

.

Click <u>list of detailed tables</u> to view the complete listing.

# Chapter 6 Data Dictionary

Table ID Line Number		Long Title	Sequence Number	Subject	
B01001		SEX BY AGE	0001	Age-Sex	
B01001		Universe: Total population	0001	Age-Sex	
B01001		Total:	0001	Age-Sex	
B01001	2	Male:	0001	Age-Sex	
B01001	3	Under 5 years	0001	Age-Sex	
B01001	4	5 to 9 years	0001	Age-Sex	
B01001	5	10 to 14 years	0001	Age-Sex	
B01001	6	15 to 17 years	0001	Age-Sex	
B01001	7	18 and 19 years	0001	Age-Sex	
B01001	8	20 years	0001	Age-Sex	
B01001	9	21 years	0001	Age-Sex	
B01001	10	22 to 24 years	0001	Age-Sex	
B01001	11	25 to 29 years	0001	Age-Sex	
B01001	12	30 to 34 years	0001	Age-Sex	
B01001	13	35 to 39 years	0001	Age-Sex	
B01001	14	40 to 44 years	0001	Age-Sex	
B01001	15	45 to 49 years	0001	Age-Sex	
B01001	16	50 to 54 years	0001	Age-Sex	
B01001	17	55 to 59 years	0001	Age-Sex	
B01001	18	60 and 61 years	0001	Age-Sex	
B01001	19	62 to 64 years	0001	Age-Sex	
B01001	20	65 and 66 years	0001	Age-Sex	
B01001	21	67 to 69 years	0001	Age-Sex	
B01001	22	70 to 74 years	0001	Age-Sex	
B01001	23	75 to 79 years	0001	Age-Sex	
B01001	24	80 to 84 years	0001	Age-Sex	
B01001	25	85 years and over	0001	Age-Sex	
B01001	26	Female:	0001	Age-Sex	
B01001	27	Under 5 years	0001	Age-Sex	
B01001	28	5 to 9 years	0001	Age-Sex	
B01001	29	10 to 14 years	0001	Age-Sex	
B01001	30	15 to 17 years	0001	Age-Sex	
B01001	31	18 and 19 years	0001	Age-Sex	
B01001	32	20 years	0001	Age-Sex	
B01001	33	21 years	0001	Age-Sex	

B01001	34	22 to 24 years	0001	Age-Sex
B01001	35	25 to 29 years	0001	Age-Sex
B01001	36	30 to 34 years	0001	Age-Sex
B01001	37	35 to 39 years	0001	Age-Sex
B01001	38	40 to 44 years	0001	Age-Sex

•

•

Click <u>table shells with sequence numbers</u> to view the complete listing.

## Chapter 7 Accuracy of the Data

The <u>accuracy of the data</u> documents provides data users with a basic understanding of the sample design, confidentiality, sampling error, nonsampling error, estimation methodology, and accuracy of the data.

### Chapter 8 User Updates

Any updates made to the data due to found error are displayed in  $\underline{\text{Errata}}$  section of the ACS website.

### Appendix A

### **ACS Geographic Terms and Concepts**

American Indian Area, Alaska Native Area, Hawaiian Home Land (AIANAHH) – A Census Bureau term referring to these types of geographic areas: federal and state American Indian reservations, American Indian off-reservation trust land (individual or tribal), Oklahoma tribal statistical area (in 1990 tribal jurisdictional statistical area), tribal designated statistical area, state designated American Indian statistical area, Alaska Native Regional Corporation, Alaska Native village statistical area, and Hawaiian home lands.

Combined New England City and Town Area (CNECTA) – Adjacent New England City and Town Areas (see glossary term New England City and Town Area) that have a high degree of employment interchange may be combined to form Combined New England City and Town Areas (or CNECTAs). New England City and Town Areas that are part of a CNECTA retain their separate identities.

Combined Statistical Area (CSA) – Defined by the federal Office of Management and Budget for use by federal statistical agencies according to the Census data, adjacent metropolitan and micropolitan statistical areas (see glossary term Metropolitan Statistical Area/Micropolitan Statistical Area) may be combined to form a CSA if the areas have a high degree of employment interchange. Each metropolitan or micropolitan statistical area retains its own identity.

Congressional district (CD) – An area established by State officials or the courts for the purpose of electing a person to the U.S. House of Representatives. Within each State, these areas must contain, as nearly as possible, an equal number of inhabitants. The number of Congressional districts in each State may change after each decennial census, and the boundaries may be changed more than once during a decade.

In the District of Columbia and Puerto Rico, a single CD is created consisting of the entire area. The representative is termed a delegate or resident commissioner, respectively and does not have voting rights in Congress.

**Core Based Statistical Area (CBSA)** – Core Based Statistical Area is a collective term for both metropolitan and micropolitan areas (see glossary term Metropolitan Statistical Area/Micropolitan Statistical Area).

County – A type of governmental unit that is the primary legal subdivision of most states. In Louisiana, these subdivisions are known as parishes. In Alaska, which has no counties, the county equivalents are boroughs, a legal subdivision, and census areas, a statistical subdivision. In four states (Maryland, Missouri, Nevada and Virginia), there are one or more cities that are independent of any county and thus constitute primary subdivisions of their states. The District of Columbia has no primary divisions, and the entire area is considered equivalent to a county for statistical purposes. In Puerto Rico, municipios are treated as county equivalents.

**County Subdivision** – A legal or statistical division of a county recognized by the Census Bureau for data presentation. The two major types of county subdivisions are census county divisions and minor civil divisions.

**Division** – A grouping of States within a census geographic region established by the Census Bureau for the presentation of census data. The current nine divisions (East North Central, East South Central, Middle Atlantic, Mountain, New England, Pacific, South Atlantic, West North Central, and West South Central) are intended to represent relatively homogeneous areas that are subdivisions of the four census geographic regions.

**Metropolitan Division** – A metropolitan statistical area (see glossary term Metropolitan Statistical Area/Micropolitan Statistical Area) with population greater than 2.5 million may be divided into smaller groups known as metropolitan divisions.

Metropolitan Statistical Area/Micropolitan Statistical Area – Metropolitan and micropolitan statistical areas (metro and micro areas) are geographic entities defined by the federal Office of Management and Budget for use by federal statistical agencies, based on the concept of a core area with a large population nucleus, plus adjacent communities having a high degree of economic and social integration with that core. The term "Core Based Statistical Area" (CBSA) is a collective term for both metro and micro areas.

Qualification of a metro area requires the presence of a city with 50,000 or more inhabitants, or the presence of an Urbanized Area (UA) and a total population of at least 100,000 (75,000 in New England). The county or counties containing the largest city and surrounding densely settled territory are central counties of the metropolitan area. Additional outlying counties qualify to be included in the metro area by meeting certain other criteria of metropolitan character, such as a specified minimum population density or percentage of the population that is urban. Metro areas in New England are defined in terms of minor civil divisions, following rules concerning commuting and population density.

A micro area contains an urban core of at least 10,000 (but less than 50,000) population. Each metro or micro area consists of one or more counties and includes the counties containing the core urban area, as well as any adjacent counties that have a high degree of social and economic integration (as measured by commuting to work) with the urban core.

New England City and Town Area (NECTA) – is a geographic entity defined by the federal Office of Management and Budget for use by federal statistical agencies in describing aspects of the New England region in the United States. NECTA is based on the concept of a core area with a large population nucleus, plus adjacent communities having a high degree of economic and social integration with that core. Similar to the metropolitan and micropolitan statistical areas (see glossary term Metropolitan Statistical Area/Micropolitan Statistical Area), a metropolitan NECTA has an urban core of at least

50,000 population, while a micropolitan NECTA has an urban core of at least 10,000 inhabitants but less than 50,000.

**New England City and Town Area (NECTA) Division** – A NECTA (see glossary term New England City and Town Area) with population greater than 2.5 million may be divided into smaller groups known as NECTA Divisions.

**Principle City** – The largest city of a Core Based Statistical Area (see glossary term Core Based Statistical Area), plus additional cities that meet minimum standards of population thresholds.

**Public Use Microdata Area (PUMA)** – An area that defines the extent of territory for which the Census Bureau tabulates public use microdata samples (see glossary term Public Use Microdata Samples).

**Public Use Microdata Samples (PUMS)** – Computerized files consisting of the actual responses provided by individuals about themselves and their housing units rather than summary or tabulated statistics for geographic areas.

**Place** – A concentration of population either legally bounded as an incorporated place, or identified as a Census Designated Place (CDP) including comunidades and zonas urbanas in Puerto Rico.

Incorporated Place – All incorporated places recognized legally as in existence under the laws of their respective states as cities, boroughs, towns, and villages, with the following exceptions: the towns in the New England states, New York, and Wisconsin, and the boroughs in New York are recognized as minor civil divisions for census purposes; the boroughs in Alaska are county equivalents.

Census Designated Place (CDP) – A statistical entity, defined for each decennial census according to Census Bureau guidelines, comprising a densely settled concentration of population that is not within an incorporated place, but is locally identified by a name. CDPs are delineated cooperatively by state and local officials and the Census Bureau, following Census Bureau guidelines. These entities were called unincorporated places for the 1940 through 1970 censuses.

**Region** – Four groupings of states (Northeast, South, Midwest, and West) established by the Census Bureau in 1942 for the presentation of census data.

Northeast Region: Maine, New Hampshire, Vermont, Massachusetts, Connecticut, Rhode Island, New Jersey, New York and Pennsylvania.

South Region: Maryland, Delaware, District of Columbia, West Virginia, Virginia, Kentucky, Tennessee, North Carolina, South Carolina, Georgia, Florida, Alabama, Mississippi, Arkansas, Louisiana, Oklahoma and Texas.

Midwest Region: North Dakota, South Dakota, Nebraska, Kansas, Missouri, Iowa, Minnesota, Wisconsin, Illinois, Michigan, Indiana and Ohio.

West Region: Washington, Idaho, Montana, Wyoming, Oregon, California, Nevada, Utah, Colorado, Arizona, New Mexico, Alaska and Hawaii.

Puerto Rico and the Island areas are not part of any region.

**School District** – The territory administered by the elected or appointed authorities of a State, county, or other local governmental unit to provide educational services to a resident population. A school district typically includes several school buildings, teachers, and related staff. The Census Bureau provided data tabulations for school districts from the 1970, 1980, and 1990 censuses.

**Elementary School District** – Elementary School Districts are school districts inclusive of kindergarten through either the eighth or ninth grade.

**Secondary School District** – A school district inclusive of only high school (either the ninth through the twelfth grades or the tenth through the twelfth grades).

**Unified School District** – Unified School Districts are school districts inclusive of kindergarten through twelfth grade.

**State** – A type of governmental unit that is the primary legal subdivision of the United States; a functioning county equivalent in Palau, where it also serves as a nonfunctioning MCD.

The District of Columbia, Puerto Rico and the Island Areas (the U.S. Virgin Islands, Guam, American Samoa, and the Northern Mariana Islands) are each treated as the statistical equivalent of a state for census purposes.

**United States** (Nation) – Land area, water area, population counts, and housing unit counts for the United States, Regions and Divisions that do not include Puerto Rico.

**Urban Area** (UA) – For Census Bureau purposes, the territory within UAs and the urban portion of places outside of UAs that have a decennial census population of 2,500 or more. Other Federal Government agencies may define the term based on different criteria.

Note: For more information about the Census Bureau's statistical areas, geographic concepts or terminology, please reference the Geographic Areas Reference Manual <a href="http://www.census.gov/geo/www/garm.html">http://www.census.gov/geo/www/garm.html</a>, published by the U.S. Census Bureau.

# **Appendix B Subject Definitions**

To better understand the results of the American Community Survey, 53 population variables, and 42 housing variables have identified and defined in the <u>Subject Definitions</u> document. This document includes information on how the data were collected and how they are presented in data products.

## **Appendix C**

### **Data Collection and Processing Procedures**

The American Community Survey is conducted using three methods of data collection to contact households:

Mail: Self-enumeration through mail-out/mail-back

Telephone: Computer Assisted Telephone Interviewing (CATI) Personal Visits: Computer Assisted Personal Interviewing (CAPI)

**Self-enumeration through mail-out/mail-back methodology** -- The self-enumeration procedure uses several mailing pieces:

a prenotice letter

the American Community Survey questionnaire

a reminder card

and a replacement questionnaire if the original questionnaire is not returned in a timely manner

Sample Addresses that do not respond by mail may be contacted using the follow-up procedures CATI, CAPI, or both

Computer Assisted Telephone Interviewing (CATI)-- The CATI operation is conducted approximately six weeks after the American Community Survey questionnaire is mailed. We will attempt to obtain telephone numbers and conduct telephone interviews for all households that have not responded by mail during the six-week period. Census Bureau telephone interviewing staff will conduct these interviews.

**Computer Assisted Personal Interviewing (CAPI)**-- Following the CATI operation, a sample will be taken from the addresses that remain uninterviewed. These addresses are visited by Census Bureau field representatives, who will conduct personal interviews.

A detailed description of the data collection and processing procedures can be found in the ACS Design and Methodology Technical Paper.

# Appendix D Questionnaire

Examples of the questionnaires forms that were sent to sample addresses can be found in the <u>questionnaires</u> section of the ACS website.

## Appendix E

## **Data Products and User Assistance**

The following documentation is provided to give users additional information on the ACS data products and to provide user assistance.

A handbook for users that covers a broad set of topics relating directly to the 2005 ACS is available in PDF format and can be downloaded for use as a reference document from the following URL:

http://www.census.gov/acs/www/UseData/advance\_copy\_user\_guide.pdf

An overview of ACS data release plan, data products, and geographic areas is located on:

http://www.census.gov/acs/www/Products/users\_guide/ACS2005\_Overview.pdf

A guide to the ACS data products on the American FactFinder Website is located on:

http://factfinder.census.gov/home/saff/aff\_acs2005\_quickguide.pdf

# Appendix F Maps

Detailed information about the ACS maps can be found in the <u>reference maps</u> section of the ACS website.

# Appendix G Code Lists

The ACS <u>code lists</u> are provided as reference for the following characteristics: "Ancestry", "Hispanic Origin", "Industry", "Language", "Occupation", "Place of Birth, Migration, and Place of Work", "Race", and "State".

#### **Examples of Standard Error Calculations**

Below are some examples based on the data to demonstrate the use of the formulas.

#### **Example 1 - Calculating the Standard Error from the Confidence Interval**

The estimated number of never married males is 34,171,130. This information comes from summary table B12001 for the United States for 2005. The margin of error is 81,645.

Standard Error = Margin of Error / 1.65

Calculating the standard error using the margin of error, we have:

$$SE(34,171,130) = 81,645 / 1.65 = 49,482.$$

#### Example 2 - Calculating the Standard Error of a Sum or Difference

We are interested in the total number of people who have never been married. From Example 1, we know the number of never married males is 34,171,130. From summary table B12001 the number of never married females is 29,943,646 with a margin of error of 74,944. Combining these two estimates, the estimated number of people who have never been married is 64,114,776. To calculate the standard error of this sum, we need the standard errors of the two estimates that comprise the sum. From Example 1, the standard error for the number of never married males is 49,482. The standard error for the number of never married females is calculated the same way as in Example 1, using the margin of error:

$$SE(29.943.646) = 74.944 / 1.65 = 45.421.$$

The formula for the standard error of a sum or difference is:

$$SE(A + B + ...) = SE(A - B - ...) = \sqrt{SE(A)^2 + SE(B)^2 + ...}$$

Using the formula for the standard error of a sum or difference, we have:

$$SE(34,171,130 + 29,943,646) = SE(64,114,776) = \sqrt{49,482^2 + 45,421^2} = 67,168$$

In order to calculate the margin of error at the 90 percent confidence interval for the estimate of people who have never been married, we reverse the process in Example 1.

Margin of Error = Standard Error \* 1.65

Calculating the margin of error using the standard error, we have:

$$ME(64,114,776) = 67,168 * 1.65 = 110,827$$

The margin of error for the estimate of people who have never been married is (+/-) 110,827.

#### **Example 3 - Calculating the Standard Error of a Proportion or Percent**

We are interested in looking at the proportion of females who have never been married. As shown in Example 2, the number of never married females is 29,943,646. In order to calculate the percentage, we also need to know the number of people who have never been married (64,114,776).

The estimate is (29,943,646 / 64,114,776) = 0.467

0.467 is the proportion of the never married population that is women. To convert this to a percent, multiply the proportion by 100.

To calculate the standard error of this sum, we need the standard errors of the two estimates in the sum. Getting this information from Example 2, the standard error for the number of never married females is 45,421 and the standard error for the number of never married people is 67,168.

The formula for the standard error of a proportion or percent is:

Let 
$$P = \frac{A}{B}$$
  
 $SE(P) = \frac{1}{B} \sqrt{SE(A)^2 - P^2 \times SE(B)^2}$ 

Using the formula for the standard error of a proportion or percent, we have:

$$SE(0.467) = \left(\frac{1}{64,114,776}\sqrt{45,521^2 - 0.467^2 \times 67,168^2}\right) = 0.0005$$

To calculate the margin of error at the 90 percent confidence interval around 0.467 using the standard error, we follow the same formula detailed in Example 2.

$$ME(0.467) = 0.0005 * 1.65 = 0.000825$$

The margin of error for the estimate of proportion of females who have never been married is (+/-) 0.000825.

Users should be cautioned that all methods in this section are approximations. They may be overestimates or underestimates of the estimate's standard error, and may not match direct calculations of standard errors or calculations obtained through other methods.

For more detailed information on the calculations of standard errors and the reasoning for the formulas please reference the Accuracy of the Data Document located on the following URL: <a href="http://www.census.gov/acs/www/UseData/Accuracy/Accuracy1.htm">http://www.census.gov/acs/www/UseData/Accuracy/Accuracy1.htm</a>

## Appendix I

## **Sample SAS Programs**

Sample SAS programs are provided for users to demonstrate how to read and merge the geographic header file, estimate, margin of error, and standard error data files.

SAS Readme file:

SAS Readme.txt

Sample SAS Programs:

ACSsfGeo.sas

SF001e.sas

SF001m.sas

SF001s.sas