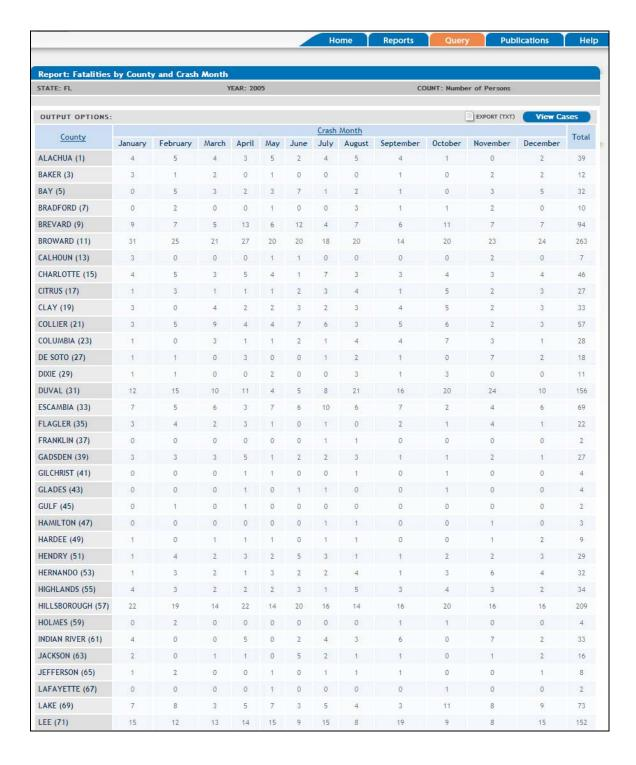
Final Reports

Exercise 1: Fatalities by County and Crash Month (Page 1 of 2)



Exercise 1: Fatalities by County and Crash Month (Page 2 of 2)

LEON (73)	7	2	4	9	2	1	0	2	1	2	5	7	42
LEVY (75)	0	2	3	4	5	3	3	2	2	0	1	4	29
LIBERTY (77)	0	0	0	0	0	0	0	0	1	0	0	0	1
MADISON (79)	1	0	2	2	2	0	0	0	2	0	0	4	13
MANATEE (81)	4	6	7	6	6	4	3	2	9	5	14	4	70
MARION (83)	6	6	9	9	10	10	5	8	13	5	10	12	103
MARTIN (85)	3	2	4	2	2	2	1	1	0	0	5	6	28
MIAMI_DADE(86)	31	25	33	22	27	33	27	24	30	23	31	29	335
MONROE (87)	-1	2	2	2	2	2	6	1	1	2	0	2	23
NASSAU (89)	0	1	2	2	0	1	3	1	1	0	1	1	13
OKALOOSA (91)	5	0	3	8	3	3	4	1	2	2	5	3	39
OKEECHOBEE (93)	1	2	3	0	0	3	1	0	0	2	1	6	19
ORANGE (95)	15	18	20	20	14	14	18	17	14	20	18	9	197
OSCEOLA (97)	7	8	6	8	3	6	6	2	4	9	6	3	68
PALM BEACH (99)	21	18	18	18	16	11	10	15	18	13	15	20	193
PASCO (101)	9	3	6	10	3	7	11	3	7	5	12	8	84
PINELLAS (103)	11	8	9	6	7	8	10	7	8	12	9	10	105
POLK (105)	14	19	10	11	8	6	6	13	15	17	19	5	143
PUTNAM (107)	4	3	2	3	2	2	2	2	2	1	0	0	23
ST JOHNS (109)	3	4	2	5	5	3	1	2	4	6	6	2	43
ST LUCIE (111)	3	3	6	8	7	3	3	4	4	5	4	1	51
SANTA ROSA (113)	1	0	3	0	1	1	3	3	1	2	1	2	18
SARASOTA (115)	3	4	5	5	7	6	4	6	4	6	2	5	57
SEMINOLE (117)	7	4	4	4	3	2	3	0	4	5	0	- 3	39
SUMTER (119)	2	5	1	0	0	5	3	2	0	3	1	2	24
SUWANNEE (121)	0	1	3	0	9	3	2	1	2	1	0	4	26
TAYLOR (123)	0	1	0	0	0	0	1	1	1	2	0	0	6
UNION (125)	0	0	2	0	0	0	0	0	0	1	0	0	3
VOLUSIA (127)	12	5	21	14	14	4	3	13	10	12	15	-11	134
WAKULLA (129)	1	0	0	0	0	0	1	1	0	1	0	0	4
WALTON (131)	2	2	4	4	7	1	0	3	5	2	0	1	31
WASHINGTON (133)	0	0	0	0	3	0	2	0	2	1	4	0	12
TOTAL	321	295	308	322	279	264	263	271	291	305	330	294	3,543
earch Criteria:													
ear 2005 state (12)													

Exercise 2: Total 15-20 Year Old Driver Fatalities by Restraint Use and County

(Page 1 of 2)

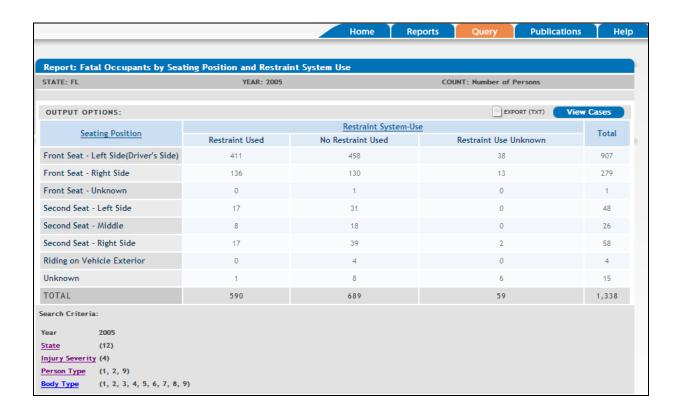


Exercise 2: Total 15-20 Year Old Driver Fatalities by Restraint Use and County

(Page 2 of 2)

MADISON (79)	1	1	0	0	2
MANATEE (81)	3	1	1	0	5
MARION (83)	9	2	1	0	12
MARTIN (85)	1	0	0	0	1
MIAMI_DADE(86)	10	5	6	0	21
NASSAU (89)	2	0	0	0	2
OKALOOSA (91)	2	0	0	0	2
OKEECHOBEE (93)	1	0	0	0	1
DRANGE (95)	11	5	2	0	18
OSCEOLA (97)	3	3	0	1	7
PALM BEACH (99)	14	1	0	1	16
PASCO (101)	3	2	0	0	5
PINELLAS (103)	1	1	2	0	4
POLK (105)	9	1	0	0	10
PUTNAM (107)	2	i	0	0	3
ST JOHNS (109)	2	2	2	0	6
ST LUCIE (111)	1	1	0	0	2
SANTA ROSA (113)	1	2	0	0	3
SARASOTA (115)	0	1	0	0	1
SEMINOLE (117)	2	0	1	0	3
SUMTER (119)	0	1	0	0	1
SUWANNEE (121)	2	0	0	0	2
TAYLOR (123)	1	0	0	0	1
VOLUSIA (127)	8	1	1	1	11
WAKULLA (129)	1	0	0	0	1
WALTON (131)	3	1	0	0	4
TOTAL	162	58	27	10	257
earch Criteria: ear 2005 tate (12) uge (15, 16, 17, 18, 19, 20) njury Severity (4)					

Exercise 3: Fatal Occupants by Seating Position and Restraint System Use



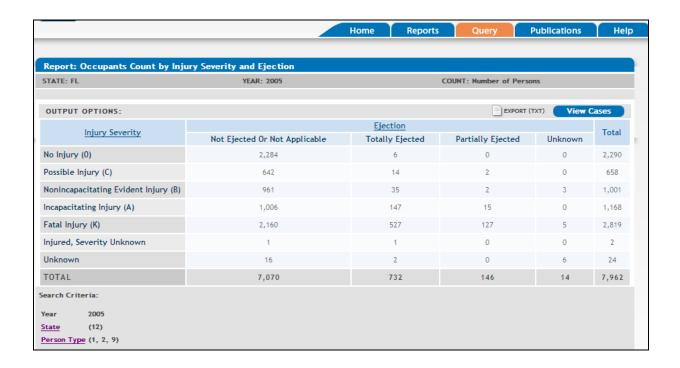
Exercise 4: Crash Counts by County and Roadway Function Class (Page 1 of 2)



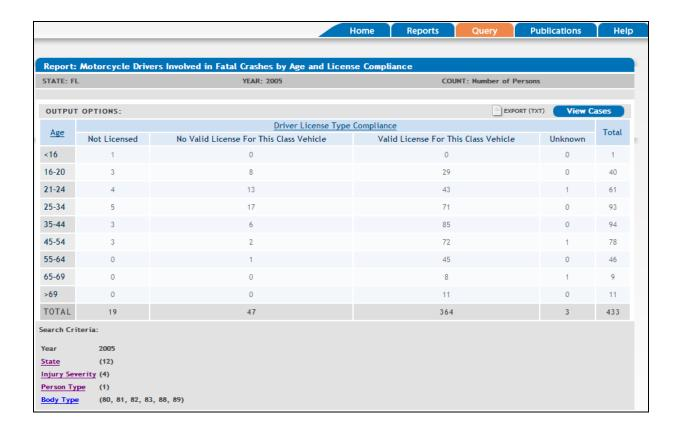
Exercise 4: Crash Counts by County and Roadway Function Class (Page 2 of 2)

LAKE (69)	40	19	9	68
LEE (71)	41	85	9	135
LEON (73)	8	25	7	40
LEVY (75)	25	0	0	25
LIBERTY (77)	1	0	0	1
MADISON (79)	9	0	0	9
MANATEE (81)	26	34	2	62
MARION (83)	58	23	7	88
MARTIN (85)	9	16	1	26
MIAMI_DADE(86)	84	224	12	320
MONROE (87)	6	13	1	20
NASSAU (89)	7	3	1	11
OKALOOSA (91)	15	14	5	34
OKEECHOBEE (93)	8	5	1	14
ORANGE (95)	53	118	11	182
OSCEOLA (97)	32	18	5	55
PALM BEACH (99)	24	145	10	179
PASCO (101)	35	35	5	75
PINELLAS (103)	12	78	6	96
POLK (105)	52	65	8	125
PUTNAM (107)	16	6	0	22
ST JOHNS (109)	28	9	3	40
ST LUCIE (111)	8	34	6	48
SANTA ROSA (113)	9	9	0	18
SARASOTA (115)	15	36	4	55
SEMINOLE (117)	9	25	4	38
SUMTER (119)	18	0	1	19
SUWANNEE (121)	17	1	1	19
TAYLOR (123)	5	1	0	6
UNION (125)	3	0	0	3
VOLUSIA (127)	34	71	10	115
WAKULLA (129)	4	0	0	4
WALTON (131)	19	0	3	22
WASHINGTON (133)	8	0	0	8
	1,155	1,808	231	3,194

Exercise 5: Occupants Count by Injury Severity and Ejection



Exercise 6: Motorcycle Drivers Involved in Fatal Crashes by Age and License Compliance



Exercise 7: Motorcycle Occupants Killed by Person Type and Helmet Use



Exercise 8: Fatal Crashes by Roadway Function Class and Atmospheric Condition

