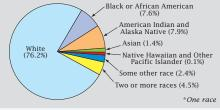
Census 2000: Oklahoma Profile

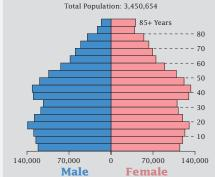
Population Density by Census Tract



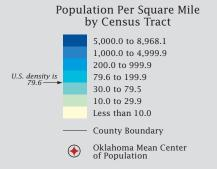


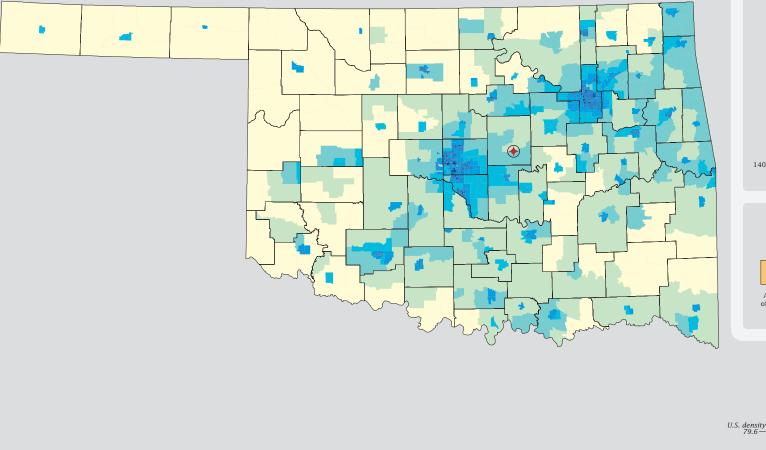
Hispanic or Latino (of any race) makes up **5.2%** of the state population.

Population by Sex and Age



Housing TenureTotal Occupied Housing Units:1,342,29368.4% Owner Occupied31.6% Renter
Occupied68.4% Owner Occupied31.6% Renter
OccupiedAverage Household Size
of Owner-Occupied Units:
2.55 peopleAverage Household Size
of Renter-Occupied Units:
2.36 people





U S C E N S U S B U R E A U

Helping You Make Informed Decisions •1902-2002

U.S. Department of Commerce Economics and Statistics Administration U.S. CENSUS BUREAU

