Relative Effectiveness of Remote Sensing, Low Emitter Profiling and Model Year Exemptions for I&M Clean Screening

Presented by Dr. Michael J. St. Denis Sierra Research, Inc.

14th Annual Mobile Sources/Clean Air Conference Beaver Run Resort, Breckenridge, Colorado September 15-18, 1998

Participants

- EPA (funding and oversight)
- Arizona DEQ
- Gordon-Darby
- Hughes
- Sierra Research

Objectives

- Evaluate the relative effectiveness of three clean screening techniques
- Review EPA guidance on Clean Screening
- Analyze data from Arizona on remote sensing and IM240 tests for 1981 to 1996 vehicles
- Compare to results from Colorado remote sensing and IM240 studies of clean screening
- Analyze Arizona IM240 repair effectiveness sample to better evaluate emissions reductions
- Analyze Wisconsin IM240 data for model year exemptions for 1968 to 1995 vehicles

Background

- Vehicle testing convenience is important
- Capacity of older test networks is being consumed, potentially increasing wait times
- Switching to final standards will increase test times, thus decreasing capacity and potentially increasing wait times
- Clean screening being proposed for use or being used in several programs
- May 1998 EPA Guidance on Clean Screening

EPA Clean Screen Guidance Remote Sensing

- Based on CDH study of 594 vehicles with two remote sensing measurements
- 80% fleet coverage with more than one reading
- Exempt 51% of vehicles
- Emissions losses (CDH figure IV-10):
 - HC 9%
 - CO 7%
 - NOx 28%
- 50% loss of HC evaporative benefits for exempted vehicles
- Cost-effectiveness based on extrapolation of fleet coverage, assumes constant 10% new vehicle coverage

EPA Clean Screen Guidance (continued) Low Emitter Profiling

- Based on vehicle age, make, engine family
- Results based on Radian report to ADEQ
- Exempt 50% of vehicles
- Emissions losses same as for remote sensing
- Emissions losses for AZ fleet:
 - HC 5.5%
 - CO 5.7%
 - NOx 6.8%
- 50% loss of HC evaporative benefits for exempted vehicles

EPA Clean Screen Guidance (continued) Model Year Exemptions

- Based on vehicle age
- Results based on MOBILE 5
- Exempt up to first five years
- Emissions losses:
 - HC less than 10%
 - CO ?%
 - NOx ?%
- Losses could be less in MOBILE 6
- Low losses in evaporative emissions

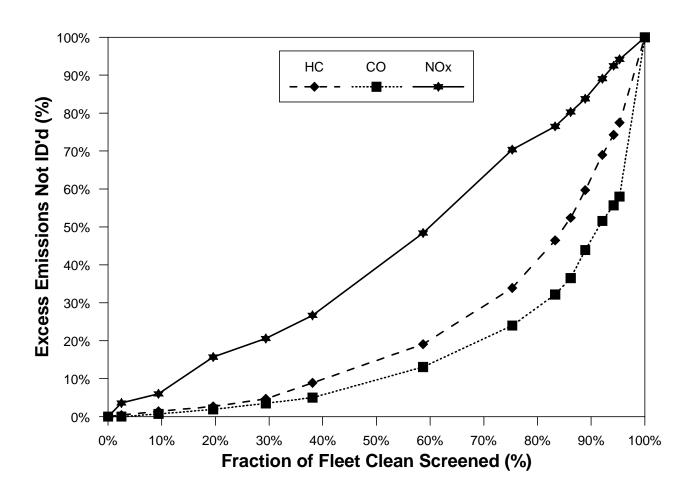
Sierra Clean Screen Study

- Testing conducted September 16 to October 31, 1996 in AZ
- Remote sensors placed along roadways leading to two IM240 test centers
- Two remote sensors placed at each location
- Full IM240 tests conducted during study period
- 2,000 matching remote sensing and IM240 tests

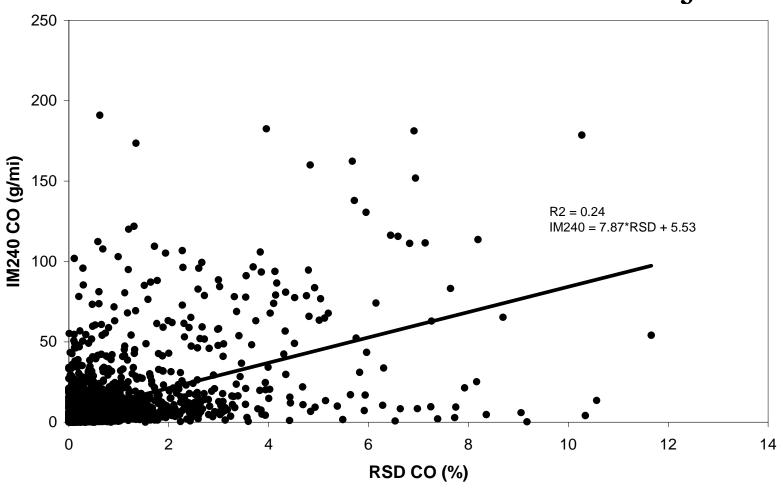
Remote Sensing Versus Model Year Analysis

- Only remote sensing data with multiple readings
- Remote sensing readings segregated by CO bins (0-0.05%, 0.05-0.10%...)
- Excess emissions calculated for HC, CO, and NOx
- Excess emissions based on final standards
- Repair data evaluated in later study to determine actual emissions reductions

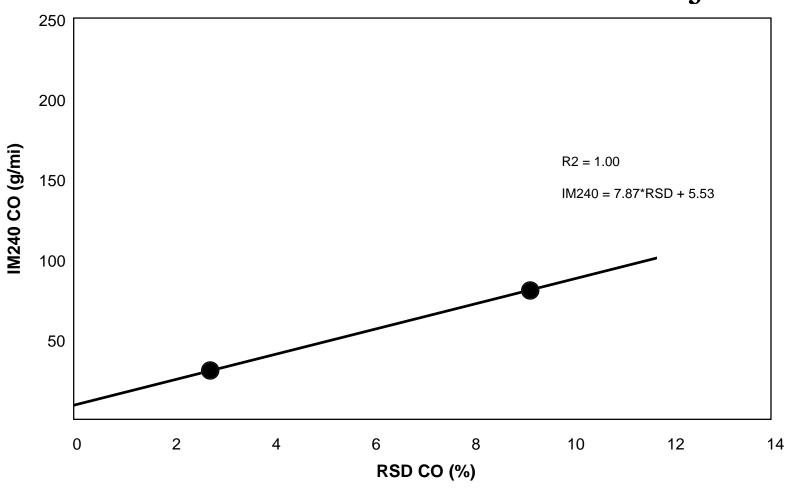
Clean Screening with Remote Sensing



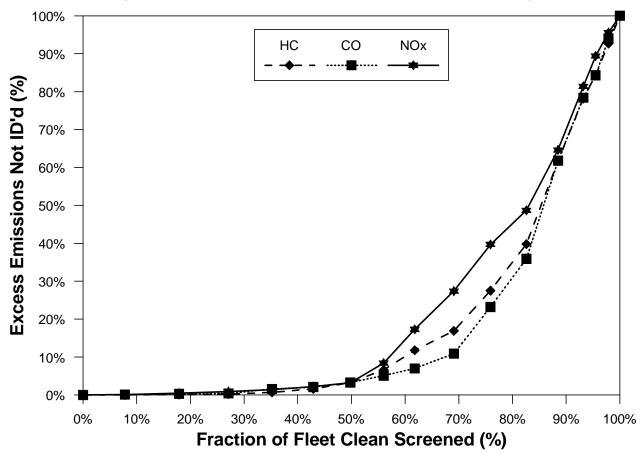
IM240 CO Versus Remote Sensing CO Arizona Clean Screen Pilot Project



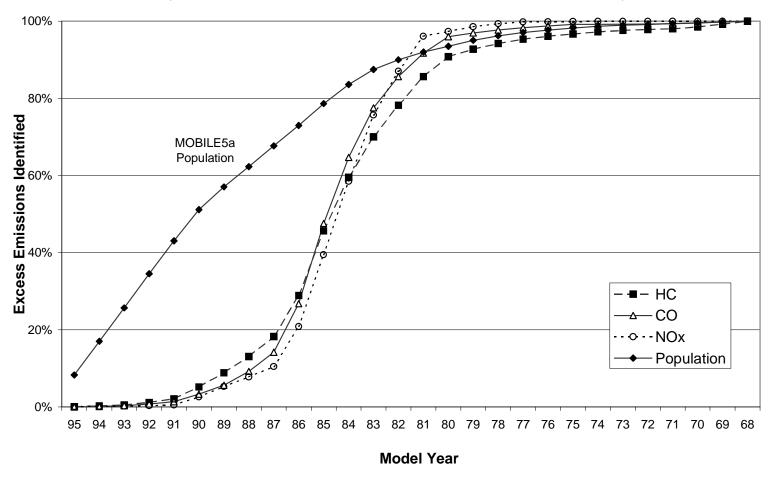
IM240 CO Versus Remote Sensing CO Arizona Clean Screen Pilot Project



Clean Screening by Model Year Only (Arizona IM240 Data)



Clean Screening by Model Year Only (Wisconsin IM240 Data)



Remote Sensing Limitations

- Operational costs are significant
- Evaporative emissions problems are not captured
- Emission losses found in Sierra study for 50% exemption
 - HC 15%
 - CO 10%
 - NOx 40%
- EPA effectiveness analysis included the use of a low emitter profile
- Low emitter profile masks inaccuracies associated with remote sensing

Emissions Losses From Model Year Exemptions Based on Repair Data

- 26,000 records from 2% "random sample"
- Full IM240 tests in Arizona test lanes
- June 1995 though April 1997
- Only considered first 15 model years
- Merged data by VIN of first and last test
- Includes vehicles that never passed test

Initial versus After Repair Light-Duty Vehicle Emissions for Model Year Exemptions

		HC	CO	NOx
Grams/mile	Initial Test	0.53	8.38	1.08
	After repair no exemptions	0.34	5.50	0.88
	After repair 5 model years	0.35	5.69	0.89
	After repair 6 model years	0.36	5.82	0.90
Reduction After Repair	After repair	35.9%	34.4%	18.5%
	5 model years	34.0%	32.1%	17.6%
	6 model years	32.1%	30.6%	16.7%
Loss in I/M Benefits	5 model years	5.26%	6.60%	5.00%
	6 model years	10.5%	11.1%	10.0%

Comparison of Clean Screening Techniques

	Remote Sensing CDH / Sierra	Low Emitter Profiling	Model Year Exemptions
Percent Exempted	50%	50%	≈ 36% (5 years)
HC losses	9% / 15%	5.5%	5.3%
CO losses	7% / 10%	5.7%	6.6%
Evaporative HC losses	50% of vehicles exempted	50% of vehicles exempted	Minimal
NOx losses	28% / 40%	6.8%	5%
Cost	High	Lower	Free

Conclusions

- Remote sensing is the least effective and most expensive clean screen option
- Model year exemptions based on standards and real repair data show low losses in benefits for exempting first 4 or 5 years of 15 years
- Even lower losses in benefits are indicated when full in-use fleet is considered in model year exemptions