
State Legislative District Summary File (100-Percent): 2000

Issued January 2007

2000 Census of Population and Housing

SLD-100/01





| | Formation concerning the files, contact Marketing Services Office, Custom . Census Bureau, Washington, DC 20233, or phone 301-763-INFO (4636). |
|--------------------|---|
| and Customer Servi | Formation concerning the technical documentation, contact Administrativ ces Division, Electronic Products Development Branch, U.S. Census Burea 233, or phone 301-763-8004. |
| | |
| | |
| | |
| | |
| | |
| | |


State Legislative District Summary File (100-Percent): 2000

Issued January 2007

2000 Census of Population and Housing

SLD-100/01

Technical Documentation





U.S. Department of Commerce Carlos M. Gutierrez, Secretary

> David A. Sampson, **Deputy Secretary**

Economics and Statistics Administration Cynthia A. Glassman, **Under Secretary**

for Economic Affairs

U.S. CENSUS BUREAU Charles Louis Kincannon, Director

SUGGESTED CITATION

FILES:

Census 2000 State Legislative
District Summary File (100-Percent)
States, District of Columbia, Puerto Rico/
prepared by the
U.S. Census Bureau, 2006

TECHNICAL DOCUMENTATION: Census 2000 State Legislative District Summary File (100-Percent) Technical Documentation/ prepared by the U.S. Census Bureau, 2006



Economics and Statistics Administration Cynthia A. Glassman, Under Secretary for Economic Affairs



U.S. CENSUS BUREAU Charles Louis Kincannon, Director

Hermann Habermann,Deputy Director and
Chief Operating Officer

Preston Jay Waite,

Associate Director for Decennial Census

Howard Hogan,

Associate Director for Demographic Programs

Marvin D. Raines,

Associate Director for Field Operations

Teresa Angueira,

Assistant Director for American Community Survey and Decennial Census

CONTENTS

CHAPTERS

| 1 2 3 4 5 6 | Abstract |
|----------------------------|---|
| 8 | Accuracy of the Data |
| 9 | User Updates |
| APPEN | IDIXES |
| A | Census 2000 Geographic Terms and Concepts |
| В | Definitions of Subject Characteristics |
| C | Data Collection and Processing Procedures |
| D | Questionnaire |
| E | Data Products and User Assistance |
| – F | Maps |
| G | Code Lists |
| _ | |

Chapter 1. Abstract

CONTENTS

| | rage |
|--|------|
| Citation | 1-1 |
| Type of File | 1-1 |
| Subject Content | 1-1 |
| Geographic Content | |
| 2010 Census Redistricting Data Program | 1-2 |
| User Updates | 1-3 |
| Related Products | 1-3 |
| File Ordering | 1-3 |

CITATION

U.S. Census Bureau, 2000 Census of Population and Housing, State Legislative District Summary File (100-percent): Technical Documentation, 2006.

TYPE OF FILE

Summary statistics.

SUBJECT CONTENT

The State Legislative District Summary File (100-percent) (SLD100) contains the 100-percent data, which is the information compiled from the questions asked of all people and about every housing unit. Population items include sex, age, race, Hispanic or Latino, household relationship, and group quarters. Housing items include occupancy status, vacancy status, and tenure (owner occupied or renter occupied). The file contains subject content identical to that shown in Summary File 1 (SF 1).

SLD100 includes population and housing characteristics for the total population, population totals for an extensive list of race (American Indian and Alaska Native tribes, Asian, and Native Hawaiian and Other Pacific Islander) and Hispanic or Latino groups, and population and housing characteristics for a limited list of race and Hispanic or Latino groups. Population and housing items may be cross tabulated. Selected aggregates and medians also are provided. A complete listing of subjects in this file is found in the section, "Subject Locator."

GEOGRAPHIC CONTENT

The State Legislative District Summary File (100-percent) (SLD 100) is a composite of individual state¹ files, on one CD-ROM, for all states participating in Phase 1 of the 2010 Census Redistricting Data Program. These files provide data in a hierarchical sequence down to the county subdivision and place level. A hierarchical presentation shows the geographic areas in a superior/subordinate structure and is depicted by indenting the lines. For example:

State¹
State legislative district
County
County subdivision

Abstract 1–1

¹State, District of Columbia, or Puerto Rico.

As part of Phase 1 of the 2010 Census Redistricting Data Program, participating states receive census data for their state legislative districts. These data are included for both the upper and lower chambers. (Nebraska has a unicameral legislature; their legislature is treated as an upper level chamber for data presentation. No lower-level chamber legislative districts exist for the District of Columbia.)

See Appendix A, Geographic Terms and Concepts for a more detailed description of the legislative district definition/coding scheme and other census geography terms.

2010 CENSUS REDISTRICTING DATA PROGRAM

Public Law (P.L.) 94-171, enacted in 1975, directs the U.S. Census Bureau to make special preparations to provide redistricting data needed by the 50 states. It specifies that within a year following Census Day, the Census Bureau must send the governor and legislature in each state the data they need to redraw districts for the state legislature.

To meet this legal requirement, the Census Bureau set up a program that affords state officials an opportunity before each decennial census to define the small areas for which they wish to receive census population totals for redistricting purposes. Officials then could receive data for voting districts (e.g., election precincts, wards) and state house and senate districts, in addition to standard census geographic areas, such as counties, cities, census tracts, and blocks. State participation in defining areas is voluntary and nonpartisan.

At the 2002 annual meeting of the National Conference of State Legislatures (NCSL), the Redistricting and Elections Committee passed a resolution recommending that the Census Bureau collect state legislative districts on an ongoing basis and produce data products, including data summaries, for the plans that result from the use of the P.L. 94-171 data set. In addition, the states strongly recommended maintaining state legislative districts in the TIGER database throughout the decade, in part, so that they can be held as census tabulation blocks going into Census 2010 (as they were for Census 2000).

To carry out many of the recommendations of the states, the 2010 Census Redistricting Data Program became a five-phase program:

Phase 1 - State Legislative District Project (SLDP) The Census Bureau collects state legislative district boundaries and associated updates in order to tabulate legislative districts based on their actual location. This project includes a verification phase and data tabulation for legislative districts based on Census 2000 data.

During this time frame the Census Bureau's Redistricting Data Office launches an aggressive communications plan with the states to ensure they are informed and prepared for their role in the 2010 Census. Visits to each state capital to lay out the various programs take place during calendar years 2005-2006.

- **Phase 2 Voting District/Block Boundary Suggestion Project (VTD/BBSP)** The Census Bureau collects the voting district boundaries in their actual location, as well as feature updates and updates to state legislative districts. The states identify features to include or exclude as census block boundaries for tabulation in the 2010 Census. If necessary, the Census Bureau provides new data tabulations for legislative districts. A verification step is a part of this phase.
- **Phase 3 Data Delivery for the 2010 Census** The Census Bureau continues to deliver geographic and data products to the majority and minority leadership in the state legislatures, the governor, and the designated P.L. 94-171 liaisons. The Census Bureau's Redistricting Data Office works closely with each state to ensure bipartisan receipt of the data products.
- **Phase 4 Collection of the Post-2010 Census Redistricting Plans** Through the Census Bureau's Redistricting Data Office, the Census Bureau collects the new state legislative and congressional district plans using the Phase 3 materials. The Census Bureau produces new geographic and data products based on the new districts.

1–2 Abstract

Phase 5 - Evaluation and Recommendation for Census 2020 Working with the National Conference of State Legislatures, the Census Bureau conducts a historical review by the states of the successes and failures of the Census Bureau to meet the Public Law 94-171 mandate. Together, they develop recommendations for the Census 2020 Redistricting Data Program.

USER UPDATES

The section on User Updates informs data users about corrections, errata, and related explanatory information. These updates provide information about unique characteristics, changes, or corrections. User updates are available on the Census Bureau's Internet site at www.census.gov. Users also can register to receive user updates by e-mail by contacting Customer Services Center, Marketing Services Office, U.S. Census Bureau on 301-763-INFO (4636) or at <webmaster@census.gov>.

RELATED PRODUCTS

Listed below are other related 100-percent products that have been made available through DVD, CDROM, and/or through the American FactFinder (AFF). Some products will be available as printed reports.

Census 2000: Public Law (P.L.) 94-171 Redistricting Data File. The file provides population counts for all people and all people 18 years and over. It also has counts of Hispanic/Latino persons by race (63 categories) and not Hispanic/Latino persons by race (63 categories) for both the total population and the population 18 years and over.

Census 2000: Summary File 1 (SF 1). Files containing 100 percent data for the United States, each state, the District of Columbia, and Puerto Rico. Population items include sex, age, race, Hispanic or Latino, household type, household relationship, and group quarters. Housing items include occupancy status, vacancy status, and tenure (owner occupied or renter occupied). The file for each state includes selected data down to the block level and some data items down to the census tract level, while the national files include data only down to the place level or higher. SF 1 also includes data for the 106th Congressional Districts. The final national file includes urban/rural data. These files are available on the Internet, on DVD, and on CD-ROM.

Census 2000: Summary File 2 (SF 2). Files containing 100 percent data on age, sex, household relationship, household type, household size, family type, family size, group quarters, tenure, etc., for 250 race and Hispanic or Latino groups and American Indian and Alaska Native tribes. The file for each state includes selected data down to the census tract level, while the national files include data only down to the place level or higher. The final national file includes urban/rural data. These files are available on the Internet, on DVD, and on CD-ROM.

Census 2000: PHC-1, Summary Population and Housing Characteristics. A report for the United States, each state, the District of Columbia, and Puerto Rico, which contains 100 percent data for the state, local governmental units (counties, places, and towns/townships), and other county subdivisions, American Indian and Alaska Native areas, and Hawaiian home lands. This report is available on the Internet (PDF) and as a printed report.

Census 2000: 109th Congressional District Summary File (100 percent). The file presents the data from the Census 2000 Summary File 1 retabulated for the 109th Congressional District boundaries. The 109th Congressional District boundaries changed from the 108th boundaries for three states: Texas, Maine, and Pennsylvania. In general the content and presentation of this file mirrors that of Census 2000 Summary File 1. The file is available on the Internet and on DVD. The DVD also contains sample data for the 109th Congressional Districts.

FILE ORDERING

For ordering and pricing information, access the online catalog at the Census Bureau's Internet site <www.census.gov> or contact the Census Bureau's Customer Services Center.

Abstract 1–3

Chapter 2. How to Use This File

INTRODUCTION

This chapter serves as a guide for data users to both the file and the technical documentation. Novice users trying to understand how to use the documentation and the file should read this chapter first.

DATA FORMAT AND ACCESS TOOLS

Users of the CD-ROM/DVD can access the file information in two ways. The CD-ROM/DVD contains software that aggregates user-defined areas, allows for multiple geographic selections, and creates customized reports. Users can also utilize off-the-shelf standard software packages to manipulate the data. The data on the CD-ROM/DVD are in a standard proprietary format that can easily be imported into other software packages. Flat ASCII files by state are available for downloading via FTP from the American FactFinder Web site or from <ftp://ftp2.census.gov/census2000/>. They also are available as an on-demand CD-ROM product. In ASCII products, the geographic header record file contains fixed fields, while the data portion, including the geographic links, are in comma-delimited format.

FILE NAMING CONVENTIONS

File names follow a predefined structure. For the State Legislative District Summary File (100 percent) (SLD100), all geoheader files are named stgeor.sl1. The st is the United States Postal Service (USPS) two-character abbreviation for the state. The geo portion of the title is a constant. The r indicates the release number of the product. The r field is only used after the initial file release. In any subsequent releases, the r field is replaced by an alpha sequence letter (a, b, etc.). For example, the state geoheader file for South Dakota is named sdgeo.sl1. If there were a re-release of this file, it would be named sdgeoa.sl1.

Data files are named stseqr where st is the USPS state code, seq is the file sequence number, and r is the file re-release indicator. SLD100 files have an extension of sl1. For example, file sd00010.sl1 is the tenth segment file (00010) in the South Dakota (sd) file set. The absence of the r file indicates the first release of the data. The extension .sl1 indicates this is the SLD100 file.

READING THE GEOGRAPHIC HEADER RECORD

The geographic header record, Figure 2–5 at the end of this chapter, defines each field and provides its data dictionary reference name, size, starting position, and data type. A slightly different presentation of the header record appears in the identification section of the Data Dictionary (Chapter 7). In Figure 2–5, the information in each summary level column is a guide to the presence or absence of additional geographic information on that specific summary level. For example, on the column for summary level 040, we see x for the first 11 fields, indicating that there will be information for those fields. In the county field, there is no x, indicating that there is no code for county in summary level 040. Since 040 is the summary level for state, this is perfectly logical.

GEOGRAPHIC HIERARCHY PRIMER

The smallest levels of geography available for SLD100 are county subdivision and place within state legislative district. To relate Census 2000 census blocks to current state legislative districts, refer to the State Legislative District Summary File Supplement. Figure 2–3 at the end of this chapter provides an example of the various geographic hierarchies used, building from the block. Take some time to review this chart to become familiar with the different hierarchies.

How to Use This File 2–1

Begin reading the schematic from the bottom at the blocks entry. By following the lines you can see the hierarchy very quickly. For example, follow blocks to block groups, to census tracts, to counties. This path indicates that census tracts and their sublevels in the hierarchy are uniquely identified within a county and do not cross county boundaries.

Follow blocks to the school district hierarchy. This path tells you that school districts can cross county, place, and other sub-state boundaries, but do not cross state lines.

Figure 2-4 at the end of this chapter presents similar information for the American Indian areas/Alaska Native area/Hawaiian home land hierarchy. Again, read the schematic from the bottom, beginning with the lowest level of geography.

RECORD IDENTIFICATION

File identification (FILEID), state/U.S. abbreviation (STUSAB), summary levels (SUMLEV), and the geographic component codes (GEOCOMP) are critical elements in identifying the geographic level for each record. The STUSAB field identifies the highest level of geography for the file. In state files, it identifies the individual state. For SLD100 files, the following FILEID and STUSAB codes are used:

FILEID STUSAB SLD100 state and state equivalent files 'uSLD_H' 'AL-WY'

SUMMARY LEVEL SEQUENCE CHART

The Summary Level Sequence Chart (Chapter 4) identifies each geographic level and provides the code that is in the SUMLEV field. It is easy to determine the code for the desired geography if you remember that the last geographic area type listed in the sequence identifies the geography of the summary level; the prior codes simply identify the hierarchy. See the example below:

610 State-State Legislative District (Upper Chamber)

In summary level 610, the record contains data for the upper chamber of a state legislative district within a state.

When reading the Summary Level Sequence Chart, it is important to recognize that dashes (-) separate the individual hierarchies while slashes (/) separate different types of geography (such as place/remainder) within the same hierarchy.

DATA STRUCTURE AND SEGMENTATION

The segmentation information discussed here applies to the CD-ROM/DVD files, the FTP files downloaded from American FactFinder, and any CD-ROM files that are custom created by the Census Bureau.

It is important to have some clarification on definitions. The data for an individual state are known as the *file set*. This is the package that the CD-ROM for a state will contain. Because of the large size of the tables, the file set is broken into 40 files: a geographic header record file and 39 table files. Figure 2–2 provides the file/table details.

It is easiest to think of the file set as a logical file. However, this logical file consists of 40 physical files: the geographic header record file and file01 through file39. This file design is a change from census files from earlier decades. The larger size of the tables made this necessary. By offering smaller files, users can work only with the file containing the table they need.

A unique logical record number (LOGRECNO in the geographic header record) is assigned to all files for a specific geographic entity. This is done so all records for that specific entity can be linked together across files. Besides the logical record number, other identifying fields are also carried over from the geographic header file to the table files. These are file identification (FILEID), state/U.S. abbreviation (STUSAB), characteristic iteration (CHARITER), and characteristic iteration file sequence number (CIFSN).

2–2 How to Use This File

See Figure 2-1 below for geographic header record information for FILE 01-FILE 39.

Figure 2–1. File Set Structure Schematic

| Geographic header record file | File 01 | File 02 | Files 03-39 |
|---|---|---|---|
| Record 1 FILEID STUSAB CHARITER CIFSN LOGRECNO (Record 1) | FILEID STUSAB CHARITER CIFSN LOGRECNO (Record 1) | FILEID STUSAB CHARITER CIFSN LOGRECNO (Record 1) | Link fields shown on Files 01 and 02 are repeated for all files |
| Remainder of geographic header record for geographic area x | Tables P1-P5 (222 cells) | Tables P6-P18 (238 cells) | See Figure 2–2 for distribution of the tables across files |
| Record 2 FILEID STUSAB CHARITER CIFSN LOGRECNO (Record 2) | FILEID STUSAB CHARITER CIFSN LOGRECNO (Record 2) | FILEID STUSAB CHARITER CIFSN LOGRECNO (Record 2) | Link fields shown on Files 01 and 02 are repeated for all files |
| Remainder of geographic header record for geographic area y | Tables P1-P5 (222 cells) | Tables P6-P18 (238 cells) | See Figure 2–2 for distribution of the tables across files |
| Record 3 FILEID STUSAB CHARITER CIFSN LOGRECNO (Record 3) | FILEID STUSAB CHARITER CIFSN LOGRECNO (Record 3) | FILEID STUSAB CHARITER CIFSN LOGRECNO (Record 3) | Link fields shown on Files 01 and 02 are repeated for all files |
| Geographic header record for geographic area z | Tables P1-P5 (222 cells) | Tables P6-P18 (238 cells) | See Figure 2-2 for distribution of the tables across files |

The geographic header record is standard across all electronic data products from Census 2000. It is in a fixed field format as described in the data dictionary. However, when geographic header fields are used to provide geographic linkage across files in files 01-39, they are in the same format as the rest of the file—comma delimited.

Since SLD files are relatively simple, many of the fields, including some header fields that appear in all 40 files (geographic header and 39 table files) are not used. For example, the characteristic iteration (CHARITER) field is only used in Summary Files 2 and 4. In SLD, it is always coded as 000.

How to Use This File 2–3

Figure 2–2. File/Table Segmentation

| Geographic header file name | Number of data items | Starting matrix number | Ending matrix number |
|-----------------------------|----------------------|------------------------|-------------------------|
| 01 ¹ | 222 | P1 | P5 |
| 02 | 238 | P6 | P18 |
| 03 | 236 | P19 | P33 |
| 04 | 149 | P34 | P45 |
| 05 | 245 | P12A | P12E |
| 06 | 241 | P12F | P16I |
| 07 | 234 | P17A | P27C |
| 08 | 247 | P27D | P28E |
| 09 | 244 | P28F | P30H |
| 10 | 229 | P30I | P34I |
| 11 | 180 | P35A | P35I |
| 12 | 235 | PCT1 | PCT9 |
| 13 | 45 | PCT10 | PCT11 |
| 14 | 209 | PCT12 | PCT12 |
| 15 | 196 | PCT13 | PCT17 |
| 16 | 209 | PCT12A | PCT12A |
| 17 | 209 | PCT12B | PCT12B |
| 18 | 209 | PCT12C | PCT12C |
| 19 | 209 | PCT12D | PCT12D |
| 20 | 209 | PCT12E | PCT12E |
| 21 | 209 | PCT12F | PCT12F |
| 22 | 209 | PCT12G | PCT12G |
| 23 | 209 | PCT12H | PCT12H |
| 24 | 209 | PCT12I | PCT12I |
| 25 | 209 | PCT12J | PCT12J |
| 26 | 209 | PCT12K | PCT12K |
| 27 | 209 | PCT12L | PCT12L |
| 28 | 209 | PCT12M | PCT12M |
| 29 | 209 | PCT12N | PCT12N |
| 30 | 209 | PCT12O | PCT12O |
| 31 | 245 | PCT13A | PCT13E |
| 32 | 235 | PCT13F | PCT15C |
| 33 | 228 | PCT15D | PCT17B |
| 34 | 225 | PCT17C | PCT17E |
| 35 | 225 | PCT17F | PCT17H |
| 36 | 75 | PCT17I | PCT17I |
| 37 | 217 | H1 | H20 |
| 38 | 207 | H11A | H15I |
| 39 | 171 | H16A | H16I |
| | | | |

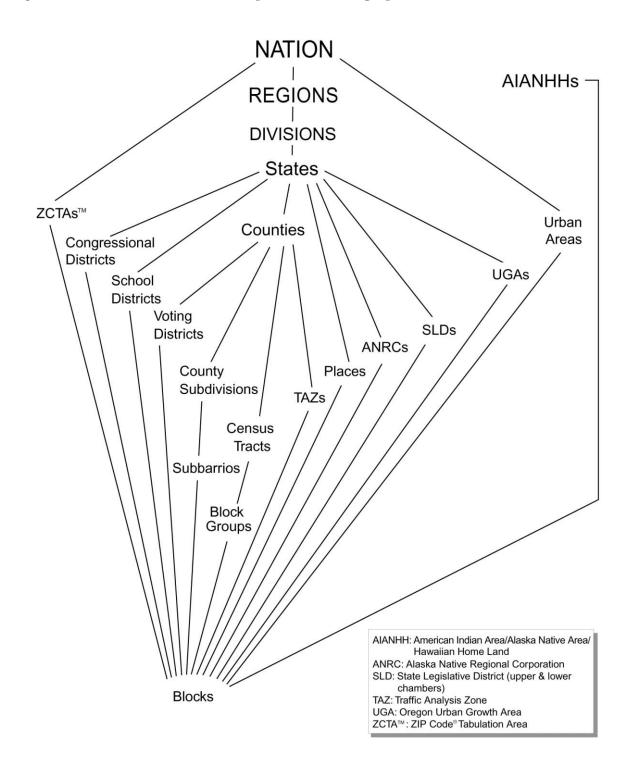
¹This is the number in field CIFSN, beginning in position 17.

USER UPDATES

The User Updates chapter (Chapter 9) informs data users about corrections, errata, and related explanatory information. These updates provide information about unique characteristics, changes, or corrections. Often this information becomes available too late to be reflected in the tables (matrices) or related documentation.

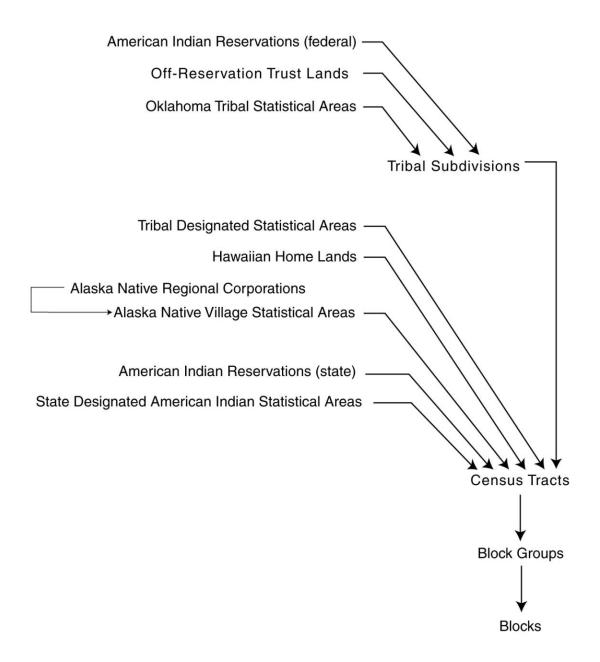
Census 2000 Notes and Errata, which contains user updates for individual files as well as the corrected counts issued by the Count Question Resolution Program, is available on the Internet at http://www.census.gov/prod/cen2000/notes/errata.pdf. User updates also are included in the bi-weekly electronic newsletter, Census Product Update. To receive the newsletter by e-mail, register at http://www.census.gov/mp/www/cpu.html; contact Customer Services Center, Marketing Services Office, U.S. Census Bureau on 301-763-INFO (4636); or send e-mail to webmaster@census.gov. The User Updates chapter is included so that updated information provided from the Web site or from Customer Services can be filed in a standard location.

Figure 2-3. Hierarchical Relationship of Census Geographic Entities



How to Use This File 2–5

Figure 2-4. American Indian Area/Alaska Native Area/Hawaiian Home Land Hierarchy



U.S. Census Bureau, Census 2000

Figure 2-5. Geographic Header Record
State Legislative District Summary File (100 Percent and Sample)

| Field | Data dictionary reference | Field | Starting | Data | | | | | | Sum | mary Le | evels | | | | | |
|---|---------------------------|-------|----------|----------|-----|--------|-----|-----|--------|-----|---------|--------|-----|-----|--------|-----|--------|
| i ieiu | name | size | position | type | 040 | 610 | 612 | 613 | 614 | 615 | 616 | 620 | 622 | 623 | 624 | 625 | 626 |
| RECORD CODES | | | | | | | | | | | | | | | | | |
| File Identification | FILEID | 6 | 1 | A/N | Х | Х | Х | Х | Х | Х | Х | Х | Х | Х | Х | Х | Х |
| State/US-Abbreviation (USPS) | STUSAB | 2 | 7 | A | X | X | X | X | X | X | X | X | X | X | X | X | X |
| Summary Level | SUMLEV | 3 | 9 | N | X | X | X | X | X | X | X | X | X | X | X | X | X |
| Geographic Component | GEOCOMP | 2 | 12 14 | A/N | X | X X | X | X | X X | X | X | X X | X | X | X X | X | X X |
| Characteristic Iteration | CHARITER | 3 | 14 | A/N | ^ | ^ | ^ | ^ | ^ | ^ | ^ | ^ | ^ | ^ | _ ^ | Х | ^ |
| Characteristic Iteration File Sequence | CIFSN | 2 | 17 | A/N | Х | х | Х | Х | Х | Х | Х | Х | Х | Χ | Х | x | Х |
| Number | LOGRECNO | 7 | 17 | A/N N | x | x | X | x | x | X | x | x | X | X | X | x | X |
| Logical Record Number | LOGRECINO | / | 19 | l IN | ^ | ^ | ^ | ^ | ^ | ^ | ^ | ^ | ^ | ^ | _ ^ | ^ | ^ |
| GEOGRAPHIC AREA CODES | | | | | | | | | | | | | | | | | |
| Region | REGION | 1 | 26 | A/N | х | x | Х | Х | X | х | x | х | Х | Х | х | Х | X |
| Division | DIVISION | 1 | 27 | A/N | X | Х | Х | Х | X | Х | X | Х | X | X | X | X | Χ |
| State (Census) | STATECE | 2 | 28 | A/N | X | X | X | Х | X | X | X | Х | Χ | Χ | X | X | X |
| State (FIPS) | STATE | 2 | 30 | A/N | X | X | Х | Х | X | Х | X | X | X | Χ | X | X | Χ |
| County | COUNTY | 3 | 32 | A/N | | | Х | Х | | | | | X | X | | | |
| County Size Code | COUNTYSC | 2 | 35 | A/N | | | Х | Х | | | | | X | Χ | | | |
| County Subdivision (FIPS) | COUSUB | 5 | 37 | A/N | | | | Х | | | | | | Χ | | | |
| FIPS County Subdivision Class Code | COUSUBCC | 2 | 42 | A/N | | | | X | | | | | | X | | | |
| County Subdivision Size Code | COUSUBSC | 2 | 44 | A/N | | | | Х | | | | | | X | | | |
| Place (FIPS) | PLACE | 5 | 46 | A/N | | | | | X | | | | | | X | | |
| FIPS Place Class Code | PLACECC | 2 | 51 | A/N | | | | | X | | | | | | X | | |
| Place Description Code | PLACEDC | 1 | 53 | A/N | | | Х | Х | Х | Х | | | X | Χ | X | Х | |
| Place Size Code | PLACESC | 2 | 54 | A/N | | | | | X | | | | | | X | | |
| Census Tract | TRACT | 6 | 56 | A/N | | | | | | | | | | | | | |
| Block Group | BLKGRP | 1 | 62 | A/N | | | | | | | | | | | | | |
| Block | BLOCK | 4 | 63 | A/N | | | | | | | | | | | | | |
| Internal Use Code | IUC | 2 | 67 | A/N | | | | | | | | | | | | | |
| Consolidated City (FIPS) | CONCIT | 5 | 69 | A/N | | | | | | X | | | | | | X | |
| FIPS Consolidated City Class Code | CONCITCC | 2 | 74 | A/N | | | | | | X | | | | | | X | |
| Consolidated City Size Code | CONCITSC | 2 | 76 | A/N | | | | | | X | | | | | | X | |
| American Indian Area/Alaska Native | | | | | | | | | | | | | | | | | |
| Area/Hawaiian Home Land (Census) | AIANHH | 4 | 78 | A/N | | | | | | | X | | | | | | X |
| American Indian Area/Alaska Native | | | | | | | | | | | | | | | | | |
| Area/Hawaiian Home Land (FIPS) | AIANHHFP | 5 | 82 | A/N | | | | | | | X | | | | | | Χ |
| FIPS American Indian Area/Alaska Native | | | | | | | | | | | | | | | | | |
| Area/Hawaiian Home Land Class Code | AIANHHCC | 2 | 87 | A/N | | | | | | | X | | | | | | Х |
| American Indian Trust Land/Hawaiian Home | | | | | | | | | | | | | | | | | |
| Land Indicator | AIHHTLI | 1 | 89 | A/N | | | | | | | X | | | | | | Χ |
| American Indian Tribal Subdivision | | | | | | | | | | | | | | | | | |
| (Census) | AITSCE | 3 | 90 | A/N | | | | | | | | | | | | | |
| American Indian Tribal Subdivision (FIPS) | AITS | 5 | 93 | A/N | | | | | | | | | | | | | |
| FIPS American Indian Tribal Subdivision | | | | | | | | | | | | | | | | | |
| Class Code | AITSCC | 2 | 98 | A/N | | | | | | | | | | | | | |
| Alaska Native Regional Corporation (FIPS) | ANRC | 5 | 100 | A/N | | | | | | | | | | | | | |

Figure 2-5. Geographic Header Record
State Legislative District Summary File (100 Percent and Sample)—Con.

| Field | Data dictionary | Field | Storting | Data - | | | | | | Sum | mary Le | evels | | | | | |
|--|-------------------|-------|-------------------|------------|-----|--------|--------|-----|--------|-----|---------|--------|---------|---|--------|-----|--------|
| Field | reference name | size | Starting position | type | 040 | 610 | 612 | 613 | 614 | 615 | 616 | 620 | 622 | 623 | 624 | 625 | 626 |
| FIPS Alaska Native Regional Corporation Class Code | ANRCCC | 2 | 105 | A/N | | | | | | | | | | | | | |
| Metropolitan Statistical Area | MSACMSA | 4 | 107 | A/N | | | x | Х | Х | Х | | | Х | × | Х | x | |
| MSA/CMSA Size Code | MASC | 2 | 111 | A/N | | | X | x | X | X | | | X | $\begin{vmatrix} \hat{x} \end{vmatrix}$ | X | x | |
| Consolidated Metropolitan Statistical Area | CMSA | 2 | 113 | A/N | | | X | X | X | X | | | X | X | X | X | |
| Metropolitan Area Central City Indicator | MACCI | 1 | 115 | A/N | | | X | X | X | X | | | X | X | X | X | |
| Primary Metropolitan Statistical Area | PMSA | 4 | 116 | A/N | | | X | X | X | X | | | X | X | X | X | |
| New England County Metropolitan Area | NECMA | 4 | 120 | A/N | | | Х | Х | X | X | | | Х | X | Х | Х | |
| New England County Metropolitan Area | | | | | | | | | | | | | | | | | |
| Central City Indicator | NECMACCI | 1 | 124 | A/N | | | Х | X | X | Х | | | Х | X | Х | X | |
| Size Code | NECMASC | 2 | 125 | A/N | | | X | X | X | X | | | X | X | X | X | |
| Extended Place Indicator | EXI | 1 | 127 | A/N | | | | | X | X | | | | | X | X | |
| Urban Area | UA | 5 | 128 | A/N | | | | | | | | | | | | | |
| Urban Area Size Code | UASC | 2 | 133 | A/N | | | | | | | | | | | | | |
| Urban Area Type | UATYPE | 1 | 135 | A/N | | | | | | | | | | | | | |
| Urban/Rural | UR | 1 | 136 | A/N | | | | | | | | | | | | | |
| Congressional District (106th) | CD106 CD108 | 2 | 137 139 | A/N | | | | | | | | | | | | | |
| Congressional District (108th) | CD108 | 2 | 141 | A/N A/N | | | | | | | | | | | | | |
| Congressional District (109th) | CD109 | 2 | 141 | A/N A/N | | | | | | | | | | | | | |
| State Legislative District (Upper Chamber) | SLDU | 3 | 145 | A/N | | x | x | x | x | Х | Х | | | | | | |
| State Legislative District (Opper Chamber) | SLDL | 3 | 148 | A/N | | ^ | ^ | ^ | ^ | ^ | ^ | X | X | × | x | x | Х |
| Voting District | VTD | 6 | 151 | A/N | | | | | | | | | _ ^ | ^ | ^ | ^ | ^ |
| Voting District Indicator | VTDI | 1 | 157 | A/N | | | | | | | | | | | | | |
| ZIP Code Tabulation Area (3 digit) | ZCTA3 | 3 | 158 | A/N | | | | | | | | | | | | | |
| ZIP Code Tabulation Area (5 digit) | ZCTA5 | 5 | 161 | A/N | | | | | | | | | | | | | |
| Subbarrio (FIPS) | SUBMCD | 5 | 166 | A/N | | | | | | | | | | | | | |
| FIPS Subbarrio Class Code | SUBMCDCC | 2 | 171 | A/N | | | | | | | | | | | | | |
| AREA CHARACTERISTICS | | | | | | | | | | | | | | | | | |
| Area (Land) | AREALAND | 14 | 173 | A/N | х | х | х | х | х | Х | Х | Х | х | x | Х | х | Х |
| Area (Water) | AREAWATR | 14 | 187 | A/N | X | X | X | X | X | X | Х | X | X | X | X | X | Χ |
| Area Name-Legal/Statistical Area Description | | | | | | | | | | | | | ., | | | | ., |
| (LSAD) Term-Part Indicator | NAME | 90 | 201 | A/N | X | X | X | X | X | X | X | X | X | X | X | X | Х |
| Functional Status Code | FUNCSTAT | 1 | 291 | A/N | X | X | X | X | X | X | X | Х | X | X | X | X | X |
| Geographic Change User Note Indicator | GCUNI POP100 | 1 | 292 | A/N | X | v | X | X | X X | X | X | _ | X | X | X | X | X X |
| Population Count (100%) | | 9 | 293 302 | A/N A/N | X | X X | X X | X | X | X | X X | X X | X | X X | X X | X | X |
| Housing Unit Count (100%) | INTPTLAT | 9 | 302 | A/N A/N | X | X | X | X | X | X | X | X | X | X | X | X | X |
| Internal Point (Latitude) | INTPTLAT | 10 | 320 | A/N A/N | X | X | X | X | X | X | X | X | X | X | X | X | X |
| Legal/Statistical Area Description Code | LSADC | 2 | 330 | A/N A/N | X | χ̈́ | X | X | X | X | x | X | X | X | X | X | X |
| Part Flag | PARTFLAG | 1 | 332 | A/N | ^ | ^ | x | X | x | X | X | _ ^ | X | x | X | x | X |
| | | . | 002 | , 414 | | - 1 | ^ | ^ | ^ | ^ | ^ | | \ \ \ \ | ^ | ^ | ^ | ^ |

U.S. Census Bureau, Census 2000

Figure 2-5. Geographic Header Record
State Legislative District Summary File (100 Percent and Sample)—Con.

| Field | Data dictionary | Field | Ctartina | Doto | | | | | | Sum | nmary L | evels | | | | | |
|---|-------------------|---------------|-------------------|--------------|-----|-----|-----|-----|-----|-----|---------|-------|-----|-----|-----|-----|-----|
| Field | reference name | Field size | Starting position | Data type | 040 | 610 | 612 | 613 | 614 | 615 | 616 | 620 | 622 | 623 | 624 | 625 | 626 |
| SPECIAL AREA CODES | | | | | | | | | | | | | | | | | - |
| School District (Elementary) | | 5 | 333 | A/N | | | | | | | | | | | | | |
| School District (Secondary) | SDSEC | 5 | 338 | A/N | | | | | | | | | | | | | |
| School District (Unified) | SDUNI | 5 | 343 | A/N | | | | | | | | | | | | | |
| Traffic Analysis Zone | TAZ | 6 | 348 | A/N | | | | | | | | | | | | | |
| Oregon Urban Growth Area | UGA | 5 | 354 | A/N | | | | | | | | | | | | | |
| Public Use Microdata Area - 5 Percent File | PUMA5 | 5 | 359 | A/N | | | | | | | | | | | | | |
| Public Use Microdata Area - 1 Percent File | PUMA1 | 5 | 364 | A/N | | | | | | | | | | | | | |
| County Subdivision (Census) | | | | | | | | | | | | | | | | | |
| (internal use only) | COUSUBCE | 3 | 369 | A/N | | | | X | | | | | | X | | | |
| Place (Census) (internal use only) | PLACECE | 4 | 372 | A/N | | | | | X | | | | | | Х | | |
| Alaska Native Regional Corporation (Census) | | | | | | | | | | | | | | | | | |
| (internal use only) | ANRCCE | 2 | 376 | A/N | | | | | | | | | | | | | |
| Consolidated City (Census) | | | | | | | | | | | | | | | | | |
| (internal use only) | CONCITCE | 4 | 378 | A/N | | | | | | X | | | | | | X | |
| Subbarrio (Census) (internal use only) | SUBMCDCE | 2 | 382 | A/N | | | | | | | | | | | | | |
| Metropolitan Area Central City | MACC | 5 | 384 | A/N | | | | | | | | | | | | | |
| Urban Area Central Place | UACP | 5 | 389 | A/N | | | | | | | | | | | | | |
| Reserved | | 7 | 394 | A/N | | | | | | | | | | | | | |
| | | | ' | ' | ' | ' | | | 1 | ' | ' | | ' | ' | | | |

Chapter 3. Subject Locator

CONTENTS

| | Page |
|---------------------|------|
| General Information | 3-1 |
| Subject Locator | 3-2 |

GENERAL INFORMATION

The Subject Locator is an index designed to quickly identify the tables (matrices) in the summary file. This index is arranged in alphabetical order by the name of a subject. Under each subject heading appears the universe or the type of entry being tabulated (shown in italics) and the relevant table number. Each variable is arranged alphabetically by universe, then by variable of cross tabulation, if any. If you are looking for a table tabulating age by sex for all persons, check the index under either of the two variables ("age" or "sex").

An **asterisk** (*) indicates that the matrix is also repeated by nine race and/or Hispanic or Latino groups. These matrices are identified in the file with a suffix that pertains to a specific group. For example, PCT13, when repeated for the White alone population, is labeled PCT13A. The nine groups, with their specific suffixes, are:

| White alone | A suffix |
|--|----------|
| Black or African American alone | B suffix |
| American Indian and Alaska Native alone | C suffix |
| Asian alone | D suffix |
| Native Hawaiian and Other Pacific Islander alone | E suffix |
| Some other race alone | F suffix |
| Two or more races | G suffix |
| Hispanic or Latino | H suffix |
| White alone, not Hispanic or Latino | Lsuffix |

One matrix, PCT12, is repeated not only for the above nine groups but also for the following:

| Black or African American alone, not Hispanic or Latino | J suffix |
|--|----------|
| American Indian and Alaska Native alone, not Hispanic or Latino | K suffix |
| Asian alone, not Hispanic or Latino | L suffix |
| Native Hawaiian and Other Pacific Islander alone, not Hispanic or Latino | M suffix |
| Some other race alone, not Hispanic or Latino | N suffix |
| Two or more races, not Hispanic or Latino | O suffix |

See the sections, "List of Tables (Matrices)" and "Summary Table Outlines" for specific examples.

Subject Locator 3–1

SUBJECT LOCATOR

| Subjects | Table numbers |
|---|----------------|
| Age | |
| Population in Group Quarters by Sex by Group Quarters Type by Sex by Group Quarters Type Population in Households | |
| by Sex | PCT13 * |
| Population Under 18 Years by Relationship Population Under 20 Years | P29 |
| by Sex | P14 |
| Total Population by Sex | P12 *, PCT12 * |
| Age of Householder | |
| Households by Household Type | P20 H16 * |
| by Tenure by Age of Householder | H1/ |
| American Indian and Alaska Native Alone or in Combination With One or More Other Races | |
| People Who Are American Indian and Alaska Native Alone or in Combination With One or More Other Races | PCT4 |
| American Indian and Alaska Native Alone or in Combination With One or More Other Races and With One or More Tribes Reported for Selected Tribes People Who Are American Indian and Alaska Native Alone or in Combination With One or More Other Races—Total Tribes Tallied for People With One or More Tribes, and People With No Tribe Reported | РСТ3 |
| American Indian and Alaska Native Alone With One Tribe Reported for Selected Tribes | |
| People Who Are American Indian and Alaska Native Alone—Total Tribes Tallied for People With One Tribe Only, and People With No Tribe Reported | PCT1 |
| American Indian and Alaska Native Alone With One or More Tribes Reported for Selected Tribes | |
| People Who Are American Indian and Alaska Native Alone—Total Tribes Tallied for People With One or More Tribes, and People With No Tribe Reported | PCT2 |
| Asian Alone or in Combination With One or More Other Races, and With One or More Asian Categories for Selected Groups | DCT7 |
| Total Asian Categories Tallied and People With No Specific Asian Category Reported Asian Alone With One Asian Category for Selected Groups | PC17 |
| Total Asian Categories Tallied for People With One Asian Category Only and People With No Specific Asian Category Reported | PCT5 |
| Asian Alone With One or More Asian Categories for Selected Groups Total Asian Categories Tallied for People With One or More Asian Categories Only and People With No Specific Asian Category Reported | PCT6 |
| Average Family Size Families | P33 * |
| Average Household Size Households | P17 * |
| Average Household Size of Occupied Housing Units Occupied Housing Units | |
| by Tenure | H12 * |
| Families Families | P31 * |

3–2 Subject Locator

^{*} Asterisks indicate that these tables (matrices) are repeated by specific race and/or Hispanic or Latino groups. See "General Information" for further explanation.

| Subjects | Table numbers |
|--|---------------|
| Family Type Families | D2.4 * |
| by Presence and Age of Own Children | |
| Own Children Under 18 Years | P36 |
| Group Quarters Population Population in Group Quarters by Group Quarters Type | |
| by Sex by Age by Group Quarters Typeby Sex by Age by Group Quarters Type | |
| Group Quarters Type Population in Group Quarters | |
| by Sex by Ageby Sex by Age | |
| Hispanic or Latino | |
| People Who Are Hispanic or Latino | |
| by Raceby Specific Origin | PCT11 |
| by Race | |
| Total Races Tallied for Householders in Occupied Housing Units | Н9 |
| Hispanic or Latino, and Not Hispanic or Latino Total Population | |
| by Race | |
| | P0 |
| Hispanic or Latino Householder Occupied Housing Units | |
| by Race of Householder | H/ |
| Household Size Households | |
| by Household Type | P26 * |
| by Presence of People 60 Years and Over and Household Type | |
| by Presence of People 65 Years and Over and Household Type | P23 |
| by Presence of People 75 Years and Over and Household Type | P24 |
| | |
| by Tenure | 1113 |
| (See also Household Size, Household Type, and Presence of Own Children) | |
| Household Size, Household Type, and Presence of Own Children Households | D1 0 |
| | F10 |
| Household Type Households | |
| by Age of Householder | P21 |
| by Household Size | |
| by Presence of People Under 18 Years | |
| by Presence of People 60 Years and Over and Household Size | |
| by Presence of People 65 Years and Over and Household Size | P23 |
| by Presence of People 75 Years and Over and Household Size | P24 |
| (See also Household Size, Household Type, and Presence of Own Children) | |
| Nonrelatives | |
| by Relationship | P28 * |

* Asterisks indicate that these tables (matrices) are repeated by specific race and/or Hispanic or Latino groups. See "General Information" for further explanation.

Subject Locator 3–3

| Household Type (Including Living Alone) Households by Age of Householder by Presence of Own Children | 17 |
|---|-------|
| Occupied Housing Units | 17 |
| | |
| by Tenure by Age of Householder | :O * |
| by Relationship | |
| by Relationship P27 | 2.7 * |
| Households Households | |
| Own Children | |
| by Presence of Nonrelatives | |
| | |
| by Presence of People 60 Years and Over, Household Size, and Household Type P22 | |
| by Presence of People 65 Years and Over, Household Size, and Household Type P23 | .5 |
| by Presence of People 75 Years and Over, Household Size, and Household Type P24 | :4 |
| Housing UnitsH1 | l |
| Imputation of Age Population Not Substituted P44 | 4 |
| Imputation of Hispanic or Latino Population Not Substituted P42 | 2 |
| Imputation of Population Items Population Not Substituted P40 | .0 |
| Imputation of RacePopulation Not SubstitutedP41 | 1 |
| Imputation of RelationshipPopulation Not SubstitutedP45 | .5 |
| Imputation of SexPopulation Not SubstitutedP43 | :3 |
| Imputation of Tenure Occupied Housing Units H20 | 20 |
| Imputation of Vacancy Status Vacant Housing Units | 19 |
| Median Age | |
| Total Population by SexP13 | 3 * |
| Native Hawaiian and Other Pacific Islander Alone or in Combination With One or More Other Races, and With One of More Native Hawaiian and Other Pacific Islander Categories for Selected Groups | |
| Total Native Hawaiian and Other Pacific Islander Categories Tallied and People With No Specific Native Hawaiian and Other Pacific Islander Category Reported | CT10 |
| Native Hawaiian and Other Pacific Islander Alone With One Native Hawaiian and Other Pacific Islander Category for Selected Groups | |
| Total Native Hawaiian and Other Pacific Islander Categories Tallied for People With One Native Hawaiian and Other Pacific Islander Category Only and People With No Specific Native Hawaiian and Other Pacific Islander Category Reported | CT8 |
| Native Hawaiian and Other Pacific Islander Alone With One or More Native Hawaiian and Other Pacific Islander Categories for Selected Groups Total Native Hawaiian and Other Pacific Islander Categories Tallied for People With One | |
| or More Native Hawaiian and Other Pacific Islander Categories Only and People With No Specific Native Hawaiian and Other Pacific Islander Category Reported | T9 |

3–4 Subject Locator

* Asterisks indicate that these tables (matrices) are repeated by specific race and/or Hispanic or Latino groups. See "General Information" for further explanation.

| Subjects | Table numbers |
|---|----------------------------|
| Nonrelatives Nonrelatives by Household Type | PCT15 * |
| Occupancy Status Housing Units | НЗ |
| Occupied Housing Units Substituted Occupied Housing Units | H18 |
| Own Children Under 18 Years Own Children Under 18 Years by Family Type and Age | P36 |
| Population in Families Population in Families | P32 * |
| Population in Households Population in Households | P16 * |
| Population Substituted Total Population | P39 |
| Presence and Age of Own Children Families by Family Type | P34 * |
| Presence and Age of Related Children Families by Family Type | P35 * |
| Presence of Nonrelatives Households by Households | P25 |
| Presence of Own Children Households by Age of Householder by Household Type (Including Living Alone) | P20 |
| (See also Household Size, Household Type, and Presence of Own Children) Presence of People Under 18 Years | |
| Households by Household Type | P19 |
| Presence of People 60 Years and Over, Household Size, and Household Type Households | P22 |
| Presence of People 65 Years and Over, Household Size, and Household Type Households | P23 |
| Presence of People 75 Years and Over, Household Size, and Household Type Households | P24 |
| Race (also see asterisks throughout index) Total Population by Hispanic or Latino by Hispanic or Latino, and Not Hispanic or Latino. Total Population 18 Years and Over by Hispanic or Latino, and Not Hispanic or Latino. Total Races Tallied by Hispanic or Latino | P8 P4 P5 P6 P9 |
| Race of Householder (also see asterisks throughout index) Occupied Housing Units by Hispanic or Latino Householder by Tenure | H7 |

* Asterisks indicate that these tables (matrices) are repeated by specific race and/or Hispanic or Latino groups. See "General Information" for further explanation.

Subject Locator 3–5

| Subjects | Table numbers |
|--|-----------------|
| Relationship Total Population | |
| by Household Type (Including Living Alone) | |
| by Ageby Household Type | |
| by Household Type (Including Living Alone) | P30 * |
| Sex | |
| Population in Group Quarters by Age by Group Quarters Typeby Age by Group Quarters Type by Age by Group Quarters Type Population in Households | |
| by AgePopulation Under 20 Years | PCT13 * |
| by Age | P14 |
| by Ageby Median Age | |
| Sex of Partners Households by Unmarried-Partner Households | PCT14 |
| Specific Origin | |
| Total Population by Hispanic or Latino | PCT11 |
| Tenure | |
| Occupied Housing Units | |
| by Age of Householder | |
| by Average Household Size of Occupied Housing Units | H12 * |
| by Household Sizeby Household Type (Including Living Alone) by Age of Householder | П15 |
| by Race of Householder | H14 |
| Population in Occupied Housing Units by Total Population in Occupied Housing Units | |
| | 1111 |
| Total Population Total Population | P1 |
| Total Population in Occupied Housing Units | |
| Population in Occupied Housing Unitsby Tenure | |
| Total Races Tallied for Householders | |
| Total Races Tallied for Householders in Occupied Housing Unitsby Hispanic or Latino | |
| Unmarried-Partner Households | |
| Households by Sex of Partners | PCT14 |
| Urban and Rural | |
| Housing Units | |
| Vacancy Status Vacant Housing Units | Н5 |

* Asterisks indicate that these tables (matrices) are repeated by specific race and/or Hispanic or Latino groups. See "General Information" for further explanation.

Chapter 4. Summary Level Sequence Chart

Summary levels specify the content and the hierarchical relationships of the geographic elements that are required to tabulate and summarize data. In the Summary Level Sequence Chart which follows, the summary level code precedes the summary level area, and symbols are used with special meaning for summary levels:

Hyphen "-" separates the elements of a hierarchy.

Slash "/" denotes equivalent areas that have different names.

Parentheses "()" are not used in the specification for summary levels, but are used occasionally in the usual and customary manner in statements of clarification.

| Geographic Components | Summary Levels |
|-----------------------|---|
| 00 | 610 State-State Legislative District (Upper Chamber) 612 State-State Legislative District (Upper Chamber)-County 613 State-State Legislative District (Upper Chamber)-County-County Subdivision 614 State-State Legislative District (Upper Chamber)-Place/Remainder 615 State-State Legislative District (Upper Chamber)-Consolidated City |
| 00 | Area/Hawaiian Home Land 620 State-State Legislative District (Lower Chamber) 622 State-State Legislative District (Lower Chamber)-County 623 State-State Legislative District (Lower Chamber)-County-County Subdivision 624 State-State Legislative District (Lower Chamber)-Place/Remainder 625 State-State Legislative District (Lower Chamber)-Consolidated City |

¹State, District of Columbia, or Puerto Rico.

Chapter 5. List of Tables (Matrices)

| Table (matrix) | Title | Total number of data cells |
|-------------------|--|-------------------------------------|
| | Population Subjects Summarized to the Block Level | |
| P1. | TOTAL POPULATION Universe: Total population | 1 |
| P2. | URBAN AND RURAL (FINAL NATIONAL FILE ONLY) Universe: Total population | 6 |
| P3. | RACE Universe: Total population | 71 |
| P4. | HISPANIC OR LATINO, AND NOT HISPANIC OR LATINO BY RACE Universe: Total population | 73 |
| P5. | RACE FOR THE POPULATION 18 YEARS AND OVER Universe: Total population 18 years and over | 71 |
| P6. | HISPANIC OR LATINO, AND NOT HISPANIC OR LATINO BY RACE FOR THE POPULATION 18 YEARS AND OVER Universe: Total population 18 years and over | 73 |
| P7. | RACE Universe: Total population | 8 |
| P8. | HISPANIC OR LATINO BY RACE Universe: Total population | 17 |
| P9. | RACE (TOTAL RACES TALLIED) Universe: Total races tallied | 7 |
| P10. | HISPANIC OR LATINO BY RACE (TOTAL RACES TALLIED) Universe: Total races tallied. | 15 |
| P11. | HISPANIC OF LATINO Universe: People who are Hispanic or Latino | 1 |
| P12. | SEX BY AGE Universe: Total population | 49 |
| P13. | MEDIAN AGE BY SEX Universe: Total population | 3 |
| P14. | SEX BY AGE FOR THE POPULATION UNDER 20 YEARS Universe: Population under 20 years | 43 |
| P15. | HOUSEHOLDS Universe: Households | 1 |
| P16. | POPULATION IN HOUSEHOLDS Universe: Population in households | 1 |
| P17. | AVERAGE HOUSEHOLD SIZE Universe: Households | 1 |
| P18. | HOUSEHOLD SIZE, HOUSEHOLD TYPE, AND PRESENCE OF OWN CHILDREN Universe: Households | 19 |
| P19. | HOUSEHOLDS BY PRESENCE OF PEOPLE UNDER 18 YEARS BY HOUSEHOLD TYPE Universe: Households | 19 |
| P20. | HOUSEHOLDS BY AGE OF HOUSEHOLDER BY HOUSEHOLD TYPE (INCLUDING LIVING ALONE) BY PRESENCE OF OWN CHILDREN Universe: Households | 31 |
| P21. | HOUSEHOLD TYPE BY AGE OF HOUSEHOLDER Universe: Households | 19 |
| P22. | HOUSEHOLDS BY PRESENCE OF PEOPLE 60 YEARS AND OVER, HOUSEHOLD SIZE, AND HOUSEHOLD TYPE Universe: Households | 11 |

List of Tables 5–1

| Table (matrix) | Title | Total number of data cells |
|-------------------|---|-------------------------------------|
| | Population Subjects Summarized to the Block Level—Con. | |
| P23. | HOUSEHOLDS BY PRESENCE OF PEOPLE 65 YEARS AND OVER, HOUSEHOLD SIZE, AND HOUSEHOLD TYPE Universe: Households | 11 |
| P24. | HOUSEHOLDS BY PRESENCE OF PEOPLE 75 YEARS AND OVER, HOUSEHOLD SIZE, AND HOUSEHOLD TYPE Universe: Households | 11 |
| P25. | HOUSEHOLDS BY PRESENCE OF NONRELATIVES Universe: Households | 3 |
| P26. | HOUSEHOLD TYPE BY HOUSEHOLD SIZE Universe: Households | 16 |
| P27. | RELATIONSHIP BY HOUSEHOLD TYPE (INCLUDING LIVING ALONE) Universe: Total population | 27 |
| P28. | RELATIONSHIP BY HOUSEHOLD TYPE FOR THE POPULATION UNDER 18 YEARS Universe: Population under 18 years | 17 |
| P29. | RELATIONSHIP BY AGE FOR THE POPULATION UNDER 18 YEARS Universe: Population under 18 years | 46 |
| P30. | RELATIONSHIP BY HOUSEHOLD TYPE (INCLUDING LIVING ALONE) FOR THE POPULATION 65 YEARS AND OVER Universe: Population 65 years and over | 22 |
| P31. | FAMILIES Universe: Families | 1 |
| P32. | POPULATION IN FAMILIES Universe: Population in families | 1 |
| P33. | AVERAGE FAMILY SIZE Universe: Families | 1 |
| P34. | FAMILY TYPE BY PRESENCE AND AGE OF OWN CHILDREN Universe: Families | 20 |
| P35. | FAMILY TYPE BY PRESENCE AND AGE OF RELATED CHILDREN Universe: Families. | 20 |
| P36. | OWN CHILDREN UNDER 18 YEARS BY FAMILY TYPE AND AGE Universe: Own children under 18 years | 20 |
| P37. | GROUP QUARTERS POPULATION BY GROUP QUARTERS TYPE Universe: Population in group quarters | 9 |
| P38. | GROUP QUARTERS POPULATION BY SEX BY AGE BY GROUP QUARTERS TYPE Universe: Population in group quarters | 57 |
| P39. | POPULATION SUBSTITUTED Universe: Total population | 5 |
| P40. | IMPUTATION OF POPULATION ITEMS Universe: Population not substituted | 3 |
| P41. | IMPUTATION OF RACE Universe: Population not substituted | 3 |
| P42. | IMPUTATION OF HISPANIC OR LATINO Universe: Population not substituted | 3 |
| P43. | IMPUTATION OF SEX Universe: Population not substituted | 3 |
| P44. | IMPUTATION OF AGE Universe: Population not substituted | 3 |
| P45. | IMPUTATION OF RELATIONSHIP Universe: Population not substituted | 3 |

5–2 List of Tables

| Table (matrix) | Title | number of data cells |
|-------------------|---|----------------------------|
| | Population Subjects Repeated by Race and Hispanic or Latino: Summarized to the Block Level | |
| P12A. | SEX BY AGE (WHITE ALONE) Universe: People who are white alone | 49 |
| P12B. | SEX BY AGE (BLACK OR AFRICAN AMERICAN ALONE) Universe: People who are Black or African American alone | 49 |
| P12C. | SEX BY AGE (AMERICAN INDIAN AND ALASKA NATIVE ALONE) Universe: People who are American Indian and Alaska Native alone | 49 |
| P12D. | SEX BY AGE (ASIAN ALONE) Universe: People who are Asian alone | 49 |
| P12E. | SEX BY AGE (NATIVE HAWAIIAN AND OTHER PACIFIC ISLANDER ALONE) Universe: People who are Native Hawaiian and Other Pacific Islander alone | 49 |
| P12F. | SEX BY AGE (SOME OTHER RACE ALONE) Universe: People who are Some other race alone | 49 |
| P12G. | SEX BY AGE (TWO OR MORE RACES) Universe: People who are Two or more races | 49 |
| P12H. | SEX BY AGE (HISPANIC OR LATINO) Universe: People who are Hispanic or Latino | 49 |
| P12I. | SEX BY AGE (WHITE ALONE, NOT HISPANIC OR LATINO) Universe: People who are White alone, not Hispanic or Latino | 49 |
| P13A. | MEDIAN AGE BY SEX (WHITE ALONE) Universe: People who are White alone | 3 |
| P13B. | MEDIAN AGE BY SEX (BLACK OR AFRICAN AMERICAN ALONE) Universe: People who are Black or African American alone | 3 |
| P13C. | MEDIAN AGE BY SEX (AMERICAN INDIAN AND ALASKA NATIVE ALONE) Universe: People who are American Indian and Alaska Native alone | 3 |
| P13D. | MEDIAN AGE BY SEX (ASIAN ALONE) Universe: People who are Asian alone | 3 |
| P13E. | MEDIAN AGE BY SEX (NATIVE HAWAIIAN AND OTHER PACIFIC ISLANDER ALONE) Universe: People who are Native Hawaiian and Other Pacific Islander alone | 3 |
| P13F. | MEDIAN AGE BY SEX (SOME OTHER RACE ALONE) Universe: People who are Some other race alone | 3 |
| P13G. | MEDIAN AGE BY SEX (TWO OR MORE RACES) Universe: People who are Two or more races | 3 |
| P13H. | MEDIAN AGE BY SEX (HISPANIC OR LATINO) Universe: People who are Hispanic or Latino | 3 |
| P13I. | MEDIAN AGE BY SEX (WHITE ALONE, NOT HISPANIC OR LATINO) Universe: People who are White alone, Not Hispanic or Latino | 3 |
| P15A. | HOUSEHOLDS (WHITE ALONE HOUSEHOLDER) Universe: Households with a householder who is White alone | 1 |
| P15B. | HOUSEHOLDS (BLACK OR AFRICAN AMERICAN ALONE HOUSEHOLDER) Universe: Households with a householder who is Black or African American alone | 1 |
| P15C. | HOUSEHOLDS (AMERICAN INDIAN AND ALASKA NATIVE ALONE HOUSEHOLDER) Universe: Households with a householder who is American Indian and Alaska Native alone | 1 |
| P15D. | HOUSEHOLDS (ASIAN ALONE HOUSEHOLDER) Universe: Households with a householder who is Asian alone | 1 |
| P15E. | HOUSEHOLDS (NATIVE HAWAIIAN AND OTHER PACIFIC ISLANDER ALONE HOUSEHOLDER) | |

Total

1

1

1

List of Tables 5–3

Universe: Households with a householder who is Native Hawaiian and Other Pacific Islander alone.

Universe: Households with a householder who is Some other race alone

Universe: Households with a householder who is Hispanic or Latino.....

Universe: Households with a householder who is White alone, not Hispanic or Latino

HOUSEHOLDS (WHITE ALONE, NOT HISPANIC OR LATINO HOUSEHOLDER)

HOUSEHOLDS (SOME OTHER RACE ALONE HOUSEHOLDER)

HOUSEHOLDS (TWO OR MORE RACES HOUSEHOLDER)

HOUSEHOLDS (HISPANIC OR LATINO HOUSEHOLDER)

P15F.

P15G.

P15H.

P15I.

number of data
Title cells

Total

Population Subjects Repeated by Race and Hispanic or Latino: Summarized to the Block Level—Con.

| P16A. | POPULATION IN HOUSEHOLDS (WHITE ALONE HOUSEHOLDER) Universe: Population in households with a householder who is White alone | 1 |
|--------|--|----|
| P16B. | POPULATION IN HOUSEHOLDS (BLACK OR AFRICAN AMERICAN ALONE HOUSEHOLDER) Universe: Population in households with a householder who is Black or African American alone | 1 |
| P16C. | POPULATION IN HOUSEHOLDS (AMERICAN INDIAN AND ALASKA NATIVE ALONE HOUSEHOLDER) Universe: Population in households with a householder who is American Indian and Alaska Native alone | 1 |
| P16D. | POPULATION IN HOUSEHOLDS (ASIAN ALONE HOUSEHOLDER) Universe: Population in households with a householder who is Asian alone | 1 |
| P16E. | POPULATION IN HOUSEHOLDS (NATIVE HAWAIIAN AND OTHER PACIFIC ISLANDER ALONE HOUSEHOLDER) Universe: Population in households with a householder who is Native Hawaiian and Other Pacific Islander alone | 1 |
| P16F. | POPULATION IN HOUSEHOLDS (SOME OTHER RACE ALONE HOUSEHOLDER) Universe: Population in households with a householder who is Some other race alone | 1 |
| P16G. | POPULATION IN HOUSEHOLDS (TWO OR MORE RACES HOUSEHOLDER) Universe: Population in households with a householder who is Two or more races | 1 |
| P16H. | POPULATION IN HOUSEHOLDS (HISPANIC OR LATINO HOUSEHOLDER) Universe: Population in households with a householder who is Hispanic or Latino | 1 |
| P16I. | POPULATION IN HOUSEHOLDS (WHITE ALONE, NOT HISPANIC OR LATINO HOUSEHOLDER) Universe: Population in households with a householder who is White alone, not Hispanic or Latino. | 1 |
| P17A. | AVERAGE HOUSEHOLD SIZE (WHITE ALONE HOUSEHOLDER) Universe: Households with a householder who is White alone | 1 |
| P17B. | AVERAGE HOUSEHOLD SIZE (BLACK OR AFRICAN AMERICAN ALONE HOUSEHOLDER) Universe: Households with a householder who is Black or African American alone | 1 |
| P17C. | AVERAGE HOUSEHOLD SIZE (AMERICAN INDIAN AND ALASKA NATIVE ALONE HOUSEHOLDER) Universe: Households with a householder who is American Indian and Alaska Native alone | 1 |
| P17D. | AVERAGE HOUSEHOLD SIZE (ASIAN ALONE HOUSEHOLDER) Universe: Households with a householder who is Asian alone. | 1 |
| P17E. | AVERAGE HOUSEHOLD SIZE (NATIVE HAWAIIAN AND OTHER PACIFIC ISLANDER ALONE HOUSEHOLDER) | 4 |
| P17F. | Universe: Households with a householder who is Native Hawaiian and Other Pacific Islander alone AVERAGE HOUSEHOLD SIZE (SOME OTHER RACE ALONE HOUSEHOLDER) | 1 |
| P17G. | Universe: Households with a householder who is Some other race alone | 1 |
| P17H. | Universe: Households with a householder who is Two or more races | 1 |
| P17I. | Universe: Households with a householder who is Hispanic or Latino | 1 |
| P26A. | Universe: Households with a householder who is White alone, not Hispanic or Latino | 1 |
| P26B. | Universe: Households with a householder who is White alone | 16 |
| P26C. | Universe: Households with a householder who is Black or African American alone | 16 |
| P26D. | Universe: Households with a householder who is American Indian and Alaska Native alone | 16 |
| P26E. | HOUSEHOLD TYPE BY HOUSEHOLD SIZE (ASIAN ALONE HOUSEHOLDER) Universe: Households with a householder who is Asian alone | 16 |
| 1 ZUE. | ALONE HOUSEHOLDER) Universe: Households with a householder who is Native Hawaiian and Other Pacific Islander alone | 16 |

5–4 List of Tables

| Pop | oulation Subjects Repeated by Race and Hispanic or Latino: Summarized to the Block Level—Con. |
|-----|---|
| | HOUSEHOLD TYPE BY HOUSEHOLD SIZE (SOME OTHER RACE ALONE HOUSEHOLDER) |

| P26F. | HOUSEHOLD TYPE BY HOUSEHOLD SIZE (SOME OTHER RACE ALONE HOUSEHOLDER) Universe: Households with a householder who is Some other race alone |
|-------|---|
| P26G. | HOUSEHOLD TYPE BY HOUSEHOLD SIZE (TWO OR MORE RACES HOUSEHOLDER) Universe: Households with a householder who is Two or more races |
| P26H. | HOUSEHOLD TYPE BY HOUSEHOLD SIZE (HISPANIC OR LATINO HOUSEHOLDER) Universe: Households with a householder who is Hispanic or Latino |
| P26I. | HOUSEHOLD TYPE BY HOUSEHOLD SIZE (WHITE ALONE, NOT HISPANIC OR LATINO HOUSEHOLDER) Universe: Households with a householder who is White Alone, not Hispanic or Latino |
| P27A. | RELATIONSHIP BY HOUSEHOLD TYPE (INCLUDING LIVING ALONE) (WHITE ALONE) Universe: People who are White alone |
| P27B. | RELATIONSHIP BY HOUSEHOLD TYPE (INCLUDING LIVING ALONE) (BLACK OR AFRICAN AMERICAN ALONE) Universe: People who are Black or African American alone |
| P27C. | RELATIONSHIP BY HOUSEHOLD TYPE (INCLUDING LIVING ALONE) (AMERICAN INDIAN AND ALASKA NATIVE ALONE) Universe: People who are American Indian and Alaska Native alone |
| P27D. | RELATIONSHIP BY HOUSEHOLD TYPE (INCLUDING LIVING ALONE) (ASIAN ALONE) Universe: People who are Asian alone |
| P27E. | RELATIONSHIP BY HOUSEHOLD TYPE (INCLUDING LIVING ALONE) (NATIVE HAWAIIAN AND OTHER PACIFIC ISLANDER ALONE) Universe: People who are Native Hawaiian and Other Pacific Islander alone |
| P27F. | RELATIONSHIP BY HOUSEHOLD TYPE (INCLUDING LIVING ALONE) (SOME OTHER RACE ALONE) Universe: People who are Some other race alone |
| P27G. | RELATIONSHIP BY HOUSEHOLD TYPE (INCLUDING LIVING ALONE) (TWO OR MORE RACES) Universe: People who are Two or more races |
| P28H. | RELATIONSHIP BY HOUSEHOLD TYPE (INCLUDING LIVING ALONE) (HISPANIC OR LATINO) Universe: People who are Hispanic or Latino |
| P27I. | RELATIONSHIP BY HOUSEHOLD TYPE (INCLUDING LIVING ALONE) (WHITE ALONE, NOT HISPANIC OR LATINO) Universe: People who are White alone, not Hispanic or Latino |
| P28A. | RELATIONSHIP BY HOUSEHOLD TYPE FOR THE POPULATION UNDER 18 YEARS (WHITE ALONE) Universe: White alone population under 18 years |
| P28B. | RELATIONSHIP BY HOUSEHOLD TYPE FOR THE POPULATION UNDER 18 YEARS (BLACK OR AFRICAN AMERICAN ALONE) Universe: Black or African American alone population under 18 years |
| P28C. | RELATIONSHIP BY HOUSEHOLD TYPE FOR THE POPULATION UNDER 18 YEARS (AMERICAN INDIAN AND ALASKA NATIVE ALONE) |
| P28D. | Universe: American Indian and Alaska Native alone population under 18 years |
| P28E. | Universe: Asian alone population under 18 years |
| P28F. | Universe: Native Hawaiian Other Pacific Islander alone population under 18 years |
| P28G. | RELATIONSHIP BY HOUSEHOLD TYPE FOR THE POPULATION UNDER 18 YEARS (TWO OR MORE RACES) Universe: Two or more races population under 18 years |
| P28H. | RELATIONSHIP BY HOUSEHOLD TYPE FOR THE POPULATION UNDER 18 YEARS (HISPANIC OR LATINO) Universe: Hispanic or Latino population under 18 years |

List of Tables 5–5

Total number of data cells

| Po | pulation Subjects Repeated by Race and Hispanic or Latino: Summarized to the Block Level—Con. | |
|----------------|--|----|
| P28I. | RELATIONSHIP BY HOUSEHOLD TYPE FOR THE POPULATION UNDER 18 YEARS (WHITE ALONE, NOT HISPANIC OR LATINO) Universe: White alone, not Hispanic or Latino population under 18 years | 17 |
| P30A. | RELATIONSHIP BY HOUSEHOLD TYPE (INCLUDING LIVING ALONE) FOR THE POPULATION 65 YEARS AND OVER (WHITE ALONE) Universe: White alone population 65 years and over | 22 |
| P30B. | RELATIONSHIP BY HOUSEHOLD TYPE (INCLUDING LIVING ALONE) FOR THE POPULATION 65 YEARS AND OVER (BLACK OR AFRICAN AMERICAN ALONE) Universe: Black or African American alone population 65 years and over | 22 |
| P30C. | RELATIONSHIP BY HOUSEHOLD TYPE (INCLUDING LIVING ALONE) FOR THE POPULATION 65 YEARS AND OVER (AMERICAN INDIAN AND ALASKA NATIVE ALONE) Universe: American Indian and Alaska Native alone population 65 years and over | 22 |
| P30D. | RELATIONSHIP BY HOUSEHOLD TYPE (INCLUDING LIVING ALONE) FOR THE POPULATION 65 YEARS AND OVER (ASIAN ALONE) Universe: Asian alone population 65 years and over | 22 |
| P30E. | RELATIONSHIP BY HOUSEHOLD TYPE (INCLUDING LIVING ALONE) FOR THE POPULATION 65 YEARS AND OVER (NATIVE HAWAIIAN AND OTHER PACIFIC ISLANDER ALONE) Universe: Native Hawaiian and Other Pacific Islander alone population 65 years and over | 22 |
| P30F. | RELATIONSHIP BY HOUSEHOLD TYPE (INCLUDING LIVING ALONE) FOR THE POPULATION 65 YEARS AND OVER (SOME OTHER RACE ALONE) Universe: Some other race alone population 65 years and over | 22 |
| P30G. | RELATIONSHIP BY HOUSEHOLD TYPE (INCLUDING LIVING ALONE) FOR THE POPULATION 65 YEARS AND OVER (TWO OR MORE RACES) Universe: Two or more races population 65 years and over | 22 |
| P30H. | RELATIONSHIP BY HOUSEHOLD TYPE (INCLUDING LIVING ALONE) FOR THE POPULATION 65 YEARS AND OVER (HISPANIC OR LATINO) Universe: Hispanic or Latino population 65 years and over | 22 |
| P30I. | RELATIONSHIP BY HOUSEHOLD TYPE (INCLUDING LIVING ALONE) FOR THE POPULATION 65 YEARS AND OVER (WHITE ALONE, NOT HISPANIC OR LATINO) Universe: White alone, not Hispanic or Latino population 65 years and over | 22 |
| P31A. | FAMILIES (WHITE ALONE HOUSEHOLDER) Universe: Families with a householder who is White alone | 1 |
| P31B. | FAMILIES (BLACK OR AFRICAN AMERICAN ALONE HOUSEHOLDER) Universe: Families with a householder who is Black or African American alone | 1 |
| P31C. | FAMILIES (AMERICAN INDIAN AND ALASKA NATIVE ALONE HOUSEHOLDER) Universe: Families with a householder who is American Indian and Alaska Native alone | 1 |
| P31D. | FAMILIES (ASIAN ALONE HOUSEHOLDER) Universe: Families with a householder who is Asian alone | 1 |
| P31E. | FAMILIES (NATIVE HAWAIIAN AND OTHER PACIFIC ISLANDER ALONE HOUSEHOLDER) Universe: Families with a householder who is Native Hawaiian and Other Pacific Islander alone | 1 |
| P31F. | FAMILIES (SOME OTHER RACE ALONE HOUSEHOLDER) Universe: Families with a householder who is Some other race alone | 1 |
| P31G. | FAMILIES (TWO OR MORE RACES HOUSEHOLDER) Universe: Families with a householder who is Two or more races | 1 |
| P31H. | FAMILIES (HISPANIC OR LATINO HOUSEHOLDER) Universe: Families with a householder who is Hispanic or Latino | 1 |
| P31I. P32A. | FAMILIES (WHITE ALONE, NOT HISPANIC OR LATINO HOUSEHOLDER) Universe: Families with a householder who is White alone, not Hispanic or Latino POPULATION IN FAMILIES (WHITE ALONE HOUSEHOLDER) | 1 |
| P32B. | Universe: Population in families with a householder who is white alone | 1 |
| P32C. | Universe: Population in families with a householder who is Black or African American alone POPULATION IN FAMILIES (AMERICAN INDIAN AND ALASKA NATIVE ALONE HOUSEHOLD) | 1 |
| P32D. | Universe: Population in families with a householder who is American Indian and Alaska Native alone. POPULATION IN FAMILIES (ASIAN ALONE HOUSEHOLDER) | 1 |
| | Universe: Population in families with a householder who is Asian alone | 1 |

5–6 List of Tables

Total Table (matrix) number of data Title cells

Population Subjects Repeated by Race and Hispanic or Latino: Summarized to the Block Level—Con.

| P32E. | POPULATION IN FAMILIES (NATIVE HAWAIIAN AND OTHER PACIFIC ISLANDER ALONE HOUSEHOLDER) Universe: Population in families with a householder who is Native Hawaiian and Other Pacific Islander alone | |
|-------|---|----|
| P32F. | POPULATION IN FAMILIES (SOME OTHER RACE ALONE HOUSEHOLDER) Universe: Population in families with a householder who is Some other race alone | - |
| P32G. | POPULATION IN FAMILIES (TWO OR MORE RACES HOUSEHOLDER) Universe: Population in families with a householder who is Two or more races | 1 |
| P32H. | POPULATION IN FAMILIES (HISPANIC OR LATINO HOUSEHOLDER) Universe: Population in families with a householder who is Hispanic or Latino | 1 |
| P32I. | POPULATION IN FAMILIES (WHITE ALONE, NOT HISPANIC OR LATINO HOUSEHOLDER) Universe: Population in families with a householder who is White alone, not Hispanic or Latino | 1 |
| P33A. | AVERAGE FAMILY SIZE (WHITE ALONE HOUSEHOLDER) Universe: Families with a householder who is White alone | 1 |
| P33B. | AVERAGE FAMILY SIZE (BLACK OR AFRICAN AMERICAN ALONE HOUSEHOLDER) Universe: Families with a householder who is Black or African American alone | 1 |
| P33C. | AVERAGE FAMILY SIZE (AMERICAN INDIAN AND ALASKA NATIVE ALONE HOUSEHOLDER) Universe: Families with a householder who is American Indian and Alaska Native alone | 1 |
| P33D. | AVERAGE FAMILY SIZE (ASIAN ALONE HOUSEHOLDER) Universe: Families with a householder who is Asian alone | 1 |
| P33E. | AVERAGE FAMILY SIZE (NATIVE HAWAIIAN AND OTHER PACIFIC ISLANDER ALONE HOUSEHOLDER) Universe: Families with a householder who is Native Hawaiian and Other Pacific Islander alone | |
| P33F. | AVERAGE FAMILY SIZE (SOME OTHER RACE ALONE HOUSEHOLDER) Universe: Families with a householder who is Some other race alone | - |
| P33G. | AVERAGE FAMILY SIZE (TWO OR MORE RACES HOUSEHOLDER) Universe: Families with a householder who is Two or more races | 1 |
| P33H. | AVERAGE FAMILY SIZE (HISPANIC OR LATINO HOUSEHOLDER) Universe: Families with a householder who is Hispanic or Latino | 1 |
| P33I. | AVERAGE FAMILY SIZE (WHITE ALONE, NOT HISPANIC OR LATINO HOUSEHOLDER) Universe: Families with a householder who is White alone, not Hispanic or Latino | 1 |
| P34A. | FAMILY TYPE BY PRESENCE AND AGE OF OWN CHILDREN (WHITE ALONE HOUSEHOLDER) Universe: Families with a householder who is White alone | 20 |
| P34B. | FAMILY TYPE BY PRESENCE AND AGE OF OWN CHILDREN (BLACK OR AFRICAN AMERICAN ALONE HOUSEHOLDER) Universe: Families with a householder who is Black or African American alone | 20 |
| P34C. | FAMILY TYPE BY PRESENCE AND AGE OF OWN CHILDREN (AMERICAN INDIAN AND ALASKA NATIVE ALONE HOUSEHOLDER) Universe: Families with a householder who is American Indian and Alaska Native alone | 20 |
| P34D. | FAMILY TYPE BY PRESENCE AND AGE OF OWN CHILDREN (ASIAN ALONE HOUSEHOLDER) Universe: Families with a householder who is Asian alone | 20 |
| P34E. | FAMILY TYPE BY PRESENCE AND AGE OF OWN CHILDREN (NATIVE HAWAIIAN AND OTHER PACIFIC ISLANDER ALONE HOUSEHOLDER) Universe: Families with a householder who is Native Hawaiian and Other Pacific Islander alone | 20 |
| P34F. | FAMILY TYPE BY PRESENCE AND AGE OF OWN CHILDREN (SOME OTHER RACE ALONE HOUSEHOLDER) Universe: Families with a householder who is Some other race alone | 20 |
| P34G. | FAMILY TYPE BY PRESENCE AND AGE OF OWN CHILDREN (TWO OR MORE RACES HOUSEHOLDER) Universe: Families with a householder who is Two or more races | 20 |
| P34H. | FAMILY TYPE BY PRESENCE AND AGE OF OWN CHILDREN (HISPANIC OR LATINO HOUSEHOLDER) Universe: Families with a householder who is Hispanic or Latino | 20 |
| P34I. | FAMILY TYPE BY PRESENCE AND AGE OF OWN CHILDREN (WHITE ALONE, NOT HISPANIC OR LATINO HOUSEHOLDER) Universe: Families with a householder who is White alone, not Hispanic or Latino | 20 |

5-7 List of Tables

Table (matrix) Title Total number of data cells

| | 1110 | 00110 |
|-------|--|-------|
| Po | opulation Subjects Repeated by Race and Hispanic or Latino: Summarized to the Block Level—Con. | |
| P35A. | FAMILY TYPE BY PRESENCE AND AGE OF RELATED CHILDREN (WHITE ALONE HOUSEHOLDER) Universe: Families with a householder who is White alone | 20 |
| P35B. | FAMILY TYPE BY PRESENCE AND AGE OF RELATED CHILDREN (BLACK OR AFRICAN AMERICAN ALONE HOUSEHOLDER) Universe: Families with a householder who is Black or African American alone | 20 |
| P35C. | FAMILY TYPE BY PRESENCE AND AGE OF RELATED CHILDREN (AMERICAN INDIAN AND ALASKA NATIVE ALONE HOUSEHOLDER) Universe: Families with a householder who is American Indian and Alaska Native alone | 20 |
| P35D. | FAMILY TYPE BY PRESENCE AND AGE OF RELATED CHILDREN (ASIAN ALONE HOUSEHOLDER) [20] | |
| P35E. | Universe: Families with a householder who is Asian alone | 20 |
| P35F. | FAMILY TYPE BY PRESENCE AND AGE OF RELATED CHILDREN (SOME OTHER RACE ALONE HOUSEHOLDER) | |
| P35G. | Universe: Families with a householder who is Some other race alone FAMILY TYPE BY PRESENCE AND AGE OF RELATED CHILDREN (TWO OR MORE RACES HOUSEHOLDER) | 20 |
| P35H. | Universe: Families with a householder who is Two or more races | 20 |
| P35I. | HOUSEHOLDER) Universe: Families with a householder who is Hispanic or Latino FAMILY TYPE BY PRESENCE AND AGE OF RELATED CHILDREN (WHITE ALONE, NOT | 20 |
| | HISPANIC OR LATINO HOUSEHOLDER) Universe: Families with a householder who is White alone, not Hispanic or Latino | 20 |
| | Population Subjects Summarized to the Census Tract Level | |
| PCT1. | AMERICAN INDIAN AND ALASKA NATIVE ALONE WITH ONE TRIBE REPORTED FOR SELECTED TRIBES | |
| DOTO | Universe: People who are American Indian and Alaska Native alone - total tribes tallied for people with one tribe only, and people with no tribe reported | 47 |
| PCT2. | AMERICAN INDIAN AND ALASKA NATIVE ALONE WITH ONE OR MORE TRIBES REPORTED FOR SELECTED TRIBES Universe: People who are American Indian and Alaska Native alone - total tribes tallied for people with one or more tribes, and people with no tribe reported | 47 |
| PCT3. | AMERICAN INDIAN AND ALASKA NATIVE ALONE OR IN COMBINATION WITH ONE OR MORE OTHER RACES AND WITH ONE OR MORE TRIBES REPORTED FOR SELECTED TRIBES Universe: People who are American Indian and Alaska Native alone or in combination with one or more other races - total tribes tallied for people with one or more tribes, and people with no tribe reported | 47 |
| PCT4. | AMERICAN INDIAN AND ALASKA NATIVE ALONE OR IN COMBINATION WITH ONE OR MORE OTHER RACES Universe: People who are American Indian or Alaska Native alone or in combination with one or more other races | 9 |
| PCT5. | ASIAN ALONE WITH ONE ASIAN CATEGORY FOR SELECTED GROUPS Universe: Total Asian categories tallied for people with one Asian category only and people with no specific Asian category reported | 19 |
| PCT6. | ASIAN ALONE WITH ONE OR MORE ASIAN CATEGORIES FOR SELECTED GROUPS Universe: Total Asian categories tallied for people with one or more Asian categories only and people with no specific Asian category reported | 19 |
| PCT7. | ASIAN ALONE OR IN COMBINATION WITH ONE OR MORE OTHER RACES, AND WITH ONE OR MORE ASIAN CATEGORIES FOR SELECTED GROUPS Universe: Total Asian categories tallied and people with no specific Asian category reported | 19 |

5–8 List of Tables

Table (matrix) Title Total number of data cells

Population Subjects Summarized to the Census Tract Level—Con.

| PCT8. | NATIVE HAWAIIAN AND OTHER PACIFIC ISLANDER ALONE WITH ONE NATIVE HAWAIIAN AND OTHER PACIFIC ISLANDER CATEGORY FOR SELECTED GROUPS Universe: Total Native Hawaiian and Other Pacific Islander categories tallied for people with one Native Hawaiian and Other Pacific Islander category only and people with no specific Native Hawaiian and Other Pacific Islander category reported | 14 |
|---------|--|-----|
| PCT9. | NATIVE HAWAIIAN AND OTHER PACIFIC ISLANDER ALONE WITH ONE OR MORE NATIVE HAWAIIAN AND OTHER PACIFIC ISLANDER CATEGORIES FOR SELECTED GROUPS Universe: Total Native Hawaiian and Other Pacific Islander categories tallied for people with one or more Native Hawaiian or Other Pacific Islander categories only and people with no specific Native Hawaiian and Other Pacific Islander category reported | 14 |
| PCT10. | NATIVE HAWAIIAN AND OTHER PACIFIC ISLANDER ALONE OR IN COMBINATION WITH ONE OR MORE OTHER RACES, AND WITH ONE OR MORE NATIVE HAWAIIAN AND OTHER PACIFIC ISLANDER CATEGORIES FOR SELECTED GROUPS Universe: Total Native Hawaiian and Other Pacific Islander categories tallied and people with no specific Native Hawaiian and Other Pacific Islander category reported | 14 |
| PCT11. | HISPANIC OR LATINO BY SPECIFIC ORIGIN Universe: Total population | 31 |
| PCT12. | SEX BY AGE Universe: Total population | 209 |
| PCT13. | SEX BY AGE Universe: Population in households | 49 |
| PCT14. | UNMARRIED-PARTNER HOUSEHOLDS BY SEX OF PARTNERS Universe: Households | 7 |
| PCT15. | NONRELATIVES BY HOUSEHOLD TYPE Universe: Nonrelatives | 13 |
| PCT16. | GROUP QUARTERS POPULATION BY GROUP QUARTERS TYPE Universe: Population in group quarters | 52 |
| PCT17. | GROUP QUARTERS POPULATION BY SEX BY AGE BY GROUP QUARTERS TYPE Universe: Population in group quarters | 75 |
| PCT12A. | SEX BY AGE (WHITE ALONE) Universe: People who are White alone | 209 |
| PCT12B. | SEX BY AGE (BLACK OR AFRICAN AMERICAN ALONE) Universe: People who are Black or African American alone | 209 |
| PCT12C. | SEX BY AGE (AMERICAN INDIAN AND ALASKA NATIVE ALONE) Universe: People who are American Indian and Alaska Native alone | 209 |
| PCT12D. | SEX BY AGE (ASIAN ALONE) Universe: People who are Asian alone | 209 |
| PCT12E. | SEX BY AGE (NATIVE HAWAIIAN AND OTHER PACIFIC ISLANDER ALONE) Universe: People who are Native Hawaiian and Other Pacific Islander alone | 209 |
| PCT12F. | SEX BY AGE (SOME OTHER RACE ALONE) Universe: People who are Some other race alone | 209 |
| PCT12G. | SEX BY AGE (TWO OR MORE RACES) Universe: People who are Two or more races | 209 |
| PCT12H. | SEX BY AGE (HISPANIC OR LATINO) Universe: People who are Hispanic or Latino | 209 |
| PCT12I. | SEX BY AGE (WHITE ALONE, NOT HISPANIC OR LATINO) Universe: People who are White alone, not Hispanic or Latino | 209 |
| PCT12J. | SEX BY AGE (BLACK OR AFRICAN AMERICAN ALONE, NOT HISPANIC OR LATINO) Universe: People who are Black or African American alone, not Hispanic or Latino | 209 |
| PCT12K. | SEX BY AGE (AMERICAN INDIAN AND ALASKA NATIVE ALONE, NOT HISPANIC OR LATINO) Universe: People who are American Indian and Alaska Native alone, not Hispanic or Latino | 209 |
| PCT12L. | SEX BY AGE (ASIAN ALONE, NOT HISPANIC OR LATINO) Universe: People who are Asian alone, not Hispanic or Latino | 209 |

List of Tables 5–9

Population Subjects Summarized to the Census Tract Level—Con.

| PCT12M. | SEX BY AGE (NATIVE HAWAIIAN AND OTHER PACIFIC ISLANDER ALONE, NOT HISPANIC OR LATINO) | |
|---------|---|-----|
| DCT10N | Universe: People who are Native Hawaiian and Other Pacific Islander alone, not Hispanic or Latino. | 209 |
| PCTIZN. | SEX BY AGE (SOME OTHER RACE ALONE, NOT HISPANIC OR LATINO) Universe: People who are Some other race alone, not Hispanic or Latino | 209 |
| PCT12O. | SEX BY AGE (TWO OR MORE RACES, NOT HISPANIC OR LATINO) Universe: People who are Two or more races, not Hispanic or Latino | 209 |
| PCT13A. | SEX BY AGE (WHITE ALONE) Universe: People in households who are White alone | 49 |
| PCT13B. | SEX BY AGE (BLACK OR AFRICAN AMERICAN ALONE) Universe: People in households who are Black or African American alone | 49 |
| PCT13C. | SEX BY AGE (AMERICAN INDIAN AND ALASKA NATIVE ALONE) Universe: People in households who are American Indian and Alaska Native alone | 49 |
| PCT13D. | SEX BY AGE (ASIAN ALONE) Universe: People in households who are Asian alone | 49 |
| PCT13E. | SEX BY AGE (NATIVE HAWAIIAN AND OTHER PACIFIC ISLANDER ALONE) Universe: People in households who are Native Hawaiian and Other Pacific Islander alone | 49 |
| PCT13F. | SEX BY AGE (SOME OTHER RACE ALONE) Universe: People in households who are Some other race alone | 49 |
| PCT13G. | SEX BY AGE (TWO OR MORE RACES) Universe: People in households who are Two or more races | 49 |
| PCT13H. | SEX BY AGE (HISPANIC OR LATINO) Universe: People in households who are Hispanic or Latino | 49 |
| PCT13I. | SEX BY AGE (WHITE ALONE, NOT HISPANIC OR LATINO) Universe: People in households who are White alone, not Hispanic or Latino | 49 |
| PCT15A. | NONRELATIVES BY HOUSEHOLD TYPE (WHITE ALONE) Universe: Nonrelatives who are White alone | 13 |
| PCT15B. | NONRELATIVES BY HOUSEHOLD TYPE (BLACK OR AFRICAN AMERICAN ALONE) Universe: Nonrelatives who are Black or African American alone | 13 |
| PCT15C. | NONRELATIVES BY HOUSEHOLD TYPE (AMERICAN INDIAN AND ALASKA NATIVE ALONE) Universe: Nonrelatives who are American Indian and Alaska Native alone | 13 |
| PCT15D. | NONRELATIVES BY HOUSEHOLD TYPE (ASIAN ALONE) Universe: Nonrelatives who are Asian alone | 13 |
| PCT15E. | NONRELATIVES BY HOUSEHOLD TYPE (NATIVE HAWAIIAN AND OTHER PACIFIC ISLANDER ALONE) | |
| PCT15F. | Universe: Nonrelatives who are Native Hawaiian and Other Pacific Islander alone | 13 |
| DOT450 | Universe: Nonrelatives who are Some other race alone | 13 |
| PCT15G. | NONRELATIVES BY HOUSEHOLD TYPE (TWO OR MORE RACES) Universe: Nonrelatives who are Two or more races | 13 |
| PCT15H. | NONRELATIVES BY HOUSEHOLD TYPE (HISPANIC OR LATINO) Universe: Nonrelatives who are Hispanic or Latino | 13 |
| PCT15I. | NONRELATIVES BY HOUSEHOLD TYPE (WHITE ALONE, NOT HISPANIC OR LATINO) Universe: Nonrelatives who are White alone, not Hispanic or Latino | 13 |
| PCT17A. | GROUP QUARTERS POPULATION BY SEX BY AGE BY GROUP QUARTERS TYPE (WHITE ALONE) Universe: Population in group quarters who are White alone | 75 |
| PCT17B. | GROUP QUARTERS POPULATION BY SEX BY AGE BY GROUP QUARTERS TYPE (BLACK OR AFRICAN AMERICAN ALONE) | |
| PCT17C. | Universe: Population in group quarters who are Black or African American alone | 75 |
| | INDIAN AND ALASKA NATIVE ALONE) Universe: Population in group quarters who are American Indian and Alaska Native alone | 75 |

5–10 List of Tables

| Table (matrix) | Title | number of data cells |
|-------------------|--|----------------------------|
| | Population Subjects Summarized to the Census Tract Level—Con. | |
| PCT17D. | GROUP QUARTERS POPULATION BY SEX BY AGE BY GROUP QUARTERS TYPE (ASIAN ALONE) | |
| DOT475 | Universe: Population in group quarters who are Asian alone | 75 |
| PCI1/E. | GROUP QUARTERS POPULATION BY SEX BY AGE BY GROUP QUARTERS TYPE (NATIVE HAWAIIAN ANDOTHER PACIFIC ISLANDER ALONE) Universe: Population in group quarters who are Native Hawaiian and Other Pacific Islander alone. | 75 |
| PCT17F. | GROUP QUARTERS POPULATION BY SEX BY AGE BY GROUP QUARTERS TYPE (SOME OTHER RACE ALONE) | |
| | Universe: Population in group quarters who are Some other race alone | 75 |
| PCT17G | GROUP QUARTERS POPULATION BY SEX BY AGE BY GROUP QUARTERS TYPE (TWO OR MORE RACES) | |
| | Universe: Population in group quarters who are Two or more races | 75 |
| PCT17H. | GROUP QUARTERS POPULATION BY SEX BY AGE BY GROUP QUARTERS TYPE (HISPANIC OR LATINO) | |
| DOT47 | Universe: Population in group quarters who are Hispanic or Latino | 75 |
| PCT17I. | GROUP QUARTERS POPULATION BY SEX BY AGE BY GROUP QUARTERS TYPE (WHITE ALONE, NOT HISPANIC OR LATINO) Universe: Population in group quarters who are White alone, not Hispanic or Latino | 75 |
| | on roto. Formation in group quartore who are visino alone, not impulse of Launo | , 0 |
| | Housing Subjects Summarized to the Block Level | |
| H1. | HOUSING UNITS | _ |
| H2. | Universe: Housing units | 1 |
| П2. | URBAN AND RURAL (FINAL NATIONAL FILE ONLY) Universe: Housing units | 6 |
| H3. | OCCUPANCY STATUS Universe: Housing units | 3 |
| H4. | TENURE Universe: Occupied housing units | 3 |
| H5. | VACANCY STATUS Universe: Vacant housing units. | 7 |
| H6. | RACE OF HOUSEHOLDER Universe: Occupied housing units | 8 |
| H7. | HISPANIC OR LATINO HOUSEHOLDER BY RACE OF HOUSEHOLDER Universe: Occupied housing units | 17 |
| H8. | TOTAL RACES TALLIED FOR HOUSEHOLDERS Universe: Total races tallied for householders in occupied housing units | 7 |
| H9. | HISPANIC OR LATINO BY TOTAL RACES TALLIED FOR HOUSEHOLDERS Universe: Total races tallied for householders in occupied housing units | 15 |

Total

1

3

3

8

17

17

19

69

List of Tables 5–11

Universe: Population in occupied housing units

Universe: Population in occupied housing units

Universe: Occupied housing units

TENURE BY HOUSEHOLD TYPE (INCLUDING LIVING ALONE) BY AGE OF HOUSEHOLDER

TOTAL POPULATION IN OCCUPIED HOUSING UNITS

TENURE BY RACE OF HOUSEHOLDER

TENURE BY AGE OF HOUSEHOLDER

TENURE BY HOUSEHOLD SIZE

TOTAL POPULATION IN OCCUPIED HOUSING UNITS BY TENURE

AVERAGE HOUSEHOLD SIZE OF OCCUPIED HOUSING UNITS BY TENURE

HOUSEHOLD SIZE

H10.

H11.

H12.

H13.

H14.

H15.

H16.

H17.

| Table (matrix) | Title | Total number of data cells |
|-------------------|--|-------------------------------------|
| | Housing Subjects Summarized to the Block Level—Con. | |
| H18. | OCCUPIED HOUSING UNITS SUBSTITUTED Universe: Occupied housing units | 3 |
| H19. | IMPUTATION OF VACANCY STATUS Universe: Vacant housing units | 5 |
| H20. | IMPUTATION OF TENURE Universe: Occupied housing units | 5 |
| | Housing Subjects Repeated by Race and Hispanic or Latino: Summarized to the Block Level | |
| H11A. | TOTAL POPULATION IN OCCUPIED HOUSING UNITS BY TENURE (WHITE ALONE HOUSEHOLDER) | |
| H11B. | Universe: Population in occupied housing units with a householder who is White alone | 3 |
| H11C. | alone | 3 |
| TITIO. | ALASKA NATIVE ALONE HOUSEHOLDER) Universe: Population in occupied housing units with a householder who is American Indian and Alaska Native alone | 3 |
| H11D. | TOTAL POPULATION IN OCCUPIED HOUSING UNITS BY TENURE (ASIAN ALONE HOUSEHOLDER) Universe: Population in occupied housing units with a householder who is Asian alone | 3 |
| H11E. | TOTAL POPULATION IN OCCUPIED HOUSING UNITS BY TENURE (NATIVE HAWAIIAN AND OTHER PACIFIC ISLANDER ALONE HOUSEHOLDER) Universe: Population in occupied housing units with a householder who is Native Hawaiian and Other Pacific Islander alone | 3 |
| H11F. | TOTAL POPULATION IN OCCUPIED HOUSING UNITS BY TENURE (SOME OTHER RACE ALONE HOUSEHOLDER) Universe: Population in occupied housing units with a householder who is Some other race alone. | 3 |
| H11G. | TOTAL POPULATION IN OCCUPIED HOUSING UNITS BY TENURE (TWO OR MORE RACES HOUSEHOLDER) Universe: Population in occupied housing units with a householder who is Two or more races | 3 |
| H11H. | TOTAL POPULATION IN OCCUPIED HOUSING UNITS BY TENURE (HISPANIC OR LATINO HOUSEHOLDER) | · · |
| H11I. | Universe: Population in occupied housing units with a householder who is Hispanic or Latino TOTAL POPULATION IN OCCUPIED HOUSING UNITS BY TENURE (WHITE ALONE, NOT HISPANIC OR LATINO HOUSEHOLDER) | 3 |
| | Universe: Population in occupied housing units with a householder who is White alone, not Hispanic or Latino | 3 |
| H12A. | AVERAGE HOUSEHOLD SIZE OF OCCUPIED HOUSING UNITS BY TENURE (WHITE ALONE HOUSEHOLDER) Universe: Occupied housing units with a householder who is White alone | 3 |
| H12B. | AVERAGE HOUSEHOLD SIZE OF OCCUPIED HOUSING UNITS BY TENURE (BLACK OR AFRICAN AMERICAN ALONE HOUSEHOLDER) [3] Universe: Occupied housing units with a householder who is Black or African American alone | 3 |
| H12C. | AVERAGE HOUSEHOLD SIZE OF OCCUPIED HOUSING UNITS BY TENURE (AMERICAN INDIAN AND ALASKA NATIVE ALONE HOUSEHOLDER) Universe: Occupied housing units with a householder who is American Indian and Alaska Native | |
| H12D. | alone. AVERAGE HOUSEHOLD SIZE OF OCCUPIED HOUSING UNITS BY TENURE (ASIAN ALONE | 3 |
| | HOUSEHOLDER) Liniverse: Occupied housing units with a householder who is 4sian alone | 3 |

5–12 List of Tables

Total er ta IIs Title

| numbe |
|--------|
| of dat |
| cel |

| Ē | Housing Subjects Repeated by Race and Hispanic or Latino: Summarized to the Block Level—Cor | <u>ı.</u> |
|-------|--|-----------|
| H12E. | AVERAGE HOUSEHOLD SIZE OF OCCUPIED HOUSING UNITS BY TENURE (NATIVE HAWAIIAN AND OTHER PACIFIC ISLANDER ALONE HOUSEHOLDER) Universe: Occupied housing units with a householder who is Native Hawaiian and Other Pacific Islander alone | 3 |
| H12F. | AVERAGE HOUSEHOLD SIZE OF OCCUPIED HOUSING UNITS BY TENURE (SOME OTHER RACE ALONE HOUSEHOLDER) Universe: Occupied housing units with a householder who is Some other race alone | 3 |
| H12G. | AVERAGE HOUSEHOLD SIZE OF OCCUPIED HOUSING UNITS BY TENURE (TWO OR MORE RACES HOUSEHOLDER) Universe: Occupied housing units with a householder who is Two or more races | 3 |
| H12H. | AVERAGE HOUSEHOLD SIZE OF OCCUPIED HOUSING UNITS BY TENURE (HISPANIC OR LATINO HOUSEHOLDER) Universe: Occupied housing units with a householder who is Hispanic or Latino | 3 |
| H12I. | AVERAGE HOUSEHOLD SIZE OF OCCUPIED HOUSING UNITS BY TENURE (WHITE ALONE, NOT HISPANIC OR LATINO HOUSEHOLDER) Universe: Occupied housing units with a householder who is White alone, not Hispanic or Latino | 3 |
| H15A. | TENURE BY HOUSEHOLD SIZE (WHITE ALONE HOUSEHOLDER) Universe: Occupied housing units with a householder who is White alone | 17 |
| H15B. | TENURE BY HOUSEHOLD SIZE (BLACK OR AFRICAN AMERICAN ALONE HOUSEHOLDER) Universe: Occupied housing units with a householder who is Black or African American alone | 17 |
| H15C. | TENURE BY HOUSEHOLD SIZE (AMERICAN INDIAN AND ALASKA NATIVE ALONE HOUSEHOLDER) Universe: Occupied housing units with a householder who is American Indian and Alaska Native alone | 17 |
| H15D. | TENURE BY HOUSEHOLD SIZE (ASIAN ALONE HOUSEHOLDER) Universe: Occupied housing units with a householder who is Asian alone | 17 |
| H15E. | TENURE BY HOUSEHOLD SIZE (NATIVE HAWAIIAN AND OTHER PACIFIC ISLANDER ALONE HOUSEHOLDER) Universe: Occupied housing units with a householder who is Native Hawaiian and Other Pacific Islander alone | 17 |
| H15F. | TENURE BY HOUSEHOLD SIZE (SOME OTHER RACE ALONE HOUSEHOLDER) Universe: Occupied housing units with a householder who is Some other race alone | 17 |
| H15G. | TENURE BY HOUSEHOLD SIZE (TWO OR MORE RACES HOUSEHOLDER) Universe: Occupied housing units with a householder who is Two or more races | 17 |
| H15H. | TENURE BY HOUSEHOLD SIZE (HISPANIC OR LATINO HOUSEHOLDER) Universe: Occupied housing units with a householder who is Hispanic or Latino | 17 |
| H15I. | TENURE BY HOUSEHOLD SIZE (WHITE ALONE, NOT HISPANIC OR LATINO HOUSEHOLDER) Universe: Occupied housing units with a householder who is White alone, not Hispanic and Latino. | 17 |
| H16A. | TENURE BY AGE OF HOUSEHOLDER (WHITE ALONE HOUSEHOLDER) Universe: Occupied housing units with a householder who is White alone | 19 |
| H16B. | TENURE BY AGE OF HOUSEHOLDER (BLACK OR AFRICAN AMERICAN ALONE HOUSEHOLDER) Universe: Occupied housing units with a householder who is Black or African American alone | 19 |
| H16C. | TENURE BY AGE OF HOUSEHOLDER (AMERICAN INDIAN AND ALASKA NATIVE ALONE HOUSEHOLDER) Universe: Occupied housing units with a householder who is American Indian and Alaska Native alone | 19 |
| H16D. | TENURE BY AGE OF HOUSEHOLDER (ASIAN ALONE HOUSEHOLDER) Universe: Occupied housing units with a householder who is Asian alone | 19 |
| H16E. | TENURE BY AGE OF HOUSEHOLDER (NATIVE HAWAIIAN AND OTHER PACIFIC ISLANDER ALONE HOUSEHOLDER) Universe: Occupied housing units with a householder who is Native Hawaiian and Other Pacific | .0 |
| 11165 | Islander alone | 19 |
| H16F. | TENURE BY AGE OF HOUSEHOLDER (SOME OTHER RACE ALONE HOUSEHOLDER) Universe: Occupied housing units with a householder who is Some other race alone | 19 |

5-13 List of Tables

| Table (matrix) | Title | Total number of data cells |
|-------------------|---|-------------------------------------|
| Ē | Housing Subjects Repeated by Race and Hispanic or Latino: Summarized to the Block Level—Con | <u>-</u> |
| H16G. | TENURE BY AGE OF HOUSEHOLDER (TWO OR MORE RACES HOUSEHOLDER) Universe: Occupied housing units with a householder who is Two or more races | 19 |
| H16H. | TENURE BY AGE OF HOUSEHOLDER (HISPANIC OR LATINO HOUSEHOLDER) Universe: Occupied housing units with a householder who is Hispanic or Latino | 19 |
| H16l. | TENURE BY AGE OF HOUSEHOLDER (WHITE ALONE, NOT HISPANIC OR LATINO HOUSEHOLDER) Universe: Occupied housing units with a householder who is White alone, not Hispanic or Latino | 19 |

5–14 List of Tables

Chapter 6. Summary Table Outlines

POPULATION SUBJECTS SUMMARIZED TO THE BLOCK LEVEL

P1. TOTAL POPULATION [1]

Universe: Total population

Total

P2. URBAN AND RURAL [6] (FINAL NATIONAL FILE ONLY)

Universe: Total population

Total: Urban:

Inside urbanized areas

Rural

Not defined for this file

P3. RACE [71]

Universe: Total population

Total:

Population of one race:

White alone

Black or African American alone

American Indian and Alaska Native alone

Asian alone

Native Hawaiian and Other Pacific Islander alone

Some other race alone

Population of two or more races:

Population of two races:

White; Black or African American

White; American Indian and Alaska Native

White; Asian

White; Native Hawaiian and Other Pacific Islander

White; Some other race

Black or African American; American Indian and Alaska Native

Black or African American; Asian

Black or African American; Native Hawaiian and Other Pacific Islander

Black or African American; Some other race American Indian and Alaska Native; Asian

American Indian and Alaska Native; Native Hawaiian and Other Pacific Islander

American Indian and Alaska Native; Some other race Asian; Native Hawaiian and Other Pacific Islander

Asian; Some other race

Native Hawaiian and Other Pacific Islander; Some other race

Population of three races:

White; Black or African American; American Indian and Alaska Native

White; Black or African American; Asian

White; Black or African American; Native Hawaiian and Other Pacific Islander

White; Black or African American; Some other race White; American Indian and Alaska Native; Asian

White; American Indian and Alaska Native; Native Hawaiian and Other Pacific Islander

P3. RACE [71]—Con.

Total—Con.

Population of two or more races—Con.

Population of three races—Con.

White; American Indian and Alaska Native; Some other race

White; Asian; Native Hawaiian and Other Pacific Islander

White; Asian; Some other race

White; Native Hawaiian and Other Pacific Islander; Some other race

Black or African American; American Indian and Alaska Native; Asian

Black or African American; American Indian and Alaska Native;

Native Hawaiian and Other Pacific Islander

Black or African American; American Indian and Alaska Native; Some other race

Black or African American; Asian; Native Hawaiian and Other Pacific Islander

Black or African American; Asian; Some other race

Black or African American; Native Hawaiian and Other Pacific Islander; Some other race

American Indian and Alaska Native; Asian; Native Hawaiian and Other Pacific Islander

American Indian and Alaska Native; Asian; Some other race

American Indian and Alaska Native; Native Hawaiian and Other Pacific Islander;

Some other race

Asian; Native Hawaiian and Other Pacific Islander; Some other race

Population of four races:

White; Black or African American; American Indian and Alaska Native; Asian

White; Black or African American; American Indian and Alaska Native;

Native Hawaiian and Other Pacific Islander

White: Black or African American: American Indian and Alaska Native: Some other race

White: Black or African American; Asian; Native Hawaiian and Other Pacific Islander

White; Black or African American; Asian; Some other race

White; Black or African American; Native Hawaiian and Other Pacific Islander; Some other race

White; American Indian and Alaska Native; Asian; Native Hawaiian and Other Pacific Islander

White; American Indian and Alaska Native; Asian; Some other race

White; American Indian and Alaska Native; Native Hawaiian and Other Pacific Islander; Some other race

White; Asian; Native Hawaiian and Other Pacific Islander; Some other race

Black or African American; American Indian and Alaska Native; Asian; Native Hawaiian and Other Pacific Islander

Black or African American; American Indian and Alaska Native; Asian; Some other race

Black or African American; American Indian and Alaska Native; Native Hawaiian and Other Pacific Islander; Some other race

Black or African American; Asian; Native Hawaiian and Other Pacific Islander; Some other race

American Indian and Alaska Native; Asian; Native Hawaiian and Other Pacific Islander; Some other race

Population of five races:

White; Black or African American; American Indian and Alaska Native; Asian; Native Hawaiian and Other Pacific Islander

White; Black or African American; American Indian and Alaska Native; Asian; Some other race

White; Black or African American; American Indian and Alaska Native; Native Hawaiian and Other Pacific Islander; Some other race

White; Black or African American; Asian; Native Hawaiian and Other Pacific Islander; Some other race

White; American Indian and Alaska Native; Asian; Native Hawaiian and Other Pacific Islander; Some other race

P3. RACE [71]—Con.

Total—Con.

Population of two or more races—Con.

Population of five races—Con.

Black or African American; American Indian and Alaska Native; Asian; Native Hawaiian and Other Pacific Islander; Some other race

Population of six races:

White; Black or African American; American Indian and Alaska Native; Asian; Native

Hawaiian and Other Pacific Islander; Some other race

P4. HISPANIC OR LATINO, AND NOT HISPANIC OR LATINO BY RACE [73]

Universe: Total population

Total:

Hispanic or Latino

Not Hispanic or Latino:

Population of one race:

White alone

Black or African American alone

American Indian and Alaska Native alone

Asian alone

Native Hawaiian and Other Pacific Islander alone

Some other race alone

Population of two or more races:

Population of two races:

White; Black or African American

White; American Indian and Alaska Native

White; Asian

White; Native Hawaiian and Other Pacific Islander

White; Some other race

Black or African American; American Indian and Alaska Native

Black or African American; Asian

Black or African American; Native Hawaiian and Other Pacific Islander

Black or African American; Some other race American Indian and Alaska Native; Asian

American Indian and Alaska Native; Native Hawaiian and Other Pacific Islander

American Indian and Alaska Native; Some other race Asian; Native Hawaiian and Other Pacific Islander

Asian; Some other race

Native Hawaiian and Other Pacific Islander; Some other race

Population of three races:

White; Black or African American; American Indian and Alaska Native

White; Black or African American; Asian

White; Black or African American; Native Hawaiian and Other Pacific Islander

White; Black or African American; Some other race White; American Indian and Alaska Native; Asian

White; American Indian and Alaska Native; Native Hawaiian and Other Pacific Islander

White; American Indian and Alaska Native; Some other race White; Asian; Native Hawaiian and Other Pacific Islander

White; Asian; Some other race

White; Native Hawaiian and Other Pacific Islander; Some other race

Black or African American; American Indian and Alaska Native; Asian

Black or African American; American Indian and Alaska Native; Native Hawaiian and Other Pacific Islander

Black or African American; American Indian and Alaska Native; Some other race

Black or African American; Asian; Native Hawaiian and Other Pacific Islander

P4. HISPANIC OR LATINO, AND NOT HISPANIC OR LATINO BY RACE [73]—Con.

Total—Con.

Not Hispanic or Latino-Con.

Population of two or more races—Con.

Population of three races—Con.

Black or African American; Asian; Some other race

Black or African American; Native Hawaiian and Other Pacific Islander; Some other race

American Indian and Alaska Native; Asian; Native Hawaiian and Other Pacific Islander American Indian and Alaska Native; Asian; Some other race

American Indian and Alaska Native; Native Hawaiian and Other Pacific Islander; Some other race

Asian; Native Hawaiian and Other Pacific Islander; Some other race

Population of four races:

White; Black or African American; American Indian and Alaska Native; Asian

White; Black or African American; American Indian and Alaska Native; Native Hawaiian and Other Pacific Islander

White; Black or African American; American Indian and Alaska Native; Some other race

White; Black or African American; Asian; Native Hawaiian and Other Pacific Islander

White; Black or African American; Asian; Some other race

White; Black or African American; Native Hawaiian and Other Pacific Islander; Some other race

White; American Indian and Alaska Native; Asian; Native Hawaiian and Other Pacific Islander

White; American Indian and Alaska Native; Asian; Some other race

White; American Indian and Alaska Native; Native Hawaiian and Other Pacific Islander; Some other race

White; Asian; Native Hawaiian and Other Pacific Islander; Some other race

Black or African American; American Indian and Alaska Native; Asian; Native Hawaiian and Other Pacific Islander

Black or African American; American Indian and Alaska Native; Asian; Some other race Black or African American; American Indian and Alaska Native; Native Hawaiian and Other Pacific Islander; Some other race

Black or African American; Asian; Native Hawaiian and Other Pacific Islander; Some other race

American Indian and Alaska Native; Asian; Native Hawaiian and Other Pacific Islander; Some other race

Population of five races:

White; Black or African American; American Indian and Alaska Native; Asian; Native Hawaiian and Other Pacific Islander

White; Black or African American; American Indian and Alaska Native; Asian; Some other race

White; Black or African American; American Indian and Alaska Native; Native Hawaiian and Other Pacific Islander; Some other race

White; Black or African American; Asian; Native Hawaiian and Other Pacific Islander; Some other race

White; American Indian and Alaska Native; Asian; Native Hawaiian and Other Pacific Islander; Some other race

Black or African American; American Indian and Alaska Native; Asian; Native Hawaiian and Other Pacific Islander; Some other race

Population of six races:

White; Black or African American; American Indian and Alaska Native; Asian; Native Hawaiian and Other Pacific Islander; Some other race

P5. RACE FOR THE POPULATION 18 YEARS AND OVER [71]

Universe: Total population 18 years and over

Total:

Population of one race:

White alone

Black or African American alone

American Indian and Alaska Native alone

Asian alone

Native Hawaiian and Other Pacific Islander alone

Some other race alone

Population of two or more races:

Population of two races:

White; Black or African American

White; American Indian and Alaska Native

White; Asian

White; Native Hawaiian and Other Pacific Islander

White; Some other race

Black or African American; American Indian and Alaska Native

Black or African American; Asian

Black or African American; Native Hawaiian and Other Pacific Islander

Black or African American; Some other race American Indian and Alaska Native; Asian

American Indian and Alaska Native; Native Hawaiian and Other Pacific Islander

American Indian and Alaska Native; Some other race

Asian; Native Hawaiian and Other Pacific Islander

Asian; Some other race

Native Hawaiian and Other Pacific Islander; Some other race

Population of three races:

White; Black or African American; American Indian and Alaska Native

White: Black or African American: Asian

White; Black or African American; Native Hawaiian and Other Pacific Islander

White; Black or African American; Some other race White; American Indian and Alaska Native; Asian

White; American Indian and Alaska Native; Native Hawaiian and Other Pacific Islander

White; American Indian and Alaska Native; Some other race

White; Asian; Native Hawaiian and Other Pacific Islander

White; Asian; Some other race

White; Native Hawaiian and Other Pacific Islander; Some other race

Black or African American; American Indian and Alaska Native; Asian

Black or African American; American Indian and Alaska Native; Native Hawaiian and Other Pacific Islander

Black or African American; American Indian and Alaska Native; Some other race

Black or African American: Asian: Native Hawaiian and Other Pacific Islander

Black or African American; Asian; Some other race

Black or African American; Native Hawaiian and Other Pacific Islander; Some other race

American Indian and Alaska Native; Asian; Native Hawaiian and Other Pacific Islander

American Indian and Alaska Native; Asian; Some other race

American Indian and Alaska Native; Native Hawaiian and Other Pacific Islander; Some other race

Asian; Native Hawaiian and Other Pacific Islander; Some other race

Population of four races:

White; Black or African American; American Indian and Alaska Native; Asian

P5. RACE FOR THE POPULATION 18 YEARS AND OVER [71]—Con.

Total—Con.

Population of two or more races—Con.

Population of four races—Con.

White; Black or African American; American Indian and Alaska Native; Native Hawaiian and Other Pacific Islander

White; Black or African American; American Indian and Alaska Native; Some other race

White: Black or African American: Asian: Native Hawaiian and Other Pacific Islander

White; Black or African American; Asian; Some other race

White; Black or African American; Native Hawaiian and Other Pacific Islander; Some other race

White; American Indian and Alaska Native; Asian; Native Hawaiian and Other Pacific Islander

White; American Indian and Alaska Native; Asian; Some other race

White; American Indian and Alaska Native; Native Hawaiian and Other Pacific Islander; Some other race

White; Asian; Native Hawaiian and Other Pacific Islander; Some other race

Black or African American; American Indian and Alaska Native; Asian; Native Hawaiian and Other Pacific Islander

Black or African American; American Indian and Alaska Native; Asian; Some other race

Black or African American; American Indian and Alaska Native; Native Hawaiian and Other Pacific Islander; Some other race

Black or African American; Asian; Native Hawaiian and Other Pacific Islander; Some other race

American Indian and Alaska Native; Asian; Native Hawaiian and Other Pacific Islander; Some other race

Population of five races:

White; Black or African American; American Indian and Alaska Native; Asian; Native Hawaiian and Other Pacific Islander

White; Black or African American; American Indian and Alaska Native; Asian; Some other race

White; Black or African American; American Indian and Alaska Native; Native Hawaiian and Other Pacific Islander; Some other race

White; Black or African American; Asian; Native Hawaiian and Other Pacific Islander; Some other race

White; American Indian and Alaska Native; Asian; Native Hawaiian and Other Pacific Islander; Some other race

Black or African American; American Indian and Alaska Native; Asian; Native Hawaiian and Other Pacific Islander; Some other race

Population of six races:

White; Black or African American; American Indian and Alaska Native; Asian; Native Hawaiian and Other Pacific Islander; Some other race

P6. HISPANIC OR LATINO, AND NOT HISPANIC OR LATINO BY RACE FOR THE POPULATION 18 YEARS AND OVER [73]

Universe: Total population 18 years and over

Total:

Hispanic or Latino

Not Hispanic or Latino:

Population of one race:

White alone

Black or African American alone

American Indian and Alaska Native alone

Asian alone

Native Hawaiian and Other Pacific Islander alone

Some other race alone

P6. HISPANIC OR LATINO, AND NOT HISPANIC OR LATINO BY RACE FOR THE POPULATION 18 YEARS AND OVER [73]—Con.

Total—Con.

Not Hispanic or Latino-Con.

Population of two or more races:

Population of two races:

White; Black or African American

White: American Indian and Alaska Native

White; Asian

White; Native Hawaiian and Other Pacific Islander

White: Some other race

Black or African American: American Indian and Alaska Native

Black or African American; Asian

Black or African American; Native Hawaiian and Other Pacific Islander

Black or African American; Some other race American Indian and Alaska Native; Asian

American Indian and Alaska Native; Native Hawaiian and Other Pacific Islander

American Indian and Alaska Native; Some other race Asian; Native Hawaiian and Other Pacific Islander

Asian; Some other race

Native Hawaiian and Other Pacific Islander; Some other race

Population of three races:

White: Black or African American: American Indian and Alaska Native

White; Black or African American; Asian

White: Black or African American; Native Hawaiian and Other Pacific Islander

White; Black or African American; Some other race White; American Indian and Alaska Native; Asian

White; American Indian and Alaska Native; Native Hawaiian and Other Pacific Islander

White; American Indian and Alaska Native; Some other race

White; Asian; Native Hawaiian and Other Pacific Islander

White; Asian; Some other race

White; Native Hawaiian and Other Pacific Islander; Some other race

Black or African American; American Indian and Alaska Native; Asian

Black or African American; American Indian and Alaska Native; Native Hawaiian and Other Pacific Islander

Black or African American; American Indian and Alaska Native; Some other race

Black or African American; Asian; Native Hawaiian and Other Pacific Islander

Black or African American; Asian; Some other race

Black or African American; Native Hawaiian and Other Pacific Islander; Some other

American Indian and Alaska Native; Asian; Native Hawaiian and Other Pacific Islander

American Indian and Alaska Native; Asian; Some other race

American Indian and Alaska Native; Native Hawaiian and Other Pacific Islander; Some other race

Asian; Native Hawaiian and Other Pacific Islander; Some other race

Population of four races:

White; Black or African American; American Indian and Alaska Native; Asian

White; Black or African American; American Indian and Alaska Native; Native

Hawaiian and Other Pacific Islander

White; Black or African American; American Indian and Alaska Native; Some other

White; Black or African American; Asian; Native Hawaiian and Other Pacific Islander

P6. HISPANIC OR LATINO, AND NOT HISPANIC OR LATINO BY RACE FOR THE POPULATION 18 YEARS AND OVER [73]—Con.

Total—Con.

Not Hispanic or Latino-Con.

Population of two or more races—Con.

Population of four races—Con.

White; Black or African American; Asian; Some other race

White; Black or African American; Native Hawaiian and Other Pacific Islander; Some other race

White; American Indian and Alaska Native; Asian; Native Hawaiian and Other Pacific Islander

White; American Indian and Alaska Native; Asian; Some other race

White; American Indian and Alaska Native; Native Hawaiian and Other Pacific Islander; Some other race

White; Asian; Native Hawaiian and Other Pacific Islander; Some other race Black or African American; American Indian and Alaska Native; Asian; Native Hawaiian and Other Pacific Islander

Black or African American; American Indian and Alaska Native; Asian; Some other race

Black or African American; American Indian and Alaska Native; Native Hawaiian and Other Pacific Islander; Some other race

Black or African American; Asian; Native Hawaiian and Other Pacific Islander; Some other race

American Indian and Alaska Native; Asian; Native Hawaiian and Other Pacific Islander; Some other race

Population of five races:

White; Black or African American; American Indian and Alaska Native; Asian; Native Hawaiian and Other Pacific Islander

White; Black or African American; American Indian and Alaska Native; Asian; Some other race

White; Black or African American; American Indian and Alaska Native; Native Hawaiian and Other Pacific Islander; Some other race

White; Black or African American; Asian; Native Hawaiian and Other Pacific Islander; Some other race

White; American Indian and Alaska Native; Asian; Native Hawaiian and Other Pacific Islander; Some other race

Black or African American; American Indian and Alaska Native; Asian; Native Hawaiian and Other Pacific Islander; Some other race

Population of six races:

White; Black or African American; American Indian and Alaska Native; Asian; Native Hawaiian and Other Pacific Islander; Some other race

P7. RACE [8]

Universe: Total population

Total:

White alone

Black or African American alone

American Indian and Alaska Native alone

Asian alone

Native Hawaiian and Other Pacific Islander alone

Some other race alone Two or more races

P8. HISPANIC OR LATINO BY RACE [17]

Universe: Total population

Total:

Not Hispanic or Latino:

White alone

Black or African American alone

American Indian and Alaska Native alone

Asian alone

Native Hawaiian and Other Pacific Islander alone

Some other race alone Two or more races

Hispanic or Latino:

(Repeat RACE)

P9. RACE (TOTAL RACES TALLIED) [7]

Universe: Total races tallied

Total races tallied:

White alone or in combination with one or more other races

Black or African American alone or in combination with one or more other races

American Indian and Alaska Native alone or in combination with one or more other races

Asian alone or in combination with one or more other races

Native Hawaiian and Other Pacific Islander alone or in combination with one or more other races

Some other race alone or in combination with one or more other races

P10. HISPANIC OR LATINO BY RACE (TOTAL RACES TALLIED) [15]

Universe: Total races tallied

Total races tallied:

Not Hispanic or Latino:

White alone or in combination with one or more other races

Black or African American alone or in combination with one or more other races

American Indian and Alaska Native alone or in combination with one or more other races

Asian alone or in combination with one or more other races

Native Hawaiian and Other Pacific Islander alone or in combination with one or more other

races

Some other race alone or in combination with one or more other races

Hispanic or Latino:

(Repeat RACE)

P11. HISPANIC OR LATINO [1]

Universe: People who are Hispanic or Latino

Total

P12. SEX BY AGE [49]

Universe: Total population

Total:

Under 5 years

5 to 9 years

10 to 14 years

15 to 17 years

18 and 19 years

20 years

21 years

22 to 24 years

P12. SEX BY AGE [49]—Con.

```
Total—Con.
 Male—Con.
   25 to 29 years
   30 to 34 years
   35 to 39 years
   40 to 44 years
   45 to 49 years
   50 to 54 years
   55 to 59 years
   60 and 61 years
   62 to 64 years
   65 and 66 years
   67 to 69 years
   70 to 74 years
   75 to 79 years
   80 to 84 years
   85 years and over
 Female:
   (Repeat AGE)
```

P13. MEDIAN AGE BY SEX [3]

Universe: Total population Median age— Both sexes Male Female

P14. SEX BY AGE FOR THE POPULATION UNDER 20 YEARS [43]

```
Universe: Population under 20 years
Total:
 Male:
   Under 1 year
   1 year
   2 years
    3 years
   4 years
   5 years
   6 years
    7 years
   8 years
   9 years
    10 years
    11 years
   12 years
   13 years
   14 years
    15 years
    16 years
    17 years
    18 years
    19 years
 Female:
```

(Repeat AGE)

P15. HOUSEHOLDS [1]

Universe: Households

Total

P16. POPULATION IN HOUSEHOLDS [1]

Universe: Population in households

Total

P17. AVERAGE HOUSEHOLD SIZE [1]

Universe: Households Average household size

P18. HOUSEHOLD SIZE, HOUSEHOLD TYPE, AND PRESENCE OF OWN CHILDREN [19]

Universe: Households

Total:

1-person household:

Male householder

Female householder

2-or-more person household:

Family households:

Married-couple family:

With own children under 18 years

No own children under 18 years

Other family:

Male householder, no wife present:

With own children under 18 years

No own children under 18 years

Female householder, no husband present:

With own children under 18 years

No own children under 18 years

Nonfamily households:

Male householder

Female householder

P19. HOUSEHOLDS BY PRESENCE OF PEOPLE UNDER 18 YEARS BY HOUSEHOLD TYPE [19]

Universe: Households

Total:

Households with one or more people under 18 years:

Family households:

Married-couple family

Other family:

Male householder, no wife present

Female householder, no husband present

Nonfamily households:

Male householder

Female householder

Households with no people under 18 years:

(Repeat HOUSEHOLD TYPE)

P20. HOUSEHOLDS BY AGE OF HOUSEHOLDER BY HOUSEHOLD TYPE (INCLUDING LIVING ALONE) BY PRESENCE OF OWN CHILDREN [31]

Universe: Households

Total:

Householder 15 to 64 years:

Family households:

Married-couple family:

With own children under 18 years No own children under 18 years

Other family:

Male householder, no wife present:

With own children under 18 years

No own children under 18 years

Female householder, no husband present:

With own children under 18 years

No own children under 18 years

Nonfamily households:

Householder living alone

Householder not living alone

Householder 65 years and over:

(Repeat HOUSEHOLD TYPE BY PRESENCE OF OWN CHILDREN)

P21. HOUSEHOLD TYPE BY AGE OF HOUSEHOLDER [19]

Universe: Households

Total:

Family households:

Householder 15 to 24 years

Householder 25 to 34 years

Householder 35 to 44 years

Householder 45 to 54 years

Householder 55 to 64 years

Householder 65 to 74 years

Householder 75 to 84 years

Householder 85 years and over

Nonfamily households:

(Repeat AGE OF HOUSEHOLDER)

P22. HOUSEHOLDS BY PRESENCE OF PEOPLE 60 YEARS AND OVER, HOUSEHOLD SIZE, AND HOUSEHOLD TYPE [11]

Universe: Households

Total:

Households with one or more people 60 years and over:

1-person household

2-or-more person household:

Family households

Nonfamily households

Households with no people 60 years and over:

(Repeat HOUSEHOLD SIZE AND HOUSEHOLD TYPE)

P23. HOUSEHOLDS BY PRESENCE OF PEOPLE 65 YEARS AND OVER, HOUSEHOLD SIZE, AND HOUSEHOLD TYPE [11]

Universe: Households

Total:

Households with one or more people 65 years and over:

1-person household

2-or-more person household:

Family households

Nonfamily households

Households with no people 65 years and over: (Repeat HOUSEHOLD SIZE AND HOUSEHOLD TYPE)

P24. HOUSEHOLDS BY PRESENCE OF PEOPLE 75 YEARS AND OVER, HOUSEHOLD SIZE, AND HOUSEHOLD TYPE [11]

Universe: Households

Total:

Households with one or more people 75 years and over:

1-person household

2-or-more person household:

Family households Nonfamily households

Households with no people 75 years and over:

(Repeat HOUSEHOLD SIZE AND HOUSEHOLD TYPE)

P25. HOUSEHOLDS BY PRESENCE OF NONRELATIVES [3]

Universe: Households

Total:

Households with one or more nonrelatives

Households with no nonrelatives

P26. HOUSEHOLD TYPE BY HOUSEHOLD SIZE [16]

Universe: Households

Total:

Family households:

2-person household

3-person household

4-person household

5-person household

6-person household

7-or-more person household

Nonfamily households:

1-person household

2-person household

3-person household

4-person household

5-person household

6-person household

P27. RELATIONSHIP BY HOUSEHOLD TYPE (INCLUDING LIVING ALONE) [27]

Universe: Total population Total: In households: In family households: Householder: Male Female Spouse Child: Natural-born or adopted Step Grandchild Brother or sister **Parent** Other relatives **Nonrelatives** In nonfamily households: Male householder: Living alone Not living alone Female householder: Living alone Not living alone Nonrelatives In group quarters: Institutionalized population Noninstitutionalized population Coverage improvement adjustment

P28. RELATIONSHIP BY HOUSEHOLD TYPE FOR THE POPULATION UNDER 18 YEARS [17]

Universe: Population under 18 years Total: In households: Householder or spouse Related child: Own child: In married-couple family In other family: Male householder, no wife present Female householder, no husband present Other relatives: Grandchild Other relatives Nonrelatives In group quarters: Institutionalized population Noninstitutionalized population Coverage improvement adjustment

P29. RELATIONSHIP BY AGE FOR THE POPULATION UNDER 18 YEARS [46]

```
Universe: Population under 18 years
Total:
 In households:
    Householder or spouse
    Related child:
      Own child:
        Under 3 years
        3 and 4 years
        5 years
        6 to 11 years
        12 and 13 years
        14 years
        15 to 17 years
      Other relatives:
        Under 3 years
        3 and 4 years
        5 years
        6 to 11 years
        12 and 13 years
        14 years
        15 to 17 years
    Nonrelatives:
      Under 3 years
      3 and 4 years
      5 years
      6 to 11 years
      12 and 13 years
      14 years
      15 to 17 years
 In group quarters:
    Institutionalized population:
      Under 3 years
      3 and 4 years
      5 years
      6 to 11 years
      12 and 13 years
      14 years
      15 to 17 years
    Noninstitutionalized population:
      Under 3 years
      3 and 4 years
      5 years
      6 to 11 years
      12 and 13 years
      14 years
      15 to 17 years
  Coverage improvement adjustment
```

P30. RELATIONSHIP BY HOUSEHOLD TYPE (INCLUDING LIVING ALONE) FOR THE POPULATION 65 YEARS AND OVER [22]

Universe: Population 65 years and over Total: In households: In family households: Householder: Male Female Spouse **Parent** Other relatives Nonrelatives In nonfamily households: Male householder: Living alone Not living alone Female householder: Living alone Not living alone

Nonrelatives

In group quarters:

Institutionalized population Noninstitutionalized population Coverage improvement adjustment

P31. FAMILIES [1]

Universe: Families

Total

P32. POPULATION IN FAMILIES [1]

Universe: Population in families

Total

P33. AVERAGE FAMILY SIZE [1]

Universe: Families Average family size

P34. FAMILY TYPE BY PRESENCE AND AGE OF OWN CHILDREN [20]

Universe: Families

Total:

Married-couple family:

With own children under 18 years:

Under 6 years only

Under 6 years and 6 to 17 years

6 to 17 years only

No own children under 18 years

Other family:

Male householder, no wife present:

With own children under 18 years:

Under 6 years only

Under 6 years and 6 to 17 years

6 to 17 years only

No own children under 18 years

P34. FAMILY TYPE BY PRESENCE AND AGE OF OWN CHILDREN [20]—Con.

Total—Con.
Other family—Con.
Female householder, no husband present:
With own children under 18 years:
Under 6 years only
Under 6 years and 6 to 17 years
6 to 17 years only
No own children under 18 years

P35. FAMILY TYPE BY PRESENCE AND AGE OF RELATED CHILDREN [20]

Universe: Families Total: Married-couple family: With related children under 18 years: Under 6 years only Under 6 years and 6 to 17 years 6 to 17 years only No related children under 18 years Other family: Male householder, no wife present: With related children under 18 years: Under 6 years only Under 6 years and 6 to 17 years 6 to 17 years only No related children under 18 years Female householder, no husband present: With related children under 18 years: Under 6 years only

Under 6 years and 6 to 17 years

No related children under 18 years

6 to 17 years only

P36. OWN CHILDREN UNDER 18 YEARS BY FAMILY TYPE AND AGE [20]

Universe: Own children under 18 years Total: In married-couple families: Under 3 years 3 and 4 years 5 vears 6 to 11 years 12 to 17 years In other families: Male householder, no wife present: Under 3 years 3 and 4 years 5 years 6 to 11 years 12 to 17 years Female householder, no husband present: Under 3 years 3 and 4 years 5 years

6 to 11 years 12 to 17 years

P37. GROUP QUARTERS POPULATION BY GROUP QUARTERS TYPE [9]

Universe: Population in group quarters

Total:
Institutionalized population (101-107, 201-209, 301-307, 400-410):
Correctional institutions (101-107)
Nursing homes (301-307)
Other institutions (201-209, 400-410)
Noninstitutionalized population (501, 601-604, 701-706, 801-810, 900-906, 908-909, 911):
College dormitories (includes college quarters off campus) (501)
Military quarters (601-603)
Other noninstitutional group quarters (604, 701-706, 801-810, 900-906, 908-909, 911)

P38. GROUP QUARTERS POPULATION BY SEX BY AGE BY GROUP QUARTERS TYPE [57]

Universe: Population in group quarters Total: Male: Under 18 years: Institutionalized population (101-107, 201-209, 301-307, 400-410): Correctional institutions (101-107) Nursing homes (301-307) Other institutions (201-209, 400-410) Noninstitutionalized population (501, 601-604, 701-706, 801-810, 900-906, 908-909, 911): College dormitories (includes college quarters off campus) (501) Military quarters (601-603) Other noninstitutional group quarters (604, 701-706, 801-810, 900-906, 908-909, 911) 18 to 64 years: (Repeat GROUP QUARTERS TYPE) 65 years and over: (Repeat GROUP QUARTERS TYPE) (Repeat AGE BY GROUP QUARTERS TYPE)

P39. POPULATION SUBSTITUTED [5]

Universe: Total population

Total:

. .

NI-+

Not substituted Substituted:

Noninterview

Coverage improvement adjustment

P40. IMPUTATION OF POPULATION ITEMS [3]

Universe: Population not substituted

Total:

No items allocated

One or more items allocated

P41. IMPUTATION OF RACE [3]

Universe: Population not substituted

Total:

Allocated

Not allocated

P42. IMPUTATION OF HISPANIC OR LATINO [3]

Universe: Population not substituted

Total:

Allocated Not allocated

P43. IMPUTATION OF SEX [3]

Universe: Population not substituted

Total:

Allocated Not allocated

P44. IMPUTATION OF AGE [3]

Universe: Population not substituted

Total:

Allocated Not allocated

P45. IMPUTATION OF RELATIONSHIP [3]

Universe: Population not substituted

Total:

Allocated Not allocated

POPULATION SUBJECTS (REPEATED BY RACE/HISPANIC)

P12A. SEX BY AGE (WHITE ALONE) [49]

Universe: People who are White alone

Total:

Male:

Under 5 years

5 to 9 years

10 to 14 years

15 to 17 years

18 and 19 years

20 years

21 years

22 to 24 years

25 to 29 years

30 to 34 years

35 to 39 years

40 to 44 years

45 to 49 years

50 to 54 years

55 to 59 years

60 and 61 years

62 to 64 years

65 and 66 years

67 to 69 years

70 to 74 years

75 to 79 years

P12A. SEX BY AGE (WHITE ALONE) [49]—Con.

```
Total—Con.
Male—Con.
80 to 84 years
85 years and over
Female:
(Repeat AGE)
```

P12B. SEX BY AGE (BLACK OR AFRICAN AMERICAN ALONE) [49]

Universe: People who are Black or African American alone

Total:

Male:

Male:
Under 5 years
5 to 9 years
10 to 14 years
15 to 17 years
18 and 19 years
20 years
21 years
22 to 24 years

25 to 29 years

30 to 34 years 35 to 39 years

40 to 44 years

45 to 49 years

50 to 54 years

55 to 59 years

60 and 61 years

62 to 64 years

65 and 66 years

67 to 69 years

70 to 74 years

75 to 79 years

80 to 84 years

85 years and over

Female:

(Repeat AGE)

P12C. SEX BY AGE (AMERICAN INDIAN AND ALASKA NATIVE ALONE) [49]

Universe: People who are American Indian and Alaska Native alone

Total:

Male:

Under 5 years

5 to 9 years

10 to 14 years

15 to 17 years

18 and 19 years

20 years

21 years

22 to 24 years

25 to 29 years

30 to 34 years

P12C. SEX BY AGE (AMERICAN INDIAN AND ALASKA NATIVE ALONE) [49]—Con.

```
Total—Con.
 Male—Con.
   35 to 39 years
   40 to 44 years
   45 to 49 years
   50 to 54 years
    55 to 59 years
   60 and 61 years
   62 to 64 years
   65 and 66 years
   67 to 69 years
   70 to 74 years
   75 to 79 years
   80 to 84 years
   85 years and over
  Female:
   (Repeat AGE)
```

P12D. SEX BY AGE (ASIAN ALONE) [49]

```
Universe: People who are Asian alone
Total:
  Male:
    Under 5 years
    5 to 9 years
    10 to 14 years
    15 to 17 years
    18 and 19 years
    20 years
    21 years
    22 to 24 years
    25 to 29 years
    30 to 34 years
    35 to 39 years
    40 to 44 years
    45 to 49 years
    50 to 54 years
    55 to 59 years
    60 and 61 years
    62 to 64 years
    65 and 66 years
    67 to 69 years
    70 to 74 years
    75 to 79 years
```

80 to 84 years 85 years and over

(Repeat AGE)

Female:

P12E. SEX BY AGE (NATIVE HAWAIIAN AND OTHER PACIFIC ISLANDER ALONE) [49]

Universe: People who are Native Hawaiian and Other Pacific Islander alone Total:

Male:

Under 5 years

5 to 9 years

10 to 14 years

15 to 17 years

18 and 19 years

20 years

21 years

22 to 24 years

25 to 29 years

30 to 34 years

35 to 39 years

40 to 44 years

45 to 49 years

50 to 54 years

55 to 59 years

60 and 61 years

62 to 64 years

65 and 66 years

67 to 69 years

70 to 74 years

75 to 79 years

80 to 84 years

85 years and over

Female:

(Repeat AGE)

P12F. SEX BY AGE (SOME OTHER RACE ALONE) [49]

Universe: People who are Some other race alone

Total:

Male:

Under 5 years

5 to 9 years

10 to 14 years

15 to 17 years

18 and 19 years

20 years

21 years

22 to 24 years

25 to 29 years

30 to 34 years

35 to 39 years

40 to 44 years

45 to 49 years

50 to 54 years

55 to 59 years 60 and 61 years

co and or year

62 to 64 years

P12F. SEX BY AGE (SOME OTHER RACE ALONE) [49]—Con.

```
Total—Con.
 Male—Con.
   65 and 66 years
   67 to 69 years
   70 to 74 years
   75 to 79 years
   80 to 84 years
   85 years and over
 Female:
   (Repeat AGE)
```

P12G. SEX BY AGE (TWO OR MORE RACES) [49]

Universe: People who are Two or more races Total: Male: Under 5 years 5 to 9 years 10 to 14 years 15 to 17 years 18 and 19 years 20 years 21 years 22 to 24 years 25 to 29 years 30 to 34 years 35 to 39 years 40 to 44 years 45 to 49 years 50 to 54 years 55 to 59 years 60 and 61 years 62 to 64 years 65 and 66 years 67 to 69 years 70 to 74 years 75 to 79 years 80 to 84 years 85 years and over Female: (Repeat AGE)

P12H. SEX BY AGE (HISPANIC OR LATINO) [49]

```
Universe: People who are Hispanic or Latino
Total:
 Male:
   Under 5 years
    5 to 9 years
    10 to 14 years
   15 to 17 years
   18 and 19 years
   20 years
    21 years
```

P12H. SEX BY AGE (HISPANIC OR LATINO) [49]—Con.

Total—Con. Male—Con. 22 to 24 years 25 to 29 years 30 to 34 years 35 to 39 years 40 to 44 years 45 to 49 years 50 to 54 years 55 to 59 years 60 and 61 years 62 to 64 years 65 and 66 years 67 to 69 years 70 to 74 years 75 to 79 years 80 to 84 years 85 years and over Female: (Repeat AGE)

P12I. SEX BY AGE (WHITE ALONE, NOT HISPANIC OR LATINO) [49]

Universe: People who are White alone, not Hispanic or Latino Total:

NA I

Male:

Under 5 years

5 to 9 years

10 to 14 years

15 to 17 years

18 and 19 years

20 years

21 years

22 to 24 years

25 to 29 years

30 to 34 years

35 to 39 years

40 to 44 years

45 to 49 years

50 to 54 years

55 to 59 years

60 and 61 years

62 to 64 years

65 and 66 years

67 to 69 years

70 to 74 years

75 to 79 years

80 to 84 years

85 years and over

Female:

(Repeat AGE)

P13A. MEDIAN AGE BY SEX (WHITE ALONE) [3]

Universe: People who are White alone Median age— Both sexes Male Female

P13B. MEDIAN AGE BY SEX (BLACK OR AFRICAN AMERICAN ALONE) [3]

Universe: People who are Black or African American alone Median age— Both sexes Male Female

P13C. MEDIAN AGE BY SEX (AMERICAN INDIAN AND ALASKA NATIVE ALONE) [3]

Universe: People who are American Indian and Alaska Native alone Median age— Both sexes Male Female

P13D. MEDIAN AGE BY SEX (ASIAN ALONE) [3]

Universe: People who are Asian alone Median age— Both sexes Male Female

P13E. MEDIAN AGE BY SEX (NATIVE HAWAIIAN AND OTHER PACIFIC ISLANDER ALONE) [3]

Universe: People who are Native Hawaiian and Other Pacific Islander alone Median age— Both sexes Male Female

P13F. MEDIAN AGE BY SEX (SOME OTHER RACE ALONE) [3]

Universe: People who are Some other race alone Median age— Both sexes Male Female

P13G. MEDIAN AGE BY SEX (TWO OR MORE RACES) [3]

Universe: People who are Two or more races Median age— Both sexes Male Female

P13H. MEDIAN AGE BY SEX (HISPANIC OR LATINO) [3]

Universe: People who are Hispanic or Latino

Median age-

Both sexes

Male

Female

P13I. MEDIAN AGE BY SEX (WHITE ALONE, NOT HISPANIC OR LATINO) [3]

Universe: People who are White alone, not Hispanic or Latino

Median age—

Both sexes

Male

Female

P15A. HOUSEHOLDS (WHITE ALONE HOUSEHOLDER) [1]

Universe: Households with a householder who is White alone

Total

P15B. HOUSEHOLDS (BLACK OR AFRICAN AMERICAN ALONE HOUSEHOLDER) [1]

Universe: Households with a householder who is Black or African American alone Total

P15C. HOUSEHOLDS (AMERICAN INDIAN AND ALASKA NATIVE ALONE HOUSEHOLDER) [1]

Universe: Households with a householder who is American Indian and Alaska Native alone Total

P15D. HOUSEHOLDS (ASIAN ALONE HOUSEHOLDER) [1]

Universe: Households with a householder who is Asian alone

Total

P15E. HOUSEHOLDS (NATIVE HAWAIIAN AND OTHER PACIFIC ISLANDER ALONE HOUSEHOLDER) [1]

Universe: Households with a householder who is Native Hawaiian and Other Pacific Islander

alone Total

P15F. HOUSEHOLDS (SOME OTHER RACE ALONE HOUSEHOLDER) [1]

Universe: Households with a householder who is Some other race alone Total

P15G. HOUSEHOLDS (TWO OR MORE RACES HOUSEHOLDER) [1]

Universe: Households with a householder who is Two or more races Total

P15H. HOUSEHOLDS (HISPANIC OR LATINO HOUSEHOLDER) [1]

Universe: Households with a householder who is Hispanic or Latino

Total

P15I. HOUSEHOLDS (WHITE ALONE, NOT HISPANIC OR LATINO HOUSEHOLDER) [1]

Universe: Households with a householder who is White alone, not Hispanic or Latino Total

P16A. POPULATION IN HOUSEHOLDS (WHITE ALONE HOUSEHOLDER) [1]

Universe: Population in households with a householder who is White alone Total

P16B. POPULATION IN HOUSEHOLDS (BLACK OR AFRICAN AMERICAN ALONE HOUSEHOLDER) [1]

Universe: Population in households with a householder who is Black or African American alone Total

P16C. POPULATION IN HOUSEHOLDS (AMERICAN INDIAN AND ALASKA NATIVE ALONE HOUSEHOLDER) [1]

Universe: Population in households with a householder who is American Indian and Alaska Native alone Total

P16D. POPULATION IN HOUSEHOLDS (ASIAN ALONE HOUSEHOLDER) [1]

Universe: Population in households with a householder who is Asian alone Total

P16E. POPULATION IN HOUSEHOLDS (NATIVE HAWAIIAN AND OTHER PACIFIC ISLANDER ALONE HOUSEHOLDER) [1]

Universe: Population in households with a householder who is Native Hawaiian and Other Pacific Islander alone Total

P16F. POPULATION IN HOUSEHOLDS (SOME OTHER RACE ALONE HOUSEHOLDER) [1]

Universe: Population in households with a householder who is Some other race alone Total

P16G. POPULATION IN HOUSEHOLDS (TWO OR MORE RACES HOUSEHOLDER) [1]

Universe: Population in households with a householder who is Two or more races Total

P16H. POPULATION IN HOUSEHOLDS (HISPANIC OR LATINO HOUSEHOLDER) [1]

Universe: Population in households with a householder who is Hispanic or Latino Total

P16I. POPULATION IN HOUSEHOLDS (WHITE ALONE, NOT HISPANIC OR LATINO HOUSEHOLDER) [1]

Universe: Population in households with a householder who is White alone, not Hispanic or Latino Total

P17A. AVERAGE HOUSEHOLD SIZE (WHITE ALONE HOUSEHOLDER) [1]

Universe: Households with a householder who is White alone

Average household size

P17B. AVERAGE HOUSEHOLD SIZE (BLACK OR AFRICAN AMERICAN ALONE HOUSEHOLDER) [1]

Universe: Households with a householder who is Black or African American alone Average household size

P17C. AVERAGE HOUSEHOLD SIZE (AMERICAN INDIAN AND ALASKA NATIVE ALONE HOUSEHOLDER) [1]

Universe: Households with a householder who is American Indian and Alaska Native alone Average household size

P17D. AVERAGE HOUSEHOLD SIZE (ASIAN ALONE HOUSEHOLDER) [1]

Universe: Households with a householder who is Asian alone Average household size

P17E. AVERAGE HOUSEHOLD SIZE (NATIVE HAWAIIAN AND OTHER PACIFIC ISLANDER ALONE HOUSEHOLDER) [1]

Universe: Households with a householder who is Native Hawaiian and Other Pacific Islander alone Average household size

P17F. AVERAGE HOUSEHOLD SIZE (SOME OTHER RACE ALONE HOUSEHOLDER) [1]

Universe: Households with a householder who is Some other race alone Average household size

P17G. AVERAGE HOUSEHOLD SIZE (TWO OR MORE RACES HOUSEHOLDER) [1]

Universe: Households with a householder who is Two or more races Average household size

P17H. AVERAGE HOUSEHOLD SIZE (HISPANIC OR LATINO HOUSEHOLDER) [1]

Universe: Households with a householder who is Hispanic or Latino Average household size

P17I. AVERAGE HOUSEHOLD SIZE (WHITE ALONE, NOT HISPANIC OR LATINO HOUSEHOLDER) [1]

Universe: Households with a householder who is White alone, not Hispanic or Latino Average household size

P26A. HOUSEHOLD TYPE BY HOUSEHOLD SIZE (WHITE ALONE HOUSEHOLDER) [16]

Universe: Households with a householder who is White alone Total:

Family households:

2-person household

3-person household

4-person household

5-person household

6-person household

7-or-more person household

Nonfamily households:

1-person household

2-person household

3-person household

4-person household

5-person household

6-person household

7-or-more person household

P26B. HOUSEHOLD TYPE BY HOUSEHOLD SIZE (BLACK OR AFRICAN AMERICAN ALONE HOUSEHOLDER) [16]

Universe: Households with a householder who is Black or African American alone Total:

Family households:

2-person household

3-person household

4-person household

5-person household

6-person household

7-or-more person household

Nonfamily households:

1-person household

2-person household

3-person household

4-person household

5-person household

6-person household

7-or-more person household

P26C. HOUSEHOLD TYPE BY HOUSEHOLD SIZE (AMERICAN INDIAN AND ALASKA NATIVE ALONE HOUSEHOLDER) [16]

Universe: Households with a householder who is American Indian and Alaska Native alone Total:

Family households:

2-person household

3-person household

4-person household

5-person household

6-person household

P26C. HOUSEHOLD TYPE BY HOUSEHOLD SIZE (AMERICAN INDIAN AND ALASKA NATIVE ALONE HOUSEHOLDER) [16]—Con.

Total—Con.

Nonfamily households:

1-person household

2-person household

3-person household

4-person household

5-person household

6-person household

7-or-more person household

P26D. HOUSEHOLD TYPE BY HOUSEHOLD SIZE (ASIAN ALONE HOUSEHOLDER) [16]

Universe: Households with a householder who is Asian alone Total:

Family households:

2-person household

3-person household

4-person household

5-person household

6-person household

7-or-more person household

Nonfamily households:

1-person household

2-person household

3-person household

4-person household

5-person household

6-person household

7-or-more person household

P26E. HOUSEHOLD TYPE BY HOUSEHOLD SIZE (NATIVE HAWAIIAN AND OTHER PACIFIC ISLANDER ALONE HOUSEHOLDER) [16]

Universe: Households with a householder who is Native Hawaiian and Other Pacific Islander alone

Total:

Family households:

2-person household

3-person household

4-person household

5-person household

6-person household

7-or-more person household

Nonfamily households:

1-person household

2-person household

3-person household

4-person household

5-person household

6-person household

P26F. HOUSEHOLD TYPE BY HOUSEHOLD SIZE (SOME OTHER RACE ALONE HOUSEHOLDER) [16]

Universe: Households with a householder who is Some other race alone

Family households:

2-person household

3-person household

4-person household

5-person household

6-person household

7-or-more person household

Nonfamily households:

1-person household

2-person household

3-person household

4-person household

5-person household

6-person household

7-or-more person household

P26G. HOUSEHOLD TYPE BY HOUSEHOLD SIZE (TWO OR MORE RACES HOUSEHOLDER) [16]

Universe: Households with a householder who is Two or more races Total:

Family households:

2-person household

3-person household

4-person household

5-person household

6-person household

7-or-more person household

Nonfamily households:

1-person household

2-person household

3-person household

4-person household

5-person household

6-person household

7-or-more person household

P26H. HOUSEHOLD TYPE BY HOUSEHOLD SIZE (HISPANIC OR LATINO HOUSEHOLDER) [16]

Universe: Households with a householder who is Hispanic or Latino Total:

Family households:

2-person household

3-person household

4-person household

5-person household

6-person household

P26H. HOUSEHOLD TYPE BY HOUSEHOLD SIZE (HISPANIC OR LATINO HOUSEHOLDER) [16]—Con.

Total—Con.

Nonfamily households:

1-person household

2-person household

3-person household

4-person household

5-person household

6-person household

7-or-more person household

P26I. HOUSEHOLD TYPE BY HOUSEHOLD SIZE (WHITE ALONE, NOT HISPANIC OR LATINO HOUSEHOLDER) [16]

Universe: Households with a householder who is White alone, not Hispanic or Latino Total:

Family households:

2-person household

3-person household

4-person household

5-person household

6-person household

7-or-more person household

Nonfamily households:

1-person household

2-person household

3-person household

4-person household

5-person household

6-person household

7-or-more person household

P27A. RELATIONSHIP BY HOUSEHOLD TYPE (INCLUDING LIVING ALONE) (WHITE ALONE) [27]

Universe: People who are White alone

Total:

In households:

In family households:

Householder:

Male

Female

Spouse

Child:

Natural-born or adopted

Step

Grandchild

Brother or sister

Parent

Other relatives

Nonrelatives

P27A. RELATIONSHIP BY HOUSEHOLD TYPE (INCLUDING LIVING ALONE) (WHITE ALONE) [27]—Con.

Total—Con.

In households—Con.

In nonfamily households:

Male householder:

Living alone

Not living alone

Female householder:

Living alone

Not living alone

Nonrelatives

In group quarters:

Institutionalized population

Noninstitutionalized population

Coverage improvement adjustment

P27B. RELATIONSHIP BY HOUSEHOLD TYPE (INCLUDING LIVING ALONE) (BLACK OR AFRICAN AMERICAN ALONE) [27]

AFRICAN AMERICAN ALONE) [27] Universe: People who are Black or African American alone Total: In households: In family households: Householder: Male Female Spouse Child: Natural-born or adopted Step Grandchild Brother or sister Parent Other relatives Nonrelatives In nonfamily households: Male householder: Living alone Not living alone Female householder:

Summary Table Outlines

Living alone Not living alone

Institutionalized population Noninstitutionalized population Coverage improvement adjustment

Nonrelatives In group quarters:

P27C. RELATIONSHIP BY HOUSEHOLD TYPE (INCLUDING LIVING ALONE) (AMERICAN INDIAN AND ALASKA NATIVE ALONE) [27]

Universe: People who are American Indian and Alaska Native alone Total: In households: In family households: Householder: Male Female Spouse Child: Natural-born or adopted Step Grandchild Brother or sister **Parent** Other relatives **Nonrelatives** In nonfamily households: Male householder: Living alone Not living alone Female householder: Living alone Not living alone Nonrelatives In group quarters: Institutionalized population Noninstitutionalized population Coverage improvement adjustment

P27D. RELATIONSHIP BY HOUSEHOLD TYPE (INCLUDING LIVING ALONE) (ASIAN ALONE) [27]

```
Universe: People who are Asian alone
Total:
 In households:
   In family households:
     Householder:
        Male
        Female
     Spouse
     Child:
        Natural-born or adopted
       Step
     Grandchild
     Brother or sister
     Parent
     Other relatives
     Nonrelatives
   In nonfamily households:
     Male householder:
        Living alone
```

Not living alone

P27D. RELATIONSHIP BY HOUSEHOLD TYPE (INCLUDING LIVING ALONE) (ASIAN ALONE) [27]—Con.

Total—Con.
In households—Con.
In nonfamily households—Con.
Female householder:
Living alone
Not living alone
Nonrelatives
In group quarters:
Institutionalized population
Noninstitutionalized population
Coverage improvement adjustment

P27E. RELATIONSHIP BY HOUSEHOLD TYPE (INCLUDING LIVING ALONE) (NATIVE HAWAIIAN AND OTHER PACIFIC ISLANDER ALONE) [27]

Universe: People who are Native Hawaiian and Other Pacific Islander alone Total:

In households: In family households: Householder: Male Female Spouse Child: Natural-born or adopted Step Grandchild Brother or sister **Parent** Other relatives **Nonrelatives** In nonfamily households: Male householder: Living alone Not living alone Female householder: Living alone Not living alone Nonrelatives In group quarters: Institutionalized population Noninstitutionalized population Coverage improvement adjustment

Summary Table Outlines

P27F. RELATIONSHIP BY HOUSEHOLD TYPE (INCLUDING LIVING ALONE) (SOME OTHER RACE ALONE) [27]

Universe: People who are Some other race alone In households: In family households: Householder: Male Female Spouse Child: Natural-born or adopted Step Grandchild Brother or sister **Parent** Other relatives **Nonrelatives** In nonfamily households: Male householder: Living alone Not living alone Female householder: Living alone Not living alone Nonrelatives In group quarters: Institutionalized population Noninstitutionalized population Coverage improvement adjustment

P27G. RELATIONSHIP BY HOUSEHOLD TYPE (INCLUDING LIVING ALONE) (TWO OR MORE RACES) [27]

Universe: People who are Two or more races
Total:
In households:
In family households:
Householder:
Male
Female
Spouse
Child:
Natural-born or adopted
Step
Grandchild
Brother or sister
Parent
Other relatives

Nonrelatives

P27G. RELATIONSHIP BY HOUSEHOLD TYPE (INCLUDING LIVING ALONE) (TWO OR MORE RACES) [27]—Con.

```
Total—Con.

In households—Con.

In nonfamily households:

Male householder:

Living alone

Not living alone

Female householder:

Living alone

Not living alone

Nonrelatives

In group quarters:

Institutionalized population

Noninstitutionalized population

Coverage improvement adjustment
```

P27H. RELATIONSHIP BY HOUSEHOLD TYPE (INCLUDING LIVING ALONE) (HISPANIC OR LATINO) [27]

```
Universe: People who are Hispanic or Latino
Total:
 In households:
    In family households:
      Householder:
        Male
        Female
      Spouse
      Child:
        Natural-born or adopted
        Step
      Grandchild
      Brother or sister
      Parent
      Other relatives
      Nonrelatives
 In nonfamily households:
    Male householder:
      Living alone
      Not living alone
    Female householder:
      Living alone
      Not living alone
    Nonrelatives
  In group quarters:
    Institutionalized population
    Noninstitutionalized population
  Coverage improvement adjustment
```

P27I. RELATIONSHIP BY HOUSEHOLD TYPE (INCLUDING LIVING ALONE) (WHITE ALONE, NOT HISPANIC OR LATINO) [27]

Universe: People who are White alone, not Hispanic or Latino Total: In households: In family households: Householder: Male Female Spouse Child: Natural-born or adopted Step Grandchild Brother or sister **Parent** Other relatives Nonrelatives In nonfamily households: Male householder: Living alone Not living alone Female householder: Living alone Not living alone Nonrelatives In group quarters: Institutionalized population Noninstitutionalized population Coverage improvement adjustment

P28A. RELATIONSHIP BY HOUSEHOLD TYPE FOR THE POPULATION UNDER 18 YEARS (WHITE ALONE) [17]

```
Universe: White alone population under 18 years
Total:
 In households:
    Householder or spouse
    Related child:
      Own child:
        In married-couple family
       In other family:
          Male householder, no wife present
          Female householder, no husband present
      Other relatives:
        Grandchild
        Other relatives
    Nonrelatives
 In group quarters:
    Institutionalized population
    Noninstitutionalized population
  Coverage improvement adjustment
```

P28B. RELATIONSHIP BY HOUSEHOLD TYPE FOR THE POPULATION UNDER 18 YEARS (BLACK OR AFRICAN AMERICAN ALONE) [17]

Universe: Black or African American alone population under 18 years

Total:

In households:

Householder or spouse

Related child:

Own child:

In married-couple family

In other family:

Male householder, no wife present

Female householder, no husband present

Other relatives:

Grandchild

Other relatives

Nonrelatives

In group quarters:

Institutionalized population

Noninstitutionalized population

Coverage improvement adjustment

P28C. RELATIONSHIP BY HOUSEHOLD TYPE FOR THE POPULATION UNDER 18 YEARS (AMERICAN INDIAN AND ALASKA NATIVE ALONE) [17]

Universe: American Indian and Alaska Native alone population under 18 years Total:

In households:

Householder or spouse

Related child:

Own child:

In married-couple family

In other family:

Male householder, no wife present

Female householder, no husband present

Other relatives:

Grandchild

Other relatives

Nonrelatives

In group quarters:

Institutionalized population

Noninstitutionalized population

Coverage improvement adjustment

P28D. RELATIONSHIP BY HOUSEHOLD TYPE FOR THE POPULATION UNDER 18 YEARS (ASIAN ALONE) [17]

Universe: Asian alone population under 18 years

Total:

In households:

Householder or spouse

Related child:

Own child:

In married-couple family

P28D. RELATIONSHIP BY HOUSEHOLD TYPE FOR THE POPULATION UNDER 18 YEARS (ASIAN ALONE) [17]—Con.

Total—Con.

In households—Con.

Related child—Con.

Own child—Con.

In other family:

Male householder, no wife present
Female householder, no husband present
Other relatives:
Grandchild
Other relatives
Nonrelatives
In group quarters:
Institutionalized population
Noninstitutionalized population
Coverage improvement adjustment

P28E. RELATIONSHIP BY HOUSEHOLD TYPE FOR THE POPULATION UNDER 18 YEARS (NATIVE HAWAIIAN AND OTHER PACIFIC ISLANDER ALONE) [17]

Universe: Native Hawaiian and Other Pacific Islander alone population under 18 years Total:

In households:

Householder or spouse

Related child:

Own child:

In married-couple family

In other family:

Male householder, no wife present

Female householder, no husband present

Other relatives:

Grandchild

Other relatives

Nonrelatives

In group quarters:

Institutionalized population

Noninstitutionalized population

Coverage improvement adjustment

P28F. RELATIONSHIP BY HOUSEHOLD TYPE FOR THE POPULATION UNDER 18 YEARS (SOME OTHER RACE ALONE) [17]

Universe: Some other race alone population under 18 years Total:

In households:

Householder or spouse

Related child:

Own child:

In married-couple family

In other family:

Male householder, no wife present

Female householder, no husband present

P28F. RELATIONSHIP BY HOUSEHOLD TYPE FOR THE POPULATION UNDER 18 YEARS (SOME OTHER RACE ALONE) [17]—Con.

Total—Con.
In households—Con.
Other relatives:
Grandchild
Other relatives
Nonrelatives
In group quarters:
Institutionalized population
Noninstitutionalized population

Coverage improvement adjustment

P28G. RELATIONSHIP BY HOUSEHOLD TYPE FOR THE POPULATION UNDER 18 YEARS (TWO OR MORE RACES) [17]

Universe: Two or more races population under 18 years Total:
In households:

Householder or spouse

Related child: Own child:

In married-couple family

In other family:

Male householder, no wife present

Female householder, no husband present

Other relatives:

Grandchild

Other relatives

Nonrelatives

In group quarters:

Institutionalized population

Noninstitutionalized population

Coverage improvement adjustment

P28H. RELATIONSHIP BY HOUSEHOLD TYPE FOR THE POPULATION UNDER 18 YEARS (HISPANIC OR LATINO) [17]

Universe: Hispanic or Latino population under 18 years

Total:

In households:

Householder or spouse

Related child:

Own child:

In married-couple family

In other family:

Male householder, no wife present

Female householder, no husband present

Other relatives:

Grandchild

Other relatives

P28H. RELATIONSHIP BY HOUSEHOLD TYPE FOR THE POPULATION UNDER 18 YEARS (HISPANIC OR LATINO) [17]—Con.

Total—Con.
In households—Con.
Nonrelatives
In group quarters:
Institutionalized population
Noninstitutionalized population
Coverage improvement adjustment

P28I. RELATIONSHIP BY HOUSEHOLD TYPE FOR THE POPULATION UNDER 18 YEARS (WHITE ALONE, NOT HISPANIC OR LATINO) [17]

Universe: White alone, not Hispanic or Latino population under 18 years
Total:
In households:
Householder or spouse
Related child:
Own child:
In married-couple family
In other family:
Male householder, no wife present
Female householder, no husband present
Other relatives:

Grandchild
Other relatives
Nonrelatives
In group quarters:

Institutionalized population
Noninstitutionalized population
Coverage improvement adjustment

P30A. RELATIONSHIP BY HOUSEHOLD TYPE (INCLUDING LIVING ALONE) FOR THE POPULATION 65 YEARS AND OVER (WHITE ALONE) [22]

Universe: White alone population 65 years and over Total: In households: In family households: Householder: Male Female Spouse **Parent** Other relatives Nonrelatives In nonfamily households: Male householder: Living alone Not living alone Female householder: Living alone

> Not living alone Nonrelatives

P30A. RELATIONSHIP BY HOUSEHOLD TYPE (INCLUDING LIVING ALONE) FOR THE POPULATION 65 YEARS AND OVER (WHITE ALONE) [22]—Con.

Total—Con.
In group quarters:
Institutionalized population
Noninstitutionalized population
Coverage improvement adjustment

P30B. RELATIONSHIP BY HOUSEHOLD TYPE (INCLUDING LIVING ALONE) FOR THE POPULATION 65 YEARS AND OVER (BLACK OR AFRICAN AMERICAN ALONE) [22]

Universe: Black or African American alone population 65 years and over Total:

In households: In family households: Householder: Male **Female** Spouse Parent Other relatives **Nonrelatives** In nonfamily households: Male householder: Living alone Not living alone Female householder: Living alone Not living alone Nonrelatives

Institutionalized population
Noninstitutionalized population
Coverage improvement adjustment

In group quarters:

P30C. RELATIONSHIP BY HOUSEHOLD TYPE (INCLUDING LIVING ALONE) FOR THE POPULATION 65 YEARS AND OVER (AMERICAN INDIAN AND ALASKA NATIVE ALONE)

Universe: American Indian and Alaska Native alone population 65 years and over Total:

otal:
In households:
In family households:
Householder:
Male
Female
Spouse
Parent
Other relatives
Nonrelatives
In nonfamily households:
Male householder:
Living alone
Not living alone

P30C. RELATIONSHIP BY HOUSEHOLD TYPE (INCLUDING LIVING ALONE) FOR THE POPULATION 65 YEARS AND OVER (AMERICAN INDIAN AND ALASKA NATIVE ALONE) [22]—Con.

```
Total—Con.
In households—Con.
In nonfamily households—Con.
Female householder:
Living alone
Not living alone
Nonrelatives
In group quarters:
Institutionalized population
Noninstitutionalized population
Coverage improvement adjustment
```

P30D. RELATIONSHIP BY HOUSEHOLD TYPE (INCLUDING LIVING ALONE) FOR THE POPULATION 65 YEARS AND OVER (ASIAN ALONE) [22]

```
Universe: Asian alone population 65 years and over
Total:
 In households:
   In family households:
     Householder:
        Male
        Female
     Spouse
      Parent
      Other relatives
     Nonrelatives
    In nonfamily households:
     Male householder:
        Living alone
       Not living alone
      Female householder:
        Living alone
        Not living alone
     Nonrelatives
 In group quarters:
   Institutionalized population
    Noninstitutionalized population
 Coverage improvement adjustment
```

P30E. RELATIONSHIP BY HOUSEHOLD TYPE (INCLUDING LIVING ALONE) FOR THE POPULATION 65 YEARS AND OVER (NATIVE HAWAIIAN AND OTHER PACIFIC ISLANDER ALONE) [22]

```
Universe: Native Hawaiian and Other Pacific Islander alone population 65 years and over Total:
In households:
In family households:
Householder:
Male
Female
Spouse
```

P30E. RELATIONSHIP BY HOUSEHOLD TYPE (INCLUDING LIVING ALONE) FOR THE POPULATION 65 YEARS AND OVER (NATIVE HAWAIIAN AND OTHER PACIFIC ISLANDER **ALONE)** [22]—Con.

Total—Con. In households—Con. In family households—Con. **Parent** Other relatives Nonrelatives In nonfamily households: Male householder: Living alone Not living alone Female householder: Living alone Not living alone Nonrelatives In group quarters: Institutionalized population Noninstitutionalized population Coverage improvement adjustment

P30F. RELATIONSHIP BY HOUSEHOLD TYPE (INCLUDING LIVING ALONE) FOR THE POPULATION 65 YEARS AND OVER (SOME OTHER RACE ALONE) [22]

Universe: Some other race alone population 65 years and over Total: In households: In family households: Householder: Male Female

Spouse **Parent**

Other relatives **Nonrelatives**

In nonfamily households:

Male householder:

Living alone

Not living alone

Female householder:

Living alone

Not living alone

Nonrelatives

In group quarters:

Institutionalized population

Noninstitutionalized population

Coverage improvement adjustment

P30G. RELATIONSHIP BY HOUSEHOLD TYPE (INCLUDING LIVING ALONE) FOR THE POPULATION 65 YEARS AND OVER (TWO OR MORE RACES) [22]

Universe: Two or more races population 65 years and over Total: In households: In family households: Householder: Male Female Spouse Parent Other relatives **Nonrelatives** In nonfamily households: Male householder: Living alone Not living alone Female householder: Living alone Not living alone Nonrelatives In group quarters: Institutionalized population Noninstitutionalized population Coverage improvement adjustment

P30H. RELATIONSHIP BY HOUSEHOLD TYPE (INCLUDING LIVING ALONE) FOR THE POPULATION 65 YEARS AND OVER (HISPANIC OR LATINO) [22]

Universe: Hispanic or Latino population 65 years and over Total: In households: In family households: Householder: Male Female Spouse Parent Other relatives **Nonrelatives** In nonfamily households: Male householder: Living alone Not living alone Female householder: Living alone Not living alone Nonrelatives In group quarters: Institutionalized population Noninstitutionalized population

Coverage improvement adjustment

P30I. RELATIONSHIP BY HOUSEHOLD TYPE (INCLUDING LIVING ALONE) FOR THE POPULATION 65 YEARS AND OVER (WHITE ALONE, NOT HISPANIC OR LATINO) [22]

Universe: White alone, not Hispanic or Latino population 65 years and over Total:

In households:

In family households:

Householder:

Male

Female

Spouse

Parent

Other relatives

Nonrelatives

In nonfamily households:

Male householder:

Living alone

Not living alone

Female householder:

Living alone

Not living alone

Nonrelatives

In group quarters:

Institutionalized population

Noninstitutionalized population

Coverage improvement adjustment

P31A. FAMILIES (WHITE ALONE HOUSEHOLDER) [1]

Universe: Families with a householder who is White alone

Total

P31B. FAMILIES (BLACK OR AFRICAN AMERICAN ALONE HOUSEHOLDER) [1]

Universe: Families with a householder who is Black or African American alone Total

P31C. FAMILIES (AMERICAN INDIAN AND ALASKA NATIVE ALONE HOUSEHOLDER) [1]

Universe: Families with a householder who is American Indian and Alaska Native alone Total

P31D. FAMILIES (ASIAN ALONE HOUSEHOLDER) [1]

Universe: Families with a householder who is Asian alone Total

P31E. FAMILIES (NATIVE HAWAIIAN AND OTHER PACIFIC ISLANDER ALONE HOUSEHOLDER) [1]

Universe: Families with a householder who is Native Hawaiian and Other Pacific Islander alone Total

P31F. FAMILIES (SOME OTHER RACE ALONE HOUSEHOLDER) [1]

Universe: Families with a householder who is Some other race alone Total

P31G. FAMILIES (TWO OR MORE RACES HOUSEHOLDER) [1]

Universe: Families with a householder who is Two or more races Total

P31H. FAMILIES (HISPANIC OR LATINO HOUSEHOLDER) [1]

Universe: Families with a householder who is Hispanic or Latino Total

P31I. FAMILIES (WHITE ALONE, NOT HISPANIC OR LATINO HOUSEHOLDER) [1]

Universe: Families with a householder who is White alone, not Hispanic or Latino Total

P32A. POPULATION IN FAMILIES (WHITE ALONE HOUSEHOLDER) [1]

Universe: Population in families with a householder who is White alone Total

P32B. POPULATION IN FAMILIES (BLACK OR AFRICAN AMERICAN ALONE HOUSE-HOLDER) [1]

Universe: Population in families with a householder who is Black or African American alone Total

P32C. POPULATION IN FAMILIES (AMERICAN INDIAN AND ALASKA NATIVE ALONE HOUSEHOLDER) [1]

Universe: Population in families with a householder who is American Indian and Alaska Native alone Total

P32D. POPULATION IN FAMILIES (ASIAN ALONE HOUSEHOLDER) [1]

Universe: Population in families with a householder who is Asian alone Total

P32E. POPULATION IN FAMILIES (NATIVE HAWAIIAN AND OTHER PACIFIC ISLANDER ALONE HOUSEHOLDER) [1]

Universe: Population in families with a householder who is Native Hawaiian and Other Pacific Islander alone
Total

P32F. POPULATION IN FAMILIES (SOME OTHER RACE ALONE HOUSEHOLDER) [1]

Universe: Population in families with a householder who is Some other race alone Total

P32G. POPULATION IN FAMILIES (TWO OR MORE RACES HOUSEHOLDER) [1]

Universe: Population in families with a householder who is Two or more races Total

P32H. POPULATION IN FAMILIES (HISPANIC OR LATINO HOUSEHOLDER) [1]

Universe: Population in families with a householder who is Hispanic or Latino Total

P32I. POPULATION IN FAMILIES (WHITE ALONE, NOT HISPANIC OR LATINO HOUSEHOLDER) [1]

Universe: Population in families with a householder who is White alone, not Hispanic or Latino Total

P33A. AVERAGE FAMILY SIZE (WHITE ALONE HOUSEHOLDER) [1]

Universe: Families with a householder who is White alone Average family size

P33B. AVERAGE FAMILY SIZE (BLACK OR AFRICAN AMERICAN ALONE HOUSEHOLDER)

Universe: Families with a householder who is Black or African American alone Average family size

P33C. AVERAGE FAMILY SIZE (AMERICAN INDIAN AND ALASKA NATIVE ALONE HOUSEHOLDER) [1]

Universe: Families with a householder who is American Indian and Alaska Native alone Average family size

P33D. AVERAGE FAMILY SIZE (ASIAN ALONE HOUSEHOLDER) [1]

Universe: Families with a householder who is Asian alone Average family size

P33E. AVERAGE FAMILY SIZE (NATIVE HAWAIIAN AND OTHER PACIFIC ISLANDER ALONE HOUSEHOLDER) [1]

Universe: Families with a householder who is Native Hawaiian and Other Pacific Islander alone Average family size

P33F. AVERAGE FAMILY SIZE (SOME OTHER RACE ALONE HOUSEHOLDER) [1]

Universe: Families with a householder who is Some other race alone Average family size

P33G. AVERAGE FAMILY SIZE (TWO OR MORE RACES HOUSEHOLDER) [1]

Universe: Families with a householder who is Two or more races Average family size

P33H. AVERAGE FAMILY SIZE (HISPANIC OR LATINO HOUSEHOLDER) [1]

Universe: Families with a householder who is Hispanic or Latino Average family size

P33I. AVERAGE FAMILY SIZE (WHITE ALONE, NOT HISPANIC OR LATINO HOUSE-HOLDER) [1]

Universe: Families with a householder who is White alone, not Hispanic or Latino Average family size

P34A. FAMILY TYPE BY PRESENCE AND AGE OF OWN CHILDREN (WHITE ALONE HOUSEHOLDER) [20]

Universe: Families with a householder who is White alone Total:

Married-couple family:

With own children under 18 years:

Under 6 years only

Under 6 years and 6 to 17 years

6 to 17 years only

No own children under 18 years

Other family:

Male householder, no wife present:

With own children under 18 years:

Under 6 years only

Under 6 years and 6 to 17 years

6 to 17 years only

No own children under 18 years

Female householder, no husband present:

With own children under 18 years:

Under 6 years only

Under 6 years and 6 to 17 years

6 to 17 years only

No own children under 18 years

P34B. FAMILY TYPE BY PRESENCE AND AGE OF OWN CHILDREN (BLACK OR AFRICAN AMERICAN ALONE HOUSEHOLDER) [20]

Universe: Families with a householder who is Black or African American alone Total:

Married-couple family:

With own children under 18 years:

Under 6 years only

Under 6 years and 6 to 17 years

6 to 17 years only

No own children under 18 years

Other family:

Male householder, no wife present:

With own children under 18 years:

Under 6 years only

Under 6 years and 6 to 17 years

6 to 17 years only

No own children under 18 years

Female householder, no husband present:

With own children under 18 years:

Under 6 years only

Under 6 years and 6 to 17 years

6 to 17 years only

P34C. FAMILY TYPE BY PRESENCE AND AGE OF OWN CHILDREN (AMERICAN INDIAN AND ALASKA NATIVE ALONE HOUSEHOLDER) [20]

Universe: Families with a householder who is American Indian and Alaska Native alone Total:

Married-couple family:

With own children under 18 years:

Under 6 years only

Under 6 years and 6 to 17 years

6 to 17 years only

No own children under 18 years

Other family:

Male householder, no wife present:

With own children under 18 years:

Under 6 years only

Under 6 years and 6 to 17 years

6 to 17 years only

No own children under 18 years

Female householder, no husband present:

With own children under 18 years:

Under 6 years only

Under 6 years and 6 to 17 years

6 to 17 years only

No own children under 18 years

P34D. FAMILY TYPE BY PRESENCE AND AGE OF OWN CHILDREN (ASIAN ALONE HOUSEHOLDER) [20]

Universe: Families with a householder who is Asian alone

Total:

Married-couple family:

With own children under 18 years:

Under 6 years only

Under 6 years and 6 to 17 years

6 to 17 years only

No own children under 18 years

Other family:

Male householder, no wife present:

With own children under 18 years:

Under 6 years only

Under 6 years and 6 to 17 years

6 to 17 years only

No own children under 18 years

Female householder, no husband present:

With own children under 18 years:

Under 6 years only

Under 6 years and 6 to 17 years

6 to 17 years only

P34E. FAMILY TYPE BY PRESENCE AND AGE OF OWN CHILDREN (NATIVE HAWAIIAN AND OTHER PACIFIC ISLANDER ALONE HOUSEHOLDER) [20]

Universe: Families with a householder who is Native Hawaiian and Other Pacific Islander alone Total:

Married-couple family:

With own children under 18 years:

Under 6 years only

Under 6 years and 6 to 17 years

6 to 17 years only

No own children under 18 years

Other family:

Male householder, no wife present:

With own children under 18 years:

Under 6 years only

Under 6 years and 6 to 17 years

6 to 17 years only

No own children under 18 years

Female householder, no husband present:

With own children under 18 years:

Under 6 years only

Under 6 years and 6 to 17 years

6 to 17 years only

No own children under 18 years

P34F. FAMILY TYPE BY PRESENCE AND AGE OF OWN CHILDREN (SOME OTHER RACE ALONE HOUSEHOLDER) [20]

Universe: Families with a householder who is Some other race alone Total:

Married-couple family:

With own children under 18 years:

Under 6 years only

Under 6 years and 6 to 17 years

6 to 17 years only

No own children under 18 years

Other family:

Male householder, no wife present:

With own children under 18 years:

Under 6 years only

Under 6 years and 6 to 17 years

6 to 17 years only

No own children under 18 years

Female householder, no husband present:

With own children under 18 years:

Under 6 years only

Under 6 years and 6 to 17 years

6 to 17 years only

P34G. FAMILY TYPE BY PRESENCE AND AGE OF OWN CHILDREN (TWO OR MORE RACES HOUSEHOLDER) [20]

Universe: Families with a householder who is Two or more races Total:

Married-couple family:

With own children under 18 years:

Under 6 years only

Under 6 years and 6 to 17 years

6 to 17 years only

No own children under 18 years

Other family:

Male householder, no wife present:

With own children under 18 years:

Under 6 years only

Under 6 years and 6 to 17 years

6 to 17 years only

No own children under 18 years

Female householder, no husband present:

With own children under 18 years:

Under 6 years only

Under 6 years and 6 to 17 years

6 to 17 years only

No own children under 18 years

P34H. FAMILY TYPE BY PRESENCE AND AGE OF OWN CHILDREN (HISPANIC OR LATINO HOUSEHOLDER) [20]

Universe: Families with a householder who is Hispanic or Latino Total:

Married-couple family:

With own children under 18 years:

Under 6 years only

Under 6 years and 6 to 17 years

6 to 17 years only

No own children under 18 years

Other family:

Male householder, no wife present:

With own children under 18 years:

Under 6 years only

Under 6 years and 6 to 17 years

6 to 17 years only

No own children under 18 years

Female householder, no husband present:

With own children under 18 years:

Under 6 years only

Under 6 years and 6 to 17 years

6 to 17 years only

P34I. FAMILY TYPE BY PRESENCE AND AGE OF OWN CHILDREN (WHITE ALONE, NOT HISPANIC OR LATINO HOUSEHOLDER) [20]

Universe: Families with a householder who is White alone, not Hispanic or Latino Total:

Married-couple family:

With own children under 18 years:

Under 6 years only

Under 6 years and 6 to 17 years

6 to 17 years only

No own children under 18 years

Other family:

Male householder, no wife present:

With own children under 18 years:

Under 6 years only

Under 6 years and 6 to 17 years

6 to 17 years only

No own children under 18 years

Female householder, no husband present:

With own children under 18 years:

Under 6 years only

Under 6 years and 6 to 17 years

6 to 17 years only

No own children under 18 years

P35A. FAMILY TYPE BY PRESENCE AND AGE OF RELATED CHILDREN (WHITE ALONE HOUSEHOLDER) [20]

Universe: Families with a householder who is White alone

Total:

Married-couple family:

With related children under 18 years:

Under 6 years only

Under 6 years and 6 to 17 years

6 to 17 years only

No related children under 18 years

Other family:

Male householder, no wife present:

With related children under 18 years:

Under 6 years only

Under 6 years and 6 to 17 years

6 to 17 years only

No related children under 18 years

Female householder, no husband present:

With related children under 18 years:

Under 6 years only

Under 6 years and 6 to 17 years

6 to 17 years only

P35B. FAMILY TYPE BY PRESENCE AND AGE OF RELATED CHILDREN (BLACK OR AFRICAN AMERICAN ALONE HOUSEHOLDER) [20]

Universe: Families with a householder who is Black or African American alone Total:

Married-couple family:

With related children under 18 years:

Under 6 years only

Under 6 years and 6 to 17 years

6 to 17 years only

No related children under 18 years

Other family:

Male householder, no wife present:

With related children under 18 years:

Under 6 years only

Under 6 years and 6 to 17 years

6 to 17 years only

No related children under 18 years

Female householder, no husband present:

With related children under 18 years:

Under 6 years only

Under 6 years and 6 to 17 years

6 to 17 years only

No related children under 18 years

P35C. FAMILY TYPE BY PRESENCE AND AGE OF RELATED CHILDREN (AMERICAN INDIAN AND ALASKA NATIVE ALONE HOUSEHOLDER) [20]

Universe: Families with a householder who is American Indian and Alaska Native alone Total:

Married-couple family:

With related children under 18 years:

Under 6 years only

Under 6 years and 6 to 17 years

6 to 17 years only

No related children under 18 years

Other family:

Male householder, no wife present:

With related children under 18 years:

Under 6 years only

Under 6 years and 6 to 17 years

6 to 17 years only

No related children under 18 years

Female householder, no husband present:

With related children under 18 years:

Under 6 years only

Under 6 years and 6 to 17 years

6 to 17 years only

P35D. FAMILY TYPE BY PRESENCE AND AGE OF RELATED CHILDREN (ASIAN ALONE HOUSEHOLDER) [20]

Universe: Families with a householder who is Asian alone Total:

Married-couple family:

With related children under 18 years:

Under 6 years only

Under 6 years and 6 to 17 years
6 to 17 years only

No related children under 18 years

Other family:

Male householder, no wife present:

With related children under 18 years: Under 6 years only

Under 6 years and 6 to 17 years

6 to 17 years only

No related children under 18 years

Female householder, no husband present:

With related children under 18 years:

Under 6 years only

Under 6 years and 6 to 17 years

6 to 17 years only

No related children under 18 year

P35E. FAMILY TYPE BY PRESENCE AND AGE OF RELATED CHILDREN (NATIVE HAWAIIAN AND OTHER PACIFIC ISLANDER ALONE HOUSEHOLDER) [20]

Universe: Families with a householder who is Native Hawaiian and Other Pacific Islander alone Total:

Married-couple family:

With related children under 18 years:

Under 6 years only

Under 6 years and 6 to 17 years

6 to 17 years only

No related children under 18 years

Other family:

Male householder, no wife present:

With related children under 18 years:

Under 6 years only

Under 6 years and 6 to 17 years

6 to 17 years only

No related children under 18 years

Female householder, no husband present:

With related children under 18 years:

Under 6 years only

Under 6 years and 6 to 17 years

6 to 17 years only

P35F. FAMILY TYPE BY PRESENCE AND AGE OF RELATED CHILDREN (SOME OTHER RACE ALONE HOUSEHOLDER) [20]

Universe: Families with a householder who is Some other race alone Total:

Married-couple family:

With related children under 18 years:

Under 6 years only

Under 6 years and 6 to 17 years

6 to 17 years only

No related children under 18 years

Other family:

Male householder, no wife present:

With related children under 18 years:

Under 6 years only

Under 6 years and 6 to 17 years

6 to 17 years only

No related children under 18 years

Female householder, no husband present:

With related children under 18 years:

Under 6 years only

Under 6 years and 6 to 17 years

6 to 17 years only

No related children under 18 years

P35G. FAMILY TYPE BY PRESENCE AND AGE OF RELATED CHILDREN (TWO OR MORE RACES HOUSEHOLDER) [20]

Universe: Families with a householder who is Two or more races Total:

Married-couple family:

With related children under 18 years:

Under 6 years only

Under 6 years and 6 to 17 years

6 to 17 years only

No related children under 18 years

Other family:

Male householder, no wife present:

With related children under 18 years:

Under 6 years only

Under 6 years and 6 to 17 years

6 to 17 years only

No related children under 18 years

Female householder, no husband present:

With related children under 18 years:

Under 6 years only

Under 6 years and 6 to 17 years

6 to 17 years only

P35H. FAMILY TYPE BY PRESENCE AND AGE OF RELATED CHILDREN (HISPANIC OR LATINO HOUSEHOLDER) [20]

Universe: Families with a householder who is Hispanic or Latino Total:

Married-couple family:

With related children under 18 years:

Under 6 years only

Under 6 years and 6 to 17 years

6 to 17 years only

No related children under 18 years

Other family:

Male householder, no wife present:

With related children under 18 years:

Under 6 years only

Under 6 years and 6 to 17 years

6 to 17 years only

No related children under 18 years

Female householder, no husband present:

With related children under 18 years:

Under 6 years only

Under 6 years and 6 to 17 years

6 to 17 years only

No related children under 18 years

P35I. FAMILY TYPE BY PRESENCE AND AGE OF RELATED CHILDREN (WHITE ALONE, NOT HISPANIC OR LATINO HOUSEHOLDER) [20]

Universe: Families with a householder who is White alone, not Hispanic or Latino Total:

Married-couple family:

With related children under 18 years:

Under 6 years only

Under 6 years and 6 to 17 years

6 to 17 years only

No related children under 18 years

Other family:

Male householder, no wife present:

With related children under 18 years:

Under 6 years only

Under 6 years and 6 to 17 years

6 to 17 years only

No related children under 18 years

Female householder, no husband present:

With related children under 18 years:

Under 6 years only

Under 6 years and 6 to 17 years

6 to 17 years only

PCT1. AMERICAN INDIAN AND ALASKA NATIVE ALONE WITH ONE TRIBE REPORTED FOR SELECTED TRIBES [47]

Universe: People who are American Indian and Alaska Native alone - total tribes tallied for people with one tribe only, and people with no tribe reported

Total tribes tallied: (300, A01-M38, M41-R98)

American Indian tribes,

specified: (A01-M38) Apache (A09-A23) Blackfeet (A45-A50) Cherokee (B21-B36)Cheyenne (B40-B45)Chickasaw (B53-B56)Chippewa (B67-B99)Choctaw (C08-C16)Colville (C35-C38)Comanche (C39-C43)Cree (C59-C63)Creek (C64-C80)Crow (C83-C86)Delaware (C93-D04) Houma (D78-D86) Iroquois (D93-E09) Kiowa (E30-E36)Latin American Indians (A95, A97-B03) Lumbee (E78-E83) Menominee (F11-F14) Navajo (F62-F70) Osage (G04-G09) Ottawa (G14-G22) Paiute (G23-G49) Pima (G84-G91) Potawatomi (H21-H33)Pueblo (H38-H65)Puget Sound Salish (H70-H92)Seminole (J47-J57)Shoshone (J81-J92)Sioux (K16-K53)Tohono O'Odham (K77-K86)Ute (L06-L14) Yakama (L79-L84) Yaqui (L91-L99) Yuman (M22-M33)

All other tribes (A01-A08, A24-A44, A51-A94, A96, B04-B20, B37-B39, B46-B52, B57-B66, C01-C07, C17-C34, C44-C58, C81-C82, C87-

C92, D05-D77, D87-D92, E10-E29, E37-E77, E84-F10, F15-F61, F71-G03, G10-G13, G50-G83, G92-H20, H34-H37, H66-H69, H93-J46, J58-J80, J93-K15, K54-K76, K87-L05, L15-L78,

L85-L90, M01-M21, M34-M38)

American Indian tribes, not

specified (M41-M43)

PCT1. AMERICAN INDIAN AND ALASKA NATIVE ALONE WITH ONE TRIBE REPORTED FOR SELECTED TRIBES [47]—Con.

Alaska Native tribes, specified: (M52-R98)
Alaska Athabascan (M52-N27)
Aleut (R11-R98)
Eskimo (N67-R10)
Tlingit-Haida (N28-N55)
All other tribes (N56-N66)
Alaska Native tribes, not specified (M44-M51)

American Indian or Alaska Native

tribes, not specified (300)

PCT2. AMERICAN INDIAN AND ALASKA NATIVE ALONE WITH ONE OR MORE TRIBES REPORTED FOR SELECTED TRIBES [47]

Universe: People who are American Indian and Alaska Native alone - total tribes tallied for people with one or more tribes, and people with no tribe reported

Total tribes tallied: (300, A01-R99) & (300, A01-R99)

American Indian tribes,

specified: (A01-M40) & (300, A01-R99) **Apache** (A09-A23) & (300, A01-R99) Blackfeet (A45-A50) & (300, A01-R99) Cherokee (B21-B36) & (300, A01-R99) Cheyenne (B40-B45) & (300, A01-R99) Chickasaw (B53-B56) & (300, A01-R99) (B67-B99) & (300, A01-R99) Chippewa Choctaw (C08-C16) & (300, A01-R99) Colville (C35-C38) & (300, A01-R99) Comanche (C39-C43) & (300, A01-R99) Cree (C59-C63) & (300, A01-R99) Creek (C64-C80) & (300, A01-R99) Crow (C83-C86) & (300, A01-R99) Delaware (C93-D04) & (300, A01-R99) Houma (D78-D86) & (300, A01-R99) Iroquois (D93-E09) & (300, A01-R99) Kiowa (E30-E36) & (300, A01-R99) Latin American Indians (A95, A97-B03) & (300, A01-R99) Lumbee (E78-E83) & (300, A01-R99) Menominee (F11-F14) & (300, A01-R99) (F62-F70) & (300, A01-R99) Navajo Osage (G04-G09) & (300, A01-R99) Ottawa (G14-G22) & (300, A01-R99) **Paiute** (G23-G49) & (300, A01-R99) Pima (G84-G91) & (300, A01-R99) Potawatomi (H21-H33) & (300, A01-R99) Pueblo (H38-H65) & (300, A01-R99) **Puget Sound Salish** (H70-H92) & (300, A01-R99) Seminole (J47-J57) & (300, A01-R99) Shoshone (J81-J92) & (300, A01-R99) Sioux (K16-K53) & (300, A01-R99) Tohono O'Odham (K77-K86) & (300, A01-R99) Ute (L06-L14) & (300, A01-R99)

PCT2. AMERICAN INDIAN AND ALASKA NATIVE ALONE WITH ONE OR MORE TRIBES REPORTED FOR SELECTED TRIBES [47]—Con.

Total tribes tallied—Con.

American Indian tribes,

specified:

Yakama (L79-L84) & (300, A01-R99) Yaqui (L91-L99) & (300, A01-R99) Yuman (M22-M33) & (300, A01-R99)

All other tribes (A01-A08, A24-A44, A51-A94, A96, B04-B20, B37-B39, B46-

B52, B57-B66, C01-C07, C17-C34, C44-C58, C81-C82, C87-C92, D05-D77, D87-D92, E10-E29, E37-E77, E84-F10, F15-F61, F71-G03, G10-G13, G50-G83, G92-H20, H34-H37, H66-H69, H93-J46, J58-J80, J93-K15, K54-K76, K87-L05, L15-L78,

L85-L90, M01-M21, M34-M40) & (300, A01-R99)

American Indian tribes, not

specified (M41-M43) & (300, A01-R99) Alaska Native tribes, specified: (M52-R99) & (300, A01-R99) Alaska Athabascan (M52-N27) & (300, A01-R99) Aleut (R11-R98) & (300, A01-R99) **Fskimo** (N67-R10) & (300, A01-R99) Tlingit-Haida (N28-N55) & (300, A01-R99) All other tribes (N56-N66, R99) & (300, A01-R99) Alaska Native tribes, not specified (M44-M51) & (300, A01-R99)

American Indian or Alaska Native

tribes, not specified (300) & (300, A01-R99)

PCT3. AMERICAN INDIAN AND ALASKA NATIVE ALONE OR IN COMBINATION MORE OTHER RACES AND WITH ONE OR MORE TRIBES REPORTED FOR SELECTED TRIBES [47]

Universe: People who are American Indian and Alaska Native alone or in combination with one or more other races - total tribes tallied for people with one or more tribes, and people with no tribe reported

Total tribes tallied: (300, A01-R99) & (100-299) or (300, A01-R99) or (400-699)

American Indian tribes,

specified: (A01-M40) & (100-299) or (300, A01-R99) or (400-699) Apache (A09-A23) & (100-299) or (300, A01-R99) or (400-699) Blackfeet (A45-A50) & (100-299) or (300, A01-R99) or (400-699) Cherokee (B21-B36) & (100-299) or (300, A01-R99) or (400-699) (B40-B45) & (100-299) or (300, A01-R99) or (400-699) Cheyenne Chickasaw (B53-B56) & (100-299) or (300, A01-R99) or (400-699) Chippewa (B67-B99) & (100-299) or (300, A01-R99) or (400-699) Choctaw (C08-C16) & (100-299) or (300, A01-R99) or (400-699) Colville (C35-C38) & (100-299) or (300, A01-R99) or (400-699) Comanche (C39-C43) & (100-299) or (300, A01-R99) or (400-699) Cree (C59-C63) & (100-299) or (300, A01-R99) or (400-699) Creek (C64-C80) & (100-299) or (300, A01-R99) or (400-699) Crow (C83-C86) & (100-299) or (300, A01-R99) or (400-699) Delaware (C93-D04) & (100-299) or (300, A01-R99) or (400-699) Houma (D78-D86) & (100-299) or (300, A01-R99) or (400-699) (D93-E09) & (100-299) or (300, A01-R99) or (400-699) Iroquois (E30-E36) & (100-299) or (300, A01-R99) or (400-699) Kiowa Latin American Indians (A95, A97-B03) & (100-299) or (300, A01-R99) or (400-699) Lumbee (E78-E83) & (100-299) or (300, A01-R99) or (400-699)

PCT3. AMERICAN INDIAN AND ALASKA NATIVE ALONE OR IN COMBINATION MORE OTHER RACES AND WITH ONE OR MORE TRIBES REPORTED FOR SELECTED TRIBES [47]—Con.

Total tribes tallied—Con.

American Indian tribes,

specified—Con.

Menominee (F11-F14) & (100-299) or (300, A01-R99) or (400-699) (F62-F70) & (100-299) or (300, A01-R99) or (400-699) Navajo Osage (G04-G09) & (100-299) or (300, A01-R99) or (400-699) Ottawa (G14-G22) & (100-299) or (300, A01-R99) or (400-699) Paiute (G23-G49) & (100-299) or (300, A01-R99) or (400-699) Pima (G84-G91) & (100-299) or (300, A01-R99) or (400-699) Potawatomi (H21-H33) & (100-299) or (300, A01-R99) or (400-699) Pueblo (H38-H65) & (100-299) or (300, A01-R99) or (400-699) Puget Sound Salish (H70-H92) & (100-299) or (300, A01-R99) or (400-699) Seminole (J47-J57) & (100-299) or (300, A01-R99) or (400-699) Shoshone (J81-J92) & (100-299) or (300, A01-R99) or (400-699) Sioux (K16-K53) & (100-299) or (300, A01-R99) or (400-699) Tohono O'Odham (K77-K86) & (100-299) or (300, A01-R99) or (400-699) Ute (L06-L14) & (100-299) or (300, A01-R99) or (400-699) Yakama (L79-L84) & (100-299) or (300, A01-R99) or (400-699) Yaqui (L91-L99) & (100-299) or (300, A01-R99) or (400-699) Yuman (M22-M33) & (100-299) or (300, A01-R99) or (400-699) All other tribes (A01-A08, A24-A44, A51-A94, A96, B04-B20, B37-B39, B46-B52, B57-B66, C01-C07, C17-C34, C44-C58, C81-C82, C87-C92, D05-D77, D87-D92, E10-E29, E37-E77, E84-F10, F15-F61, F71-G03, G10-G13, G50-G83, G92-H20, H34-H37, H66-H69, H93-J46, J58-J80, J93-K15, K54-K76, K87-L05, L15-L78,

or (400-699)

American Indian tribes, not

specified Alaska Native tribes, specified: Alaska Athabascan Aleut Eskimo Tlingit-Haida

Alaska Native tribes, not specified American Indian or Alaska Native

tribes, not specified

All other tribes

(M41-M43) & (100-299) or (300, A01-R99) or (400-699) (M52-R99) & (100-299) or (300, A01-R99) or (400-699) (M52-N27) & (100-299) or (300, A01-R99) or (400-699) (R11-R98) & (100-299) or (300, A01-R99) or (400-699) (N67-R10) & (100-299) or (300, A01-R99) or (400-699) (N28-N55) & (100-299) or (300, A01-R99) or (400-699) (N56-N66, R99) & (100-299) or (300, A01-R99) or (400-699) (M44-M51) & (100-299) or (300, A01-R99) or (400-699)

L85-L90, M01-M21, M34-M40) & (100-299) or (300, A01-R99)

(300) & (100-299) or (300, A01-R99) or (400-699)

PCT4. AMERICAN INDIAN AND ALASKA NATIVE ALONE OR IN COMBINATION WITH ONE OR MORE OTHER RACES [9]

Universe: People who are American Indian or Alaska Native alone or in combination with one or more other races

Total:

American Indian alone Alaska Native alone

American Indian and Alaska Native alone (People are tallied as both American Indian and Alaska Native)

POPULATION SUBJECTS (SUMMARIZED TO CENSUS TRACT LEVEL)—Con. PCT4. AMERICAN INDIAN AND ALASKA NATIVE ALONE OR IN COMBINATION WITH ONE OR MORE OTHER RACES [9]—Con.

Total—Con.

American Indian in combination with one or more other races ("Other races" include White, Black or African American, Asian, Native Hawaiian and Other Pacific Islander, and Some other race)

Alaska Native in combination with one or more other races ("Other races" include White, Black or African American, Asian, Native Hawaiian and Other Pacific Islander, and Some other race)

American Indian and Alaska Native in combination with one or more other races (People are tallied as both American Indian and Alaska Native; "Other races" include White, Black or African American, Asian, Native Hawaiian and Other Pacific Islander, and Some other race) American Indian or Alaska Native alone (People marked the American Indian or Alaska Native checkbox only and there was no write in)

American Indian or Alaska Native in combination with one or more other races (People marked the American Indian or Alaska Native checkbox and there was no write in; "Other races" include White, Black or African American, Asian, Native Hawaiian and Other Pacific Islander, and Some other race)

PCT5. ASIAN ALONE WITH ONE ASIAN CATEGORY FOR SELECTED GROUPS [19]

Universe: Total Asian categories tallied for people with one Asian category only and people with no specific Asian category reported

Total: (400-479, 481-499)Asian Indian (400-401)Bangladeshi (402)Cambodian (405)Chinese, except Taiwanese (410-411)**Filipino** (420-421)Hmona (422)Indonesian (423)Japanese (430-431)Korean (440-441)Laotian (442)Malaysian (443)Pakistani (445)Sri Lankan (446)Taiwanese (412)Thai (447)Vietnamese (450-451)Other Asian (403-404, 406-409, 413-419, 424-429, 432-439, 444, 448-449, 452-459, 469-479, 481-499) Other Asian, not specified (460-468)

PCT6. ASIAN ALONE WITH ONE OR MORE ASIAN CATEGORIES FOR SELECTED GROUPS [19]

Universe: Total Asian categories tallied for people with one or more Asian categories only and people with no specific Asian category reported

Total Asian categories tallied: (400-499) & (400-499)
Asian Indian (400-401) & (400-499)
Bangladeshi (402) & (400-499)
Cambodian (405) & (400-499)

PCT6. ASIAN ALONE WITH ONE OR MORE ASIAN CATEGORIES FOR SELECTED GROUPS [19]—Con.

Total Asian categories tallied—Con.

Chinese, except Taiwanese (410-411) & (400-499) **Filipino** (420-421) & (400-499) Hmong (422) & (400-499) Indonesian (423) & (400-499)(430-431) & (400-499) Japanese Korean (440-441) & (400-499) Laotian (442) & (400-499) (443) & (400-499)Malaysian Pakistani (445) & (400-499) Sri Lankan (446) & (400-499) Taiwanese (412) & (400-499)Thai (447) & (400-499)Vietnamese (450-451) & (400-499)

Other Asian (403-404, 406-409, 413-419, 424-429, 432-439, 444, 448-

449, 452-459, 469-499) & (400-499)

Other Asian, not specified (460-468) & (400-499)

PCT7. ASIAN ALONE OR IN COMBINATION WITH ONE OR MORE OTHER RACES, AND WITH ONE OR MORE ASIAN CATEGORIES FOR SELECTED GROUPS [19]

Universe: Total Asian categories tallied and people with no specific Asian category reported (400-499) & (100-299) or (300, A01-R99) or (400-699) Total Asian categories tallied: (400-401) & (100-299) or (300, A01-R99) or (400-699) Asian Indian Bangladeshi (402) & (100-299) or (300, A01-R99) or (400-699) Cambodian (405) & (100-299) or (300, A01-R99) or (400-699) Chinese, except Taiwanese (410-411) & (100-299) or (300, A01-R99) or (400-699) **Filipino** (420-421) & (100-299) or (300, A01-R99) or (400-699) Hmong (422) & (100-299) or (300, A01-R99) or (400-699) Indonesian (423) & (100-299) or (300, A01-R99) or (400-699) (430-431) & (100-299) or (300, A01-R99) or (400-699) Japanese Korean (440-441) & (100-299) or (300, A01-R99) or (400-699) Laotian (442) & (100-299) or (300, A01-R99) or (400-699) Malaysian (443) & (100-299) or (300, A01-R99) or (400-699) Pakistani (445) & (100-299) or (300, A01-R99) or (400-699) Sri Lankan (446) & (100-299) or (300, A01-R99) or (400-699) Taiwanese (412) & (100-299) or (300, A01-R99) or (400-699) Thai (447) & (100-299) or (300, A01-R99) or (400-699) Vietnamese (450-451) & (100-299) or (300, A01-R99) or (400-699) Other Asian (403-404, 406-409, 413-419, 424-429, 432-439, 444, 448-

449, 452-459, 469-499) & (100-299) or (300, A01-R99) or

(400-699)

Other Asian, not specified (460-468) & (100-299) or (300, A01-R99) or (400-699)

PCT8. NATIVE HAWAIIAN AND OTHER PACIFIC ISLANDER ALONE WITH ONE NATIVE HAWAIIAN AND OTHER PACIFIC ISLANDER CATEGORY FOR SELECTED GROUPS [14]

Universe: Total Native Hawaiian and Other Pacific Islander categories tallied for people with one Native Hawaiian and Other Pacific Islander category only and people with no specific Native Hawaiian and Other Pacific Islander category reported

Total: (500-549, 551-599)

Polynesian: (500-519)
Native Hawaiian (500-503)
Samoan (510-511)
Tongan (513)

Other Polynesian (504-509, 512, 514-519) Micronesian: (520-529, 531-541)

Guamanian or Chamorro (520-522)

Other Micronesian (523-529, 531-541)

Melanesian: (542-546) Fijian (542) Other Melanesian (543-546)

Other Pacific Islander, not

specified (530, 547-549, 551-599)

Filler

PCT9. NATIVE HAWAIIAN AND OTHER PACIFIC ISLANDER ALONE WITH ONE OR MORE NATIVE HAWAIIAN AND OTHER PACIFIC ISLANDER CATEGORIES FOR SELECTED GROUPS [14]

Universe: Total Native Hawaiian and Other Pacific Islander categories tallied for people with one or more Native Hawaiian and Other Pacific Islander categories only and people with no specific Native Hawaiian and Other Pacific Islander category reported

Total Native Hawaiian and Other

Pacific Islander categories tallied: (500-599) & (500-599)
Polynesian: (500-519) & (500-599)
Native Hawaiian (500-503) & (500-599)
Samoan (510-511) & (500-599)
Tongan (513) & (500-599)

Other Polynesian (504-509, 512, 514-519) & (500-599) Micronesian: (520-529, 531-541) & (500-599)

Guamanian or Chamorro (520-522) & (500-599)

Other Micronesian (523-529, 531-541) & (500-599)

Melanesian:(542-546) & (500-599)Fijian(542) & (500-599)Other Melanesian(543-546) & (500-599)Other Pacific Islander(550) & (500-599)

Other Pacific Islander, not

specified (530, 547-549, 551-599) & (500-599)

PCT10. NATIVE HAWAIIAN AND OTHER PACIFIC ISLANDER ALONE OR IN COMBINA-TION WITH ONE OR MORE OTHER RACES, AND WITH ONE OR MORE NATIVE HAWAIIAN AND OTHER PACIFIC ISLANDER CATEGORIES FOR SELECTED GROUPS [14]

Universe: Total Native Hawaiian and Other Pacific Islander categories tallied and people with no specific Native Hawaiian and Other Pacific Islander category reported

Total Native Hawaiian and Other

Pacific Islander categories tallied: (500-599) & (100-299) or (300, A01-R99) or (400-699)

Polynesian: (500-519) & (100-299) or (300, A01-R99) or (400-699)

Native Hawaiian (500-503) & (100-299) or (300, A01-R99) or (400-699)

Samoan (510-511) & (100-299) or (300, A01-R99) or (400-699)

Tongan (513) & (100-299) or (300, A01-R99) or (400-699)

Other Polynesian (504-509, 512, 514-519) & (100-299) or (300, A01-R99) or

(400-699)

Micronesian: (520-529, 531-541) & (100-299) or (300, A01-R99) or (400-

699)

Guamanian or Chamorro (520-522) & (100-299) or (300, A01-R99) or (400-699) Other Micronesian (523-529, 531-541) & (300, A01-R99) or (100-299) or (400-

699)

Melanesian:(542-546) & (100-299) or (300, A01-R99) or (400-699)Fijian(542) & (100-299) or (300, A01-R99) or (400-699)Other Melanesian(543-546) & (100-299) or (300, A01-R99) or (400-699)Other Pacific Islander(550) & (100-299) or (300, A01-R99) or (400-699)

Other Pacific Islander, not (530, 547-549, 551-599) & (100-299) or (300, A01-R99) or

specified (400-699)

PCT11. HISPANIC OR LATINO BY SPECIFIC ORIGIN [31]

Universe: Total population

Total:

Not Hispanic or Latino (001 - 199, 300 - 999)Hispanic or Latino: (200 - 299)Mexican (210 - 220)Puerto Rican (260 - 269)Cuban (270 - 274)Dominican Republic (275 - 279)Central American: (221 - 230)Costa Rican (221)Guatemalan (222)(223)Honduran (224)Nicaraguan Panamanian (225)Salvadoran (226)Other Central American (227 - 230)South American: (231 - 249)Argentinean (231)Bolivian (232)Chilean (233)Colombian (234)Ecuadorian (235)Paraguayan (236)Peruvian (237)Uruguayan (238)Venezuelan (239)

(240 - 249)

Other South American

PCT11. HISPANIC OR LATINO BY SPECIFIC ORIGIN [31]—Con.

```
Total—Con.

Hispanic or Latino—Con.

Other Hispanic or Latino: (200 - 209, 250 - 259, 280 - 299)

Spaniard (200 - 209)

Spanish (282)

Spanish American (286)

All other Hispanic or Latino (250 - 259, 280-281, 283 - 285, 287 - 299)
```

PCT12. SEX BY AGE [209]

```
Universe: Total population
Total:

Male:

Under 1 year

1 year

2 years

3 years

4 years

5 years

.
.
.
.
99 years
100 to 104 years
105 to 109 years
110 years and over
Female:
(Repeat AGE)
```

PCT13. SEX BY AGE [49]

```
Universe: Population in households
Total:
 Male:
   Under 5 years
   5 to 9 years
    10 to 14 years
    15 to 17 years
    18 and 19 years
   20 years
    21 years
    22 to 24 years
   25 to 29 years
   30 to 34 years
    35 to 39 years
   40 to 44 years
    45 to 49 years
    50 to 54 years
    55 to 59 years
   60 and 61 years
   62 to 64 years
```

PCT13. SEX BY AGE [49]—Con.

Total—Con.
Male—Con.
65 and 66 years
67 to 69 years
70 to 74 years
75 to 79 years
80 to 84 years
85 years and over
Female:
(Repeat AGE)

PCT14. UNMARRIED-PARTNER HOUSEHOLDS BY SEX OF PARTNERS [7]

Universe: Households

Total:

Unmarried-partner households:

Male householder and male partner Male householder and female partner Female householder and female partner Female householder and male partner

All other households

PCT15. NONRELATIVES BY HOUSEHOLD TYPE [13]

Universe: Nonrelatives

Total:

In family households:

Roomer or boarder

Housemate or roommate

Unmarried partner

Foster child

Other nonrelatives

In nonfamily households:

(Repeat NONRELATIVES)

PCT16. GROUP QUARTERS POPULATION BY GROUP QUARTERS TYPE [52]

Universe: Population in group quarters

Total:

Institutionalized population (101-107, 201-209, 301-307, 400-410):

Correctional institutions (101-107):

Federal prisons and detention centers (101-102)

Halfway houses (105)

Local jails and other confinement facilities (including police lockups) (104)

Military disciplinary barracks (106)

State prisons (103)

Other types of correctional institutions (107)

Nursing homes (301-307)

Hospitals/wards, hospices, and schools for the handicapped (400-410):

Hospitals/wards and hospices for chronically ill (401-403):

Hospices or homes for chronically ill (403)

Military hospitals or wards for chronically ill (401)

Other hospitals or wards for chronically ill (402)

POPULATION SUBJECTS (SUMMARIZED TO CENSUS TRACT LEVEL)—Con. **PCT16. GROUP QUARTERS POPULATION BY GROUP QUARTERS TYPE [52]**—Con.

```
Total—Con.
 Institutionalized population (101-107, 201-209, 301-307, 400-410)—Con.
    Hospitals/wards, hospices, and schools for the handicapped (400-410)—Con.
      Hospitals or wards for drug/alcohol abuse (400)
      Mental (Psychiatric) hospitals or wards (404)
     Schools, hospitals, or wards for the mentally retarded (405)
     Schools, hospitals, or wards for the physically handicapped (406-408):
       Institutions for the deaf (406)
       Institutions for the blind (407)
        Orthopedic wards and institutions for the physically handicapped (408)
     Wards in general hospitals for patients who have no usual home elsewhere (409)
     Wards in military hospitals for patients who have no usual home elsewhere (410)
   Juvenile institutions (201-209):
      Long-term care (201-207):
        Homes for abused, dependent, and neglected children (201-203)
        Residential treatment centers for emotionally disturbed children (204)
        Training schools for juvenile delinquents (205-207)
      Short-term care, detention or diagnostic centers for delinquent children (208)
      Type of juvenile institution unknown (209)
 Noninstitutionalized population (501, 601-604, 701-706, 801-810, 900-906, 908-909, 911):
    College dormitories (includes college quarters off campus) (501)
    Military quarters (601-603):
     On base (601-602):
        Barracks, unaccompanied personnel housing (UPH), (Enlisted/Officer), and similar
         group living quarters for military personnel (601)
        Transient quarters for temporary residents (602)
      Military ships (603)
    Group homes (801-810):
      Homes or halfway houses for drug/alcohol abuse (801, 806)
     Homes for the mentally ill (802, 807)
     Homes for the mentally retarded (803, 808)
     Homes for the physically handicapped (804, 809)
      Other group homes (805, 810)
    Religious group quarters (906)
    Dormitories (901-903):
      Agriculture workers' dormitories on farms (901)
     Job Corps and vocational training facilities (903)
     Other workers' dormitories (902)
    Crews of maritime vessels (900)
    Other nonhousehold living situations (908)
    Other noninstitutional group quarters (604, 701-706, 904-905, 909, 911)
```

PCT17. GROUP QUARTERS POPULATION BY SEX BY AGE BY GROUP QUARTERS TYPE [75]

```
Universe: Population in group quarters
Total:
 Male:
    Under 18 years:
      Institutionalized population (101-107, 201-209, 301-307, 400-410):
        Correctional institutions (101-107)
        Nursing homes (301-307)
        Hospitals/wards and hospices for chronically ill (401-403)
        Mental (Psychiatric) hospitals or wards (404)
       Juvenile institutions (201-209)
        Other institutions (400, 405-410)
      Noninstitutionalized population (501, 601-604, 701-706, 801-810, 900-906, 908-909, 911):
        College dormitories (includes college quarters off campus) (501)
        Military quarters (601-603)
        Other noninstitutional group quarters (604, 701-706, 801-810, 900-906, 908-909, 911)
      18 to 64 years:
        (Repeat GROUP QUARTERS TYPE)
      65 years and over:
        (Repeat GROUP QUARTERS TYPE)
  Female:
    (Repeat AGE BY GROUP QUARTERS TYPE)
```

POPULATION SUBJECTS (REPEATED BY RACE/HISPANIC)

PCT12A. SEX BY AGE (WHITE ALONE) [209]

```
Universe: People who are White alone Total:

Male:

Under 1 year

1 year

2 years

3 years

4 years

5 years

.
.
.
99 years

100 to 104 years

105 to 109 years

110 years and over
Female:
(Repeat AGE)
```

PCT12B. SEX BY AGE (BLACK OR AFRICAN AMERICAN ALONE) [209]

Universe: People who are Black or African American alone Total:

Male:

Under 1 year

1 year

2 years

3 years

4 years

5 years

.
.
.
.
99 years

100 to 104 years

105 to 109 years

110 years and over

Female:
(Repeat AGE)

PCT12C. SEX BY AGE (AMERICAN INDIAN AND ALASKA NATIVE ALONE) [209]

Universe: People who are American Indian and Alaska Native alone Total:

Male: Under 1 year 1 year 2 years 3 years 4 years 5 years . . . 99 years 100 to 104 years 105 to 109 years 110 years and over Female: (Repeat AGE)

PCT12D. SEX BY AGE (ASIAN ALONE) [209]

```
Universe: People who are Asian alone Total:

Male:

Under 1 year

1 year

2 years

3 years

4 years
```

PCT12D. SEX BY AGE (ASIAN ALONE) [209]—Con.

PCT12E. SEX BY AGE (NATIVE HAWAIIAN AND OTHER PACIFIC ISLANDER ALONE) [209]

Universe: People who are Native Hawaiian and Other Pacific Islander alone Total:

```
Male:
Under 1 year
1 year
2 years
3 years
4 years
5 years
.
.
.
99 years
100 to 104 years
105 to 109 years
110 years and over
Female:
(Repeat AGE)
```

PCT12F. SEX BY AGE (SOME OTHER RACE ALONE) [209]

```
Universe: People who are Some other race alone Total:

Male:

Under 1 year

1 year

2 years
3 years
4 years
5 years
.
.
.
.
99 years
100 to 104 years
105 to 109 years
110 years and over
Female:
(Repeat AGE)
```

PCT12G. SEX BY AGE (TWO OR MORE RACES) [209]

```
Universe: People who are Two or more races
Total:

Male:

Under 1 year

1 year

2 years

3 years

4 years

5 years

.
.
.
.
99 years

100 to 104 years

105 to 109 years

110 years and over
Female:
(Repeat AGE)
```

PCT12H. SEX BY AGE (HISPANIC OR LATINO) [209]

```
Universe: People who are Hispanic or Latino
Total:

Male:

Under 1 year

1 year

2 years

3 years

4 years

5 years

.
.
.
.
99 years

100 to 104 years

105 to 109 years

110 years and over
Female:
(Repeat AGE)
```

PCT12I. SEX BY AGE (WHITE ALONE, NOT HISPANIC OR LATINO) [209]

```
Universe: People who are White alone, not Hispanic or Latino Total:

Male:

Under 1 year
1 year
2 years
3 years
```

4 years

POPULATION SUBJECTS (REPEATED BY RACE/HISPANIC)—Con. PCT12I. SEX BY AGE (WHITE ALONE, NOT HISPANIC OR LATINO) [209]—Con.

PCT12J. SEX BY AGE (BLACK OR AFRICAN AMERICAN ALONE, NOT HISPANIC OR LATINO) [209]

Universe: People who are Black or African American alone, not Hispanic or Latino Total:

```
Male:
Under 1 year
1 year
2 years
3 years
4 years
5 years
.
.
.
99 years
100 to 104 years
105 to 109 years
110 years and over
Female:
(Repeat AGE)
```

PCT12K. SEX BY AGE (AMERICAN INDIAN AND ALASKA NATIVE ALONE, NOT HISPANIC OR LATINO) [209]

Universe: People who are American Indian and Alaska Native alone, not Hispanic or Latino Total:

```
Male:
Under 1 year
1 year
2 years
3 years
4 years
5 years
.
.
.
99 years
100 to 104 years
105 to 109 years
110 years and over
Female:
(Repeat AGE)
```

PCT12L. SEX BY AGE (ASIAN ALONE, NOT HISPANIC OR LATINO) [209]

Universe: People who are Asian alone, not Hispanic or Latino Total:

Male:

Under 1 year

1 year

2 years

3 years

4 years

5 years

.
.
.
.
99 years

100 to 104 years

105 to 109 years

110 years and over

Female:
(Repeat AGE)

PCT12M. SEX BY AGE (NATIVE HAWAIIAN AND OTHER PACIFIC ISLANDER ALONE, NOT HISPANIC OR LATINO) [209]

Universe: People who are Native Hawaiian and Other Pacific Islander alone, not Hispanic or Latino

Total: Male: Unc

(Repeat AGE)

PCT12N. SEX BY AGE (SOME OTHER RACE ALONE, NOT HISPANIC OR LATINO) [209]

Universe: People who are Some other race alone, not Hispanic or Latino Total:

Male:

Under 1 year

1 year

2 years

3 years

4 years

PCT12N. SEX BY AGE (SOME OTHER RACE ALONE, NOT HISPANIC OR LATINO) [209]—Con.

PCT120. SEX BY AGE (TWO OR MORE RACES, NOT HISPANIC OR LATINO) [209]

```
Universe: People who are Two or more races, not Hispanic or Latino Total:
```

```
Male:
Under 1 year
1 year
2 years
3 years
4 years
5 years
.
.
.
99 years
100 to 104 years
105 to 109 years
110 years and over
Female:
(Repeat AGE)
```

PCT13A. SEX BY AGE (WHITE ALONE) [49]

```
Universe: People in households who are White alone
```

Total:

```
Male:
Under 5 years
5 to 9 years
10 to 14 years
15 to 17 years
18 and 19 years
20 years
21 years
22 to 24 years
25 to 29 years
30 to 34 years
35 to 39 years
```

40 to 44 years

PCT13A. SEX BY AGE (WHITE ALONE) [49]—Con.

```
Total—Con.

Male—Con.

45 to 49 years
50 to 54 years
55 to 59 years
60 and 61 years
62 to 64 years
65 and 66 years
67 to 69 years
70 to 74 years
75 to 79 years
80 to 84 years
85 years and over
Female:
(Repeat AGE)
```

PCT13B. SEX BY AGE (BLACK OR AFRICAN AMERICAN ALONE) [49]

Universe: People in households who are Black or African American alone Total:

Male:

Under 5 years 5 to 9 years 10 to 14 years 15 to 17 years 18 and 19 years 20 years 21 years 22 to 24 years 25 to 29 years 30 to 34 years 35 to 39 years 40 to 44 years 45 to 49 years 50 to 54 years 55 to 59 years 60 and 61 years 62 to 64 years 65 and 66 years 67 to 69 years 70 to 74 years 75 to 79 years 80 to 84 years 85 years and over Female:

(Repeat AGE)

PCT13C. SEX BY AGE (AMERICAN INDIAN AND ALASKA NATIVE ALONE) [49]

Universe: People in households who are American Indian and Alaska Native alone Total:

Male:

Under 5 years

5 to 9 years

10 to 14 years

15 to 17 years

18 and 19 years

20 years

21 years

22 to 24 years

25 to 29 years

30 to 34 years

35 to 39 years

40 to 44 years

45 to 49 years

50 to 54 years

55 to 59 years

60 and 61 years

62 to 64 years

65 and 66 years

67 to 69 years

70 to 74 years

75 to 79 years

80 to 84 years

85 years and over

Female:

(Repeat AGE)

PCT13D. SEX BY AGE (ASIAN ALONE) [49]

Universe: People in households who are Asian alone

Total:

Male:

Under 5 years

5 to 9 years

10 to 14 years

15 to 17 years

18 and 19 years

20 years

21 years

22 to 24 years

25 to 29 years

30 to 34 years

35 to 39 years

40 to 44 years

45 to 49 years 50 to 54 years

55 to 59 years

60 and 61 years

62 to 64 years

PCT13D. SEX BY AGE (ASIAN ALONE) [49]—Con.

```
Total—Con.
Male—Con.
65 and 66 years
67 to 69 years
70 to 74 years
75 to 79 years
80 to 84 years
85 years and over
Female:
(Repeat AGE)
```

PCT13E. SEX BY AGE (NATIVE HAWAIIAN AND OTHER PACIFIC ISLANDER ALONE) [49]

Universe: People in households who are Native Hawaiian and Other Pacific Islander alone Total:

Male: Under 5 years 5 to 9 years 10 to 14 years 15 to 17 years 18 and 19 years 20 years 21 years 22 to 24 years 25 to 29 years 30 to 34 years 35 to 39 years 40 to 44 years 45 to 49 years 50 to 54 years 55 to 59 years 60 and 61 years 62 to 64 years 65 and 66 years 67 to 69 years 70 to 74 years 75 to 79 years 80 to 84 years 85 years and over Female: (Repeat AGE)

PCT13F. SEX BY AGE (SOME OTHER RACE ALONE) [49]

Universe: People in households who are Some other race alone Total:

```
Male:
Under 5 years
5 to 9 years
10 to 14 years
15 to 17 years
18 and 19 years
20 years
21 years
```

PCT13F. SEX BY AGE (SOME OTHER RACE ALONE) [49]—Con.

```
Total—Con.
 Male—Con.
   22 to 24 years
   25 to 29 years
   30 to 34 years
   35 to 39 years
   40 to 44 years
   45 to 49 years
    50 to 54 years
   55 to 59 years
   60 and 61 years
   62 to 64 years
   65 and 66 years
   67 to 69 years
   70 to 74 years
    75 to 79 years
   80 to 84 years
    85 years and over
 Female:
   (Repeat AGE)
```

PCT13G. SEX BY AGE (TWO OR MORE RACES) [49]

Universe: People in households who are Two or more races Total:

Male: Under 5 years 5 to 9 years 10 to 14 years 15 to 17 years 18 and 19 years 20 years 21 years 22 to 24 years

25 to 29 years

30 to 34 years 35 to 39 years

40 to 44 years

45 to 49 years

50 to 54 years

55 to 59 years

60 and 61 years

62 to 64 years

65 and 66 years 67 to 69 years

70 to 74 years

75 to 79 years

80 to 84 years

85 years and over

Female:

(Repeat AGE)

PCT13H.SEX BY AGE (HISPANIC OR LATINO) [49]

Universe: People in households who are Hispanic or Latino Total:

Male:

Under 5 years 5 to 9 years

10 to 14 years

15 to 17 years

18 and 19 years

10 and 13 ye

20 years

21 years

22 to 24 years

25 to 29 years

30 to 34 years

35 to 39 years

40 to 44 years

45 to 49 years

50 to 54 years 55 to 59 years

60 and 61 years

62 to 64 years

02 to 04 years

65 and 66 years

67 to 69 years

70 to 74 years

75 to 79 years

80 to 84 years

85 years and over

Female:

(Repeat AGE)

PCT13I. SEX BY AGE (WHITE ALONE, NOT HISPANIC OR LATINO) [49]

Universe: People in households who are White alone, not Hispanic or Latino Total:

Male:

Under 5 years

5 to 9 years

10 to 14 years

15 to 17 years

18 and 19 years

20 years

21 years

22 to 24 years

25 to 29 years

30 to 34 years

35 to 39 years

40 to 44 years

45 to 49 years

50 to 54 years 55 to 59 years

33 to 33 years

60 and 61 years 62 to 64 years

PCT13I. SEX BY AGE (WHITE ALONE, NOT HISPANIC OR LATINO) [49]—Con.

Total—Con.

Male—Con.
65 and 66 years
67 to 69 years
70 to 74 years
75 to 79 years
80 to 84 years
85 years and over
Female:
(Repeat AGE)

PCT15A. NONRELATIVES BY HOUSEHOLD TYPE (WHITE ALONE) [13]

Universe: Nonrelatives who are White alone

Total:

In family households:

Roomer or boarder

Housemate or roommate

Unmarried partner

Foster child

Other nonrelatives

In nonfamily households:

(Repeat NONRELATIVES)

PCT15B. NONRELATIVES BY HOUSEHOLD TYPE (BLACK OR AFRICAN AMERICAN ALONE) [13]

Universe: Nonrelatives who are Black or African American alone

Total:

In family households:

Roomer or boarder

Housemate or roommate

Unmarried partner

Foster child

Other nonrelatives

In nonfamily households:

(Repeat NONRELATIVES)

PCT15C. NONRELATIVES BY HOUSEHOLD TYPE (AMERICAN INDIAN AND ALASKA NATIVE ALONE) [13]

Universe: Nonrelatives who are American Indian and Alaska Native alone Total:

In family households:

Roomer or boarder

Housemate or roommate

Unmarried partner

Foster child

Other nonrelatives

In nonfamily households:

(Repeat NONRELATIVES)

PCT15D. NONRELATIVES BY HOUSEHOLD TYPE (ASIAN ALONE) [13]

Universe: Nonrelatives who are Asian alone

Total:

In family households:

Roomer or boarder

Housemate or roommate

Unmarried partner

Foster child

Other nonrelatives

In nonfamily households:

(Repeat NONRELATIVES)

PCT15E. NONRELATIVES BY HOUSEHOLD TYPE (NATIVE HAWAIIAN AND OTHER PACIFIC ISLANDER ALONE) [13]

Universe: Nonrelatives who are Native Hawaiian and Other Pacific Islander alone Total:

In family households:

Roomer or boarder

Housemate or roommate

Unmarried partner

Foster child

Other nonrelatives

In nonfamily households:

(Repeat NONRELATIVES)

PCT15F. NONRELATIVES BY HOUSEHOLD TYPE (SOME OTHER RACE ALONE) [13]

Universe: Nonrelatives who are Some other race alone

Total:

In family households:

Roomer or boarder

Housemate or roommate

Unmarried partner

Foster child

Other nonrelatives

In nonfamily households:

(Repeat NONRELATIVES)

PCT15G. NONRELATIVES BY HOUSEHOLD TYPE (TWO OR MORE RACES) [13]

Universe: Nonrelatives who are Two or more races

Total:

In family households:

Roomer or boarder

Housemate or roommate

Unmarried partner

Foster child

Other nonrelatives

In nonfamily households:

(Repeat NONRELATIVES)

PCT15H. NONRELATIVES BY HOUSEHOLD TYPE (HISPANIC OR LATINO) [13]

Universe: Nonrelatives who are Hispanic or Latino Total: In family households: Roomer or boarder Housemate or roommate Unmarried partner

Foster child Other nonrelatives

In nonfamily households:

(Repeat NONRELATIVES)

PCT15I. NONRELATIVES BY HOUSEHOLD TYPE (WHITE ALONE, NOT HISPANIC OR **LATINO)** [13]

Universe: Nonrelatives who are White alone, not Hispanic or Latino Total:

In family households:

Roomer or boarder

Housemate or roommate

Unmarried partner

Foster child

Other nonrelatives

In nonfamily households:

(Repeat NONRELATIVES)

PCT17A. GROUP QUARTERS POPULATION BY SEX BY AGE BY GROUP QUARTERS TYPE (WHITE ALONE) [75]

Total: Male: Under 18 years: Institutionalized population (101-107, 201-209, 301-307, 400-410): Correctional institutions (101-107) Nursing homes (301-307)

Hospitals/wards and hospices for chronically ill (401-403)

Mental (Psychiatric) hospitals or wards (404)

Universe: Population in group quarters who are White alone

Juvenile institutions (201-209)

Other institutions (400, 405-410)

Noninstitutionalized population (501, 601-604, 701-706, 801-810, 900-906, 908-909, 911):

College dormitories (includes college quarters off campus) (501)

Military quarters (601-603)

Other noninstitutional group quarters (604, 701-706, 801-810, 900-906, 908-909, 911)

18 to 64 years:

(Repeat GROUP QUARTERS TYPE)

65 years and over:

(Repeat GROUP QUARTERS TYPE)

Female:

(Repeat AGE BY GROUP QUARTERS TYPE)

PCT17B. GROUP QUARTERS POPULATION BY SEX BY AGE BY GROUP QUARTERS TYPE (BLACK OR AFRICAN AMERICAN ALONE) [75]

```
Universe: Population in group quarters who are Black or African American alone
Total:
 Male:
    Under 18 years:
     Institutionalized population (101-107, 201-209, 301-307, 400-410):
        Correctional institutions (101-107)
        Nursing homes (301-307)
        Hospitals/wards and hospices for chronically ill (401-403)
        Mental (Psychiatric) hospitals or wards (404)
       Juvenile institutions (201-209)
        Other institutions (400, 405-410)
      Noninstitutionalized population (501, 601-604, 701-706, 801-810, 900-906, 908-909, 911):
        College dormitories (includes college quarters off campus) (501)
        Military quarters (601-603)
        Other noninstitutional group quarters (604, 701-706, 801-810, 900-906, 908-909, 911)
    18 to 64 years:
      (Repeat GROUP QUARTERS TYPE)
    65 years and over:
      (Repeat GROUP QUARTERS TYPE)
 Female:
    (Repeat AGE BY GROUP QUARTERS TYPE)
```

PCT17C. GROUP QUARTERS POPULATION BY SEX BY AGE BY GROUP QUARTERS TYPE (AMERICAN INDIAN AND ALASKA NATIVE ALONE) [75]

Universe: Population in group quarters who are American Indian and Alaska Native alone Total:

```
Male:
  Under 18 years:
    Institutionalized population (101-107, 201-209, 301-307, 400-410):
      Correctional institutions (101-107)
      Nursing homes (301-307)
      Hospitals/wards and hospices for chronically ill (401-403)
      Mental (Psychiatric) hospitals or wards (404)
     Juvenile institutions (201-209)
      Other institutions (400, 405-410)
    Noninstitutionalized population (501, 601-604, 701-706, 801-810, 900-906, 908-909, 911):
      College dormitories (includes college quarters off campus) (501)
      Military quarters (601-603)
      Other noninstitutional group quarters (604, 701-706, 801-810, 900-906, 908-909, 911)
  18 to 64 years:
    (Repeat GROUP QUARTERS TYPE)
  65 years and over:
    (Repeat GROUP QUARTERS TYPE)
Female:
    (Repeat AGE BY GROUP QUARTERS TYPE)
```

Summary Table Outlines

PCT17D. GROUP QUARTERS POPULATION BY SEX BY AGE BY GROUP QUARTERS TYPE (ASIAN ALONE) [75]

```
Universe: Population in group quarters who are Asian alone
Total:
 Male:
    Under 18 years:
     Institutionalized population (101-107, 201-209, 301-307, 400-410):
        Correctional institutions (101-107)
        Nursing homes (301-307)
        Hospitals/wards and hospices for chronically ill (401-403)
        Mental (Psychiatric) hospitals or wards (404)
       Juvenile institutions (201-209)
        Other institutions (400, 405-410)
      Noninstitutionalized population (501, 601-604, 701-706, 801-810, 900-906, 908-909, 911):
        College dormitories (includes college quarters off campus) (501)
        Military quarters (601-603)
        Other noninstitutional group quarters (604, 701-706, 801-810, 900-906, 908-909, 911)
    18 to 64 years:
      (Repeat GROUP QUARTERS TYPE)
    65 years and over:
     (Repeat GROUP QUARTERS TYPE)
 Female:
    (Repeat AGE BY GROUP QUARTERS TYPE)
```

PCT17E. GROUP QUARTERS POPULATION BY SEX BY AGE BY GROUP QUARTERS TYPE (NATIVE HAWAIIAN AND OTHER PACIFIC ISLANDER ALONE) [75]

```
Universe: Population in group quarters who are Native Hawaiian and Other Pacific Islander
alone
Total:
 Male:
    Under 18 years:
     Institutionalized population (101-107, 201-209, 301-307, 400-410):
        Correctional institutions (101-107)
        Nursing homes (301-307)
        Hospitals/wards and hospices for chronically ill (401-403)
        Mental (Psychiatric) hospitals or wards (404)
       Juvenile institutions (201-209)
        Other institutions (400, 405-410)
      Noninstitutionalized population (501, 601-604, 701-706, 801-810, 900-906, 908-909, 911):
        College dormitories (includes college quarters off campus) (501)
        Military quarters (601-603)
        Other noninstitutional group quarters (604, 701-706, 801-810, 900-906, 908-909, 911)
    18 to 64 years:
      (Repeat GROUP QUARTERS TYPE)
    65 years and over:
      (Repeat GROUP QUARTERS TYPE)
    (Repeat AGE BY GROUP QUARTERS TYPE)
```

PCT17F. GROUP QUARTERS POPULATION BY SEX BY AGE BY GROUP QUARTERS TYPE (SOME OTHER RACE ALONE) [75]

```
Universe: Population in group quarters who are Some other race alone
Total:
 Male:
    Under 18 years:
     Institutionalized population (101-107, 201-209, 301-307, 400-410):
        Correctional institutions (101-107)
        Nursing homes (301-307)
        Hospitals/wards and hospices for chronically ill (401-403)
        Mental (Psychiatric) hospitals or wards (404)
       Juvenile institutions (201-209)
        Other institutions (400, 405-410)
      Noninstitutionalized population (501, 601-604, 701-706, 801-810, 900-906, 908-909, 911):
        College dormitories (includes college quarters off campus) (501)
        Military quarters (601-603)
        Other noninstitutional group quarters (604, 701-706, 801-810, 900-906, 908-909, 911)
    18 to 64 years:
      (Repeat GROUP QUARTERS TYPE)
    65 years and over:
      (Repeat GROUP QUARTERS TYPE)
 Female:
    (Repeat AGE BY GROUP QUARTERS TYPE)
```

PCT17G. GROUP QUARTERS POPULATION BY SEX BY AGE BY GROUP QUARTERS TYPE (TWO OR MORE RACES) [75]

```
Universe: Population in group quarters who are Two or more races
Total:
 Male:
    Under 18 years:
     Institutionalized population (101-107, 201-209, 301-307, 400-410):
        Correctional institutions (101-107)
        Nursing homes (301-307)
        Hospitals/wards and hospices for chronically ill (401-403)
        Mental (Psychiatric) hospitals or wards (404)
       Juvenile institutions (201-209)
        Other institutions (400, 405-410)
      Noninstitutionalized population (501, 601-604, 701-706, 801-810, 900-906, 908-909, 911):
        College dormitories (includes college quarters off campus) (501)
        Military quarters (601-603)
        Other noninstitutional group quarters (604, 701-706, 801-810, 900-906, 908-909, 911)
    18 to 64 years:
      (Repeat GROUP QUARTERS TYPE)
    65 years and over:
     (Repeat GROUP QUARTERS TYPE)
  Female:
    (Repeat AGE BY GROUP QUARTERS TYPE)
```

6-87

Summary Table Outlines

PCT17H. GROUP QUARTERS POPULATION BY SEX BY AGE BY GROUP QUARTERS TYPE (HISPANIC OR LATINO) [75]

```
Universe: Population in group quarters who are Hispanic or Latino
Total:
 Male:
    Under 18 years:
     Institutionalized population (101-107, 201-209, 301-307, 400-410):
        Correctional institutions (101-107)
        Nursing homes (301-307)
        Hospitals/wards and hospices for chronically ill (401-403)
        Mental (Psychiatric) hospitals or wards (404)
       Juvenile institutions (201-209)
        Other institutions (400, 405-410)
      Noninstitutionalized population (501, 601-604, 701-706, 801-810, 900-906, 908-909, 911):
        College dormitories (includes college quarters off campus) (501)
        Military quarters (601-603)
        Other noninstitutional group quarters (604, 701-706, 801-810, 900-906, 908-909, 911)
    18 to 64 years:
      (Repeat GROUP QUARTERS TYPE)
    65 years and over:
      (Repeat GROUP QUARTERS TYPE)
 Female:
    (Repeat AGE BY GROUP QUARTERS TYPE)
```

PCT17I. GROUP QUARTERS POPULATION BY SEX BY AGE BY GROUP QUARTERS TYPE (WHITE ALONE, NOT HISPANIC OR LATINO) [75]

```
Universe: Population in group quarters who are White alone, not Hispanic or Latino
Total:
 Male:
    Under 18 years:
     Institutionalized population (101-107, 201-209, 301-307, 400-410):
        Correctional institutions (101-107)
        Nursing homes (301-307)
        Hospitals/wards and hospices for chronically ill (401-403)
        Mental (Psychiatric) hospitals or wards (404)
       Juvenile institutions (201-209)
        Other institutions (400, 405-410)
      Noninstitutionalized population (501, 601-604, 701-706, 801-810, 900-906, 908-909, 911):
        College dormitories (includes college quarters off campus) (501)
        Military quarters (601-603)
        Other noninstitutional group quarters (604, 701-706, 801-810, 900-906, 908-909, 911)
    18 to 64 years:
      (Repeat GROUP QUARTERS TYPE)
    65 years and over:
     (Repeat GROUP QUARTERS TYPE)
  Female:
    (Repeat AGE BY GROUP QUARTERS TYPE)
```

H1. HOUSING UNITS [1]

Universe: Housing units

Total

H2. URBAN AND RURAL [6] (FINAL NATIONAL FILE ONLY)

Universe: Housing units

Total: Urban:

> Inside urbanized areas Inside urban clusters

Rural

Not defined for this file

H3. OCCUPANCY STATUS [3]

Universe: Housing units

Total: Occupied Vacant

H4. TENURE [3]

Universe: Occupied housing units

Total:

Owner occupied Renter occupied

H5. VACANCY STATUS [7]

Universe: Vacant housing units

Total:

For rent For sale only

Rented or sold, not occupied

For seasonal, recreational, or occasional use

For migrant workers

Other vacant

H6. RACE OF HOUSEHOLDER [8]

Universe: Occupied housing units

Total:

Householder who is White alone

riouscholder who is writte alone

Householder who is Black or African American alone

Householder who is American Indian and Alaska Native alone

Householder who is Asian alone

Householder who is Native Hawaiian and Other Pacific Islander alone

Householder who is Some other race alone Householder who is Two or more races

H7. HISPANIC OR LATINO HOUSEHOLDER BY RACE OF HOUSEHOLDER [17]

Universe: Occupied housing units

Total:

Not Hispanic or Latino householder:

Householder who is White alone

Householder who is Black or African American alone

Householder who is American Indian and Alaska Native alone

Householder who is Asian alone

Householder who is Native Hawaiian and Other Pacific Islander alone

Householder who is Some other race alone Householder who is Two or more races

Hispanic or Latino householder:

(Repeat RACE)

H8. TOTAL RACES TALLIED FOR HOUSEHOLDERS [7]

Universe: Total races tallied for householders in occupied housing units

Total races tallied for householders:

White alone or in combination with one or more other races

Black or African American alone or in combination with one or more other races

American Indian and Alaska Native alone or in combination with one or more other races

Asian alone or in combination with one or more other races

Native Hawaiian and Other Pacific Islander alone or in combination with one or more other races

Some other race alone or in combination with one or more other races

H9. HISPANIC OR LATINO BY TOTAL RACES TALLIED FOR HOUSEHOLDERS [15]

Universe: Total races tallied for householders in occupied housing units

Total races tallied for householders:

Total races tallied for Not Hispanic or Latino householders:

White alone or in combination with one or more other races

Black or African American alone or in combination with one or more other races

American Indian and Alaska Native alone or in combination with one or more other races

Asian alone or in combination with one or more other races

Native Hawaiian and Other Pacific Islander alone or in combination with one or more other

races

Some other race alone or in combination with one or more other races

Total races tallied for Hispanic or Latino householders:

(Repeat RACES TALLIED)

H10. TOTAL POPULATION IN OCCUPIED HOUSING UNITS [1]

Universe: Population in occupied housing units

Total

H11. TOTAL POPULATION IN OCCUPIED HOUSING UNITS BY TENURE [3]

Universe: Population in occupied housing units Total population in occupied housing units:

Owner occupied Renter occupied

H12. AVERAGE HOUSEHOLD SIZE OF OCCUPIED HOUSING UNITS BY TENURE [3]

Universe: Occupied housing units

Average household size—

Total

Owner occupied Renter occupied

H13. HOUSEHOLD SIZE [8]

Universe: Occupied housing units

Total:

1-person household

2-person household

3-person household

4-person household

5-person household

6-person household

7-or-more person household

H14. TENURE BY RACE OF HOUSEHOLDER [17]

Universe: Occupied housing units

Total:

Owner occupied:

Householder who is White alone

Householder who is Black or African American alone

Householder who is American Indian and Alaska Native alone

Householder who is Asian alone

Householder who is Native Hawaiian and Other Pacific Islander alone

Householder who is Some other race alone Householder who is Two or more races

Renter occupied:

(Repeat RACE)

H15. TENURE BY HOUSEHOLD SIZE [17]

Universe: Occupied housing units

Total:

Owner occupied:

1-person household

2-person household

3-person household

4-person household 5-person household

6-person household

7-or-more person household

Renter occupied:

(Repeat HOUSEHOLD SIZE)

H16. TENURE BY AGE OF HOUSEHOLDER [19]

Universe: Occupied housing units

Total:

Owner occupied:

Householder 15 to 24 years

Householder 25 to 34 years

Householder 35 to 44 years

Householder 45 to 54 years

Householder 55 to 64 years

Householder 65 to 74 years

Householder 75 to 84 years

Householder 85 years and over

Renter occupied:

(Repeat AGE OF HOUSEHOLDER)

Summary Table Outlines 6–91

H17. TENURE BY HOUSEHOLD TYPE (INCLUDING LIVING ALONE) BY AGE OF HOUSEHOLDER [69]

Universe: Occupied housing units
Total:
Owner occupied:
Family households:

Married-couple family: Householder 15 to 34 years Householder 35 to 64 years Householder 65 years and over

Other family:

Male householder, no wife present: Householder 15 to 34 years Householder 35 to 64 years Householder 65 years and over

Female householder, no husband present:

Householder 15 to 34 years Householder 35 to 64 years Householder 65 years and over

Nonfamily households:

Male householder:

Living alone:

Householder 15 to 34 years Householder 35 to 64 years Householder 65 years and over

Not living alone:

Householder 15 to 34 years Householder 35 to 64 years Householder 65 years and over

Female householder:

Living alone:

Householder 15 to 34 years Householder 35 to 64 years Householder 65 years and over Not living alone:

Householder 15 to 34 years Householder 35 to 64 years Householder 65 years and over

Renter occupied:

(Repeat HOUSEHOLD TYPE AND AGE OF HOUSEHOLDER)

H18. OCCUPIED HOUSING UNITS SUBSTITUTED [3]

Universe: Occupied housing units

Total:

Substituted Not substituted

H19. IMPUTATION OF VACANCY STATUS [5]

Universe: Vacant housing units

Total:

Substituted Not substituted: Allocated Not allocated

H20. IMPUTATION OF TENURE [5]

Universe: Occupied housing units

Total:

Substituted Not substituted: Allocated Not allocated

HOUSING SUBJECTS (REPEATED BY RACE/HISPANIC)

H11A. TOTAL POPULATION IN OCCUPIED HOUSING UNITS BY TENURE (WHITE ALONE HOUSEHOLDER) [3]

Universe: Population in occupied housing units with a householder who is White alone Total population in occupied housing units:

Owner occupied Renter occupied

H11B. TOTAL POPULATION IN OCCUPIED HOUSING UNITS BY TENURE (BLACK OR AFRICAN AMERICAN ALONE HOUSEHOLDER) [3]

Universe: Population in occupied housing units with a householder who is Black or African American alone

Total population in occupied housing units:

Owner occupied Renter occupied

H11C. TOTAL POPULATION IN OCCUPIED HOUSING UNITS BY TENURE (AMERICAN INDIAN AND ALASKA NATIVE ALONE HOUSEHOLDER) [3]

Universe: Population in occupied housing units with a householder who is American Indian and Alaska Native alone

Total population in occupied housing units:

Owner occupied Renter occupied

H11D. TOTAL POPULATION IN OCCUPIED HOUSING UNITS BY TENURE (ASIAN ALONE HOUSEHOLDER) [3]

Universe: Population in occupied housing units with a householder who is Asian alone Total population in occupied housing units:

Owner occupied Renter occupied

H11E. TOTAL POPULATION IN OCCUPIED HOUSING UNITS BY TENURE (NATIVE HAWAIIAN AND OTHER PACIFIC ISLANDER ALONE HOUSEHOLDER) [3]

Universe: Population in occupied housing units with a householder who is Native Hawaiian and Other Pacific Islander alone

Total population in occupied housing units:

Owner occupied Renter occupied

H11F. TOTAL POPULATION IN OCCUPIED HOUSING UNITS BY TENURE (SOME OTHER RACE ALONE HOUSEHOLDER) [3]

Universe: Population in occupied housing units with a householder who is Some other race alone

Total population in occupied housing units:

Owner occupied Renter occupied

H11G. TOTAL POPULATION IN OCCUPIED HOUSING UNITS BY TENURE (TWO OR MORE RACES HOUSEHOLDER) [3]

Universe: Population in occupied housing units with a householder who is Two or more races Total population in occupied housing units:

Owner occupied Renter occupied

H11H. TOTAL POPULATION IN OCCUPIED HOUSING UNITS BY TENURE (HISPANIC OR LATINO HOUSEHOLDER) [3]

Universe: Population in occupied housing units with a householder who is Hispanic or Latino Total population in occupied housing units:

Owner occupied Renter occupied

H11I. TOTAL POPULATION IN OCCUPIED HOUSING UNITS BY TENURE (WHITE ALONE, NOT HISPANIC OR LATINO HOUSEHOLDER) [3]

Universe: Population in occupied housing units with a householder who is White alone, not Hispanic or Latino

Total population in occupied housing units:

Owner occupied Renter occupied

H12A. AVERAGE HOUSEHOLD SIZE OF OCCUPIED HOUSING UNITS BY TENURE (WHITE ALONE HOUSEHOLDER) [3]

Universe: Occupied housing units with a householder who is White alone Average household size—

Total

Owner occupied Renter occupied

H12B. AVERAGE HOUSEHOLD SIZE OF OCCUPIED HOUSING UNITS BY TENURE (BLACK OR AFRICAN AMERICAN ALONE HOUSEHOLDER) [3]

Universe: Occupied housing units with a householder who is Black or African American alone Average household size—

Total

Owner occupied Renter occupied

H12C. AVERAGE HOUSEHOLD SIZE OF OCCUPIED HOUSING UNITS BY TENURE (AMERICAN INDIAN AND ALASKA NATIVE ALONE HOUSEHOLDER) [3]

Universe: Occupied housing units with a householder who is American Indian and Alaska Native alone

Average household size-

Total

Owner occupied Renter occupied

H12D. AVERAGE HOUSEHOLD SIZE OF OCCUPIED HOUSING UNITS BY TENURE (ASIAN ALONE HOUSEHOLDER) [3]

Universe: Occupied housing units with a householder who is Asian alone

Average household size-

Total

Owner occupied Renter occupied

H12E. AVERAGE HOUSEHOLD SIZE OF OCCUPIED HOUSING UNITS BY TENURE (NATIVE HAWAIIAN AND OTHER PACIFIC ISLANDER ALONE HOUSEHOLDER) [3]

Universe: Occupied housing units with a householder who is Native Hawaiian and Other

Pacific Islander alone Average household size—

Total

Owner occupied Renter occupied

H12F. AVERAGE HOUSEHOLD SIZE OF OCCUPIED HOUSING UNITS BY TENURE (SOME OTHER RACE ALONE HOUSEHOLDER) [3]

Universe: Occupied housing units with a householder who is Some other race alone

Average household size-

Total

Owner occupied Renter occupied

H12G. AVERAGE HOUSEHOLD SIZE OF OCCUPIED HOUSING UNITS BY TENURE (TWO OR MORE RACES HOUSEHOLDER) [3]

Universe: Occupied housing units with a householder who is Two or more races

Average household size-

Total

Owner occupied Renter occupied

H12H. AVERAGE HOUSEHOLD SIZE OF OCCUPIED HOUSING UNITS BY TENURE (HISPANIC OR LATINO HOUSEHOLDER) [3]

Universe: Occupied housing units with a householder who is Hispanic or Latino

Average household size-

Total

Owner occupied Renter occupied

H12I. AVERAGE HOUSEHOLD SIZE OF OCCUPIED HOUSING UNITS BY TENURE (WHITE ALONE, NOT HISPANIC OR LATINO HOUSEHOLDER) [3]

Universe: Occupied housing units with a householder who is White alone, not Hispanic or Latino Average household size—

Total

Owner occupied Renter occupied

H15A. TENURE BY HOUSEHOLD SIZE (WHITE ALONE HOUSEHOLDER) [17]

Universe: Occupied housing units with a householder who is White alone Total:

Owner occupied:

1-person household

2-person household

3-person household

4-person household

5-person household

6-person household

7-or-more person household

Renter occupied:

(Repeat HOUSEHOLD SIZE)

H15B. TENURE BY HOUSEHOLD SIZE (BLACK OR AFRICAN AMERICAN ALONE HOUSEHOLDER) [17]

Universe: Occupied housing units with a householder who is Black or African American alone Total:

Owner occupied:

1-person household

2-person household

3-person household

4-person household

5-person household

6-person household

7-or-more person household

Renter occupied:

(Repeat HOUSEHOLD SIZE)

H15C. TENURE BY HOUSEHOLD SIZE (AMERICAN INDIAN AND ALASKA NATIVE ALONE HOUSEHOLDER) [17]

Universe: Occupied housing units with a householder who is American Indian and Alaska Native alone

Total:

Owner occupied:

1-person household

2-person household

3-person household

4-person household

5-person household 6-person household

7-or-more person household

Renter occupied:

(Repeat HOUSEHOLD SIZE)

H15D. TENURE BY HOUSEHOLD SIZE (ASIAN ALONE HOUSEHOLDER) [17]

Universe: Occupied housing units with a householder who is Asian alone Total:

Owner occupied:

1-person household

2-person household

3-person household

4-person household

5-person household

6-person household

7-or-more person household

Renter occupied:

(Repeat HOUSEHOLD SIZE)

H15E. TENURE BY HOUSEHOLD SIZE (NATIVE HAWAIIAN AND OTHER PACIFIC ISLANDER ALONE HOUSEHOLDER) [17]

Universe: Occupied housing units with a householder who is Native Hawaiian and Other Pacific Islander alone

Total:

Owner occupied:

1-person household

2-person household

3-person household

4-person household

5-person household

6-person household

7-or-more person household

Renter occupied:

(Repeat HOUSEHOLD SIZE)

H15F. TENURE BY HOUSEHOLD SIZE (SOME OTHER RACE ALONE HOUSEHOLDER) [17]

Universe: Occupied housing units with a householder who is Some other race alone Total:

Owner occupied:

1-person household

2-person household

3-person household

4-person household

5-person household

6-person household

7-or-more person household

Renter occupied:

(Repeat HOUSEHOLD SIZE)

H15G. TENURE BY HOUSEHOLD SIZE (TWO OR MORE RACES HOUSEHOLDER) [17]

Universe: Occupied housing units with a householder who is Two or more races Total:

Owner occupied:

1-person household

2-person household

3-person household

4-person household

H15G. TENURE BY HOUSEHOLD SIZE (TWO OR MORE RACES HOUSEHOLDER) [17]—Con.

Total—Con.

Owner occupied—Con.

5-person household

6-person household

7-or-more person household

Renter occupied:

(Repeat HOUSEHOLD SIZE)

H15H. TENURE BY HOUSEHOLD SIZE (HISPANIC OR LATINO HOUSEHOLDER) [17]

Universe: Occupied housing units with a householder who is Hispanic or Latino Total:

Owner occupied:

1-person household

2-person household

3-person household

4-person household

5-person household

6-person household

7-or-more person household

Renter occupied:

(Repeat HOUSEHOLD SIZE)

H15I. TENURE BY HOUSEHOLD SIZE (WHITE ALONE, NOT HISPANIC OR LATINO HOUSEHOLDER) [17]

Universe: Occupied housing units with a householder who is White alone, not Hispanic or Latino

Total:

Owner occupied:

1-person household

2-person household

3-person household

4-person household

5-person household

6-person household

7-or-more person household

Renter occupied:

(Repeat HOUSEHOLD SIZE)

H16A. TENURE BY AGE OF HOUSEHOLDER (WHITE ALONE HOUSEHOLDER) [19]

Universe: Occupied housing units with a householder who is White alone Total:

Owner occupied:

Householder 15 to 24 years

Householder 25 to 34 years

Householder 35 to 44 years

Householder 45 to 54 years

Householder 55 to 64 years

Householder 65 to 74 years

Householder 75 to 84 years

Householder 85 years and over

Renter occupied:

H16B. TENURE BY AGE OF HOUSEHOLDER (BLACK OR AFRICAN AMERICAN ALONE HOUSEHOLDER) [19]

Universe: Occupied housing units with a householder who is Black or African American alone Total:

Owner occupied:

Householder 15 to 24 years

Householder 25 to 34 years

Householder 35 to 44 years

Householder 45 to 54 years

Householder 55 to 64 years

Householder 65 to 74 years

Householder 75 to 84 years

Householder 85 years and over

Renter occupied:

(Repeat AGE OF HOUSEHOLDER)

H16C. TENURE BY AGE OF HOUSEHOLDER (AMERICAN INDIAN AND ALASKA NATIVE ALONE HOUSEHOLDER) [19]

Universe: Occupied housing units with a householder who is American Indian and Alaska Native alone

Total:

Owner occupied:

Householder 15 to 24 years

Householder 25 to 34 years

Householder 35 to 44 years

Householder 45 to 54 years

Householder 55 to 64 years

Householder 65 to 74 years

Householder 75 to 84 years

Householder 85 years and over

Renter occupied:

(Repeat AGE OF HOUSEHOLDER)

H16D. TENURE BY AGE OF HOUSEHOLDER (ASIAN ALONE HOUSEHOLDER) [19]

Universe: Occupied housing units with a householder who is Asian alone Total:

Owner occupied:

Householder 15 to 24 years

Householder 25 to 34 years

Householder 35 to 44 years

Householder 45 to 54 years

Householder 55 to 64 years

Householder 65 to 74 years

Householder 75 to 84 years

Householder 85 years and over

Renter occupied:

H16E. TENURE BY AGE OF HOUSEHOLDER (NATIVE HAWAIIAN AND OTHER PACIFIC ISLANDER ALONE HOUSEHOLDER) [19]

Universe: Occupied housing units with a householder who is Native Hawaiian and Other Pacific Islander alone

Total:

Owner occupied:

Householder 15 to 24 years Householder 25 to 34 years Householder 35 to 44 years Householder 45 to 54 years Householder 55 to 64 years

Householder 65 to 74 years

Householder 75 to 84 years

Householder 85 years and over

Renter occupied:

(Repeat AGE OF HOUSEHOLDER)

H16F. TENURE BY AGE OF HOUSEHOLDER (SOME OTHER RACE ALONE HOUSEHOLDER) [19]

Universe: Occupied housing units with a householder who is Some other race alone Total:

Owner occupied:

Householder 15 to 24 years

Householder 25 to 34 years

Householder 35 to 44 years

Householder 45 to 54 years

Householder 55 to 64 years

Householder 65 to 74 years

Householder 75 to 84 years

Householder 85 years and over

Renter occupied:

(Repeat AGE OF HOUSEHOLDER)

H16G. TENURE BY AGE OF HOUSEHOLDER (TWO OR MORE RACES HOUSEHOLDER) [19]

Universe: Occupied housing units with a householder who is Two or more races Total:

Owner occupied:

Householder 15 to 24 years

Householder 25 to 34 years

Householder 35 to 44 years

Householder 45 to 54 years

Householder 55 to 64 years

Householder 65 to 74 years

Householder 75 to 84 years

Householder 85 years and over

Renter occupied:

H16H. TENURE BY AGE OF HOUSEHOLDER (HISPANIC OR LATINO HOUSEHOLDER) [19]

Universe: Occupied housing units with a householder who is Hispanic or Latino Total:

Owner occupied:

Householder 15 to 24 years

Householder 25 to 34 years

Householder 35 to 44 years

Householder 45 to 54 years

Householder 55 to 64 years

Householder 65 to 74 years

Householder 75 to 84 years

Householder 85 years and over

Renter occupied:

(Repeat AGE OF HOUSEHOLDER)

H16I. TENURE BY AGE OF HOUSEHOLDER (WHITE ALONE, NOT HISPANIC OR LATINO 'HOUSEHOLDER) [19]

Universe: Occupied housing units with a householder who is White alone, not Hispanic or Latino Total:

Owner occupied:

Householder 15 to 24 years

Householder 25 to 34 years

Householder 35 to 44 years

Householder 45 to 54 years

Householder 55 to 64 years

Householder 65 to 74 years

Householder 75 to 84 years

Householder 85 years and over

Renter occupied:

Chapter 7. Data Dictionary

CONTENTS

| | Page |
|------------------------|------|
| Identification Section | |
| Record Codes | 7–1 |
| Geographic Area Codes | |
| Area Characteristics | |
| Special Area Codes | |
| Footnote Section | |
| Table (Matrix) Section | 7-25 |

IDENTIFICATION SECTION

| Field name | Data dictionary | | Starting | |
|------------|-----------------|------|----------|------|
| | reference name | size | position | type |

NOTE: The filling of codes and data attributes in the files is specific to summary level; not all fields are filled for every summary level. Where a code or attribute is specified, the actual value is assigned to the field except for the use of three special codes:

Assignment of codes of nine (9) indicates a balance record or that the entity or attribute does not exist for this record.

Assignment of pound signs (#) indicates that more than one value exists for this field and, thus, no specific value can be assigned.

Assignment of exclamation marks (!) indicates that this value has not yet been determined for this file.

Record Codes

| n ¹ | FILEID | 6 | 1 | A/N |
|----------------------|--|--|---|--|
| eviation (USPS) | STUSAB | 2 7 | | Α |
| Alaska | | | | |
| Alabama | | | | |
| Arkansas | | | | |
| American Samoa | | | | |
| Arizona | | | | |
| California | | | | |
| Colorado | | | | |
| Connecticut | | | | |
| District of Columbia | | | | |
| Delaware | | | | |
| Florida | | | | |
| Georgia | | | | |
| Guam | | | | |
| Hawaii | | | | |
| lowa | | | | |
| Idaho | | | | |
| Illinois | | | | |
| Indiana | | | | |
| Kansas | | | | |
| Kentucky | | | | |
| | Alabama Arkansas American Samoa Arizona California Colorado Connecticut District of Columbia Delaware Florida Georgia Guam Hawaii Iowa Idaho Illinois Indiana Kansas | eviation (USPS) Alaska Alabama Arkansas American Samoa Arizona California Colorado Connecticut District of Columbia Delaware Florida Georgia Guam Hawaii Iowa Idaho Illinois Indiana Kansas | Alaska Alabama Arkansas American Samoa Arizona California Colorado Connecticut District of Columbia Delaware Florida Georgia Guam Hawaii Iowa Idaho Illinois Indiana Kansas | mil FILEID 6 1 eviation (USPS) STUSAB 2 7 Alaska Alabama Arkansas American Samoa Arizona California Colorado Connecticut District of Columbia Delaware Florida Georgia Guam Hawaii lowa Idaho Illinois Indiana Kansas |

Data Dictionary 7–1

Record Codes—Con.

| LA | Louisiana | | | | |
|---|-------------------------------------|------------|---|----|-------|
| MA | Massachusetts | | | | |
| MD | Maryland | | | | |
| ME | Maine | | | | |
| MI | Michigan | | | | |
| MN | Minnesota | | | | |
| MP | Northern Mariana Islands | | | | |
| MO | Missioni | | | | |
| MS MT | Mississippi Montana | | | | |
| NC | North Carolina | | | | |
| ND | North Dakota | | | | |
| NE | Nebraska | | | | |
| NH | New Hampshire | | | | |
| NJ | New Jersey | | | | |
| NM | New Mexico | | | | |
| NV | Nevada | | | | |
| NY | New York | | | | |
| ОН | Ohio | | | | |
| OK | Oklahoma | | | | |
| OR | Oregon | | | | |
| PA | Pennsylvania | | | | |
| PR | Puerto Rico | | | | |
| RI | Rhode Island | | | | |
| SC SD | South Carolina South Dakota | | | | |
| TN | Tennessee | | | | |
| TX | Texas | | | | |
| US | United States | | | | |
| UT | Utah | | | | |
| VA | Virginia | | | | |
| VI | Virgin Islands of the United States | | | | |
| VT | Vermont | | | | |
| WA | Washington | | | | |
| WI | Wisconsin | | | | |
| WV | West Virginia | | | | |
| WY | Wyoming | | | | |
| Summary Leve | 2 2 | SUMLEV | 3 | 9 | N |
| Geographic Co | | GEOCOMP | 2 | 12 | A/N |
| Characteristic Iteration ⁴ | | CHARITER | 3 | 14 | A/N |
| | a characteristic iteration | CHARLET ER | 3 | | 7,411 |
| Characteristic Iteration File Sequence Number | | CIFSN | 2 | 17 | A/N |
| Logical Record | l Number ⁵ | LOGRECNO | 7 | 19 | N |
| Geographic . | Area Codes | | | | |
| - C | THE COMES | | | | |

Region⁶

- 1 Northeast 2 Midwest
- 3 South
- 4 West
- 9 Not in a region (Puerto Rico, American Samoa, Guam, Northern Mariana Islands, Virgin Islands of the United States)

REGION 1

7-2 **Data Dictionary**

26

A/N

Geographic Area Codes—Con.

Division⁶ DIVISION 1 27 A/N

- 0 Not in a division (Puerto Rico, American Samoa, Guam, Northern Mariana Islands, Virgin Islands of the United States)
- 1 New England
- 2 Middle Atlantic
- 3 East North Central
- 4 West North Central
- 5 South Atlantic
- 6 East South Central
- 7 West South Central
- 8 Mountain
- 9 Pacific

State (Census)⁶ STATECE 2 28 A/N

- 01 Northern Mariana Islands
- 03 American Samoa
- 04 Guam
- 06 Puerto Rico
- 07 Virgin Islands of the United States
- 11 Maine
- 12 New Hampshire
- 13 Vermont
- 14 Massachusetts
- 15 Rhode Island
- 16 Connecticut
- 21 New York
- 22 New Jersey
- 23 Pennsylvania
- 31 Ohio
- 32 Indiana
- 33 Illinois
- 34 Michigan
- 35 Wisconsin
- 41 Minnesota
- 42 Iowa
- 43 Missouri
- 44 North Dakota
- 45 South Dakota
- 46 Nebraska
- 47 Kansas
- 51 Delaware
- 52 Maryland
- 53 District of Columbia
- 54 Virginia
- 55 West Virginia
- 56 North Carolina
- 57 South Carolina
- 58 Georgia
- 59 Florida
- 61 Kentucky
- 62 Tennessee
- 63 Alabama
- 64 Mississippi
- 71 Arkansas

Data Dictionary 7–3

Geographic Area Codes—Con.

State (Census)⁶—Con.

- 72 Louisiana
- 73 Oklahoma
- 74 Texas
- 81 Montana
- 82 Idaho
- 83 Wyoming
- 84 Colorado
- 85 New Mexico
- 86 Arizona
- 87 Utah
- 88 Nevada
- 91 Washington
- 92 Oregon
- 93 California
- 94 Alaska
- 95 Hawaii

State (FIPS)6, 7

- 01 Alabama
 - 02 Alaska
 - 04 Arizona
 - 05 Arkansas
 - 06 California
 - 08 Colorado
 - 09 Connecticut
 - 10 Delaware
 - 11 District of Columbia
 - 12 Florida
 - 13 Georgia
 - 15 Hawaii
 - 16 Idaho
 - 17 Illinois
 - 18 Indiana
 - 19 Iowa
 - 20 Kansas
- 21 Kentucky
- 22 Louisiana
- 23 Maine
- 24 Maryland
- 25 Massachusetts
- 26 Michigan
- 27 Minnesota
- 28 Mississippi
- 29 Missouri
- 30 Montana
- 31 Nebraska
- 32 Nevada
- 33 New Hampshire
- 34 New Jersey
- 35 New Mexico
- 36 New York
- 37 North Carolina
- 38 North Dakota

7–4 Data Dictionary

STATE

2

30

A/N

Geographic Area Codes—Con.

State (FIPS)^{6, 7}—Con. 39 Ohio 40 Oklahoma 41 Oregon 42 Pennsylvania 44 Rhode Island 45 South Carolina 46 South Dakota 47 Tennessee 48 Texas 49 Utah 50 Vermont 51 Virginia 53 Washington 54 West Virginia 55 Wisconsin 56 Wyoming 60 American Samoa 66 Guam 69 Northern Mariana Islands

78 Virgin Islands of the United States

72 Puerto Rico

| County | 5 | COUNTY | 3 | 32 | A/N |
|--------|------------------------------------|------------|----|--------|-----|
| County | Size Code | COUNTYSC | 2 | 35 | A/N |
| | Not in universe | 200.11.130 | 33 | 7.9.14 | |
| 01 | 0 | | | | |
| 02 | 1 - 24 | | | | |
| 03 | 25 - 99 | | | | |
| 04 | 100 - 199 | | | | |
| 05 | 200 - 249 | | | | |
| 06 | 250 - 299 | | | | |
| 07 | 300 - 499 | | | | |
| 08 | 500 - 999 | | | | |
| 09 | 1,000 - 1,499 | | | | |
| 10 | 1,500 - 1,999 | | | | |
| 11 | 2,000 - 2,499 | | | | |
| 12 | 2,500 - 4,999 | | | | |
| 13 | 5,000 - 9,999 | | | | |
| 14 | 10,000 - 19,999 | | | | |
| 15 | 20,000 - 24,999 | | | | |
| 16 | 25,000 - 49,999 | | | | |
| 17 | 50,000 - 99,999 | | | | |
| 18 | 100,000 - 249,999 | | | | |
| 19 | 250,000 - 499,999 | | | | |
| 20 | 500,000 - 999,999 | | | | |
| 21 | 1,000,000 - 2,499,999 | | | | |
| 22 | 2,500,000 - 4,999,999 | | | | |
| 23 | 5,000,000 or more | | | | |
| County | Subdivision (FIPS) ^{6, 7} | COUSUB | 5 | 37 | A/N |

Data Dictionary 7–5

FIPS County Subdivision Class Code⁷

- COUSUBCC 2 42 A/N
- C2 Incorporated place that also serves as a minor civil division (MCD) equivalent because, although the place is coextensive with an MCD, the Census Bureau, in agreement with state officials, does not recognize that MCD for presenting statistical data since the MCD cannot provide governmental services (lowa and Ohio only).
- C5 Incorporated place that also serves as a minor civil division (MCD) equivalent because it is not part of any MCD or a county subdivision classified as Z5.
- C7 Incorporated place that is an independent city; that is, it also serves as a county equivalent because it is not part of any county, and a minor civil division (MCD) equivalent because it is not part of any MCD.
- T1 Governmentally active minor civil division (MCD) that is not coextensive with an incorporated place.
- T5 Governmentally active minor civil division (MCD) that is coextensive with an incorporated place.
- T9 Minor civil division (MCD) whose government is inactive.
- Z1 Minor civil division (MCD) that cannot provide general-purpose governmental services.
- American Indian reservation and/or off-reservation trust land area that also serves as a primary division of a county or statistically equivalent area.
- 23 Unorganized territory identified by the Census Bureau as a minor civil division (MCD) equivalent for presenting statistical data.
- Z5 Census county division (CCD), census subarea (Alaska only), or census subdistrict (U.S. Virgin Islands only).
- 27 Incorporated place that the Census Bureau treats as a minor civil division (MCD) equivalent because it is not in any MCD or is coextensive with a legally established but nonfunctioning MCD that the Census Bureau does not recognize for statistical data presentation purposes, AND is located in a state or county whose MCDs cannot provide governmental services (lowa, Louisiana, Nebraska, and North Carolina only).
- Z9 Pseudo-minor civil division (MCD) that consists of water area not assigned to any legal MCD.

County Subdivision Size Code

COUSUBSC 2 44 A/N

U.S. Census Bureau, Census 2000

- 00 Not in universe
- 01 0
- 02 1 24
- 03 25 99
- 04 100 199
- 05 200 249
- 06 250 299
- 07 300 499
- 08 500 999
- 09 1,000 1,499
- 10 1,500 1,999
- 11 2,000 2,499
- 12 2,500 4,999
- 13 5,000 9,999
- 14 10,000 19,999
- 15 20,000 24,999
- 16 25,000 49,999

7–6 Data Dictionary

County Subdivision Size Code—Con.

- 17 50,000 99,999
- 18 100,000 249,999
- 19 250,000 499,999
- 20 500,000 999,999
- 21 1.000.000 2.499.999
- 22 2,500,000 4,999,999
- 23 5,000,000 or more

Place (FIPS)^{6, 7}

PLACE

5

46

A/N

FIPS Place Class Code⁷

PLACECC

2

51

A/N

- C1 Incorporated place that is governmentally active, is not related to an Alaska Native village statistical area (ANVSA), and does not serve as a minor civil division (MCD) equivalent.
- C2 Incorporated place that also serves as a minor civil division (MCD) equivalent because, although the place is coextensive with an MCD, the Census Bureau, in agreement with state officials, does not recognize that MCD for presenting statistical data since the MCD cannot provide governmental services (lowa and Ohio only).
- C5 Incorporated place that also serves as a minor civil division (MCD) equivalent because it is not part of any MCD or a county subdivision classified as Z5.
- C6 Incorporated place that coincides with or approximates an Alaska Native village statistical area (ANVSA).
- C7 Incorporated place that is an independent city; that is, it also serves as a county equivalent because it is not part of any county, and a minor civil division (MCD) equivalent because it is not part of any MCD.
- C8 The portion ("balance") of a consolidated city that excludes the separately incorporated place(s) within that jurisdiction.
- C9 Incorporated place whose government is operationally inactive or is not included in any other "C" subclass.
- M2 Military or U.S. Coast Guard installation (or part of an installation) that serves as a census designated place (CDP).
- U1 Census designated place (CDP) with a name that is commonly recognized for the populated area and designated as a populated space by the U.S. Geological Survey (USGS).
- U2 Census designated place (CDP) with a name that is not commonly recognized for the populated area (e.g., a combination of the names of two or three commonly recognized communities, or a name that identifies the location of the CDP in relation to an adjacent incorporated place).
- U9 Census designated place (CDP) that coincides with or approximates an Alaska Native village statistical area (ANVSA).

Note: Place class code is set at both the place-county level and for the whole place and could vary if a place is in multiple counties. The place class code describes the portion of the place within a county in all summary levels except: 160, 372, 375, 382, 391, 460, 461, and 531; for those excepted summary levels, the place description describes the entire place entity. The different place class codes only can occur in Iowa, Nebraska, and Ohio.

Place Description Code PLACEDC 1

0 Legal entity has no area classified as a central place of an urban area or central city of a metropolitan area (MA).

53

A/N

- 1 Legal entity has all of its area classified as a central place of an urban area and as a central city of a metropolitan area (MA).
- 2 Legal entity has part of its area classified as a central place of an urban area and all of its area classified as a central city of a metropolitan area (MA).
- 3 Legal entity has no area classified as a central place of an urban area and all of its area classified as a central city of a metropolitan area (MA).
- 4 Legal entity has all of its area classified as a central place of an urban area and part of its area classified as a central city of a metropolitan area (MA).
- 5 Legal entity has part of its area classified as a central place of an urban area and part of its area classified as a central city of a metropolitan area (MA).
- 6 Legal entity has no area classified as a central place of an urban area and part of its area classified as a central city of a metropolitan area (MA).
- 7 Legal entity has all of its area classified as a central place of an urban area and no area classified as a central city of a metropolitan area (MA).
- 8 Legal entity has part of its area classified as a central place of an urban area and no area classified as a central city of a metropolitan area (MA).
- 9 Entity is a "false" entity and not applicable for a place description.
- A Statistical entity has no area classified as a central place of an urban area or central city of a metropolitan area (MA).
- B Statistical entity has all of its area classified as a central place of an urban area and as a central city of a metropolitan area (MA).
- C Statistical entity has part of its area classified as a central place of an urban area and all of its area classified as a central city of a metropolitan area (MA).
- D Statistical entity has no area classified as a central place of an urban area and all of its area classified as a central city of a metropolitan area (MA).
- E Statistical entity has all of its area classified as a central place of an urban area and part of its area classified as a central city of a metropolitan area (MA).
- F Statistical entity has part of its area classified as a central place of an urban area and part of its area classified as a central city of a metropolitan area (MA).
- G Statistical entity has no area classified as a central place of an urban area and part of its area classified as a central city of a metropolitan area (MA).
- H Statistical entity has all of its area classified as a central place of an urban area and no area classified as a central city of a metropolitan area (MA).
- I Statistical entity has part of its area classified as a central place of an urban area and no area classified as a central city of a metropolitan area (MA).

Note: Place description code is set at both the place-county level and for the whole place and could vary if a place is in multiple counties. The place description code describes the portion of the place within a county in all summary levels except: 160, 372, 375, 382, 391, 460, 461, and 531; for those excepted summary levels, the place description describes the entire place entity.

7–8 Data Dictionary

| Geograp | hic | Aros | Codo | Con |
|---------|-----|------|-------|--------|
| Geograp | nic | Area | Codes | s—con. |

| Place Size Code | PLACESC | 2 | 54 | A/N |
|--|----------|---|----|-----|
| 00 Not in universe | | | | |
| 01 0 | | | | |
| 02 1 - 24 | | | | |
| 03 25 - 99 04 100 - 199 | | | | |
| 05 200 - 249 | | | | |
| 06 250 - 299 | | | | |
| 07 300 - 499 | | | | |
| 08 500 - 999 | | | | |
| 09 1,000 - 1,499 | | | | |
| 10 1,500 - 1,999 | | | | |
| 11 2,000 - 2,499 12 2,500 - 4,999 | | | | |
| 13 5,000 - 9,999 | | | | |
| 14 10,000 - 19,999 | | | | |
| 15 20,000 - 24,999 | | | | |
| 16 25,000 - 49,999 | | | | |
| 17 50,000 - 99,999 | | | | |
| 18 100,000 - 249,999 19 250,000 - 499,999 | | | | |
| 20 500,000 - 999,999 | | | | |
| 21 1,000,000 - 2,499,999 | | | | |
| 22 2,500,000 - 4,999,999 | | | | |
| 23 5,000,000 or more | | | | |
| Census Tract ⁶ | TRACT | 6 | 56 | A/N |
| Block Group ⁶ | BLKGRP | 1 | 62 | A/N |
| Block ⁶ | BLOCK | 4 | 63 | A/N |
| Internal Use Code ⁸ | IUC | 2 | 67 | A/N |
| Consolidated City (FIPS) ^{6, 7} | CONCIT | 5 | 69 | A/N |
| 03436 Athens-Clarke County, Georgia | | | | |
| 04200 Augusta-Richmond County, Georgia | | | | |
| 11397 Butte-Silver Bow, Montana 19000 Columbus, Georgia | | | | |
| 36003 Indianapolis, Indiana | | | | |
| 47515 Milford, Connecticut | | | | |
| 52006 Nashville-Davidson, Tennessee | | | | |
| FIPS Consolidated City Class Code ^{6, 7} | CONCITCC | 2 | 74 | A/N |
| C3 Consolidated city | | | | , |
| Consolidated City Size Code | CONCITSC | 2 | 76 | A/N |
| 00 Not in universe | | | | |
| 01 0 | | | | |
| 02 1 - 24 | | | | |
| 03 25 - 99 04 100 - 199 | | | | |
| 05 200 - 249 | | | | |
| 06 250 - 299 | | | | |
| 07 300 - 499 | | | | |
| 08 500 - 999 | | | | |
| 09 1,000 - 1,499 | | | | |
| 10 1,500 - 1,999 | | | | |

Consolidated City Size Code-Con.

- 11 2,000 2,499
- 12 2,500 4,999
- 13 5,000 9,999
- 14 10,000 19,999
- 15 20,000 24,999
- 16 25,000 49,999
- 17 50,000 99,999
- 18 100,000 249,999
- 19 250,000 499,999
- 20 500,000 999,999
- 21 1,000,000 2,499,999
- 22 2,500,000 4,999,999
- 23 5,000,000 or more

| American Indian Area/Alaska Native Area/Hawaiian Home Land (Census) ^{6, 9} | AIANHH | 4 | 78 | A/N |
|---|----------|---|----|-----|
| American Indian Area/Alaska Native Area/Hawaiian Home Land (FIPS) ^{6, 7, 9, 10} | AIANHHFP | 5 | 82 | A/N |
| FIPS American Indian Area/Alaska Native | AIANHHCC | 2 | 87 | A/N |

- D1 Federally recognized American Indian reservation that has associated off-reservation trust land.
- D2 Federally recognized American Indian reservation that does not have associated offreservation trust lands.
- D3 Federally recognized American Indian off-reservation trust land area without any associated reservation.
- D4 State recognized American Indian reservation.
- D6 Statistical entity identified for a federally recognized American Indian tribe that does not have a reservation or identified off-reservation trust land. Specifically, a tribal designated statistical area (TDSA) or Oklahoma tribal statistical area (OTSA) but excluding Alaska Native village statistical areas (ANVSAs).
- D9 State designated American Indian statistical area (SDAISA).
- Alaska Native village statistical area (ANVSA) that does not coincide with or approximate an incorporated place or a census designated place (CDP).
- E2 Alaska Native village statistical area (ANVSA) that coincides with or approximates a census designated place (CDP).
- E6 Alaska Native village statistical area (ANVSA) that coincides with or approximates an incorporated place.
- F1 Hawaiian home land, an area established by the Hawaiian Homes Commission Act of 1921 providing for lands held in trust by the State of Hawaii for the benefit of Native Hawaiians.

American Indian Trust Land/Hawaiian Home Land AIHHTLI 1 89 A/N Indicator9

- R American Indian reservation (federal and state) only, Oklahoma tribal statistical area (OTSA), tribal designated statistical area (TDSA), and state designated American Indian statistical area (SDAISA)
- T Off-reservation trust land
- H Hawaiian home land
- M American Indian reservation with associated off-reservation trust land
- 9 Not an American Indian area

7–10 Data Dictionary

| Geographic Area Codes—Con. | | | | |
|--|---------|---|-----|-----|
| American Indian Tribal Subdivision (Census) ⁶ | AITSCE | 3 | 90 | A/N |
| American Indian Tribal Subdivision (FIPS) ^{6, 7, 10} | AITS | 5 | 93 | A/N |
| FIPS American Indian Tribal Subdivision Class Code ⁷ D7 American Indian Tribal Subdivision | AITSCC | 2 | 98 | A/N |
| Alaska Native Regional Corporation (FIPS) ^{6, 7} 00590 Ahtna 01570 Aleut 03950 Arctic Slope 06370 Bering Straits 09040 Bristol Bay 09800 Calista 14410 Chugach 17140 Cook Inlet 20010 Doyon 41640 Koniag 52120 NANA 67940 Sealaska | ANRC | 5 | 100 | A/N |
| FIPS Alaska Native Regional Corporation Class Code ⁷ E7 Alaska Native Regional Corporation | ANRCCC | 2 | 105 | A/N |
| Metropolitan Statistical Area/Consolidated Metropolitan Statistical Area ⁶ | MSACMSA | 4 | 107 | A/N |
| MSA/CMSA Size Code 00 Not in universe 01 0 02 1 - 24 03 25 - 99 04 100 - 199 05 200 - 249 06 250 - 299 07 300 - 499 08 500 - 999 09 1,000 - 1,499 10 1,500 - 1,999 11 2,000 - 2,499 12 2,500 - 4,999 13 5,000 - 9,999 14 10,000 - 19,999 15 20,000 - 24,999 16 25,000 - 49,999 17 50,000 - 99,999 18 100,000 - 249,999 19 250,000 - 499,999 20 500,000 - 999,999 21 1,000,000 - 2,499,999 22 2,500,000 - 4,999,999 23 5,000,000 or more | MASC | 2 | | A/N |
| Consolidated Metropolitan Statistical Area ⁶ | CMSA | 2 | 113 | A/N |

| Geographic Area Codes—Con. | | | | |
|--|----------------|---------|-----|-----|
| Metropolitan Area Central City Indicator Y Yes, designated or within a central city of a me N No, not designated or within a central city of a 9 Area is not in metropolitan area | | 1 ea | 115 | A/N |
| Primary Metropolitan Statistical Area ⁶ | PMSA | 4 | 116 | A/N |
| New England County Metropolitan Area | NECMA | 4 | 120 | A/N |
| New England County Metropolitan Area Central City Indicator Y Yes, designated or within a central city of a Ne N No, not designated or within a central city of a 9 Area is not in New England county metropolita | New England co | | | |
| New England County Metropolitan Area Size Code | NECMASC | 2 | 125 | A/N |
| Extended Place Indicator ⁶ Y Extended city N Not an extended city | EXI | 1 | 127 | A/N |
| Urban Area ⁶ | UA | 5 | 128 | A/N |
| Urban Area Size Code 00 Not in universe 01 0 02 1 - 24 03 25 - 99 04 100 - 199 05 200 - 249 06 250 - 299 07 300 - 499 08 500 - 999 09 1,000 - 1,499 10 1,500 - 1,999 11 2,000 - 2,499 12 2,500 - 4,999 13 5,000 - 9,999 14 10,000 - 19,999 15 20,000 - 24,999 16 25,000 - 49,999 17 50,000 - 99,999 18 100,000 - 249,999 19 250,000 - 499,999 20 500,000 - 999,999 21 1,000,000 - 2,499,999 22 2,500,000 - 4,999,999 23 5,000,000 or more | UASC | 2 | 133 | A/N |
| Urban Area Type U Urbanized area C Urban cluster 9 Not in an urban area | UATYPE | 1 | 135 | A/N |
| Urban/Rural ⁶ U Wholly urban R Wholly rural M Mixed (partially urban and rural) | UR | 1 | 136 | A/N |

7–12 Data Dictionary

| Geograi | hic | Area | Codes- | –Con |
|---------|-------|-------|--------|----------------|
| Geograi | JIIIC | Al Ca | Coues- | - COII. |

| Congressional District (106th) ⁶ | CD106 | 2 | 137 | A/N |
|---|-------|---|-----|-----|
| Congressional District (108th) ⁶ | CD108 | 2 | 139 | A/N |
| Congressional District (109th) ⁶ | CD109 | 2 | 141 | A/N |
| Congressional District (110th) ⁶ | CD110 | 2 | 143 | A/N |

- 01–52 The actual congressional district number
- On Applies to states whose representative is elected "at large"; i.e., the state has only one representative in the United States House of Representatives
- 98 Applies to areas that have an "at large" nonvoting delegate or resident commissioner in the United States House of Representatives
- 99 Applies to areas that have no representation in the United States House of Representa-

| tives | | | , oop. c | |
|---|----------|----|----------|-----|
| State Legislative District (Upper Chamber) ^{6, 11} | SLDU | 3 | 145 | A/N |
| State Legislative District (Lower Chamber) ^{6, 11} | SLDL | 3 | 148 | A/N |
| Voting District ^{6, 12} | VTD | 6 | 151 | A/N |
| Voting District Indicator A Actual voting district P Pseudo-voting district Blank voting districts not defined for this county | VTDI | 1 | 157 | A/N |
| ZIP Code Tabulation Area (3 digit) ⁶ | ZCTA3 | 3 | 158 | A/N |
| ZIP Code Tabulation Area (5 digit) ⁶ | ZCTA5 | 5 | 161 | A/N |
| Subbarrio (FIPS) ^{6, 7} | SUBMCD | 5 | 166 | A/N |
| FIPS Subbarrio Class Code ⁷ Z6 Subbarrio in Puerto Rico. | SUBMCDCC | 2 | 171 | A/N |
| Area Characteristics | | | | |
| Area (Land) ¹³ | AREALAND | 14 | 173 | A/N |
| Area (Water) ¹⁴ | AREAWATR | 14 | 187 | A/N |
| Area Name-Legal/Statistical Area Description (LSAD) Term-Part Indicator ¹⁵ | NAME | 90 | 201 | A/N |

- Functional Status Code FUNCSTAT 1

 A Active government providing primary general-purpose functions.
 - B Active government that is partially consolidated with another government but with separate officials providing primary general-purpose functions.

291

A/N

- C Active government that is consolidated with another government that has the same officials providing primary general-purpose functions. Functional status C is assigned to the nonprimary entity.
- E Active government providing special-purpose functions.
- F Fictitious entity created to fill the Census Bureau's geographic hierarchy that is coextensive or nearly so with another governmental unit.
- G Active government that is fiscally or administratively subordinate to another unit of government that provides primary general-purpose functions; not classified as a government by the Census Bureau's Governments Division.
- I Inactive governmental unit that has the power to provide primary general-purpose functions.
- N Nonfunctioning legal entity.
- S Statistical entity.
- T State recognized American Indian tribe.

| Area Characteristics—Con. | | | | |
|--|----------|----|-----|-----|
| Geographic Change User Note Indicator Y Geographic change user note exists for this er N No geographic change user note exists for thi | | 1 | 292 | A/N |
| Population Count (100%) ¹⁶ | POP100 | 9 | 293 | A/N |
| Housing Unit Count (100%) ¹⁷ | HU100 | 9 | 302 | A/N |
| Internal Point (Latitude) ¹⁸ | INTPTLAT | 9 | 311 | A/N |
| Internal Point (Longitude) ¹⁹ | INTPTLON | 10 | 320 | A/N |
| Legal/Statistical Area Description Code ²⁰ | LSADC | 2 | 330 | A/N |
| Part Flag W Not a Part P Part | PARTFLAG | 1 | 332 | A/N |
| Special Area Codes | | | | |
| School District (Elementary) | SDELM | 5 | 333 | A/N |
| School District (Secondary) | SDSEC | 5 | 338 | A/N |
| School District (Unified) | SDUNI | 5 | 343 | A/N |
| Traffic Analysis Zone | TAZ | 6 | 348 | A/N |
| Oregon Urban Growth Area | UGA | 5 | 354 | A/N |
| Public Use Microdata Area - 5% File ⁶ | PUMA5 | 5 | 359 | A/N |
| Public Use Microdata Area - 1% File ⁶ | PUMA1 | 5 | 364 | A/N |
| Reserved | RESERVE2 | 15 | 369 | A/N |
| Metropolitan Area Central City | MACC | 5 | 384 | A/N |
| Urban Area Central Place | UACP | 5 | 389 | A/N |
| Reserved | RESERVED | 7 | 394 | A/N |

7–14 Data Dictionary

FOOTNOTE SECTION

1. A unique, six-character identifier for each file series. File identification codes are as follows:

```
"uPL" Census 2000 Redistricting Data (Public Law 94-171) Summary File
```

"uRHLSF" Race and Hispanic or Latino Summary File

"uSF1" SF 1 summary files for 52 states

"uSF1A" SF 1 Advance National file

"uSF1F" SF 1 Final National file

"SF2" SF 2 summary files for 52 states

"SF2A" SF 2 Advance National file

"SF2F" SF 2 Final National file

"SF3" SF 3 summary files for 52 states

"SF3A" SF 3 Advance National file

"SF3F" SF 3 Final National file
"SF4" SF 4 summary files for 52 states

"uSLD_H" State Legislative District Summary File (100-Percent)

"uSLD_S" State Legislative District Summary File (Sample)

See How to Use This File for further information.

- 2. Identifies the geographic level for which the data matrices on the summary file have been summarized. The summary level sequence chart describes the hierarchical arrangement of the specified geographic areas with other geographic areas, if any. The summary level must be used in combination with the geographic area codes to identify a specific geographic area (for example, summary level 050 and a specific county code must be used together to locate the data for a particular county). See How to Use This File for further information.
- 3. Indicates an iteration (repetition), for the specified summary level, of the data matrices on the summary file for the geographic components listed in the Geographic Component field. See How to Use This File for further information.

Geographic Component Codes

- 00 Not a geographic component
- 01 Urban
- 02 Urban—in central place of urban area
- 03 Urban-not in central place of urban area
- 04 Urban-in urbanized area
- 05 Urban—in urbanized area of 5,000,000 or more population
- 06 Urban—in urbanized area of 2,500,000 to 4,999,999 population
- 07 Urban—in urbanized area of 1,000,000 to 2,499,999 population
- 08 Urban—in urbanized area of 500,000 to 999,999 population
- 09 Urban—in urbanized area of 250,000 to 499,999 population
- 10 Urban—in urbanized area of 100,000 to 249,999 population
- 11 Urban—in urbanized area of 50,000 to 99,999 population
- 12 Urban—in urbanized area—in central place of urbanized area
- 13 Urban—in urbanized area of 5,000,000 or more population—in central place of urbanized area
- 14 Urban—in urbanized area of 2,500,000 to 4,999,999 population—in central place of urbanized area
- 15 Urban—in urbanized area of 1,000,000 to 2,499,999 population—in central place of urbanized area
- 16 Urban—in urbanized area of 500,000 to 999,999 population—in central place of urbanized area
- 17 Urban—in urbanized area of 250,000 to 499,999 population—in central place of urbanized area
- 18 Urban—in urbanized area of 100,000 to 249,999 population—in central place of urbanized area
- 19 Urban—in urbanized area of 50,000 to 99,999 population—in central place of urbanized
- 20 Urban—in urbanized area—not in central place of urbanized area

Geographic Component Codes—Con.

- 21 Urban—in urbanized area of 5,000,000 or more population—not in central place of urbanized area
- 22 Urban—in urbanized area of 2,500,000 to 4,999,999 population—not in central place of urbanized area
- 23 Urban—in urbanized area of 1,000,000 to 2,499,999 population—not in central place of urbanized area
- 24 Urban—in urbanized area of 500,000 to 999,999 population—not in central place of urbanized area
- 25 Urban—in urbanized area of 250,000 to 499,999 population—not in central place of urbanized area
- 26 Urban—in urbanized area of 100,000 to 249,999 population—not in central place of urbanized area
- 27 Urban—in urbanized area of 50,000 to 99,999 population—not in central place of urbanized area
- 28 Urban-in urban cluster
- 29 Urban—in urban cluster of 25,000 to 49,999 population
- 30 Urban—in urban cluster of 10,000 to 24,999 population
- 31 Urban—in urban cluster of 5,000 to 9,999 population
- 32 Urban—in urban cluster of 2,500 to 4,999 population
- 33 Urban—in urban cluster—inside central place
- 34 Urban—in urban cluster of 25,000 to 49,999 population—inside central place
- 35 Urban—in urban cluster of 10,000 to 24,999 population—inside central place
- 36 Urban—in urban cluster of 5,000 to 9,999 population—inside central place
- 37 Urban—in urban cluster of 2,500 to 4,999 population—inside central place
- 38 Urban—in urban cluster—not in central place
- 39 Urban—in urban cluster of 25,000 to 49,999 population—not in central place
- 40 Urban—in urban cluster of 10,000 to 24,999 population—not in central place
- 41 Urban—in urban cluster of 5,000 to 9,999 population—not in central place
- 42 Urban—in urban cluster of 2,500 to 4,999 population—not in central place
- 43 Rural
- 44 Rural—place
- 45 Rural—place of 2,500 or more population
- 46 Rural—place of 1,000 to 2,499 population
- 47 Rural—place of less than 1,000 population
- 48 Rural—not in place
- 49 Rural—farm
- 50 Urban portion of extended city
- 51 Rural portion of extended city
- 52 In metropolitan statistical area (MSA)/consolidated metropolitan statistical area (CMSA)
- 53 In metropolitan statistical area (MSA)/consolidated metropolitan statistical area (CMSA) of 5,000,000 or more population
- 54 In metropolitan statistical area (MSA)/consolidated metropolitan statistical area (CMSA) of 2,500,000 to 4,999,999 population
- 55 In metropolitan statistical area (MSA)/consolidated metropolitan statistical area (CMSA) of 1,000,000 to 2,499,999 population
- 56 In metropolitan statistical area (MSA)/consolidated metropolitan statistical area (CMSA) of 500,000 to 999,999 population
- 57 In metropolitan statistical area (MSA)/consolidated metropolitan statistical area (CMSA) of 250,000 to 499,999 population
- 58 In metropolitan statistical area (MSA)/consolidated metropolitan statistical area (CMSA) of 100,000 to 249,999 population
- 59 In metropolitan statistical area (MSA)/consolidated metropolitan statistical area (CMSA) of 50,000 to 99,999 population
- 60 In metropolitan statistical area (MSA)/consolidated metropolitan statistical area (CMSA)—urban

7–16 Data Dictionary

Geographic Component Codes—Con.

- 61 In metropolitan statistical area (MSA)/consolidated metropolitan statistical area (CMSA) urban—in urbanized area
- 62 In metropolitan statistical area (MSA)/consolidated metropolitan statistical area (CMSA) urban—in urban cluster
- 63 In metropolitan statistical area (MSA)/consolidated metropolitan statistical area (CMSA)—
- 64 In metropolitan statistical area (MSA)/consolidated metropolitan statistical area (CMSA)—in MSA/CMSA central city
- 65 In metropolitan statistical area (MSA)/consolidated metropolitan statistical area (CMSA) of 5,000,000 or more population—in MSA/CMSA central city
- 66 In metropolitan statistical area (MSA)/consolidated metropolitan statistical area (CMSA) of 2,500,000 to 4,999,999 population—in MSA/CMSA central city
- 67 In metropolitan statistical area (MSA)/consolidated metropolitan statistical area (CMSA) of 1,000,000 to 2,499,999 population—in MSA/CMSA central city
- 68 In metropolitan statistical area (MSA)/consolidated metropolitan statistical area (CMSA) of 500,000 to 999,999 population—in MSA/CMSA central city
- 69 In metropolitan statistical area (MSA)/consolidated metropolitan statistical area (CMSA) of 250,000 to 499,999 population—in MSA/CMSA central city
- 70 In metropolitan statistical area (MSA)/consolidated metropolitan statistical area (CMSA) of 100,000 to 249,999 population—in MSA/CMSA central city
- 71 In metropolitan statistical area (MSA)/consolidated metropolitan statistical area (CMSA) of 50,000 to 99,999 population—in MSA/CMSA central city
- 72 In metropolitan statistical area (MSA)/consolidated metropolitan statistical area (CMSA) not in MSA/CMSA central city
- 73 In metropolitan statistical area (MSA)/consolidated metropolitan statistical area (CMSA) of 5,000,000 or more population—not in MSA/CMSA central city
- 74 In metropolitan statistical area (MSA)/consolidated metropolitan statistical area (CMSA) of 2,500,000 to 4,999,999 population—not in MSA/CMSA central city
- 75 In metropolitan statistical area (MSA)/consolidated metropolitan statistical area (CMSA) of 1,000,000 to 2,499,999 population—not in MSA/CMSA central city
- 76 In metropolitan statistical area (MSA)/consolidated metropolitan statistical area (CMSA) of 500,000 to 999,999 population—not in MSA/CMSA central city
- 77 In metropolitan statistical area (MSA)/consolidated metropolitan statistical area (CMSA) of 250,000 to 499,999 population—not in MSA/CMSA central city
- 78 In metropolitan statistical area (MSA)/consolidated metropolitan statistical area (CMSA) of 100,000 to 249,999 population—not in MSA/CMSA central city
- 79 In metropolitan statistical area (MSA)/consolidated metropolitan statistical area (CMSA) of 50,000 to 99,999 population—not in MSA/CMSA central city
- 80 In metropolitan statistical area (MSA)/consolidated metropolitan statistical area (CMSA)—not in MSA/CMSA central city—urban
- 81 In metropolitan statistical area (MSA)/consolidated metropolitan statistical area (CMSA) not in MSA/CMSA central city—urban—in urbanized area
- 82 In metropolitan statistical area (MSA)/consolidated metropolitan statistical area (CMSA) not in MSA/CMSA central city—urban—in urban cluster
- 83 In metropolitan statistical area (MSA)/consolidated metropolitan statistical area (CMSA) not in MSA/CMSA central city—rural
- 84 Not in metropolitan statistical area (MSA)/consolidated metropolitan statistical area (CMSA)
- 85 Not in metropolitan statistical area (MSA)/consolidated metropolitan statistical area (CMSA)—urban
- 86 Not in metropolitan statistical area (MSA)/consolidated metropolitan statistical area (CMSA)—urban—inside urbanized area
- 87 Not in metropolitan statistical area (MSA)/consolidated metropolitan statistical area (CMSA)—urban—inside urban cluster
- 88 Not in metropolitan statistical area (MSA)/consolidated metropolitan statistical area (CMSA)—rural
- 89 American Indian reservation and trust land—Federal Tribe
- 90 American Indian reservation and trust land—State Tribe
- 91 Oklahoma Tribal Statistical Area

Geographic Component Codes-Con.

- 92 Tribal Designated Statistical Area
- 93 Alaska Native Village Statistical Area
- 94 State Designated American Indian Statistical Area
- 95 Hawaiian Home Land
- 96 In New England County Metropolitan Area
- 97 In New England County Metropolitan Area—in central city
- 98 In New England County Metropolitan Area—not in central city
- 4. Indicates an iteration (repetition), for the specified summary level, of the data matrices on the summary file for a population or housing characteristic. These iteration fields apply to SF 2 and SF 4 only. See How to Use This File (Chapter 2) for further information.
- 5. The logical record is the complete record for a geographic entity defined by the summary level, but exclusive of the characteristic iteration. A logical record may have one or more parts (or segments). Each logical record has an assigned sequential integer number within the file. See How to Use This File for further information.
- 6. See Appendix A, Census 2000 Geographic Terms and Concepts, for definition of this field.
- 7. Federal Information Processing Standards (FIPS) codes are standards and guidelines that are issued by National Institute of Standards and Technology (NIST) for use in computer systems within the federal government. There are several standards used in Census 2000 data presentation. The Census Bureau maintains the following standards:
 - FIPS 5, Codes for the identification of the states, the District of Columbia, and the Outlying Areas of the United States, and associated areas
 - FIPS 6, Counties and equivalent entities of the United States, its possessions, and associated areas
 - FIPS 9, Congressional Districts of the United States

The Office of Management and Budget (OMB) maintains:

FIPS 8, Metropolitan Areas (Including MSAs, CMSAs, PMSAs, and NECMAs)

The United States Geological Survey (USGS) maintains:

FIPS 55, Guideline: Codes for Named Populated Places, Primary County Divisions, and Other Locational Entities of the United States, Puerto Rico, and the Outlying Areas

General information about FIPS can be found on the Internet at:

http://geonames.usgs.gov/

The actual codes assigned to the many FIPS 55 entities can be found at: http://geonames.usgs.gov/fips55.html

- 8. Codes in unspecified arrangement for U.S. Census Bureau use.
- 9. For summary levels 256, 257, 258, 259, 289, 291, 292, 293, and 294, the Census Bureau only creates records for federally recognized American Indian reservation and/or off-reservation trust land entities, as appropriate for the summary level. No records are created for state reservations, statistical American Indian and Alaska Native areas, and Hawaiian home lands.
- 10. Federal Information Processing Standards (FIPS) 55 codes are assigned by state. Because American Indian areas can exist in more than one state, multiple FIPS 55 codes exist for the entity. In National products, American Indian areas in multiple states will show a FIPS 55 code of ##### indicating that multiple FIPS codes exist for this entity.
- 11. State legislative district codes can have one to three characters including special characters of dashes, slashes, and periods. If the code contains less than three characters, the field is right-justified with leading blanks.

7–18 Data Dictionary

- 12. Voting district codes can have one to six characters including special characters of dashes, slashes, and periods. If the code contains less than six characters, the field is right-justified with leading blanks
- 13. Land area measurement in square meters. The accuracy of the area measurement is limited by the inaccuracy inherent in the mapping of the various boundary features in the TIGER® file. Land area includes intermittent water and glaciers, which appear on census maps and in the TIGER file as hydrographic features. Square miles can be derived by dividing square meters by 2,589,988. See Appendix A, Census 2000 Geographic Terms and Concepts, for definition of this field if it is applicable to this file.
- 14. Water area measurement in square meters. The accuracy of the area measurement is limited by the inaccuracy inherent in the mapping of the various boundary features in the TIGER File. Water area excludes intermittent water and glaciers, which are treated as land even though they appear on census maps and in the TIGER File as hydrographic features. Square miles can be derived by dividing square meters by 2589988. See Appendix A, Census 2000 Geographic Terms and Concepts, for definition of this field if it is applicable to this file.
- 15. Name of the lowest-level entity represented by the summary level. In addition to the name of the entity, the name field contains the legal/statistical area description (LSAD) when appropriate, and sometimes contains the state abbreviation. For legal entities, the name is the one reported to the U.S. Census Bureau in the Boundary and Annexation Survey or by other appropriate sources. For statistical entities, the name is determined by the Office of Management and Budget for metropolitan areas. For other areas, the name is determined by the local officials, usually in cooperation with the U.S. Census Bureau.
 - When the summary level represents only part of the area specified in the name, the name usually will have "(pt.)" appended to the name/code terminology to designate that this entry for the entity represents only a part of the total entity.
- 16. The total number of persons enumerated in the specified summary level as determined in the 100-percent processing.
- 17. The total number of housing units enumerated in the specified summary level as determined in the 100-percent processing.
- 18. Latitude in degrees, to six decimal places, of a point within the geographic area represented by the summary level. The decimal point is implied on the file. The character immediately preceding the first digit of the latitude of an internal point identifies the direction (hemisphere): a plus sign (+) indicates the Northern Hemisphere; a minus sign (-) indicates the Southern Hemisphere. See Appendix A, Census 2000 Geographic Terms and Concepts, for definition of this field if it is applicable to this file.
- 19. Longitude in degrees, to six decimal places, of a point with the geographic area represented by the summary level. The decimal point is implied on the file. The character immediately preceding the first digit of the longitude of an internal point identifies the direction (hemisphere): a plus sign (+) indicates the Eastern Hemisphere; a minus sign (-) indicates the Western Hemisphere. A point on the 180th meridian is assigned to the Western Hemisphere (-180000000). See Appendix A, Census 2000 Geographic Terms and Concepts, for definition of this field if it is applicable to this file.
- 20. Legal/Statistical Area Description Codes
 - 00 (none)—nation; no description is appended to the name of the entity.
 - 01 (none)—state or state equivalent; no description is appended to the name of the entity.
 - O3 City and Borough—Legal county equivalent in Alaska; "City and Borough" is appended to the name of the entity.
 - 04 Borough—Legal county equivalent in Alaska; "Borough" is appended to the name of the entity.

Legal/Statistical Area Description Codes—Con.

- O5 Census area—Statistical county equivalent in Alaska; "Census Area" is appended to the name of the entity.
- 06 County—Legal county in 48 states; "County" is appended to the name of the entity.
- District—Legal county equivalent in American Samoa; "District" is appended to the name of the entity.
- 08 Independent city—legal county equivalent in Maryland, Missouri, and Virginia; "city" is appended to the name of the entity.
- 09 (none)—Independent city that is a legal county equivalent in Nevada; no description is appended to the name of the entity.
- 10 Island—Legal county equivalent in the Virgin Islands (U.S.); "Island" is appended to the name of the entity.
- 11 (none)—Legal county equivalent in American Samoa; "Island" is part of the name and is not appended to the name of the entity.
- 12 Municipality—Legal county equivalent in Alaska and the Northern Mariana Islands; "Municipality" is appended to the name of the entity.
- 13 Municipio—Legal county equivalent in Puerto Rico; "Municipio" is appended to the name of the entity.
- 14 (none)—Legal county equivalent, used at county level for District of Columbia and Guam; no description is appended to the name of the entity.
- 15 Parish—Legal county equivalent in Louisiana; "Parish" is appended to the name of the entity.
- 19 Reservation—Legal county subdivision equivalent in Maine and New York (coextensive with all or part of an American Indian reservation); "Reservation" is appended to the name of the entity.
- 20 Barrio—Legal county subdivision in Puerto Rico; "barrio" is appended to the name of the entity.
- Borough—legal county subdivision in New York; legal county subdivision equivalent in New Jersey and Pennsylvania; "borough" is appended to the name of the entity.
- 22 CCD—Census county divisions are statistical area county subdivision equivalents in 21 states; "CCD" is appended to the name of the entity.
- 23 Census subarea—Statistical area county subdivision equivalent in Alaska; "census subarea" is appended to the name of the entity.
- 24 Census subdistrict—legal county subdivision equivalent in the Virgin Islands (U.S.); "subdistrict" is appended to the name of the entity.
- 25 City—Legal county subdivision equivalent in 20 states and the District of Columbia; "city" is appended to the name of the entity.
- 26 County—Legal county subdivision in American Samoa; "county" is appended to the name of the entity.
- 27 District—Legal county subdivision in Pennsylvania, Virginia, West Virginia, Guam, and the Northern Mariana Islands; "district" is appended to the name of the entity. The description may refer to an election, magisterial, municipal, or road district.
- 28 (none)—Legal county subdivision in Louisiana, Maryland, Mississippi, Virginia, West Virginia, and the Northern Mariana Islands; "District" is part of the name and is not appended to the name of the entity. The description may refer to an assessment, election, magisterial, supervisor's, parish governing authority, or municipal district.
- Precinct—Legal county subdivision in Illinois and Nebraska; "precinct" is appended to the name of the entity. The description refers to an election precinct.
- 30 (none)—Legal county subdivision in Illinois and Nebraska. "Precinct" is part of the name and is not appended to the name of the entity. The description refers to an election precinct.
- 31 Gore—Legal county subdivision in Maine and Vermont; "gore" is appended to the name of the entity.
- 32 Grant—Legal county subdivision in New Hampshire and Vermont; "grant" is appended to the name of the entity.
- 33 Independent city—Legal county subdivision equivalent in Maryland, Missouri, and Virginia; "city" is appended to the name of the entity.
- 34 (none)—Independent city that is a legal county subdivision equivalent in Nevada. "City" is part of the name and is not appended to the name of the entity.
- 35 (none)—Legal county subdivision in American Samoa; "Island" is part of the name and is not appended to the name of the entity.

7–20 Data Dictionary

Legal/Statistical Area Description Codes—Con.

- 36 Location—Legal county subdivision in New Hampshire; "location" is appended to the name of the entity.
- (none)—Legal county subdivision equivalent for Arlington County, Virginia; no description is appended to the name of the entity.
- Plantation—Legal county subdivision in Maine: "plantation" is appended to the name of the entity.
- 40 (none)—Legal county subdivision not defined; no description is appended to the name of the entity.
- 41 Barrio-pueblo—Legal county subdivision in Puerto Rico; "barrio-pueblo" is appended to the name of the entity.
- Purchase—Legal county subdivision in New Hampshire; "purchase" is appended to the 42 name of the entity.
- Town—Legal county subdivision in eight states, legal county subdivision equivalent in New Jersey, North Carolina, Pennsylvania, and South Dakota. The description "town" is 43 appended to the name of the entity.
- Township—Legal county subdivision in 16 states; "township" is appended to the name of the entity.
- (none)—Legal county subdivision in Kansas, Minnesota, Nebraska, and North Carolina; "Township" is part of the name and is not appended to the name of the entity.
- 46 Unorganized territory—statistical area county subdivision in ten states; "UT" is appended to the name of the entity.
- 47 Village—Legal county subdivision equivalent in New Jersey, Ohio, South Dakota, and Wisconsin; "village" is appended to the name of the entity.
- 49 Charter township—Legal county subdivision in Michigan; "charter township" is appended to the name of the entity.
- 51 Subbarrio—Sub-MCD in Puerto Rico; "subbarrio" is appended to the name of the entity.
- 53 City and Borough-Incorporated place in Alaska; "city and borough" is appended to the name of the entity.
- 54 Municipality—Incorporated place in Alaska; "municipality" is appended to the name of the entity.
- Comunidad—statistical area place in Puerto Rico; "comunidad" is appended to the name of the entity.
- 56 Borough—Incorporated place in Connecticut, New Jersey, and Pennsylvania; "borough" is appended to the name of the entity.
- CDP—Census designated places (CDPs) are statistical area places in all 50 states, Guam, Northern Mariana Islands, and the Virgin Islands (U.S.); "CDP" is appended to the name of
- 58 City-Incorporated place in 49 states (not Hawaii) and the District of Columbia; "city" is appended to the name of the entity.
- (none)—Incorporated place having no legal description in three states; place equivalent in five states. Some places have a unique description, no description, or description included with the name, as follows:

Athens-Clarke County (balance) (Georgia): "Unified Government of Athens-Clarke County'

Augusta-Richmond County (balance) (Georgia): (no description appended)

Anaconda-Deer Lodge County (Montana): incorporated municipality

Butte-Silver Bow (balance) (Montana): (no description appended)

Carson City, Nevada: (no description appended)

Columbus city (balance) (Georgia)

Indianapolis city (balance) (Indiana): (no description appended)

Lexington-Fayette (Kentucky): Urban County Government Nashville and Davidson County (balance) (Tennessee): "Metropolitan Government of Nashville and Davidson County

- 60 Town—Incorporated place in 30 states and the Virgin Islands (U.S.); "town" is appended to the name of the entity.
- Village—Incorporated place in 20 states and traditional place in American Samoa; "village" is appended to the name of the entity.
- Zona urbana—Statistical area place in Puerto Rico; "zona urbana" is appended to the name of the entity.
- City—Consolidated city in Connecticut, Georgia, and Indiana; "city" is appended to the name of the entity.

Data Dictionary 7 - 21

Legal/Statistical Area Description Codes—Con.

66 (none)—Some consolidated cities have unique descriptions or no descriptions, as follows:

Athens-Clarke County (Georgia): "Unified Government of Athens-Clarke County" Augusta-Richmond County (Georgia): (no description appended)
Butte-Silver Bow (Montana): (no description appended)
Nashville-Davidson (Tennessee): "Metropolitan Government of Nashville and Davidson County"

- 68 Region—Census region; "Region" is appended to the name of the entity.
- 69 Division—Census division; "Division" is appended to the name of the entity.
- 70 Urban growth area (UGA)—Only in Oregon; "urban growth area" is appended to the name of the entity.
- 71 CMSA—Consolidated metropolitan statistical area; "CMSA" is appended to the name of the entity.
- 72 MSA—Metropolitan statistical area; "MSA" is appended to the name of the entity.
- 73 PMSA—Primary metropolitan statistical area; "PMSA" is appended to the name of the entity.
- 74 NECMA—New England county metropolitan area; "NECMA" is appended to the name of the entity.
- 75 Urbanized area (UA); "Urbanized Area" is appended to the name of the entity.
- 76 Urban cluster (UC); "Urban Cluster" is appended to the name of the entity.
- 77 Alaska Native Regional Corporation (ANRC); "Alaska Native Regional Corporation" is appended to the name of the entity.
- 78 Hawaiian home land; "Home Land" is appended to the name of the entity.
- 79 Alaska Native village statistical area (ANVSA); "ANVSA" is appended to the name of the entity.
- 80 Tribal designated statistical area (TDSA); "TDSA" is appended to the name of the entity.
- 81 Colony—American Indian reservation; "Colony" is appended to the name of the entity.
- 82 Community—American Indian reservation; "Community" is appended to the name of the entity.
- 83 Joint use area—American Indian reservation equivalent; "joint use area" is appended to the name of the entity.
- 84 Pueblo—American Indian reservation; "Pueblo" is appended to the name of the entity.
- 85 Rancheria—American Indian reservation; "Rancheria" is appended to the name of the entity.
- 86 Reservation—American Indian reservation; "Reservation" is appended to the name of the entity.
- 87 Reserve—American Indian reservation; "Reserve" is appended to the name of the entity.
- 88 Oklahoma tribal statistical area (OTSA); "OTSA" is appended to the name of the entity.
- 89 Trust land only entity—American Indian reservation equivalent; "Trust Land" is appended to the name of the entity.
- 90 Joint use area OTSA—Joint use area of Oklahoma tribal statistical area (OTSA); "joint use OTSA" is appended to the name of the entity.
- 91 Ranch—American Indian reservation; "Ranch" is appended to the name of the entity.
- 92 State designated American Indian statistical area (SDAISA); "SDAISA" is appended to the name of the entity.
- 93 Indian village—American Indian reservation; "Indian Village" is appended to the name of the entity.
- 94 Village—American Indian reservation; "Village" is appended to the name of the entity.
- 95 Indian community—American Indian reservation; "Indian Community" is appended to the name of the entity.
- T1 (none)—American Indian tribal subdivision; "Area" is part of the name and is not appended to the name of the entity.
- T2 Chapter—American Indian tribal subdivision; "Chapter" is appended to the name of the entity.
- T3 Community—American Indian tribal subdivision; "Community" is appended to the name of the entity.
- T4 District—American Indian tribal subdivision; "District" is appended to the name of the entity.

7–22 Data Dictionary

Legal/Statistical Area Description Codes—Con.

- T5 (none)—American Indian tribal subdivision; "District" is part of the name and is not appended to the name of the entity.
- T6 Segment—American Indian tribal subdivision; "Segment" is appended to the name of the entity.
- T7 Tract—American Indian tribal subdivision; "Tract" is appended to the name of the entity.
- T8 Agency—American Indian tribal subdivision; "Agency" is appended to the name of the entity.
- T9 Parcel—American Indian tribal subdivision; "Parcel" is appended to the name of the entity.
- TO Precinct—American Indian tribal subdivision; "Precinct" is appended to the name of the entity.
- U1 Region—American Indian tribal subdivision; "Region" is appended to the name of the
- U2 Township—American Indian tribal subdivision; "Township" is appended to the name of the entity.
- U3 Village—American Indian tribal subdivision; "Village" is appended to the name of the entity.
- C1 Congressional district; "Congressional District (at Large)" is appended to the name of the entity.
- C2 Congressional district; "Congressional District" is appended to the name of the entity.
- C3 Congressional district; "Resident Commissioner District (at Large)" is appended to the name of the entity.
- C4 Congressional district; "Delegate District (at Large)" is appended to the name of the entity.
- C5 Congressional district; "No Representative" is appended to the name of the entity.
- LL State legislative district—lower chamber; "State House District" is prefixed to the name of the entity. No legislative districts exist in the following states/state equivalents: District of Columbia and Nebraska.
- LU State legislative district—upper chamber; "State Senate District" is prefixed to the name of the entity.
- VO (none)—Descriptions, such as "Precinct" and "Voting District," are part of the name and are not prefixed or appended to the name of the entity. 2000 voting districts are not available in the following states/state equivalents: California, Florida, Kentucky, Montana, North Dakota, Ohio, Oregon, Wisconsin, and the Island Areas.
- V1 Voting district; "Voting District" is prefixed to the name of the entity. 2000 voting districts are not available in the following states/state equivalents: California, Florida, Kentucky, Montana, North Dakota, Ohio, Oregon, Wisconsin and the Island Areas.
- V2 Voting district; "Voting District" is appended to the name of the entity. 2000 voting districts are not available in the following states/state equivalents: California, Florida, Kentucky, Montana, North Dakota, Ohio, Oregon, Wisconsin, and the Island Areas.
- P1 (none)—1% public-use microdata file; no description is appended to the name of the entity.
- P5 (none)—5% public-use microdata file; no description is appended to the name of the entity.
- PK (none)—Park landmark; no description is appended to the name of the entity.
- S1 (none)—Elementary school district; no description is appended to the name of the entity.
- S2 (none)—Secondary school district; no description is appended to the name of the entity.
- S3 (none)—Unified school district; no description is appended to the name of the entity.
- S4 (none)—Administrative school area in Hawaii and New York city only; no description is appended to the name of the entity.
- S5 (none)—Bureau of Indian Affairs (BIA) school area; no description is appended to the name of the entity.
- S6 (none)—Department of Defense (DOD) school area; no description is appended to the name of the entity.
- S7 (none)—Areas not coded to a school district; no description is appended to the name of the entity.
- TZ (none)—Traffic analysis zone; no description is appended to the name of the entity.

Legal/Statistical Area Description Codes—Con.

- ZIP Code® tabulation area (3-Digit); "3-Digit ZCTA" is appended to the name of the entity.
 ZIP Code® tabulation area (5-Digit); "5-Digit ZCTA" is appended to the name of the entity. Five-Digit ZCTAs may include codes ending in "XX" and "HH."

7-24 **Data Dictionary**

TABLE (MATRIX) SECTION

The files for State Legislative District Summary File (100-Percent) are provided as a set for each state, including one geographic header file and 39 data files. The data files are presented in the table (matrix) section. They are ASCII format with comma delimited fields. The data fields are numeric with the maximum size shown in MAX SIZE. Each data file begins with five file linking fields from the geographic header file. These fields are shown at the beginning of each data file in this table (matrix) section.

| Table number | Table contents | Data dictionary reference name | Seg- ment | Max size |
|-----------------|--|---|--------------|--------------|
| File 01 | File Linking Fields (comma delimited) | | | |
| | Field name | Data dictionary reference name | MAX size | Data type |
| | ntification (USPS) | FILEID | 6 | A/N |
| | .SAbbreviation (USPS) eristic Iteration | STUSAB | 2 | A /N |
| | eristic iteration eristic Iteration File Sequence Number | CHARITER CIFSN | 2 | A/N A/N |
| | Record Number | LOGRECNO | 7 | A) N |
| | | | | |
| P1. | TOTAL POPULATION [1] Universe: Total population | | | |
| | Total | P001001 | 01 | 9 |
| | | 1001001 | 01 | 3 |
| P2. | URBAN AND RURAL [6] | | | |
| | Universe: Total population Total: | D002001 | 01 | 0 |
| | Urban: | P002001 P002002 | 01 | 9 |
| | Inside urbanized areas | P002002 | 01 | 9 |
| | Inside urban clusters | P002004 | 01 | 9 |
| | Rural | P002005 | 01 | 9 |
| | Not defined for this file | P002006 | 01 | 9 |
| Р3. | RACE [71] | | | |
| . 3. | Universe: Total population | | | |
| | Total: | P003001 | 01 | 9 |
| | Population of one race: | P003002 | 01 | 9 |
| | White alone | P003003 | 01 | 9 |
| | Black or African American alone | P003004 | 01 | 9 |
| | American Indian and Alaska Native alone | P003005 | 01 | 9 |
| | Asian alone | P003006 | 01 | 9 |
| | Native Hawaiian and Other Pacific Islander alone | P003007 | 01 | 9 |
| | Some other race alone | P003008 | 01 | 9 |
| | Population of two or more races: | P003009 | 01 | 9 |
| | Population of two races: | P003010 | 01 | 9 |
| | White; Black or African American | P003011 | 01 | 9 |
| | White; American Indian and Alaska Native | P003012 | 01 | 9 |
| | White; Asian | P003013 | 01 | 9 |
| | White; Native Hawaiian and Other Pacific Islander | P003014 | 01 | 9 |
| | White; Some other race Black or African American; American Indian and | P003015 | 01 | 9 |
| | Alaska Native | P003016 | 01 | 9 |
| | Black or African American; Asian | P003017 | 01 | 9 |
| | Sack of African American, Asian | 1003017 | 01 | 5 |

| Table number | Table contents | Data dictionary reference name | Seg- ment | Max size |
|-----------------|---|---|--------------|-------------|
| P3. | RACE [71] —Con. | | | |
| | Total—Con. | | | |
| | Population of two or more races—Con. | | | |
| | Population of two races—Con. | | | |
| | Black or African American; Native Hawaiian and | | | |
| | Other Pacific Islander | P003018 | 01 | 9 |
| | Black or African American; Some other race | P003019 | 01 | 9 |
| | American Indian and Alaska Native; Asian | P003020 | 01 | 9 |
| | American Indian and Alaska Native; Native | | | |
| | Hawaiian and Other Pacific Islander | P003021 | 01 | 9 |
| | American Indian and Alaska Native; Some other | | | |
| | race | P003022 | 01 | 9 |
| | Asian; Native Hawaiian and Other Pacific Islander | P003023 | 01 | 9 |
| | Asian; Some other race | P003024 | 01 | 9 |
| | Native Hawaiian and Other Pacific Islander; Some | | | |
| | other race | P003025 | 01 | 9 |
| | Population of three races: | P003026 | 01 | 9 |
| | White; Black or African American; American Indian | | | |
| | and Alaska Native | P003027 | 01 | 9 |
| | White; Black or African American; Asian | P003028 | 01 | 9 |
| | White; Black or African American; Native | B002020 | 0.1 | 0 |
| | Hawaiian and Other Pacific Islander | P003029 | 01 | 9 |
| | White; Black or African American; Some other | D002020 | 0.1 | 0 |
| | race White American Indian and Alaska Nativa, Asian | P003030 | 01 01 | 9 |
| | White; American Indian and Alaska Native; Asian White; American Indian and Alaska Native; Native | P003031 | UI | 9 |
| | Hawaiian and Other Pacific Islander | P003032 | 01 | 9 |
| | White; American Indian and Alaska Native; Some | F003032 | 01 | 9 |
| | other race | P003033 | 01 | 9 |
| | White; Asian; Native Hawaiian and Other Pacific | 1003033 | 01 | 5 |
| | Islander | P003034 | 01 | 9 |
| | White; Asian; Some other race | P003035 | 01 | 9 |
| | White; Native Hawaiian and Other Pacific Islander; | . 003033 | 0. | 3 |
| | Some other race | P003036 | 01 | 9 |
| | Black or African American; American Indian and | | ٠. | |
| | Alaska Native; Asian | P003037 | 01 | 9 |
| | Black or African American; American Indian and | | | |
| | Alaska Native; Native Hawaiian and Other Pacific | | | |
| | Islander | P003038 | 01 | 9 |
| | Black or African American; American Indian and | | | |
| | Alaska Native; Some other race | P003039 | 01 | 9 |
| | Black or African American; Asian; Native | | | |
| | Hawaiian and Other Pacific Islander | P003040 | 01 | 9 |
| | Black or African American; Asian; Some other | | | |
| | race | P003041 | 01 | 9 |
| | Black or African American; Native Hawaiian and | | | |
| | Other Pacific Islander; Some other race | P003042 | 01 | 9 |
| | American Indian and Alaska Native; Asian; Native | | | |
| | Hawaiian and Other Pacific Islander | P003043 | 01 | 9 |
| | | | | |

7–26 Data Dictionary

| Table number | Table contents | Data dictionary reference name | Seg- ment | Max size |
|-----------------|---|---|--------------|-------------|
| Р3. | RACE [71] —Con. | | | |
| | Total—Con. | | | |
| | Population of two or more races—Con. | | | |
| | Population of three races—Con. American Indian and Alaska Native; Asian; Some | | | |
| | other race | P003044 | 01 | 9 |
| | American Indian and Alaska Native; Native | | | |
| | Hawaiian and Other Pacific Islander; Some other | | | |
| | race | P003045 | 01 | 9 |
| | Asian; Native Hawaiian and Other Pacific Islander; | D002046 | 0.1 | 0 |
| | Some other race Population of four races: | P003046 P003047 | 01 01 | 9 |
| | White; Black or African American; American Indian | 1003047 | 01 | 9 |
| | and Alaska Native; Asian | P003048 | 01 | 9 |
| | White; Black or African American; American Indian | | | |
| | and Alaska Native; Native Hawaiian and Other | | | |
| | Pacific Islander | P003049 | 01 | 9 |
| | White; Black or African American; American Indian and Alaska Native; Some other race | P003050 | 01 | 9 |
| | White; Black or African American; Asian; Native | 1003030 | 01 | 5 |
| | Hawaiian and Other Pacific Islander | P003051 | 01 | 9 |
| | White; Black or African American; Asian; Some | | | |
| | other race | P003052 | 01 | 9 |
| | White; Black or African American; Native | | | |
| | Hawaiian and Other Pacific Islander; Some other race | P003053 | 01 | 9 |
| | White; American Indian and Alaska Native; Asian; | 1003033 | 01 | 9 |
| | Native Hawaiian and Other Pacific Islander | P003054 | 01 | 9 |
| | White; American Indian and Alaska Native; Asian; | | | |
| | Some other race | P003055 | 01 | 9 |
| | White; American Indian and Alaska Native; Native | | | |
| | Hawaiian and Other Pacific Islander; Some other race | P003056 | 01 | 9 |
| | White; Asian; Native Hawaiian and Other Pacific | 1003030 | 01 | 9 |
| | Islander; Some other race | P003057 | 01 | 9 |
| | Black or African American; American Indian and | | | |
| | Alaska Native; Asian; Native Hawaiian and Other | | 0.1 | |
| | Pacific Islander | P003058 | 01 | 9 |
| | Black or African American; American Indian and Alaska Native; Asian; Some other race | P003059 | 01 | 9 |
| | Black or African American; American Indian and | 1003033 | 01 | 3 |
| | Alaska Native; Native Hawaiian and Other Pacific | | | |
| | Islander; Some other race | P003060 | 01 | 9 |
| | Black or African American; Asian; Native | | | |
| | Hawaiian and Other Pacific Islander; Some other | D0020C1 | 0.1 | ^ |
| | race American Indian and Alaska Native; Asian; Native | P003061 | 01 | 9 |
| | Hawaiian and Other Pacific Islander; Some other | | | |
| | race | P003062 | 01 | 9 |
| | | | | |

| Table number | Table contents | Data dictionary reference name | Seg- ment | Max size |
|-----------------|--|---|--------------|-------------|
| Р3. | RACE [71] —Con. | | | |
| | Total—Con. | | | |
| | Population of two or more races—Con. | | | |
| | Population of five races: | P003063 | 01 | 9 |
| | White; Black or African American; American Indian | | | |
| | and Alaska Native; Asian; Native Hawaiian and Other Pacific Islander | P003064 | 01 | 9 |
| | White; Black or African American; American Indian | 1003004 | 01 | 9 |
| | and Alaska Native; Asian; Some other race | P003065 | 01 | 9 |
| | White; Black or African American; American Indian | | | |
| | and Alaska Native; Native Hawaiian and Other | | | |
| | Pacific Islander; Some other race | P003066 | 01 | 9 |
| | White; Black or African American; Asian; Native | | | |
| | Hawaiian and Other Pacific Islander; Some other | | | |
| | race | P003067 | 01 | 9 |
| | White; American Indian and Alaska Native; Asian; | | | |
| | Native Hawaiian and Other Pacific Islander; Some other race | P003068 | 01 | 9 |
| | Black or African American; American Indian and | F003008 | 01 | 9 |
| | Alaska Native; Asian; Native Hawaiian and Other | | | |
| | Pacific Islander; Some other race | P003069 | 01 | 9 |
| | Population of six races: | P003070 | 01 | 9 |
| | White; Black or African American; American Indian | | | |
| | and Alaska Native; Asian; Native | | | |
| | Hawaiian and Other Pacific Islander; Some other | | | |
| | race | P003071 | 01 | 9 |
| P4. | HISPANIC OR LATINO, AND NOT HISPANIC OR LATINO BY RACE [73] | | | |
| | Universe: Total population | | | |
| | Total: | P004001 | 01 | 9 |
| | Hispanic or Latino | P004002 | 01 | 9 |
| | Not Hispanic or Latino: | P004003 | 01 | 9 |
| | Population of one race: | P004004 | 01 | 9 |
| | White alone | P004005 | 01 | 9 |
| | Black or African American alone American Indian and Alaska Native alone | P004006 | 01 01 | 9 |
| | Asian alone | P004007 P004008 | 01 | 9 |
| | Native Hawaiian and Other Pacific Islander alone | P004009 | 01 | 9 |
| | Some other race alone | P004010 | 01 | 9 |
| | Population of two or more races: | P004011 | 01 | 9 |
| | Population of two races: | P004012 | 01 | 9 |
| | White; Black or African American | P004013 | 01 | 9 |
| | White; American Indian and Alaska Native | P004014 | 01 | 9 |
| | White; Asian | P004015 | 01 | 9 |
| | White; Native Hawaiian and Other Pacific Islander | P004016 | 01 | 9 |
| | White; Some other race | P004017 | 01 | 9 |
| | Black or African American; American Indian | D004010 | 0.1 | ^ |
| | and Alaska Native | P004018 | 01 | 9 |
| | Black or African American; Asian | P004019 | 01 | 9 |

7–28 Data Dictionary

| Table number | Table contents | Data dictionary reference name | Seg- ment | Max size |
|-----------------|--|---|--------------|-------------|
| P4. | HISPANIC OR LATINO, AND NOT HISPANIC OR LATINO BY RACE [73]—Con. | | | |
| | Total—Con. | | | |
| | Population of two or more races—Con. | | | |
| | Population of two races—Con. | | | |
| | Black or African American; Native Hawaiian | | | |
| | and Other Pacific Islander | P004020 | 01 | 9 |
| | Black or African American; Some other race | P004021 | 01 | 9 |
| | American Indian and Alaska Native; Asian | P004022 | 01 | 9 |
| | American Indian and Alaska Native; Native | | | |
| | Hawaiian and Other Pacific Islander | P004023 | 01 | 9 |
| | American Indian and Alaska Native; Some | | | |
| | other race | P004024 | 01 | 9 |
| | Asian; Native Hawaiian and Other Pacific Islander | P004025 | 01 | 9 |
| | Asian; Some other race | P004026 | 01 | 9 |
| | Native Hawaiian and Other Pacific Islander; | | | |
| | Some other race | P004027 | 01 | 9 |
| | Population of three races: | P004028 | 01 | 9 |
| | White; Black or African American; American | | | |
| | Indian and Alaska Native | P004029 | 01 | 9 |
| | White; Black or African American; Asian | P004030 | 01 | 9 |
| | White; Black or African American; Native | D004031 | 0.1 | 0 |
| | Hawaiian and Other Pacific Islander | P004031 | 01 | 9 |
| | White; Black or African American; Some other | 0004022 | 0.1 | 0 |
| | race White American Indian and Alacka Natives | P004032 | 01 | 9 |
| | White; American Indian and Alaska Native; Asian | P004033 | 01 | 9 |
| | White; American Indian and Alaska Native; | P004033 | UI | 9 |
| | Native Hawaiian and Other Pacific Islander | P004034 | 01 | 9 |
| | White; American Indian and Alaska Native; | 1004034 | 01 | 9 |
| | Some other race | P004035 | 01 | 9 |
| | White; Asian; Native Hawaiian and Other Pacific | 1001033 | 01 | 3 |
| | Islander | P004036 | 01 | 9 |
| | White; Asian; Some other race | P004037 | 01 | 9 |
| | White; Native Hawaiian and Other Pacific Islander; | | | |
| | Some other race | P004038 | 01 | 9 |
| | Black or African American; American Indian | | | |
| | and Alaska Native; Asian | P004039 | 01 | 9 |
| | Black or African American; American Indian | | | |
| | and Alaska Native; Native Hawaiian and | | | |
| | Other Pacific Islander | P004040 | 01 | 9 |
| | Black or African American; American Indian | | | |
| | and Alaska Native; Some other race | P004041 | 01 | 9 |
| | Black or African American; Asian; Native | | | |
| | Hawaiian and Other Pacific Islander | P004042 | 01 | 9 |
| | Black or African American; Asian; Some other | | | |
| | race | P004043 | 01 | 9 |
| | Black or African American; Native Hawaiian | B65151 | | .= |
| | and Other Pacific Islander; Some other race | P004044 | 01 | 9 |

| Table number | Table contents | Data dictionary reference name | Seg- ment | Max size |
|-----------------|--|---|--------------|-------------|
| D4 | HISDANIC OR LATING AND NOT HISDANIC OR | | | |
| P4. | HISPANIC OR LATINO, AND NOT HISPANIC OR LATINO BY RACE [73]—Con. | | | |
| | Total—Con. | | | |
| | Population of two or more races—Con. | | | |
| | Population of three races—Con. | | | |
| | American Indian and Alaska Native; Asian; | | | |
| | Native Hawaiian and Other Pacific Islander | P004045 | 01 | 9 |
| | American Indian and Alaska Native; Asian; | | | |
| | Some other race | P004046 | 01 | 9 |
| | American Indian and Alaska Native; Native | | | |
| | Hawaiian and Other Pacific Islander; Some | | | |
| | other race | P004047 | 01 | 9 |
| | Asian; Native Hawaiian and Other Pacific Islander; | | | |
| | Some other race | P004048 | 01 | 9 |
| | Population of four races: | P004049 | 01 | 9 |
| | White; Black or African American; American | | | |
| | Indian and Alaska Native; Asian | P004050 | 01 | 9 |
| | White; Black or African American; American | | | |
| | Indian and Alaska Native; Native Hawaiian | D004051 | 0.1 | 0 |
| | and Other Pacific Islander | P004051 | 01 | 9 |
| | White; Black or African American; American | 0004053 | 0.1 | 0 |
| | Indian and Alaska Native; Some other race | P004052 | 01 | 9 |
| | White; Black or African American; Asian; Native Hawaiian and Other Pacific Islander | P004053 | 01 | 9 |
| | White; Black or African American; Asian; | P004033 | 01 | 9 |
| | Some other race | P004054 | 01 | 9 |
| | White; Black or African American; Native | 1004034 | 01 | 9 |
| | Hawaiian and Other Pacific Islander; Some other | | | |
| | race | P004055 | 01 | 9 |
| | White; American Indian and Alaska Native; | 1001033 | 0. | 3 |
| | Asian; Native Hawaiian and Other Pacific Islander | P004056 | 01 | 9 |
| | White; American Indian and Alaska Native; | | | |
| | Asian; Some other race | P004057 | 01 | 9 |
| | White; American Indian and Alaska Native; | | | |
| | Native Hawaiian and Other Pacific Islander; | | | |
| | Some other race | P004058 | 01 | 9 |
| | White; Asian; Native Hawaiian and Other Pacific | | | |
| | Islander; Some other race | P004059 | 01 | 9 |
| | Black or African American; American Indian | | | |
| | and Alaska Native; Asian; Native Hawaiian | | | |
| | and Other Pacific Islander | P004060 | 01 | 9 |
| | Black or African American; American Indian | D004061 | 0.1 | 0 |
| | and Alaska Native; Asian; Some other race | P004061 | 01 | 9 |
| | Black or African American; American Indian | | | |
| | and Alaska Native; Native Hawaiian and | D0040C2 | 0.1 | 0 |
| | Other Pacific Islander; Some other race Black or African American; Asian; Native | P004062 | 01 | 9 |
| | Hawaiian and Other Pacific Islander; Some | | | |
| | other race | P004063 | 01 | 9 |
| | other race | 1007003 | O I | 9 |

7–30 Data Dictionary

| Table number | Table contents | Data dictionary reference name | Seg- ment | Max size |
|-----------------|--|---|--------------|-------------|
| P4. | HISPANIC OR LATINO, AND NOT HISPANIC OR | | | |
| | LATINO BY RACE [73]—Con. | | | |
| | Total—Con. | | | |
| | Population of two or more races—Con. | | | |
| | Population of four races—Con. | | | |
| | American Indian and Alaska Native; Asian; | | | |
| | Native Hawaiian and Other Pacific Islander; | D004064 | 0.1 | 0 |
| | Some other race | P004064 | 01 | 9 |
| | Population of five races: | P004065 | 01 | 9 |
| | White; Black or African American; American | | | |
| | Indian and Alaska Native; Asian; Native Hawaiian and Other Pacific Islander | P004066 | 01 | 9 |
| | White; Black or African American; American | P004000 | 01 | 9 |
| | | | | |
| | Indian and Alaska Native; Asian; Some other race | P004067 | 01 | 9 |
| | White; Black or African American; American | P004067 | 01 | 9 |
| | Indian and Alaska Native: Native Hawaiian | | | |
| | and Other Pacific Islander; Some other race | P004068 | 01 | 9 |
| | White; Black or African American; Asian; Native | 1004000 | 01 | 9 |
| | Hawaiian and Other Pacific Islander; Some | | | |
| | other race | P004069 | 01 | 9 |
| | White; American Indian and Alaska Native; | 1004003 | 01 | 3 |
| | Asian; Native Hawaiian and Other Pacific Islander; | | | |
| | Some other race | P004070 | 01 | 9 |
| | Black or African American; American Indian | 1001070 | 0. | |
| | and Alaska Native; Asian; Native Hawaiian | | | |
| | and Other Pacific Islander; Some other race | P004071 | 01 | 9 |
| | Population of six races: | P004072 | 01 | 9 |
| | White; Black or African American; American | | | |
| | Indian and Alaska Native; Asian; Native | | | |
| | Hawaiian and Other Pacific Islander; Some | | | |
| | other race | P004073 | 01 | 9 |
| P5. | RACE FOR THE POPULATION 18 YEARS AND OVER | | | |
| r3. | [71] | | | |
| | Universe: Total population 18 years and over | | | |
| | Total: | P005001 | 01 | 9 |
| | Population of one race: | P005001 | 01 | 9 |
| | White alone | P005003 | 01 | 9 |
| | Black or African American alone | P005004 | 01 | 9 |
| | American Indian and Alaska Native alone | P005005 | 01 | 9 |
| | Asian alone | P005006 | 01 | 9 |
| | Native Hawaiian and Other Pacific Islander alone | P005007 | 01 | 9 |
| | Some other race alone | P005008 | 01 | 9 |
| | Population of two or more races | P005009 | 01 | 9 |
| | Population of two races: | P005010 | 01 | 9 |
| | White; Black or African American | P005011 | 01 | 9 |
| | White; American Indian and Alaska Native | P005012 | 01 | 9 |
| | White; Asian | P005013 | 01 | 9 |
| | White; Native Hawaiian and Other Pacific Islander | P005014 | 01 | 9 |
| | | | | |

| Table number | Table contents | Data dictionary reference name | Seg- ment | Max size |
|-----------------|--|---|--------------|-------------|
| P5. | RACE FOR THE POPULATION 18 YEARS AND OVER | | | |
| | [71]—Con. | | | |
| | Total—Con. | | | |
| | Population of two or more races—Con. | | | |
| | Population of two races—Con. | | | |
| | White; Some other race | P005015 | 01 | 9 |
| | Black or African American; American Indian and | | | |
| | Alaska Native | P005016 | 01 | 9 |
| | Black or African American; Asian | P005017 | 01 | 9 |
| | Black or African American; Native Hawaiian and Other Pacific Islander | P005018 | 01 | 9 |
| | Black or African American; Some other race | P005019 | 01 | 9 |
| | American Indian and Alaska Native; Asian | P005020 | 01 | 9 |
| | American Indian and Alaska Native; Native | 1003020 | 01 | 3 |
| | Hawaiian and Other Pacific Islander | P005021 | 01 | 9 |
| | American Indian and Alaska Native; Some other | | | |
| | race | P005022 | 01 | 9 |
| | Asian; Native Hawaiian and Other Pacific Islander | P005023 | 01 | 9 |
| | Asian; Some other race | P005024 | 01 | 9 |
| | Native Hawaiian and Other Pacific Islander; Some | | | |
| | other race | P005025 | 01 | 9 |
| | Population of three races: | P005026 | 01 | 9 |
| | White; Black or African American; American Indian | | | |
| | and Alaska Native | P005027 | 01 | 9 |
| | White; Black or African American; Asian | P005028 | 01 | 9 |
| | White; Black or African American; Native Hawaiian and Other Pacific Islander | P005029 | 01 | 9 |
| | White; Black or African American; Some other | P003029 | UI | 9 |
| | race | P005030 | 01 | 9 |
| | White; American Indian and Alaska Native; Asian | P005031 | 01 | 9 |
| | White; American Indian and Alaska Native; Native | | 0. | , |
| | Hawaiian and Other Pacific Islander | P005032 | 01 | 9 |
| | White; American Indian and Alaska Native; Some | | | |
| | other race | P005033 | 01 | 9 |
| | White; Asian; Native Hawaiian and Other Pacific | | | |
| | Islander | P005034 | 01 | 9 |
| | White; Asian; Some other race | P005035 | 01 | 9 |
| | White; Native Hawaiian and Other Pacific Islander; | | | |
| | Some other race | P005036 | 01 | 9 |
| | Black or African American; American Indian and | | | |
| | Alaska Native; Asian | P005037 | 01 | 9 |
| | Black or African American; American Indian and | | | |
| | Alaska Native; Native Hawaiian and Other Pacific | D00E030 | 0.1 | 0 |
| | Islander | P005038 | 01 | 9 |
| | Black or African American; American Indian and Alaska Native; Some other race | P005039 | 01 | 9 |
| | Black or African American; Asian; Native | 1 003033 | 01 | 3 |
| | Hawaiian and Other Pacific Islander | P005040 | 01 | 9 |

7–32 Data Dictionary

| Table number | Table contents | Data dictionary reference name | Seg- ment | Max size |
|-----------------|--|---|--------------|-------------|
| P5. | RACE FOR THE POPULATION 18 YEARS AND OVER | | | |
| r J. | [71]—Con. | | | |
| | Total—Con. | | | |
| | Population of two or more races—Con. | | | |
| | Population of three races—Con. | | | |
| | Black or African American; Asian; Some other | | | |
| | race | P005041 | 01 | 9 |
| | Black or African American; Native Hawaiian and | | | |
| | Other Pacific Islander; Some other race | P005042 | 01 | 9 |
| | American Indian and Alaska Native; Asian; Native | | | |
| | Hawaiian and Other Pacific Islander | P005043 | 01 | 9 |
| | American Indian and Alaska Native; Asian; Some | | | |
| | other race | P005044 | 01 | 9 |
| | American Indian and Alaska Native; Native | | | |
| | Hawaiian and Other Pacific Islander; Some other | | | |
| | race | P005045 | 01 | 9 |
| | Asian; Native Hawaiian and Other Pacific Islander; | | | |
| | Some other race | P005046 | 01 | 9 |
| | Population of four races: | P005047 | 01 | 9 |
| | White; Black or African American; American Indian | | | |
| | and Alaska Native; Asian | P005048 | 01 | 9 |
| | White; Black or African American; American Indian | | | |
| | and Alaska Native; Native Hawaiian and Other | 5005010 | | • |
| | Pacific Islander | P005049 | 01 | 9 |
| | White; Black or African American; American Indian | POOFOFO | 0.1 | 0 |
| | and Alaska Native; Some other race | P005050 | 01 | 9 |
| | White; Black or African American; Asian; Native Hawaiian and Other Pacific Islander | P005051 | 01 | 9 |
| | White; Black or African American; Asian; Some | P003031 | UI | 9 |
| | other race | P005052 | 01 | 9 |
| | White; Black or African American; Native | 1003032 | 01 | 3 |
| | Hawaiian and Other Pacific Islander; Some other | | | |
| | race | P005053 | 01 | 9 |
| | White; American Indian and Alaska Native; Asian; | . 005055 | ٠. | J |
| | Native Hawaiian and Other Pacific Islander | P005054 | 01 | 9 |
| | White; American Indian and Alaska Native; Asian; | | | |
| | Some other race | P005055 | 01 | 9 |
| | White; American Indian and Alaska Native; Native | | | |
| | Hawaiian and Other Pacific Islander; Some other | | | |
| | race | P005056 | 01 | 9 |
| | White; Asian; Native Hawaiian and Other Pacific | | | |
| | Islander; Some other race | P005057 | 01 | 9 |
| | Black or African American; American Indian and | | | |
| | Alaska Native; Asian; Native Hawaiian and Other | _ | | |
| | Pacific Islander | P005058 | 01 | 9 |
| | Black or African American; American Indian and | B00=0== | | _ |
| | Alaska Native; Asian; Some other race | P005059 | 01 | 9 |

| Table number | Table contents | Data dictionary reference name | Seg- ment | Max size |
|-----------------|---|---|--------------|-------------|
| P5. | RACE FOR THE POPULATION 18 YEARS AND OVER | | | |
| | [71]—Con. | | | |
| | Total—Con. | | | |
| | Population of two or more races—Con. | | | |
| | Population of four races—Con. | | | |
| | Black or African American; American Indian and | | | |
| | Alaska Native; Native Hawaiian and Other Pacific | | | |
| | Islander; Some other race | P005060 | 01 | 9 |
| | Black or African American; Asian; Native | 1003000 | 01 | 9 |
| | Hawaiian and Other Pacific Islander; Some other | | | |
| | race | P005061 | 01 | 9 |
| | American Indian and Alaska Native; Asian; Native | 1003001 | 01 | 9 |
| | Hawaiian and Other Pacific Islander; Some other | | | |
| | race | P005062 | 01 | 9 |
| | Population of five races: | P005063 | 01 | 9 |
| | White; Black or African American; American Indian | 1003003 | 01 | 5 |
| | and Alaska Native; Asian; Native Hawaiian and | | | |
| | Other Pacific Islander | P005064 | 01 | 9 |
| | White; Black or African American; American Indian | 1003004 | 01 | 3 |
| | and Alaska Native; Asian; Some other race | P005065 | 01 | 9 |
| | White; Black or African American; American Indian | 1003003 | 01 | 3 |
| | and Alaska Native; Native Hawaiian and Other | | | |
| | Pacific Islander; Some other race | P005066 | 01 | 9 |
| | White; Black or African American; Asian; Native | . 003000 | 0. | 3 |
| | Hawaiian and Other Pacific Islander; Some other | | | |
| | race | P005067 | 01 | 9 |
| | White; American Indian and Alaska Native; Asian; | | ٠. | |
| | Native Hawaiian and Other Pacific Islander; Some | | | |
| | other race | P005068 | 01 | 9 |
| | Black or African American; American Indian and | | | _ |
| | Alaska Native; Asian; Native Hawaiian and Other | | | |
| | Pacific Islander; Some other race | P005069 | 01 | 9 |
| | Population of six races: | P005070 | 01 | 9 |
| | White; Black or African American; American Indian | | | |
| | and Alaska Native; Asian; Native Hawaiian and | | | |
| | Other Pacific Islander; Some other race | P005071 | 01 | 9 |
| File N2 | File Linking Fields (comma delimited) | | | |
| 02 | Linking Ficials (Commit deminical) | Б. | | |
| | Field manne | Data dictionary | | |
| | Field name | reference | MAX | Data |
| Eila Ida | ntification | name | size | type |
| | ntification .SAbbreviation (USPS) | FILEID STUSAB | 6 2 | A/N A |
| , | eristic Iteration | CHARITER | 3 | A/N |
| | eristic Iteration | CIFSN | 2 | A/N |
| | Record Number | LOGRECNO | 7 | N |
| 2091001 | | 20 31(20110 | • | |

7–34 Data Dictionary

| Table number | Table contents | Data dictionary reference name | Seg- ment | Max size |
|-----------------|--|---|--------------|-------------|
| P6. | HISPANIC OR LATINO, AND NOT HISPANIC OR LATINO BY RACE FOR THE POPULATION 18 YEARS | | | |
| | AND OVER [73] | | | |
| | Universe: Total population 18 years and over | | | |
| | Total: | P006001 | 02 | 9 |
| | Hispanic or Latino | P006002 | 02 | 9 |
| | Not Hispanic or Latino: | P006003 | 02 | 9 |
| | Population of one race: | P006004 | 02 | 9 |
| | White alone | P006005 | 02 | 9 |
| | Black or African American alone | P006006 | 02 | 9 |
| | American Indian and Alaska Native alone | P006007 | 02 | 9 |
| | Asian alone | P006008 | 02 | 9 |
| | Native Hawaiian and Other Pacific Islander alone | P006009 | 02 | 9 |
| | Some other race alone | P006010 | 02 | 9 |
| | Population of two or more races: | P006011 | 02 | 9 |
| | Population of two races: | P006012 | 02 | 9 |
| | White; Black or African American | P006013 | 02 | 9 |
| | White; American Indian and Alaska Native | P006014 | 02 | 9 |
| | White; Asian | P006015 | 02 | 9 |
| | White; Native Hawaiian and Other Pacific Islander | P006016 | 02 | 9 |
| | White; Some other race | P006017 | 02 | 9 |
| | Black or African American; American Indian | D00C010 | 0.2 | 0 |
| | and Alaska Native | P006018 | 02 | 9 |
| | Black or African American; Asian | P006019 | 02 | 9 |
| | Black or African American; Native Hawaiian | D00C030 | 0.2 | 0 |
| | and Other Pacific Islander | P006020 | 02 | 9 |
| | Black or African American; Some other race | P006021 | 02 | 9 |
| | American Indian and Alaska Native; Asian | P006022 | 02 | 9 |
| | American Indian and Alaska Native; Native Hawaiian and Other Pacific Islander | D00C022 | 0.2 | 0 |
| | | P006023 | 02 | 9 |
| | American Indian and Alaska Native; Some | D006024 | 02 | 0 |
| | other race Asian; Native Hawaiian and Other Pacific Islander | P006024 | | 9 9 |
| | Asian; Some other race | P006025 P006026 | 02 02 | 9 |
| | Native Hawaiian and Other Pacific Islander; | F000020 | 02 | 9 |
| | Some other race | P006027 | 02 | 9 |
| | Population of three races: | P006027 | 02 | 9 |
| | White; Black or African American; American | F000028 | 02 | 9 |
| | Indian and Alaska Native | P006029 | 02 | 9 |
| | White; Black or African American; Asian | P006030 | 02 | 9 |
| | White; Black or African American; Native | 1000030 | 02 | 9 |
| | Hawaiian and Other Pacific Islander | P006031 | 02 | 9 |
| | White; Black or African American; Some other | 1000031 | 02 | 5 |
| | race | P006032 | 02 | 9 |
| | White; American Indian and Alaska Native; | 1000032 | 02 | 9 |
| | Asian | P006033 | 02 | 9 |
| | White; American Indian and Alaska Native; | 1 000033 | UZ | 9 |
| | | | | |

| Table number | Table contents | Data dictionary reference name | Seg- ment | Max size |
|-----------------|---|---|--------------|-------------|
| P6. | HISPANIC OR LATINO, AND NOT HISPANIC OR LATINO BY RACE FOR THE POPULATION 18 YEARS AND OVER [73]—Con. | | | |
| | Total—Con. | | | |
| | Not Hispanic or Latino—Con. | | | |
| | Population of two or more races—Con. | | | |
| | Population of three races—Con. | | | |
| | White; American Indian and Alaska Native; | | | |
| | Some other race | P006035 | 02 | 9 |
| | White; Asian; Native Hawaiian and Other Pacific | | | |
| | Islander | P006036 | 02 | 9 |
| | White; Asian; Some other race | P006037 | 02 | 9 |
| | White; Native Hawaiian and Other Pacific Islander; | B006030 | 0.2 | 0 |
| | Some other race | P006038 | 02 | 9 |
| | Black or African American; American Indian | P006039 | 02 | 9 |
| | and Alaska Native; Asian Black or African American; American Indian | P006039 | 02 | 9 |
| | and Alaska Native; Native Hawaiian and Other | | | |
| | Pacific Islander | P006040 | 02 | 9 |
| | Black or African American; American Indian | 1000010 | 02 | 3 |
| | and Alaska Native; Some other race | P006041 | 02 | 9 |
| | Black or African American; Asian; Native | | 0- | |
| | Hawaiian and Other Pacific Islander | P006042 | 02 | 9 |
| | Black or African American; Asian; Some other | | | |
| | race | P006043 | 02 | 9 |
| | Black or African American; Native Hawaiian | | | |
| | and Other Pacific Islander; Some other race | P006044 | 02 | 9 |
| | American Indian and Alaska Native; Asian; | | | |
| | Native Hawaiian and Other Pacific Islander | P006045 | 02 | 9 |
| | American Indian and Alaska Native; Asian; | | | |
| | Some other race | P006046 | 02 | 9 |
| | American Indian and Alaska Native; Native | | | |
| | Hawaiian and Other Pacific Islander; Some | D00C047 | 0.2 | 0 |
| | other race Asian; Native Hawaiian and Other Pacific Islander; | P006047 | 02 | 9 |
| | Some other race | P006048 | 02 | 9 |
| | Population of four races: | P006049 | 02 | 9 |
| | White; Black or African American; American | 1000013 | 02 | 3 |
| | Indian and Alaska Native; Asian | P006050 | 02 | 9 |
| | White; Black or African American; American | | | _ |
| | Indian and Alaska Native; Native Hawaiian | | | |
| | and Other Pacific Islander | P006051 | 02 | 9 |
| | White; Black or African American; American | | | |
| | Indian and Alaska Native; Some other race | P006052 | 02 | 9 |
| | White; Black or African American; Asian; Native | | | |
| | Hawaiian and Other Pacific Islander | P006053 | 02 | 9 |
| | White; Black or African American; Asian; Some | | | |
| | other race | P006054 | 02 | 9 |

7–36 Data Dictionary

| Table number | Table contents | Data dictionary reference name | Seg- ment | Max size |
|-----------------|---|---|--------------|-------------|
| P6. | HISPANIC OR LATINO, AND NOT HISPANIC OR LATINO BY RACE FOR THE POPULATION 18 YEARS AND OVER [73]—Con. | | | |
| | Total—Con. Not Hispanic or Latino—Con. Population of two or more races—Con. | | | |
| | Population of four races—Con. White; Black or African American; Native Hawaiian and Other Pacific Islander; Some | | | |
| | other race White; American Indian and Alaska Native; | P006055 | 02 | 9 |
| | Asian; Native Hawaiian and Other Pacific Islander White; American Indian and Alaska Native; | P006056 | 02 | 9 |
| | Asian; Some other race White; American Indian and Alaska Native; | P006057 | 02 | 9 |
| | Native Hawaiian and Other Pacific Islander; Some other race White; Asian; Native Hawaiian and Other Pacific | P006058 | 02 | 9 |
| | Islander; Some other race Black or African American; American Indian | P006059 | 02 | 9 |
| | and Alaska Native; Asian; Native Hawaiian and Other Pacific Islander | P006060 | 02 | 9 |
| | Black or African American; American Indian and Alaska Native; Asian; Some other race Black or African American; American Indian | P006061 | 02 | 9 |
| | and Alaska Native; Native Hawaiian and Other Pacific Islander; Some other race Black or African American; Asian; Native | P006062 | 02 | 9 |
| | Hawaiian and Other Pacific Islander; Some other race | P006063 | 02 | 9 |
| | American Indian and Alaska Native; Asian; Native Hawaiian and Other Pacific Islander; Some other race | P006064 | 02 | 9 |
| | Population of five races: White; Black or African American; American | P006065 | 02 | 9 |
| | Indian and Alaska Native; Asian; Native Hawaiian and Other Pacific Islander White; Black or African American; American | P006066 | 02 | 9 |
| | Indian and Alaska Native; Asian; Some other race White; Black or African American; American | P006067 | 02 | 9 |
| | Indian and Alaska Native; Native Hawaiian and Other Pacific Islander; Some other race White; Black or African American; Asian; Native | P006068 | 02 | 9 |
| | Hawaiian and Other Pacific Islander; Some other race White; American Indian and Alaska Native; | P006069 | 02 | 9 |
| | Asian; Native Hawaiian and Other Pacific Islander; Some other race | P006070 | 02 | 9 |

| Table number | Table contents | Data dictionary reference name | Seg- ment | Max size |
|-----------------|--|---|--------------|-------------|
| P6. | HISPANIC OR LATINO, AND NOT HISPANIC OR LATINO BY RACE FOR THE POPULATION 18 YEARS AND OVER [73]—Con. Total—Con. | | | |
| | Not Hispanic or Latino—Con. Population of two or more races—Con. Population of five races—Con. Black or African American; American Indian | | | |
| | and Alaska Native; Asian; Native Hawaiian and Other Pacific Islander; Some other race Population of six races: White; Black or African American; American Indian and Alaska Native; Asian; Native | P006071 P006072 | 02 02 | 9 |
| | Hawaiian and Other Pacific Islander; Some other race | P006073 | 02 | 9 |
| P7. | RACE [8] Universe: Total population | | | |
| | Total: | P007001 | 02 | 9 |
| | White alone | P007002 | 02 | 9 |
| | Black or African American alone | P007003 | 02 | 9 |
| | American Indian and Alaska Native alone | P007004 | 02 | 9 |
| | Asian alone | P007005 | 02 | 9 |
| | Native Hawaiian and Other Pacific Islander alone | P007006 | 02 | 9 |
| | Some other race alone | P007007 | 02 | 9 |
| | Two or more races | P007008 | 02 | 9 |
| P8. | HISPANIC OR LATINO BY RACE [17] Universe: Total population | | | |
| | Total: | P008001 | 02 | 9 |
| | Not Hispanic or Latino: | P008002 | 02 | 9 |
| | White alone | P008003 | 02 | 9 |
| | Black or African American alone | P008004 | 02 | 9 |
| | American Indian and Alaska Native alone | P008005 | 02 | 9 |
| | Asian alone Native Hawaiian and Other Pacific Islander alone | P008006 | 02 02 | 9 |
| | Some other race alone | P008007 P008008 | 02 | 9 |
| | Two or more races | P008009 | 02 | 9 |
| | Hispanic or Latino: | P008010 | 02 | 9 |
| | White alone | P008011 | 02 | 9 |
| | Black or African American alone | P008012 | 02 | 9 |
| | American Indian and Alaska Native alone | P008013 | 02 | 9 |
| | Asian alone | P008014 | 02 | 9 |
| | Native Hawaiian and Other Pacific Islander alone | P008015 | 02 | 9 |
| | Some other race alone | P008016 | 02 | 9 |
| | Two or more races | P008017 | 02 | 9 |

7–38 Data Dictionary

| | | Data | | |
|--------|---|------------|------|------|
| Table | | dictionary | | |
| number | Table contents | reference | Seg- | Max |
| Hamber | | name | ment | size |
| | | Harrie | mene | 3120 |
| P9. | RACE (TOTAL RACES TALLIED) [7] | | | |
| | Universe: Total races tallied | | | |
| | Total races tallied: | P009001 | 02 | 9 |
| | White alone or in combination with one or more | | | |
| | other races | P009002 | 02 | 9 |
| | Black or African American alone or in combination | | | |
| | with one or more other races | P009003 | 02 | 9 |
| | American Indian and Alaska Native alone or in | | | |
| | combination with one or more other races | P009004 | 02 | 9 |
| | Asian alone or in combination with one or more | | | |
| | other races | P009005 | 02 | 9 |
| | Native Hawaiian and Other Pacific Islander alone or | | | |
| | in combination with one or more other races | P009006 | 02 | 9 |
| | Some other race alone or in combination with one or | | | |
| | more other races | P009007 | 02 | 9 |
| P10. | HISPANIC OR LATINO BY RACE (TOTAL RACES | | | |
| | TALLIED) [15] | | | |
| | Universe: Total races tallied | | | |
| | Total races tallied: | P010001 | 02 | 9 |
| | Not Hispanic or Latino: | P010002 | 02 | 9 |
| | White alone or in combination with one or more | | | |
| | other races | P010003 | 02 | 9 |
| | Black or African American alone or in combination | | | |
| | with one or more other races | P010004 | 02 | 9 |
| | American Indian and Alaska Native alone or in | | | |
| | combination with one or more other races | P010005 | 02 | 9 |
| | Asian alone or in combination with one or more | | | |
| | other races | P010006 | 02 | 9 |
| | Native Hawaiian and Other Pacific Islander alone | | | |
| | or in combination with one or more other races | P010007 | 02 | 9 |
| | Some other race alone or in combination with one | | | |
| | or more other races | P010008 | 02 | 9 |
| | Hispanic or Latino: | P010009 | 02 | 9 |
| | White alone or in combination with one or more | | | |
| | other races | P010010 | 02 | 9 |
| | Black or African American alone or in combination | | | |
| | with one or more other races | P010011 | 02 | 9 |
| | American Indian and Alaska Native alone or in | | | |
| | combination with one or more other races | P010012 | 02 | 9 |
| | Asian alone or in combination with one or more | | | |
| | other races | P010013 | 02 | 9 |
| | Native Hawaiian and Other Pacific Islander alone | | | |
| | or in combination with one or more other races | P010014 | 02 | 9 |
| | Some other race alone or in combination with one | | | |
| | or more other races | P010015 | 02 | 9 |
| | | | | |

| Table number | Table contents | Data dictionary reference name | Seg- ment | Max size |
|-----------------|---|---|--------------|-------------|
| P11. | HISPANIC OR LATINO [1] | | | |
| | Universe: People who are Hispanic or Latino | | | |
| | Total | P011001 | 02 | 9 |
| P12. | SEX BY AGE [49] | | | |
| | Universe: Total population | | | |
| | Total: | P012001 | 02 | 9 |
| | Male: | P012002 | 02 | 9 |
| | Under 5 years | P012003 | 02 | 9 |
| | 5 to 9 years | P012004 | 02 | 9 |
| | 10 to 14 years | P012005 | 02 | 9 |
| | 15 to 17 years | P012006 | 02 | 9 |
| | 18 and 19 years | P012007 | 02 | 9 |
| | 20 years | P012008 | 02 | 9 |
| | 21 years | P012009 | 02 | 9 |
| | 22 to 24 years | P012010 | 02 | 9 |
| | 25 to 29 years | P012011 | 02 | 9 |
| | 30 to 34 years | P012012 | 02 | 9 |
| | 35 to 39 years | P012013 | 02 | 9 |
| | 40 to 44 years | P012014 | 02 | 9 |
| | 45 to 49 years | P012015 | 02 | 9 |
| | 50 to 54 years | P012016 | 02 02 | 9 |
| | 55 to 59 years 60 and 61 years | P012017 P012018 | 02 | 9 9 |
| | 62 to 64 years | P012019 | 02 | 9 |
| | 65 and 66 years | P012020 | 02 | 9 |
| | 67 to 69 years | P012021 | 02 | 9 |
| | 70 to 74 years | P012022 | 02 | 9 |
| | 75 to 79 years | P012023 | 02 | 9 |
| | 80 to 84 years | P012024 | 02 | 9 |
| | 85 years and over | P012025 | 02 | 9 |
| | Female: | P012026 | 02 | 9 |
| | Under 5 years | P012027 | 02 | 9 |
| | 5 to 9 years | P012028 | 02 | 9 |
| | 10 to 14 years | P012029 | 02 | 9 |
| | 15 to 17 years | P012030 | 02 | 9 |
| | 18 and 19 years | P012031 | 02 | 9 |
| | 20 years | P012032 | 02 | 9 |
| | 21 years | P012033 | 02 | 9 |
| | 22 to 24 years | P012034 | 02 | 9 |
| | 25 to 29 years | P012035 | 02 | 9 |
| | 30 to 34 years | P012036 | 02 | 9 |
| | 35 to 39 years | P012037 | 02 | 9 |
| | 40 to 44 years | P012038 | 02 | 9 |
| | 45 to 49 years | P012039 | 02 | 9 |
| | 50 to 54 years | P012040 | 02 | 9 |
| | 55 to 59 years | P012041 | 02 | 9 |
| | 60 and 61 years | P012042 | 02 | 9 |
| | 62 to 64 years | P012043 | 02 | 9 |
| | 65 and 66 years | P012044 | 02 | 9 |

7–40 Data Dictionary

| Table number | Table contents | Data dictionary reference name | Seg- ment | Max size |
|-----------------|---|---|--------------|-------------|
| P12. | SEX BY AGE [49]—Con. | | | |
| | Total—Con. | | | |
| | Female—Con. | | | |
| | 67 to 69 years | P012045 | 02 | 9 |
| | 70 to 74 years | P012046 | 02 | 9 |
| | 75 to 79 years | P012047 | 02 | 9 |
| | 80 to 84 years | P012048 | 02 | 9 |
| | 85 years and over | P012049 | 02 | 9 |
| P13. | MEDIAN AGE BY SEX [3] (1 expressed decimal) Universe: Total population Median age— | | | |
| | Both sexes | P013001 | 02 | 9 |
| | Male | P013002 | 02 | 9 |
| | Female | P013003 | 02 | 9 |
| P14. | SEX BY AGE FOR THE POPULATION UNDER 20 YEARS [43] | | | |
| | Universe: Population under 20 years | | | |
| | Total: | P014001 | 02 | 9 |
| | Male: | P014002 | 02 | 9 |
| | Under 1 year | P014003 | 02 | 9 |
| | l year | P014004 | 02 | 9 |
| | 2 years | P014005 | 02 | 9 |
| | 3 years | P014006 | 02 | 9 |
| | 4 years | P014007 | 02 | 9 |
| | 5 years | P014008 | 02 | 9 |
| | 6 years | P014009 | 02 | 9 |
| | 7 years | P014010 | 02 | 9 |
| | 8 years | P014011 | 02 | 9 |
| | 9 years | P014012 | 02 | 9 |
| | 10 years | P014013 | 02 | 9 |
| | 11 years | P014014 | 02 | 9 |
| | 12 years | P014015 | 02 | 9 |
| | 13 years | P014016 | 02 | 9 |
| | 14 years | P014017 | 02 | 9 |
| | 15 years | P014018 | 02 | 9 |
| | 16 years | P014019 | 02 | 9 |
| | 17 years | P014020 | 02 | 9 |
| | 18 years | P014021 | 02 | 9 |
| | 19 years | P014022 | 02 | 9 |
| | Female: | P014023 | 02 | 9 |
| | Under 1 year | P014024 | 02 | 9 |
| | 1 year | P014025 | 02 | 9 |
| | 2 years | P014026 | 02 | 9 |
| | 3 years | P014027 | 02 | 9 |
| | 4 years | P014028 | 02 | 9 |
| | 5 years | P014029 | 02 | 9 |
| | 6 years | P014030 | 02 | 9 |
| | 7 years | P014031 | 02 | 9 |

| Table number | Table contents | Data dictionary reference name | Seg- ment | Max size |
|-----------------|---|---|--------------|-------------|
| P14. | SEX BY AGE FOR THE POPULATION UNDER 20 YEARS [43]—Con. | | | |
| | Total—Con. | | | |
| | Female—Con. | DO1 4022 | 0.2 | 0 |
| | 8 years | P014032 | 02 | 9 |
| | 9 years | P014033 | 02 02 | 9 9 |
| | 10 years 11 years | P014034 P014035 | 02 | 9 |
| | 12 years | P014036 | 02 | 9 |
| | 13 years | P014037 | 02 | 9 |
| | 14 years | P014038 | 02 | 9 |
| | 15 years | P014039 | 02 | 9 |
| | 16 years | P014040 | 02 | 9 |
| | 17 years | P014041 | 02 | 9 |
| | 18 years | P014042 | 02 | 9 |
| | 19 years | P014043 | 02 | 9 |
| P15. | HOUSEHOLDS [1] | | | |
| | Universe: Households | | | |
| | Total | P015001 | 02 | 9 |
| D16 | PORTUGATION IN HOUSEHOLDS (1) | | | |
| P16. | POPULATION IN HOUSEHOLDS [1] | | | |
| | Universe: Population in households Total | P016001 | 02 | 9 |
| | | 1010001 | 02 | 9 |
| P17. | AVERAGE HOUSEHOLD SIZE [1] | | | |
| | (2 expressed decimals) | | | |
| | Universe: Households | DO17001 | 0.2 | 0 |
| | Average household size | P017001 | 02 | 9 |
| P18. | HOUSEHOLD SIZE, HOUSEHOLD TYPE, AND | | | |
| | PRESENCE OF OWN CHILDREN [19] | | | |
| | Universe: Households | | | |
| | Total: | P018001 | 02 | 9 |
| | 1-person household: | P018002 | 02 | 9 |
| | Male householder Female householder | P018003 P018004 | 02 02 | 9 9 |
| | 2 or more person household: | P018004 | 02 | 9 |
| | Family households: | P018006 | 02 | 9 |
| | Married-couple family: | P018007 | 02 | 9 |
| | With own children under 18 years | P018008 | 02 | 9 |
| | No own children under 18 years | P018009 | 02 | 9 |
| | Other family: | P018010 | 02 | 9 |
| | Male householder, no wife present: | P018011 | 02 | 9 |
| | With own children under 18 years | P018012 | 02 | 9 |
| | No own children under 18 years | P018013 | 02 | 9 |
| | Female householder, no husband present: | P018014 | 02 | 9 |
| | | DO1001F | 02 | 9 |
| | With own children under 18 years | P018015 | | |
| | No own children under 18 years | P018016 | 02 | 9 |
| | No own children under 18 years Nonfamily households: | P018016 P018017 | 02 02 | 9 9 |
| | No own children under 18 years | P018016 | 02 | 9 |

7–42 Data Dictionary

| Table number | Table contents | Data dictionary reference name | Seg- ment | Max size |
|-----------------|---|---|--------------|--------------|
| File 03 | File Linking Fields (comma delimited) | | | |
| | Field name | Data dictionary reference name | MAX size | Data type |
| | ntification | FILEID | 6 | A/N |
| | .SAbbreviation (USPS) | STUSAB | 2 | A /N |
| | eristic Iteration eristic Iteration File Sequence Number | CHARITER CIFSN | 2 | A/N A/N |
| | Record Number | LOGRECNO | 7 | N |
| P19. | HOUSEHOLDS BY PRESENCE OF PEOPLE UNDER | | | |
| | 18 YEARS BY HOUSEHOLD TYPE [19] | | | |
| | Universe: Households | B010001 | 0.2 | |
| | Total: Households with one or more people under 18 years: | P019001 P019002 | 03 03 | 9 |
| | Family households: | P019003 | 03 | 9 |
| | Married-couple family | P019004 | 03 | 9 |
| | Other family: | P019005 | 03 | 9 |
| | Male householder, no wife present | P019006 | 03 | 9 |
| | Female householder, no husband present | P019007 | 03 | 9 |
| | Nonfamily households: | P019008 | 03 | 9 |
| | Male householder | P019009 | 03 | 9 |
| | Female householder Households with no people under 18 years: | P019010 P019011 | 03 03 | 9 |
| | Family households: | P019012 | 03 | 9 |
| | Married-couple family | P019013 | 03 | 9 |
| | Other family: | P019014 | 03 | 9 |
| | Male householder, no wife present | P019015 | 03 | 9 |
| | Female householder, no husband present | P019016 | 03 | 9 |
| | Nonfamily households: | P019017 | 03 | 9 |
| | Male householder | P019018 | 03 | 9 |
| | Female householder | P019019 | 03 | 9 |
| P20. | HOUSEHOLDS BY AGE OF HOUSEHOLDER BY HOUSEHOLD TYPE (INCLUDING LIVING ALONE) BY PRESENCE OF OWN CHILDREN [31] Universe: Households | | | |
| | Total: | P020001 | 03 | 9 |
| | Householder 15 to 64 years: | P020002 | 03 | 9 |
| | Family households: | P020003 | 03 | 9 |
| | Married-couple family: | P020004 | 03 | 9 |
| | With own children under 18 years | P020005 | 03 | 9 |
| | No own children under 18 years | P020006 | 03 | 9 |
| | Other family: | P020007 | 03 03 | 9 |
| | Male householder, no wife present: With own children under 18 years | P020008 P020009 | 03 | 9 |
| | No own children under 18 years | P020010 | 03 | 9 |
| | Female householder, no husband present: | P020011 | 03 | 9 |
| | With own children under 18 years | P020012 | 03 | 9 |
| | No own children under 18 years | P020013 | 03 | 9 |
| | | | | |

| Table number | Table contents | Data dictionary reference | Seg- | Max |
|-----------------|---|---------------------------------|------|------|
| | | name | ment | size |
| P20. | HOUSEHOLDS BY AGE OF HOUSEHOLDER BY HOUSEHOLD TYPE (INCLUDING LIVING ALONE) BY PRESENCE OF OWN CHILDREN [31]—Con. Total—Con. | | | |
| | Householder 15 to 64 years—Con. | | | |
| | Nonfamily households: | P020014 | 03 | 9 |
| | Householder living alone | P020015 | 03 | 9 |
| | Householder not living alone | P020016 | 03 | 9 |
| | Householder 65 years and over: | P020017 | 03 | 9 |
| | Family households: | P020018 | 03 | 9 |
| | Married-couple family: | P020019 | 03 | 9 |
| | With own children under 18 years | P020020 | 03 | 9 |
| | No own children under 18 years | P020021 | 03 | 9 |
| | Other family: | P020022 | 03 | 9 |
| | Male householder, no wife present: | P020023 | 03 | 9 |
| | With own children under 18 years | P020024 | 03 | 9 |
| | No own children under 18 years | P020025 | 03 | 9 |
| | Female householder, no husband present: | P020026 | 03 | 9 |
| | With own children under 18 years | P020027 | 03 | 9 |
| | No own children under 18 years | P020028 | 03 | 9 |
| | Nonfamily households: | P020029 | 03 | 9 |
| | Householder living alone | P020030 | 03 | 9 |
| | Householder not living alone | P020031 | 03 | 9 |
| P21. | HOUSEHOLD TYPE BY AGE OF HOUSEHOLDER [19 Universe: Households | 1 | | |
| | Total: | P021001 | 03 | 9 |
| | Family households: | P021002 | 03 | 9 |
| | Householder 15 to 24 years | P021003 | 03 | 9 |
| | Householder 25 to 34 years | P021004 | 03 | 9 |
| | Householder 35 to 44 years | P021005 | 03 | 9 |
| | Householder 45 to 54 years | P021006 | 03 | 9 |
| | Householder 55 to 64 years | P021007 | 03 | 9 |
| | Householder 65 to 74 years | P021008 | 03 | 9 |
| | Householder 75 to 84 years | P021009 | 03 | 9 |
| | Householder 85 years and over | P021010 | 03 | 9 |
| | Nonfamily households: | P021011 | 03 | 9 |
| | Householder 15 to 24 years | P021012 | 03 | 9 |
| | Householder 25 to 34 years | P021013 | 03 | 9 |
| | Householder 35 to 44 years | P021014 | 03 | 9 |
| | Householder 45 to 54 years | P021015 | 03 | 9 |
| | Householder 55 to 64 years | P021016 | 03 | 9 |
| | Householder 65 to 74 years | P021017 | 03 | 9 |
| | Householder 75 to 84 years | P021018 | 03 | 9 |
| | Householder 85 years and over | P021019 | 03 | 9 |
| | | | | |

7–44 Data Dictionary

| Table number | Table contents | Data dictionary reference name | Seg- ment | Max size |
|-----------------|--|---|--------------|-------------|
| P22. | HOUSEHOLDS BY PRESENCE OF PEOPLE 60 YEARS AND OVER, HOUSEHOLD SIZE, AND HOUSEHOLD TYPE [11] | | | |
| | Universe: Households Total: | P022001 | 03 | 9 |
| | Households with one or more people 60 years and over: | P022002 | 03 | 9 |
| | 1-person household | P022003 | 03 | 9 |
| | 2-or-more person household: | P022004 | 03 | 9 |
| | Family households | P022005 | 03 | 9 |
| | Nonfamily households | P022006 | 03 | 9 |
| | Households with no people 60 years and over: | P022007 | 03 | 9 |
| | 1-person household | P022008 | 03 | 9 |
| | 2-or-more person household: | P022009 | 03 | 9 |
| | Family households | P022010 | 03 | 9 |
| | Nonfamily households | P022011 | 03 | 9 |
| P23. | HOUSEHOLDS BY PRESENCE OF PEOPLE 65 YEARS AND OVER, HOUSEHOLD SIZE, AND HOUSEHOLD TYPE [11] Universe: Households | | | |
| | Total: | P023001 | 03 | 9 |
| | Households with one or more people 65 years and | . 02000. | | |
| | over: | P023002 | 03 | 9 |
| | 1-person household | P023003 | 03 | 9 |
| | 2-or-more person household: | P023004 | 03 | 9 |
| | Family households | P023005 | 03 | 9 |
| | Nonfamily households | P023006 | 03 | 9 |
| | Households with no people 65 years and over: | P023007 | 03 | 9 |
| | 1-person household | P023008 | 03 | 9 |
| | 2-or-more person household: | P023009 | 03 | 9 |
| | Family households Nonfamily households | P023010 P023011 | 03 03 | 9 |
| P24. | HOUSEHOLDS BY PRESENCE OF PEOPLE 75 YEARS AND OVER, HOUSEHOLD SIZE, AND HOUSEHOLD | F023011 | US | 9 |
| | TYPE [11] Universe: Households | | | |
| | Total: | P024001 | 03 | 9 |
| | Households with one or more people 75 years and | 1021001 | 03 | 3 |
| | over: | P024002 | 03 | 9 |
| | 1-person household | P024003 | 03 | 9 |
| | 2-or-more person household: | P024004 | 03 | 9 |
| | Family households | P024005 | 03 | 9 |
| | Nonfamily households | P024006 | 03 | 9 |
| | Households with no people 75 years and over: | P024007 | 03 | 9 |
| | 1-person household | P024008 | 03 | 9 |
| | 2-or-more person household: | P024009 | 03 | 9 |
| | Family households | P024010 | 03 | 9 |
| | Nonfamily households | P024011 | 03 | 9 |

| Table number | Table contents | Data dictionary reference name | Seg- ment | Max size |
|-----------------|---|--|--|--|
| P25. | HOUSEHOLDS BY PRESENCE OF NONRELATIVES [3 | 3] | - | |
| | Universe: Households | | | |
| | Total: | P025001 | 03 | 9 |
| | Households with one or more nonrelatives | P025002 | 03 | 9 |
| | Households with no nonrelatives | P025003 | 03 | 9 |
| P26. | HOUSEHOLD TYPE BY HOUSEHOLD SIZE [16] | | | |
| | Universe: Households | | | |
| | Total: | P026001 | 03 | 9 |
| | Family households: | P026002 | 03 | 9 |
| | 2-person household | P026003 | 03 | 9 |
| | 3-person household | P026004 | 03 | 9 |
| | 4-person household | P026005 | 03 | 9 |
| | 5-person household | P026006 | 03 | 9 |
| | 6-person household | P026007 | 03 | 9 |
| | 7-or-more person household | P026008 | 03 | 9 |
| | Nonfamily households: | P026009 | 03 | 9 |
| | 1-person household | P026010 | 03 | 9 |
| | 2-person household | P026011 | 03 | 9 |
| | 3-person household | P026012 | 03 | 9 |
| | 4-person household | P026013 | 03 | 9 |
| | 5-person household | P026014 | 03 | 9 |
| | 6-person household | P026015 | 03 | 9 |
| | 7-or-more person household | P026016 | 03 | 9 |
| P27. | RELATIONSHIP BY HOUSEHOLD TYPE (INCLUD- | | | |
| | ING LIVING ALONE) [27] | | | |
| | Universe: Total population | | | |
| | Total: | P027001 | 03 | 9 |
| | In households: | P027002 | 03 | 9 |
| | In family households: | | | |
| | in failing floascilolas. | P027003 | 03 | 9 |
| | Householder: | P027003 P027004 | 03 03 | 9 9 |
| | • | P027004 | | |
| | Householder: | P027004 P027005 | 03 | 9 9 |
| | Householder: Male Female | P027004 P027005 P027006 | 03 03 | 9 9 9 |
| | Householder: Male | P027004 P027005 P027006 P027007 | 03 03 03 03 | 9 9 9 9 |
| | Householder: Male Female Spouse Child: | P027004 P027005 P027006 P027007 P027008 | 03 03 03 | 9 9 9 |
| | Householder: Male Female Spouse Child: Natural-born or adopted | P027004 P027005 P027006 P027007 P027008 P027009 | 03 03 03 03 03 03 | 9 9 9 9 9 |
| | Householder: Male Female Spouse Child: Natural-born or adopted Step | P027004 P027005 P027006 P027007 P027008 P027009 P027010 | 03 03 03 03 03 03 03 | 9 9 9 9 9 |
| | Householder: Male Female Spouse Child: Natural-born or adopted | P027004 P027005 P027006 P027007 P027008 P027009 P027010 P027011 | 03 03 03 03 03 03 03 03 | 9 9 9 9 9 9 |
| | Householder: Male Female Spouse Child: Natural-born or adopted Step Grandchild | P027004 P027005 P027006 P027007 P027008 P027010 P027011 P027012 | 03 03 03 03 03 03 03 03 03 | 9 9 9 9 9 9 |
| | Householder: Male Female Spouse Child: Natural-born or adopted Step Grandchild Brother or sister Parent | P027004 P027005 P027006 P027007 P027008 P027010 P027011 P027012 P027013 | 03 03 03 03 03 03 03 03 03 03 | 9 9 9 9 9 9 9 |
| | Householder: Male Female Spouse Child: Natural-born or adopted Step Grandchild Brother or sister Parent Other relatives | P027004 P027005 P027006 P027007 P027008 P027010 P027011 P027011 P027012 P027013 P027014 | 03 03 03 03 03 03 03 03 03 03 | 9 9 9 9 9 9 9 9 |
| | Householder: Male Female Spouse Child: Natural-born or adopted Step Grandchild Brother or sister Parent Other relatives Nonrelatives | P027004 P027005 P027006 P027007 P027008 P027010 P027011 P027012 P027013 P027014 P027015 | 03 03 03 03 03 03 03 03 03 03 03 | 9 9 9 9 9 9 9 9 |
| | Householder: Male Female Spouse Child: Natural-born or adopted Step Grandchild Brother or sister Parent Other relatives Nonrelatives In nonfamily households: | P027004 P027005 P027006 P027007 P027008 P027010 P027011 P027012 P027013 P027014 P027015 P027016 | 03 03 03 03 03 03 03 03 03 03 03 03 | 9 9 9 9 9 9 9 9 9 9 |
| | Householder: Male Female Spouse Child: Natural-born or adopted Step Grandchild Brother or sister Parent Other relatives Nonrelatives | P027004 P027005 P027006 P027007 P027008 P027010 P027011 P027012 P027013 P027014 P027015 | 03 03 03 03 03 03 03 03 03 03 03 | 9 9 9 9 9 9 9 9 |

7–46 Data Dictionary

| | Table contents | dictionary reference name | Seg- ment | Max size |
|------|--|---------------------------------|--------------|-------------|
| P27. | RELATIONSHIP BY HOUSEHOLD TYPE (INCLUD- | | | |
| | ING LIVING ALONE) [27]—Con. | | | |
| | Total—Con. | | | |
| | In households—Con. | | | |
| | In nonfamily households—Con. | | | |
| | Female householder: | P027020 | 03 | 9 |
| | Living alone | P027021 | 03 | 9 |
| | Not living alone | P027022 | 03 | 9 |
| | Nonrelatives | P027023 | 03 | 9 |
| | In group quarters: | P027024 | 03 | 9 |
| | Institutionalized population | P027025 | 03 | 9 |
| | Noninstitutionalized population | P027026 | 03 | 9 |
| | Coverage improvement adjustment | P027027 | 03 | 9 |
| P28. | RELATIONSHIP BY HOUSEHOLD TYPE FOR THE | | | |
| | POPULATION UNDER 18 YEARS [17] Universe: Population under 18 years | | | |
| | Total: | P028001 | 03 | 9 |
| | In households: | P028001 | 03 | 9 |
| | Householder or spouse | P028003 | 03 | 9 |
| | Related child: | P028004 | 03 | 9 |
| | Own child: | P028005 | 03 | 9 |
| | In married-couple family | P028006 | 03 | 9 |
| | In other family: | P028007 | 03 | 9 |
| | Male householder, no wife present | P028008 | 03 | 9 |
| | Female householder, no husband present | P028009 | 03 | 9 |
| | Other relatives: | P028010 | 03 | 9 |
| | Grandchild | P028011 | 03 | 9 |
| | Other relatives | P028012 | 03 | 9 |
| | Nonrelatives | P028013 | 03 | 9 |
| | In group quarters: | P028014 | 03 | 9 |
| | Institutionalized population | P028015 | 03 | 9 |
| | Noninstitutionalized population | P028016 | 03 | 9 |
| | Coverage improvement adjustment | P028017 | 03 | 9 |
| P29. | RELATIONSHIP BY AGE FOR THE POPULATION | | | |
| | UNDER 18 YEARS [46] Universe: Population under 18 years | | | |
| | Total: | P029001 | 03 | 9 |
| | In households: | P029002 | 03 | 9 |
| | Householder or spouse | P029003 | 03 | 9 |
| | Related child: | P029004 | 03 | 9 |
| | Own child: | P029005 | 03 | 9 |
| | Under 3 years | P029006 | 03 | 9 |
| | 3 and 4 years | P029007 | 03 | 9 |
| | 5 years | P029008 | 03 | 9 |
| | 6 to 11 years | P029009 | 03 | 9 |
| | 12 and 13 years | P029010 | 03 | 9 |
| | 14 years | P029011 | 03 | 9 |
| | 15 to 17 years | P029012 | 03 | 9 |

| UNDER 18 YEARS [4 Total—Con. In households—Con Related child—Co Other relatives: | n. | P029013 P029014 P029015 P029016 | 03 03 03 | 9 |
|--|----------------|--|----------------|--------|
| Total—Con. In households—Con Related child—Co Other relatives: | n. | P029014 P029015 | 03 | |
| In households—Con Related child—Co Other relatives: | n. | P029014 P029015 | 03 | |
| Related child—Co Other relatives: | n. | P029014 P029015 | 03 | |
| Other relatives: | | P029014 P029015 | 03 | |
| | | P029014 P029015 | 03 | |
| | | P029015 | | 9 |
| Under 3 years | | | 03 | _ |
| 3 and 4 years | | P029016 | 0.2 | 9 |
| 5 years | | P029017 | 03 03 | 9 9 |
| 6 to 11 years 12 and 13 yea | rc . | P029017 | 03 | 9 |
| 14 years | us | P029018 | 03 | 9 |
| 15 to 17 years | = | P029019 | 03 | 9 |
| Nonrelatives: | • | P029021 | 03 | 9 |
| Under 3 years | | P029022 | 03 | 9 |
| 3 and 4 years | | P029023 | 03 | 9 |
| 5 years | | P029024 | 03 | 9 |
| 6 to 11 years | | P029025 | 03 | 9 |
| 12 and 13 years | | P029026 | 03 | 9 |
| 14 years | | P029027 | 03 | 9 |
| 15 to 17 years | | P029028 | 03 | 9 |
| In group quarters: | | P029029 | 03 | 9 |
| Institutionalized p | opulation: | P029030 | 03 | 9 |
| Under 3 years | | P029031 | 03 | 9 |
| 3 and 4 years | | P029032 | 03 | 9 |
| 5 years | | P029033 | 03 | 9 |
| 6 to 11 years | | P029034 | 03 | 9 |
| 12 and 13 years | | P029035 | 03 | 9 |
| 14 years | | P029036 | 03 | 9 |
| 15 to 17 years | | P029037 | 03 | 9 |
| Noninstitutionaliz | ed population: | P029038 | 03 | 9 |
| Under 3 years | | P029039 | 03 | 9 |
| 3 and 4 years | | P029040 | 03 | 9 |
| 5 years | | P029041 | 03 | 9 |
| 6 to 11 years | | P029042 | 03 | 9 |
| 12 and 13 years | | P029043 | 03 | 9 |
| 14 years | | P029044 | 03 | 9 |
| 15 to 17 years Coverage improvem | ant adjustment | P029045 P029046 | 03 03 | 9 9 |

7–48 Data Dictionary

| Table number | Table contents | Data dictionary reference name | Seg- ment | Max size |
|----------------------|---|---|--------------|--------------|
| P30. | RELATIONSHIP BY HOUSEHOLD TYPE (INCLUDING LIVING ALONE) FOR THE POPULATION 65 YEARS AND OVER [22] Universe: Population 65 years and over | | | |
| | Total: | P030001 | 03 | 9 |
| | In households: | P030001 | 03 | 9 |
| | In family households: | P030003 | 03 | 9 |
| | Householder: | P030004 | 03 | 9 |
| | Male | P030005 | 03 | 9 |
| | Female | P030006 | 03 | 9 |
| | Spouse | P030007 | 03 | 9 |
| | Parent | P030008 | 03 | 9 |
| | Other relatives | P030009 | 03 | 9 |
| | Nonrelatives | P030010 | 03 | 9 |
| | In nonfamily households: | P030011 | 03 | 9 |
| | Male householder: | P030012 | 03 | 9 |
| | Living alone | P030013 | 03 | 9 |
| | Not living alone | P030014 | 03 | 9 |
| | Female householder: | P030015 | 03 | 9 |
| | Living alone | P030016 | 03 | 9 |
| | Not living alone | P030017 | 03 | 9 |
| | Nonrelatives | P030018 | 03 | 9 |
| | In group quarters: | P030019 | 03 | 9 |
| | Institutionalized population | P030020 | 03 | 9 |
| | Noninstitutionalized population | P030021 | 03 | 9 |
| | Coverage improvement adjustment | P030022 | 03 | 9 |
| P31. | FAMILIES [1] | | | |
| | Universe: Families | | | |
| | Total | P031001 | 03 | 9 |
| D 22 | | | | |
| P32. | POPULATION IN FAMILIES [1] | | | |
| | Universe: Population in families | 0022001 | 0.2 | 0 |
| | Total | P032001 | 03 | 9 |
| P33. | AVERAGE FAMILY SIZE [1] (2 expressed decimals) | | | |
| | Universe: Families | | | |
| | Average family size | P033001 | 03 | 9 |
| File 04 | File Linking Fields (comma delimited) | | | |
| | Field same | Data dictionary | | |
| | Field name | reference | MAX size | Data type |
| | | | | |
| File Ider | ntification | FII FID | 6 | A/N |
| | ntification SAbbreviation (USPS) | FILEID STUSAB | 6 2 | A/N A |
| State/U. | ntification SAbbreviation (USPS) eristic Iteration | FILEID STUSAB CHARITER | | - |
| State/U. Characte | SAbbreviation (USPS) | STUSAB | 2 | Α |

| Table number | Table contents | Data dictionary reference name | Seg- ment | Max size |
|-----------------|---|---|--|--------------------------------------|
| P34. | FAMILY TYPE BY PRESENCE AND AGE OF OWN | | | |
| | CHILDREN [20] | | | |
| | Universe: Families | | | |
| | Total: | P034001 | 04 | 9 |
| | Married-couple family: | P034002 | 04 | 9 |
| | With own children under 18 years: | P034003 | 04 | 9 |
| | Under 6 years only | P034004 | 04 | 9 |
| | Under 6 years and 6 to 17 years | P034005 | 04 | 9 |
| | 6 to 17 years only | P034006 | 04 | 9 |
| | No own children under 18 years | P034007 | 04 | 9 |
| | Other family: | P034008 | 04 | 9 |
| | Male householder, no wife present: | P034009 | 04 | 9 |
| | With own children under 18 years: | P034010 | 04 | 9 |
| | Under 6 years only | P034011 | 04 | 9 |
| | Under 6 years and 6 to 17 years | P034012 | 04 | 9 |
| | 6 to 17 years only | P034013 | 04 | 9 |
| | No own children under 18 years | P034014 | 04 | 9 |
| | Female householder, no husband present: | P034015 | 04 | 9 |
| | With own children under 18 years: | P034016 | 04 | 9 |
| | Under 6 years only | P034017 | 04 | 9 |
| | Under 6 years and 6 to 17 years | P034018 | 04 | 9 |
| | 6 to 17 years only | P034019 | 04 | 9 |
| | No own children under 18 years | P034020 | 04 | 9 |
| P35. | FAMILY TYPE BY PRESENCE AND AGE OF RELATED |) | | |
| | CHILDREN [20] | | | |
| | Universe: Families | | | |
| | Total: | P035001 | 04 | 9 |
| | Married-couple family: | P035002 | 04 | 9 |
| | With related children under 18 years: | | | 0 |
| | Trick related emilianes and years. | P035003 | 04 | 9 |
| | Under 6 years only | P035003 P035004 | 04 04 | 9 |
| | | | | |
| | Under 6 years only | P035004 | 04 | 9 |
| | Under 6 years only Under 6 years and 6 to 17 years | P035004 P035005 | 04 04 | 9 9 9 |
| | Under 6 years only Under 6 years and 6 to 17 years 6 to 17 years only | P035004 P035005 P035006 | 04 04 04 | 9 9 9 |
| | Under 6 years only Under 6 years and 6 to 17 years 6 to 17 years only No related children under 18 years | P035004 P035005 P035006 P035007 | 04 04 04 04 | 9 9 9 9 |
| | Under 6 years only Under 6 years and 6 to 17 years 6 to 17 years only No related children under 18 years Other family: | P035004 P035005 P035006 P035007 P035008 | 04 04 04 04 04 | 9 9 9 9 |
| | Under 6 years only Under 6 years and 6 to 17 years 6 to 17 years only No related children under 18 years Other family: Male householder, no wife present: | P035004 P035005 P035006 P035007 P035008 P035009 | 04 04 04 04 04 04 | 9 9 9 9 9 |
| | Under 6 years only Under 6 years and 6 to 17 years 6 to 17 years only No related children under 18 years Other family: Male householder, no wife present: With related children under 18 years: | P035004 P035005 P035006 P035007 P035008 P035009 P035010 | 04 04 04 04 04 04 | 9 9 9 9 9 |
| | Under 6 years only Under 6 years and 6 to 17 years 6 to 17 years only No related children under 18 years Other family: Male householder, no wife present: With related children under 18 years: Under 6 years only | P035004 P035005 P035006 P035007 P035008 P035009 P035010 P035011 | 04 04 04 04 04 04 04 | 9 9 9 9 9 9 |
| | Under 6 years only Under 6 years and 6 to 17 years 6 to 17 years only No related children under 18 years Other family: Male householder, no wife present: With related children under 18 years: Under 6 years only Under 6 years and 6 to 17 years | P035004 P035005 P035006 P035007 P035008 P035009 P035010 P035011 | 04 04 04 04 04 04 04 04 | 9 9 9 9 9 9 |
| | Under 6 years only Under 6 years and 6 to 17 years 6 to 17 years only No related children under 18 years Other family: Male householder, no wife present: With related children under 18 years: Under 6 years only Under 6 years and 6 to 17 years 6 to 17 years only | P035004 P035005 P035006 P035007 P035008 P035010 P035011 P035012 P035013 P035014 | 04 04 04 04 04 04 04 04 | 9 9 9 9 9 9 9 |
| | Under 6 years only Under 6 years and 6 to 17 years 6 to 17 years only No related children under 18 years Other family: Male householder, no wife present: With related children under 18 years: Under 6 years only Under 6 years and 6 to 17 years 6 to 17 years only No related children under 18 years | P035004 P035005 P035006 P035007 P035008 P035010 P035011 P035012 P035013 P035014 P035015 | 04 04 04 04 04 04 04 04 04 | 9 9 9 9 9 9 9 |
| | Under 6 years only Under 6 years and 6 to 17 years 6 to 17 years only No related children under 18 years Other family: Male householder, no wife present: With related children under 18 years: Under 6 years only Under 6 years and 6 to 17 years 6 to 17 years only No related children under 18 years Female householder, no husband present: With related children under 18 years: | P035004 P035005 P035006 P035007 P035008 P035010 P035011 P035012 P035013 P035014 P035015 P035016 | 04 04 04 04 04 04 04 04 04 04 | 9 9 9 9 9 9 9 9 |
| | Under 6 years only Under 6 years and 6 to 17 years 6 to 17 years only No related children under 18 years Other family: Male householder, no wife present: With related children under 18 years: Under 6 years only Under 6 years and 6 to 17 years 6 to 17 years only No related children under 18 years Female householder, no husband present: With related children under 18 years: Under 6 years only | P035004 P035005 P035006 P035007 P035008 P035010 P035011 P035012 P035013 P035014 P035015 P035016 P035017 | 04 04 04 04 04 04 04 04 04 04 04 | 9 9 9 9 9 9 9 9 |
| | Under 6 years only Under 6 years and 6 to 17 years 6 to 17 years only No related children under 18 years Other family: Male householder, no wife present: With related children under 18 years: Under 6 years only Under 6 years and 6 to 17 years 6 to 17 years only No related children under 18 years Female householder, no husband present: With related children under 18 years: | P035004 P035005 P035006 P035007 P035008 P035010 P035011 P035012 P035013 P035014 P035015 P035016 | 04 04 04 04 04 04 04 04 04 04 | 9 9 9 9 9 9 9 9 |

7–50 Data Dictionary

| | | Data | | |
|--------|---|--------------------|--------------|-------------|
| Table | Table contents | dictionary | 6 | |
| number | | reference name | Seg- ment | Max size |
| | | Haine | mem | 3126 |
| P36. | OWN CHILDREN UNDER 18 YEARS BY FAMILY | | | |
| | TYPE AND AGE [20] Universe: Own children under 18 years | | | |
| | Total: | P036001 | 04 | 9 |
| | In married-couple families: | P036001 | 04 | 9 |
| | Under 3 years | P036003 | 04 | 9 |
| | 3 and 4 years | P036004 | 04 | 9 |
| | 5 years | P036005 | 04 | 9 |
| | 6 to 11 years | P036006 | 04 | 9 |
| | 12 to 17 years | P036007 | 04 | 9 |
| | In other families: | P036008 | 04 | 9 |
| | Male householder, no wife present: | P036009 | 04 | 9 |
| | Under 3 years | P036010 | 04 | 9 |
| | 3 and 4 years | P036011 | 04 | 9 |
| | 5 years | P036012 | 04 | 9 |
| | 6 to 11 years | P036013 | 04 | 9 |
| | 12 to 17 years | P036014 | 04 | 9 |
| | Female householder, no husband present: | P036015 | 04 | 9 |
| | Under 3 years | P036016 | 04 | 9 |
| | 3 and 4 years | P036017 | 04 | 9 |
| | 5 years | P036018 | 04 | 9 |
| | 6 to 11 years 12 to 17 years | P036019 P036020 | 04 04 | 9 |
| P37. | GROUP QUARTERS POPULATION BY GROUP QUAR- | | | |
| | TERS TYPE [9] | | | |
| | Universe: Population in group quarters Total: | P037001 | 04 | 0 |
| | Institutionalized population: | P037001 | 04 | 9 |
| | Correctional institutions | P037002 | 04 | 9 |
| | Nursing homes | P037003 | 04 | 9 |
| | Other institutions | P037001 | 04 | 9 |
| | Noninstitutionalized population: | P037006 | 04 | 9 |
| | College dormitories (includes college quarters off | | | |
| | campus) | P037007 | 04 | 9 |
| | Military quarters | P037008 | 04 | 9 |
| | Other noninstitutional group quarters | P037009 | 04 | 9 |
| P38. | GROUP QUARTERS POPULATION BY SEX BY AGE BY GROUP QUARTERS TYPE [57] | | | |
| | Universe: Population in group quarters | | | |
| | Total: | P038001 | 04 | 9 |
| | Male: | P038002 | 04 | 9 |
| | Under 18 years: | P038003 | 04 | 9 |
| | Institutionalized population: | P038004 | 04 | 9 |
| | Correctional institutions | P038005 | 04 | 9 |
| | Nursing homes | P038006 | 04 | 9 |
| | Other institutions | P038007 | 04 | 9 |

| Table number | Table contents | Data dictionary reference name | Seg- ment | Max size |
|-----------------|--|---|--------------|-------------|
| P38. | GROUP QUARTERS POPULATION BY SEX BY AGE | | | |
| | BY GROUP QUARTERS TYPE [57]—Con. | | | |
| | Total—Con. | | | |
| | Male—Con. | | | |
| | Under 18 years—Con. | | | |
| | Noninstitutionalized population: | P038008 | 04 | 9 |
| | College dormitories (includes college quarters | | | |
| | off campus) | P038009 | 04 | 9 |
| | Military quarters | P038010 | 04 | 9 |
| | Other noninstitutional group quarters | P038011 | 04 | 9 |
| | 18 to 64 years: | P038012 | 04 | 9 |
| | Institutionalized population: | P038013 | 04 | 9 |
| | Correctional institutions | P038014 | 04 | 9 |
| | Nursing homes | P038015 | 04 | 9 |
| | Other institutions | P038016 | 04 | 9 |
| | Noninstitutionalized population: | P038017 | 04 | 9 |
| | College dormitories (includes college quarters | | | |
| | off campus) | P038018 | 04 | 9 |
| | Military quarters | P038019 | 04 | 9 |
| | Other noninstitutional group quarters | P038020 | 04 | 9 |
| | 65 years and over: | P038021 | 04 | 9 |
| | Institutionalized population: | P038022 | 04 | 9 |
| | Correctional institutions | P038023 | 04 | 9 |
| | Nursing homes | P038024 | 04 | 9 |
| | Other institutions | P038025 | 04 | 9 |
| | Noninstitutionalized population: | P038026 | 04 | 9 |
| | College dormitories (includes college quarters | 0020027 | 0.4 | 0 |
| | off campus) | P038027 | 04 | 9 |
| | Military quarters | P038028 | 04 | 9 |
| | Other noninstitutional group quarters | P038029 | 04 | 9 |
| | Female: | P038030 | 04 | 9 |
| | Under 18 years: | P038031 | 04 | 9 |
| | Institutionalized population: Correctional institutions | P038032 P038033 | 04 04 | 9 |
| | Nursing homes | P038034 | 04 | 9 9 |
| | Other institutions | P038034 | 04 | 9 |
| | Noninstitutionalized population: | P038033 | 04 | 9 |
| | College dormitories (includes college quarters | 1030030 | 04 | 9 |
| | off campus) | P038037 | 04 | 9 |
| | Military quarters | P038037 | 04 | 9 |
| | Other noninstitutional group quarters | P038039 | 04 | 9 |
| | 18 to 64 years: | P038040 | 04 | 9 |
| | Institutionalized population: | P038041 | 04 | 9 |
| | Correctional institutions | P038041 | 04 | 9 |
| | Nursing homes | P038042 | 04 | 9 |
| | Other institutions | P038044 | 04 | 9 |
| | Other mantations | FU36U44 | 04 | 9 |

7–52 Data Dictionary

| Table number | Table contents | Data dictionary reference name | Seg- ment | Max size |
|-----------------|--|---|--------------|-------------|
| P38. | GROUP QUARTERS POPULATION BY SEX BY AGE | • | • | |
| | BY GROUP QUARTERS TYPE [57]—Con. | | | |
| | Total—Con. Female—Con. | | | |
| | 18 to 64 years—Con. | | | |
| | Noninstitutionalized population: | P038045 | 04 | 9 |
| | College dormitories (includes college quarters | 1030013 | 0 1 | 3 |
| | off campus) | P038046 | 04 | 9 |
| | Military quarters | P038047 | 04 | 9 |
| | Other noninstitutional group quarters | P038048 | 04 | 9 |
| | 65 years and over: | P038049 | 04 | 9 |
| | Institutionalized population: | P038050 | 04 | 9 |
| | Correctional institutions | P038051 | 04 | 9 |
| | Nursing homes | P038052 | 04 | 9 |
| | Other institutions | P038053 | 04 | 9 |
| | Noninstitutionalized population: | P038054 | 04 | 9 |
| | College dormitories (includes college quarters | | | _ |
| | off campus) | P038055 | 04 | 9 |
| | Military quarters | P038056 | 04 | 9 |
| | Other noninstitutional group quarters | P038057 | 04 | 9 |
| P39. | POPULATION SUBSTITUTED [5] | | | |
| 1 33. | Universe: Total population | | | |
| | Total: | P039001 | 04 | 9 |
| | Not substituted | P039002 | 04 | 9 |
| | Substituted: | P039003 | 04 | 9 |
| | Noninterview | P039004 | 04 | 9 |
| | Coverage improvement adjustment | P039005 | 04 | 9 |
| P40. | IMPUTATION OF POPULATION ITEMS [3] | | | |
| | Universe: Population not substituted | | | |
| | Total: | P040001 | 04 | 9 |
| | No items allocated | P040002 | 04 | 9 |
| | One or more items allocated | P040003 | 04 | 9 |
| P41. | IMPUTATION OF RACE [3] | | | |
| . 4 | Universe: Population not substituted | | | |
| | Total: | P041001 | 04 | 9 |
| | Allocated | P041002 | 04 | 9 |
| | Not allocated | P041003 | 04 | 9 |
| P42. | IMPUTATION OF HISPANIC OR LATINO [3] | | | |
| . 741 | Universe: Population not substituted | | | |
| | Total: | P042001 | 04 | 9 |
| | Allocated | P042002 | 04 | 9 |
| | Not allocated | P042003 | 04 | 9 |

| Table number | Table contents | Data dictionary reference name | Seg- ment | Max size |
|-----------------|---|--|--------------|--------------|
| P43. | IMPUTATION OF SEX [3] | | | |
| | Universe: Population not substituted | | | |
| | Total: | P043001 | 04 | 9 |
| | Allocated | | | 9 |
| | Not allocated | P043003 | 04 | 9 |
| P44. | IMPUTATION OF AGE [3] Universe: Population not substituted | | | |
| | Total: | P044001 | 04 | 9 |
| | Allocated | | | 9 |
| | Not allocated | P044003 | 04 | 9 |
| P45. | IMPUTATION OF RELATIONSHIP [3] Universe: Population not substituted | | | |
| | Total: | | | 9 |
| | Allocated Not allocated | | | 9 9 |
| | Not allocated | P045003 | 04 | 9 |
| File 05 | File Linking Fields (comma delimited) | | | |
| | Field name | Data dictionary reference name | MAX size | Data type |
| File Iden | itification | FILEID | 6 | A/N |
| State/U. | SAbbreviation (USPS) | STUSAB | 2 | Α |
| | eristic Iteration | CHARITER | 3 | A/N |
| | eristic Iteration File Sequence Number Record Number | P043001 04 P043002 04 P043003 04 P044001 04 P044002 04 P044003 04 P045002 04 P045002 04 P045003 04 Data dictionary reference MAX Down ame size ty FILEID 6 ASTUSAB 2 CHARITER 3 ASSIGNMENT CONTRACTOR AMERICAN ACCORDANCE TO THE STUSAB 2 CHARITER 3 ASSIGNMENT CONTRACTOR AMERICAN ACCORDANCE TO THE STUSAB 2 CHARITER 3 ASSIGNMENT CONTRACTOR AMERICAN ACCORDANCE TO THE STUSAB 2 CHARITER 3 ASSIGNMENT CONTRACTOR AMERICAN ACCORDANCE TO THE STUSAB 2 CHARITER 3 ASSIGNMENT CONTRACTOR AMERICAN ACCORDANCE TO THE STUSAB 2 CHARITER 3 ASSIGNMENT CONTRACTOR AMERICAN ACCORDANCE TO THE STUSAB 2 CHARITER 3 ASSIGNMENT CONTRACTOR AMERICAN ACCORDANCE TO THE STUSAB 2 CHARITER 3 ASSIGNMENT CONTRACTOR AMERICAN ACCORDANCE TO THE STUSAB 2 CHARITER 3 ASSIGNMENT CONTRACTOR AMERICAN ACCORDANCE TO THE STUSAB 2 CHARITER 3 ASSIGNMENT CONTRACTOR AMERICAN ACCORDANCE TO THE STUSAB 2 CHARITER 3 ASSIGNMENT CONTRACTOR AMERICAN ACCORDANCE TO THE STUSAB 2 CHARITER 3 ASSIGNMENT CONTRACTOR AMERICAN ACCORDANCE TO THE STUSAB 2 CHARITER 3 ASSIGNMENT CONTRACTOR AMERICAN ACCORDANCE TO THE STUSAB 2 CHARITER 3 ASSIGNMENT CONTRACTOR AMERICAN ACCORDANCE TO THE STUSAB 2 CHARITER 3 ASSIGNMENT CONTRACTOR AMERICAN ACCORDANCE TO THE STUSAB 2 CHARITER 3 ASSIGNMENT CONTRACTOR AMERICAN ACCORDANCE TO THE STUSAB 2 CHARITER 3 ASSIGNMENT CONTRACTOR AMERICAN ACCORDANCE TO THE STUSAB 2 CHARITER 3 ASSIGNMENT CONTRACTOR AMERICAN ACCORDANCE TO THE STUSAB 2 CHARITER 3 ASSIGNMENT CONTRACTOR AMERICAN ACCORDANCE TO THE STUSAB 2 CHARITER 3 ASSIGNMENT CONTRACTOR AMERICAN ACCORDANCE TO THE STUSAB 2 CHARITER 3 ASSIGNMENT CONTRACTOR AMERICAN ACCORDANCE TO THE STUSAB 2 CHARITER 3 ASSIGNMENT CONTRACTOR AMERICAN ACCORDANCE TO THE STUSAB 2 CHARITER 3 ASSIGNMENT CONTRACTOR AMERICAN ACCORDANCE TO THE STUSAB 2 CHARITER 3 ASSIGNMENT CONTRACTOR AMERICAN ACCORDANCE TO THE STUSAB 2 CHARITER AMERICAN ACCORDANCE TO THE STUSAB | A/N N | |
| P12A. | SEX BY AGE (WHITE ALONE) [49] Universe: People who are White alone | | | |
| | Total: | P012A001 | 05 | 9 |
| | Male: | | | 9 |
| | Under 5 years | P012A003 | 05 | 9 |
| | 5 to 9 years | P012A004 | 05 | 9 |
| | 10 to 14 years | | | 9 |
| | 15 to 17 years | | | 9 |
| | 18 and 19 years | | | 9 |
| | 20 years | | | 9 |
| | 21 years 22 to 24 years | | | 9 9 |
| | 25 to 29 years | | | 9 |
| | 30 to 34 years | | | 9 |
| | 35 to 39 years | | | 9 |
| | 40 to 44 years | P012A014 | | 9 |
| | 45 to 49 years | P012A015 | 05 | 9 |
| | 50 to 54 years | | | 9 |
| | 55 to 59 years | | | 9 |
| | 60 and 61 years | | | 9 |
| | 62 to 64 years | | | 9 |
| | 65 and 66 years | | | 9 9 |
| | 67 to 69 years | FUIZAUZ I | US | 9 |

7–54 Data Dictionary

| Table number | Table contents | Data dictionary reference name | Seg- ment | Max size |
|-----------------|--|---|--------------|-------------|
| P12A. | SEX BY AGE (WHITE ALONE) [49]—Con. | | | |
| | Total—Con. | | | |
| | Male—Con. | | | |
| | 70 to 74 years | P012A022 | 05 | 9 |
| | 75 to 79 years | P012A023 | 05 | 9 |
| | 80 to 84 years | P012A024 | 05 | 9 |
| | 85 years and over | P012A025 | 05 | 9 |
| | Female: | P012A026 | 05 | 9 |
| | Under 5 years | P012A027 | 05 | 9 |
| | 5 to 9 years | P012A028 | 05 | 9 |
| | 10 to 14 years | P012A029 | 05 | 9 |
| | 15 to 17 years | P012A030 | 05 | 9 |
| | 18 and 19 years | P012A031 | 05 | 9 |
| | 20 years | P012A032 | 05 | 9 |
| | 21 years | P012A033 | 05 | 9 |
| | 22 to 24 years | P012A034 | 05 | 9 |
| | 25 to 29 years | P012A035 | 05 | 9 |
| | 30 to 34 years | P012A036 | 05 | 9 |
| | 35 to 39 years | P012A037 | 05 | 9 |
| | 40 to 44 years | P012A038 | 05 | 9 |
| | 45 to 49 years | P012A039 | 05 | 9 |
| | 50 to 54 years | P012A040 | 05 | 9 |
| | 55 to 59 years | P012A041 | 05 | 9 |
| | 60 and 61 years | P012A042 | 05 | 9 |
| | 62 to 64 years | P012A043 | 05 | 9 |
| | 65 and 66 years | P012A044 | 05 | 9 |
| | 67 to 69 years | P012A045 | 05 | 9 |
| | 70 to 74 years | P012A046 | 05 | 9 |
| | 75 to 79 years | P012A047 | 05 | 9 |
| | 80 to 84 years | P012A048 | 05 | 9 |
| | 85 years and over | P012A049 | 05 | 9 |
| P12B. | SEX BY AGE (BLACK OR AFRICAN AMERICAN ALONE) | 1012/1043 | 03 | 3 |
| PIZD. | [49] | | | |
| | Universe: People who are Black or African American | | | |
| | alone | 00120001 | 0.5 | 0 |
| | Total: | P012B001 | 05 | 9 |
| | Male: | P012B002 | 05 | 9 |
| | Under 5 years | P012B003 | 05 | 9 |
| | 5 to 9 years | P012B004 | 05 | 9 |
| | 10 to 14 years | P012B005 | 05 | 9 |
| | 15 to 17 years | P012B006 | 05 | 9 |
| | 18 and 19 years | P012B007 | 05 | 9 |
| | 20 years | P012B008 | 05 | 9 |
| | 21 years | P012B009 | 05 | 9 |
| | 22 to 24 years | P012B010 | 05 | 9 |
| | 25 to 29 years | P012B011 | 05 | 9 |
| | 30 to 34 years | P012B012 | 05 | 9 |
| | 35 to 39 years | P012B013 | 05 | 9 |

| Table number | Table contents | Data dictionary reference name | Seg- ment | Max size |
|-----------------|---|---|--------------|-------------|
| P12B. | SEX BY AGE (BLACK OR AFRICAN AMERICAN ALONE) | | | |
| | [49] —Con. | | | |
| | Total—Con. | | | |
| | Male—Con. | | | |
| | 40 to 44 years | P012B014 | 05 | 9 |
| | 45 to 49 years | P012B015 | 05 | 9 |
| | 50 to 54 years | P012B016 | 05 | 9 |
| | 55 to 59 years | P012B017 | 05 | 9 |
| | 60 and 61 years | P012B018 | 05 | 9 |
| | 62 to 64 years | P012B019 | 05 | 9 |
| | 65 and 66 years | P012B020 | 05 | 9 |
| | 67 to 69 years | P012B021 | 05 | 9 |
| | 70 to 74 years | P012B022 | 05 | 9 |
| | 75 to 79 years | P012B023 | 05 | 9 |
| | 80 to 84 years 85 years and over | P012B024 | 05 05 | 9 |
| | Female: | P012B025 | 05 | 9 9 |
| | Under 5 years | P012B026 P012B027 | 05 | 9 |
| | 5 to 9 years | P012B027 | 05 | 9 |
| | 10 to 14 years | P012B028 | 05 | 9 |
| | 15 to 17 years | P012B029 | 05 | 9 |
| | 18 and 19 years | P012B030 | 05 | 9 |
| | 20 years | P012B031 | 05 | 9 |
| | 21 years | P012B032 | 05 | 9 |
| | 22 to 24 years | P012B034 | 05 | 9 |
| | 25 to 29 years | P012B035 | 05 | 9 |
| | 30 to 34 years | P012B036 | 05 | 9 |
| | 35 to 39 years | P012B037 | 05 | 9 |
| | 40 to 44 years | P012B038 | 05 | 9 |
| | 45 to 49 years | P012B039 | 05 | 9 |
| | 50 to 54 years | P012B040 | 05 | 9 |
| | 55 to 59 years | P012B041 | 05 | 9 |
| | 60 and 61 years | P012B042 | 05 | 9 |
| | 62 to 64 years | P012B043 | 05 | 9 |
| | 65 and 66 years | P012B044 | 05 | 9 |
| | 67 to 69 years | P012B045 | 05 | 9 |
| | 70 to 74 years | P012B046 | 05 | 9 |
| | 75 to 79 years | P012B047 | 05 | 9 |
| | 80 to 84 years | P012B048 | 05 | 9 |
| | 85 years and over | P012B049 | 05 | 9 |
| P12C. | SEX BY AGE (AMERICAN INDIAN AND ALASKA NATIVE ALONE) [49] | | | |
| | Universe: People who are American Indian and Alaska | | | |
| | Native alone | | | |
| | Total: | P012C001 | 05 | 9 |
| | Male: | P012C002 | 05 | 9 |
| | Under 5 years | P012C003 | 05 | 9 |
| | 5 to 9 years | P012C004 | 05 | 9 |
| | 10 to 14 years | P012C005 | 05 | 9 |
| | | | | |

7–56 Data Dictionary

| P12C. SEX BY AGE (AMERICAN INDIAN AND ALASKA NATIVE ALONE) [49]—Con. Total—Con. 15 to 17 years P012C006 05 9 18 and 19 years P012C007 05 9 20 years P012C000 05 9 21 years P012C001 05 9 22 to 24 years P012C010 05 9 25 to 29 years P012C011 05 9 35 to 39 years P012C011 05 9 40 to 44 years P012C011 05 9 45 to 49 years P012C015 05 9 55 to 59 years P012C016 05 9 60 and 61 years P012C017 05 9 65 and 66 years P012C017 05 9 67 to 69 years P012C018 05 9 75 to 79 years P012C020 05 9 85 years and over P012C020 05 9 9 Female: P012C023 05 9 10 to 14 years P012C025 05 9 15 to 17 years P012C026 05 9 15 to 17 years P012C026 05 9 16 to 19 years P012C026 05 9 17 to 19 years P012C027 05 9 18 and 19 years P012C028 05 9 19 to 14 years P012C028 05 9 10 to 14 years P012C028 05 9 15 to 17 years P012C038 05 9 16 to 19 years P012C038 05 9 17 to 17 years P012C038 05 9 18 and 19 years P012C038 05 9 20 years P012C038 05 9 30 to 34 years P012C038 05 9 40 to 44 years P012C038 05 9 50 to 54 years P012C040 05 9 50 to 54 years P012C040 05 9 60 and 61 years P012C040 05 9 60 and 64 years P012C040 05 9 60 and 65 years P012C044 05 9 60 and 66 years P012C046 05 9 60 and 67 years P012C047 05 9 60 and 68 years P012C048 05 9 60 and 69 years P012C049 05 9 60 and 60 years P012C049 05 9 60 and 60 years P012C049 05 9 60 and 60 years P012C049 05 9 | Table number | Table contents | Data dictionary reference name | Seg- ment | Max size |
|--|-----------------|-------------------|---|--------------|-------------|
| Total—Con. Male—Con. 15 to 17 years P012C006 05 9 18 and 19 years P012C007 05 9 20 years P012C008 05 9 21 years P012C009 05 9 22 to 24 years P012C010 05 9 25 to 29 years P012C011 05 9 30 to 34 years P012C011 05 9 40 to 44 years P012C013 05 9 40 to 54 years P012C014 05 9 55 to 59 years P012C015 05 9 55 to 59 years P012C016 05 9 55 to 59 years P012C016 05 9 55 to 59 years P012C017 05 9 56 and 66 years P012C018 05 9 67 to 69 years P012C019 05 9 80 to 84 years P012C020 05 9 85 years P012C020 05 9 67 to 69 years P012C021 05 9 55 to 59 years P012C021 05 9 56 to 84 years P012C021 05 9 57 to 79 years P012C021 05 9 85 years P012C020 05 9 85 years P012C020 05 9 67 to 69 years P012C021 05 9 58 to 84 years P012C021 05 9 85 years P012C024 05 9 85 years P012C024 05 9 81 to 14 years P012C025 05 9 10 to 14 years P012C026 05 9 10 to 14 years P012C029 05 9 15 to 17 years P012C029 05 9 15 to 17 years P012C023 05 9 10 to 14 years P012C024 05 9 11 to 19 years P012C025 05 9 12 tyears P012C025 05 9 15 to 17 years P012C026 05 9 16 to 14 years P012C028 05 9 17 to 17 years P012C028 05 9 18 and 19 years P012C033 05 9 18 and 19 years P012C034 05 9 20 years P012C035 05 9 30 to 34 years P012C036 05 9 35 to 39 years P012C037 05 9 55 to 59 years P012C038 05 9 35 to 59 years P012C039 05 9 55 to 59 years P012C039 05 9 55 to 59 years P012C039 05 9 56 to 64 years P012C040 05 9 56 to 64 years P012C040 05 9 56 to 69 years P012C044 05 9 56 to 69 years P012C045 05 9 76 to 79 years P012C046 05 9 76 to 79 years P012C047 05 9 80 to 84 years P012C047 05 9 80 to 84 years P012C048 05 9 | P12C. | | | | |
| Male—Con. 15 to 17 years 18 and 19 years 20 years 20 years P012C006 5 9 22 years P012C007 5 9 22 years P012C009 5 9 22 to 24 years P012C010 5 9 25 to 29 years P012C011 5 9 30 to 34 years P012C011 35 to 39 years P012C013 5 9 45 to 49 years P012C014 5 9 55 to 59 years P012C015 65 and 66 years P012C019 65 and 66 years P012C020 75 to 79 years P012C024 85 years P012C025 9 80 to 84 years P012C026 9 85 years P012C027 9 85 years P012C028 15 to 9 years P012C029 15 to 9 years P012C020 15 9 25 to 9 years P012C020 15 9 26 to 64 years P012C020 15 9 27 to 79 years P012C020 15 9 27 to 79 years P012C024 15 years P012C025 15 to 9 years P012C026 15 years P012C027 15 years P012C028 15 to 9 years P012C029 15 to 17 years P012C029 15 to 9 years P012C020 15 9 26 years P012C020 27 years P012C020 28 years P012C020 29 years P012C020 20 years P012C020 20 years P012C020 20 years P012C020 20 years P012C027 20 years P012C028 20 years P012C030 21 years P012C031 22 years P012C033 23 years P012C034 25 years P012C035 26 years P012C036 27 years P012C037 28 years P012C038 29 years P012C039 20 years P012C039 21 years P012C039 25 years P012C039 26 years P012C039 27 years P012C040 28 years P012C040 29 years P012C040 20 years P012C040 20 years P012C041 20 years P012C041 20 years P012C044 20 years P012C045 20 years P012C046 20 years P012C046 20 years P012C047 20 years P012C048 20 years P012C047 20 years P012C047 20 years P012C047 20 years P012C048 20 years P012C048 20 years P012C047 20 years P012C048 20 years P012C048 20 years P012C048 20 years P012C048 20 years P012C047 20 years P012C047 20 years P012C047 20 | | | | | |
| 15 to 17 years | | | | | |
| 18 and 19 years P012C007 05 9 20 years P012C008 05 9 21 years P012C009 05 9 22 to 24 years P012C010 05 9 25 to 29 years P012C011 05 9 30 to 34 years P012C012 05 9 35 to 39 years P012C013 05 9 40 to 44 years P012C014 05 9 50 to 54 years P012C015 05 9 50 to 54 years P012C016 05 9 50 to 54 years P012C017 05 9 60 and 61 years P012C018 05 9 62 to 64 years P012C018 05 9 65 and 66 years P012C020 05 9 67 to 69 years P012C021 05 9 70 to 74 years P012C022 05 9 75 to 79 years P012C022 05 9 80 to 84 years P012C023 05 9 8 to 9 years P012C025 05 9 | | | P012C006 | 05 | 9 |
| 20 years P012C008 05 9 21 years P012C009 05 9 22 to 24 years P012C010 05 9 25 to 29 years P012C011 05 9 30 to 34 years P012C011 05 9 35 to 39 years P012C012 05 9 35 to 39 years P012C013 05 9 40 to 44 years P012C014 05 9 45 to 49 years P012C015 05 9 50 to 54 years P012C016 05 9 55 to 59 years P012C017 05 9 60 and 61 years P012C017 05 9 62 to 64 years P012C018 05 9 65 and 66 years P012C019 05 9 66 to 64 years P012C020 05 9 67 to 69 years P012C020 05 9 67 to 69 years P012C020 05 9 80 to 84 years P012C021 05 9 85 years and over P012C022 05 9 86 to 84 years P012C023 05 9 87 to 79 years P012C024 05 9 85 years and over P012C025 05 9 Female: P012C026 05 9 5 to 9 years P012C027 05 9 5 to 9 years P012C029 05 9 10 to 14 years P012C020 05 9 15 to 17 years P012C020 05 9 15 to 17 years P012C020 05 9 15 to 17 years P012C029 05 9 15 to 17 years P012C030 05 9 18 and 19 years P012C031 05 9 20 years P012C031 05 9 21 years P012C031 05 9 22 to 24 years P012C031 05 9 25 to 29 years P012C033 05 9 26 to 29 years P012C034 05 9 27 to 29 years P012C034 05 9 28 to 39 years P012C034 05 9 29 to 59 years P012C034 05 9 20 years P012C034 05 9 21 years P012C034 05 9 25 to 59 years P012C034 05 9 26 to 64 years P012C034 05 9 27 to 59 years P012C034 05 9 28 to 64 years P012C034 05 9 28 to 64 years P012C034 05 9 29 to 59 years P012C034 05 9 20 to 50 years P012C044 05 9 20 years P012C044 05 9 20 | | | | | |
| 21 years P012C009 05 9 22 to 24 years P012C010 05 9 25 to 29 years P012C011 05 9 33 to 34 years P012C012 05 9 35 to 39 years P012C013 05 9 40 to 44 years P012C014 05 9 55 to 59 years P012C015 05 9 55 to 59 years P012C016 05 9 56 and 61 years P012C017 05 9 66 and 61 years P012C018 05 9 67 to 69 years P012C019 05 9 67 to 69 years P012C019 05 9 68 and 66 years P012C020 05 9 67 to 69 years P012C020 05 9 68 to 70 to 74 years P012C022 05 9 80 to 84 years P012C022 05 9 85 years P012C022 05 9 85 years P012C022 05 9 86 to 84 years P012C022 05 9 87 to 79 years P012C022 05 9 86 to 84 years P012C022 05 9 87 to 70 to 74 years P012C025 05 9 88 years and over P012C025 05 9 89 to 84 years P012C025 05 9 10 to 14 years P012C026 05 9 10 to 14 years P012C028 05 9 10 to 14 years P012C028 05 9 11 to 17 years P012C028 05 9 12 years P012C028 05 9 13 to 17 years P012C029 05 9 15 to 17 years P012C031 05 9 18 and 19 years P012C031 05 9 20 years P012C031 05 9 21 years P012C031 05 9 22 to 24 years P012C031 05 9 35 to 39 years P012C033 05 9 31 to 34 years P012C034 05 9 35 to 39 years P012C034 05 9 35 to 49 years P012C034 05 9 35 to 59 years P012C034 05 9 35 to 59 years P012C036 05 9 35 to 59 years P012C037 05 9 36 to 66 years P012C044 05 9 36 to 69 years P012C044 05 9 37 to 79 years P012C044 05 9 36 to 79 years P012C044 05 9 37 to 79 years P012C044 05 9 38 to 79 years P012C044 05 9 36 to 79 years P012C044 05 9 37 to 79 years P012C045 05 9 38 to 79 years P012C046 05 9 38 to 79 years P012C047 05 9 38 to 79 years P012C047 05 9 38 to 79 years P012C047 05 9 38 to 79 years P012C044 05 9 38 to 79 years P012C044 05 9 38 to 79 years P012C044 05 9 38 to 79 years P012C045 05 9 38 to 79 years P012C046 05 9 38 to 79 years P012C046 05 9 38 to 79 years P012C047 05 9 38 to 79 years P012C047 05 9 38 to 79 years P012C048 05 9 | | | | | |
| 22 to 24 years P012C010 05 9 25 to 29 years P012C011 05 9 30 to 34 years P012C012 05 9 35 to 39 years P012C013 05 9 40 to 44 years P012C014 05 9 45 to 49 years P012C016 05 9 50 to 54 years P012C016 05 9 50 to 54 years P012C017 05 9 60 and 61 years P012C018 05 9 65 and 66 years P012C019 05 9 67 to 69 years P012C020 05 9 67 to 69 years P012C020 05 9 80 to 84 years P012C022 05 9 80 to 84 years P012C024 05 9 85 years P012C025 05 9 80 to 84 years P012C025 05 9 Female: P012C026 05 9 Under 5 years P012C026 05 9 10 to 14 years P012C027 05 9 5 to 9 years P012C026 05 9 10 to 14 years P012C026 05 9 11 to 17 years P012C029 05 9 12 to 17 years P012C029 05 9 15 to 17 years P012C030 05 9 18 and 19 years P012C031 05 9 20 years P012C031 05 9 21 years P012C031 05 9 22 to 24 years P012C033 05 9 22 to 24 years P012C034 05 9 35 to 39 years P012C034 05 9 35 to 39 years P012C034 05 9 36 to 34 years P012C034 05 9 37 to 44 years P012C034 05 9 38 to 39 years P012C034 05 9 39 to 50 to 54 years P012C034 05 9 55 to 59 years P012C044 05 9 56 and 66 years P012C044 05 9 57 to 79 years P012C044 05 9 58 to 79 years P012C044 05 9 | | | | | |
| 25 to 29 years | | | | | |
| 30 to 34 years P012C012 05 9 35 to 39 years P012C013 05 9 40 to 44 years P012C014 05 9 45 to 49 years P012C015 05 9 50 to 54 years P012C016 05 9 55 to 59 years P012C017 05 9 60 and 61 years P012C018 05 9 65 and 66 years P012C019 05 9 67 to 69 years P012C020 05 9 67 to 69 years P012C020 05 9 75 to 79 years P012C021 05 9 80 to 84 years P012C022 05 9 85 years and over P012C024 05 9 85 years and over P012C026 05 9 10 to 14 years P012C026 05 9 5 to 9 years P012C027 05 9 15 to 17 years P012C027 05 9 15 to 17 years P012C028 05 9 15 to 17 years P012C028 05 9 12 to 24 years P012C030 05 9 18 and 19 years P012C031 05 9 19 and 19 years P012C031 05 9 20 years P012C031 05 9 21 years P012C031 05 9 22 to 24 years P012C031 05 9 35 to 39 years P012C034 05 9 35 to 39 years P012C035 05 9 30 to 34 years P012C036 05 9 35 to 39 years P012C036 05 9 35 to 39 years P012C037 05 9 35 to 49 years P012C036 05 9 35 to 49 years P012C036 05 9 35 to 59 years P012C036 05 9 35 to 59 years P012C037 05 9 36 to 49 years P012C038 05 9 37 to 44 years P012C038 05 9 38 to 49 years P012C036 05 9 39 to 44 years P012C036 05 9 35 to 59 years P012C037 05 9 36 to 49 years P012C036 05 9 37 to 49 years P012C037 05 9 36 to 69 years P012C044 05 9 36 to 69 years P012C044 05 9 37 to 69 years P012C044 05 9 38 to 69 years P012C045 05 9 37 to 69 years P012C046 05 9 38 to 68 years P012C047 05 9 38 to 68 years P012C046 05 9 38 to 68 years P012C047 05 9 38 to 68 years P012C046 05 9 38 to 68 years P012C046 05 9 38 to 68 years P012C047 05 9 38 to 68 years P012C047 05 9 | | | | | |
| 35 to 39 years | | | | | |
| 40 to 44 years P012C014 05 9 45 to 49 years P012C015 05 9 50 to 54 years P012C016 05 9 55 to 59 years P012C017 05 9 60 and 61 years P012C018 05 9 62 to 64 years P012C019 05 9 65 and 66 years P012C020 05 9 67 to 69 years P012C021 05 9 70 to 74 years P012C021 05 9 80 to 84 years P012C022 05 9 85 years and over P012C024 05 9 85 years and over P012C025 05 9 Female: P012C026 05 9 5 to 9 years P012C027 05 9 5 to 9 years P012C026 05 9 10 to 14 years P012C027 05 9 15 to 17 years P012C028 05 9 16 and 19 years P012C029 05 9 18 and 19 years P012C029 05 9 18 and 19 years P012C030 05 9 20 years P012C031 05 9 21 years P012C031 05 9 22 to 24 years P012C031 05 9 30 to 34 years P012C033 05 9 40 to 44 years P012C036 05 9 35 to 39 years P012C037 05 9 30 to 34 years P012C037 05 9 40 to 44 years P012C037 05 9 55 to 59 years P012C037 05 9 55 to 59 years P012C037 05 9 55 to 59 years P012C037 05 9 56 and 66 years P012C041 05 9 56 to 64 years P012C041 05 9 56 to 64 years P012C041 05 9 56 to 69 years P012C044 05 9 56 to 69 years P012C044 05 9 67 to 69 years P012C045 05 9 76 to 74 years P012C045 05 9 76 to 79 years P012C045 05 9 77 to 79 years P012C046 05 9 77 to 79 years P012C047 05 9 77 to 79 years P012C046 05 9 77 to 79 years P012C047 05 9 78 to 79 years P012C047 05 9 78 to 79 years P012C048 05 9 | | | | | |
| 45 to 49 years P012C015 05 9 50 to 54 years P012C016 05 9 55 to 59 years P012C017 05 9 60 and 61 years P012C018 05 9 62 to 64 years P012C019 05 9 65 and 66 years P012C020 05 9 67 to 69 years P012C021 05 9 70 to 74 years P012C022 05 9 75 to 79 years P012C023 05 9 85 years and over P012C024 05 9 85 years P012C025 05 9 Under 5 years P012C026 05 9 10 to 14 years P012C027 05 9 5 to 9 years P012C027 05 9 15 to 17 years P012C027 05 9 15 to 17 years P012C027 05 9 15 to 17 years P012C027 05 9 18 and 19 years P012C028 05 9 18 and 19 years P012C020 05 9 18 and 19 years P012C030 05 9 18 and 19 years P012C031 05 9 20 years P012C031 05 9 21 years P012C031 05 9 22 to 24 years P012C034 05 9 35 to 39 years P012C036 05 9 35 to 39 years P012C036 05 9 35 to 39 years P012C036 05 9 35 to 49 years P012C036 05 9 35 to 54 years P012C037 05 9 40 to 44 years P012C038 05 9 35 to 59 years P012C038 05 9 35 to 59 years P012C038 05 9 36 to 54 years P012C034 05 9 36 to 64 years P012C040 05 9 36 to 64 years P012C044 05 9 36 to 69 years P012C044 05 9 36 to 69 years P012C044 05 9 36 to 79 years P012C044 05 9 36 to 79 years P012C044 05 9 37 to 79 years P012C045 05 9 37 to 79 years P012C046 05 9 37 to 79 years P012C046 05 9 37 to 79 years P012C047 05 9 38 to 79 years P012C048 05 9 | | • | P012C014 | | |
| 50 to 54 years P012C016 05 9 55 to 59 years P012C017 05 9 60 and 61 years P012C018 05 9 62 to 64 years P012C019 05 9 65 and 66 years P012C020 05 9 67 to 69 years P012C021 05 9 70 to 74 years P012C022 05 9 75 to 79 years P012C023 05 9 80 to 84 years P012C024 05 9 85 years and over P012C025 05 9 Female: P012C025 05 9 Under 5 years P012C027 05 9 5 to 9 years P012C027 05 9 10 to 14 years P012C028 05 9 15 to 17 years P012C028 05 9 15 to 17 years P012C030 05 9 15 to 17 years P012C031 05 9 20 years P012C031 05 9 21 years P012C033 05 9 | | • | | | |
| 55 to 59 years P012C017 05 9 60 and 61 years P012C018 05 9 62 to 64 years P012C020 05 9 65 and 66 years P012C021 05 9 67 to 69 years P012C022 05 9 70 to 74 years P012C022 05 9 75 to 79 years P012C023 05 9 80 to 84 years P012C024 05 9 85 years and over P012C025 05 9 Female: P012C026 05 9 Under 5 years P012C027 05 9 5 to 9 years P012C027 05 9 10 to 14 years P012C029 05 9 15 to 17 years P012C020 05 9 18 and 19 years P012C031 05 9 20 years P012C031 05 9 21 years P012C032 05 9 21 years P012C033 05 9 22 to 24 years P012C033 05 9 | | • | P012C016 | 05 | |
| 62 to 64 years P012C019 05 9 65 and 66 years P012C020 05 9 67 to 69 years P012C021 05 9 70 to 74 years P012C022 05 9 75 to 79 years P012C022 05 9 80 to 84 years P012C024 05 9 85 years and over P012C025 05 9 Female: P012C026 05 9 Under 5 years P012C027 05 9 5 to 9 years P012C027 05 9 10 to 14 years P012C028 05 9 15 to 17 years P012C029 05 9 18 and 19 years P012C030 05 9 18 and 19 years P012C030 05 9 20 years P012C030 05 9 21 years P012C030 05 9 22 to 24 years P012C031 05 9 25 to 29 years P012C033 05 9 30 to 34 years P012C034 05 9 35 to 39 years P012C035 05 9 30 to 34 years P012C036 05 9 35 to 39 years P012C037 05 9 40 to 44 years P012C038 05 9 45 to 49 years P012C039 05 9 55 to 59 years P012C040 05 9 55 to 59 years P012C040 05 9 60 and 61 years P012C044 05 9 65 and 66 years P012C044 05 9 67 to 69 years P012C044 05 9 70 to 74 years P012C045 05 9 70 to 74 years P012C046 05 9 70 to 74 years P012C047 05 9 70 to 74 years P012C047 05 9 75 to 79 years P012C047 05 9 80 to 84 years P012C047 05 9 80 to 84 years P012C047 05 9 | | • | P012C017 | 05 | |
| 62 to 64 years P012C019 05 9 65 and 66 years P012C020 05 9 67 to 69 years P012C021 05 9 70 to 74 years P012C022 05 9 75 to 79 years P012C022 05 9 80 to 84 years P012C024 05 9 85 years and over P012C025 05 9 Female: P012C026 05 9 Under 5 years P012C027 05 9 5 to 9 years P012C027 05 9 10 to 14 years P012C028 05 9 15 to 17 years P012C029 05 9 18 and 19 years P012C030 05 9 18 and 19 years P012C030 05 9 20 years P012C030 05 9 21 years P012C030 05 9 22 to 24 years P012C031 05 9 25 to 29 years P012C033 05 9 30 to 34 years P012C034 05 9 35 to 39 years P012C035 05 9 30 to 34 years P012C036 05 9 35 to 39 years P012C037 05 9 40 to 44 years P012C038 05 9 45 to 49 years P012C039 05 9 55 to 59 years P012C040 05 9 55 to 59 years P012C040 05 9 60 and 61 years P012C044 05 9 65 and 66 years P012C044 05 9 67 to 69 years P012C044 05 9 70 to 74 years P012C045 05 9 70 to 74 years P012C046 05 9 70 to 74 years P012C047 05 9 70 to 74 years P012C047 05 9 75 to 79 years P012C047 05 9 80 to 84 years P012C047 05 9 80 to 84 years P012C047 05 9 | | 60 and 61 years | P012C018 | 05 | |
| 67 to 69 years P012C021 05 9 70 to 74 years P012C022 05 9 75 to 79 years P012C023 05 9 80 to 84 years P012C024 05 9 85 years and over P012C025 05 9 Female: P012C026 05 9 Under 5 years P012C027 05 9 5 to 9 years P012C028 05 9 10 to 14 years P012C028 05 9 115 to 17 years P012C029 05 9 118 and 19 years P012C030 05 9 20 years P012C031 05 9 21 years P012C031 05 9 22 to 24 years P012C033 05 9 25 to 29 years P012C034 05 9 25 to 29 years P012C034 05 9 35 to 39 years P012C035 05 9 30 to 34 years P012C036 05 9 35 to 39 years P012C037 05 9 40 to 44 years P012C037 05 9 40 to 44 years P012C038 05 9 50 to 54 years P012C039 05 9 55 to 59 years P012C040 05 9 55 to 59 years P012C040 05 9 65 and 66 years P012C044 05 9 67 to 69 years P012C044 05 9 67 to 69 years P012C046 05 9 70 to 74 years P012C046 05 9 75 to 79 years P012C046 05 9 75 to 79 years P012C047 05 9 80 to 84 years P012C047 05 9 | | | P012C019 | 05 | |
| 67 to 69 years P012C021 05 9 70 to 74 years P012C022 05 9 75 to 79 years P012C023 05 9 80 to 84 years P012C024 05 9 85 years and over P012C025 05 9 Female: P012C026 05 9 Under 5 years P012C027 05 9 5 to 9 years P012C028 05 9 10 to 14 years P012C028 05 9 115 to 17 years P012C029 05 9 118 and 19 years P012C030 05 9 20 years P012C031 05 9 21 years P012C031 05 9 22 to 24 years P012C033 05 9 25 to 29 years P012C034 05 9 25 to 29 years P012C034 05 9 35 to 39 years P012C035 05 9 30 to 34 years P012C036 05 9 35 to 39 years P012C037 05 9 40 to 44 years P012C037 05 9 40 to 44 years P012C038 05 9 50 to 54 years P012C039 05 9 55 to 59 years P012C040 05 9 55 to 59 years P012C040 05 9 65 and 66 years P012C044 05 9 67 to 69 years P012C044 05 9 67 to 69 years P012C046 05 9 70 to 74 years P012C046 05 9 75 to 79 years P012C046 05 9 75 to 79 years P012C047 05 9 80 to 84 years P012C047 05 9 | | 65 and 66 years | P012C020 | 05 | |
| 70 to 74 years P012C022 05 9 75 to 79 years P012C023 05 9 80 to 84 years P012C024 05 9 85 years and over P012C025 05 9 Female: P012C026 05 9 Under 5 years P012C027 05 9 5 to 9 years P012C028 05 9 10 to 14 years P012C029 05 9 15 to 17 years P012C030 05 9 18 and 19 years P012C031 05 9 20 years P012C031 05 9 21 years P012C033 05 9 21 years P012C033 05 9 25 to 29 years P012C034 05 9 30 to 34 years P012C034 05 9 35 to 39 years P012C035 05 9 40 to 44 years P012C036 05 9 45 to 49 years P012C037 05 9 45 to 49 years P012C040 05 9 <t< td=""><td></td><td></td><td>P012C021</td><td>05</td><td></td></t<> | | | P012C021 | 05 | |
| 80 to 84 years P012C024 05 9 85 years and over P012C025 05 9 Female: P012C026 05 9 Under 5 years P012C027 05 9 5 to 9 years P012C028 05 9 10 to 14 years P012C029 05 9 15 to 17 years P012C030 05 9 18 and 19 years P012C031 05 9 20 years P012C032 05 9 21 years P012C033 05 9 22 to 24 years P012C033 05 9 25 to 29 years P012C034 05 9 35 to 39 years P012C035 05 9 35 to 39 years P012C036 05 9 40 to 44 years P012C037 05 9 45 to 49 years P012C038 05 9 55 to 59 years P012C038 05 9 55 to 59 years P012C040 05 9 62 to 64 years P012C041 05 9 | | | P012C022 | 05 | 9 |
| 85 years and over P012C025 05 9 Female: P012C026 05 9 Under 5 years P012C027 05 9 5 to 9 years P012C028 05 9 10 to 14 years P012C029 05 9 15 to 17 years P012C030 05 9 18 and 19 years P012C031 05 9 20 years P012C032 05 9 21 years P012C033 05 9 22 to 24 years P012C034 05 9 25 to 29 years P012C035 05 9 30 to 34 years P012C035 05 9 35 to 39 years P012C036 05 9 40 to 44 years P012C037 05 9 45 to 49 years P012C038 05 9 50 to 54 years P012C040 05 9 55 to 59 years P012C040 05 9 60 and 61 years P012C042 05 9 65 and 66 years P012C044 05 9 <td></td> <td>75 to 79 years</td> <td>P012C023</td> <td>05</td> <td>9</td> | | 75 to 79 years | P012C023 | 05 | 9 |
| Female: P012C026 05 9 Under 5 years P012C027 05 9 5 to 9 years P012C028 05 9 10 to 14 years P012C029 05 9 15 to 17 years P012C030 05 9 18 and 19 years P012C031 05 9 20 years P012C032 05 9 21 years P012C033 05 9 22 to 24 years P012C034 05 9 25 to 29 years P012C035 05 9 30 to 34 years P012C035 05 9 35 to 39 years P012C036 05 9 40 to 44 years P012C037 05 9 45 to 49 years P012C038 05 9 50 to 54 years P012C040 05 9 55 to 59 years P012C040 05 9 60 and 61 years P012C041 05 9 65 and 66 years P012C044 05 9 67 to 69 years P012C045 05 9 | | 80 to 84 years | P012C024 | 05 | 9 |
| Under 5 years P012C027 05 9 5 to 9 years P012C028 05 9 10 to 14 years P012C029 05 9 15 to 17 years P012C030 05 9 18 and 19 years P012C031 05 9 20 years P012C032 05 9 21 years P012C033 05 9 22 to 24 years P012C034 05 9 25 to 29 years P012C035 05 9 30 to 34 years P012C036 05 9 35 to 39 years P012C037 05 9 40 to 44 years P012C037 05 9 45 to 49 years P012C038 05 9 50 to 54 years P012C039 05 9 55 to 59 years P012C040 05 9 60 and 61 years P012C041 05 9 62 to 64 years P012C042 05 9 65 and 66 years P012C044 05 9 75 to 79 years P012C047 05 9 | | 85 years and over | P012C025 | 05 | 9 |
| 5 to 9 years P012C028 05 9 10 to 14 years P012C029 05 9 15 to 17 years P012C030 05 9 18 and 19 years P012C031 05 9 20 years P012C032 05 9 21 years P012C033 05 9 22 to 24 years P012C034 05 9 25 to 29 years P012C035 05 9 30 to 34 years P012C036 05 9 35 to 39 years P012C036 05 9 40 to 44 years P012C037 05 9 45 to 49 years P012C038 05 9 50 to 54 years P012C038 05 9 55 to 59 years P012C040 05 9 55 to 59 years P012C041 05 9 60 and 61 years P012C042 05 9 65 and 66 years P012C044 05 9 67 to 69 years P012C045 05 9 75 to 79 years P012C047 05 9 | | Female: | P012C026 | 05 | 9 |
| 10 to 14 years P012C029 05 9 15 to 17 years P012C030 05 9 18 and 19 years P012C031 05 9 20 years P012C032 05 9 21 years P012C033 05 9 22 to 24 years P012C034 05 9 25 to 29 years P012C035 05 9 30 to 34 years P012C036 05 9 35 to 39 years P012C037 05 9 40 to 44 years P012C037 05 9 45 to 49 years P012C038 05 9 50 to 54 years P012C039 05 9 55 to 59 years P012C040 05 9 60 and 61 years P012C041 05 9 62 to 64 years P012C042 05 9 65 and 66 years P012C044 05 9 67 to 69 years P012C045 05 9 75 to 79 years P012C047 05 9 75 to 79 years P012C048 05 9 | | Under 5 years | P012C027 | 05 | 9 |
| 15 to 17 years P012C030 05 9 18 and 19 years P012C031 05 9 20 years P012C032 05 9 21 years P012C033 05 9 22 to 24 years P012C034 05 9 25 to 29 years P012C035 05 9 30 to 34 years P012C036 05 9 35 to 39 years P012C037 05 9 40 to 44 years P012C038 05 9 45 to 49 years P012C038 05 9 50 to 54 years P012C039 05 9 55 to 59 years P012C040 05 9 60 and 61 years P012C041 05 9 62 to 64 years P012C042 05 9 65 and 66 years P012C044 05 9 67 to 69 years P012C045 05 9 75 to 79 years P012C047 05 9 80 to 84 years P012C048 05 9 | | 5 to 9 years | P012C028 | 05 | 9 |
| 18 and 19 years P012C031 05 9 20 years P012C032 05 9 21 years P012C033 05 9 22 to 24 years P012C034 05 9 25 to 29 years P012C035 05 9 30 to 34 years P012C036 05 9 35 to 39 years P012C037 05 9 40 to 44 years P012C038 05 9 45 to 49 years P012C039 05 9 50 to 54 years P012C040 05 9 55 to 59 years P012C041 05 9 60 and 61 years P012C042 05 9 62 to 64 years P012C043 05 9 65 and 66 years P012C044 05 9 67 to 69 years P012C045 05 9 75 to 79 years P012C046 05 9 80 to 84 years P012C048 05 9 | | 10 to 14 years | P012C029 | 05 | 9 |
| 20 years P012C032 05 9 21 years P012C033 05 9 22 to 24 years P012C034 05 9 25 to 29 years P012C035 05 9 30 to 34 years P012C036 05 9 35 to 39 years P012C037 05 9 40 to 44 years P012C038 05 9 45 to 49 years P012C039 05 9 50 to 54 years P012C040 05 9 55 to 59 years P012C041 05 9 60 and 61 years P012C042 05 9 62 to 64 years P012C043 05 9 65 and 66 years P012C044 05 9 67 to 69 years P012C045 05 9 75 to 79 years P012C047 05 9 80 to 84 years P012C048 05 9 | | 15 to 17 years | P012C030 | 05 | 9 |
| 21 years P012C033 05 9 22 to 24 years P012C034 05 9 25 to 29 years P012C035 05 9 30 to 34 years P012C036 05 9 35 to 39 years P012C037 05 9 40 to 44 years P012C038 05 9 45 to 49 years P012C039 05 9 50 to 54 years P012C040 05 9 55 to 59 years P012C041 05 9 60 and 61 years P012C041 05 9 62 to 64 years P012C042 05 9 65 and 66 years P012C044 05 9 67 to 69 years P012C044 05 9 70 to 74 years P012C045 05 9 75 to 79 years P012C046 05 9 75 to 79 years P012C047 05 9 80 to 84 years P012C048 05 9 | | 18 and 19 years | P012C031 | 05 | 9 |
| 22 to 24 years P012C034 05 9 25 to 29 years P012C035 05 9 30 to 34 years P012C036 05 9 35 to 39 years P012C037 05 9 40 to 44 years P012C038 05 9 45 to 49 years P012C039 05 9 50 to 54 years P012C040 05 9 55 to 59 years P012C041 05 9 60 and 61 years P012C042 05 9 62 to 64 years P012C043 05 9 65 and 66 years P012C044 05 9 67 to 69 years P012C045 05 9 70 to 74 years P012C046 05 9 75 to 79 years P012C047 05 9 80 to 84 years P012C048 05 9 | | 20 years | P012C032 | 05 | 9 |
| 25 to 29 years P012C035 05 9 30 to 34 years P012C036 05 9 35 to 39 years P012C037 05 9 40 to 44 years P012C038 05 9 45 to 49 years P012C039 05 9 50 to 54 years P012C040 05 9 55 to 59 years P012C041 05 9 60 and 61 years P012C042 05 9 62 to 64 years P012C043 05 9 65 and 66 years P012C044 05 9 67 to 69 years P012C044 05 9 70 to 74 years P012C045 05 9 75 to 79 years P012C046 05 9 80 to 84 years P012C047 05 9 | | 21 years | P012C033 | 05 | 9 |
| 30 to 34 years P012C036 05 9 35 to 39 years P012C037 05 9 40 to 44 years P012C038 05 9 45 to 49 years P012C039 05 9 50 to 54 years P012C040 05 9 55 to 59 years P012C041 05 9 60 and 61 years P012C042 05 9 62 to 64 years P012C043 05 9 65 and 66 years P012C044 05 9 67 to 69 years P012C045 05 9 70 to 74 years P012C046 05 9 75 to 79 years P012C047 05 9 80 to 84 years P012C048 05 9 | | 22 to 24 years | P012C034 | 05 | 9 |
| 35 to 39 years P012C037 05 9 40 to 44 years P012C038 05 9 45 to 49 years P012C039 05 9 50 to 54 years P012C040 05 9 55 to 59 years P012C041 05 9 60 and 61 years P012C042 05 9 62 to 64 years P012C043 05 9 65 and 66 years P012C044 05 9 67 to 69 years P012C045 05 9 70 to 74 years P012C046 05 9 75 to 79 years P012C047 05 9 80 to 84 years P012C048 05 9 | | | P012C035 | | |
| 40 to 44 years P012C038 05 9 45 to 49 years P012C039 05 9 50 to 54 years P012C040 05 9 55 to 59 years P012C041 05 9 60 and 61 years P012C042 05 9 62 to 64 years P012C043 05 9 65 and 66 years P012C044 05 9 67 to 69 years P012C045 05 9 70 to 74 years P012C046 05 9 75 to 79 years P012C047 05 9 80 to 84 years P012C048 05 9 | | • | P012C036 | | |
| 45 to 49 years P012C039 05 9 50 to 54 years P012C040 05 9 55 to 59 years P012C041 05 9 60 and 61 years P012C042 05 9 62 to 64 years P012C043 05 9 65 and 66 years P012C044 05 9 67 to 69 years P012C045 05 9 70 to 74 years P012C046 05 9 75 to 79 years P012C047 05 9 80 to 84 years P012C048 05 9 | | | P012C037 | | |
| 50 to 54 years P012C040 05 9 55 to 59 years P012C041 05 9 60 and 61 years P012C042 05 9 62 to 64 years P012C043 05 9 65 and 66 years P012C044 05 9 67 to 69 years P012C045 05 9 70 to 74 years P012C046 05 9 75 to 79 years P012C047 05 9 80 to 84 years P012C048 05 9 | | | | | |
| 55 to 59 years P012C041 05 9 60 and 61 years P012C042 05 9 62 to 64 years P012C043 05 9 65 and 66 years P012C044 05 9 67 to 69 years P012C045 05 9 70 to 74 years P012C046 05 9 75 to 79 years P012C047 05 9 80 to 84 years P012C048 05 9 | | | | | |
| 60 and 61 years P012C042 05 9 62 to 64 years P012C043 05 9 65 and 66 years P012C044 05 9 67 to 69 years P012C045 05 9 70 to 74 years P012C046 05 9 75 to 79 years P012C047 05 9 80 to 84 years P012C048 05 9 | | | | | |
| 62 to 64 years P012C043 05 9 65 and 66 years P012C044 05 9 67 to 69 years P012C045 05 9 70 to 74 years P012C046 05 9 75 to 79 years P012C047 05 9 80 to 84 years P012C048 05 9 | | • | | | |
| 65 and 66 years P012C044 05 9 67 to 69 years P012C045 05 9 70 to 74 years P012C046 05 9 75 to 79 years P012C047 05 9 80 to 84 years P012C048 05 9 | | | | | |
| 67 to 69 years P012C045 05 9 70 to 74 years P012C046 05 9 75 to 79 years P012C047 05 9 80 to 84 years P012C048 05 9 | | • | | | |
| 70 to 74 years P012C046 05 9 75 to 79 years P012C047 05 9 80 to 84 years P012C048 05 9 | | | | | |
| 75 to 79 years P012C047 05 9 80 to 84 years P012C048 05 9 | | | | | |
| 80 to 84 years P012C048 05 9 | | | | | |
| | | | | | |
| 85 years and over P012C049 05 9 | | | | | |
| | | 85 years and over | P012C049 | 05 | 9 |

| Table number | Table contents | Data dictionary reference name | Seg- ment | Max size |
|-----------------|---------------------------------------|---|--------------|-------------|
| P12D. | SEX BY AGE (ASIAN ALONE) [49] | | | |
| | Universe: People who are Asian alone | | | |
| | Total: | P012D001 | 05 | 9 |
| | Male: | P012D002 | 05 | 9 |
| | Under 5 years | P012D003 | 05 | 9 |
| | 5 to 9 years | P012D004 | 05 | 9 |
| | 10 to 14 years | P012D005 | 05 | 9 |
| | 15 to 17 years | P012D006 | 05 | 9 |
| | 18 and 19 years | P012D007 | 05 | 9 |
| | 20 years | P012D008 | 05 | 9 |
| | 21 years | P012D009 | 05 | 9 |
| | 22 to 24 years | P012D010 | 05 | 9 |
| | 25 to 29 years | P012D011 | 05 | 9 |
| | 30 to 34 years | P012D011 | 05 | 9 |
| | 35 to 39 years | P012D013 | 05 | 9 |
| | · · · · · · · · · · · · · · · · · · · | P012D013 | 05 | 9 |
| | 40 to 44 years 45 to 49 years | | 05 05 | |
| | , | P012D015 | | 9 |
| | 50 to 54 years | P012D016 | 05 | 9 |
| | 55 to 59 years | P012D017 | 05 | 9 |
| | 60 and 61 years | P012D018 | 05 | 9 |
| | 62 to 64 years | P012D019 | 05 | 9 |
| | 65 and 66 years | P012D020 | 05 | 9 |
| | 67 to 69 years | P012D021 | 05 | 9 |
| | 70 to 74 years | P012D022 | 05 | 9 |
| | 75 to 79 years | P012D023 | 05 | 9 |
| | 80 to 84 years | P012D024 | 05 | 9 |
| | 85 years and over | P012D025 | 05 | 9 |
| | Female: | P012D026 | 05 | 9 |
| | Under 5 years | P012D027 | 05 | 9 |
| | 5 to 9 years | P012D028 | 05 | 9 |
| | 10 to 14 years | P012D029 | 05 | 9 |
| | 15 to 17 years | P012D030 | 05 | 9 |
| | 18 and 19 years | P012D031 | 05 | 9 |
| | 20 years | P012D032 | 05 | 9 |
| | 21 years | P012D033 | 05 | 9 |
| | 22 to 24 years | P012D034 | 05 | 9 |
| | 25 to 29 years | P012D035 | 05 | 9 |
| | 30 to 34 years | P012D036 | 05 | 9 |
| | 35 to 39 years | P012D037 | 05 | 9 |
| | 40 to 44 years | P012D038 | 05 | 9 |
| | 45 to 49 years | P012D039 | 05 | 9 |
| | 50 to 54 years | P012D040 | 05 | 9 |
| | 55 to 59 years | P012D041 | 05 | 9 |
| | 60 and 61 years | P012D041 | 05 | 9 |
| | 62 to 64 years | P012D042 | 05 | 9 |
| | · | | | |
| | 65 and 66 years | P012D044 | 05 05 | 9 |
| | 67 to 69 years | P012D045 | 05 | |

7–58 Data Dictionary

| Table number | Table contents | Data dictionary reference name | Seg- ment | Max size |
|-----------------|---|---|--------------|-------------|
| P12D. | SEX BY AGE (ASIAN ALONE) [49]—Con. | | | |
| | Total—Con. | | | |
| | Female—Con. | | | |
| | 70 to 74 years | P012D046 | 05 | 9 |
| | 75 to 79 years | P012D047 | 05 | 9 |
| | 80 to 84 years | P012D048 | 05 | 9 |
| | 85 years and over | P012D049 | 05 | 9 |
| P12E. | SEX BY AGE (NATIVE HAWAIIAN AND OTHER PACIFIC | | | |
| | ISLANDER ALONE) [49] | | | |
| | Universe: People who are Native Hawaiian and Other Pacific Islander alone | | | |
| | Total: | DO125001 | ΩF | 0 |
| | Male: | P012E001 P012E002 | 05 05 | 9 |
| | Under 5 years | P012E002 | 05 | 9 |
| | 5 to 9 years | P012E004 | 05 | 9 |
| | 10 to 14 years | P012E005 | 05 | 9 |
| | 15 to 17 years | P012E006 | 05 | 9 |
| | 18 and 19 years | P012E007 | 05 | 9 |
| | 20 years | P012E008 | 05 | 9 |
| | 21 years | P012E009 | 05 | 9 |
| | 22 to 24 years | P012E010 | 05 | 9 |
| | 25 to 29 years | P012E011 | 05 | 9 |
| | 30 to 34 years | P012E012 | 05 | 9 |
| | 35 to 39 years | P012E013 | 05 | 9 |
| | 40 to 44 years | P012E014 | 05 | 9 |
| | 45 to 49 years | P012E015 | 05 | 9 |
| | 50 to 54 years | P012E016 | 05 | 9 |
| | 55 to 59 years | P012E017 | 05 | 9 |
| | 60 and 61 years | P012E018 | 05 | 9 |
| | 62 to 64 years | P012E019 | 05 | 9 |
| | 65 and 66 years | P012E020 | 05 | 9 |
| | 67 to 69 years | P012E021 | 05 | 9 |
| | 70 to 74 years 75 to 79 years | P012E022 P012E023 | 05 05 | 9 |
| | 80 to 84 years | P012E023 | 05 | 9 |
| | 85 years and over | P012E025 | 05 | 9 |
| | Female: | P012E026 | 05 | 9 |
| | Under 5 years | P012E027 | 05 | 9 |
| | 5 to 9 years | P012E028 | 05 | 9 |
| | 10 to 14 years | P012E029 | 05 | 9 |
| | 15 to 17 years | P012E030 | 05 | 9 |
| | 18 and 19 years | P012E031 | 05 | 9 |
| | 20 years | P012E032 | 05 | 9 |
| | 21 years | P012E033 | 05 | 9 |
| | 22 to 24 years | P012E034 | 05 | 9 |
| | 25 to 29 years | P012E035 | 05 | 9 |
| | 30 to 34 years | P012E036 | 05 | 9 |
| | 35 to 39 years | P012E037 | 05 | 9 |
| | 40 to 44 years | P012E038 | 05 | 9 |

| Table | | Data | | |
|----------|---|---------------------------------|--------------|--------------|
| number | Table contents | dictionary | Coa | Max |
| Hullibei | | reference name | Seg- ment | Max size |
| | | Hame | mem | 3126 |
| P12E. | SEX BY AGE (NATIVE HAWAIIAN AND OTHER PACIFIC ISLANDER ALONE) [49]—Con. | | | |
| | Total—Con. | | | |
| | Female—Con. | | | |
| | 45 to 49 years | P012E039 | 05 | 9 |
| | 50 to 54 years | P012E040 | 05 | 9 |
| | 55 to 59 years | P012E041 | 05 | 9 |
| | 60 and 61 years | P012E042 | 05 | 9 |
| | 62 to 64 years | P012E043 | 05 | 9 |
| | 65 and 66 years | P012E044 | 05 | 9 |
| | 67 to 69 years | P012E045 | 05 | 9 |
| | 70 to 74 years | P012E046 | 05 | 9 |
| | 75 to 79 years | P012E047 | 05 | 9 |
| | 80 to 84 years | P012E048 | 05 | 9 |
| | 85 years and over | P012E049 | 05 | 9 |
| File 06 | 5 File Linking Fields (comma delimited) | | | |
| | - | Data | | |
| | Field name | dictionary reference name | MAX size | Data type |
| File Ide | entification | FILEID | 6 | A/N |
| State/L | J.SAbbreviation (USPS) | STUSAB | 2 | Α |
| | teristic Iteration | CHARITER | 3 | A/N |
| | teristic Iteration File Sequence Number | CIFSN | 2 | A/N |
| | Record Number | LOGRECNO | 7 | N |
| P12F. | SEX BY AGE (SOME OTHER RACE ALONE) [49] | | | |
| | Universe: People who are Some other race alone Total: | P012F001 | 06 | 9 |
| | Male: | P012F002 | 06 | 9 |
| | Under 5 years | P012F002 | 06 | 9 |
| | 5 to 9 years | P012F004 | 06 | 9 |
| | 10 to 14 years | P012F005 | 06 | 9 |
| | 15 to 17 years | P012F006 | 06 | 9 |
| | 18 and 19 years | P012F007 | 06 | 9 |
| | 20 years | P012F008 | 06 | 9 |
| | 21 years | P012F009 | 06 | 9 |
| | 22 to 24 years | P012F010 | 06 | 9 |
| | 25 to 29 years | P012F011 | 06 | 9 |
| | 30 to 34 years | P012F012 | 06 | 9 |
| | 35 to 39 years | P012F013 | 06 | 9 |
| | 40 to 44 years | P012F014 | 06 | 9 |
| | 45 to 49 years | P012F015 | 06 | 9 |
| | 50 to 54 years | P012F016 | 06 | 9 |
| | 55 to 59 years | P012F017 | 06 | 9 |
| | 60 and 61 years | P012F018 | 06 | 9 |
| | 62 to 64 years | P012F019 | 06 | 9 |
| | 65 and 66 years | P012F020 | 06 | 9 |
| | · - · · · · · - · · - · · - | | | - |

7–60 Data Dictionary

| Table number | Table contents | Data dictionary reference name | Seg- ment | Max size |
|-----------------|--|---|--------------|-------------|
| P12F. | SEX BY AGE (SOME OTHER RACE ALONE) [49]—Con. | | | |
| | Total—Con. | | | |
| | Male_Con. | | | |
| | 67 to 69 years | P012F021 | 06 | 9 |
| | 70 to 74 years | P012F022 | 06 | 9 |
| | 75 to 79 years | P012F023 | 06 | 9 |
| | 80 to 84 years | P012F024 | 06 | 9 |
| | 85 years and over | P012F025 | 06 | 9 |
| | Female: | P012F026 | 06 | 9 |
| | Under 5 years | P012F027 | 06 | 9 |
| | 5 to 9 years | P012F028 | 06 | 9 |
| | 10 to 14 years | P012F029 | 06 | 9 |
| | 15 to 17 years | P012F030 | 06 | 9 |
| | 18 and 19 years | P012F031 | 06 | 9 |
| | 20 years | P012F032 | 06 | 9 |
| | 21 years | P012F033 | 06 | 9 |
| | 22 to 24 years | P012F034 | 06 | 9 |
| | 25 to 29 years | P012F035 | 06 | 9 |
| | 30 to 34 years | P012F036 | 06 | 9 |
| | 35 to 39 years | P012F037 | 06 | 9 |
| | 40 to 44 years | P012F038 | 06 | 9 |
| | 45 to 49 years | P012F039 | 06 | 9 |
| | 50 to 54 years | P012F040 | 06 | 9 |
| | 55 to 59 years | P012F041 | 06 | 9 |
| | 60 and 61 years | P012F042 | 06 | 9 |
| | 62 to 64 years | P012F043 | 06 | 9 |
| | 65 and 66 years | P012F044 | 06 | 9 |
| | 67 to 69 years | P012F045 | 06 | 9 |
| | 70 to 74 years | P012F046 | 06 | 9 |
| | 75 to 79 years | P012F047 | 06 | 9 |
| | 80 to 84 years | P012F048 | 06 | 9 |
| | 85 years and over | P012F049 | 06 | 9 |
| P12G. | SEX BY AGE (TWO OR MORE RACES) [49] | | | |
| | Universe: People who are Two or more races | | | |
| | Total: | P012G001 | 06 | 9 |
| | Male: | P012G002 | 06 | 9 |
| | Under 5 years | P012G003 | 06 | 9 |
| | 5 to 9 years | P012G004 | 06 | 9 |
| | 10 to 14 years | P012G005 | 06 | 9 |
| | 15 to 17 years | P012G006 | 06 | 9 |
| | 18 and 19 years | P012G007 | 06 | 9 |
| | 20 years | P012G008 | 06 | 9 |
| | 21 years | P012G009 | 06 | 9 |
| | 22 to 24 years | P012G010 | 06 | 9 |
| | 25 to 29 years | P012G011 | 06 | 9 |
| | 30 to 34 years | P012G012 | 06 | 9 |
| | 35 to 39 years | P012G013 | 06 | 9 |
| | | | | |

| Table number | Table contents | Data dictionary reference name | Seg- ment | Max size |
|-----------------|---|---|--------------|-------------|
| P12G. | SEX BY AGE (TWO OR MORE RACES) [49]—Con. | | | |
| | Total—Con. | | | |
| | Male—Con. | | | |
| | 40 to 44 years | P012G014 | 06 | 9 |
| | 45 to 49 years | P012G015 | 06 | 9 |
| | 50 to 54 years | P012G016 | 06 | 9 |
| | 55 to 59 years | P012G017 | 06 | 9 |
| | 60 and 61 years | P012G018 | 06 | 9 |
| | 62 to 64 years | P012G019 | 06 | 9 |
| | 65 and 66 years | P012G020 | 06 | 9 |
| | 67 to 69 years | P012G021 | 06 | 9 9 |
| | 70 to 74 years 75 to 79 years | P012G022 P012G023 | 06 06 | 9 |
| | 80 to 84 years | P012G023 | 06 | 9 |
| | 85 years and over | P012G024 | 06 | 9 |
| | Female: | P012G026 | 06 | 9 |
| | Under 5 years | P012G027 | 06 | 9 |
| | 5 to 9 years | P012G028 | 06 | 9 |
| | 10 to 14 years | P012G029 | 06 | 9 |
| | 15 to 17 years | P012G030 | 06 | 9 |
| | 18 and 19 years | P012G031 | 06 | 9 |
| | 20 years | P012G032 | 06 | 9 |
| | 21 years | P012G033 | 06 | 9 |
| | 22 to 24 years | P012G034 | 06 | 9 |
| | 25 to 29 years | P012G035 | 06 | 9 |
| | 30 to 34 years | P012G036 | 06 | 9 |
| | 35 to 39 years | P012G037 | 06 | 9 |
| | 40 to 44 years | P012G038 | 06 | 9 |
| | 45 to 49 years | P012G039 | 06 | 9 |
| | 50 to 54 years | P012G040 | 06 | 9 |
| | 55 to 59 years | P012G041 | 06 | 9 |
| | 60 and 61 years | P012G042 | 06 | 9 |
| | 62 to 64 years | P012G043 P012G044 | 06 | 9 |
| | 65 and 66 years 67 to 69 years | P012G044 P012G045 | 06 06 | 9 9 |
| | 70 to 74 years | P012G045 | 06 | 9 |
| | 75 to 79 years | P012G040 | 06 | 9 |
| | 80 to 84 years | P012G047 | 06 | 9 |
| | 85 years and over | P012G049 | 06 | 9 |
| P12H. | SEX BY AGE (HISPANIC OR LATINO) [49] | | | |
| | Universe: People who are Hispanic or Latino | | | |
| | Total: | P012H001 | 06 | 9 |
| | Male: | P012H002 | 06 | 9 |
| | Under 5 years | P012H003 | 06 | 9 |
| | 5 to 9 years | P012H004 | 06 | 9 |
| | 10 to 14 years | P012H005 | 06 | 9 |
| | 15 to 17 years | P012H006 | 06 | 9 |
| | 18 and 19 years | P012H007 | 06 | 9 |
| | 20 years | P012H008 | 06 | 9 |
| | | | | |

7–62 Data Dictionary

| | | Data | | |
|--------|--|----------------------|------|------|
| Table | Table contents | dictionary | | |
| number | Table contents | reference | Seg- | Max |
| | | name | ment | size |
| P12H. | SEX BY AGE (HISPANIC OR LATINO) [49]—Con. Total—Con. Male_Con. | | | |
| | 21 years | P012H009 | 06 | 9 |
| | 22 to 24 years | P012H010 | 06 | 9 |
| | 25 to 29 years | P012H011 | 06 | 9 |
| | 30 to 34 years | P012H012 | 06 | 9 |
| | 35 to 39 years | P012H013 | 06 | 9 |
| | 40 to 44 years | P012H014 | 06 | 9 |
| | 45 to 49 years | P012H015 | 06 | 9 |
| | 50 to 54 years | P012H016 | 06 | 9 |
| | 55 to 59 years | P012H017 | 06 | 9 |
| | 60 and 61 years | P012H018 | 06 | 9 |
| | 62 to 64 years | P012H019 | 06 | 9 |
| | 65 and 66 years | P012H020 | 06 | 9 |
| | 67 to 69 years | P012H021 | 06 | 9 |
| | 70 to 74 years | P012H022 | 06 | 9 |
| | 75 to 79 years | P012H023 | 06 | 9 |
| | 80 to 84 years | P012H024 | 06 | 9 |
| | 85 years and over | P012H025 | 06 | 9 |
| | Female: | P012H026 | 06 | 9 |
| | Under 5 years | P012H027 | 06 | 9 |
| | 5 to 9 years | P012H028 | 06 | 9 |
| | 10 to 14 years | P012H029 | 06 | 9 |
| | 15 to 17 years | P012H030 | 06 | 9 |
| | 18 and 19 years | P012H031 | 06 | 9 |
| | 20 years | P012H032 | 06 | 9 |
| | 21 years | P012H033 | 06 | 9 |
| | 22 to 24 years | P012H034 | 06 | 9 |
| | 25 to 29 years | P012H035 | 06 | 9 |
| | 30 to 34 years | P012H036 | 06 | 9 |
| | 35 to 39 years | P012H037 | 06 | 9 |
| | 40 to 44 years | P012H038 | 06 | 9 |
| | 45 to 49 years | P012H039 | 06 | 9 |
| | 50 to 54 years | P012H040 | 06 | 9 |
| | 55 to 59 years | P012H041 | 06 | 9 |
| | 60 and 61 years | P012H042 | 06 | 9 |
| | 62 to 64 years | P012H043 | 06 | 9 |
| | 65 and 66 years | P012H044 | 06 | 9 |
| | 67 to 69 years | P012H044 | 06 | 9 |
| | 70 to 74 years | P012H045 | 06 | 9 |
| | 70 to 74 years 75 to 79 years | P012H046 P012H047 | 06 | 9 |
| | 80 to 84 years | P012H047 P012H048 | 06 | 9 |
| | • | P012H048 | 06 | 9 |
| | 85 years and over | FU12NU49 | 00 | 9 |

| Ι ΙΩΝΙΔ ΚΟΝΤΩΝΤΟ Ι | Data dictionary reference name | Seg- ment | Max size |
|---|---|--------------|-------------|
| | | | |
| P12I. SEX BY AGE (WHITE ALONE, NOT HISPANIC OR | | | |
| LATINO) [49] | | | |
| Universe: People who are White alone, not Hispanic or | | | |
| Latino | 00121001 | 0.0 | 0 |
| | P012I001 | 06 | 9 |
| | P012I002 | 06 | 9 |
| , | P012I003 | 06 | 9 |
| , | P012I004 | 06 | 9 |
| , | P0121005 P0121006 | 06 06 | 9 9 |
| , | P0121006 | 06 | 9 |
| • | P0121007 | 06 | 9 |
| | P0121008 | 06 | 9 |
| · · · · · · · · · · · · · · · · · · · | P0121009 | 06 | 9 |
| | P0121010 | 06 | 9 |
| | P012I011 | 06 | 9 |
| <i>,</i> | P012I012 | 06 | 9 |
| , | P012I013 | 06 | 9 |
| , | P012I015 | 06 | 9 |
| <i>,</i> | P012I016 | 06 | 9 |
| <i>,</i> | P012I017 | 06 | 9 |
| , | P012I018 | 06 | 9 |
| • | P012I019 | 06 | 9 |
| , | P012I020 | 06 | 9 |
| | P012I021 | 06 | 9 |
| | P012I022 | 06 | 9 |
| | P012I023 | 06 | 9 |
| | P012I024 | 06 | 9 |
| , | P012I025 | 06 | 9 |
| · · · · · · · · · · · · · · · · · · · | P012I026 | 06 | 9 |
| | P012I027 | 06 | 9 |
| | P012I028 | 06 | 9 |
| | P012I029 | 06 | 9 |
| | P012I030 | 06 | 9 |
| 18 and 19 years | P012I031 | 06 | 9 |
| 20 years | P012I032 | 06 | 9 |
| 21 years | P012I033 | 06 | 9 |
| 22 to 24 years | P012I034 | 06 | 9 |
| 25 to 29 years | P012I035 | 06 | 9 |
| 30 to 34 years | P012I036 | 06 | 9 |
| 35 to 39 years | P012I037 | 06 | 9 |
| 40 to 44 years | P012I038 | 06 | 9 |
| 45 to 49 years | P012I039 | 06 | 9 |
| 50 to 54 years | P012I040 | 06 | 9 |
| | P012I041 | 06 | 9 |
| 60 and 61 years | P012I042 | 06 | 9 |
| · | P012I043 | 06 | 9 |
| 65 and 66 years | P012I044 | 06 | 9 |

7–64 Data Dictionary

| Table number | Table contents | Data dictionary reference name | Seg- ment | Max size |
|-----------------|--|---|--------------|-------------|
| P12I. | SEX BY AGE (WHITE ALONE, NOT HISPANIC OR LATINO) [49]—Con. Total—Con. | | | |
| | Female—Con. | | | _ |
| | 67 to 69 years | P012I045 | 06 | 9 |
| | 70 to 74 years 75 to 79 years | P012I046 P012I047 | 06 06 | 9 9 |
| | 80 to 84 years | P0121047 | 06 | 9 |
| | 85 years and over | P012I048 | 06 | 9 |
| P13A. | MEDIAN AGE BY SEX (WHITE ALONE) [3] | | | |
| | (1 expressed decimal) Universe: People who are White alone Median age— | | | |
| | Both sexes | P013A001 | 06 | 9 |
| | Male | P013A002 | 06 | 9 |
| | Female | P013A003 | 06 | 9 |
| P13B. | MEDIAN AGE BY SEX (BLACK OR AFRICAN AMERICAN ALONE) [3] (1 expressed decimal) Universe: People who are Black or African American alone Median age— Both sexes | P013B001 | 06 | 9 |
| | Male Female | P013B002 P013B003 | 06 06 | 9 |
| P13C. | MEDIAN AGE BY SEX (AMERICAN INDIAN AND ALASKA NATIVE ALONE) [3] (1 expressed decimal) Universe: People who are American Indian and Alaska Native alone Median age— Both sexes Male | P013C001 P013C002 | 06 06 | 9 |
| | Female | P013C003 | 06 | 9 |
| P13D. | MEDIAN AGE BY SEX (ASIAN ALONE) [3] (1 expressed decimal) Universe: People who are Asian alone Median age— | | | |
| | Both sexes | P013D001 | 06 | 9 |
| | Male | P013D002 | 06 | 9 |
| | Female | P013D003 | 06 | 9 |
| P13E. | MEDIAN AGE BY SEX (NATIVE HAWAIIAN AND OTHER PACIFIC ISLANDER ALONE) [3] (1 expressed decimal) Universe: People who are Native Hawaiian and Other Pacific Islander alone Median age— | | | |
| | Both sexes | P013E001 | 06 | 9 |
| | Male | P013E002 | 06 | 9 |
| | Female | P013E003 | 06 | 9 |
| | tionary | | | 7-65 |

| Table number | Table contents | Data dictionary reference name | Seg- ment | Max size |
|-----------------|--|---|----------------|-------------|
| P13F. | MEDIAN AGE BY SEX (SOME OTHER RACE ALONE) [3] (1 expressed decimal) Universe: People who are Some other race alone Median age— | | | |
| | Both sexes Male Female | P013F001 P013F002 P013F003 | 06 06 06 | 9 9 9 |
| P13G. | MEDIAN AGE BY SEX (TWO OR MORE RACES) [3] (1 expressed decimal) Universe: People who are Two or more races Median age— | | | |
| | Both sexes Male Female | P013G001 P013G002 P013G003 | 06 06 06 | 9 9 9 |
| P13H. | MEDIAN AGE BY SEX (HISPANIC OR LATINO) [3] (1 expressed decimal) Universe: People who are Hispanic or Latino Median age— | | | |
| | Both sexes Male Female | P013H001 P013H002 P013H003 | 06 06 06 | 9 9 9 |
| P13I. | MEDIAN AGE BY SEX (WHITE ALONE, NOT HIS- PANIC OR LATINO) [3] (1 expressed decimal) Universe: People who are White alone, not Hispanic or Latino Median age— | | | |
| | Both sexes | P013I001 | 06 | 9 |
| | Male | P013I002 | 06 | 9 |
| P15A. | Female HOUSEHOLDS (WHITE ALONE HOUSEHOLDER) [1] Universe: Households with a householder who is White alone | P013I003 | 06 | 9 |
| | Total | P015A001 | 06 | 9 |
| P15B. | HOUSEHOLDS (BLACK OR AFRICAN AMERICAN ALONE HOUSEHOLDER) [1] Universe: Households with a householder who is Black or African American alone Total | P015B001 | 06 | 9 |
| P15C. | HOUSEHOLDS (AMERICAN INDIAN AND ALASKA NATIVE ALONE HOUSEHOLDER) [1] Universe: Households with a householder who is American Indian and Alaska Native alone | | | |
| P15D. | Total HOUSEHOLDS (ASIAN ALONE HOUSEHOLDER) [1] Universe: Households with a householder who is Asian | P015C001 | 06 | 9 |
| | alone Total | P015D001 | 06 | 9 |
| | | | | |

7–66 Data Dictionary

| Table number | Table contents | Data dictionary reference name | Seg- ment | Max size |
|-----------------|---|---|--------------|-------------|
| P15E. | HOUSEHOLDS (NATIVE HAWAIIAN AND OTHER PACIFIC ISLANDER ALONE HOUSEHOLDER) [1] Universe: Households with a householder who is Native Hawaiian and Other Pacific Islander alone Total | P015E001 | 06 | 9 |
| P15F. | HOUSEHOLDS (SOME OTHER RACE ALONE HOUSE-HOLDER) [1] Universe: Households with a householder who is Some other race alone Total | P015F001 | 06 | 9 |
| P15G. | HOUSEHOLDS (TWO OR MORE RACES HOUSEHOLDER) [1] Universe: Households with a householder who is Two or more races Total | P015G001 | 06 | 9 |
| P15H. | HOUSEHOLDS (HISPANIC OR LATINO HOUSEHOLDER) [1] Universe: Households with a householder who is Hispanic or Latino Total | P015H001 | 06 | 9 |
| P15I. | HOUSEHOLDS (WHITE ALONE, NOT HISPANIC OR LATINO HOUSEHOLDER) [1] Universe: Households with a householder who is White alone, not Hispanic or Latino Total | P015I001 | 06 | 9 |
| P16A. | POPULATION IN HOUSEHOLDS (WHITE ALONE HOUSEHOLDER) [1] Universe: Population in households with a householder who is White alone Total | P016A001 | 06 | 9 |
| P16B. | POPULATION IN HOUSEHOLDS (BLACK OR AFRICAN AMERICAN ALONE HOUSEHOLDER) [1] Universe: Population in households with a householder who is Black or African American alone Total | P016B001 | 06 | 9 |
| P16C. | POPULATION IN HOUSEHOLDS (AMERICAN INDIAN AND ALASKA NATIVE ALONE HOUSEHOLDER) [1] Universe: Population in households with a householder who is American Indian and Alaska Native alone Total | P016C001 | 06 | 9 |
| P16D. | POPULATION IN HOUSEHOLDS (ASIAN ALONE HOUSEHOLDER) [1] Universe: Population in households with a householder who is Asian alone Total | P016D001 | 06 | 9 |
| | | | | |

| Table number | Table contents | Data dictionary reference name | Seg- ment | Max size |
|-----------------|---|---|--------------|--------------|
| P16E. | POPULATION IN HOUSEHOLDS (NATIVE HAWAIIAN AND OTHER PACIFIC ISLANDER ALONE HOUSE- | | | |
| | HOLDER) [1] Universe: Population in households with a householder who is Native Hawaiian and Other Pacific Islander alone | P0165001 | 0.5 | 0 |
| P16F. | Total POPULATION IN HOUSEHOLDS (SOME OTHER RACE | P016E001 | 06 | 9 |
| r ior. | ALONE HOUSEHOLDER) [1] Universe: Population in households with a householder who is Some other race alone | | | |
| | Total | P016F001 | 06 | 9 |
| P16G. | POPULATION IN HOUSEHOLDS (TWO OR MORE RACES HOUSEHOLDER) [1] Universe: Population in households with a householder who is Two or more races | D0166001 | 0.5 | 0 |
| DICH | Total | P016G001 | 06 | 9 |
| P16H. | POPULATION IN HOUSEHOLDS (HISPANIC OR LATINO HOUSEHOLDER) [1] Universe: Population in households with a householder who is Hispanic or Latino Total | P016H001 | 06 | 9 |
| P16I. | POPULATION IN HOUSEHOLDS (WHITE ALONE, NOT HISPANIC OR LATINO HOUSEHOLDER) [1] Universe: Population in households with a householder who is White alone, not Hispanic or Latino | | | |
| | Total | P016I001 | 06 | 9 |
| Filo 07 | File Linking Fields (comma delimited) | | | |
| riie 07 | rie Linking Fields (comma delimited) | Data | | |
| | Field name | dictionary reference name | MAX size | Data type |
| | ntification | FILEID | 6 | A/N |
| | SAbbreviation (USPS) eristic Iteration | STUSAB CHARITER | 2 | A A/N |
| | teristic Iteration File Sequence Number | CIFSN | 2 | A/N |
| | Record Number | LOGRECNO | 7 | N |
| P17A. | AVERAGE HOUSEHOLD SIZE (WHITE ALONE HOUSE-HOLDER) [1] (2 expressed decimals) Universe: Households with a householder who is White alone | | | |
| | Average household size | P017A001 | 07 | 9 |
| | _ | | | |

7–68 Data Dictionary

| Table number | Table contents | Data dictionary reference name | Seg- ment | Max size |
|-----------------|--|---|--------------|-------------|
| P17B. | AVERAGE HOUSEHOLD SIZE (BLACK OR AFRICAN AMERICAN ALONE HOUSEHOLDER) [1] (2 expressed decimals) Universe: Households with a householder who is Black or African American alone Average household size | P017B001 | 07 | 9 |
| P17C. | AVERAGE HOUSEHOLD SIZE (AMERICAN INDIAN AND ALASKA NATIVE ALONE HOUSEHOLDER) [1] (2 expressed decimals) Universe: Households with a householder who is American Indian and Alaska Native alone Average household size | P017C001 | 07 | 9 |
| P17D. | AVERAGE HOUSEHOLD SIZE (ASIAN ALONE HOUSE-HOLDER) [1] (2 expressed decimals) Universe: Households with a householder who is Asian alone Average household size | P017D001 | 07 | 9 |
| P17E. | AVERAGE HOUSEHOLD SIZE (NATIVE HAWAIIAN AND OTHER PACIFIC ISLANDER ALONE HOUSE-HOLDER) [1] (2 expressed decimals) Universe: Households with a householder who is Native Hawaiian and Other Pacific Islander alone Average household size | P017E001 | 07 | 9 |
| P17F. | AVERAGE HOUSEHOLD SIZE (SOME OTHER RACE ALONE HOUSEHOLDER) [1] (2 expressed decimals) Universe: Households with a householder who is Some other race alone Average household size | P017F001 | 07 | 9 |
| P17G. | AVERAGE HOUSEHOLD SIZE (TWO OR MORE RACES HOUSEHOLDER) [1] (2 expressed decimals) Universe: Households with a householder who is Two or more races Average household size | P017G001 | 07 | 9 |
| P17H. | AVERAGE HOUSEHOLD SIZE (HISPANIC OR LATINO HOUSEHOLDER) [1] (2 expressed decimals) Universe: Households with a householder who is Hispanic or Latino Average household size | P017H001 | 07 | 9 |
| P17I. | AVERAGE HOUSEHOLD SIZE (WHITE ALONE, NOT HISPANIC OR LATINO HOUSEHOLDER) [1] (2 expressed decimals) Universe: Households with a householder who is White alone, not Hispanic or Latino | | | |
| | Average household size | P017I001 | 07 | 9 |

| Table number | Table contents | Data dictionary reference name | Seg- ment | Max size |
|-----------------|--|---|--------------|-------------|
| P26A. | HOUSEHOLD TYPE BY HOUSEHOLD SIZE (WHITE | | | |
| | ALONE HOUSEHOLDER) [16] | | | |
| | Universe: Households with a householder who is White | | | |
| | alone | | | |
| | Total: | P026A001 | 07 | 9 |
| | Family households: | P026A002 | 07 | 9 |
| | 2-person household | P026A003 | 07 | 9 |
| | 3-person household | P026A004 | 07 | 9 |
| | 4-person household | P026A005 | 07 | 9 |
| | 5-person household | P026A006 | 07 | 9 |
| | 6-person household | P026A007 | 07 | 9 |
| | 7-or-more person household | P026A008 | 07 | 9 |
| | Nonfamily households: | P026A009 | 07 | 9 |
| | 1-person household | P026A010 | 07 | 9 |
| | 2-person household | P026A011 | 07 | 9 |
| | 3-person household | P026A012 | 07 | 9 |
| | 4-person household | P026A013 | 07 | 9 |
| | 5-person household | P026A014 | 07 | 9 |
| | 6-person household | P026A015 | 07 | 9 |
| | 7-or-more person household | P026A016 | 07 | 9 |
| P26B. | HOUSEHOLD TYPE BY HOUSEHOLD SIZE (BLACK | | | |
| | OR AFRICAN AMERICAN ALONE HOUSEHOLDER) | | | |
| | [16] | | | |
| | Universe: Households with a householder who is Black | | | |
| | or African American alone | | | |
| | Total: | P026B001 | 07 | 9 |
| | Family households: | P026B002 | 07 | 9 |
| | 2-person household | P026B003 | 07 | 9 |
| | 3-person household | P026B004 | 07 | 9 |
| | 4-person household | P026B005 | 07 | 9 |
| | 5-person household | P026B006 | 07 | 9 |
| | 6-person household | P026B007 | 07 | 9 |
| | 7-or-more person household | P026B008 | 07 | 9 |
| | Nonfamily households: | P026B009 | 07 | 9 |
| | 1-person household | P026B010 | 07 | 9 |
| | 2-person household | P026B011 | 07 | 9 |
| | 3-person household | P026B011 | 07 | 9 |
| | 4-person household | P026B013 | 07 | 9 |
| | 5-person household | P026B014 | 07 | 9 |
| | 6-person household | P026B014 | 07 | 9 |
| | 7-or-more person household | P026B016 | 07 | 9 |
| | 7-01-11101e person nousenou | FUZUDU10 | 07 | 9 |

7–70 Data Dictionary

| Table number | Table contents | Data dictionary reference name | Seg- ment | Max size |
|-----------------|--|---|--------------|-------------|
| P26C. | HOUSEHOLD TYPE BY HOUSEHOLD SIZE (AMERICAN INDIAN AND ALASKA NATIVE ALONE HOUSEHOLDER) [16] | | | |
| | Universe: Households with a householder who is Ameri- | | | |
| | can Indian and Alaska Native alone | | | |
| | Total: | P026C001 | 07 | 9 |
| | Family households: | P026C002 | 07 | 9 |
| | 2-person household | P026C003 | 07 | 9 |
| | 3-person household | P026C004 | 07 | 9 |
| | 4-person household | P026C005 | 07 | 9 |
| | 5-person household | P026C006 | 07 | 9 |
| | 6-person household | P026C007 | 07 | 9 |
| | 7-or-more person household | P026C008 | 07 | 9 |
| | Nonfamily households: | P026C009 | 07 | 9 |
| | 1-person household | P026C010 | 07 | 9 |
| | 2-person household | P026C011 | 07 | 9 |
| | 3-person household | P026C012 | 07 | 9 |
| | 4-person household | P026C013 | 07 | 9 |
| | 5-person household | P026C014 | 07 | 9 |
| | 6-person household | P026C015 | 07 | 9 |
| | 7-or-more person household | P026C016 | 07 | 9 |
| P26D. | HOUSEHOLD TYPE BY HOUSEHOLD SIZE (ASIAN ALONE HOUSEHOLDER) [16] Universe: Households with a householder who is Asian | | | |
| | alone | | | |
| | Total: | P026D001 | 07 | 9 |
| | Family households: | P026D002 | 07 | 9 |
| | 2-person household | P026D003 | 07 | 9 |
| | 3-person household | P026D004 | 07 | 9 |
| | 4-person household | P026D005 | 07 | 9 |
| | 5-person household | P026D006 | 07 | 9 |
| | 6-person household | P026D007 | 07 | 9 |
| | 7-or-more person household | P026D008 | 07 | 9 |
| | Nonfamily households: | P026D009 | 07 | 9 |
| | 1-person household | P026D010 | 07 | 9 |
| | 2-person household | P026D011 | 07 | 9 |
| | 3-person household | P026D012 | 07 | 9 |
| | 4-person household | P026D013 | 07 | 9 |
| | 5-person household | P026D014 | 07 | 9 |
| | 6-person household | P026D015 | 07 | 9 |
| | 7-or-more person household | P026D016 | 07 | 9 |

| Table number | Table contents | Data dictionary reference name | Seg- ment | Max size |
|-----------------|--|---|--------------|-------------|
| P26E. | HOUSEHOLD TYPE BY HOUSEHOLD SIZE (NATIVE HAWAIIAN AND OTHER PACIFIC ISLANDER ALONE HOUSEHOLDER) [16] | | | |
| | Universe: Households with a householder who is Native | | | |
| | Hawaiian and Other Pacific Islander alone | | | |
| | Total: | P026E001 | 07 | 9 |
| | Family households: | P026E002 | 07 | 9 |
| | 2-person household | P026E003 | 07 | 9 |
| | 3-person household | P026E004 | 07 | 9 |
| | 4-person household | P026E005 | 07 | 9 |
| | 5-person household | P026E006 | 07 | 9 |
| | 6-person household | P026E007 | 07 | 9 |
| | 7-or-more person household | P026E008 | 07 | 9 |
| | Nonfamily households: | P026E009 | 07 | 9 |
| | 1-person household | P026E010 | 07 | 9 |
| | 2-person household | P026E011 | 07 | 9 |
| | 3-person household | P026E012 | 07 | 9 |
| | 4-person household | P026E013 | 07 | 9 |
| | 5-person household | P026E014 | 07 | 9 |
| | 6-person household | P026E015 | 07 | 9 |
| | 7-or-more person household | P026E016 | 07 | 9 |
| P26F. | HOUSEHOLD TYPE BY HOUSEHOLD SIZE (SOME OTHER RACE ALONE HOUSEHOLDER) [16] | | | |
| | Universe: Households with a householder who is Some | | | |
| | other race alone | | | |
| | Total: | P026F001 | 07 | 9 |
| | Family households: | P026F002 | 07 | 9 |
| | 2-person household | P026F003 | 07 | 9 |
| | 3-person household | P026F004 | 07 | 9 |
| | 4-person household | P026F005 | 07 | 9 |
| | 5-person household | P026F006 | 07 | 9 |
| | 6-person household | P026F007 | 07 | 9 |
| | 7-or-more person household | P026F008 | 07 | 9 |
| | Nonfamily households: | P026F009 | 07 | 9 |
| | 1-person household | P026F010 | 07 | 9 |
| | 2-person household | P026F011 | 07 | 9 |
| | 3-person household | P026F012 | 07 | 9 |
| | 4-person household | P026F013 | 07 | 9 |
| | 5-person household | P026F014 | 07 | 9 |
| | 6-person household | P026F015 | 07 | 9 |
| | 7-or-more person household | P026F016 | 07 | 9 |

7–72 Data Dictionary

| Table number | Table contents | Data dictionary reference name | Seg- ment | Max size |
|-----------------|--|---|--------------|-------------|
| P26G. | HOUSEHOLD TYPE BY HOUSEHOLD SIZE (TWO OR MORE RACES HOUSEHOLDER) [16] Universe: Households with a householder who is Two | | | |
| | or more races | | | |
| | Total: | P026G001 | 07 | 9 |
| | Family households: | P026G002 | 07 | 9 |
| | 2-person household | P026G003 | 07 | 9 |
| | 3-person household | P026G004 | 07 | 9 |
| | 4-person household | P026G005 | 07 | 9 |
| | 5-person household | P026G006 | 07 | 9 |
| | 6-person household | P026G007 | 07 | 9 |
| | 7-or-more person household | P026G008 | 07 | 9 |
| | Nonfamily households: | P026G009 | 07 | 9 |
| | 1-person household | P026G010 | 07 | 9 |
| | 2-person household | P026G011 | 07 | 9 |
| | 3-person household | P026G012 | 07 | 9 |
| | 4-person household | P026G013 | 07 | 9 |
| | 5-person household | P026G014 | 07 | 9 |
| | 6-person household | P026G015 | 07 | 9 |
| | 7-or-more person household | P026G016 | 07 | 9 |
| P26H. | HOUSEHOLD TYPE BY HOUSEHOLD SIZE (HISPANIC OR LATINO HOUSEHOLDER) [16] | | | |
| | Universe: Households with a householder who is His- | | | |
| | panic or Latino | | | |
| | Total: | P026H001 | 07 | 9 |
| | Family households: | P026H002 | 07 | 9 |
| | 2-person household | P026H003 | 07 | 9 |
| | 3-person household | P026H004 | 07 | 9 |
| | 4-person household | P026H005 | 07 | 9 |
| | 5-person household | P026H006 | 07 | 9 |
| | 6-person household | P026H007 | 07 | 9 |
| | 7-or-more person household | P026H008 | 07 | 9 |
| | Nonfamily households: | P026H009 | 07 | 9 |
| | 1-person household | P026H010 | 07 | 9 |
| | 2-person household | P026H011 | 07 | 9 |
| | 3-person household | P026H012 | 07 | 9 |
| | 4-person household | P026H013 | 07 | 9 |
| | 5-person household | P026H014 | 07 | 9 |
| | 6-person household | P026H015 | 07 | 9 |
| | 7-or-more person household | P026H016 | 07 | 9 |

| Table number | Table contents | Data dictionary reference name | Seg- ment | Max size |
|-----------------|--|--|---|--------------------------------------|
| P26I. | HOUSEHOLD TYPE BY HOUSEHOLD SIZE (WHITE ALONE, NOT HISPANIC OR LATINO HOUSEHOLDER) | | | |
| | Universe: Households with a householder who is White alone, not Hispanic or Latino | | | |
| | Total: | P026I001 | 07 | 9 |
| | Family households: | P026I002 | 07 | 9 |
| | 2-person household | P026I003 | 07 | 9 |
| | 3-person household | P026I004 | 07 | 9 |
| | 4-person household | P026I005 | 07 | 9 |
| | 5-person household | P026I006 | 07 | 9 |
| | 6-person household | P026I007 | 07 | 9 |
| | 7-or-more person household | P026I008 | 07 | 9 |
| | Nonfamily households: | P026I009 | 07 | 9 |
| | 1-person household | P026I010 | 07 | 9 |
| | 2-person household | P026I011 | 07 | 9 |
| | 3-person household | P026I012 | 07 | 9 |
| | 4-person household | P026I013 | 07 | 9 |
| | 5-person household | P026I014 | 07 | 9 |
| | 6-person household | P026I015 | 07 | 9 |
| | 7-or-more person household | P026I016 | 07 | 9 |
| P27A. | RELATIONSHIP BY HOUSEHOLD TYPE (INCLUD- | | | |
| | ING LIVING ALONE) (WHITE ALONE) [27] | | | |
| | ING LIVING ALONE) (WHITE ALONE) [27] Universe: People who are white alone | | 0.7 | 0 |
| | ING LIVING ALONE) (WHITE ALONE) [27] Universe: People who are white alone Total: | P027A001 | 07 | 9 |
| | ING LIVING ALONE) (WHITE ALONE) [27] Universe: People who are white alone Total: In households: | P027A001 P027A002 | 07 | 9 |
| | ING LIVING ALONE) (WHITE ALONE) [27] Universe: People who are white alone Total: In households: In family households: | P027A001 P027A002 P027A003 | 07 07 | 9 9 |
| | ING LIVING ALONE) (WHITE ALONE) [27] Universe: People who are white alone Total: In households: In family households: Householder: | P027A001 P027A002 P027A003 P027A004 | 07 07 07 | 9 9 9 |
| | ING LIVING ALONE) (WHITE ALONE) [27] Universe: People who are white alone Total: In households: In family households: Householder: Male | P027A001 P027A002 P027A003 P027A004 P027A005 | 07 07 07 07 | 9 9 9 9 |
| | ING LIVING ALONE) (WHITE ALONE) [27] Universe: People who are white alone Total: In households: In family households: Householder: Male Female | P027A001 P027A002 P027A003 P027A004 P027A005 P027A006 | 07 07 07 07 07 | 9 9 9 9 |
| | ING LIVING ALONE) (WHITE ALONE) [27] Universe: People who are white alone Total: In households: In family households: Householder: Male Female Spouse | P027A001 P027A002 P027A003 P027A004 P027A005 P027A006 P027A007 | 07 07 07 07 07 07 | 9 9 9 9 9 |
| | ING LIVING ALONE) (WHITE ALONE) [27] Universe: People who are white alone Total: In households: In family households: Householder: Male Female Spouse Child: | P027A001 P027A002 P027A003 P027A004 P027A005 P027A006 P027A007 P027A008 | 07 07 07 07 07 07 | 9 9 9 9 9 |
| | ING LIVING ALONE) (WHITE ALONE) [27] Universe: People who are white alone Total: In households: In family households: Householder: Male Female Spouse Child: Natural-born or adopted | P027A001 P027A002 P027A003 P027A004 P027A005 P027A006 P027A007 P027A008 P027A009 | 07 07 07 07 07 07 07 | 9 9 9 9 9 9 |
| | ING LIVING ALONE) (WHITE ALONE) [27] Universe: People who are white alone Total: In households: In family households: Householder: Male Female Spouse Child: Natural-born or adopted Step | P027A001 P027A002 P027A003 P027A004 P027A005 P027A006 P027A007 P027A008 P027A009 P027A010 | 07 07 07 07 07 07 07 07 | 9 9 9 9 9 9 9 |
| | ING LIVING ALONE) (WHITE ALONE) [27] Universe: People who are white alone Total: In households: In family households: Householder: Male Female Spouse Child: Natural-born or adopted Step Grandchild | P027A001 P027A002 P027A003 P027A004 P027A005 P027A006 P027A007 P027A008 P027A009 P027A010 P027A011 | 07 07 07 07 07 07 07 07 07 | 9 9 9 9 9 9 9 9 |
| | ING LIVING ALONE) (WHITE ALONE) [27] Universe: People who are white alone Total: In households: In family households: Householder: Male Female Spouse Child: Natural-born or adopted Step Grandchild Brother or sister | P027A001 P027A002 P027A003 P027A004 P027A005 P027A006 P027A007 P027A008 P027A009 P027A010 P027A011 P027A011 | 07 07 07 07 07 07 07 07 07 | 9999999999 |
| | ING LIVING ALONE) (WHITE ALONE) [27] Universe: People who are white alone Total: In households: In family households: Householder: Male Female Spouse Child: Natural-born or adopted Step Grandchild Brother or sister Parent | P027A001 P027A002 P027A003 P027A004 P027A005 P027A006 P027A007 P027A008 P027A009 P027A010 P027A011 P027A012 P027A013 | 07 07 07 07 07 07 07 07 07 07 | 99999999999 |
| | Universe: People who are white alone Total: In households: In family households: Householder: Male Female Spouse Child: Natural-born or adopted Step Grandchild Brother or sister Parent Other relatives | P027A001 P027A002 P027A003 P027A004 P027A005 P027A006 P027A007 P027A008 P027A009 P027A010 P027A011 P027A012 P027A013 P027A014 | 07 07 07 07 07 07 07 07 07 07 07 | 999999999999 |
| | Universe: People who are white alone Total: In households: In family households: Householder: Male Female Spouse Child: Natural-born or adopted Step Grandchild Brother or sister Parent Other relatives Nonrelatives | P027A001 P027A002 P027A003 P027A004 P027A005 P027A006 P027A007 P027A008 P027A009 P027A010 P027A011 P027A011 P027A013 P027A014 P027A015 | 07 07 07 07 07 07 07 07 07 07 07 | 9999999999999 |
| | Universe: People who are white alone Total: In households: In family households: Householder: Male Female Spouse Child: Natural-born or adopted Step Grandchild Brother or sister Parent Other relatives Nonrelatives In nonfamily households: | P027A001 P027A002 P027A003 P027A004 P027A005 P027A006 P027A007 P027A008 P027A010 P027A010 P027A011 P027A012 P027A013 P027A014 P027A015 P027A016 | 07 07 07 07 07 07 07 07 07 07 07 07 | 9999999999999 |
| | Universe: People who are white alone Total: In households: In family households: Householder: Male Female Spouse Child: Natural-born or adopted Step Grandchild Brother or sister Parent Other relatives Nonrelatives In nonfamily households: Male householder: | P027A001 P027A002 P027A003 P027A004 P027A005 P027A006 P027A007 P027A008 P027A010 P027A011 P027A011 P027A012 P027A013 P027A014 P027A015 P027A016 P027A017 | 07 07 07 07 07 07 07 07 07 07 07 07 | 99999999999999 |
| | ING LIVING ALONE) (WHITE ALONE) [27] Universe: People who are white alone Total: In households: In family households: Householder: Male Female Spouse Child: Natural-born or adopted Step Grandchild Brother or sister Parent Other relatives Nonrelatives In nonfamily households: Male householder: Living alone | P027A001 P027A002 P027A003 P027A004 P027A005 P027A006 P027A007 P027A009 P027A010 P027A011 P027A012 P027A013 P027A014 P027A015 P027A016 P027A017 P027A017 | 07 07 07 07 07 07 07 07 07 07 07 07 07 | 99999999999999 |
| | Universe: People who are white alone Total: In households: In family households: Householder: Male Female Spouse Child: Natural-born or adopted Step Grandchild Brother or sister Parent Other relatives Nonrelatives In nonfamily households: Male householder: Living alone Not living alone | P027A001 P027A002 P027A003 P027A004 P027A005 P027A006 P027A007 P027A009 P027A010 P027A011 P027A012 P027A013 P027A014 P027A015 P027A016 P027A017 P027A018 P027A018 P027A019 | 07 07 07 07 07 07 07 07 07 07 07 07 07 | 999999999999999 |
| | Universe: People who are white alone Total: In households: In family households: Householder: Male Female Spouse Child: Natural-born or adopted Step Grandchild Brother or sister Parent Other relatives Nonrelatives In nonfamily households: Male householder: Living alone Female householder: | P027A001 P027A002 P027A003 P027A004 P027A005 P027A006 P027A007 P027A009 P027A010 P027A011 P027A012 P027A013 P027A014 P027A015 P027A016 P027A017 P027A018 P027A019 P027A019 | 07 07 07 07 07 07 07 07 07 07 07 07 07 0 | 9999999999999999 |
| | Universe: People who are white alone Total: In households: In family households: Householder: Male Female Spouse Child: Natural-born or adopted Step Grandchild Brother or sister Parent Other relatives Nonrelatives In nonfamily households: Male householder: Living alone Not living alone | P027A001 P027A002 P027A003 P027A004 P027A005 P027A006 P027A007 P027A009 P027A010 P027A011 P027A012 P027A013 P027A014 P027A015 P027A016 P027A017 P027A018 P027A018 P027A019 | 07 07 07 07 07 07 07 07 07 07 07 07 07 | 999999999999999 |

7–74 Data Dictionary

| Table number | Table contents | Data dictionary reference name | Seg- ment | Max size |
|-----------------|---|---|--------------|-------------|
| P27A. | RELATIONSHIP BY HOUSEHOLD TYPE (INCLUDING LIVING ALONE) (WHITE ALONE) [27]—Con. Total—Con. | | | |
| | In group quarters: | P027A024 | 07 | 9 |
| | Institutionalized population | P027A025 | 07 | 9 |
| | Noninstitutionalized population | P027A026 | 07 | 9 |
| | Coverage improvement adjustment | P027A027 | 07 | 9 |
| Р27В. | RELATIONSHIP BY HOUSEHOLD TYPE (INCLUDING LIVING ALONE) (BLACK OR AFRICAN AMERICAN ALONE) [27] Universe: People who are Black or African American | | | |
| | alone Total: | P027B001 | 07 | 9 |
| | In households: | P027B001 | 07 | 9 |
| | In family households: | P027B002 | 07 | 9 |
| | Householder: | P027B003 | 07 | 9 |
| | Male | P027B004 | 07 | 9 |
| | Female | P027B003 | 07 | 9 |
| | Spouse | P027B007 | 07 | 9 |
| | Child: | P027B007 | 07 | 9 |
| | Natural-born or adopted | P027B009 | 07 | 9 |
| | Step | P027B010 | 07 | 9 |
| | Grandchild | P027B011 | 07 | 9 |
| | Brother or sister | P027B012 | 07 | 9 |
| | Parent | P027B013 | 07 | 9 |
| | Other relatives | P027B014 | 07 | 9 |
| | Nonrelatives | P027B015 | 07 | 9 |
| | In nonfamily households: | P027B016 | 07 | 9 |
| | Male householder: | P027B017 | 07 | 9 |
| | Living alone | P027B018 | 07 | 9 |
| | Not living alone | P027B019 | 07 | 9 |
| | Female householder: | P027B020 | 07 | 9 |
| | Living alone | P027B021 | 07 | 9 |
| | Not living alone | P027B022 | 07 | 9 |
| | Nonrelatives | P027B023 | 07 | 9 |
| | In group quarters: | P027B024 | 07 | 9 |
| | Institutionalized population | P027B025 | 07 | 9 |
| | Noninstitutionalized population | P027B026 | 07 | 9 |
| | Coverage improvement adjustment | P027B027 | 07 | 9 |

| Table number | Table contents | Data dictionary reference name | Seg- ment | Max size |
|-----------------|--|---|--------------|--------------|
| P27C. | RELATIONSHIP BY HOUSEHOLD TYPE (INCLUDING LIVING ALONE) (AMERICAN INDIAN AND ALASKA NATIVE ALONE) [27] | | | |
| | Universe: People who are American Indian and Alaska | | | |
| | Native alone | | | |
| | Total: | P027C001 | 07 | 9 |
| | In households: | P027C002 | 07 | 9 |
| | In family households: | P027C003 | 07 | 9 |
| | Householder: | P027C004 | 07 | 9 |
| | Male | P027C005 | 07 | 9 |
| | Female | P027C006 | 07 07 | 9 9 |
| | Spouse Child: | P027C007 P027C008 | 07 | 9 |
| | Natural-born or adopted | P027C008 | 07 | 9 |
| | Step | P027C009 | 07 | 9 |
| | Grandchild | P027C010 | 07 | 9 |
| | Brother or sister | P027C011 | 07 | 9 |
| | Parent | P027C012 | 07 | 9 |
| | Other relatives | P027C014 | 07 | 9 |
| | Nonrelatives | P027C015 | 07 | 9 |
| | In nonfamily households: | P027C016 | 07 | 9 |
| | Male householder: | P027C017 | 07 | 9 |
| | Living alone | P027C018 | 07 | 9 |
| | Not living alone | P027C019 | 07 | 9 |
| | Female householder: | P027C020 | 07 | 9 |
| | Living alone | P027C021 | 07 | 9 |
| | Not living alone | P027C022 | 07 | 9 |
| | Nonrelatives | P027C023 | 07 | 9 |
| | In group quarters: | P027C024 | 07 | 9 |
| | Institutionalized population | P027C025 | 07 | 9 |
| | Noninstitutionalized population | P027C026 | 07 | 9 |
| | Coverage improvement adjustment | P027C027 | 07 | 9 |
| File 08 | File Linking Fields (comma delimited) | | | |
| | Field name | Data dictionary reference name | MAX size | Data type |
| File Idei | ntification | FILEID | 6 | A/N |
| State/l | J.SAbbreviation (USPS) | STUSAB | 2 | Α |
| | eristic Iteration | CHARITER | 3 | A/N |
| Charact | eristic Iteration File Sequence Number | CIFSN | 2 | A/N |

7–76 Data Dictionary

Logical Record Number

LOGRECNO

| Table number | Table contents | Data dictionary reference name | Seg- ment | Max size |
|-----------------|--|--|----------------|-------------|
| P27D. | RELATIONSHIP BY HOUSEHOLD TYPE (INCLUD- | | | |
| | ING LIVING ALONE) (ASIAN ALONE) [27] | | | |
| | Universe: People who are Asian alone | | | |
| | Total: | P027D001 | 08 | 9 |
| | In households: | P027D002 | 08 | 9 |
| | In family households: | P027D003 | 08 | 9 |
| | Householder: | P027D004 | 08 | 9 |
| | Male | P027D005 | 08 | 9 |
| | Female | P027D006 | 08 | 9 |
| | Spouse | P027D007 | 08 | 9 |
| | Child: | P027D008 | 08 | 9 |
| | Natural-born or adopted | P027D009 | 08 | 9 |
| | Step | P027D010 | 08 | 9 |
| | Grandchild | P027D011 | 08 | 9 |
| | Brother or sister | P027D012 | 08 | 9 |
| | Parent | P027D013 | 08 | 9 |
| | Other relatives | P027D014 | 08 | 9 |
| | Nonrelatives | P027D015 | 08 | 9 |
| | In nonfamily households: | P027D016 | 08 | 9 |
| | Male householder: | P027D017 | 08 | 9 |
| | Living alone | P027D018 | 08 | 9 |
| | Not living alone | P027D019 | 08 | 9 |
| | Female householder: | P027D020 | 08 | 9 |
| | Living alone | P027D021 | 08 | 9 |
| | Not living alone Nonrelatives | P027D022 | 08 | 9 |
| | | P027D023 | 08 | 9 |
| | In group quarters: | P027D024 P027D025 | 08 08 | 9 |
| | Institutionalized population | P027D023 | 08 | 9 |
| | Noninstitutionalized population Coverage improvement adjustment | P027D026 | 08 | 9 |
| | Coverage improvement adjustment | P027D027 | 80 | 9 |
| P27E. | RELATIONSHIP BY HOUSEHOLD TYPE (INCLUDING LIVING ALONE) (NATIVE HAWAIIAN AND OTHER PACIFIC ISLANDER ALONE) [27] Universe: People who are Native Hawaiian and Other | | | |
| | Pacific Islander alone | | | |
| | Total: | P027E001 | 08 | 9 |
| | In households: | P027E002 | 08 | 9 |
| | In family households: | P027E003 | 08 | 9 |
| | Householder: | P027E004 | 08 | 9 |
| | Male | P027E005 | 08 | 9 |
| | Female | P027E006 | 08 | 9 |
| | | | | |
| | Spouse | P027E007 | 08 | 9 |
| | Spouse Child: | P027E007 P027E008 | 08 08 | 9 |
| | Spouse Child: Natural-born or adopted | P027E007 P027E008 P027E009 | 08 08 08 | 9 9 |
| | Spouse Child: Natural-born or adopted Step | P027E007 P027E008 P027E009 P027E010 | 08 08 08 | 9 9 9 |
| | Spouse Child: Natural-born or adopted | P027E007 P027E008 P027E009 | 08 08 08 | 9 9 |

| | T | <u> </u> | | |
|--------|--|----------------------|----------|--------|
| | | Data | | |
| Table | Table contents | dictionary | | |
| number | Tuble contents | reference | Seg- | Max |
| | | name | ment | size |
| P27E. | RELATIONSHIP BY HOUSEHOLD TYPE (INCLUDING LIVING ALONE) (NATIVE HAWAIIAN AND OTHER PACIFIC ISLANDER ALONE) [27]—Con. Total—Con. In households—Con. | | | |
| | In family households—Con. | P027E003 | 08 | 9 |
| | Parent | P027E013 | 08 | 9 |
| | Other relatives | P027E014 | 80 | 9 |
| | Nonrelatives | P027E015 | 08 | 9 |
| | In nonfamily households: | P027E016 | 80 | 9 |
| | Male householder: | P027E017 | 08 | 9 |
| | Living alone | P027E018 | 08 | 9 |
| | Not living alone | P027E019 | 08 | 9 |
| | Female householder: | P027E020 | 08 | 9 |
| | Living alone | P027E021 | 08 | 9 |
| | Not living alone | P027E022 | 08 | 9 |
| | Nonrelatives | P027E023 | 08 | 9 |
| | In group quarters: | P027E024 | 08 | 9 |
| | Institutionalized population | P027E025 | 08 | 9 |
| | Noninstitutionalized population Coverage improvement adjustment | P027E026 P027E027 | 08 08 | 9 |
| | ING LIVING ALONE) (SOME OTHER RACE ALONE) [27] Universe: People who are Some other race alone | | | |
| | Total: | P027F001 | 08 | 9 |
| | In households: | P027F002 | 08 | 9 |
| | In family households: | P027F003 | 08 | 9 |
| | Householder: | P027F004 | 08 | 9 |
| | Male | P027F005 | 08 | 9 |
| | Female | P027F006 | 08 | 9 |
| | Spouse | P027F007 | 08 | 9 |
| | Child: | P027F008 | 08 | 9 |
| | Natural-born or adopted | P027F009 | 08 | 9 |
| | Step | P027F010 | 08 | 9 |
| | Grandchild | P027F011 | 08 | 9 |
| | Brother or sister | P027F012 | 08 | 9 |
| | Parent | P027F013 | 08 | 9 |
| | Other relatives | P027F014 | 80 | 9 |
| | Nonrelatives | P027F015 | 08 | 9 |
| | In nonfamily households: | P027F016 | 08 | 9 |
| | Male householder: | P027F017 | 80 | 9 |
| | Living alone | P027F018 | 80 | 9 |
| | Not living alone | P027F019 | 08 | 9 |
| | Female householder: | P027F020 | 08 | 9 |
| | Living alone | P027F021 P027F022 | 08 08 | 9 9 |
| | Not living alone Nonrelatives | P027F023 | 08 | 9 |
| | Notificiatives | FUZ/FUZ3 | Uo | 9 |

7–78 Data Dictionary

| Table number | Table contents | Data dictionary reference name | Seg- ment | Max size |
|-----------------|---|--|----------------|------------------|
| P27F. | RELATIONSHIP BY HOUSEHOLD TYPE (INCLUDING LIVING ALONE) (SOME OTHER RACE ALONE) [27]—Con. Total—Con. | | | |
| | In group quarters: Institutionalized population Noninstitutionalized population Coverage improvement adjustment | P027F024 P027F025 P027F026 P027F027 | 08 08 08 | 9 9 9 9 |
| P27G. | RELATIONSHIP BY HOUSEHOLD TYPE (INCLUDING LIVING ALONE) (TWO OR MORE RACES) [27] Universe: People who are Two or more races | | | |
| | Total: | P027G001 | 08 | 9 |
| | In households: | P027G002 | 08 | 9 |
| | In family households: | P027G003 | 08 | 9 |
| | Householder: | P027G004 | 08 | 9 |
| | Male | P027G005 | 08 | 9 |
| | Female | P027G006 | 08 | 9 |
| | Spouse | P027G007 | 08 | 9 |
| | Child: | P027G008 | 08 | 9 |
| | Natural-born or adopted | P027G009 | 08 | 9 |
| | Step | P027G010 | 08 | 9 |
| | Grandchild | P027G011 | 08 | 9 |
| | Brother or sister | P027G012 | 08 | 9 |
| | Parent | P027G013 | 08 | 9 |
| | Other relatives | P027G014 | 08 | 9 |
| | Nonrelatives | P027G015 | 08 | 9 |
| | In nonfamily households: | P027G016 | 08 | 9 |
| | Male householder: | P027G017 | 08 | 9 |
| | Living alone | P027G018 | 08 | 9 |
| | Not living alone | P027G019 | 80 | 9 |
| | Female householder: | P027G020 | 80 | 9 |
| | Living alone | P027G021 | 80 | 9 |
| | Not living alone | P027G022 | 80 | 9 |
| | Nonrelatives | P027G023 | 08 | 9 |
| | In group quarters: | P027G024 | 08 | 9 |
| | Institutionalized population | P027G025 | 80 | 9 |
| | Noninstitutionalized population | P027G026 | 08 | 9 |
| | Coverage improvement adjustment | P027G027 | 08 | 9 |
| P27H. | RELATIONSHIP BY HOUSEHOLD TYPE (INCLUDING LIVING ALONE) (HISPANIC OR LATINO) [27] Universe: People who are Hispanic or Latino | | | |
| | Total: | P027H001 | 08 | 9 |
| | In households: | P027H001 | 08 | 9 |
| | In family households: | P027H003 | 08 | 9 |
| | Householder: | P027H004 | 08 | 9 |
| | Male | P027H005 | 08 | 9 |
| | | | | |

| Table number | Table contents | Data dictionary reference | Seg- | Max |
|--------------|---|---------------------------------|----------|--------|
| | | name | ment | size |
| P27H. | RELATIONSHIP BY HOUSEHOLD TYPE (INCLUDING LIVING ALONE) (HISPANIC OR LATINO) [27]—Con. | | | |
| | Total—Con. | | | |
| | In households—Con. | | | |
| | In family households—Con. | | | |
| | Spouse | P027H007 | 08 | 9 |
| | Child: | P027H008 | 80 | 9 |
| | Natural-born or adopted | P027H009 | 80 | 9 |
| | Step | P027H010 | 08 | 9 |
| | Grandchild | P027H011 | 08 | 9 |
| | Brother or sister | P027H012 | 08 | 9 |
| | Parent | P027H013 | 08 | 9 |
| | Other relatives Nonrelatives | P027H014 P027H015 | 08 08 | 9 |
| | In nonfamily households: | P027H015 | 08 | 9 9 |
| | Male householder: | P027H017 | 08 | 9 |
| | Living alone | P027H018 | 08 | 9 |
| | Not living alone | P027H019 | 08 | 9 |
| | Female householder: | P027H020 | 08 | 9 |
| | Living alone | P027H021 | 08 | 9 |
| | Not living alone | P027H022 | 08 | 9 |
| | Nonrelatives | P027H023 | 08 | 9 |
| | In group quarters: | P027H024 | 08 | 9 |
| | Institutionalized population | P027H025 | 08 | 9 |
| | Noninstitutionalized population | P027H026 | 08 | 9 |
| | Coverage improvement adjustment | P027H027 | 08 | 9 |
| P27I. | RELATIONSHIP BY HOUSEHOLD TYPE (INCLUDING LIVING ALONE) (WHITE ALONE, NOT HISPANIC OR LATINO) [27] Universe: People who are White alone, not Hispanic or Latino | | | |
| | Total: | P027I001 | 08 | 9 |
| | In households: | P027I002 | 08 | 9 |
| | In family households: | P027I003 | 08 | 9 |
| | Householder: | P027I004 | 08 | 9 |
| | Male Female | P027I005 P027I006 | 08 08 | 9 9 |
| | Spouse | P027I006 | 08 | 9 |
| | Child: | P027I007 | 08 | 9 |
| | Natural-born or adopted | P027I008 | 08 | 9 |
| | Step | P027I003 | 08 | 9 |
| | Grandchild | P027I010 | 08 | 9 |
| | Brother or sister | P027I011 | 08 | 9 |
| | Parent | P027I013 | 08 | 9 |
| | | | | |
| | Other relatives | P027I014 | 08 | 9 |

7–80 Data Dictionary

| Table number | Table contents | Data dictionary reference name | Seg- ment | Max size |
|-----------------|---|---|--------------|-------------|
| P27I. | RELATIONSHIP BY HOUSEHOLD TYPE (INCLUD- | | | |
| | ING LIVING ALONE) (WHITE ALONE, NOT HIS- | | | |
| | PANIC OR LATINO) [27]—Con. Total—Con. | | | |
| | In households—Con. | | | |
| | In nonfamily households: | P027I016 | 08 | 9 |
| | Male householder: | P027I017 | 08 | 9 |
| | Living alone | P027I018 | 08 | 9 |
| | Not living alone | P027I019 | 08 | 9 |
| | Female householder: | P027I020 | 08 | 9 |
| | Living alone | P027I021 | 08 | 9 |
| | Not living alone | P027I022 | 08 | 9 |
| | Nonrelatives | P027I023 | 08 | 9 |
| | In group quarters: | P027I024 | 08 | 9 |
| | Institutionalized population | P027I025 | 80 | 9 |
| | Noninstitutionalized population | P027I026 | 08 | 9 |
| | Coverage improvement adjustment | P027I027 | 08 | 9 |
| P28A. | RELATIONSHIP BY HOUSEHOLD TYPE FOR THE | | | |
| | POPULATION UNDER 18 YEARS (WHITE ALONE) | | | |
| | [17] | | | |
| | Universe: White alone population under 18 years | | | |
| | Total: | P028A001 | 08 | 9 |
| | In households: | P028A002 | 08 | 9 |
| | Householder or spouse | P028A003 | 08 | 9 |
| | Related child: | P028A004 | 08 | 9 |
| | Own child: | P028A005 | 08 | 9 |
| | In married-couple family | P028A006 | 08 | 9 |
| | In other family: | P028A007 | 08 | 9 |
| | Male householder, no wife present | P028A008 | 08 | 9 |
| | Female householder, no husband present | P028A009 P028A010 | 08 | 9 |
| | Other relatives: Grandchild | P028A011 | 08 08 | 9 |
| | Other relatives | P028A011 | 08 | 9 |
| | Nonrelatives | P028A013 | 08 | 9 |
| | In group quarters: | P028A014 | 08 | 9 |
| | Institutionalized population | P028A015 | 08 | 9 |
| | Noninstitutionalized population | P028A016 | 08 | 9 |
| | Coverage improvement adjustment | P028A017 | 08 | 9 |
| | | | | , |

| Table number | Table contents | Data dictionary reference name | Seg- ment | Max size |
|-----------------|---|--|----------------------|------------------|
| P28B. | RELATIONSHIP BY HOUSEHOLD TYPE FOR THE POPULATION UNDER 18 YEARS (BLACK OR AFRICAN AMERICAN ALONE) [17] Universe: Black or African American alone population under 18 years | | | |
| | Total: In households: Householder or spouse Related child: | P028B001 P028B002 P028B003 P028B004 | 08 08 08 08 | 9 9 9 9 |
| | Own child: In married-couple family In other family: Male householder, no wife present | P028B005 P028B006 P028B007 P028B008 | 08 08 08 08 | 9 9 9 |
| | Female householder, no husband present Other relatives: Grandchild | P028B009 P028B010 P028B011 | 08 08 08 | 9 9 9 |
| | Other relatives Nonrelatives In group quarters: | P028B012 P028B013 P028B014 | 08 08 08 | 9 9 9 |
| | Institutionalized population Noninstitutionalized population Coverage improvement adjustment | P028B015 P028B016 P028B017 | 08 08 08 | 9 9 9 |
| P28C. | RELATIONSHIP BY HOUSEHOLD TYPE FOR THE POPULATION UNDER 18 YEARS (AMERICAN INDIAN AND ALASKA NATIVE ALONE) [17] Universe: American Indian and Alaska Native alone population under 18 years | | | |
| | Total: In households: Householder or spouse Related child: | P028C001 P028C002 P028C003 P028C004 | 08 08 08 08 | 9 9 9 9 |
| | Own child: In married-couple family In other family: Male householder, no wife present | P028C005 P028C006 P028C007 P028C008 | 08 08 08 08 | 9 9 9 9 |
| | Female householder, no husband present Other relatives: Grandchild Other relatives | P028C009 P028C010 P028C011 P028C012 | 08 08 08 08 | 9 9 9 9 |
| | Nonrelatives In group quarters: Institutionalized population | P028C013 P028C014 P028C015 | 08 08 08 | 9 9 9 |
| | Noninstitutionalized population Coverage improvement adjustment | P028C016 P028C017 | 08 08 | 9 |

7–82 Data Dictionary

| | | Data | | |
|--------|---|------------|------|------|
| Table | | dictionary | | |
| number | Table contents | reference | Seg- | Max |
| | | name | ment | size |
| P28D. | RELATIONSHIP BY HOUSEHOLD TYPE FOR THE POPULATION UNDER 18 YEARS (ASIAN ALONE) [17] | | , | |
| | Universe: Asian alone population under 18 years | D020D001 | 0.0 | 0 |
| | Total: | P028D001 | 08 | 9 |
| | In households: | P028D002 | 08 | 9 |
| | Householder or spouse | P028D003 | 08 | 9 |
| | Related child: | P028D004 | 08 | 9 |
| | Own child: | P028D005 | 08 | 9 |
| | In married-couple family | P028D006 | 08 | 9 |
| | In other family: | P028D007 | 08 | 9 |
| | Male householder, no wife present | P028D008 | 08 | 9 |
| | Female householder, no husband present | P028D009 | 08 | 9 |
| | Other relatives: | P028D010 | 08 | 9 |
| | Grandchild | P028D011 | 08 | 9 |
| | Other relatives | P028D012 | 08 | 9 |
| | Nonrelatives | P028D013 | 08 | 9 |
| | In group quarters: | P028D014 | 08 | 9 |
| | Institutionalized population | P028D015 | 08 | 9 |
| | Noninstitutionalized population | P028D016 | 08 | 9 |
| | Coverage improvement adjustment | P028D017 | 08 | 9 |
| P28E. | RELATIONSHIP BY HOUSEHOLD TYPE FOR THE POPULATION UNDER 18 YEARS (NATIVE HAWAIIAN AND OTHER PACIFIC ISLANDER ALONE) [17] Universe: Native Hawaiian and Other Pacific Islander alone population under 18 years | | | |
| | Total: | P028E001 | 08 | 9 |
| | In households: | P028E002 | 08 | 9 |
| | Householder or spouse | P028E003 | 08 | 9 |
| | Related child: | P028E004 | 08 | 9 |
| | Own child: | P028E005 | 08 | 9 |
| | In married-couple family | P028E006 | 08 | 9 |
| | In other family: | P028E007 | 08 | 9 |
| | Male householder, no wife present | P028E008 | 08 | 9 |
| | Female householder, no husband present | P028E009 | 08 | 9 |
| | Other relatives: | P028E010 | 08 | 9 |
| | Grandchild | P028E011 | 08 | 9 |
| | Other relatives | P028E012 | 08 | 9 |
| | Nonrelatives | P028E013 | 08 | 9 |
| | In group quarters: | P028E014 | 08 | 9 |
| | Institutionalized population | P028E015 | 08 | 9 |
| | Noninstitutionalized population | P028E016 | 08 | 9 |
| | Coverage improvement adjustment | P028E017 | 08 | 9 |
| | coverage improvement adjustinent | 10201017 | 00 | 9 |

| Table number | Table contents | Data dictionary reference name | Seg- ment | Max size |
|-----------------|---|---|-----------------------|--------------------------|
| File 09 | File Linking Fields (comma delimited) | | | |
| State/ | Field name ntification J.SAbbreviation (USPS) | Data dictionary reference name FILEID STUSAB | MAX size 6 2 | Data type A/N A |
| Charact | eristic Iteration eristic Iteration File Sequence Number Record Number | CHARITER CIFSN LOGRECNO | 3 2 7 | A/N A/N N |
| P28F. | RELATIONSHIP BY HOUSEHOLD TYPE FOR THE POPULATION UNDER 18 YEARS (SOME OTHER RACE ALONE) [17] Universe: Some other race alone population under 18 | LOGRECINO | , | IV |
| | years Total: In households: Householder or spouse Related child: | P028F001 P028F002 P028F003 P028F004 | 09 09 09 09 | 9 9 9 |
| | Own child: In married-couple family In other family: | P028F005 P028F006 P028F007 P028F008 | 09 09 09 09 | 9 9 9 9 |
| | Male householder, no wife present Female householder, no husband present Other relatives: Grandchild | P028F009 P028F010 P028F011 | 09 09 09 | 9 9 |
| | Other relatives Nonrelatives In group quarters: Institutionalized population | P028F012 P028F013 P028F014 P028F015 | 09 09 09 09 | 9 9 9 |
| P28G. | Noninstitutionalized population Coverage improvement adjustment RELATIONSHIP BY HOUSEHOLD TYPE FOR THE | P028F016 P028F017 | 09 09 | 9 9 |
| . 200. | POPULATION UNDER 18 YEARS (TWO OR MORE R Universe: Two or more races population under 18 | ACES) [17] | | |
| | years Total: In households: Householder or spouse Related child: | P028G001 P028G002 P028G003 P028G004 | 09 09 09 09 | 9 9 9 |
| | Own child: In married-couple family In other family: Male householder, no wife present | P028G005 P028G006 P028G007 P028G008 | 09 09 09 09 | 9 9 9 9 |
| | Female householder, no husband present Other relatives: Grandchild Other relatives | P028G009 P028G010 P028G011 P028G012 | 09 09 09 09 | 9 9 9 9 |
| | Nonrelatives In group quarters: Institutionalized population Noninstitutionalized population | P028G013 P028G014 P028G015 P028G016 | 09 09 09 09 | 9 9 9 9 |
| | Coverage improvement adjustment | P028G017 | 09 | 9 |

7–84 Data Dictionary

| | | Data | | |
|--------|--|------------|------|------|
| Table | Table soutents | dictionary | | |
| number | Table contents | reference | Seg- | Max |
| | | name | ment | size |
| P28H. | RELATIONSHIP BY HOUSEHOLD TYPE FOR THE POPULATION UNDER 18 YEARS (HISPANIC OR LATINO) [17] | | | |
| | Universe: Hispanic or Latino population under 18 years | | | |
| | Total: | P028H001 | 09 | 9 |
| | In households: | P028H002 | 09 | 9 |
| | Householder or spouse | P028H003 | 09 | 9 |
| | Related child: | P028H004 | 09 | 9 |
| | Own child: | P028H005 | 09 | 9 |
| | In married-couple family | P028H006 | 09 | 9 |
| | In other family: | P028H007 | 09 | 9 |
| | Male householder, no wife present | P028H008 | 09 | 9 |
| | Female householder, no husband present | P028H009 | 09 | 9 |
| | Other relatives: | P028H010 | 09 | 9 |
| | Grandchild | P028H011 | 09 | 9 |
| | Other relatives | P028H012 | 09 | 9 |
| | Nonrelatives | P028H013 | 09 | 9 |
| | In group quarters: | P028H014 | 09 | 9 |
| | Institutionalized population | P028H015 | 09 | 9 |
| | Noninstitutionalized population | P028H016 | 09 | 9 |
| | Coverage improvement adjustment | P028H017 | 09 | 9 |
| P28I. | RELATIONSHIP BY HOUSEHOLD TYPE FOR THE | | | |
| | POPULATION UNDER 18 YEARS (WHITE ALONE, | | | |
| | NOT HISPANIC OR LATINO) [17] | | | |
| | Universe: White alone, not Hispanic or Latino popula- | | | |
| | tion under 18 years | | | |
| | Total: | P028I001 | 09 | 9 |
| | In households: | P028I002 | 09 | 9 |
| | Householder or spouse | P028I003 | 09 | 9 |
| | Related child: | P028I004 | 09 | 9 |
| | Own child: | P028I005 | 09 | 9 |
| | In married-couple family | P028I006 | 09 | 9 |
| | In other family: | P028I007 | 09 | 9 |
| | Male householder, no wife present | P028I008 | 09 | 9 |
| | Female householder, no husband present | P028I009 | 09 | 9 |
| | Other relatives: | P028I010 | 09 | 9 |
| | Grandchild | P028I011 | 09 | 9 |
| | Other relatives | P028I012 | 09 | 9 |
| | Nonrelatives | P028I013 | 09 | 9 |
| | In group quarters: | P028I014 | 09 | 9 |
| | Institutionalized population | P028I015 | 09 | 9 |
| | Noninstitutionalized population | P028I016 | 09 | 9 |
| | Coverage improvement adjustment | P028I017 | 09 | 9 |
| | 22.2. age improvement adjustment | . 0201017 | 03 | 3 |

| Table number | Table contents | Data dictionary reference name | Seg- ment | Max size |
|-----------------|---|---|--------------|-------------|
| P30A. | RELATIONSHIP BY HOUSEHOLD TYPE (INCLUDING LIVING ALONE) FOR THE POPULATION 65 | | | |
| | YEARS AND OVER (WHITE ALONE) [22] | | | |
| | Universe: White alone population 65 years and over | | | |
| | Total: | P030A001 | 09 | 9 |
| | In households: | P030A002 | 09 | 9 |
| | In family households: | P030A003 | 09 | 9 |
| | Householder: | P030A004 | 09 | 9 |
| | Male | P030A005 | 09 | 9 |
| | Female | P030A006 | 09 | 9 |
| | Spouse | P030A007 | 09 | 9 |
| | Parent | P030A008 | 09 | 9 |
| | Other relatives | P030A009 | 09 | 9 |
| | Nonrelatives | P030A010 | 09 | 9 |
| | In nonfamily households: | P030A011 | 09 | 9 |
| | Male householder: | P030A012 | 09 | 9 |
| | Living alone | P030A013 | 09 | 9 |
| | Not living alone | P030A014 | 09 | 9 |
| | Female householder: | P030A015 | 09 | 9 |
| | Living alone | P030A016 | 09 | 9 |
| | Not living alone | P030A017 | 09 | 9 |
| | Nonrelatives | P030A018 | 09 | 9 |
| | In group quarters: | P030A019 | 09 | 9 |
| | Institutionalized population | P030A020 | 09 | 9 |
| | Noninstitutionalized population | P030A021 | 09 | 9 |
| | Coverage improvement adjustment | P030A022 | 09 | 9 |
| P30B. | RELATIONSHIP BY HOUSEHOLD TYPE (INCLUDING LIVING ALONE) FOR THE POPULATION 65 YEARS AND OVER (BLACK OR AFRICAN AMERICAN ALONE) [22] Universe: Black or African American alone population 65 years and over Total: | P020P001 | 00 | ٥ |
| | | P030B001 | 09 | 9 |
| | In households: In family households: | P030B002 P030B003 | 09 09 | 9 9 |
| | Householder: | | 09 | 9 |
| | Male | P030B004 P030B005 | 09 | 9 |
| | | | | 9 |
| | Female | P030B006 | 09 | |
| | Spouse | P030B007 | 09 | 9 |
| | Parent Other relatives | P030B008 | 09 | 9 |
| | Other relatives | P030B009 | 09 | 9 |
| | Nonrelatives | P030B010 | 09 | 9 |
| | In nonfamily households: | P030B011 | 09 | 9 |
| | Male householder: | P030B012 | 09 | 9 |
| | Living alone | P030B013 | 09 | 9 |
| | Not living alone | P030B014 | 09 | 9 |

7–86 Data Dictionary

| Table number | Table contents | Data dictionary reference name | Seg- ment | Max size |
|-----------------|--|--|----------------------------------|-----------------------|
| P30B. | RELATIONSHIP BY HOUSEHOLD TYPE (INCLUDING LIVING ALONE) FOR THE POPULATION 65 YEARS AND OVER (BLACK OR AFRICAN AMERICAN ALONE) [22]—Con. Total—Con. In households—Con. | | | |
| | In nonfamily households—Con. Female householder: Living alone Not living alone Nonrelatives In group quarters: Institutionalized population Noninstitutionalized population Coverage improvement adjustment | P030B015 P030B016 P030B017 P030B018 P030B019 P030B020 P030B021 P030B022 | 09 09 09 09 09 09 | 9 9 9 9 9 |
| P30C. | RELATIONSHIP BY HOUSEHOLD TYPE (INCLUDING LIVING ALONE) FOR THE POPULATION 65 YEARS AND OVER (AMERICAN INDIAN AND ALASKA NATIVE ALONE) [22] Universe: American Indian and Alaska Native alone population 65 years and over | 09 | | |
| | Total: In households: In family households: Householder: Male Female Spouse | P030C001 P030C002 P030C003 P030C004 P030C005 P030C006 P030C007 | 09 09 09 09 09 | 9 9 9 9 9 |
| | Parent Other relatives Nonrelatives In nonfamily households: Male householder: Living alone Not living alone | P030C008 P030C009 P030C010 P030C011 P030C012 P030C013 P030C014 | 09 09 09 09 09 09 | 9 9 9 9 9 |
| | Female householder: Living alone Not living alone Nonrelatives In group quarters: Institutionalized population Noninstitutionalized population Coverage improvement adjustment | P030C015 P030C016 P030C017 P030C018 P030C019 P030C020 P030C021 P030C022 | 09 09 09 09 09 09 | 9 9 9 9 9 |

| Table number | Table contents | Data dictionary reference name | Seg- ment | Max size |
|-----------------|---|---|--------------|-------------|
| P30D. | RELATIONSHIP BY HOUSEHOLD TYPE (INCLUDING LIVING ALONE) FOR THE POPULATION 65 | | | |
| | YEARS AND OVER (ASIAN ALONE) [22] | | | |
| | Universe: Asian alone population 65 years and over | | | |
| | Total: | P030D001 | 09 | 9 |
| | In households: | P030D002 | 09 | 9 |
| | In family households: | P030D003 | 09 | 9 |
| | Householder: | P030D004 | 09 | 9 |
| | Male | P030D005 | 09 | 9 |
| | Female | P030D006 | 09 | 9 |
| | Spouse | P030D007 | 09 | 9 |
| | Parent | P030D008 | 09 | 9 |
| | Other relatives | P030D009 | 09 | 9 |
| | Nonrelatives | P030D010 | 09 | 9 |
| | In nonfamily households: | P030D011 | 09 | 9 |
| | Male householder: | P030D012 | 09 | 9 |
| | Living alone | P030D013 | 09 | 9 |
| | Not living alone | P030D014 | 09 | 9 |
| | Female householder: | P030D015 | 09 | 9 |
| | Living alone | P030D016 | 09 | 9 |
| | Not living alone | P030D017 | 09 | 9 |
| | Nonrelatives | P030D018 | 09 | 9 |
| | In group quarters: | P030D019 | 09 | 9 |
| | Institutionalized population | P030D020 | 09 | 9 |
| | Noninstitutionalized population | P030D021 | 09 | 9 |
| | Coverage improvement adjustment | P030D022 | 09 | 9 |
| P30E. | RELATIONSHIP BY HOUSEHOLD TYPE (INCLUD- ING LIVING ALONE) FOR THE POPULATION 65 YEARS AND OVER (NATIVE HAWAIIAN AND OTHER PACIFIC ISLANDER ALONE) [22] Universe: Native Hawaiian and Other Pacific Islander alone population 65 years and over Total: | P020E001 | 00 | 0 |
| | In households: | P030E001 | 09 | 9 |
| | In nousenoids: In family households: | P030E002 P030E003 | 09 09 | 9 9 |
| | Householder: | | | 9 |
| | Male | P030E004 | 09 09 | 9 |
| | | P030E005 | | 9 |
| | Female | P030E006 | 09 | |
| | Spouse | P030E007 | 09 | 9 9 |
| | Parent Other relatives | P030E008 | 09 | |
| | Other relatives | P030E009 | 09 | 9 |
| | Nonrelatives | P030E010 | 09 | 9 |
| | In nonfamily households: | P030E011 | 09 | 9 |
| | Male householder: | P030E012 | 09 | 9 |
| | Living alone | P030E013 | 09 | 9 |
| | Not living alone | P030E014 | 09 | 9 |

7–88 Data Dictionary

| Table number | Table contents | Data dictionary reference name | Seg- ment | Max size |
|-----------------|--|--|--|--|
| P30E. | RELATIONSHIP BY HOUSEHOLD TYPE (INCLUDING LIVING ALONE) FOR THE POPULATION 65 YEARS AND OVER (NATIVE HAWAIIAN AND OTHER PACIFIC ISLANDER ALONE) [22]—Con. Total—Con. In households—Con. | | | |
| | In nonfamily households—Con. | | | |
| | Female householder: | P030E015 | 09 | 9 |
| | Living alone | P030E016 | 09 | 9 |
| | Not living alone | P030E017 | 09 | 9 |
| | Nonrelatives | P030E018 | 09 | 9 |
| | In group quarters: | P030E019 | 09 | 9 |
| | Institutionalized population | P030E020 | 09 | 9 |
| | Noninstitutionalized population | P030E021 | 09 | 9 |
| | Coverage improvement adjustment | P030E022 | 09 | 9 |
| | University Court at least the court of the c | | | |
| | Universe: Some other race alone population 65 years and over | | | |
| | and over Total: | P030F001 | 09 | 9 |
| | and over Total: In households: | P030F002 | 09 | 9 |
| | and over Total: In households: In family households: | P030F002 P030F003 | 09 09 | 9 9 |
| | and over Total: In households: In family households: Householder: | P030F002 P030F003 P030F004 | 09 09 09 | 9 9 9 |
| | and over Total: In households: In family households: Householder: Male | P030F002 P030F003 P030F004 P030F005 | 09 09 09 09 | 9 9 9 9 |
| | and over Total: In households: In family households: Householder: Male Female | P030F002 P030F003 P030F004 P030F005 P030F006 | 09 09 09 09 | 9 9 9 9 |
| | and over Total: In households: In family households: Householder: Male Female Spouse | P030F002 P030F003 P030F004 P030F005 P030F006 P030F007 | 09 09 09 09 09 | 9 9 9 9 9 |
| | and over Total: In households: In family households: Householder: Male Female Spouse Parent | P030F002 P030F003 P030F004 P030F005 P030F006 P030F007 P030F008 | 09 09 09 09 09 09 | 9 9 9 9 9 |
| | and over Total: In households: In family households: Householder: Male Female Spouse Parent Other relatives | P030F002 P030F003 P030F004 P030F005 P030F006 P030F007 P030F008 P030F009 | 09 09 09 09 09 09 | 9 9 9 9 9 9 |
| | and over Total: In households: In family households: Householder: Male Female Spouse Parent Other relatives Nonrelatives | P030F002 P030F003 P030F004 P030F005 P030F006 P030F007 P030F008 P030F009 P030F010 | 09 09 09 09 09 09 09 | 9 9 9 9 9 9 9 |
| | and over Total: In households: In family households: Householder: Male Female Spouse Parent Other relatives Nonrelatives In nonfamily households: | P030F002 P030F003 P030F004 P030F005 P030F006 P030F007 P030F008 P030F009 P030F010 P030F011 | 09 09 09 09 09 09 09 09 | 9 9 9 9 9 9 9 |
| | and over Total: In households: In family households: Householder: Male Female Spouse Parent Other relatives Nonrelatives In nonfamily households: Male householder: | P030F002 P030F003 P030F004 P030F005 P030F006 P030F007 P030F008 P030F010 P030F011 P030F012 | 09 09 09 09 09 09 09 09 | 9 9 9 9 9 9 9 9 |
| | and over Total: In households: In family households: Householder: Male Female Spouse Parent Other relatives Nonrelatives In nonfamily households: Male householder: Living alone | P030F002 P030F003 P030F004 P030F005 P030F006 P030F007 P030F008 P030F010 P030F011 P030F011 P030F012 P030F013 | 09 09 09 09 09 09 09 09 09 | 9 9 9 9 9 9 9 9 9 |
| | and over Total: In households: In family households: Householder: Male Female Spouse Parent Other relatives Nonrelatives In nonfamily households: Male householder: Living alone Not living alone | P030F002 P030F003 P030F004 P030F005 P030F006 P030F007 P030F008 P030F010 P030F011 P030F011 P030F012 P030F013 | 09 09 09 09 09 09 09 09 09 | 9 9 9 9 9 9 9 9 9 9 |
| | and over Total: In households: In family households: Householder: Male Female Spouse Parent Other relatives Nonrelatives In nonfamily households: Male householder: Living alone Not living alone Female householder: | P030F002 P030F003 P030F004 P030F005 P030F006 P030F007 P030F008 P030F010 P030F011 P030F011 P030F012 P030F013 P030F014 P030F015 | 09 09 09 09 09 09 09 09 09 | 9 9 9 9 9 9 9 9 9 |
| | and over Total: In households: In family households: Householder: Male Female Spouse Parent Other relatives Nonrelatives In nonfamily households: Male householder: Living alone Not living alone | P030F002 P030F003 P030F004 P030F005 P030F006 P030F007 P030F008 P030F010 P030F011 P030F011 P030F012 P030F013 | 09 09 09 09 09 09 09 09 09 09 | 9 9 9 9 9 9 9 9 9 9 9 |
| | and over Total: In households: In family households: Householder: Male Female Spouse Parent Other relatives Nonrelatives In nonfamily households: Male householder: Living alone Not living alone Female householder: Living alone | P030F002 P030F003 P030F004 P030F005 P030F006 P030F007 P030F009 P030F010 P030F011 P030F012 P030F013 P030F014 P030F015 P030F016 | 09 09 09 09 09 09 09 09 09 09 | 99999999999999 |
| | and over Total: In households: In family households: Householder: Male Female Spouse Parent Other relatives Nonrelatives In nonfamily households: Male householder: Living alone Not living alone Female householder: Living alone Not living alone Not living alone | P030F002 P030F003 P030F004 P030F005 P030F006 P030F007 P030F009 P030F010 P030F011 P030F012 P030F013 P030F014 P030F015 P030F016 P030F017 | 09 09 09 09 09 09 09 09 09 09 | 999999999999999 |
| | and over Total: In households: In family households: Householder: Male Female Spouse Parent Other relatives Nonrelatives In nonfamily households: Male householder: Living alone Not living alone Female householder: Living alone Not living alone | P030F002 P030F003 P030F004 P030F005 P030F006 P030F007 P030F008 P030F010 P030F011 P030F011 P030F012 P030F013 P030F014 P030F015 P030F016 P030F017 P030F018 | 09 09 09 09 09 09 09 09 09 09 09 | 999999999999999 |
| | and over Total: In households: In family households: Householder: Male Female Spouse Parent Other relatives Nonrelatives In nonfamily households: Male householder: Living alone Not living alone Female householder: Living alone Not living alone | P030F002 P030F003 P030F004 P030F005 P030F006 P030F007 P030F009 P030F010 P030F011 P030F012 P030F013 P030F014 P030F015 P030F016 P030F017 P030F018 P030F019 | 09 09 09 09 09 09 09 09 09 09 09 | 9999999999999999 |

| | | Data | | |
|--------|--|--|--|------|
| Table | Table contents | dictionary | | |
| number | Table contents | reference | Seg- | Max |
| | | name | ment | size |
| P30G. | RELATIONSHIP BY HOUSEHOLD TYPE (INCLUDING LIVING ALONE) FOR THE POPULATION 65 YEARS AND OVER (TWO OR MORE RACES) [22] Universe: Two or more races population 65 years and | | | |
| | over | | | |
| | Total: | P030G001 | 09 | 9 |
| | In households: | P030G002 | 09 | 9 |
| | In family households: | P030G003 | 09 | 9 |
| | Householder: | P030G004 | 09 | 9 |
| | Male | P030G005 | 09 | 9 |
| | Female | P030G006 | 09 | 9 |
| | Spouse | P030G007 | 09 | 9 |
| | Parent | P030G008 | 09 | 9 |
| | Other relatives | P030G009 | 09 | 9 |
| | Nonrelatives | P030G010 | 09 | 9 |
| | In nonfamily households: | P030G010 | 09 | 9 |
| | Male householder: | P030G017 | 09 | 9 |
| | Living alone | P030G012 | 09 | 9 |
| | Not living alone | P030G013 | 09 | 9 |
| | Female householder: | P030G014 | 09 | 9 |
| | Living alone | P030G015 | 09 | 9 |
| | Not living alone | P030G017 | 09 | 9 |
| | Norrelatives | P030G017 | 09 | 9 |
| | In group quarters: | P030G019 | 09 | 9 |
| | Institutionalized population | P030G013 | 09 | 9 |
| | Noninstitutionalized population | P030G020 | 09 | 9 |
| | Coverage improvement adjustment | P030G021 | 09 | 9 |
| Р30Н. | RELATIONSHIP BY HOUSEHOLD TYPE (INCLUDING LIVING ALONE) FOR THE POPULATION 65 YEARS AND OVER (HISPANIC OR LATINO) [22] Universe: Hispanic or Latino population 65 years and over | | | |
| | Total: | P030H001 | 09 | 9 |
| | In households: | P030H002 | 09 | 9 |
| | In family households: | P030H003 | 09 | 9 |
| | Householder: | P030H004 | 09 | 9 |
| | Male | P030H005 | 09 | 9 |
| | Female | P030H006 | 09 | 9 |
| | Spouse | P030H007 | 09 | 9 |
| | Parent | P030H008 | 09 | 9 |
| | Other relatives | P030H009 | 09 | 9 |
| | Nonrelatives | P030H010 | 09 | 9 |
| | In nonfamily households: | P030H011 | 09 | 9 |
| | Male householder: | P030H012 | 09 | 9 |
| | | P030H013 | 09 | 9 |
| | Not living alone | | 09 | 9 |
| | Male Female Spouse Parent Other relatives Nonrelatives In nonfamily households: Male householder: Living alone | P030H005 P030H006 P030H007 P030H008 P030H009 P030H010 P030H011 | 09 09 09 09 09 09 09 | |

7–90 Data Dictionary

| Table number | Table contents | dictionary reference | Seg- | Max |
|-----------------|--|---------------------------------|-------------|--------------|
| | | name | ment | size |
| Р30Н. | RELATIONSHIP BY HOUSEHOLD TYPE (INCLUDING LIVING ALONE) FOR THE POPULATION 65 YEARS AND OVER (HISPANIC OR LATINO) [22]—Con. Total—Con. | | | |
| | In households—Con. | | | |
| | In nonfamily households—Con. | | | |
| | Female householder: | P030H015 | 09 | 9 |
| | Living alone | P030H016 | 09 | 9 |
| | Not living alone | P030H017 | 09 | 9 |
| | Nonrelatives | P030H018 | 09 | 9 |
| | In group quarters: | P030H019 | 09 | 9 |
| | Institutionalized population | P030H020 | 09 | 9 |
| | Noninstitutionalized population | P030H021 | 09 | 9 |
| | Coverage improvement adjustment | P030H022 | 09 | 9 |
| File 10 | File Linking Fields (comma delimited) | | | |
| | | Data | | |
| | Field name | dictionary reference name | MAX size | Data type |
| | otification | FILEID | 6 | A/N |
| | SAbbreviation (USPS) eristic Iteration | STUSAB CHARITER | 2 | A A/N |
| | eristic Iteration eristic Iteration File Sequence Number | CHARITER | 2 | A/N A/N |
| | Record Number | LOGRECNO | 7 | N |
| P30I. | RELATIONSHIP BY HOUSEHOLD TYPE (INCLUDING LIVING ALONE) FOR THE POPULATION 65 YEARS AND OVER (WHITE ALONE, NOT HISPANIC OR LATINO) [22] Universe: White alone, not Hispanic or Latino population 65 years and over | | | |
| | Total: | P030I001 | 10 | 9 |
| | In households: | P030I002 | 10 | 9 |
| | In family households: | P030I003 | 10 | 9 |
| | Householder: | P030I004 | 10 | 9 |
| | Male | P030I005 | 10 | 9 |
| | Female | P030I006 | 10 | 9 |
| | Spouse | P030I007 | 10 | 9 |
| | Parent | P030I008 | 10 | 9 |
| | Other relatives | P030I009 | 10 | 9 |
| | Nonrelatives | P030I010 | 10 | 9 |
| | In nonfamily households: | P030I011 | 10 | 9 |
| | Male householder: | P030I012 | 10 | 9 |
| | Living alone | P030I013 | 10 | 9 |
| | Not living alone | P030I014 | 10 | 9 |
| | Female householder: | P030I015 | 10 | 9 |
| | Living alone | P030I016 | 10 | 9 |
| | Not living alone | P030I017 | 10 | 9 |
| | Nonrelatives | P030I018 | 10 | 9 |

Data

| Table number | Table contents | Data dictionary reference name | Seg- ment | Max size |
|-----------------|---|--|----------------------|------------------|
| P30I. | RELATIONSHIP BY HOUSEHOLD TYPE (INCLUDING LIVING ALONE) FOR THE POPULATION 65 YEARS AND OVER (WHITE ALONE, NOT HISPANIC OR LATINO) [22]—Con. Total—Con. | | | |
| | In group quarters Institutionalized population Noninstitutionalized population Coverage improvement adjustment | P030I019 P030I020 P030I021 P030I022 | 10 10 10 10 | 9 9 9 9 |
| P31A. | FAMILIES (WHITE ALONE HOUSEHOLDER) [1] Universe: Families with a householder who is White alone Total | P031A001 | 10 | 9 |
| P31B. | FAMILIES (BLACK OR AFRICAN AMERICAN ALONE HOUSEHOLDER) [1] Universe: Families with a householder who is Black or African American alone Total | P031B001 | 10 | 9 |
| P31C. | FAMILIES (AMERICAN INDIAN AND ALASKA NATIVE ALONE HOUSEHOLDER) [1] Universe: Families with a householder who is American Indian and Alaska Native alone Total | P031C001 | 10 | 9 |
| P31D. | FAMILIES (ASIAN ALONE HOUSEHOLDER) [1] Universe: Families with a householder who is Asian alone Total | P031D001 | 10 | 9 |
| P31E. | FAMILIES (NATIVE HAWAIIAN AND OTHER PACIFIC ISLANDER ALONE HOUSEHOLDER) [1] Universe: Families with a householder who is Native Hawaiian and Other Pacific Islander alone Total | P031E001 | 10 | 9 |
| P31F. | FAMILIES (SOME OTHER RACE ALONE HOUSEHOLDER) [1] Universe: Families with a householder who is Some other race alone Total | P031F001 | 10 | 9 |
| P31G. | FAMILIES (TWO OR MORE RACES HOUSEHOLDER) [1] Universe: Families with a householder who is Two or more races | Pool Cool | 10 | |
| | Total | P031G001 | 10 | 9 |

7–92 Data Dictionary

| | | Data | | |
|-----------------|--|---------------------------------|--------------|-------------|
| Table number | Table contents | dictionary reference name | Seg- ment | Max size |
| Р31Н. | FAMILIES (HISPANIC OR LATINO HOUSEHOLDER) | | | |
| | [1] Universe: Families with a householder who is Hispanic or Latino Total | P031H001 | 10 | 9 |
| P31I. | FAMILIES (WHITE ALONE, NOT HISPANIC OR LATINO HOUSEHOLDER) [1] Universe: Families with a householder who is White alone, not Hispanic or Latino | | | |
| | Total | P0311001 | 10 | 9 |
| P32A. | POPULATION IN FAMILIES (WHITE ALONE HOUSE-HOLDER) [1] Universe: Population in families with a householder who is White alone | D0224001 | 10 | 0 |
| מכפם | Total POPULATION IN FAMILIES (BLACK OR AFRICAN | P032A001 | 10 | 9 |
| P32B. | AMERICAN ALONE HOUSEHOLDER) [1] Universe: Population in families with a householder who is Black or African American alone Total | P032B001 | 10 | 9 |
| P32C. | POPULATION IN FAMILIES (AMERICAN INDIAN AND ALASKA NATIVE ALONE HOUSEHOLDER) [1] Universe: Population in families with a householder who is American Indian and Alaska Native alone Total | P032C001 | 10 | 9 |
| P32D. | POPULATION IN FAMILIES (ASIAN ALONE HOUSE- | | | |
| | HOLDER) [1] Universe: Population in families with a householder who is Asian alone Total | P032D001 | 10 | 9 |
| P32E. | POPULATION IN FAMILIES (NATIVE HAWAIIAN AND OTHER PACIFIC ISLANDER ALONE HOUSEHOLDER)[1] Universe: Population in families with a householder who is Native Hawaiian and Other Pacific Islander | | | |
| | alone Total | P032E001 | 10 | 9 |
| P32F. | POPULATION IN FAMILIES (SOME OTHER RACE ALONE HOUSEHOLDER) [1] Universe: Population in families with a householder who is Some other race alone | | | |
| | Total | P032F001 | 10 | 9 |

| Table number | Table contents | Data dictionary reference name | Seg- ment | Max size |
|-----------------|---|---|--------------|-------------|
| P32G. | POPULATION IN FAMILIES (TWO OR MORE RACES HOUSEHOLDER) [1] Universe: Population in families with a householder who is Two or more races Total | P032G001 | 10 | 9 |
| Р32Н. | POPULATION IN FAMILIES (HISPANIC OR LATINO HOUSEHOLDER) [1] Universe: Population in families with a householder who is Hispanic or Latino Total | P032H001 | 10 | 9 |
| P32I. | POPULATION IN FAMILIES (WHITE ALONE, NOT HISPANIC OR LATINO HOUSEHOLDER) [1] Universe: Population in families with a householder who is White alone, not Hispanic or Latino Total | | | |
| P33A. | AVERAGE FAMILY SIZE (WHITE ALONE HOUSE-HOLDER) [1] (2 expressed decimals) Universe: Families with a householder who is White alone | P032I001 | 10 | 9 |
| P33B. | Average family size AVERAGE FAMILY SIZE (BLACK OR AFRICAN AMERICAN ALONE HOUSEHOLDER) [1] (2 expressed decimals) Universe: Families with a householder who is Black or African American alone Average family size | P033A001 | 10 | 9 |
| P33C. | AVERAGE FAMILY SIZE (AMERICAN INDIAN AND ALASKA NATIVE ALONE HOUSEHOLDER) [1] (2 expressed decimals) Universe: Families with a householder who is American Indian and Alaska Native alone Average family size | P033C001 | 10 | 9 |
| P33D. | AVERAGE FAMILY SIZE (ASIAN ALONE HOUSEHOLDER) [1] (2 expressed decimals) Universe: Families with a householder who is Asian alone Average family size | P033D001 | 10 | 9 |
| P33E. | AVERAGE FAMILY SIZE (NATIVE HAWAIIAN AND OTHER PACIFIC ISLANDER ALONE HOUSEHOLDER) [1] (2 expressed decimals) Universe: Families with a householder who is Native Hawaiian and Other Pacific Islander alone Average family size | P033E001 | 10 | 9 |
| | 3 7 | | | |

7–94 Data Dictionary

| Table number | Table contents | Data dictionary reference name | Seg- ment | Max size |
|-----------------|---|--|--|--------------------------------------|
| P33F. | AVERAGE FAMILY SIZE (SOME OTHER RACE ALONE HOUSEHOLDER) [1] (2 expressed decimals) Universe: Families with a householder who is Some other race alone Average family size | P033F001 | 10 | 9 |
| P33G. | AVERAGE FAMILY SIZE (TWO OR MORE RACES HOUSEHOLDER) [1] (2 expressed decimals) Universe: Families with a householder who is Two or more races Average family size | P033G001 | 10 | 9 |
| Р33Н. | AVERAGE FAMILY SIZE (HISPANIC OR LATINO HOUSE-HOLDER) [1] (2 expressed decimals) Universe: Families with a householder who is Hispanic or Latino Average family size | P033H001 | 10 | 9 |
| P33I. | AVERAGE FAMILY SIZE (WHITE ALONE, NOT HIS- PANIC OR LATINO HOUSEHOLDER) [1] (2 expressed decimals) Universe: Families with a householder who is White alone, not Hispanic or Latino Average family size | P033I001 | 10 | 9 |
| P34A. | FAMILY TYPE BY PRESENCE AND AGE OF OWN CHILDREN (WHITE ALONE HOUSEHOLDER) [20] Universe: Families with a householder who is White alone | | | |
| | Total: | P034A001 | 10 | 9 |
| | Married-couple family: | P034A002 | 10 | 9 |
| | With own children under 18 years: | P034A003 | 10 | 9 |
| | Under 6 years only | P034A004 | 10 | 9 |
| | Under 6 years and 6 to 17 years | P034A005 | 10 | 9 |
| | | P034A006 | 10 | 9 |
| | 6 to 17 years only | 10347000 | | |
| | 6 to 17 years only No own children under 18 years | P034A007 | 10 | 9 |
| | | | 10 10 | |
| | No own children under 18 years | P034A007 | | 9 |
| | No own children under 18 years Other family: Male householder, no wife present: With own children under 18 years: | P034A007 P034A008 | 10 | 9 9 9 |
| | No own children under 18 years Other family: Male householder, no wife present: With own children under 18 years: Under 6 years only | P034A007 P034A008 P034A009 | 10 10 | 9 9 9 9 |
| | No own children under 18 years Other family: Male householder, no wife present: With own children under 18 years: Under 6 years only Under 6 years and 6 to 17 years | P034A007 P034A008 P034A009 P034A010 P034A011 P034A012 | 10 10 10 10 | 9 9 9 9 |
| | No own children under 18 years Other family: Male householder, no wife present: With own children under 18 years: Under 6 years only Under 6 years and 6 to 17 years 6 to 17 years only | P034A007 P034A008 P034A009 P034A010 P034A011 P034A012 P034A013 | 10 10 10 10 10 | 9 9 9 9 9 |
| | No own children under 18 years Other family: Male householder, no wife present: With own children under 18 years: Under 6 years only Under 6 years and 6 to 17 years 6 to 17 years only No own children under 18 years | P034A007 P034A008 P034A010 P034A011 P034A012 P034A013 P034A014 | 10 10 10 10 10 10 | 9 9 9 9 9 |
| | No own children under 18 years Other family: Male householder, no wife present: With own children under 18 years: Under 6 years only Under 6 years and 6 to 17 years 6 to 17 years only No own children under 18 years Female householder, no husband present: | P034A007 P034A008 P034A009 P034A010 P034A011 P034A012 P034A013 P034A014 P034A015 | 10 10 10 10 10 10 10 | 9 9 9 9 9 9 |
| | No own children under 18 years Other family: Male householder, no wife present: With own children under 18 years: Under 6 years only Under 6 years and 6 to 17 years 6 to 17 years only No own children under 18 years Female householder, no husband present: With own children under 18 years: | P034A007 P034A008 P034A010 P034A011 P034A012 P034A013 P034A014 P034A015 P034A016 | 10 10 10 10 10 10 10 10 | 9 9 9 9 9 9 |
| | No own children under 18 years Other family: Male householder, no wife present: With own children under 18 years: Under 6 years only Under 6 years and 6 to 17 years 6 to 17 years only No own children under 18 years Female householder, no husband present: With own children under 18 years: Under 6 years only | P034A007 P034A008 P034A009 P034A010 P034A011 P034A012 P034A013 P034A014 P034A015 P034A016 P034A017 | 10 10 10 10 10 10 10 10 | 9 9 9 9 9 9 9 |
| | No own children under 18 years Other family: Male householder, no wife present: With own children under 18 years: Under 6 years only Under 6 years and 6 to 17 years 6 to 17 years only No own children under 18 years Female householder, no husband present: With own children under 18 years: Under 6 years only Under 6 years and 6 to 17 years | P034A007 P034A008 P034A009 P034A010 P034A011 P034A013 P034A014 P034A015 P034A016 P034A017 P034A018 | 10 10 10 10 10 10 10 10 10 | 9 9 9 9 9 9 9 |
| | No own children under 18 years Other family: Male householder, no wife present: With own children under 18 years: Under 6 years only Under 6 years and 6 to 17 years 6 to 17 years only No own children under 18 years Female householder, no husband present: With own children under 18 years: Under 6 years only | P034A007 P034A008 P034A009 P034A010 P034A011 P034A012 P034A013 P034A014 P034A015 P034A016 P034A017 | 10 10 10 10 10 10 10 10 | 9 9 9 9 9 9 9 9 |

| Table number | Table contents | Data dictionary reference name | Seg- ment | Max size |
|-----------------|---|---|--------------|-------------|
| P34B. | FAMILY TYPE BY PRESENCE AND AGE OF OWN | | | |
| | CHILDREN (BLACK OR AFRICAN AMERICAN ALONE HOUSEHOLDER) [20] | | | |
| | Universe: Families with a householder who is Black or | | | |
| | African American alone | | | |
| | Total: | P034B001 | 10 | 9 |
| | Married-couple family: | P034B002 | 10 | 9 |
| | With own children under 18 years: | P034B003 | 10 | 9 |
| | Under 6 years only | P034B004 | 10 | 9 |
| | Under 6 years and 6 to 17 years | P034B005 | 10 | 9 |
| | 6 to 17 years only | P034B006 | 10 | 9 |
| | No own children under 18 years | P034B007 | 10 | 9 |
| | Other family: | P034B008 | 10 | 9 |
| | Male householder, no wife present: | P034B009 | 10 | 9 |
| | With own children under 18 years: | P034B010 | 10 | 9 |
| | Under 6 years only | P034B011 | 10 | 9 |
| | Under 6 years and 6 to 17 years | P034B012 | 10 | 9 |
| | 6 to 17 years only | P034B013 | 10 | 9 |
| | No own children under 18 years | P034B014 | 10 | 9 |
| | Female householder, no husband present: | P034B015 | 10 | 9 |
| | With own children under 18 years: | P034B016 | 10 | 9 |
| | Under 6 years only | P034B017 | 10 | 9 |
| | Under 6 years and 6 to 17 years | P034B018 | 10 | 9 |
| | 6 to 17 years only | P034B019 | 10 | 9 |
| | No own children under 18 years | P034B020 | 10 | 9 |
| P34C. | FAMILY TYPE BY PRESENCE AND AGE OF OWN | | | |
| | CHILDREN (AMERICAN INDIAN AND ALASKA NATIVE | | | |
| | ALONE HOUSEHOLDER) [20] | | | |
| | Universe: Families with a householder who is Ameri- | | | |
| | can Indian and Alaska Native alone | 20246001 | | |
| | Total: | P034C001 | 10 | 9 |
| | Married-couple family: | P034C002 | 10 | 9 |
| | With own children under 18 years: | P034C003 | 10 | 9 |
| | Under 6 years and 6 to 17 years | P034C004 | 10 | 9 |
| | Under 6 years and 6 to 17 years 6 to 17 years only | P034C005 P034C006 | 10 10 | 9 9 |
| | No own children under 18 years | P034C007 | 10 | 9 |
| | Other family: | P034C007 | 10 | 9 |
| | Male householder, no wife present: | P034C008 | 10 | 9 |
| | With own children under 18 years: | P034C010 | 10 | 9 |
| | Under 6 years only | P034C011 | 10 | 9 |
| | Under 6 years and 6 to 17 years | P034C012 | 10 | 9 |
| | 6 to 17 years only | P034C013 | 10 | 9 |
| | No own children under 18 years | P034C014 | 10 | 9 |
| | Female householder, no husband present: | P034C015 | 10 | 9 |
| | With own children under 18 years: | P034C016 | 10 | 9 |
| | Under 6 years only | P034C017 | 10 | 9 |
| | Under 6 years and 6 to 17 years | P034C018 | 10 | 9 |
| | 6 to 17 years only | P034C019 | 10 | 9 |
| | No own children under 18 years | P034C020 | 10 | 9 |
| | No own children under 18 years | P034C020 | 10 | |

7–96 Data Dictionary

| Table | Table contents | Data dictionary | | |
|--------|---|----------------------|--------------|-------------|
| number | Table contents | reference name | Seg- ment | Max size |
| P34D. | FAMILY TYPE BY PRESENCE AND AGE OF OWN CHILDREN (ASIAN ALONE HOUSEHOLDER) [20] Universe: Families with a householder who is Asian | | | |
| | alone Total: | P034D001 | 10 | 9 |
| | Married-couple family: | P034D001 | 10 | 9 |
| | With own children under 18 years: | P034D003 | 10 | 9 |
| | Under 6 years only | P034D004 | 10 | 9 |
| | Under 6 years and 6 to 17 years | P034D005 | 10 | 9 |
| | 6 to 17 years only | P034D006 | 10 | 9 |
| | No own children under 18 years | P034D007 | 10 | 9 |
| | Other family: | P034D008 | 10 | 9 |
| | Male householder, no wife present: | P034D009 | 10 | 9 |
| | With own children under 18 years: | P034D010 | 10 | 9 |
| | Under 6 years only | P034D011 | 10 | 9 |
| | Under 6 years and 6 to 17 years | P034D012 | 10 | 9 |
| | 6 to 17 years only | P034D013 | 10 | 9 |
| | No own children under 18 years | P034D014 | 10 | 9 |
| | Female householder, no husband present: | P034D015 | 10 | 9 |
| | With own children under 18 years: | P034D016 | 10 | 9 |
| | Under 6 years only | P034D017 | 10 | 9 |
| | Under 6 years and 6 to 17 years | P034D018 | 10 | 9 |
| | 6 to 17 years only No own children under 18 years | P034D019 P034D020 | 10 10 | 9 |
| P34E. | FAMILY TYPE BY PRESENCE AND AGE OF OWN CHILDREN (NATIVE HAWAIIAN AND OTHER PACIFIC ISLANDER ALONE HOUSEHOLDER) [20] Universe: Families with a householder who is Native Hawaiian and Other Pacific Islander alone | | | |
| | Total: | P034E001 | 10 | 9 |
| | Married-couple family: | P034E002 | 10 | 9 |
| | With own children under 18 years: | P034E003 | 10 | 9 |
| | Under 6 years only | P034E004 | 10 | 9 |
| | Under 6 years and 6 to 17 years | P034E005 | 10 | 9 |
| | 6 to 17 years only | P034E006 | 10 | 9 |
| | No own children under 18 years | P034E007 | 10 | 9 |
| | Other family: | P034E008 | 10 | 9 |
| | Male householder, no wife present: | P034E009 | 10 | 9 |
| | With own children under 18 years: | P034E010 | 10 | 9 |
| | Under 6 years only | P034E011 | 10 | 9 |
| | Under 6 years and 6 to 17 years | P034E012 | 10 | 9 |
| | 6 to 17 years only | P034E013 | 10 | 9 |
| | No own children under 18 years | P034E014 | 10 | 9 |
| | Female householder, no husband present: | P034E015 | 10 | 9 |
| | With own children under 18 years: | P034E016 | 10 | 9 |
| | Under 6 years only | P034E017 | 10 | 9 |
| | Under 6 years and 6 to 17 years | P034E018 | 10 | 9 |
| | 6 to 17 years only | P034E019 | 10 | 9 |
| | No own children under 18 years | P034E020 | 10 | 9 |

| Table | Table contents | Data dictionary | | |
|--------|---|--------------------|--------------|-------------|
| number | Table Contents | reference name | Seg- ment | Max size |
| P34F. | FAMILY TYPE BY PRESENCE AND AGE OF OWN CHILDREN (SOME OTHER RACE ALONE HOUSE- | | | |
| | HOLDER) [20] Universe: Families with a householder who is Some other race alone | | | |
| | Total: | P034F001 | 10 | 9 |
| | Married-couple family: | P034F002 | 10 | 9 |
| | With own children under 18 years: | P034F003 | 10 | 9 |
| | Under 6 years only | P034F004 | 10 | 9 |
| | Under 6 years and 6 to 17 years | P034F005 | 10 | 9 |
| | 6 to 17 years only | P034F006 | 10 | 9 |
| | No own children under 18 years | P034F007 | 10 | 9 |
| | Other family: | P034F008 | 10 | 9 |
| | Male householder, no wife present: | P034F009 | 10 | 9 |
| | With own children under 18 years: | P034F010 | 10 | 9 |
| | Under 6 years only | P034F011 | 10 | 9 |
| | Under 6 years and 6 to 17 years | P034F012 | 10 | 9 |
| | 6 to 17 years only | P034F013 | 10 | 9 |
| | No own children under 18 years | P034F014 | 10 | 9 |
| | Female householder, no husband present: | P034F015 | 10 | 9 |
| | With own children under 18 years: | P034F016 | 10 | 9 |
| | Under 6 years only | P034F017 | 10 | 9 |
| | Under 6 years and 6 to 17 years | P034F018 | 10 | 9 |
| | 6 to 17 years only | P034F019 | 10 | 9 |
| | No own children under 18 years | P034F020 | 10 | 9 |
| P34G. | FAMILY TYPE BY PRESENCE AND AGE OF OWN | | | |
| | CHILDREN (TWO OR MORE RACES HOUSEHOLDER | R) [20] | | |
| | Universe: Families with a householder who is Two or | | | |
| | more races | | | |
| | Total: | P034G001 | 10 | 9 |
| | Married-couple family: | P034G002 | 10 | 9 |
| | With own children under 18 years: | P034G003 | 10 | 9 |
| | Under 6 years only | P034G004 | 10 | 9 |
| | Under 6 years and 6 to 17 years | P034G005 | 10 | 9 |
| | 6 to 17 years only | P034G006 | 10 | 9 |
| | No own children under 18 years | P034G007 | 10 | 9 |
| | Other family: | P034G008 | 10 | 9 |
| | Male householder, no wife present: | P034G009 | 10 | 9 |
| | With own children under 18 years: | P034G010 | 10 | 9 |
| | Under 6 years only | P034G011 | 10 | 9 |
| | Under 6 years and 6 to 17 years | P034G012 | 10 | 9 |
| | 6 to 17 years only | P034G013 | 10 | 9 |
| | No own children under 18 years | P034G014 | 10 | 9 |
| | Female householder, no husband present: | P034G015 | 10 | 9 |
| | With own children under 18 years: | P034G016 | 10 | 9 |
| | Under 6 years only | P034G017 | 10 | 9 |
| | Under 6 years and 6 to 17 years | P034G018 | 10 | 9 |
| | 6 to 17 years only | P034G019 | 10 | 9 |
| | No own children under 18 years | P034G020 | 10 | 9 |

7–98 Data Dictionary

| Table number | Table contents | Data dictionary reference name | Seg- ment | Max size |
|-----------------|--|--|--|---|
| Р34Н. | FAMILY TYPE BY PRESENCE AND AGE OF OWN | | | |
| | CHILDREN (HISPANIC OR LATINO HOUSEHOLDER | R) [20] | | |
| | Universe: Families with a householder who is Hispanio | С | | |
| | or Latino | | | |
| | Total: | P034H001 | 10 | 9 |
| | Married-couple family: | P034H002 | 10 | 9 |
| | With own children under 18 years: | P034H003 | 10 | 9 |
| | Under 6 years only | P034H004 | 10 | 9 |
| | Under 6 years and 6 to 17 years | P034H005 | 10 | 9 |
| | 6 to 17 years only | P034H006 | 10 | 9 |
| | No own children under 18 years | P034H007 | 10 | 9 |
| | Other family: | P034H008 | 10 | 9 |
| | Male householder, no wife present: | P034H009 | 10 | 9 |
| | With own children under 18 years: | P034H010 | 10 | 9 |
| | Under 6 years only | P034H011 | 10 | 9 |
| | Under 6 years and 6 to 17 years | P034H012 | 10 | 9 |
| | 6 to 17 years only | P034H013 | 10 | 9 |
| | No own children under 18 years | P034H014 | 10 | 9 |
| | Female householder, no husband present: | P034H015 | 10 | 9 |
| | With own children under 18 years: | P034H016 | 10 | 9 |
| | Under 6 years and 6 to 17 years | P034H017 | 10 | 9 |
| | Under 6 years and 6 to 17 years 6 to 17 years only | P034H018 P034H019 | 10 10 | 9 |
| | No own children under 18 years | P034H019 | 10 | 9 |
| | • | | 10 | 9 |
| P34I. | FAMILY TYPE BY PRESENCE AND AGE OF OWN | | | |
| | CHILDREN (WHITE ALONE, NOT HISPANIC OR LATING | | | |
| | HOUSEHOLDERY [20] | , | | |
| | HOUSEHOLDER) [20] | | | |
| | Universe: Families with a householder who is White | | | |
| | Universe: Families with a householder who is White alone, not Hispanic or Latino | 2 | 10 | ٥ |
| | Universe: Families with a householder who is White alone, not Hispanic or Latino Total: | P0341001 | 10 | 9 |
| | Universe: Families with a householder who is White alone, not Hispanic or Latino Total: Married-couple family: | P034I001 P034I002 | 10 | 9 |
| | Universe: Families with a householder who is White alone, not Hispanic or Latino Total: Married-couple family: With own children under 18 years: | P034I001 P034I002 P034I003 | 10 10 | 9 9 |
| | Universe: Families with a householder who is White alone, not Hispanic or Latino Total: Married-couple family: With own children under 18 years: Under 6 years only | P034I001 P034I002 P034I003 P034I004 | 10 10 10 | 9 9 9 |
| | Universe: Families with a householder who is White alone, not Hispanic or Latino Total: Married-couple family: With own children under 18 years: Under 6 years only Under 6 years and 6 to 17 years | P034I001 P034I002 P034I003 P034I004 P034I005 | 10 10 10 10 | 9 9 9 |
| | Universe: Families with a householder who is White alone, not Hispanic or Latino Total: Married-couple family: With own children under 18 years: Under 6 years only Under 6 years and 6 to 17 years 6 to 17 years only | P0341001 P0341002 P0341003 P0341004 P0341005 P0341006 | 10 10 10 10 | 9 9 9 9 |
| | Universe: Families with a householder who is White alone, not Hispanic or Latino Total: Married-couple family: With own children under 18 years: Under 6 years only Under 6 years and 6 to 17 years 6 to 17 years only No own children under 18 years | P0341001 P0341002 P0341003 P0341004 P0341005 P0341006 P0341007 | 10 10 10 10 10 | 9 9 9 9 9 |
| | Universe: Families with a householder who is White alone, not Hispanic or Latino Total: Married-couple family: With own children under 18 years: Under 6 years only Under 6 years and 6 to 17 years 6 to 17 years only No own children under 18 years Other family: | P0341001 P0341002 P0341003 P0341004 P0341005 P0341006 P0341007 P0341008 | 10 10 10 10 10 10 | 9 9 9 9 9 |
| | Universe: Families with a householder who is White alone, not Hispanic or Latino Total: Married-couple family: With own children under 18 years: Under 6 years only Under 6 years and 6 to 17 years 6 to 17 years only No own children under 18 years Other family: Male householder, no wife present: | P0341001 P0341002 P0341003 P0341004 P0341005 P0341006 P0341007 P0341008 P0341009 | 10 10 10 10 10 10 10 | 9 9 9 9 9 9 |
| | Universe: Families with a householder who is White alone, not Hispanic or Latino Total: Married-couple family: With own children under 18 years: Under 6 years only Under 6 years and 6 to 17 years 6 to 17 years only No own children under 18 years Other family: Male householder, no wife present: With own children under 18 years: | P034I001 P034I002 P034I003 P034I004 P034I005 P034I006 P034I007 P034I008 P034I009 P034I010 | 10 10 10 10 10 10 10 10 | 9 9 9 9 9 9 |
| | Universe: Families with a householder who is White alone, not Hispanic or Latino Total: Married-couple family: With own children under 18 years: Under 6 years only Under 6 years and 6 to 17 years 6 to 17 years only No own children under 18 years Other family: Male householder, no wife present: With own children under 18 years: Under 6 years only | P034I001 P034I002 P034I003 P034I004 P034I005 P034I006 P034I007 P034I008 P034I009 P034I010 P034I011 | 10 10 10 10 10 10 10 10 10 | 9 9 9 9 9 9 9 |
| | Universe: Families with a householder who is White alone, not Hispanic or Latino Total: Married-couple family: With own children under 18 years: Under 6 years only Under 6 years and 6 to 17 years 6 to 17 years only No own children under 18 years Other family: Male householder, no wife present: With own children under 18 years: Under 6 years only Under 6 years and 6 to 17 years | P034I001 P034I002 P034I003 P034I004 P034I005 P034I006 P034I007 P034I008 P034I010 P034I011 P034I011 | 10 10 10 10 10 10 10 10 10 | 9 9 9 9 9 9 9 |
| | Universe: Families with a householder who is White alone, not Hispanic or Latino Total: Married-couple family: With own children under 18 years: Under 6 years only Under 6 years and 6 to 17 years 6 to 17 years only No own children under 18 years Other family: Male householder, no wife present: With own children under 18 years: Under 6 years only Under 6 years and 6 to 17 years 6 to 17 years only | P034I001 P034I002 P034I003 P034I004 P034I005 P034I006 P034I007 P034I008 P034I010 P034I011 P034I011 P034I012 P034I013 | 10 10 10 10 10 10 10 10 10 | 9 9 9 9 9 9 9 |
| | Universe: Families with a householder who is White alone, not Hispanic or Latino Total: Married-couple family: With own children under 18 years: Under 6 years only Under 6 years and 6 to 17 years 6 to 17 years only No own children under 18 years Other family: Male householder, no wife present: With own children under 18 years: Under 6 years only Under 6 years and 6 to 17 years 6 to 17 years only No own children under 18 years | P034I001 P034I002 P034I003 P034I004 P034I005 P034I006 P034I007 P034I008 P034I010 P034I011 P034I011 | 10 10 10 10 10 10 10 10 10 10 | 9 9 9 9 9 9 9 |
| | Universe: Families with a householder who is White alone, not Hispanic or Latino Total: Married-couple family: With own children under 18 years: Under 6 years only Under 6 years and 6 to 17 years 6 to 17 years only No own children under 18 years Other family: Male householder, no wife present: With own children under 18 years: Under 6 years only Under 6 years and 6 to 17 years 6 to 17 years only No own children under 18 years Female householder, no husband present: | P034I001 P034I002 P034I003 P034I004 P034I005 P034I006 P034I007 P034I008 P034I010 P034I011 P034I011 P034I012 P034I013 P034I014 | 10 10 10 10 10 10 10 10 10 10 10 | 9 9 9 9 9 9 9 9 |
| | Universe: Families with a householder who is White alone, not Hispanic or Latino Total: Married-couple family: With own children under 18 years: Under 6 years only Under 6 years and 6 to 17 years 6 to 17 years only No own children under 18 years Other family: Male householder, no wife present: With own children under 18 years: Under 6 years only Under 6 years and 6 to 17 years 6 to 17 years only No own children under 18 years Female householder, no husband present: With own children under 18 years: | P034I001 P034I002 P034I003 P034I004 P034I005 P034I006 P034I007 P034I008 P034I010 P034I011 P034I011 P034I012 P034I013 P034I014 P034I015 | 10 10 10 10 10 10 10 10 10 10 10 10 | 9 9 9 9 9 9 9 9 |
| | Universe: Families with a householder who is White alone, not Hispanic or Latino Total: Married-couple family: With own children under 18 years: Under 6 years only Under 6 years and 6 to 17 years 6 to 17 years only No own children under 18 years Other family: Male householder, no wife present: With own children under 18 years: Under 6 years only Under 6 years and 6 to 17 years 6 to 17 years only No own children under 18 years Female householder, no husband present: | P034I001 P034I002 P034I003 P034I004 P034I005 P034I006 P034I007 P034I008 P034I010 P034I011 P034I011 P034I012 P034I013 P034I014 P034I015 P034I015 | 10 10 10 10 10 10 10 10 10 10 10 10 | 9 9 9 9 9 9 9 9 9 |
| | Universe: Families with a householder who is White alone, not Hispanic or Latino Total: Married-couple family: With own children under 18 years: Under 6 years only Under 6 years and 6 to 17 years 6 to 17 years only No own children under 18 years Other family: Male householder, no wife present: With own children under 18 years: Under 6 years only Under 6 years and 6 to 17 years 6 to 17 years only No own children under 18 years Female householder, no husband present: With own children under 18 years: Under 6 years only | P034I001 P034I002 P034I003 P034I004 P034I005 P034I006 P034I007 P034I009 P034I010 P034I011 P034I011 P034I012 P034I013 P034I014 P034I015 P034I016 P034I017 | 10 10 10 10 10 10 10 10 10 10 10 10 10 | 9 9 9 9 9 9 9 9 9 9 9 9 9 |

| Table | | Data | | |
|-----------------|--|-------------------------|--------------|--------------|
| Table number | Table contents | dictionary reference | Sog | Max |
| Hullibel | | name | Seg- ment | size |
| | File Linking Fields (command delimited) | | | |
| FIIE I I | File Linking Fields (comma delimited) | _ | | |
| | Field size | Data dictionary | | |
| | Field Size | reference name | MAX size | Data type |
| File Idei | ntification | FILEID | 6 | A/N |
| State/U | .SAbbreviation (USPS) | STUSAB | 2 | Α |
| | eristic Iteration | CHARITER | 3 | A/N |
| | eristic Iteration File Sequence Number | CIFSN | 2 | A/N |
| _ | Record Number | LOGRECNO | 7 | N |
| P35A. | FAMILY TYPE BY PRESENCE AND AGE OF RELATED CHILDREN (WHITE ALONE HOUSEHOLDER) [20] | | | |
| | Universe: Families with a householder who is White | | | |
| | alone | | | |
| | Total: | P035A001 | 11 | 9 |
| | Married-couple family: | P035A002 | 11 | 9 |
| | With related children under 18 years: | P035A003 | 11 | 9 |
| | Under 6 years only | P035A004 | 11 | 9 |
| | Under 6 years and 6 to 17 years | P035A005 | 11 | 9 |
| | 6 to 17 years only | P035A006 | 11 | 9 |
| | No related children under 18 years | P035A007 | 11 | 9 |
| | Other family: | P035A008 | 11 | 9 |
| | Male householder, no wife present: | P035A009 | 11 | 9 |
| | With related children under 18 years: | P035A010 | 11 | 9 |
| | Under 6 years only | P035A011 | 11 | 9 |
| | Under 6 years and 6 to 17 years | P035A012 | 11 | 9 |
| | 6 to 17 years only | P035A013 | 11 | 9 |
| | No related children under 18 years | P035A014 | 11 | 9 |
| | Female householder, no husband present: With related children under 18 years: | P035A015 P035A016 | 11 11 | 9 9 |
| | Under 6 years only | P035A017 | 11 | 9 |
| | Under 6 years and 6 to 17 years | P035A017 | 11 | 9 |
| | 6 to 17 years only | P035A019 | 11 | 9 |
| | No related children under 18 years | P035A020 | 11 | 9 |
| P35B. | FAMILY TYPE BY PRESENCE AND AGE OF RELATED | | | |
| | CHILDREN (BLACK OR AFRICAN AMERICAN ALONE | | | |
| | HOUSEHOLDER) [20] | | | |
| | Universe: Families with a householder who is Black or | | | |
| | African American alone | | | |
| | Total: | P035B001 | 11 | 9 |
| | Married-couple family: | P035B002 | 11 | 9 |
| | With related children under 18 years: | P035B003 | 11 | 9 |
| | Under 6 years and 6 to 17 years | P035B004 | 11 | 9 |
| | Under 6 years and 6 to 17 years | P035B005 | 11 11 | 9 9 |
| | 6 to 17 years only No related children under 18 years | P035B006 P035B007 | 11 | 9 |
| | Other family: | P035B007 | 11 | 9 |
| | Male householder, no wife present: | P035B009 | 11 | 9 |
| | With related children under 18 years: | P035B010 | 11 | 9 |
| | Under 6 years only | P035B011 | 11 | 9 |
| | Under 6 years and 6 to 17 years | P035B012 | 11 | 9 |
| | 6 to 17 years only | P035B013 | 11 | 9 |
| 7 100 | No related children under 18 years | P035B014 | _ 11 | 9 |
| 7–100 | | | Data D | ictionary |

| Table number | Table contents | Data dictionary reference name | Seg- ment | Max size |
|-----------------|---|--|----------------------|------------------|
| P35B. | FAMILY TYPE BY PRESENCE AND AGE OF RELATED CHILDREN (BLACK OR AFRICAN AMERICAN ALONE HOUSEHOLDER) [20]—Con. Total—Con. | | | |
| | Other family—Con. Female householder, no husband present: With related children under 18 years: Under 6 years only Under 6 years and 6 to 17 years | P035B015 P035B016 P035B017 P035B018 | 11 11 11 | 9 9 9 9 |
| | 6 to 17 years only No related children under 18 years | P035B019 P035B020 | 11 11 | 9 9 |
| P35C. | FAMILY TYPE BY PRESENCE AND AGE OF RELATED CHILDREN (AMERICAN INDIAN AND ALASKA NATIVE ALONE HOUSEHOLDER) [20] Universe: Families with a householder who is American Indian and Alaska Native alone | | | |
| | Total: Married-couple family: With related children under 18 years: Under 6 years only | P035C001 P035C002 P035C003 P035C004 | 11 11 11 | 9 9 9 9 |
| | Under 6 years and 6 to 17 years 6 to 17 years only No related children under 18 years | P035C004 P035C005 P035C006 P035C007 | 11 11 11 | 9 9 9 |
| | Other family: Male householder, no wife present: With related children under 18 years: Under 6 years only | P035C008 P035C009 P035C010 P035C011 | 11 11 11 11 | 9 9 9 9 |
| | Under 6 years and 6 to 17 years 6 to 17 years only No related children under 18 years Female householder, no husband present: | P035C012 P035C013 P035C014 P035C015 | 11 11 11 11 | 9 9 9 9 |
| | With related children under 18 years: Under 6 years only Under 6 years and 6 to 17 years 6 to 17 years only No related children under 18 years | P035C016 P035C017 P035C018 P035C019 P035C020 | 11 11 11 11 | 9 9 9 9 |
| P35D. | FAMILY TYPE BY PRESENCE AND AGE OF RELATED CHILDREN (ASIAN ALONE HOUSEHOLDER) [20] Universe: Families with a householder who is Asian alone | 10330020 | 11 | 9 |
| | Total: Married-couple family: With related children under 18 years: | P035D001 P035D002 P035D003 | 11 11 11 | 9 9 9 |
| | Under 6 years only Under 6 years and 6 to 17 years 6 to 17 years only No related children under 18 years | P035D004 P035D005 P035D006 P035D007 | 11 11 11 11 | 9 9 9 9 |

| Table number | Table contents | Data dictionary reference name | Seg- ment | Max size |
|-----------------|--|---|--------------|-------------|
| P35D. | FAMILY TYPE BY PRESENCE AND AGE OF RELATED CHILDREN (ASIAN ALONE HOUSEHOLDER) [20]—Con. | | | |
| | Total—Con. | | | |
| | Other family: | P035D008 | 11 | 9 |
| | Male householder, no wife present: | P035D009 | 11 | 9 |
| | With related children under 18 years: | P035D010 | 11 | 9 |
| | Under 6 years only | P035D011 | 11 | 9 |
| | Under 6 years and 6 to 17 years | P035D012 | 11 | 9 |
| | 6 to 17 years only | P035D013 | 11 | 9 |
| | No related children under 18 years | P035D014 | 11 | 9 |
| | Female householder, no husband present: | P035D015 | 11 | 9 |
| | With related children under 18 years: | P035D016 | 11 | 9 |
| | Under 6 years only | P035D017 | 11 | 9 |
| | Under 6 years and 6 to 17 years | P035D018 | 11 | 9 |
| | 6 to 17 years only | P035D019 | 11 | 9 |
| | No related children under 18 years | P035D020 | 11 | 9 |
| | CHILDREN (NATIVE HAWAIIAN AND OTHER PACIFIC ISLANDER ALONE HOUSEHOLDER) [20] Universe: Families with a householder who is Native Hawaiian and Other Pacific Islander alone | | | |
| | Total: | P035E001 | 11 | 9 |
| | Married-couple family: | P035E002 | 11 | 9 |
| | With related children under 18 years: | P035E003 | 11 | 9 |
| | Under 6 years only | P035E004 | 11 | 9 |
| | Under 6 years and 6 to 17 years | P035E005 | 11 | 9 |
| | 6 to 17 years only | P035E006 | 11 | 9 |
| | No related children under 18 years | P035E007 | 11 | 9 |
| | Other family: | P035E008 | 11 | 9 |
| | Male householder, no wife present: | P035E009 | 11 | 9 |
| | With related children under 18 years: | P035E010 | 11 | 9 |
| | Under 6 years only | P035E011 | 11 | 9 |
| | Under 6 years and 6 to 17 years | P035E012 | 11 | 9 |
| | 6 to 17 years only | P035E013 | 11 | 9 |
| | No related children under 18 years | P035E014 | 11 | 9 |
| | Female householder, no husband present: | P035E015 | 11 | 9 |
| | With related children under 18 years: | P035E016 | 11 | 9 |
| | Under 6 years only | P035E017 | 11 | 9 |
| | Under 6 years and 6 to 17 years | P035E018 | 11 | 9 |
| | 6 to 17 years only | P035E019 | 11 | 9 |
| | No related children under 18 years | P035E020 | 11 | 9 |

7–102 Data Dictionary

| | | Data | | |
|-----------------|--|--|--|---|
| Table number | Table contents | dictionary reference | Seg- | Max |
| | | name | ment | size |
| P35F. | FAMILY TYPE BY PRESENCE AND AGE OF RELATED CHILDREN (SOME OTHER RACE ALONE HOUSE-HOLDER) [20] | | | |
| | Universe: Families with a householder who is Some | | | |
| | other race alone | | | |
| | Total: | P035F001 | 11 | 9 |
| | Married-couple family: | P035F002 | 11 | 9 |
| | With related children under 18 years: | P035F003 | 11 | 9 |
| | Under 6 years only | P035F004 | 11 | 9 |
| | Under 6 years and 6 to 17 years | P035F005 | 11 | 9 |
| | 6 to 17 years only | P035F006 | 11 | 9 |
| | No related children under 18 years | P035F007 | 11 | 9 |
| | Other family: | P035F008 | 11 | 9 |
| | Male householder, no wife present: | P035F009 | 11 | 9 |
| | With related children under 18 years: | P035F010 | 11 | 9 |
| | Under 6 years only | P035F011 | 11 | 9 |
| | Under 6 years and 6 to 17 years | P035F012 | 11 | 9 |
| | 6 to 17 years only | P035F013 | 11 | 9 |
| | No related children under 18 years | P035F014 | 11 | 9 |
| | Female householder, no husband present: | P035F015 | 11 | 9 |
| | With related children under 18 years: | P035F016 | 11 | 9 |
| | Under 6 years only | P035F017 | 11 | 9 |
| | Under 6 years and 6 to 17 years | P035F018 | 11 | 9 |
| | 6 to 17 years only | P035F019 | 11 | 9 |
| | No related children under 18 years | P035F020 | 11 | 9 |
| P35G. | FAMILY TYPE BY PRESENCE AND AGE OF RELATED CHILDREN (TWO OR MORE RACES HOUSEHOLDER) | | | |
| | [20] Universe: Families with a householder who is Two or | | | |
| | | | | |
| | more races | P035G001 | 11 | 0 |
| | Total: | P035G001 | | 9 |
| | Married-couple family: With related children under 18 years: | P035G002 | 11 11 | |
| | · · · · · · · · · · · · · · · · · · · | L022G002 | 1.1 | 9 |
| | | DU32CU04 | 1.1 | 0 |
| | Under 6 years and 6 to 17 years | P035G004 | 11 11 | |
| | Under 6 years and 6 to 17 years | P035G005 | 11 | 9 |
| | Under 6 years and 6 to 17 years 6 to 17 years only | P035G005 P035G006 | 11 11 | 9 |
| | Under 6 years and 6 to 17 years 6 to 17 years only No related children under 18 years | P035G005 P035G006 P035G007 | 11 11 11 | 9 9 9 |
| | Under 6 years and 6 to 17 years 6 to 17 years only No related children under 18 years Other family: | P035G005 P035G006 P035G007 P035G008 | 11 11 11 11 | 9 9 9 9 |
| | Under 6 years and 6 to 17 years 6 to 17 years only No related children under 18 years Other family: Male householder, no wife present: | P035G005 P035G006 P035G007 P035G008 P035G009 | 11 11 11 11 | 9 9 9 9 |
| | Under 6 years and 6 to 17 years 6 to 17 years only No related children under 18 years Other family: Male householder, no wife present: With related children under 18 years: | P035G005 P035G006 P035G007 P035G008 P035G009 P035G010 | 11 11 11 11 11 | 9 9 9 9 9 |
| | Under 6 years and 6 to 17 years 6 to 17 years only No related children under 18 years Other family: Male householder, no wife present: With related children under 18 years: Under 6 years only | P035G005 P035G006 P035G007 P035G008 P035G010 P035G011 | 11 11 11 11 11 11 | 9 9 9 9 9 |
| | Under 6 years and 6 to 17 years 6 to 17 years only No related children under 18 years Other family: Male householder, no wife present: With related children under 18 years: Under 6 years only Under 6 years and 6 to 17 years | P035G005 P035G006 P035G007 P035G008 P035G009 P035G010 P035G011 P035G012 | 11 11 11 11 11 11 11 | 9 9 9 9 9 9 |
| | Under 6 years and 6 to 17 years 6 to 17 years only No related children under 18 years Other family: Male householder, no wife present: With related children under 18 years: Under 6 years only Under 6 years and 6 to 17 years 6 to 17 years only | P035G005 P035G006 P035G007 P035G008 P035G010 P035G011 P035G012 P035G013 | 11 11 11 11 11 11 11 | 9 9 9 9 9 9 |
| | Under 6 years and 6 to 17 years 6 to 17 years only No related children under 18 years Other family: Male householder, no wife present: With related children under 18 years: Under 6 years only Under 6 years and 6 to 17 years 6 to 17 years only No related children under 18 years | P035G005 P035G006 P035G007 P035G008 P035G010 P035G011 P035G012 P035G013 P035G014 | 11 11 11 11 11 11 11 11 | 9 9 9 9 9 9 9 |
| | Under 6 years and 6 to 17 years 6 to 17 years only No related children under 18 years Other family: Male householder, no wife present: With related children under 18 years: Under 6 years only Under 6 years and 6 to 17 years 6 to 17 years only No related children under 18 years Female householder, no husband present: | P035G005 P035G006 P035G007 P035G008 P035G010 P035G011 P035G012 P035G013 P035G014 P035G015 | 11 11 11 11 11 11 11 11 11 | 9 9 9 9 9 9 9 |
| | Under 6 years and 6 to 17 years 6 to 17 years only No related children under 18 years Other family: Male householder, no wife present: With related children under 18 years: Under 6 years only Under 6 years and 6 to 17 years 6 to 17 years only No related children under 18 years Female householder, no husband present: With related children under 18 years: | P035G005 P035G006 P035G007 P035G008 P035G010 P035G011 P035G012 P035G013 P035G014 P035G015 P035G016 | 11 11 11 11 11 11 11 11 11 | 9 9 9 9 9 9 9 |
| | Under 6 years and 6 to 17 years 6 to 17 years only No related children under 18 years Other family: Male householder, no wife present: With related children under 18 years: Under 6 years only Under 6 years and 6 to 17 years 6 to 17 years only No related children under 18 years Female householder, no husband present: With related children under 18 years: Under 6 years only | P035G005 P035G006 P035G007 P035G008 P035G010 P035G011 P035G012 P035G013 P035G014 P035G015 P035G016 P035G017 | 11 11 11 11 11 11 11 11 11 11 | 9 9 9 9 9 9 9 9 |
| | Under 6 years and 6 to 17 years 6 to 17 years only No related children under 18 years Other family: Male householder, no wife present: With related children under 18 years: Under 6 years only Under 6 years and 6 to 17 years 6 to 17 years only No related children under 18 years Female householder, no husband present: With related children under 18 years: | P035G005 P035G006 P035G007 P035G008 P035G010 P035G011 P035G012 P035G013 P035G014 P035G015 P035G016 | 11 11 11 11 11 11 11 11 11 | 9 9 9 9 9 9 9 9 9 |

| Table number | Table contents | Data dictionary reference name | Seg- ment | Max size |
|-----------------|---|---|--------------|-------------|
| P35H. | FAMILY TYPE BY PRESENCE AND AGE OF RELATED | | | |
| | CHILDREN (HISPANIC OR LATINO HOUSEHOLDER) | | | |
| | [20] Universe: Families with a householder who is Hispanic or Latino | | | |
| | Total: | P035H001 | 11 | 9 |
| | Married-couple family: | P035H002 | 11 | 9 |
| | With related children under 18 years: | P035H003 | 11 | 9 |
| | Under 6 years only | P035H004 | 11 | 9 |
| | Under 6 years and 6 to 17 years | P035H005 | 11 | 9 |
| | 6 to 17 years only | P035H006 | 11 | 9 |
| | No related children under 18 years | P035H007 | 11 | 9 |
| | Other family: | P035H008 | 11 | 9 |
| | Male householder, no wife present: | P035H009 | 11 | 9 |
| | With related children under 18 years: | P035H010 | 11 | 9 |
| | Under 6 years only | P035H011 | 11 | 9 |
| | Under 6 years and 6 to 17 years 6 to 17 years only | P035H012 P035H013 | 11 11 | 9 9 |
| | No related children under 18 years | P035H013 | 11 | 9 |
| | Female householder, no husband present: | P035H015 | 11 | 9 |
| | With related children under 18 years: | P035H016 | 11 | 9 |
| | Under 6 years only | P035H017 | 11 | 9 |
| | Under 6 years and 6 to 17 years | P035H018 | 11 | 9 |
| | 6 to 17 years only | P035H019 | 11 | 9 |
| | No related children under 18 years | P035H020 | 11 | 9 |
| P35I. | FAMILY TYPE BY PRESENCE AND AGE OF RELATED CHILDREN (WHITE ALONE, NOT HISPANIC OR LATINO HOUSEHOLDER) [20] Universe: Families with a householder who is White alone, not Hispanic or Latino | | | |
| | Total: | P035I001 | 11 | 9 |
| | Married-couple family: | P035I001 | 11 | 9 |
| | With related children under 18 years: | P035I002 | 11 | 9 |
| | Under 6 years only | P035I004 | 11 | 9 |
| | Under 6 years and 6 to 17 years | P0351005 | 11 | 9 |
| | 6 to 17 years only | P0351006 | 11 | 9 |
| | No related children under 18 years | P035I007 | 11 | 9 |
| | Other family: | P0351008 | 11 | 9 |
| | Male householder, no wife present: | P0351009 | 11 | 9 |
| | With related children under 18 years: | P035I010 | 11 | 9 |
| | Under 6 years only | P035I011 | 11 | 9 |
| | Under 6 years and 6 to 17 years | P035I012 | 11 | 9 |
| | 6 to 17 years only | P035I013 | 11 | 9 |
| | No related children under 18 years | P035I014 | 11 | 9 |
| | Female householder, no husband present: | P035I015 | 11 | 9 |
| | With related children under 18 years: | P035I016 | 11 | 9 |
| | Under 6 years only | P035I017 | 11 | 9 |
| | Under 6 years and 6 to 17 years | P035I018 | 11 | 9 |
| | 6 to 17 years only | P0351019 | 11 | 9 |
| | No related children under 18 years | P035I020 | 11 | 9 |

7–104 Data Dictionary

| File 12 File Linking Fields (comma delimited) Field name File Identification State/U.SAbbreviation (USPS) Characteristic Iteration Characteristic Iteration File Sequence Number Logical Record Number PCT1. AMERICAN INDIAN AND ALASKA NATIVE ALONE WITH ONE TRIBE REPORTED FOR SELECTED TRIBES [47] Universe: People who are American Indian and Alaska Native alone - total tribes tallied for people with one tribe only, and people with no tribe reported | Data dictionary reference name Data dictionary reference name FILEID STUSAB CHARITER CIFSN LOGRECNO | Seg- ment MAX size 6 2 3 2 7 | |
|--|--|----------------------------------|--------------------------------|
| Field name File Identification State/U.SAbbreviation (USPS) Characteristic Iteration Characteristic Iteration File Sequence Number Logical Record Number PCT1. AMERICAN INDIAN AND ALASKA NATIVE ALONE WITH ONE TRIBE REPORTED FOR SELECTED TRIBES [47] Universe: People who are American Indian and Alaska Native alone - total tribes tallied for people with one tribe only, and people with no tribe reported | dictionary reference name FILEID STUSAB CHARITER CIFSN | size 6 2 3 2 | type A/N A A/N A/N |
| File Identification State/U.SAbbreviation (USPS) Characteristic Iteration Characteristic Iteration File Sequence Number Logical Record Number PCT1. AMERICAN INDIAN AND ALASKA NATIVE ALONE WITH ONE TRIBE REPORTED FOR SELECTED TRIBES [47] Universe: People who are American Indian and Alaska Native alone - total tribes tallied for people with one tribe only, and people with no tribe reported | dictionary reference name FILEID STUSAB CHARITER CIFSN | size 6 2 3 2 | type A/N A A/N A/N |
| State/U.SAbbreviation (USPS) Characteristic Iteration Characteristic Iteration File Sequence Number Logical Record Number PCT1. AMERICAN INDIAN AND ALASKA NATIVE ALONE WITH ONE TRIBE REPORTED FOR SELECTED TRIBES [47] Universe: People who are American Indian and Alaska Native alone - total tribes tallied for people with one tribe only, and people with no tribe reported | STUSAB CHARITER CIFSN | 2 3 2 | A A/N A/N |
| Characteristic Iteration Characteristic Iteration File Sequence Number Logical Record Number PCT1. AMERICAN INDIAN AND ALASKA NATIVE ALONE WITH ONE TRIBE REPORTED FOR SELECTED TRIBES [47] Universe: People who are American Indian and Alaska Native alone - total tribes tallied for people with one tribe only, and people with no tribe reported | CHARITER CIFSN | 3 2 | A/N A/N |
| Characteristic Iteration File Sequence Number Logical Record Number PCT1. AMERICAN INDIAN AND ALASKA NATIVE ALONE WITH ONE TRIBE REPORTED FOR SELECTED TRIBES [47] Universe: People who are American Indian and Alaska Native alone - total tribes tallied for people with one tribe only, and people with no tribe reported | CIFSN | 2 | A/N |
| PCT1. AMERICAN INDIAN AND ALASKA NATIVE ALONE WITH ONE TRIBE REPORTED FOR SELECTED TRIBES [47] Universe: People who are American Indian and Alaska Native alone - total tribes tallied for people with one tribe only, and people with no tribe reported | | | • |
| PCT1. AMERICAN INDIAN AND ALASKA NATIVE ALONE WITH ONE TRIBE REPORTED FOR SELECTED TRIBES [47] Universe: People who are American Indian and Alaska Native alone - total tribes tallied for people with one tribe only, and people with no tribe reported | | | |
| WITH ONE TRIBE REPORTED FOR SELECTED TRIBES [47] Universe: People who are American Indian and Alaska Native alone - total tribes tallied for people with one tribe only, and people with no tribe reported | | | |
| [47] Universe: People who are American Indian and Alaska Native alone - total tribes tallied for people with one tribe only, and people with no tribe reported | | | |
| Universe: People who are American Indian and Alaska Native alone - total tribes tallied for people with one tribe only, and people with no tribe reported | | | |
| tribe only, and people with no tribe reported | | | |
| | | | |
| | | | |
| | CT001001 | 12 | 9 |
| , , | CT001002 | 12 | 9 |
| • | CT001003 | 12 | 9 |
| | CT001004 | 12 | 9 |
| | CT001005 CT001006 | 12 12 | 9 |
| , | CT001000 | 12 | 9 |
| | CT001007 | 12 | 9 |
| • • | CT001009 | 12 | 9 |
| | CT001010 | 12 | 9 |
| | CT001011 | 12 | 9 |
| Cree | CT001012 | 12 | 9 |
| Creek | CT001013 | 12 | 9 |
| Crow | CT001014 | 12 | 9 |
| | CT001015 | 12 | 9 |
| | CT001016 | 12 | 9 |
| | CT001017 | 12 | 9 |
| | CT001018 CT001019 | 12 12 | 9 |
| | CT001019 | 12 | 9 |
| | CT001020 | 12 | 9 |
| | CT001021 | 12 | 9 |
| · · · · · · · · · · · · · · · · · · · | CT001023 | 12 | 9 |
| | CT001024 | 12 | 9 |
| Paiute Po | CT001025 | 12 | 9 |
| Pima Po | CT001026 | 12 | 9 |
| | CT001027 | 12 | 9 |
| | CT001028 | 12 | 9 |
| 3 | CT001029 | 12 | 9 |
| | CT001030 | 12 | 9 |
| | CT001031 CT001032 | 12 12 | 9 9 |
| | | | 9 |
| | | | 9 |
| | CT001031 | 12 | , |
| Tohono O'Odham Po Ute Po | CT001033 CT001034 | 12 12 | |

| Table number | Table contents | Data dictionary reference name | Seg- ment | Max size |
|-----------------|---|---|----------------|-------------|
| PCT1. | AMERICAN INDIAN AND ALASKA NATIVE ALONE | | | |
| | WITH ONE TRIBE REPORTED FOR SELECTED TRIBES | | | |
| | [47] —Con. | | | |
| | Total tribes tallied—Con. | | | |
| | American Indian tribes, specified—Con. | | | |
| | Yaqui | PCT001036 | 12 | 9 |
| | Yuman | PCT001037 | 12 | 9 |
| | All other tribes | PCT001038 | 12 | 9 |
| | American Indian tribes, not specified | PCT001039 | 12 | 9 |
| | Alaska Native tribes, specified: Alaska Athabascan | PCT001040 PCT001041 | 12 12 | 9 |
| | Aleut | PCT001041 PCT001042 | 12 | 9 9 |
| | Eskimo | PCT001042 PCT001043 | 12 | 9 |
| | Tlingit-Haida | PCT001043 | 12 | 9 |
| | All other tribes | PCT001044 | 12 | 9 |
| | Alaska Native tribes, not specified | PCT001046 | 12 | 9 |
| | American Indian or Alaska Native tribes, not speci- | 101001010 | | 3 |
| | fied | PCT001047 | 12 | 9 |
| DCTO | AMERICAN INDIAN AND ALACKA NATIVE ALONE | | | |
| PCT2. | AMERICAN INDIAN AND ALASKA NATIVE ALONE | | | |
| | WITH ONE OR MORE TRIBES REPORTED FOR SELECTED TRIBES [47] | | | |
| | Universe: People who are American Indian and Alaska | | | |
| | Native alone - total tribes tallied for people with one | | | |
| | or more tribes, and people with no tribe reported | | | |
| | Total tribes tallied: | PCT002001 | 12 | 9 |
| | American Indian tribes, specified: | PCT002002 | 12 | 9 |
| | Apache | PCT002003 | 12 | 9 |
| | Blackfeet | PCT002004 | 12 | 9 |
| | Cherokee | PCT002005 | 12 | 9 |
| | Cheyenne | PCT002006 | 12 | 9 |
| | Chickasaw | PCT002007 | 12 | 9 |
| | Chippewa | PCT002008 | 12 | 9 |
| | Choctaw | PCT002009 | 12 | 9 |
| | Colville | PCT002010 | 12 | 9 |
| | Comanche | PCT002011 | 12 | 9 |
| | Cree | PCT002012 | 12 | 9 |
| | Creek | PCT002013 | 12 | 9 |
| | Crow | PCT002014 | 12 | 9 |
| | Delaware | PCT002015 | 12 | 9 |
| | Houma Iroquois | PCT002016 PCT002017 | 12 12 | 9 9 |
| | Kiowa | PCT002017 PCT002018 | 12 | 9 |
| | Latin American Indians | PCT002018 PCT002019 | 12 | 9 |
| | Lumbee | PCT002019 | 12 | 9 |
| | Menominee | PCT002020 | 12 | 9 |
| | | 101002021 | | |
| | Navaio | PCT002022 | 12 | 9 |
| | Navajo Osage | PCT002022 PCT002023 | 12 12 | 9 |
| | Navajo Osage Ottawa | PCT002022 PCT002023 PCT002024 | 12 12 12 | 9 9 9 |

7–106 Data Dictionary

| Table number | Table contents | Data dictionary reference name | Seg- ment | Max size |
|-----------------|--|---|--|--------------------------------------|
| PCT2. | AMERICAN INDIAN AND ALASKA NATIVE ALONE WITH ONE OR MORE TRIBES REPORTED FOR SELECTED TRIBES [47]—Con. Total tribes tallied—Con. | | | |
| | American Indian tribes, specified—Con. Pima Potawatomi Pueblo Puget Sound Salish Seminole Shoshone | PCT002026 PCT002027 PCT002028 PCT002029 PCT002030 PCT002031 | 12 12 12 12 12 | 9 9 9 9 |
| | Sioux Tohono O'Odham Ute Yakama Yaqui | PCT002032 PCT002033 PCT002034 PCT002035 PCT002036 | 12 12 12 12 12 | 9 9 9 9 |
| | Yuman All other tribes American Indian tribes, not specified Alaska Native tribes, specified: Alaska Athabascan Aleut | PCT002037 PCT002038 PCT002039 PCT002040 PCT002041 PCT002042 | 12 12 12 12 12 12 | 9 9 9 9 9 |
| | Eskimo Tlingit-Haida All other tribes Alaska Native tribes, not specified American Indian or Alaska Native tribes, not specified | PCT002043 PCT002044 PCT002045 PCT002046 | 12 12 12 12 | 9 9 9 9 |
| РСТЗ. | AMERICAN INDIAN AND ALASKA NATIVE ALONE OR IN COMBINATION WITH ONE OR MORE OTHER RACES AND WITH ONE OR MORE TRIBES REPORTED FOR SELECTED TRIBES [47] Universe: People who are American Indian and Alaska Native alone or in combination with one or more | PC1002047 | 12 | 9 |
| | other races - total tribes tallied for people with one or more tribes, and people with no tribe reported Total tribes tallied: American Indian tribes, specified: Apache Blackfeet Cherokee Cheyenne Chickasaw Chippewa Choctaw Colville Comanche Cree | PCT003001 PCT003002 PCT003003 PCT003004 PCT003005 PCT003006 PCT003007 PCT003009 PCT003010 PCT003011 PCT003012 | 12 12 12 12 12 12 12 12 12 12 12 | 9 9 9 9 9 9 9 9 |

| Table number | Table contents | Data dictionary reference name | Seg- ment | Max size |
|-----------------|--|---|--------------|-------------|
| РСТЗ. | AMERICAN INDIAN AND ALASKA NATIVE ALONE OR IN COMBINATION WITH ONE OR MORE OTHER RACES AND WITH ONE OR MORE TRIBES REPORTED FOR SELECTED TRIBES [47]—Con. Total tribes tallied—Con. | | | |
| | American Indian tribes, specified—Con. | | | |
| | Creek | PCT003013 | 12 | 9 |
| | Crow | PCT003014 | 12 | 9 |
| | Delaware | PCT003015 | 12 | 9 |
| | Houma | PCT003016 | 12 | 9 |
| | Iroquois | PCT003017 | 12 | 9 |
| | Kiowa | PCT003018 | 12 | 9 |
| | Latin American Indians | PCT003019 | 12 | 9 |
| | Lumbee | PCT003020 | 12 | 9 |
| | Menominee | PCT003021 | 12 | 9 |
| | Navajo | PCT003022 | 12 | 9 |
| | Osage | PCT003023 | 12 | 9 |
| | Ottawa | PCT003024 | 12 | 9 |
| | Paiute | PCT003025 | 12 | 9 |
| | Pima | PCT003026 | 12 | 9 |
| | Potawatomi | PCT003027 | 12 | 9 |
| | Pueblo | PCT003028 | 12 | 9 |
| | Puget Sound Salish | PCT003029 | 12 | 9 |
| | Seminole | PCT003030 | 12 | 9 |
| | Shoshone | PCT003031 | 12 | 9 |
| | Sioux | PCT003032 | 12 | 9 |
| | Tohono O'Odham | PCT003033 | 12 | 9 |
| | Ute | PCT003034 | 12 | 9 |
| | Yakama | PCT003035 | 12 | 9 |
| | Yaqui | PCT003036 | 12 | 9 |
| | Yuman | PCT003037 | 12 | 9 |
| | All other tribes | PCT003038 | 12 | 9 |
| | American Indian tribes, not specified | PCT003039 | 12 | 9 |
| | Alaska Native tribes, specified: | PCT003040 | 12 | 9 |
| | Alaska Athabascan | PCT003041 | 12 | 9 |
| | Aleut | PCT003042 | 12 | 9 |
| | Eskimo | PCT003043 | 12 | 9 |
| | Tlingit-Haida | PCT003044 | 12 | 9 |
| | All other tribes | PCT003045 | 12 | 9 |
| | Alaska Native tribes, not specified American Indian or Alaska Native tribes, not speci- | PCT003046 | 12 | 9 |
| | | | | _ |

7–108 Data Dictionary

fied

12

9

PCT003047

| Table number | Table contents | Data dictionary reference name | Seg- ment | Max size |
|-----------------|---|---|--------------|-------------|
| PCT4. | AMERICAN INDIAN AND ALASKA NATIVE ALONE OR IN COMBINATION WITH ONE OR MORE OTHER RACES [9] | | | |
| | Universe: People who are American Indian or Alaska Native alone or in combination with one or more other races | | | |
| | Total: | PCT004001 | 12 | 9 |
| | American Indian alone | PCT004002 | 12 | 9 |
| | Alaska Native alone | PCT004003 | 12 | 9 |
| | American Indian and Alaska Native alone (People are tallied as both American Indian and Alaska Native) American Indian in combination with one or more other races ("Other races" include White, Black or | PCT004004 | 12 | 9 |
| | African American, Asian, Native Hawaiian and Other Pacific Islander, and Some other race) Alaska Native in combination with one or more other races ("Other races" include White, Black or African American, Asian, Native Hawaiian and Other Pacific | PCT004005 | 12 | 9 |
| | Islander, and Some other race) American Indian and Alaska Native in combination with one or more other races (People are tallied as both AIAN; "Other races" include White, Black or African American, Asian, Native Hawaiian and Other | PCT004006 | 12 | 9 |
| | Pacific Islander, and Some other race) American Indian or Alaska Native alone (People marked the American Indian or Alaska Native checkbox | PCT004007 | 12 | 9 |
| | only and there was no write in) American Indian and Alaska Native in combination with one or more other races (People marked the American Indian and Alaska Native checkbox and there was no write in; "Other races" include White, Black or African American, Asian, Native Hawaiian | PCT004008 | 12 | 9 |
| | and Other Pacific Islander, and Some other race) | PCT004009 | 12 | 9 |
| PCT5. | ASIAN ALONE WITH ONE ASIAN CATEGORY FOR SELECTED GROUPS [19] Universe: Total Asian categories tallied for people with one Asian category only and people with no specific Asian category reported | | | |
| | Total: | PCT005001 | 12 | 9 |
| | Asian Indian | PCT005002 | 12 | 9 |
| | Bangladeshi Cambodian | PCT005003 PCT005004 | 12 12 | 9 |
| | Chinese, except Taiwanese | PCT005004 | 12 | 9 |
| | Filipino | PCT005006 | 12 | 9 |
| | Hmong | PCT005007 | 12 | 9 |
| | Indonesian | PCT005008 | 12 | 9 |
| | Japanese | PCT005009 | 12 | 9 |
| | Korean | PCT005010 | 12 | 9 |
| | | | | |

| Table number | Table contents | Data dictionary reference name | Seg- ment | Max size |
|-----------------|---|---|--------------|-------------|
| PCT5. | ASIAN ALONE WITH ONE ASIAN CATEGORY FOR SELECTED GROUPS [19]—Con. | | | |
| | Total—Con. | DCT00F011 | 1.2 | 0 |
| | Laotian | PCT005011 | 12 | 9 |
| | Malaysian | PCT005012 | 12 | 9 |
| | Pakistani Svi Lankan | PCT005013 | 12 | 9 |
| | Sri Lankan | PCT005014 | 12 12 | 9 |
| | Taiwanese | PCT005015 | 12 | 9 |
| | Thai Vietnamese | PCT005016 | 12 | 9 |
| | Other Asian | PCT005017 PCT005018 | 12 | 9 |
| | Other Asian Other Asian, not specified | PCT005018 | 12 | 9 |
| РСТ6. | ASIAN ALONE WITH ONE OR MORE ASIAN CAT- | 101003013 | 12 | 9 |
| | EGORIES FOR SELECTED GROUPS [19] Universe: Total Asian categories tallied for people with one or more Asian categories only and people with no | | | |
| | specific Asian category reported | DCT00C001 | 1.2 | 0 |
| | Total Asian categories tallied: | PCT006001 | 12 | 9 |
| | Asian Indian | PCT006002 | 12 | 9 |
| | Bangladeshi Caraka dian | PCT006003 | 12 | 9 |
| | Cambodian | PCT006004 | 12 12 | 9 |
| | Chinese, except Taiwanese | PCT006005 | 12 | 9 |
| | Filipino Hmong | PCT006006 PCT006007 | 12 | 9 |
| | Indonesian | PCT006007 | 12 | 9 |
| | | PCT006008 | 12 | 9 |
| | Japanese Korean | PCT006009 | 12 | 9 |
| | Laotian | | 12 | 9 |
| | | PCT006011 | | |
| | Malaysian | PCT006012 | 12 | 9 |
| | Pakistani Sii Lankan | PCT006013 | 12 | 9 |
| | Sri Lankan | PCT006014 | 12 | 9 |
| | Taiwanese | PCT006015 | 12 | 9 |
| | Thai | PCT006016 | 12 | 9 |
| | Vietnamese | PCT006017 | 12 | 9 |
| | Other Asian not specified | PCT006018 | 12 | 9 |
| | Other Asian, not specified | PCT006019 | 12 | 9 |
| PCT7. | ASIAN ALONE OR IN COMBINATION WITH ONE OR MORE OTHER RACES, AND WITH ONE OR MORE ASIAN CATEGORIES FOR SELECTED GROUPS [19] Universe: Total Asian categories tallied and people with no specific Asian category reported | | | |
| | Total Asian categories tallied: | PCT007001 | 12 | 9 |
| | Asian Indian | PCT007002 | 12 | 9 |
| | Bangladeshi | PCT007003 | 12 | 9 |
| | Cambodian | PCT007003 | 12 | 9 |
| | Chinese, except Taiwanese | PCT007005 | 12 | 9 |
| | Filipino | PCT007006 | 12 | 9 |
| | | | | 3 |

7–110 Data Dictionary

| Table number | Table contents | Data dictionary reference name | Seg- ment | Max size |
|-----------------|---|--|--|---------------------------------|
| PCT7. | ASIAN ALONE OR IN COMBINATION WITH ONE OR MORE OTHER RACES, AND WITH ONE OR MORE ASIAN CATEGORIES FOR SELECTED GROUPS [19]—Con. | | | |
| | Total Asian categories tallied—Con. | | | |
| | Hmong | PCT007007 | 12 | 9 |
| | Indonesian | PCT007008 | 12 | 9 |
| | Japanese | PCT007009 | 12 | 9 |
| | Korean | PCT007010 | 12 | 9 |
| | Laotian | PCT007011 | 12 | 9 |
| | Malaysian | PCT007012 | 12 | 9 |
| | Pakistani | PCT007013 | 12 | 9 |
| | Sri Lankan | PCT007014 | 12 | 9 |
| | Taiwanese | PCT007015 | 12 | 9 |
| | Thai | PCT007016 | 12 | 9 |
| | Vietnamese | PCT007017 | 12 | 9 |
| | Other Asian | PCT007018 | 12 | 9 |
| | Other Asian, not specified | PCT007019 | 12 | 9 |
| PCT8. | NATIVE HAWAIIAN AND OTHER PACIFIC ISLANDER ALONE WITH ONE NATIVE HAWAIIAN AND OTHER PACIFIC ISLANDER CATEGORY FOR SELECTED GROUPS [14] | | | |
| | | | | |
| | Universe: Total Native Hawaiian and Other Pacific Islander categories tallied for people with one Native Hawaiian and Other Pacific Islander category only and people with no specific Native Hawaiian and Other Pacific Islander category reported | | | |
| | categories tallied for people with one Native Hawaiian and Other Pacific Islander category only and people | PCT008001 | 12 | 9 |
| | categories tallied for people with one Native Hawaiian and Other Pacific Islander category only and people with no specific Native Hawaiian and Other Pacific Islander category reported Total: | PCT008001 PCT008002 | 12 12 | 9 |
| | categories tallied for people with one Native Hawaiian and Other Pacific Islander category only and people with no specific Native Hawaiian and Other Pacific Islander category reported | | | |
| | categories tallied for people with one Native Hawaiian and Other Pacific Islander category only and people with no specific Native Hawaiian and Other Pacific Islander category reported Total: Polynesian: | PCT008002 | 12 | 9 |
| | categories tallied for people with one Native Hawaiian and Other Pacific Islander category only and people with no specific Native Hawaiian and Other Pacific Islander category reported Total: Polynesian: Native Hawaiian Samoan | PCT008002 PCT008003 PCT008004 | 12 | 9 9 |
| | categories tallied for people with one Native Hawaiian and Other Pacific Islander category only and people with no specific Native Hawaiian and Other Pacific Islander category reported Total: Polynesian: Native Hawaiian Samoan Tongan | PCT008002 PCT008003 | 12 12 12 | 9 9 9 |
| | categories tallied for people with one Native Hawaiian and Other Pacific Islander category only and people with no specific Native Hawaiian and Other Pacific Islander category reported Total: Polynesian: Native Hawaiian Samoan | PCT008002 PCT008003 PCT008004 PCT008005 | 12 12 12 12 | 9 9 9 9 |
| | categories tallied for people with one Native Hawaiian and Other Pacific Islander category only and people with no specific Native Hawaiian and Other Pacific Islander category reported Total: Polynesian: Native Hawaiian Samoan Tongan Other Polynesian | PCT008002 PCT008003 PCT008004 PCT008005 PCT008006 | 12 12 12 12 12 | 9 9 9 9 |
| | categories tallied for people with one Native Hawaiian and Other Pacific Islander category only and people with no specific Native Hawaiian and Other Pacific Islander category reported Total: Polynesian: Native Hawaiian Samoan Tongan Other Polynesian Micronesian: | PCT008002 PCT008003 PCT008004 PCT008005 PCT008006 PCT008007 | 12 12 12 12 12 12 | 9 9 9 9 9 |
| | categories tallied for people with one Native Hawaiian and Other Pacific Islander category only and people with no specific Native Hawaiian and Other Pacific Islander category reported Total: Polynesian: Native Hawaiian Samoan Tongan Other Polynesian Micronesian: Guamanian or Chamorro | PCT008002 PCT008003 PCT008004 PCT008005 PCT008006 PCT008007 PCT008008 | 12 12 12 12 12 12 12 | 9 9 9 9 9 |
| | categories tallied for people with one Native Hawaiian and Other Pacific Islander category only and people with no specific Native Hawaiian and Other Pacific Islander category reported Total: Polynesian: Native Hawaiian Samoan Tongan Other Polynesian Micronesian: Guamanian or Chamorro Other Micronesian | PCT008002 PCT008003 PCT008004 PCT008005 PCT008006 PCT008007 PCT008008 PCT008009 | 12 12 12 12 12 12 12 12 | 9 9 9 9 9 9 |
| | categories tallied for people with one Native Hawaiian and Other Pacific Islander category only and people with no specific Native Hawaiian and Other Pacific Islander category reported Total: Polynesian: Native Hawaiian Samoan Tongan Other Polynesian Micronesian: Guamanian or Chamorro Other Micronesian Melanesian: | PCT008002 PCT008003 PCT008004 PCT008005 PCT008006 PCT008007 PCT008008 PCT008009 PCT008010 | 12 12 12 12 12 12 12 12 12 | 9 9 9 9 9 9 |
| | categories tallied for people with one Native Hawaiian and Other Pacific Islander category only and people with no specific Native Hawaiian and Other Pacific Islander category reported Total: Polynesian: Native Hawaiian Samoan Tongan Other Polynesian Micronesian: Guamanian or Chamorro Other Micronesian Melanesian: Fijian | PCT008002 PCT008003 PCT008004 PCT008005 PCT008006 PCT008007 PCT008008 PCT008009 PCT008010 PCT008011 | 12 12 12 12 12 12 12 12 12 12 | 9 9 9 9 9 9 9 |

| Table number | Table contents | Data dictionary reference name | Seg- ment | Max size |
|--------------------|---|--|--|-----------------------|
| PCT9. | NATIVE HAWAIIAN AND OTHER PACIFIC ISLANDER ALONE WITH ONE OR MORE NATIVE HAWAIIAN AND OTHER PACIFIC ISLANDER CATEGORIES FOR SELECTED GROUPS [14] Universe: Total Native Hawaiian and Other Pacific Islander categories tallied for people with one or more Native Hawaiian and Other Pacific Islander categories only and people with no specific Native Hawaiian and Other Pacific Islander category reported Total Native Hawaiian and Other Pacific Islander categories tallied: Polynesian: Native Hawaiian Samoan Tongan Other Polynesian Micronesian: Guamanian or Chamorro Other Micronesian | PCT009001 PCT009002 PCT009003 PCT009005 PCT009006 PCT009007 PCT009008 PCT009009 | 12 12 12 12 12 12 12 12 12 | 9 9 9 9 9 9 9 |
| | Melanesian: Fijian Other Melanesian Other Pacific Islander Other Pacific Islander, not specified | PCT009010 PCT009011 PCT009012 PCT009013 PCT009014 | 12 12 12 12 12 | 9 9 9 9 |
| File 13 | File Linking Fields (comma delimited) | | | |
| File Ider | Field name | Data dictionary reference name FILEID | MAX size 6 | Data type A/N |
| Charact Charact | .SAbbreviation (USPS) eristic Iteration eristic Iteration File Sequence Number Record Number | STUSAB CHARITER CIFSN LOGRECNO | 2 3 2 7 | A A/N A/N N |
| PCT10. | NATIVE HAWAIIAN AND OTHER PACIFIC ISLANDER ALONE OR IN COMBINATION WITH ONE OR MORE OTHER RACES, AND WITH ONE OR MORE NATIVE HAWAIIAN AND OTHER PACIFIC ISLANDER CATEGORIES FOR SELECTED GROUPS [14] Universe: Total Native Hawaiian and Other Pacific Islander categories tallied and people with no specific Native Hawaiian and Other Pacific Islander category reported Total Native Hawaiian and Other Pacific Islander | | | |
| | categories tallied: Polynesian: Native Hawaiian Samoan Tongan Other Polynesian | PCT010001 PCT010002 PCT010003 PCT010004 PCT010005 PCT010006 | 13 13 13 13 13 | 9 9 9 9 9 |

7–112 Data Dictionary

| Table number | Table contents | Data dictionary reference name | Seg- ment | Max size |
|-----------------|--|---|---|--|
| PCT10. | NATIVE HAWAIIAN AND OTHER PACIFIC ISLANDER ALONE OR IN COMBINATION WITH ONE OR MORE OTHER RACES, AND WITH ONE OR MORE NATIVE HAWAIIAN AND OTHER PACIFIC ISLANDER CATEGORIES FOR SELECTED GROUPS [14]—Con. Total Native Hawaiian and Other Pacific Islander | | | |
| | categories tallied—Con. Micronesian: Guamanian or Chamorro Other Micronesian | PCT010007 PCT010008 PCT010009 | 13 13 13 | 9 |
| | Melanesian: Fijian Other Melanesian Other Pacific Islander | PCT010010 PCT010011 PCT010012 PCT010013 | 13 13 13 | 9 9 9 |
| PCT11. | Other Pacific Islander, not specified HISPANIC OR LATINO BY SPECIFIC ORIGIN [31] | PCT010014 | 13 | 9 |
| | Universe: Total population Total: Not Hispanic or Latino Hispanic or Latino: Mexican Puerto Rican Cuban Dominican Republic Central American: Costa Rican Guatemalan Honduran Nicaraguan Panamanian Salvadoran Other Central American: Argentinean Bolivian Chilean | PCT011001 PCT011002 PCT011003 PCT011004 PCT011005 PCT011006 PCT011007 PCT011008 PCT011010 PCT011011 PCT011011 PCT011012 PCT011013 PCT011014 PCT011015 PCT011016 PCT011017 PCT011018 PCT011018 | 13 13 13 13 13 13 13 13 13 13 13 13 13 1 | 9 9 9 9 9 9 9 9 9 9 |
| | Colombian Ecuadorian Paraguayan Peruvian Uruguayan Venezuelan Other South American Other Hispanic or Latino: Spaniard Spanish Spanish American All other Hispanic or Latino | PCT011020 PCT011021 PCT011022 PCT011023 PCT011024 PCT011025 PCT011027 PCT011027 PCT011028 PCT011029 PCT011030 PCT011031 | 13 13 13 13 13 13 13 13 13 13 | 9 9 9 9 9 9 9 |

| Table number | Table contents | Data dictionary reference name | Seg- ment | Max size |
|-----------------|--|---|------------------|---------------------|
| File 14 | File Linking Fields (comma delimited) | | | |
| File Ider | Field name | Data dictionary reference name FILEID | MAX size 6 | Data type A/N |
| • | SAbbreviation (USPS) | STUSAB | 2 | Α |
| | eristic Iteration | CHARITER | 3 | A/N |
| | eristic Iteration File Sequence Number | CIFSN LOGRECNO | 2 7 | A/N N |
| Logicai | Record Number | LOGKLCNO | , | IN |
| PCT12. | SEX BY AGE [209] | | | |
| | Universe: Total population | | | |
| | Total: | PCT012001 | 14 | 9 |
| | Male: | PCT012002 | 14 | 9 |
| | Under 1 year | PCT012003 | 14 | 9 |
| | l year | PCT012004 | 14 | 9 |
| | 2 years | PCT012005 | 14 | 9 |
| | 3 years | PCT012006 | 14 | 9 |
| | 4 years | PCT012007 | 14 | 9 |
| | 5 years 6 years | PCT012008 PCT012009 | 14 14 | 9 9 |
| | 7 years | PCT012009 | 14 | 9 |
| | 8 years | PCT012010 | 14 | 9 |
| | 9 years | PCT012011 | 14 | 9 |
| | 10 years | PCT012012 | 14 | 9 |
| | 11 years | PCT012014 | 14 | 9 |
| | 12 years | PCT012015 | 14 | 9 |
| | 13 years | PCT012016 | 14 | 9 |
| | 14 years | PCT012017 | 14 | 9 |
| | 15 years | PCT012018 | 14 | 9 |
| | 16 years | PCT012019 | 14 | 9 |
| | 17 years | PCT012020 | 14 | 9 |
| | 18 years | PCT012021 | 14 | 9 |
| | 19 years | PCT012022 | 14 | 9 |
| | 20 years | PCT012023 | 14 | 9 |
| | 21 years | PCT012024 | 14 | 9 |
| | 22 years | PCT012025 | 14 | 9 |
| | 23 years | PCT012026 | 14 | 9 |
| | 24 years | PCT012027 | 14 | 9 |
| | 25 years | PCT012028 | 14 | 9 |
| | 26 years | PCT012029 | 14 | 9 |
| | 27 years | PCT012030 | 14 | 9 |
| | 28 years | PCT012031 | 14 | 9 |
| | 29 years | PCT012032 | 14 | 9 |
| | 30 years | PCT012033 | 14 | 9 |
| | 31 years | PCT012034 | 14 | 9 |
| | 32 years | PCT012035 | 14 14 | 9 |
| | 33 years | PCT012036 PCT012037 | 14 14 | 9 9 |
| | 34 years 35 years | PCT012037 PCT012038 | 14 | 9 |
| | 36 years | PCT012038 | 14 | 9 |
| | JO years | 1012033 | 14 | Э |

7–114 Data Dictionary

| Table number | Table contents | Data dictionary reference name | Seg- ment | Max size |
|-----------------|-------------------------------|---|--------------|-------------|
| PCT12. | SEX BY AGE [209] —Con. | | | |
| | Total—Con. | | | |
| | Male—Con. | | | |
| | 37 years | PCT012040 | 14 | 9 |
| | 38 years | PCT012041 | 14 | 9 |
| | 39 years | PCT012042 | 14 | 9 |
| | 40 years | PCT012043 | 14 | 9 |
| | 41 years | PCT012044 | 14 | 9 |
| | 42 years | PCT012045 | 14 | 9 |
| | 43 years | PCT012046 | 14 | 9 |
| | 44 years | PCT012047 | 14 | 9 |
| | 45 years | PCT012048 | 14 | 9 |
| | 46 years | PCT012049 | 14 | 9 |
| | 47 years | PCT012050 | 14 | 9 |
| | 48 years | PCT012051 | 14 | 9 |
| | 49 years | PCT012052 | 14 | 9 |
| | 50 years | PCT012053 | 14 | 9 |
| | 51 years | PCT012054 | 14 | 9 |
| | 52 years | PCT012055 | 14 | 9 |
| | 53 years | PCT012056 | 14 | 9 |
| | 54 years | PCT012057 | 14 | 9 |
| | 55 years | PCT012058 | 14 | 9 |
| | 56 years | PCT012059 | 14 | 9 |
| | 57 years | PCT012060 | 14 | 9 |
| | 58 years | PCT012061 | 14 | 9 |
| | 59 years | PCT012062 | 14 | 9 |
| | 60 years | PCT012063 | 14 | 9 |
| | 61 years | PCT012064 | 14 | 9 |
| | 62 years | PCT012004 | 14 | 9 |
| | 63 years | PCT012066 | 14 | 9 |
| | 64 years | PCT012067 | 14 | 9 |
| | 65 years | PCT012068 | 14 | 9 |
| | 66 years | PCT012069 | 14 | 9 |
| | 67 years | PCT012009 | 14 | 9 |
| | 68 years | PCT012071 | 14 | 9 |
| | 69 years | PCT012072 | 14 | 9 |
| | 70 years | PCT012073 | 14 | 9 |
| | | PCT012073 | 14 | 9 |
| | 71 years | PCT012074 PCT012075 | 14 | 9 |
| | 72 years | PCT012075 | 14 | 9 |
| | 73 years | PCT012076 | 14 | 9 |
| | 74 years | | | |
| | 75 years | PCT012078 | 14 14 | 9 |
| | 76 years | PCT012079 | | 9 |
| | 77 years | PCT012080 | 14 | 9 |
| | 78 years | PCT012081 | 14 | 9 |
| | 79 years | PCT012082 | 14 | 9 |
| | 80 years | PCT012083 | 14 | 9 |
| | 81 years | PCT012084 | 14 | 9 |
| | 82 years | PCT012085 | 14 | 9 |

| Table number | Table contents | Data dictionary reference name | Seg- ment | Max size |
|-----------------|-------------------------------|---|--------------|-------------|
| PCT12. | SEX BY AGE [209]—Con. | | | |
| | Total—Con. | | | |
| | Male—Con. | | | |
| | 83 years | PCT012086 | 14 | 9 |
| | 84 years | PCT012087 | 14 | 9 |
| | 85 years | PCT012088 | 14 | 9 |
| | 86 years | PCT012089 | 14 | 9 |
| | 87 years | PCT012090 | 14 | 9 |
| | 88 years | PCT012091 | 14 | 9 |
| | 89 years | PCT012092 | 14 | 9 |
| | 90 years | PCT012093 | 14 | 9 |
| | 91 years | PCT012094 | 14 | 9 |
| | 92 years | PCT012095 | 14 | 9 |
| | 93 years | PCT012096 | 14 | 9 |
| | 94 years | PCT012097 | 14 | 9 |
| | 95 years | PCT012098 | 14 | 9 |
| | 96 years | PCT012099 | 14 | 9 |
| | 97 years | PCT012100 | 14 | 9 |
| | 98 years | PCT012101 | 14 | 9 |
| | 99 years | PCT012102 | 14 | 9 |
| | 100 to 104 years | PCT012103 | 14 | 9 |
| | 105 to 109 years | PCT012104 | 14 | 9 |
| | 110 years and over Female: | PCT012105 | 14 | 9 |
| | | PCT012106 | 14 14 | 9 9 |
| | Under 1 year | PCT012107 PCT012108 | 14 | 9 |
| | 1 year 2 years | PCT012108 | 14 | 9 |
| | 3 years | PCT012110 | 14 | 9 |
| | 4 years | PCT012111 | 14 | 9 |
| | 5 years | PCT012111 | 14 | 9 |
| | 6 years | PCT012113 | 14 | 9 |
| | 7 years | PCT012114 | 14 | 9 |
| | 8 years | PCT012115 | 14 | 9 |
| | 9 years | PCT012116 | 14 | 9 |
| | 10 years | PCT012117 | 14 | 9 |
| | 11 years | PCT012118 | 14 | 9 |
| | 12 years | PCT012119 | 14 | 9 |
| | 13 years | PCT012120 | 14 | 9 |
| | 14 years | PCT012121 | 14 | 9 |
| | 15 years | PCT012122 | 14 | 9 |
| | 16 years | PCT012123 | 14 | 9 |
| | 17 years | PCT012124 | 14 | 9 |
| | 18 years | PCT012125 | 14 | 9 |
| | 19 years | PCT012126 | 14 | 9 |
| | 20 years | PCT012127 | 14 | 9 |
| | 21 years | PCT012128 | 14 | 9 |
| | 22 years | PCT012129 | 14 | 9 |
| | 23 years | PCT012130 | 14 | 9 |
| | 24 years | PCT012131 | 14 | 9 |

7–116 Data Dictionary

| Table number | Table contents | Data dictionary reference name | Seg- ment | Max size |
|-----------------|-------------------------------|---|--------------|-------------|
| PCT12. | SEX BY AGE [209] —Con. | | | |
| | Total—Con. | | | |
| | Female—Con. | | | |
| | 25 years | PCT012132 | 14 | 9 |
| | 26 years | PCT012133 | 14 | 9 |
| | 27 years | PCT012134 | 14 | 9 |
| | 28 years | PCT012135 | 14 | 9 |
| | 29 years | PCT012136 | 14 | 9 |
| | 30 years | PCT012137 | 14 | 9 |
| | 31 years | PCT012138 | 14 | 9 |
| | 32 years | PCT012139 | 14 | 9 |
| | 33 years | PCT012140 | 14 | 9 |
| | 34 years | PCT012141 | 14 | 9 |
| | 35 years | PCT012142 | 14 | 9 |
| | 36 years | PCT012143 | 14 | 9 |
| | 37 years | PCT012144 | 14 | 9 |
| | 38 years | PCT012145 | 14 | 9 |
| | 39 years | PCT012146 | 14 | 9 |
| | 40 years | PCT012147 | 14 | 9 |
| | 41 years | PCT012148 | 14 | 9 |
| | 42 years | PCT012149 | 14 | 9 |
| | 43 years | PCT012150 | 14 | 9 |
| | 44 years | PCT012151 | 14 | 9 |
| | 45 years | PCT012152 | 14 | 9 |
| | 46 years | PCT012153 | 14 | 9 |
| | 47 years | PCT012154 | 14 | 9 |
| | 48 years | PCT012155 | 14 | 9 |
| | 49 years | PCT012156 | 14 | 9 |
| | 50 years | PCT012157 | 14 | 9 |
| | 51 years | PCT012158 | 14 | 9 |
| | 52 years | PCT012159 | 14 | 9 |
| | 53 years | PCT012160 | 14 | 9 |
| | 54 years | PCT012161 | 14 | 9 |
| | 55 years | PCT012162 | 14 | 9 |
| | 56 years | PCT012163 | 14 | 9 |
| | 57 years | PCT012164 | 14 | 9 |
| | 58 years | PCT012165 | 14 | 9 |
| | 59 years | PCT012166 | 14 | 9 |
| | 60 years | PCT012167 | 14 | 9 |
| | 61 years | PCT012168 | 14 | 9 |
| | 62 years | PCT012169 | 14 | 9 |
| | 63 years | PCT012170 | 14 | 9 |
| | 64 years | PCT012171 | 14 | 9 |
| | 65 years | PCT012172 | 14 | 9 |
| | 66 years | PCT012173 | 14 | 9 |
| | 67 years | PCT012174 | 14 | 9 |
| | 68 years | PCT012175 | 14 | 9 |
| | 69 years | PCT012176 | 14 | 9 |
| | 70 years | PCT012177 | 14 | 9 |

| | | Data | | |
|---------|--|------------------------|----------|--------|
| Table | Table contents | dictionary | | |
| number | Table contents | reference | Seg- | Max |
| | | name | ment | size |
| PCT12. | SEX BY AGE [209] —Con. | | | |
| | Total—Con. | | | |
| | Female—Con. | | | |
| | 71 years | PCT012178 | 14 | 9 |
| | 72 years | PCT012179 | 14 | 9 |
| | 73 years | PCT012180 | 14 | 9 |
| | 74 years | PCT012181 | 14 | 9 |
| | 75 years | PCT012182 | 14 | 9 |
| | 76 years | PCT012183 | 14 | 9 |
| | 77 years | PCT012184 | 14 | 9 |
| | 78 years | PCT012185 | 14 | 9 |
| | 79 years | PCT012186 | 14 | 9 |
| | 80 years | PCT012187 | 14 | 9 |
| | 81 years | PCT012188 | 14 | 9 |
| | 82 years | PCT012189 | 14 | 9 |
| | 83 years | PCT012190 | 14 | 9 |
| | 84 years | PCT012191 | 14 | 9 |
| | 85 years | PCT012191 | 14 | 9 |
| | 86 years | PCT012193 | 14 | 9 |
| | 87 years | PCT012194 | 14 | 9 |
| | 88 years | PCT012195 | 14 | 9 |
| | 89 years | PCT012196 | 14 | 9 |
| | 90 years | PCT012197 | 14 | 9 |
| | 91 years | PCT012198 | 14 | 9 |
| | 92 years | PCT012199 | 14 | 9 |
| | 93 years | PCT012199 | 14 | 9 |
| | 94 years | PCT012201 | 14 | 9 |
| | 95 years | PCT012201 | 14 | 9 |
| | | PCT012202 | 14 | 9 |
| | 96 years | PCT012204 | 14 | 9 |
| | 97 years | PCT012204 | 14 | 9 |
| | 98 years | | | |
| | 99 years | PCT012206 PCT012207 | 14 14 | 9 |
| | 100 to 104 years | PCT012207 | 14 | 9 9 |
| | 105 to 109 years 110 years and over | PCT012208 | 14 | 9 |
| | 110 years and over | 1012203 | 17 | 9 |
| File 15 | File Linking Fields (comma delimited) | | | |
| | | Data dictionary | | |
| | Field name | reference | MAX | Data |
| | | name | size | type |
| | ntification | FILEID | 6 | A/N |
| | SAbbreviation (USPS) | STUSAB | 2 | A /N |
| | eristic Iteration | CHARITER | 3 | A/N |
| | eristic Iteration File Sequence Number | CIFSN | 2 7 | A/N |
| Logical | Record Number | LOGRECNO | / | N |

7–118 Data Dictionary

| Table number | Table contents | Data dictionary reference name | Seg- ment | Max size |
|-----------------|--|---|--------------|-------------|
| DCT12 | SEV BY ACE IAOI | | <u> </u> | |
| PCT13. | SEX BY AGE [49] | | | |
| | Universe: Population in households | DCT012001 | 1.5 | 0 |
| | Total: | PCT013001 | 15 | 9 |
| | Male: | PCT013002 | 15 | 9 |
| | Under 5 years | PCT013003 | 15 | 9 |
| | 5 to 9 years | PCT013004 | 15 | 9 |
| | 10 to 14 years | PCT013005 | 15 | 9 |
| | 15 to 17 years | PCT013006 | 15 | 9 |
| | 18 and 19 years | PCT013007 | 15 | 9 |
| | 20 years | PCT013008 | 15 | 9 |
| | 21 years | PCT013009 | 15 | 9 |
| | 22 to 24 years | PCT013010 | 15 | 9 |
| | 25 to 29 years | PCT013011 | 15 | 9 |
| | 30 to 34 years | PCT013012 | 15 | 9 |
| | 35 to 39 years | PCT013013 | 15 | 9 |
| | 40 to 44 years | PCT013014 | 15 | 9 |
| | 45 to 49 years | PCT013015 | 15 | 9 |
| | 50 to 54 years | PCT013016 | 15 | 9 |
| | 55 to 59 years | PCT013017 | 15 | 9 |
| | 60 and 61 years | PCT013018 | 15 | 9 |
| | 62 to 64 years | PCT013019 | 15 | 9 |
| | 65 and 66 years | PCT013020 | 15 | 9 |
| | 67 to 69 years | PCT013021 | 15 | 9 |
| | 70 to 74 years | PCT013022 | 15 | 9 |
| | 75 to 79 years | PCT013023 | 15 | 9 |
| | 80 to 84 years | PCT013024 | 15 | 9 |
| | 85 years and over | PCT013025 | 15 | 9 |
| | Female: | PCT013026 | 15 | 9 |
| | Under 5 years | PCT013027 | 15 | 9 |
| | 5 to 9 years | PCT013028 | 15 | 9 |
| | 10 to 14 years | PCT013029 | 15 | 9 |
| | 15 to 17 years | PCT013030 | 15 | 9 |
| | 18 and 19 years | PCT013030 | 15 | 9 |
| | 20 years | PCT013031 | 15 | 9 |
| | 21 years | PCT013032 PCT013033 | 15 | 9 |
| | The state of the s | PCT013033 | 15 | 9 |
| | 22 to 24 years | | | |
| | 25 to 29 years | PCT013035 | 15 | 9 |
| | 30 to 34 years | PCT013036 | 15 | 9 |
| | 35 to 39 years | PCT013037 | 15 | 9 |
| | 40 to 44 years | PCT013038 | 15 | 9 |
| | 45 to 49 years | PCT013039 | 15 | 9 |
| | 50 to 54 years | PCT013040 | 15 | 9 |
| | 55 to 59 years | PCT013041 | 15 | 9 |
| | 60 and 61 years | PCT013042 | 15 | 9 |
| | 62 to 64 years | PCT013043 | 15 | 9 |
| | 65 and 66 years | PCT013044 | 15 | 9 |
| | 67 to 69 years | PCT013045 | 15 | 9 |
| | | | | |

| Table number | Table contents | Data dictionary reference name | Seg- ment | Max size |
|-----------------|---|---|----------------|------------------|
| PCT13 | SEX BY AGE [49]—Con. | | | |
| reirs. | Total—Con. | | | |
| | Female—Con. | | | |
| | 70 to 74 years | PCT013046 | 15 | 9 |
| | 75 to 79 years | PCT013047 | 15 | 9 |
| | 80 to 84 years | PCT013048 | 15 | 9 |
| | 85 years and over | PCT013049 | 15 | 9 |
| PCT14. | UNMARRIED-PARTNER HOUSEHOLDS BY SEX OF | | | |
| FC114. | PARTNERS [7] | | | |
| | Universe: Households | | | |
| | Total: | PCT014001 | 15 | 9 |
| | Unmarried-partner households: | PCT014002 | 15 | 9 |
| | Male householder and male partner | PCT014003 | 15 | 9 |
| | Male householder and female partner | PCT014004 | 15 | 9 |
| | Female householder and female partner | PCT014005 | 15 | 9 |
| | Female householder and male partner | PCT014006 | 15 | 9 |
| | All other households | PCT014007 | 15 | 9 |
| PCT15. | NONRELATIVES BY HOUSEHOLD TYPE [13] | | | |
| | Universe: Nonrelatives | | | |
| | Total: | PCT015001 | 15 | 9 |
| | In family households: | PCT015002 | 15 | 9 |
| | Roomer or boarder | PCT015003 | 15 | 9 |
| | Housemate or roommate | PCT015004 | 15 | 9 |
| | Unmarried partner | PCT015005 | 15 | 9 |
| | Foster child | PCT015006 | 15 | 9 |
| | Other nonrelatives | PCT015007 | 15 | 9 |
| | In nonfamily households: | PCT015008 | 15 | 9 |
| | Roomer or boarder | PCT015009 | 15 | 9 |
| | Housemate or roommate | PCT015010 | 15 | 9 |
| | Unmarried partner | PCT015011 | 15 | 9 |
| | Foster child | PCT015012 | 15 | 9 |
| | Other nonrelatives | PCT015013 | 15 | 9 |
| PCT16. | GROUP QUARTERS POPULATION BY GROUP | | | |
| | QUARTERS TYPE [52] | | | |
| | Universe: Population in group quarters | | | |
| | Total: | PCT016001 | 15 | 9 |
| | Institutionalized population: | PCT016002 | 15 | 9 |
| | Correctional institutions: | PCT016003 | 15 | 9 |
| | Federal prisons and detention centers | PCT016004 | 15 | 9 |
| | | | 15 | 9 |
| | Halfway houses | PCT016005 | 13 | 3 |
| | Local jails and other confinement facilities | | | |
| | Local jails and other confinement facilities (including police lockups) | PCT016006 | 15 | 9 |
| | Local jails and other confinement facilities (including police lockups) Military disciplinary barracks | PCT016006 PCT016007 | 15 15 | 9 |
| | Local jails and other confinement facilities (including police lockups) Military disciplinary barracks State prisons | PCT016006 PCT016007 PCT016008 | 15 15 15 | 9 9 9 |
| | Local jails and other confinement facilities (including police lockups) Military disciplinary barracks | PCT016006 PCT016007 | 15 15 | 9 9 9 9 |

7–120 Data Dictionary

| Table number | Table contents | Data dictionary reference name | Seg- ment | Max size |
|-----------------|--|---|--------------|-------------|
| PCT16. | GROUP QUARTERS POPULATION BY GROUP | | | |
| PCTTO. | QUARTERS TYPE [52]—Con. | | | |
| | Total—Con. | | | |
| | Institutionalized population—Con. | | | |
| | Hospitals/wards, hospices, and schools for the | | | |
| | handicapped: | PCT016011 | 15 | 9 |
| | Hospitals/wards and hospices for chronically ill: | PCT016012 | 15 | 9 |
| | Hospices or homes for chronically ill | PCT016013 | 15 | 9 |
| | Military hospitals or wards for chronically ill | PCT016014 | 15 | 9 |
| | Other hospitals or wards for chronically ill | PCT016015 | 15 | 9 |
| | Hospitals or wards for drug/alcohol abuse | PCT016016 | 15 | 9 |
| | Mental (Psychiatric) hospitals or wards | PCT016017 | 15 | 9 |
| | Schools, hospitals, or wards for the mentally | | | |
| | retarded | PCT016018 | 15 | 9 |
| | Schools, hospitals, or wards for the physically | | | |
| | handicapped: | PCT016019 | 15 | 9 |
| | Institutions for the deaf | PCT016020 | 15 | 9 |
| | Institutions for the blind | PCT016021 | 15 | 9 |
| | Orthopedic wards and institutions for the | | | |
| | physically handicapped | PCT016022 | 15 | 9 |
| | Wards in general hospitals for patients who have | | | |
| | no usual home elsewhere | PCT016023 | 15 | 9 |
| | Wards in military hospitals for patients who | | | |
| | have no usual home elsewhere | PCT016024 | 15 | 9 |
| | Juvenile institutions: | PCT016025 | 15 | 9 |
| | Long-term care: | PCT016026 | 15 | 9 |
| | Homes for abused, dependent, and neglected | | | |
| | children | PCT016027 | 15 | 9 |
| | Residential treatment centers for emotionally | | | |
| | disturbed children | PCT016028 | 15 | 9 |
| | Training schools for juvenile delinquents | PCT016029 | 15 | 9 |
| | Short-term care, detention or diagnostic centers | | | |
| | for delinquent children | PCT016030 | 15 | 9 |
| | Type of juvenile institution unknown | PCT016031 | 15 | 9 |
| | Noninstitutionalized population: | PCT016032 | 15 | 9 |
| | College dormitories (includes college quarters off | DCT016033 | 1.5 | 0 |
| | campus) | PCT016033 | 15 | 9 |
| | Military quarters: | PCT016034 | 15 | 9 |
| | On base: | PCT016035 | 15 | 9 |
| | Barracks, unaccompanied personnel housing | | | |
| | (UPH), (Enlisted/Officer), and similar group | DCT016026 | 1.5 | 0 |
| | living quarters for military personnel Transient quarters for temporary residents | PCT016036 PCT016037 | 15 15 | 9 9 |
| | Military ships | PCT016037 | 15 | 9 |
| | Group homes: | PCT016038 | 15 | 9 |
| | Homes or halfway houses for drug/alcohol abuse | PCT016049 | 15 | 9 |
| | Homes for the mentally ill | PCT016040 | 15 | 9 |
| | Homes for the mentally retarded | PCT016041 | 15 | 9 |
| | Homes for the physically handicapped | PCT016042 | 15 | 9 |
| | Other group homes | PCT016043 | 15 | 9 |
| | other group nomes | 10101044 | 1 3 | 9 |

| Table number | Table contents | Data dictionary reference name | Seg- ment | Max size |
|-----------------|---|---|--------------|-------------|
| PCT16. | GROUP QUARTERS POPULATION BY GROUP | | | |
| | QUARTERS TYPE [52]—Con. | | | |
| | Total—Con. | | | |
| | Institutionalized population—Con. Religious group quarters | PCT016045 | 15 | 9 |
| | Dormitories: | PCT016043 | 15 | 9 |
| | Agriculture workers' dormitories on farms | PCT016047 | 15 | 9 |
| | Job Corps and vocational training facilities | PCT016048 | 15 | 9 |
| | Other workers' dormitories | PCT016049 | 15 | 9 |
| | Crews of maritime vessels | PCT016050 | 15 | 9 |
| | Other nonhousehold living situations | PCT016051 | 15 | 9 |
| | Other noninstitutional group quarters | PCT016052 | 15 | 9 |
| PCT17. | GROUP QUARTERS POPULATION BY SEX BY AGE BY GROUP QUARTERS TYPE [75] | | | |
| | Universe: Population in group quarters | | | |
| | Total: | PCT017001 | 15 | 9 |
| | Male: | PCT017002 | 15 | 9 |
| | Under 18 years: | PCT017003 | 15 | 9 |
| | Institutionalized population: | PCT017004 | 15 | 9 |
| | Correctional institutions | PCT017005 | 15 | 9 |
| | Nursing homes | PCT017006 | 15 | 9 |
| | Hospitals/wards and hospices for chronically ill | PCT017007 | 15 | 9 |
| | Mental (Psychiatric) hospitals or wards | PCT017007 | 15 | 9 |
| | Juvenile institutions | PCT017009 | 15 | 9 |
| | Other institutions | PCT017010 | 15 | 9 |
| | Noninstitutionalized population: | PCT017011 | 15 | 9 |
| | College dormitories (includes college quarters | | | |
| | off campus) | PCT017012 | 15 | 9 |
| | Military quarters | PCT017013 | 15 | 9 |
| | Other noninstitutional group quarters | PCT017014 | 15 | 9 |
| | 18 to 64 years: | PCT017015 | 15 | 9 |
| | Institutionalized population: | PCT017016 | 15 | 9 |
| | Correctional institutions | PCT017017 | 15 | 9 |
| | Nursing homes | PCT017018 | 15 | 9 |
| | Hospitals/wards and hospices for chronically | | | |
| | ill | PCT017019 | 15 | 9 |
| | Mental (Psychiatric) hospitals or wards | PCT017020 | 15 | 9 |
| | Juvenile institutions | PCT017021 | 15 | 9 |
| | Other institutions | PCT017022 | 15 | 9 |
| | Noninstitutionalized population: College dormitories (includes college quarters | PCT017023 | 15 | 9 |
| | off campus) | PCT017024 | 15 | 9 |
| | Military quarters | PCT017025 | 15 | 9 |
| | Other noninstitutional group quarters | PCT017026 | 15 | 9 |

7–122 Data Dictionary

| Table number | Table contents | Data dictionary reference name | Seg- ment | Max size |
|-----------------|--|---|--------------|-------------|
| PCT17. | GROUP QUARTERS POPULATION BY SEX BY AGE | | | |
| | BY GROUP QUARTERS TYPE [75]—Con. | | | |
| | Total—Con. | | | |
| | Male—Con. | DCT01-00- | | |
| | 65 years and over: | PCT017027 | 15 | 9 |
| | Institutionalized population: | PCT017028 | 15 | 9 |
| | Correctional institutions | PCT017029 | 15 | 9 |
| | Nursing homes | PCT017030 | 15 | 9 |
| | Hospitals/wards and hospices for chronically | DCT01-001 | | |
| | ill | PCT017031 | 15 | 9 |
| | Mental (Psychiatric) hospitals or wards | PCT017032 | 15 | 9 |
| | Juvenile institutions | PCT017033 | 15 | 9 |
| | Other institutions | PCT017034 | 15 | 9 |
| | Noninstitutionalized population: | PCT017035 | 15 | 9 |
| | College dormitories (includes college quarters | | | _ |
| | off campus) | PCT017036 | 15 | 9 |
| | Military quarters | PCT017037 | 15 | 9 |
| | Other noninstitutional group quarters | PCT017038 | 15 | 9 |
| | Female: | PCT017039 | 15 | 9 |
| | Under 18 years: | PCT017040 | 15 | 9 |
| | Institutionalized population: | PCT017041 | 15 | 9 |
| | Correctional institutions | PCT017042 | 15 | 9 |
| | Nursing homes | PCT017043 | 15 | 9 |
| | Hospitals/wards and hospices for chronically | | | |
| | ill | PCT017044 | 15 | 9 |
| | Mental (Psychiatric) hospitals or wards | PCT017045 | 15 | 9 |
| | Juvenile institutions | PCT017046 | 15 | 9 |
| | Other institutions | PCT017047 | 15 | 9 |
| | Noninstitutionalized population: | PCT017048 | 15 | 9 |
| | College dormitories (includes college quarters | | | |
| | off campus) | PCT017049 | 15 | 9 |
| | Military quarters | PCT017050 | 15 | 9 |
| | Other noninstitutional group quarters | PCT017051 | 15 | 9 |
| | 18 to 64 years: | PCT017052 | 15 | 9 |
| | Institutionalized population: | PCT017053 | 15 | 9 |
| | Correctional institutions | PCT017054 | 15 | 9 |
| | Nursing homes | PCT017055 | 15 | 9 |
| | Hospitals/wards and hospices for chronically | | | |
| | ill | PCT017056 | 15 | 9 |
| | Mental (Psychiatric) hospitals or wards | PCT017057 | 15 | 9 |
| | Juvenile institutions | PCT017058 | 15 | 9 |
| | Other institutions | PCT017059 | 15 | 9 |
| | Noninstitutionalized population: | PCT017060 | 15 | 9 |
| | College dormitories (includes college quarters | | | |
| | off campus) | PCT017061 | 15 | 9 |
| | Military quarters | PCT017062 | 15 | 9 |
| | Other noninstitutional group quarters | PCT017063 | 15 | 9 |

| Table number | Table contents | Data dictionary reference name | Seg- ment | Max size |
|-----------------|--|---|--------------|--------------|
| PCT17. | GROUP QUARTERS POPULATION BY SEX BY AGE BY GROUP QUARTERS TYPE [75]—Con. | | | |
| | Total—Con. Female—Con. | | | |
| | 65 years and over: | PCT017064 | 15 | 9 |
| | Institutionalized population: | PCT017065 | 15 | 9 |
| | Correctional institutions | PCT017066 | 15 | 9 |
| | Nursing homes | PCT017067 | 15 | 9 |
| | Hospitals/wards and hospices for chronically ill | | 15 | 0 |
| | • | PCT017068 PCT017069 | 15 15 | 9 9 |
| | Mental (Psychiatric) hospitals or wards Juvenile institutions | PCT017009 | 15 | 9 |
| | Other institutions | PCT017070 | 15 | 9 |
| | Noninstitutionalized population: | PCT017071 | 15 | 9 |
| | College dormitories (includes college quarters | 101017072 | | 3 |
| | off campus) | PCT017073 | 15 | 9 |
| | Military quarters | PCT017074 | 15 | 9 |
| | Other noninstitutional group quarters | PCT017075 | 15 | 9 |
| File 16 | File Linking Fields (comma delimited) | | | |
| | Field name | Data dictionary reference name | MAX size | Data type |
| File Iden | tification | FILEID | 6 | A/N |
| State/U. | SAbbreviation (USPS) | STUSAB | 2 | Α |
| | eristic Iteration | CHARITER | 3 | A/N |
| | eristic Iteration File Sequence Number Record Number | CIFSN LOGRECNO | 2 7 | A/N N |
| | SEX BY AGE (WHITE ALONE) [209] | | | |
| | Universe: People who are White alone | | | |
| | Total: | PCT012A001 | 16 | 9 |
| | Male: | PCT012A002 | 16 | 9 |
| | Under 1 year 1 year | PCT012A003 PCT012A004 | 16 16 | 9 9 |
| | 2 years | PCT012A004 PCT012A005 | 16 | 9 |
| | 3 years | PCT012A005 | 16 | 9 |
| | 4 years | PCT012A007 | 16 | 9 |
| | 5 years | PCT012A008 | 16 | 9 |
| | 6 years | PCT012A009 | 16 | 9 |
| | 7 years | PCT012A010 | 16 | 9 |
| | 8 years | PCT012A011 | 16 | 9 |
| | 9 years | PCT012A012 | 16 | 9 |
| | 10 years | PCT012A013 | 16 | 9 |
| | 11 years | PCT012A014 | 16 | 9 |
| | 12 years | PCT012A015 | 16 | 9 |
| | 13 years 14 years | PCT012A016 PCT012A017 | 16 16 | 9 9 |
| | 15 years | PCT012A017 | 16 | 9 |

7–124 Data Dictionary

| Table number Table contents Data dictionary reference name Segment | | | | | |
|---|-------------|-----|-------------------------|--------------------------------------|----------|
| Total—Con. Male—Con. 16 years PCT012A019 16 17 years PCT012A020 16 18 years PCT012A021 16 19 years PCT012A022 16 20 years PCT012A023 16 21 years PCT012A023 16 22 years PCT012A024 16 23 years PCT012A025 16 24 years PCT012A026 16 25 years PCT012A027 16 25 years PCT012A027 16 25 years PCT012A028 16 26 years PCT012A028 16 27 years PCT012A028 16 28 years PCT012A030 16 29 years PCT012A031 16 29 years PCT012A031 16 30 years PCT012A031 16 33 years PCT012A033 16 33 years PCT012A033 16 33 years PCT012A033 16 33 years PCT012A034 16 33 years PCT012A035 16 33 years PCT012A035 16 33 years PCT012A036 16 34 years PCT012A036 16 35 years PCT012A037 16 36 years PCT012A038 16 37 years PCT012A038 16 38 years PCT012A038 16 39 years PCT012A034 16 40 years PCT012A040 16 41 years PCT012A040 16 42 years PCT012A041 16 43 years PCT012A044 16 44 years PCT012A044 16 45 years PCT012A044 16 46 years PCT012A046 16 47 years PCT012A046 16 48 years PCT012A046 16 49 years PCT012A046 16 49 years PCT012A047 16 45 years PCT012A048 16 46 years PCT012A049 16 47 years PCT012A046 16 48 years PCT012A047 16 49 years PCT012A049 16 49 years PCT012A049 16 40 years PCT012A046 16 41 years PCT012A046 16 42 years PCT012A047 16 43 years PCT012A046 16 44 years PCT012A046 16 45 years PCT012A047 16 46 years PCT012A049 16 47 years PCT012A049 16 48 years PCT012A049 16 49 years PCT012A049 16 40 years PCT012A049 16 41 years PCT012A049 16 42 years PCT012A049 16 43 years PCT012A049 16 44 years PCT012A049 16 45 years PCT012A049 16 46 years PCT012A049 16 47 years PCT012A049 16 48 years PCT012A049 16 49 years PCT012A049 16 49 years PCT012A050 16 48 years PCT012A050 16 48 years PCT012A050 16 50 years PCT012A050 16 51 years PCT012A050 16 52 years PCT012A050 16 53 years PCT012A050 16 54 years PCT012A050 16 55 years PCT012A050 16 | Max size | - 1 | dictionary reference | Table contents | I |
| Total—Con. Male—Con. 16 years 17 years PCT012A020 16 18 years PCT012A021 16 19 years PCT012A022 16 20 years PCT012A023 16 21 years PCT012A023 16 22 years PCT012A024 16 22 years PCT012A025 16 23 years PCT012A025 16 24 years PCT012A026 16 25 years PCT012A027 16 25 years PCT012A027 16 27 years PCT012A028 16 27 years PCT012A028 16 28 years PCT012A030 16 29 years PCT012A031 16 29 years PCT012A031 16 30 years PCT012A033 16 31 years PCT012A033 16 33 years PCT012A033 16 33 years PCT012A033 16 33 years PCT012A034 16 32 years PCT012A035 16 33 years PCT012A035 16 34 years PCT012A036 16 35 years PCT012A037 16 36 years PCT012A038 16 37 years PCT012A038 16 37 years PCT012A039 16 37 years PCT012A034 16 38 years PCT012A038 16 37 years PCT012A037 16 38 years PCT012A038 16 40 years PCT012A040 16 38 years PCT012A040 16 40 years PCT012A041 16 40 years PCT012A044 16 41 years PCT012A044 16 42 years PCT012A044 16 43 years PCT012A046 16 44 years PCT012A047 16 45 years PCT012A048 16 46 years PCT012A049 16 47 years PCT012A046 16 48 years PCT012A047 16 49 years PCT012A048 16 49 years PCT012A049 16 47 years PCT012A049 16 48 years PCT012A040 16 49 years PCT012A045 16 49 years PCT012A050 16 50 years PCT012A055 16 51 years PCT012A056 16 52 years PCT012A056 16 53 years PCT012A059 16 | | | • | SEV DV ACE (WILLITE ALONE) [200] Con | DCT12A |
| Male—Con. 16 years PCT012A019 16 17 years PCT012A020 16 18 years PCT012A021 16 19 years PCT012A022 16 20 years PCT012A023 16 21 years PCT012A024 16 22 years PCT012A025 16 23 years PCT012A026 16 24 years PCT012A027 16 25 years PCT012A028 16 26 years PCT012A028 16 26 years PCT012A029 16 26 years PCT012A030 16 28 years PCT012A031 16 29 years PCT012A031 16 29 years PCT012A031 16 30 years PCT012A033 16 31 years PCT012A034 16 32 years PCT012A033 16 33 years PCT012A035 16 34 years PCT012A037 16 35 years PCT012A038 | | | | | |
| 16 years | | | | | |
| 17 years | 9 | 16 | PCT012A019 | | |
| 18 years | 9 | | | · | |
| 19 years | 9 | | | | |
| 20 years 21 years 21 years 22 years 22 years 32 years 45 PCT012A024 16 22 years 46 PCT012A025 16 23 years 56 years 57 PCT012A026 16 24 years 58 PCT012A027 16 25 years 69 PCT012A028 16 26 years 70 PCT012A028 16 26 years 70 PCT012A030 16 28 years 70 PCT012A031 16 29 years 70 PCT012A031 16 30 years 70 PCT012A032 16 31 years 70 PCT012A033 16 32 years 70 PCT012A034 16 33 years 70 PCT012A035 16 34 years 70 PCT012A036 16 34 years 70 PCT012A037 16 35 years 70 PCT012A037 16 36 years 70 PCT012A038 16 37 years 70 PCT012A038 16 38 years 70 PCT012A040 16 38 years 70 PCT012A040 16 38 years 70 PCT012A041 16 39 years 70 PCT012A041 16 40 years 70 PCT012A043 16 41 years 70 PCT012A044 16 42 years 70 PCT012A044 16 44 years 70 PCT012A046 45 years 70 PCT012A046 16 44 years 70 PCT012A047 16 45 years 70 PCT012A046 16 46 years 70 PCT012A047 16 47 years 70 PCT012A049 16 48 years 70 PCT012A040 16 49 years 70 PCT012A046 16 49 years 70 PCT012A046 16 49 years 70 PCT012A046 16 49 years 70 PCT012A047 16 49 years 70 PCT012A046 16 49 years 70 PCT012A046 16 49 years 70 PCT012A046 16 49 years 70 PCT012A047 16 49 years 70 PCT012A050 16 50 years 70 PCT012A051 16 50 years 70 PCT012A055 16 51 years 70 PCT012A055 16 52 years 70 PCT012A056 16 54 years 70 PCT012A058 16 56 years 70 PCT012A059 16 | 9 | | | · | |
| 21 years | 9 | | | | |
| 22 years PCT012A025 16 23 years PCT012A026 16 24 years PCT012A027 16 25 years PCT012A028 16 26 years PCT012A029 16 27 years PCT012A030 16 28 years PCT012A031 16 29 years PCT012A032 16 30 years PCT012A033 16 31 years PCT012A033 16 32 years PCT012A034 16 33 years PCT012A035 16 34 years PCT012A036 16 35 years PCT012A037 16 36 years PCT012A038 16 37 years PCT012A038 16 37 years PCT012A039 16 38 years PCT012A039 16 39 years PCT012A040 16 39 years PCT012A041 16 40 years PCT012A042 16 41 years PCT012A043 16 42 years PCT012A044 16 43 years | 9 | | | | |
| 24 years | 9 | 16 | PCT012A025 | | |
| 25 years PCT012A028 16 26 years PCT012A029 16 27 years PCT012A030 16 28 years PCT012A031 16 29 years PCT012A032 16 30 years PCT012A033 16 31 years PCT012A034 16 32 years PCT012A035 16 33 years PCT012A035 16 34 years PCT012A036 16 35 years PCT012A037 16 36 years PCT012A038 16 37 years PCT012A039 16 38 years PCT012A039 16 39 years PCT012A040 16 38 years PCT012A041 16 39 years PCT012A041 16 40 years PCT012A042 16 41 years PCT012A043 16 42 years PCT012A044 16 42 years PCT012A045 16 43 years PCT012A045 16 44 years PCT012A046 16 45 years PCT012A047 16 46 years PCT012A048 16 47 years PCT012A049 16 48 years PCT012A049 16 49 years PCT012A049 16 49 years PCT012A049 16 49 years PCT012A049 16 50 years PCT012A050 16 51 years PCT012A051 16 51 years PCT012A053 16 51 years PCT012A055 16 53 years PCT012A055 16 54 years PCT012A057 16 55 years PCT012A058 16 | 9 | 16 | PCT012A026 | 23 years | |
| 26 years PCT012A029 16 27 years PCT012A030 16 28 years PCT012A031 16 29 years PCT012A032 16 30 years PCT012A033 16 31 years PCT012A033 16 32 years PCT012A034 16 32 years PCT012A035 16 33 years PCT012A035 16 34 years PCT012A036 16 35 years PCT012A037 16 36 years PCT012A039 16 37 years PCT012A039 16 38 years PCT012A040 16 38 years PCT012A040 16 39 years PCT012A040 16 40 years PCT012A041 16 40 years PCT012A042 16 41 years PCT012A043 16 42 years PCT012A044 16 42 years PCT012A044 16 43 years PCT012A045 16 44 years PCT012A046 16 45 years PCT012A047 16 46 years PCT012A047 16 47 years PCT012A049 16 48 years PCT012A049 16 49 years PCT012A049 16 49 years PCT012A049 16 50 years PCT012A050 16 51 years PCT012A050 16 51 years PCT012A051 16 52 years PCT012A055 16 53 years PCT012A055 16 54 years PCT012A056 16 55 years PCT012A057 16 55 years PCT012A058 16 | 9 | 16 | PCT012A027 | 24 years | |
| 27 years PCT012A030 16 28 years PCT012A031 16 29 years PCT012A032 16 30 years PCT012A033 16 31 years PCT012A034 16 32 years PCT012A035 16 33 years PCT012A036 16 34 years PCT012A037 16 35 years PCT012A038 16 36 years PCT012A039 16 37 years PCT012A040 16 38 years PCT012A040 16 39 years PCT012A041 16 40 years PCT012A042 16 40 years PCT012A044 16 41 years PCT012A044 16 42 years PCT012A045 16 43 years PCT012A046 16 44 years PCT012A047 16 45 years PCT012A050 16 46 years PCT012A050 16 49 years PCT012A051 16 49 years PCT012A053 16 50 years | 9 | 16 | PCT012A028 | 25 years | |
| 28 years PCT012A031 16 29 years PCT012A032 16 30 years PCT012A033 16 31 years PCT012A034 16 32 years PCT012A035 16 33 years PCT012A036 16 34 years PCT012A037 16 35 years PCT012A038 16 36 years PCT012A039 16 37 years PCT012A040 16 38 years PCT012A041 16 39 years PCT012A041 16 40 years PCT012A042 16 40 years PCT012A043 16 41 years PCT012A044 16 42 years PCT012A045 16 43 years PCT012A045 16 44 years PCT012A046 16 45 years PCT012A048 16 46 years PCT012A051 16 47 years PCT012A051 16 49 years PCT012A053 16 50 years PCT012A055 16 51 years | 9 | 16 | PCT012A029 | 26 years | |
| 29 years PCT012A032 16 30 years PCT012A033 16 31 years PCT012A034 16 32 years PCT012A035 16 33 years PCT012A036 16 34 years PCT012A037 16 35 years PCT012A038 16 36 years PCT012A039 16 37 years PCT012A040 16 38 years PCT012A041 16 39 years PCT012A041 16 40 years PCT012A042 16 41 years PCT012A043 16 42 years PCT012A044 16 43 years PCT012A045 16 44 years PCT012A046 16 45 years PCT012A047 16 46 years PCT012A048 16 47 years PCT012A049 16 48 years PCT012A050 16 48 years PCT012A051 16 50 years PCT012A053 16 51 years PCT012A056 16 52 years | 9 | 16 | PCT012A030 | 27 years | |
| 30 years PCT012A033 16 31 years PCT012A034 16 32 years PCT012A035 16 33 years PCT012A036 16 34 years PCT012A037 16 35 years PCT012A037 16 36 years PCT012A038 16 37 years PCT012A040 16 38 years PCT012A040 16 39 years PCT012A041 16 39 years PCT012A042 16 40 years PCT012A043 16 41 years PCT012A044 16 42 years PCT012A044 16 43 years PCT012A045 16 43 years PCT012A045 16 44 years PCT012A046 16 45 years PCT012A046 16 46 years PCT012A047 16 47 years PCT012A048 16 46 years PCT012A049 16 47 years PCT012A049 16 47 years PCT012A050 16 48 years PCT012A050 16 50 years PCT012A051 16 51 years PCT012A052 16 52 years PCT012A053 16 53 years PCT012A055 16 53 years PCT012A056 16 54 years PCT012A056 16 55 years PCT012A057 16 55 years PCT012A057 16 55 years PCT012A058 16 56 years PCT012A058 16 | 9 | 16 | PCT012A031 | 28 years | |
| 31 years PCT012A034 16 32 years PCT012A035 16 33 years PCT012A036 16 34 years PCT012A037 16 35 years PCT012A038 16 36 years PCT012A039 16 37 years PCT012A040 16 38 years PCT012A041 16 39 years PCT012A042 16 40 years PCT012A042 16 41 years PCT012A044 16 42 years PCT012A045 16 43 years PCT012A046 16 44 years PCT012A046 16 45 years PCT012A047 16 46 years PCT012A048 16 47 years PCT012A048 16 48 years PCT012A049 16 47 years PCT012A049 16 48 years PCT012A050 16 49 years PCT012A050 16 50 years PCT012A051 16 51 years PCT012A050 16 52 years PCT012A050 16 53 years PCT012A050 16 54 years PCT012A050 16 55 years PCT012A050 16 57 years PCT012A050 16 58 years PCT012A050 16 59 years PCT012A050 16 | 9 | 16 | PCT012A032 | 29 years | |
| 32 years PCT012A035 16 33 years PCT012A036 16 34 years PCT012A037 16 35 years PCT012A038 16 36 years PCT012A039 16 37 years PCT012A040 16 38 years PCT012A041 16 39 years PCT012A042 16 40 years PCT012A043 16 41 years PCT012A044 16 42 years PCT012A045 16 43 years PCT012A046 16 44 years PCT012A046 16 45 years PCT012A047 16 46 years PCT012A048 16 46 years PCT012A049 16 47 years PCT012A049 16 48 years PCT012A050 16 48 years PCT012A050 16 50 years PCT012A051 16 52 years PCT012A053 16 53 years PCT012A055 16 53 years PCT012A055 16 53 years PCT012A056 16 54 years PCT012A057 16 55 years PCT012A057 16 55 years PCT012A058 16 56 years PCT012A058 16 | 9 | 16 | PCT012A033 | | |
| 33 years PCT012A036 16 34 years PCT012A037 16 35 years PCT012A038 16 36 years PCT012A039 16 37 years PCT012A040 16 38 years PCT012A041 16 39 years PCT012A042 16 40 years PCT012A043 16 41 years PCT012A044 16 42 years PCT012A045 16 43 years PCT012A045 16 44 years PCT012A046 16 45 years PCT012A047 16 46 years PCT012A048 16 47 years PCT012A049 16 48 years PCT012A050 16 49 years PCT012A051 16 50 years PCT012A051 16 51 years PCT012A053 16 51 years PCT012A054 16 52 years PCT012A055 16 53 years PCT012A056 16 54 years PCT012A056 16 55 years PCT012A057 16 55 years PCT012A057 16 55 years PCT012A058 16 56 years PCT012A058 16 | 9 | _ | | | |
| 34 years PCT012A037 16 35 years PCT012A038 16 36 years PCT012A039 16 37 years PCT012A040 16 38 years PCT012A041 16 39 years PCT012A042 16 40 years PCT012A043 16 41 years PCT012A044 16 42 years PCT012A045 16 43 years PCT012A046 16 44 years PCT012A047 16 45 years PCT012A047 16 46 years PCT012A049 16 47 years PCT012A049 16 47 years PCT012A050 16 48 years PCT012A051 16 50 years PCT012A051 16 51 years PCT012A053 16 51 years PCT012A053 16 52 years PCT012A055 16 53 years PCT012A055 16 53 years PCT012A056 16 54 years PCT012A057 16 55 years PCT012A057 16 55 years PCT012A058 16 56 years PCT012A058 16 | 9 | _ | | | |
| 35 years PCT012A038 16 36 years PCT012A039 16 37 years PCT012A040 16 38 years PCT012A041 16 39 years PCT012A042 16 40 years PCT012A043 16 41 years PCT012A044 16 42 years PCT012A045 16 43 years PCT012A045 16 44 years PCT012A047 16 45 years PCT012A047 16 46 years PCT012A048 16 47 years PCT012A049 16 47 years PCT012A050 16 48 years PCT012A051 16 49 years PCT012A051 16 50 years PCT012A053 16 51 years PCT012A054 16 52 years PCT012A055 16 53 years PCT012A055 16 53 years PCT012A056 16 54 years PCT012A056 16 55 years PCT012A057 16 55 years PCT012A057 16 55 years PCT012A058 16 56 years PCT012A058 16 | 9 | _ | | | |
| 36 years PCT012A039 16 37 years PCT012A040 16 38 years PCT012A041 16 39 years PCT012A042 16 40 years PCT012A043 16 41 years PCT012A044 16 42 years PCT012A045 16 43 years PCT012A046 16 44 years PCT012A047 16 45 years PCT012A048 16 46 years PCT012A049 16 47 years PCT012A050 16 48 years PCT012A051 16 49 years PCT012A051 16 50 years PCT012A053 16 51 years PCT012A053 16 52 years PCT012A055 16 53 years PCT012A055 16 54 years PCT012A056 16 55 years PCT012A058 16 56 years PCT012A059 16 | 9 | | | | |
| 37 years PCT012A040 16 38 years PCT012A041 16 39 years PCT012A042 16 40 years PCT012A043 16 41 years PCT012A044 16 42 years PCT012A045 16 43 years PCT012A046 16 44 years PCT012A047 16 45 years PCT012A048 16 46 years PCT012A049 16 47 years PCT012A050 16 48 years PCT012A051 16 49 years PCT012A051 16 50 years PCT012A053 16 51 years PCT012A054 16 52 years PCT012A055 16 53 years PCT012A056 16 54 years PCT012A057 16 55 years PCT012A058 16 56 years PCT012A059 16 | 9 | _ | | | |
| 38 years PCT012A041 16 39 years PCT012A042 16 40 years PCT012A043 16 41 years PCT012A044 16 42 years PCT012A045 16 43 years PCT012A046 16 44 years PCT012A047 16 45 years PCT012A048 16 46 years PCT012A049 16 47 years PCT012A050 16 48 years PCT012A051 16 49 years PCT012A051 16 50 years PCT012A053 16 51 years PCT012A053 16 52 years PCT012A055 16 53 years PCT012A056 16 54 years PCT012A057 16 55 years PCT012A058 16 56 years PCT012A059 16 | 9 | _ | | | |
| 39 years PCT012A042 16 40 years PCT012A043 16 41 years PCT012A044 16 42 years PCT012A045 16 43 years PCT012A046 16 44 years PCT012A047 16 45 years PCT012A048 16 46 years PCT012A049 16 47 years PCT012A050 16 48 years PCT012A051 16 49 years PCT012A051 16 50 years PCT012A053 16 51 years PCT012A053 16 52 years PCT012A055 16 53 years PCT012A056 16 54 years PCT012A057 16 55 years PCT012A058 16 56 years PCT012A059 16 | 9 | _ | | | |
| 40 years PCT012A043 16 41 years PCT012A044 16 42 years PCT012A045 16 43 years PCT012A046 16 44 years PCT012A047 16 45 years PCT012A048 16 46 years PCT012A049 16 47 years PCT012A050 16 48 years PCT012A051 16 49 years PCT012A051 16 50 years PCT012A052 16 51 years PCT012A053 16 51 years PCT012A054 16 52 years PCT012A055 16 53 years PCT012A056 16 54 years PCT012A057 16 55 years PCT012A057 16 55 years PCT012A058 16 56 years PCT012A058 16 | 9 | | | | |
| 41 years PCT012A044 16 42 years PCT012A045 16 43 years PCT012A046 16 44 years PCT012A047 16 45 years PCT012A048 16 46 years PCT012A049 16 47 years PCT012A050 16 48 years PCT012A051 16 49 years PCT012A052 16 50 years PCT012A053 16 51 years PCT012A054 16 52 years PCT012A055 16 53 years PCT012A056 16 54 years PCT012A057 16 55 years PCT012A058 16 56 years PCT012A059 16 | 9 | | | • | |
| 42 years PCT012A045 16 43 years PCT012A046 16 44 years PCT012A047 16 45 years PCT012A048 16 46 years PCT012A049 16 47 years PCT012A050 16 48 years PCT012A051 16 49 years PCT012A052 16 50 years PCT012A053 16 51 years PCT012A054 16 52 years PCT012A055 16 53 years PCT012A056 16 54 years PCT012A057 16 55 years PCT012A058 16 56 years PCT012A059 16 | 9 | _ | | · | |
| 43 years PCT012A046 16 44 years PCT012A047 16 45 years PCT012A048 16 46 years PCT012A049 16 47 years PCT012A050 16 48 years PCT012A051 16 49 years PCT012A052 16 50 years PCT012A053 16 51 years PCT012A054 16 52 years PCT012A055 16 53 years PCT012A056 16 54 years PCT012A057 16 55 years PCT012A058 16 56 years PCT012A059 16 | 9 | _ | | | |
| 44 years PCT012A047 16 45 years PCT012A048 16 46 years PCT012A049 16 47 years PCT012A050 16 48 years PCT012A051 16 49 years PCT012A052 16 50 years PCT012A053 16 51 years PCT012A054 16 52 years PCT012A055 16 53 years PCT012A056 16 54 years PCT012A057 16 55 years PCT012A058 16 56 years PCT012A059 16 | 9 | _ | | • | |
| 45 years PCT012A048 16 46 years PCT012A049 16 47 years PCT012A050 16 48 years PCT012A051 16 49 years PCT012A052 16 50 years PCT012A053 16 51 years PCT012A054 16 52 years PCT012A055 16 53 years PCT012A056 16 54 years PCT012A057 16 55 years PCT012A058 16 56 years PCT012A059 16 | 9 | | | • | |
| 46 years PCT012A049 16 47 years PCT012A050 16 48 years PCT012A051 16 49 years PCT012A052 16 50 years PCT012A053 16 51 years PCT012A054 16 52 years PCT012A055 16 53 years PCT012A056 16 54 years PCT012A057 16 55 years PCT012A058 16 56 years PCT012A059 16 | 9 | | | | |
| 47 years PCT012A050 16 48 years PCT012A051 16 49 years PCT012A052 16 50 years PCT012A053 16 51 years PCT012A054 16 52 years PCT012A055 16 53 years PCT012A056 16 54 years PCT012A057 16 55 years PCT012A058 16 56 years PCT012A059 16 | 9 | | | | |
| 48 years PCT012A051 16 49 years PCT012A052 16 50 years PCT012A053 16 51 years PCT012A054 16 52 years PCT012A055 16 53 years PCT012A056 16 54 years PCT012A057 16 55 years PCT012A058 16 56 years PCT012A059 16 | 9 9 | | | | |
| 49 years PCT012A052 16 50 years PCT012A053 16 51 years PCT012A054 16 52 years PCT012A055 16 53 years PCT012A056 16 54 years PCT012A057 16 55 years PCT012A058 16 56 years PCT012A059 16 | 9 | | | | |
| 50 years PCT012A053 16 51 years PCT012A054 16 52 years PCT012A055 16 53 years PCT012A056 16 54 years PCT012A057 16 55 years PCT012A058 16 56 years PCT012A059 16 | 9 | | | | |
| 51 years PCT012A054 16 52 years PCT012A055 16 53 years PCT012A056 16 54 years PCT012A057 16 55 years PCT012A058 16 56 years PCT012A059 16 | 9 | | | | |
| 52 years PCT012A055 16 53 years PCT012A056 16 54 years PCT012A057 16 55 years PCT012A058 16 56 years PCT012A059 16 | 9 | | | | |
| 53 years PCT012A056 16 54 years PCT012A057 16 55 years PCT012A058 16 56 years PCT012A059 16 | 9 | | | | |
| 54 years PCT012A057 16 55 years PCT012A058 16 56 years PCT012A059 16 | 9 | | | | |
| 55 years PCT012A058 16 56 years PCT012A059 16 | 9 | | | | |
| 56 years PCT012A059 16 | 9 | | | | |
| , | 9 | | | | |
| 5. jeuis 10 | 9 | | | | |
| 58 years PCT012A061 16 | 9 | | | | |
| 59 years PCT012A062 16 | 9 | | | | |
| 60 years PCT012A063 16 | 9 | | | | |
| 61 years PCT012A064 16 | 9 | | | | |

| Table number | Table contents | Data dictionary reference name | Seg- ment | Max size |
|-----------------|---------------------------------------|---|--------------|-------------|
| PCT12A | . SEX BY AGE (WHITE ALONE) [209]—Con. | | | |
| | Total—Con. | | | |
| | Male—Con. | | | |
| | 62 years | PCT012A065 | 16 | 9 |
| | 63 years | PCT012A066 | 16 | 9 |
| | 64 years | PCT012A067 | 16 | 9 |
| | 65 years | PCT012A068 | 16 | 9 |
| | 66 years | PCT012A069 | 16 | 9 |
| | 67 years | PCT012A070 | 16 | 9 |
| | 68 years | PCT012A071 | 16 | 9 |
| | 69 years | PCT012A072 | 16 | 9 |
| | 70 years | PCT012A073 | 16 | 9 |
| | 71 years | PCT012A074 | 16 | 9 |
| | 72 years | PCT012A075 | 16 | 9 |
| | 73 years | PCT012A076 | 16 | 9 |
| | 74 years | PCT012A077 | 16 | 9 |
| | 75 years | PCT012A078 | 16 | 9 |
| | 76 years | PCT012A079 | 16 | 9 |
| | 77 years | PCT012A080 | 16 | 9 |
| | 78 years | PCT012A081 | 16 | 9 |
| | 79 years | PCT012A082 | 16 | 9 |
| | 80 years | PCT012A083 | 16 | 9 |
| | 81 years | PCT012A084 | 16 | 9 |
| | 82 years | PCT012A085 | 16 | 9 |
| | 83 years | PCT012A086 | 16 | 9 |
| | 84 years | PCT012A087 | 16 | 9 |
| | 85 years | PCT012A088 | 16 | 9 |
| | 86 years | PCT012A089 | 16 | 9 |
| | 87 years | PCT012A090 | 16 | 9 |
| | 88 years | PCT012A091 | 16 | 9 |
| | 89 years | PCT012A092 | 16 | 9 |
| | 90 years | PCT012A093 | 16 | 9 |
| | 91 years | PCT012A094 | 16 | 9 |
| | 92 years | PCT012A095 | 16 | 9 |
| | 93 years | PCT012A096 | 16 | 9 |
| | 94 years | PCT012A097 | 16 | 9 |
| | 95 years | PCT012A098 | 16 | 9 |
| | 96 years | PCT012A099 | 16 | 9 |
| | 97 years | PCT012A100 | 16 | 9 |
| | 98 years | PCT012A101 | 16 | 9 |
| | 99 years | PCT012A102 | 16 | 9 |
| | 100 to 104 years | PCT012A103 | 16 | 9 |
| | 105 to 109 years | PCT012A104 | 16 | 9 |
| | 110 years and over | PCT012A105 | 16 | 9 |
| | Female: | PCT012A106 | 16 | 9 |
| | Under 1 year | PCT012A107 | 16 | 9 |
| | 1 year | PCT012A108 | 16 | 9 |
| | 2 years | PCT012A109 | 16 | 9 |
| | 3 years | PCT012A110 | 16 | 9 |

7–126 Data Dictionary

| Table number | Table contents | Data dictionary reference name | Seg- ment | Max size |
|-----------------|---------------------------------------|---|--------------|-------------|
| PCT12A | . SEX BY AGE (WHITE ALONE) [209]—Con. | | | |
| TCTTZA | Total—Con. | | | |
| | Female—Con. | | | |
| | 4 years | PCT012A111 | 16 | 9 |
| | 5 years | PCT012A112 | 16 | 9 |
| | 6 years | PCT012A113 | 16 | 9 |
| | 7 years | PCT012A114 | 16 | 9 |
| | 8 years | PCT012A115 | 16 | 9 |
| | 9 years | PCT012A116 | 16 | 9 |
| | 10 years | PCT012A117 | 16 | 9 |
| | 11 years | PCT012A118 | 16 | 9 |
| | 12 years | PCT012A119 | 16 | 9 |
| | 13 years | PCT012A120 | 16 | 9 |
| | 14 years | PCT012A121 | 16 | 9 |
| | 15 years | PCT012A122 | 16 | 9 |
| | 16 years | PCT012A123 | 16 | 9 |
| | 17 years | PCT012A124 | 16 | 9 |
| | 18 years | PCT012A125 | 16 | 9 |
| | 19 years | PCT012A126 | 16 | 9 |
| | 20 years | PCT012A127 | 16 | 9 |
| | 21 years | PCT012A128 PCT012A129 | 16 16 | 9 |
| | 22 years 23 years | PCT012A129 PCT012A130 | 16 | 9 9 |
| | 24 years | PCT012A131 | 16 | 9 |
| | 25 years | PCT012A131 | 16 | 9 |
| | 26 years | PCT012A133 | 16 | 9 |
| | 27 years | PCT012A134 | 16 | 9 |
| | 28 years | PCT012A135 | 16 | 9 |
| | 29 years | PCT012A136 | 16 | 9 |
| | 30 years | PCT012A137 | 16 | 9 |
| | 31 years | PCT012A138 | 16 | 9 |
| | 32 years | PCT012A139 | 16 | 9 |
| | 33 years | PCT012A140 | 16 | 9 |
| | 34 years | PCT012A141 | 16 | 9 |
| | 35 years | PCT012A142 | 16 | 9 |
| | 36 years | PCT012A143 | 16 | 9 |
| | 37 years | PCT012A144 | 16 | 9 |
| | 38 years | PCT012A145 | 16 | 9 |
| | 39 years | PCT012A146 | 16 | 9 |
| | 40 years | PCT012A147 | 16 | 9 |
| | 41 years | PCT012A148 | 16 | 9 |
| | 42 years | PCT012A149 | 16 | 9 |
| | 43 years | PCT012A150 | 16 | 9 |
| | 44 years | PCT012A151 | 16 | 9 |
| | 45 years | PCT012A152 | 16 | 9 |
| | 46 years | PCT012A153 | 16 | 9 |
| | 47 years | PCT012A154 | 16 | 9 |
| | 48 years | PCT012A155 | 16 | 9 |
| | 49 years | PCT012A156 | 16 | 9 |
| | | | | |

| Table number | Table contents | Data dictionary reference name | Seg- ment | Max size |
|-----------------|---------------------------------------|---|--------------|-------------|
| PCT12A | . SEX BY AGE (WHITE ALONE) [209]—Con. | | | |
| | Total—Con. | | | |
| | Female—Con. | | | |
| | 50 years | PCT012A157 | 16 | 9 |
| | 51 years | PCT012A158 | 16 | 9 |
| | 52 years | PCT012A159 | 16 | 9 |
| | 53 years | PCT012A160 | 16 | 9 |
| | 54 years | PCT012A161 | 16 | 9 |
| | 55 years | PCT012A162 | 16 | 9 |
| | 56 years | PCT012A163 PCT012A164 | 16 16 | 9 |
| | 57 years 58 years | PCT012A164 PCT012A165 | 16 | 9 9 |
| | 59 years | PCT012A163 PCT012A166 | 16 | 9 |
| | 60 years | PCT012A167 | 16 | 9 |
| | 61 years | PCT012A168 | 16 | 9 |
| | 62 years | PCT012A169 | 16 | 9 |
| | 63 years | PCT012A170 | 16 | 9 |
| | 64 years | PCT012A171 | 16 | 9 |
| | 65 years | PCT012A172 | 16 | 9 |
| | 66 years | PCT012A173 | 16 | 9 |
| | 67 years | PCT012A174 | 16 | 9 |
| | 68 years | PCT012A175 | 16 | 9 |
| | 69 years | PCT012A176 | 16 | 9 |
| | 70 years | PCT012A177 | 16 | 9 |
| | 71 years | PCT012A178 | 16 | 9 |
| | 72 years | PCT012A179 | 16 | 9 |
| | 73 years | PCT012A180 | 16 | 9 |
| | 74 years | PCT012A181 | 16 | 9 |
| | 75 years | PCT012A182 | 16 | 9 |
| | 76 years | PCT012A183 | 16 | 9 |
| | 77 years | PCT012A184 | 16 | 9 |
| | 78 years | PCT012A185 | 16 | 9 |
| | 79 years | PCT012A186 | 16 | 9 |
| | 80 years | PCT012A187 | 16 16 | 9 |
| | 81 years 82 years | PCT012A188 PCT012A189 | 16 | 9 9 |
| | 83 years | PCT012A189 | 16 | 9 |
| | 84 years | PCT012A190 | 16 | 9 |
| | 85 years | PCT012A191 | 16 | 9 |
| | 86 years | PCT012A193 | 16 | 9 |
| | 87 years | PCT012A194 | 16 | 9 |
| | 88 years | PCT012A195 | 16 | 9 |
| | 89 years | PCT012A196 | 16 | 9 |
| | 90 years | PCT012A197 | 16 | 9 |
| | 91 years | PCT012A198 | 16 | 9 |
| | 92 years | PCT012A199 | 16 | 9 |
| | 93 years | PCT012A200 | 16 | 9 |
| | 94 years | PCT012A201 | 16 | 9 |
| | | | | |

7–128 Data Dictionary

| Table number | Table contents | Data dictionary reference name | Seg- ment | Max size |
|-----------------|--|---|--------------|--------------|
| PCT12A. | SEX BY AGE (WHITE ALONE) [209]—Con. Total—Con. | | | |
| | Female—Con. | | | |
| | 95 years | PCT012A202 | 16 | 9 |
| | 96 years | PCT012A203 | 16 | 9 |
| | 97 years | PCT012A204 | 16 | 9 |
| | 98 years | PCT012A205 | 16 | 9 |
| | 99 years | PCT012A206 | 16 | 9 |
| | 100 to 104 years | PCT012A207 | 16 | 9 |
| | 105 to 109 years | PCT012A208 | 16 | 9 |
| | 110 years and over | PCT012A209 | 16 | 9 |
| File 17 | File Linking Fields (comma delimited) | | | |
| | | Data | | |
| | Field name | dictionary | MAN | Data |
| | | reference name | MAX size | Data type |
| File Iden | tification | FILEID | 6 | A/N |
| State/U.S | SAbbreviation (USPS) | STUSAB | 2 | Α |
| Characte | eristic Iteration | CHARITER | 3 | A/N |
| | ristic Iteration File Sequence Number | CIFSN | 2 | A/N |
| Logical F | Record Number | LOGRECNO | 7 | N |
| PCT12B. | SEX BY AGE (BLACK OR AFRICAN AMERICAN ALONE) [209] | | | |
| | Universe: People who are Black or African American | | | |
| | alone | | | |
| | Total: | PCT012B001 | 17 | 9 |
| | Male: | PCT012B002 | 17 | 9 |
| | Under 1 year | PCT012B003 | 17 | 9 |
| | l year | PCT012B004 | 17 | 9 |
| | 2 years | PCT012B005 | 17 | 9 |
| | 3 years | PCT012B006 | 17 | 9 |
| | 4 years | PCT012B007 | 17 | 9 |
| | 5 years | PCT012B008 | 17 | 9 |
| | 6 years | PCT012B009 | 17 | 9 |
| | 7 years | PCT012B010 | 17 | 9 |
| | 8 years | PCT012B011 | 17 | 9 |
| | 9 years | PCT012B012 | 17 | 9 |
| | 10 years | PCT012B013 | 17 | 9 |
| | 11 years | PCT012B014 | 17 | 9 |
| | 12 years | PCT012B015 | 17 | 9 |
| | 13 years | PCT012B016 | 17 | 9 |
| | 14 years | PCT012B017 | 17 | 9 |
| | 15 years | PCT012B018 | 17 | 9 |
| | 16 years | PCT012B019 | 17 | 9 |
| | 17 years | PCT012B020 | 17 | 9 |
| | 18 years | PCT012B021 | 17 | 9 |
| | 19 years | PCT012B022 | 17 | 9 |
| | 20 years | PCT012B023 | 17 | 9 |

| | | Data | | |
|--------|--|------------|------|------|
| Table | T.1. | dictionary | | |
| number | Table contents | reference | Seg- | Max |
| | | name | ment | size |
| PCT12B | . SEX BY AGE (BLACK OR AFRICAN AMERICAN ALONE) | | | |
| | [209]—Con. | | | |
| | Total—Con. | | | |
| | Male—Con. | | | |
| | 21 years | PCT012B024 | 17 | 9 |
| | 22 years | PCT012B025 | 17 | 9 |
| | 23 years | PCT012B026 | 17 | 9 |
| | 24 years | PCT012B027 | 17 | 9 |
| | 25 years | PCT012B028 | 17 | 9 |
| | 26 years | PCT012B029 | 17 | 9 |
| | 27 years | PCT012B030 | 17 | 9 |
| | 28 years | PCT012B031 | 17 | 9 |
| | 29 years | PCT012B032 | 17 | 9 |
| | 30 years | PCT012B033 | 17 | 9 |
| | 31 years | PCT012B034 | 17 | 9 |
| | 32 years | PCT012B035 | 17 | 9 |
| | 33 years | PCT012B036 | 17 | 9 |
| | 34 years | PCT012B037 | 17 | 9 |
| | 35 years | PCT012B038 | 17 | 9 |
| | 36 years | PCT012B039 | 17 | 9 |
| | 37 years | PCT012B040 | 17 | 9 |
| | 38 years | PCT012B041 | 17 | 9 |
| | 39 years | PCT012B042 | 17 | 9 |
| | 40 years | PCT012B043 | 17 | 9 |
| | 41 years | PCT012B044 | 17 | 9 |
| | 42 years | PCT012B045 | 17 | 9 |
| | 43 years | PCT012B046 | 17 | 9 |
| | 44 years | PCT012B047 | 17 | 9 |
| | 45 years | PCT012B048 | 17 | 9 |
| | 46 years | PCT012B049 | 17 | 9 |
| | 47 years | PCT012B050 | 17 | 9 |
| | 48 years | PCT012B050 | 17 | 9 |
| | 49 years | PCT012B051 | 17 | 9 |
| | 50 years | PCT012B052 | 17 | 9 |
| | 51 years | PCT012B053 | 17 | 9 |
| | 52 years | PCT012B054 | 17 | 9 |
| | 53 years | PCT012B056 | 17 | 9 |
| | • | | 17 | |
| | 54 years | PCT012B057 | | 9 |
| | 55 years | PCT012B058 | 17 | 9 |
| | 56 years | PCT012B059 | 17 | 9 |
| | 57 years | PCT012B060 | 17 | 9 |
| | 58 years | PCT012B061 | 17 | 9 |
| | 59 years | PCT012B062 | 17 | 9 |
| | 60 years | PCT012B063 | 17 | 9 |
| | 61 years | PCT012B064 | 17 | 9 |
| | 62 years | PCT012B065 | 17 | 9 |
| | 63 years | PCT012B066 | 17 | 9 |
| | 64 years | PCT012B067 | 17 | 9 |
| | 65 years | PCT012B068 | 17 | 9 |
| | | | | |

7–130 Data Dictionary

| Table Table contents | Data dictionary reference name | Seg- ment | Max size |
|---|---|--------------------------|-------------|
| PCT12B. SEX BY AGE (BLACK OR AFRICAN AMERICAN | ALONE) | | |
| [209]—Con. | | | |
| Total—Con. | | | |
| Male—Con. | | | |
| 66 years | PCT012B069 | 17 | 9 |
| 67 years | PCT012B070 | 17 | 9 |
| 68 years | PCT012B071 | 17 | 9 |
| 69 years | PCT012B072 | 17 | 9 |
| 70 years | PCT012B073 | 17 | 9 |
| 71 years | PCT012B074 | 17 | 9 |
| 72 years | PCT012B075 | 17 | 9 |
| 73 years | PCT012B076 | 17 | 9 |
| 74 years | PCT012B077 | 17 | 9 |
| 75 years | PCT012B078 | 17 | 9 |
| 76 years | PCT012B079 | 17 | 9 |
| 77 years | PCT012B080 | 17 | 9 |
| 78 years | PCT012B081 | 17 | 9 |
| 79 years | PCT012B082 | 17 | 9 |
| 80 years | PCT012B083 | 17 | 9 |
| 81 years | PCT012B084 | 17 | 9 |
| 82 years | PCT012B085 | 17 | 9 |
| 83 years | PCT012B086 | 17 | 9 |
| 84 years | PCT012B087 | 17 | 9 |
| 85 years | PCT012B088 | 17 | 9 |
| 86 years | PCT012B089 | 17 | 9 |
| 87 years | PCT012B090 | 17 | 9 |
| 88 years | PCT012B091 | 17 | 9 |
| 89 years | PCT012B092 | 17 | 9 |
| 90 years | PCT012B093 | 17 | 9 |
| 91 years | PCT012B094 | 17 | 9 |
| 92 years | PCT012B095 | 1 <i>7</i> 1 <i>7</i> | 9 |
| 93 years | PCT012B096 PCT012B097 | 17 | 9 |
| 94 years 95 years | PCT012B097 | 17 | 9 |
| 96 years | PCT012B099 | 17 | 9 |
| 97 years | PCT012B099 | 17 | 9 |
| 98 years | PCT012B101 | 17 | 9 |
| 99 years | PCT012B102 | 17 | 9 |
| 100 to 104 years | PCT012B102 | 17 | 9 |
| 105 to 109 years | PCT012B104 | 17 | 9 |
| 110 years and over | PCT012B105 | 17 | 9 |
| Female: | PCT012B106 | 17 | 9 |
| Under 1 year | PCT012B107 | 17 | 9 |
| 1 year | PCT012B108 | 17 | 9 |
| 2 years | PCT012B109 | 17 | 9 |
| 3 years | PCT012B110 | 17 | 9 |
| 4 years | PCT012B111 | 17 | 9 |
| 5 years | PCT012B112 | 17 | 9 |
| 6 years | PCT012B113 | 17 | 9 |

| Table number | Table contents | Data dictionary reference name | Seg- ment | Max size |
|-----------------|---|---|--------------|-------------|
| | CEV DV ACE (DI ACV CD AEDICAN AND DICAN ALCOHE) | | | |
| PCT12B. | SEX BY AGE (BLACK OR AFRICAN AMERICAN ALONE) | | | |
| | [209]—Con. | | | |
| | Total—Con. | | | |
| | Female—Con. | DCT012D114 | 1.7 | 0 |
| | 7 years | PCT012B114 | 17 | 9 |
| | 8 years | PCT012B115 | 17 | 9 |
| | 9 years | PCT012B116 | 17 | 9 |
| | 10 years | PCT012B117 | 17 | 9 |
| | 11 years | PCT012B118 | 17 | 9 |
| | 12 years | PCT012B119 | 17 | 9 |
| | 13 years | PCT012B120 | 17 | 9 |
| | 14 years | PCT012B121 | 17 | 9 |
| | 15 years | PCT012B122 | 17 | 9 |
| | 16 years | PCT012B123 | 17 | 9 |
| | 17 years | PCT012B124 | 17 | 9 |
| | 18 years | PCT012B125 | 17 | 9 |
| | 19 years | PCT012B126 | 17 | 9 |
| | 20 years | PCT012B127 | 17 | 9 |
| | 21 years | PCT012B128 | 17 | 9 |
| | 22 years | PCT012B129 | 17 | 9 |
| | 23 years | PCT012B130 | 17 | 9 |
| | 24 years | PCT012B131 | 17 | 9 |
| | 25 years | PCT012B132 | 17 | 9 |
| | 26 years | PCT012B133 | 17 | 9 |
| | 27 years | PCT012B134 | 17 | 9 |
| | 28 years | PCT012B135 | 17 | 9 |
| | 29 years | PCT012B136 | 17 | 9 |
| | 30 years | PCT012B137 | 17 | 9 |
| | 31 years | PCT012B138 | 17 | 9 |
| | 32 years | PCT012B139 | 17 | 9 |
| | 33 years | PCT012B140 | 17 | 9 |
| | 34 years | PCT012B141 | 17 | 9 |
| | 35 years | PCT012B142 | 17 | 9 |
| | 36 years | PCT012B143 | 17 | 9 |
| | 37 years | PCT012B144 | 17 | 9 |
| | 38 years | PCT012B145 | 17 | 9 |
| | 39 years | PCT012B146 | 17 | 9 |
| | 40 years | PCT012B147 | 17 | 9 |
| | 41 years | PCT012B148 | 17 | 9 |
| | 42 years | PCT012B149 | 17 | 9 |
| | 43 years | PCT012B150 | 17 | 9 |
| | 44 years | PCT012B151 | 17 | 9 |
| | 45 years | PCT012B152 | 17 | 9 |
| | 46 years | PCT012B153 | 17 | 9 |
| | 47 years | PCT012B154 | 17 | 9 |
| | 48 years | PCT012B155 | 17 | 9 |
| | 49 years | PCT012B156 | 17 | 9 |
| | 50 years | PCT012B157 | 17 | 9 |
| | 51 years | PCT012B158 | 17 | 9 |
| | • | | | |

7–132 Data Dictionary

| | | Data | | |
|--------|---|------------|------|--------|
| Table | Table contents | dictionary | | |
| number | Table contents | reference | Seg- | Max |
| | | name | ment | size |
| PCT12B | . SEX BY AGE (BLACK OR AFRICAN AMERICAN ALONE | :) | | |
| | [209]—Con. | • | | |
| | Total—Con. | | | |
| | Female—Con. | | | |
| | 52 years | PCT012B159 | 17 | 9 |
| | 53 years | PCT012B160 | 17 | 9 |
| | 54 years | PCT012B161 | 17 | 9 |
| | 55 years | PCT012B162 | 17 | 9 |
| | 56 years | PCT012B163 | 17 | 9 |
| | 57 years | PCT012B164 | 17 | 9 |
| | 58 years | PCT012B165 | 17 | 9 |
| | 59 years | PCT012B166 | 17 | 9 |
| | 60 years | PCT012B167 | 17 | 9 |
| | 61 years | PCT012B168 | 17 | 9 |
| | 62 years | PCT012B169 | 17 | 9 |
| | 63 years | PCT012B170 | 17 | 9 |
| | 64 years | PCT012B171 | 17 | 9 |
| | 65 years | PCT012B172 | 17 | 9 |
| | 66 years | PCT012B173 | 17 | 9 |
| | 67 years | PCT012B174 | 17 | 9 |
| | 68 years | PCT012B175 | 17 | 9 |
| | 69 years | PCT012B176 | 17 | 9 |
| | 70 years | PCT012B177 | 17 | 9 |
| | 71 years | PCT012B178 | 17 | 9 |
| | 72 years | PCT012B179 | 17 | 9 |
| | 73 years | PCT012B180 | 17 | 9 |
| | 74 years | PCT012B181 | 17 | 9 |
| | 75 years | PCT012B182 | 17 | 9 |
| | 76 years | PCT012B183 | 17 | 9 |
| | 77 years | PCT012B184 | 17 | 9 |
| | 78 years | PCT012B185 | 17 | 9 |
| | 79 years | PCT012B186 | 17 | 9 |
| | 80 years | PCT012B187 | 17 | 9 |
| | 81 years | PCT012B188 | 17 | 9 |
| | 82 years | PCT012B189 | 17 | 9 |
| | 83 years | PCT012B190 | 17 | 9 |
| | 84 years | PCT012B191 | 17 | 9 |
| | 85 years | PCT012B191 | 17 | 9 |
| | 86 years | PCT012B193 | 17 | 9 |
| | 87 years | PCT012B194 | 17 | 9 |
| | 88 years | PCT012B195 | 17 | 9 |
| | | PCT012B196 | 17 | 9 |
| | 89 years 90 years | PCT012B197 | 17 | 9 |
| | | PCT012B197 | 17 | 9 |
| | 91 years | PCT012B198 | 17 | 9 |
| | 92 years | | | 9 |
| | 93 years | PCT012B200 | 17 | |
| | 94 years | PCT012B201 | 17 | 9 9 |
| | 95 years | PCT012B202 | 17 | 9 |
| | 96 years | PCT012B203 | 17 | 9 |

| Table number | Table contents | Data dictionary reference name | Seg- ment | Max size |
|-----------------|---|---|--------------|-------------|
| PCT12B. | SEX BY AGE (BLACK OR AFRICAN AMERICAN ALONE) | | | |
| | [209]—Con. | | | |
| | Total—Con. | | | |
| | Female—Con. | | | |
| | 97 years | PCT012B204 | 17 | 9 |
| | 98 years | PCT012B205 | 17 | 9 |
| | 99 years | PCT012B206 | 17 | 9 |
| | 100 to 104 years | PCT012B207 | 17 | 9 |
| | 105 to 109 years | PCT012B208 | 17 | 9 |
| | 110 years and over | PCT012B209 | 17 | 9 |
| File 18 | File Linking Fields (comma delimited) | | | |
| | | Data | | |
| | Field name | dictionary reference | MAX | Data |
| | | name | size | type |
| | tification | FILEID | 6 | A/N |
| | SAbbreviation (USPS) | STUSAB | 2 | Α |
| | eristic Iteration | CHARITER CIFSN | 3 2 | A/N A/N |
| | eristic Iteration File Sequence Number Record Number | LOGRECNO | 7 | A/N N |
| | | LOGINECINO | , | IN |
| PCT12C. | SEX BY AGE (AMERICAN INDIAN AND ALASKA | | | |
| | NATIVE ALONE) [209] | | | |
| | Universe: People who are American Indian and Alaska | | | |
| | Native alone | | | |
| | Total: | PCT012C001 | 18 | 9 |
| | Male: | PCT012C002 | 18 | 9 |
| | Under 1 year | PCT012C003 | 18 | 9 |
| | 1 year | PCT012C004 | 18 | 9 |
| | 2 years | PCT012C005 | 18 | 9 |
| | 3 years | PCT012C006 | 18 | 9 |
| | 4 years | PCT012C007 | 18 | 9 |
| | 5 years | PCT012C008 | 18 | 9 |
| | 6 years | PCT012C009 | 18 | 9 |
| | 7 years | PCT012C010 | 18 | 9 |
| | 8 years | PCT012C011 | 18 | 9 |
| | 9 years | PCT012C012 | 18 | 9 |
| | 10 years | PCT012C013 | 18 | 9 |
| | 11 years | PCT012C014 | 18 | 9 |
| | 12 years | PCT012C015 | 18 | 9 |
| | 13 years | PCT012C016 | 18 | 9 |
| | 14 years | PCT012C017 | 18 | 9 |
| | 15 years | PCT012C018 | 18 | 9 |
| | 16 years | PCT012C019 | 18 | 9 |
| | 17 years | PCT012C020 | 18 | 9 |
| | 18 years | PCT012C021 | 18 | 9 |
| | 19 years | PCT012C022 | 18 | 9 |
| | 20 years | PCT012C023 | 18 | 9 |
| | 21 years | PCT012C024 | 18 | 9 |

7–134 Data Dictionary

| Table number | Table contents | Data dictionary reference name | Seg- ment | Max size |
|-----------------|--|---|--------------|-------------|
| PCT12C | SEX BY AGE (AMERICAN INDIAN AND ALASKA | | | |
| | NATIVE ALONE) [209]—Con. | | | |
| | Total—Con. | | | |
| | Male—Con. | DCT012C02F | 1.0 | |
| | 22 years | PCT012C025 | 18 | 9 |
| | 23 years | PCT012C026 | 18 | 9 |
| | 24 years | PCT012C027 | 18 | 9 |
| | 25 years | PCT012C028 | 18 | 9 |
| | 26 years | PCT012C029 | 18 | 9 |
| | 27 years | PCT012C030 | 18 | 9 |
| | 28 years | PCT012C031 | 18 | 9 |
| | 29 years | PCT012C032 | 18 | 9 |
| | 30 years | PCT012C033 | 18 | 9 |
| | 31 years | PCT012C034 | 18 | 9 |
| | 32 years | PCT012C035 | 18 | 9 |
| | 33 years | PCT012C036 | 18 | 9 |
| | 34 years | PCT012C037 | 18 | 9 |
| | 35 years | PCT012C038 | 18 | 9 |
| | 36 years | PCT012C039 | 18 | 9 |
| | 37 years | PCT012C040 | 18 | 9 |
| | 38 years | PCT012C041 | 18 | 9 |
| | 39 years | PCT012C042 | 18 | 9 |
| | 40 years | PCT012C043 | 18 | 9 |
| | 41 years | PCT012C044 | 18 | 9 |
| | 42 years | PCT012C045 | 18 | 9 |
| | 43 years | PCT012C046 | 18 | 9 |
| | 44 years | PCT012C047 | 18 | 9 |
| | 45 years | PCT012C048 | 18 | 9 |
| | 46 years | PCT012C049 | 18 | 9 |
| | 47 years | PCT012C050 | 18 | 9 |
| | 48 years | PCT012C051 | 18 | 9 |
| | 49 years | PCT012C052 | 18 | 9 |
| | 50 years | PCT012C053 | 18 | 9 |
| | 51 years | PCT012C054 | 18 | 9 |
| | 52 years | PCT012C055 | 18 | 9 |
| | 53 years | PCT012C056 | 18 | 9 |
| | 54 years | PCT012C057 | 18 | 9 |
| | 55 years | PCT012C058 | 18 | 9 |
| | 56 years | PCT012C059 | 18 | 9 |
| | 57 years | PCT012C060 | 18 | 9 |
| | 58 years | PCT012C061 | 18 | 9 |
| | 59 years | PCT012C062 | 18 | 9 |
| | 60 years | PCT012C063 | 18 | 9 |
| | 61 years | PCT012C064 | 18 | 9 |
| | 62 years | PCT012C065 | 18 | 9 |
| | 63 years | PCT012C066 | 18 | 9 |
| | 64 years | PCT012C067 | 18 | 9 |
| | 65 years | PCT012C068 | 18 | 9 |
| | 66 years | PCT012C069 | 18 | 9 |
| | / | . 3.0.2000 | | 3 |

| Table number | Table contents | Data dictionary reference name | Seg- ment | Max size |
|-----------------|--|---|--------------|-------------|
| PCT12C. | SEX BY AGE (AMERICAN INDIAN AND ALASKA | | | |
| | NATIVE ALONE) [209]—Con. | | | |
| | Total—Con. | | | |
| | Male—Con. 67 years | PCT012C070 | 18 | 0 |
| | 68 years | PCT012C070 | 18 | 9 9 |
| | 69 years | PCT012C071 | 18 | 9 |
| | 70 years | PCT012C072 | 18 | 9 |
| | 71 years | PCT012C074 | 18 | 9 |
| | 72 years | PCT012C075 | 18 | 9 |
| | 73 years | PCT012C076 | 18 | 9 |
| | 74 years | PCT012C077 | 18 | 9 |
| | 75 years | PCT012C078 | 18 | 9 |
| | 76 years | PCT012C079 | 18 | 9 |
| | 77 years | PCT012C080 | 18 | 9 |
| | 78 years | PCT012C081 | 18 | 9 |
| | 79 years | PCT012C082 | 18 | 9 |
| | 80 years | PCT012C083 | 18 | 9 |
| | 81 years | PCT012C084 | 18 | 9 |
| | 82 years | PCT012C085 | 18 | 9 |
| | 83 years | PCT012C086 | 18 | 9 |
| | 84 years | PCT012C087 | 18 | 9 |
| | 85 years | PCT012C088 | 18 | 9 |
| | 86 years | PCT012C089 | 18 | 9 |
| | 87 years | PCT012C090 | 18 | 9 |
| | 88 years | PCT012C091 | 18 | 9 |
| | 89 years | PCT012C092 | 18 | 9 |
| | 90 years | PCT012C093 | 18 | 9 |
| | 91 years | PCT012C094 | 18 | 9 |
| | 92 years | PCT012C095 | 18 | 9 |
| | 93 years | PCT012C096 | 18 | 9 |
| | 94 years | PCT012C097 | 18 | 9 |
| | 95 years | PCT012C098 | 18 | 9 |
| | 96 years | PCT012C099 | 18 18 | 9 |
| | 97 years | PCT012C100 PCT012C101 | 18 | 9 9 |
| | 98 years 99 years | PCT012C101 | 18 | 9 |
| | 100 to 104 years | PCT012C102 | 18 | 9 |
| | 105 to 104 years | PCT012C103 | 18 | 9 |
| | 110 years and over | PCT012C105 | 18 | 9 |
| | Female: | PCT012C106 | 18 | 9 |
| | Under 1 year | PCT012C107 | 18 | 9 |
| | 1 year | PCT012C108 | 18 | 9 |
| | 2 years | PCT012C109 | 18 | 9 |
| | 3 years | PCT012C110 | 18 | 9 |
| | 4 years | PCT012C111 | 18 | 9 |
| | 5 years | PCT012C112 | 18 | 9 |
| | 6 years | PCT012C113 | 18 | 9 |
| | 7 years | PCT012C114 | 18 | 9 |
| | , | | | |

7–136 Data Dictionary

| | - | | | |
|-----------------|---|---|--------------|-------------|
| Table number | Table contents | Data dictionary reference name | Seg- ment | Max size |
| | | name | | 5.20 |
| PCT12C | SEX BY AGE (AMERICAN INDIAN AND ALASKA NATIVE ALONE) [209]—Con. | | | |
| | Total—Con. | | | |
| | Female—Con. | | | |
| | 8 years | PCT012C115 | 18 | 9 |
| | 9 years | PCT012C116 | 18 | 9 |
| | 10 years | PCT012C117 | 18 | 9 |
| | 11 years | PCT012C118 | 18 | 9 |
| | 12 years | PCT012C119 | 18 | 9 |
| | 13 years | PCT012C120 | 18 | 9 |
| | 14 years | PCT012C121 | 18 | 9 |
| | 15 years | PCT012C122 | 18 18 | 9 |
| | 16 years | PCT012C123 PCT012C124 | 18 | 9 |
| | 17 years 18 years | PCT012C124 | 18 | 9 |
| | 19 years | PCT012C123 | 18 | 9 |
| | 20 years | PCT012C127 | 18 | 9 |
| | 21 years | PCT012C128 | 18 | 9 |
| | 22 years | PCT012C129 | 18 | 9 |
| | 23 years | PCT012C130 | 18 | 9 |
| | 24 years | PCT012C131 | 18 | 9 |
| | 25 years | PCT012C132 | 18 | 9 |
| | 26 years | PCT012C133 | 18 | 9 |
| | 27 years | PCT012C134 | 18 | 9 |
| | 28 years | PCT012C135 | 18 | 9 |
| | 29 years | PCT012C136 | 18 | 9 |
| | 30 years | PCT012C137 | 18 | 9 |
| | 31 years | PCT012C138 | 18 | 9 |
| | 32 years | PCT012C139 | 18 | 9 |
| | 33 years | PCT012C140 | 18 | 9 |
| | 34 years | PCT012C141 | 18 | 9 |
| | 35 years | PCT012C142 | 18 | 9 |
| | 36 years | PCT012C143 | 18 | 9 |
| | 37 years | PCT012C144 | 18 | 9 |
| | 38 years | PCT012C145 | 18 | 9 |
| | 39 years | PCT012C146 | 18 | 9 |
| | 40 years | PCT012C147 | 18 | 9 |
| | 41 years | PCT012C148 | 18 | 9 |
| | 42 years | PCT012C149 | 18 | 9 |
| | 43 years | PCT012C150 | 18 | 9 |
| | 44 years | PCT012C151 | 18 | 9 |
| | 45 years | PCT012C152 | 18 | 9 |
| | 46 years | PCT012C153 | 18 | 9 |
| | 47 years | PCT012C154 | 18 | 9 |
| | 48 years | PCT012C155 | 18 | 9 |
| | 49 years | PCT012C156 | 18 | 9 |
| | 50 years | PCT012C157 | 18 | 9 |
| | 51 years | PCT012C158 | 18 | 9 |
| | 52 years | PCT012C159 | 18 | 9 |
| | | | | |

| | - | | | |
|-----------------|--|---|--------------|-------------|
| Table number | Table contents | Data dictionary reference name | Seg- ment | Max size |
| PCT12C | . SEX BY AGE (AMERICAN INDIAN AND ALASKA | | | |
| | NATIVE ALONE) [209]—Con. | | | |
| | Total—Con. | | | |
| | Female—Con. | DCT012C1C0 | 1.0 | 0 |
| | 53 years | PCT012C160 | 18 | 9 |
| | 54 years | PCT012C161 PCT012C162 | 18 | 9 |
| | 55 years | PCT012C162 | 18 18 | 9 |
| | 56 years | PCT012C163 | 18 | 9 |
| | 57 years 58 years | PCT012C164 | 18 | 9 |
| | 59 years | PCT012C166 | 18 | 9 |
| | 60 years | PCT012C167 | 18 | 9 |
| | 61 years | PCT012C168 | 18 | 9 |
| | 62 years | PCT012C169 | 18 | 9 |
| | 63 years | PCT012C170 | 18 | 9 |
| | 64 years | PCT012C171 | 18 | 9 |
| | 65 years | PCT012C172 | 18 | 9 |
| | 66 years | PCT012C173 | 18 | 9 |
| | 67 years | PCT012C174 | 18 | 9 |
| | 68 years | PCT012C175 | 18 | 9 |
| | 69 years | PCT012C176 | 18 | 9 |
| | 70 years | PCT012C177 | 18 | 9 |
| | 71 years | PCT012C178 | 18 | 9 |
| | 72 years | PCT012C179 | 18 | 9 |
| | 73 years | PCT012C180 | 18 | 9 |
| | 74 years | PCT012C181 | 18 | 9 |
| | 75 years | PCT012C182 | 18 | 9 |
| | 76 years | PCT012C183 | 18 | 9 |
| | 77 years | PCT012C184 | 18 | 9 |
| | 78 years | PCT012C185 | 18 | 9 |
| | 79 years | PCT012C186 | 18 | 9 |
| | 80 years | PCT012C187 | 18 | 9 |
| | 81 years | PCT012C188 | 18 | 9 |
| | 82 years | PCT012C189 | 18 | 9 |
| | 83 years | PCT012C190 | 18 | 9 |
| | 84 years | PCT012C191 | 18 | 9 |
| | 85 years | PCT012C192 | 18 | 9 |
| | 86 years 87 years | PCT012C193 PCT012C194 | 18 18 | 9 9 |
| | 88 years | PCT012C194 | 18 | 9 |
| | 89 years | PCT012C193 | 18 | 9 |
| | 90 years | PCT012C190 | 18 | 9 |
| | 91 years | PCT012C197 | 18 | 9 |
| | 92 years | PCT012C199 | 18 | 9 |
| | 93 years | PCT012C199 | 18 | 9 |
| | 94 years | PCT012C200 | 18 | 9 |
| | 95 years | PCT012C201 | 18 | 9 |
| | 96 years | PCT012C202 | 18 | 9 |
| | 97 years | PCT012C204 | 18 | 9 |
| | / 58.5 | . 5.5.20201 | . 3 | 3 |

7–138 Data Dictionary

| Table number | Table contents | Data dictionary reference name | Seg- ment | Max size |
|-----------------|---|---|--------------|-------------|
| DCT12C | CEV DV ACE (AMERICAN INDIAN AND ALACKA | | | |
| PCTT2C. | SEX BY AGE (AMERICAN INDIAN AND ALASKA | | | |
| | NATIVE ALONE) [209]—Con. Total—Con. | | | |
| | Female—Con. | | | |
| | 98 years | PCT012C205 | 18 | 9 |
| | 99 years | PCT012C206 | 18 | 9 |
| | 100 to 104 years | PCT012C207 | 18 | 9 |
| | 105 to 109 years | PCT012C208 | 18 | 9 |
| | 110 years and over | PCT012C209 | 18 | 9 |
| File 19 | File Linking Fields (comma delimited) | | | |
| | | Data | | |
| | Field name | dictionary reference | MAX | Data |
| | | name | size | type |
| | itification | FILEID | 6 | A/N |
| | SAbbreviation (USPS) | STUSAB | 2 | A (N |
| | eristic Iteration eristic Iteration File Sequence Number | CHARITER CIFSN | 3 2 | A/N A/N |
| | Record Number | LOGRECNO | 7 | A/N N |
| PCT12D | . SEX BY AGE (ASIAN ALONE) [209] | | | |
| I CI IZD | Universe: People who are Asian alone | | | |
| | Total: | PCT012D001 | 19 | 9 |
| | Male: | PCT012D002 | 19 | 9 |
| | Under 1 year | PCT012D003 | 19 | 9 |
| | 1 year | PCT012D004 | 19 | 9 |
| | 2 years | PCT012D005 | 19 | 9 |
| | 3 years | PCT012D006 | 19 | 9 |
| | 4 years | PCT012D007 | 19 | 9 |
| | 5 years | PCT012D008 | 19 | 9 |
| | 6 years | PCT012D009 | 19 | 9 |
| | 7 years | PCT012D010 | 19 | 9 |
| | 8 years | PCT012D011 | 19 | 9 |
| | 9 years | PCT012D012 | 19 | 9 |
| | 10 years | PCT012D013 | 19 19 | 9 9 |
| | 11 years 12 years | PCT012D014 PCT012D015 | 19 | 9 |
| | 13 years | PCT012D013 | 19 | 9 |
| | 14 years | PCT012D017 | 19 | 9 |
| | 15 years | PCT012D017 | 19 | 9 |
| | 16 years | PCT012D019 | 19 | 9 |
| | 17 years | PCT012D020 | 19 | 9 |
| | 18 years | PCT012D021 | 19 | 9 |
| | 19 years | PCT012D022 | 19 | 9 |
| | 20 years | PCT012D023 | 19 | 9 |
| | 21 years | PCT012D024 | 19 | 9 |
| | 22 years | PCT012D025 | 19 | 9 |
| | 23 years | PCT012D026 | 19 | 9 |
| | 24 years | PCT012D027 | 19 | 9 |
| | | | | |

| - | | Data | | |
|----------|---------------------------------------|------------|------|------|
| Table | Table contents | dictionary | C | Max |
| number | | reference | Seg- | Max |
| | | name | ment | size |
| PCT12D | . SEX BY AGE (ASIAN ALONE) [209]—Con. | | | |
| | Total—Con. | | | |
| | Male—Con. | | | |
| | 25 years | PCT012D028 | 19 | 9 |
| | 26 years | PCT012D029 | 19 | 9 |
| | 27 years | PCT012D030 | 19 | 9 |
| | 28 years | PCT012D031 | 19 | 9 |
| | 29 years | PCT012D032 | 19 | 9 |
| | 30 years | PCT012D033 | 19 | 9 |
| | 31 years | PCT012D034 | 19 | 9 |
| | 32 years | PCT012D035 | 19 | 9 |
| | 33 years | PCT012D036 | 19 | 9 |
| | 34 years | PCT012D037 | 19 | 9 |
| | 35 years | PCT012D038 | 19 | 9 |
| | 36 years | PCT012D039 | 19 | 9 |
| | 37 years | PCT012D040 | 19 | 9 |
| | 38 years | PCT012D041 | 19 | 9 |
| | 39 years | PCT012D042 | 19 | 9 |
| | 40 years | PCT012D043 | 19 | 9 |
| | 41 years | PCT012D044 | 19 | 9 |
| | 42 years | PCT012D045 | 19 | 9 |
| | 43 years | PCT012D046 | 19 | 9 |
| | 44 years | PCT012D047 | 19 | 9 |
| | 45 years | PCT012D048 | 19 | 9 |
| | 46 years | PCT012D049 | 19 | 9 |
| | 47 years | PCT012D050 | 19 | 9 |
| | 48 years | PCT012D051 | 19 | 9 |
| | 49 years | PCT012D052 | 19 | 9 |
| | 50 years | PCT012D053 | 19 | 9 |
| | 51 years | PCT012D054 | 19 | 9 |
| | 52 years | PCT012D055 | 19 | 9 |
| | 53 years | PCT012D056 | 19 | 9 |
| | 54 years | PCT012D057 | 19 | 9 |
| | 55 years | PCT012D058 | 19 | 9 |
| | 56 years | PCT012D059 | 19 | 9 |
| | 57 years | PCT012D060 | 19 | 9 |
| | 58 years | PCT012D061 | 19 | 9 |
| | 59 years | PCT012D062 | 19 | 9 |
| | 60 years | PCT012D063 | 19 | 9 |
| | 61 years | PCT012D064 | 19 | 9 |
| | 62 years | PCT012D065 | 19 | 9 |
| | 63 years | PCT012D066 | 19 | 9 |
| | 64 years | PCT012D067 | 19 | 9 |
| | 65 years | PCT012D068 | 19 | 9 |
| | 66 years | PCT012D069 | 19 | 9 |
| | 67 years | PCT012D070 | 19 | 9 |
| | 68 years | PCT012D071 | 19 | 9 |
| | 69 years | PCT012D072 | 19 | 9 |
| | , | | | |

7–140 Data Dictionary

| Table number | Table contents | Data dictionary reference name | Seg- ment | Max size |
|-----------------|---------------------------------------|---|--------------|-------------|
| PCT12D | . SEX BY AGE (ASIAN ALONE) [209]—Con. | | | |
| | Total—Con. | | | |
| | Male—Con. | | | |
| | 71 years | PCT012D074 | 19 | 9 |
| | 72 years | PCT012D075 | 19 | 9 |
| | 73 years | PCT012D076 | 19 | 9 |
| | 74 years | PCT012D077 | 19 | 9 |
| | 75 years | PCT012D078 | 19 | 9 |
| | 76 years | PCT012D079 | 19 | 9 |
| | 77 years | PCT012D080 | 19 | 9 |
| | 78 years | PCT012D081 | 19 | 9 |
| | 79 years | PCT012D082 | 19 | 9 |
| | 80 years | PCT012D083 | 19 | 9 |
| | 81 years | PCT012D084 | 19 | 9 |
| | 82 years | PCT012D085 | 19 | 9 |
| | 83 years | PCT012D086 | 19 | 9 |
| | 84 years | PCT012D087 | 19 | 9 |
| | 85 years | PCT012D088 | 19 | 9 |
| | 86 years | PCT012D089 | 19 | 9 |
| | 87 years | PCT012D090 | 19 | 9 |
| | 88 years | PCT012D091 | 19 | 9 |
| | 89 years | PCT012D092 | 19 | 9 |
| | 90 years | PCT012D093 | 19 | 9 |
| | 91 years | PCT012D094 | 19 | 9 |
| | 92 years | PCT012D095 | 19 | 9 |
| | 93 years | PCT012D096 | 19 | 9 |
| | 94 years | PCT012D097 | 19 | 9 |
| | 95 years | PCT012D098 | 19 | 9 |
| | 96 years | PCT012D099 | 19 | 9 |
| | 97 years | PCT012D100 | 19 | 9 |
| | 98 years | PCT012D101 PCT012D102 | 19 19 | 9 9 |
| | 99 years 100 to 104 years | PCT012D102 PCT012D103 | 19 | 9 |
| | 105 to 109 years | PCT012D103 | 19 | 9 |
| | 110 years and over | PCT012D104 | 19 | 9 |
| | Female: | PCT012D106 | 19 | 9 |
| | Under 1 year | PCT012D107 | 19 | 9 |
| | 1 year | PCT012D107 | 19 | 9 |
| | 2 years | PCT012D109 | 19 | 9 |
| | 3 years | PCT012D110 | 19 | 9 |
| | 4 years | PCT012D111 | 19 | 9 |
| | 5 years | PCT012D112 | 19 | 9 |
| | 6 years | PCT012D113 | 19 | 9 |
| | 7 years | PCT012D114 | 19 | 9 |
| | 8 years | PCT012D115 | 19 | 9 |
| | 9 years | PCT012D116 | 19 | 9 |
| | 10 years | PCT012D117 | 19 | 9 |
| | 11 years | PCT012D118 | 19 | 9 |
| | 12 years | PCT012D119 | 19 | 9 |
| | . = 7 00.0 | | | |

| | | Data | | |
|--------|--|------------|----------|------|
| Table | | dictionary | | |
| number | Table contents | reference | Seg- | Max |
| Humber | | name | ment | size |
| | | | <u> </u> | |
| PCT12D | . SEX BY AGE (ASIAN ALONE) [209]—Con. Total—Con. | | | |
| | Female—Con. | | | |
| | 13 years | PCT012D120 | 19 | 9 |
| | 14 years | PCT012D121 | 19 | 9 |
| | 15 years | PCT012D122 | 19 | 9 |
| | 16 years | PCT012D123 | 19 | 9 |
| | 17 years | PCT012D124 | 19 | 9 |
| | 18 years | PCT012D125 | 19 | 9 |
| | 19 years | PCT012D126 | 19 | 9 |
| | 20 years | PCT012D127 | 19 | 9 |
| | 21 years | PCT012D128 | 19 | 9 |
| | 22 years | PCT012D129 | 19 | 9 |
| | 23 years | PCT012D130 | 19 | 9 |
| | 24 years | PCT012D131 | 19 | 9 |
| | 25 years | PCT012D132 | 19 | 9 |
| | 26 years | PCT012D133 | 19 | 9 |
| | 27 years | PCT012D134 | 19 | 9 |
| | 28 years | PCT012D135 | 19 | 9 |
| | 29 years | PCT012D136 | 19 | 9 |
| | 30 years | PCT012D137 | 19 | 9 |
| | 31 years | PCT012D138 | 19 | 9 |
| | 32 years | PCT012D139 | 19 | 9 |
| | 33 years | PCT012D140 | 19 | 9 |
| | 34 years | PCT012D141 | 19 | 9 |
| | 35 years | PCT012D142 | 19 | 9 |
| | 36 years | PCT012D143 | 19 | 9 |
| | 37 years | PCT012D144 | 19 | 9 |
| | 38 years | PCT012D145 | 19 | 9 |
| | 39 years | PCT012D146 | 19 | 9 |
| | 40 years | PCT012D147 | 19 | 9 |
| | 41 years | PCT012D148 | 19 | 9 |
| | 42 years | PCT012D149 | 19 | 9 |
| | 43 years | PCT012D150 | 19 | 9 |
| | 44 years | PCT012D151 | 19 | 9 |
| | 45 years | PCT012D152 | 19 | 9 |
| | 46 years | PCT012D153 | 19 | 9 |
| | 47 years | PCT012D154 | 19 | 9 |
| | 48 years | PCT012D155 | 19 | 9 |
| | 49 years | PCT012D156 | 19 | 9 |
| | 50 years | PCT012D157 | 19 | 9 |
| | 51 years | PCT012D158 | 19 | 9 |
| | 52 years | PCT012D159 | 19 | 9 |
| | 53 years | PCT012D160 | 19 | 9 |
| | 54 years | PCT012D161 | 19 | 9 |
| | 55 years | PCT012D162 | 19 | 9 |
| | 56 years | PCT012D163 | 19 | 9 |
| | 57 years | PCT012D164 | 19 | 9 |
| | 58 years | PCT012D165 | 19 | 9 |
| | , | | - | |

7–142 Data Dictionary

| Table number | Table contents | Data dictionary reference name | Seg- ment | Max size |
|-----------------|---------------------------------------|---|--------------|-------------|
| DCT12D | . SEX BY AGE (ASIAN ALONE) [209]—Con. | | | _ |
| PCTTZD | Total—Con. | | | |
| | Female—Con. | | | |
| | 59 years | PCT012D166 | 19 | 9 |
| | 60 years | PCT012D167 | 19 | 9 |
| | 61 years | PCT012D168 | 19 | 9 |
| | 62 years | PCT012D169 | 19 | 9 |
| | 63 years | PCT012D170 | 19 | 9 |
| | 64 years | PCT012D171 | 19 | 9 |
| | 65 years | PCT012D171 | 19 | 9 |
| | 66 years | PCT012D172 | 19 | 9 |
| | 67 years | PCT012D174 | 19 | 9 |
| | 68 years | PCT012D174 | 19 | 9 |
| | 69 years | PCT012D176 | 19 | 9 |
| | 70 years | PCT012D177 | 19 | 9 |
| | 71 years | PCT012D177 | 19 | 9 |
| | 72 years | PCT012D179 | 19 | 9 |
| | 73 years | PCT012D179 | 19 | 9 |
| | 74 years | PCT012D181 | 19 | 9 |
| | 75 years | PCT012D181 | 19 | 9 |
| | 76 years | PCT012D183 | 19 | 9 |
| | 77 years | PCT012D184 | 19 | 9 |
| | 78 years | PCT012D185 | 19 | 9 |
| | 79 years | PCT012D186 | 19 | 9 |
| | 80 years | PCT012D187 | 19 | 9 |
| | 81 years | PCT012D188 | 19 | 9 |
| | 82 years | PCT012D189 | 19 | 9 |
| | 83 years | PCT012D190 | 19 | 9 |
| | 84 years | PCT012D191 | 19 | 9 |
| | 85 years | PCT012D191 | 19 | 9 |
| | 86 years | PCT012D193 | 19 | 9 |
| | 87 years | PCT012D193 | 19 | 9 |
| | 88 years | PCT012D194 | 19 | 9 |
| | 89 years | PCT012D196 | 19 | 9 |
| | 90 years | PCT012D197 | 19 | 9 |
| | 91 years | PCT012D198 | 19 | 9 |
| | 92 years | PCT012D199 | 19 | 9 |
| | 93 years | PCT012D200 | 19 | 9 |
| | 94 years | PCT012D201 | 19 | 9 |
| | 95 years | PCT012D201 | 19 | 9 |
| | 96 years | PCT012D202 | 19 | 9 |
| | 97 years | PCT012D203 | 19 | 9 |
| | 98 years | PCT012D204 | 19 | 9 |
| | 99 years | PCT012D203 | 19 | 9 |
| | 100 to 104 years | PCT012D200 | 19 | 9 |
| | 100 to 104 years | PCT012D207 PCT012D208 | 19 | 9 |
| | 110 years and over | PCT012D208 | 19 | 9 |
| | i io years and over | 1 010120203 | 13 | Э |

| Table number | Table contents | Data dictionary reference name | Seg- ment | Max size |
|-----------------|---|---|------------------|---------------------|
| File 20 | File Linking Fields (comma delimited) | | | |
| | Field name | Data dictionary reference name FILEID | MAX size 6 | Data type A/N |
| State/U. | SAbbreviation (USPS) | STUSAB | 2 | Α |
| | eristic Iteration | CHARITER | 3 | A/N |
| | eristic Iteration File Sequence Number Record Number | CIFSN LOGRECNO | 2 7 | A/N N |
| | | LOGILLENO | , | |
| PCTT2E. | SEX BY AGE (NATIVE HAWAIIAN AND OTHER PACIFIC ISLANDER ALONE) [209] Universe: People who are Native Hawaiian and Other Pacific Islander alone | | | |
| | Total: | PCT012E001 | 20 | 9 |
| | Male: | PCT012E002 | 20 | 9 |
| | Under 1 year | PCT012E003 | 20 | 9 |
| | 1 year | PCT012E004 | 20 | 9 |
| | 2 years | PCT012E005 | 20 | 9 |
| | 3 years | PCT012E006 | 20 | 9 |
| | 4 years | PCT012E007 | 20 | 9 |
| | 5 years | PCT012E008 | 20 | 9 |
| | 6 years | PCT012E009 | 20 | 9 |
| | 7 years | PCT012E010 | 20 | 9 |
| | 8 years | PCT012E011 | 20 | 9 |
| | 9 years | PCT012E012 | 20 | 9 |
| | 10 years | PCT012E013 | 20 | 9 |
| | 11 years | PCT012E014 | 20 | 9 |
| | 12 years | PCT012E015 PCT012E016 | 20 | 9 |
| | 13 years 14 years | PCT012E017 | 20 20 | 9 |
| | 15 years | PCT012E018 | 20 | 9 |
| | 16 years | PCT012E019 | 20 | 9 |
| | 17 years | PCT012E020 | 20 | 9 |
| | 18 years | PCT012E021 | 20 | 9 |
| | 19 years | PCT012E022 | 20 | 9 |
| | 20 years | PCT012E023 | 20 | 9 |
| | 21 years | PCT012E024 | 20 | 9 |
| | 22 years | PCT012E025 | 20 | 9 |
| | 23 years | PCT012E026 | 20 | 9 |
| | 24 years | PCT012E027 | 20 | 9 |
| | 25 years | PCT012E028 | 20 | 9 |
| | 26 years | PCT012E029 | 20 | 9 |
| | 27 years | PCT012E030 | 20 | 9 |
| | 28 years | PCT012E031 | 20 | 9 |
| | 29 years | PCT012E032 | 20 | 9 |
| | 30 years | PCT012E033 | 20 | 9 |
| | 31 years | PCT012E034 PCT012E035 | 20 | 9 |
| | 32 years 33 years | PCT012E036 | 20 20 | 9 |
| | 34 years | PCT012E037 | 20 | 9 |
| | J+ years | rCIUIZEU3/ | 20 | 9 |

7–144 Data Dictionary

| Table number | Table contents | Data dictionary reference name | Seg- ment | Max size |
|-----------------|--|---|--------------|-------------|
| PCT12E. | SEX BY AGE (NATIVE HAWAIIAN AND OTHER PACIFIC ISLANDER ALONE) [209]_Con. | | | |
| | Total—Con. | | | |
| | Male—Con. | | | |
| | 35 years | PCT012E038 | 20 | 9 |
| | 36 years | PCT012E039 | 20 | 9 |
| | 37 years | PCT012E040 | 20 | 9 |
| | 38 years | PCT012E041 | 20 | 9 |
| | 39 years | PCT012E042 | 20 | 9 |
| | 40 years | PCT012E043 | 20 | 9 |
| | 41 years | PCT012E044 | 20 | 9 |
| | 42 years | PCT012E045 | 20 | 9 |
| | 43 years | PCT012E046 | 20 | 9 |
| | 44 years | PCT012E047 | 20 | 9 |
| | 45 years | PCT012E048 | 20 | 9 |
| | 46 years | PCT012E049 | 20 | 9 |
| | 47 years | PCT012E050 | 20 | 9 |
| | 48 years | PCT012E051 | 20 | 9 |
| | 49 years | PCT012E052 | 20 | 9 |
| | 50 years | PCT012E053 | 20 | 9 |
| | 51 years | PCT012E054 | 20 | 9 |
| | 52 years | PCT012E055 | 20 | 9 |
| | 53 years | PCT012E056 | 20 | 9 |
| | 54 years | PCT012E057 | 20 | 9 |
| | 55 years | PCT012E058 | 20 | 9 |
| | 56 years | PCT012E059 | 20 | 9 |
| | 57 years | PCT012E060 | 20 | 9 |
| | 58 years | PCT012E061 | 20 | 9 |
| | 59 years | PCT012E062 | 20 | 9 |
| | 60 years | PCT012E063 | 20 | 9 |
| | 61 years | PCT012E064 | 20 | 9 9 |
| | 62 years | PCT012E065 PCT012E066 | 20 20 | _ |
| | 63 years 64 years | PCT012E067 | 20 | 9 |
| | 65 years | PCT012E068 | 20 | 9 |
| | 66 years | PCT012E069 | 20 | 9 |
| | 67 years | PCT012E070 | 20 | 9 |
| | 68 years | PCT012E071 | 20 | 9 |
| | 69 years | PCT012E071 | 20 | 9 |
| | 70 years | PCT012E073 | 20 | 9 |
| | 71 years | PCT012E074 | 20 | 9 |
| | 72 years | PCT012E075 | 20 | 9 |
| | 73 years | PCT012E076 | 20 | 9 |
| | 74 years | PCT012E077 | 20 | 9 |
| | 75 years | PCT012E078 | 20 | 9 |
| | 76 years | PCT012E079 | 20 | 9 |
| | 77 years | PCT012E080 | 20 | 9 |
| | 78 years | PCT012E081 | 20 | 9 |
| | 79 years | PCT012E082 | 20 | 9 |

| Table number | Table contents | Data dictionary reference name | Seg- ment | Max size |
|-----------------|--|---|--------------|-------------|
| PCT12E. | SEX BY AGE (NATIVE HAWAIIAN AND OTHER PACIFIC ISLANDER ALONE) [209]_Con. | | | |
| | Total—Con. | | | |
| | Male—Con. | | | |
| | 80 years | PCT012E083 | 20 | 9 |
| | 81 years | PCT012E084 | 20 | 9 |
| | 82 years | PCT012E085 | 20 | 9 |
| | 83 years | PCT012E086 | 20 | 9 |
| | 84 years | PCT012E087 | 20 | 9 |
| | 85 years | PCT012E088 | 20 | 9 |
| | 86 years | PCT012E089 | 20 | 9 |
| | 87 years | PCT012E090 | 20 | 9 |
| | 88 years | PCT012E091 | 20 | 9 |
| | 89 years | PCT012E092 | 20 | 9 |
| | 90 years | PCT012E093 | 20 | 9 |
| | 91 years | PCT012E094 | 20 | 9 |
| | 92 years | PCT012E095 | 20 | 9 |
| | 93 years | PCT012E096 | 20 | 9 |
| | 94 years | PCT012E097 | 20 | 9 |
| | 95 years | PCT012E098 | 20 | 9 |
| | 96 years | PCT012E099 | 20 | 9 |
| | 97 years | PCT012E100 | 20 | 9 |
| | 98 years | PCT012E101 | 20 | 9 |
| | 99 years | PCT012E102 | 20 | 9 |
| | 100 to 104 years | PCT012E103 | 20 | 9 |
| | 105 to 109 years | PCT012E104 | 20 | 9 |
| | 110 years and over | PCT012E105 | 20 | 9 |
| | Female: | PCT012E106 | 20 | 9 |
| | Under 1 year | PCT012E107 | 20 | 9 |
| | 1 year | PCT012E108 | 20 | 9 |
| | 2 years | PCT012E109 | 20 | 9 |
| | 3 years | PCT012E110 | 20 | 9 |
| | 4 years | PCT012E111 | 20 | 9 |
| | 5 years | PCT012E112 | 20 | 9 |
| | 6 years | PCT012E113 | 20 | 9 |
| | 7 years | PCT012E114 | 20 | 9 |
| | 8 years | PCT012E115 | 20 | 9 |
| | 9 years | PCT012E116 | 20 | 9 |
| | 10 years | PCT012E117 | 20 | 9 |
| | 11 years | PCT012E118 | 20 | 9 |
| | 12 years | PCT012E119 | 20 | 9 |
| | 13 years | PCT012E120 | 20 | 9 |
| | 14 years | PCT012E121 | 20 | 9 |
| | 15 years | PCT012E122 | 20 | 9 |
| | 16 years | PCT012E123 | 20 | 9 |
| | 17 years | PCT012E124 | 20 | 9 |
| | | | | _ |
| | 18 years | PCT012E125 | 20 | 9 |
| | 18 years 19 years | PCT012E125 PCT012E126 | 20 | 9 |

7–146 Data Dictionary

| Table number | Table contents | Data dictionary reference name | Seg- ment | Max size |
|-----------------|--|---|--------------|-------------|
| PCT12E. | SEX BY AGE (NATIVE HAWAIIAN AND OTHER PACIFIC ISLANDER ALONE) [209]_Con. | | | |
| | Total—Con. | | | |
| | Female—Con. | | | |
| | 21 years | PCT012E128 | 20 | 9 |
| | 22 years | PCT012E129 | 20 | 9 |
| | 23 years | PCT012E130 | 20 | 9 |
| | 24 years | PCT012E131 | 20 | 9 |
| | 25 years | PCT012E132 | 20 | 9 |
| | 26 years | PCT012E133 | 20 20 | 9 |
| | 27 years 28 years | PCT012E134 PCT012E135 | 20 | 9 |
| | 29 years | PCT012E136 | 20 | 9 |
| | 30 years | PCT012E137 | 20 | 9 |
| | 31 years | PCT012E137 | 20 | 9 |
| | 32 years | PCT012E139 | 20 | 9 |
| | 33 years | PCT012E140 | 20 | 9 |
| | 34 years | PCT012E141 | 20 | 9 |
| | 35 years | PCT012E142 | 20 | 9 |
| | 36 years | PCT012E143 | 20 | 9 |
| | 37 years | PCT012E144 | 20 | 9 |
| | 38 years | PCT012E145 | 20 | 9 |
| | 39 years | PCT012E146 | 20 | 9 |
| | 40 years | PCT012E147 | 20 | 9 |
| | 41 years | PCT012E148 | 20 | 9 |
| | 42 years | PCT012E149 | 20 | 9 |
| | 43 years | PCT012E150 | 20 | 9 |
| | 44 years | PCT012E151 | 20 | 9 |
| | 45 years | PCT012E152 | 20 | 9 |
| | 46 years | PCT012E153 | 20 | 9 |
| | 47 years | PCT012E154 | 20 | 9 |
| | 48 years | PCT012E155 | 20 | 9 |
| | 49 years | PCT012E156 | 20 | 9 |
| | 50 years | PCT012E157 | 20 | 9 |
| | 51 years | PCT012E158 | 20 | 9 |
| | 52 years | PCT012E159 | 20 | 9 |
| | 53 years | PCT012E160 | 20 | 9 |
| | 54 years | PCT012E161 | 20 | 9 |
| | 55 years | PCT012E162 | 20 | 9 |
| | 56 years | PCT012E163 | 20 | 9 |
| | 57 years | PCT012E164 | 20 | 9 |
| | 58 years | PCT012E165 | 20 | 9 |
| | 59 years | PCT012E166 | 20 | 9 |
| | 60 years | PCT012E167 | 20 | 9 |
| | 61 years | PCT012E168 PCT012E169 | 20 20 | 9 |
| | 62 years | PCT012E170 | 20 | 9 |
| | 63 years 64 years | PCT012E170 | 20 | 9 |
| | 65 years | PCT012E171 | 20 | 9 |
| | US years | ICIUIZLI/Z | 20 | 9 |

| | | Data | | |
|---------|--|------------|------|------|
| Table | | dictionary | | |
| number | Table contents | reference | Seg- | Max |
| Hamber | | name | ment | size |
| | | папте | mene | 3120 |
| PCT12E. | SEX BY AGE (NATIVE HAWAIIAN AND OTHER PACIFIC ISLANDER ALONE) [209]_Con. | | | |
| | Total—Con. | | | |
| | Female—Con. | | | |
| | 66 years | PCT012E173 | 20 | 9 |
| | 67 years | PCT012E174 | 20 | 9 |
| | 68 years | PCT012E175 | 20 | 9 |
| | 69 years | PCT012E176 | 20 | 9 |
| | 70 years | PCT012E177 | 20 | 9 |
| | 71 years | PCT012E178 | 20 | 9 |
| | 72 years | PCT012E179 | 20 | 9 |
| | 73 years | PCT012E180 | 20 | 9 |
| | 74 years | PCT012E181 | 20 | 9 |
| | 75 years | PCT012E182 | 20 | 9 |
| | 76 years | PCT012E183 | 20 | 9 |
| | 77 years | PCT012E184 | 20 | 9 |
| | 78 years | PCT012E185 | 20 | 9 |
| | 79 years | PCT012E186 | 20 | 9 |
| | 80 years | PCT012E187 | 20 | 9 |
| | 81 years | PCT012E188 | 20 | 9 |
| | 82 years | PCT012E189 | 20 | 9 |
| | 83 years | PCT012E190 | 20 | 9 |
| | 84 years | PCT012E191 | 20 | 9 |
| | 85 years | PCT012E192 | 20 | 9 |
| | 86 years | PCT012E193 | 20 | 9 |
| | 87 years | PCT012E194 | 20 | 9 |
| | 88 years | PCT012E195 | 20 | 9 |
| | 89 years | PCT012E196 | 20 | 9 |
| | 90 years | PCT012E197 | 20 | 9 |
| | 91 years | PCT012E198 | 20 | 9 |
| | 92 years | PCT012E199 | 20 | 9 |
| | 93 years | PCT012E200 | 20 | 9 |
| | 94 years | PCT012E201 | 20 | 9 |
| | 95 years | PCT012E202 | 20 | 9 |
| | 96 years | PCT012E203 | 20 | 9 |
| | 97 years | PCT012E204 | 20 | 9 |
| | 98 years | PCT012E205 | 20 | 9 |
| | 99 years | PCT012E206 | 20 | 9 |
| | 100 to 104 years | PCT012E207 | 20 | 9 |
| | 105 to 109 years | PCT012E208 | 20 | 9 |
| | 110 years and over | PCT012E209 | 20 | 9 |

7–148 Data Dictionary

| | | Data | | |
|-----------|--|-------------------|-------------|--------------|
| Table | | dictionary | | |
| number | Table contents | reference | Seg- | Max |
| | | name | ment | size |
| File 21 | File Linking Fields (comma delimited) | 1 | L | |
| | The Limiting Fleids (communication) | Data | | |
| | Field size | dictionary | | |
| | FICIA SIZE | reference name | MAX size | Data type |
| File Ider | ntification | FILEID | 6 | A/N |
| | SAbbreviation (USPS) | STUSAB | 2 | A |
| • | eristic Iteration | CHARITER | 3 | A/N |
| Characte | eristic Iteration File Sequence Number | CIFSN | 2 | A/N |
| | Record Number | LOGRECNO | 7 | N |
| PCT12F. | SEX BY AGE (SOME OTHER RACE ALONE) [209] | | | |
| | Universe: People who are Some other race alone | | | |
| | Total: | PCT012F001 | 21 | 9 |
| | Male: | PCT012F002 | 21 | 9 |
| | Under 1 year | PCT012F003 | 21 | 9 |
| | 1 year | PCT012F004 | 21 | 9 |
| | 2 years | PCT012F005 | 21 | 9 |
| | 3 years | PCT012F006 | 21 | 9 |
| | 4 years | PCT012F007 | 21 | 9 |
| | 5 years | PCT012F008 | 21 | 9 |
| | 6 years | PCT012F009 | 21 | 9 |
| | 7 years | PCT012F010 | 21 | 9 |
| | 8 years | PCT012F011 | 21 | 9 |
| | 9 years | PCT012F012 | 21 | 9 |
| | 10 years | PCT012F013 | 21 | 9 |
| | 11 years | PCT012F014 | 21 | 9 |
| | 12 years | PCT012F015 | 21 | 9 |
| | 13 years | PCT012F016 | 21 | 9 |
| | 14 years | PCT012F017 | 21 | 9 |
| | 15 years | PCT012F018 | 21 | 9 |
| | 16 years | PCT012F019 | 21 | 9 |
| | 17 years | PCT012F020 | 21 | 9 |
| | 18 years | PCT012F021 | 21 | 9 |
| | 19 years | PCT012F022 | 21 | 9 |
| | 20 years | PCT012F023 | 21 | 9 |
| | 21 years | PCT012F024 | 21 | 9 |
| | 22 years | PCT012F025 | 21 | 9 |
| | 23 years | PCT012F026 | 21 | 9 |
| | 24 years | PCT012F027 | 21 | 9 |
| | 25 years | PCT012F027 | 21 | 9 |
| | 26 years | PCT012F028 | 21 | 9 |
| | 27 years | PCT012F030 | 21 | 9 |
| | - | | 21 | |
| | 28 years | PCT012F031 | 21 | 9 |
| | 29 years | PCT012F032 | | 9 |
| | 30 years | PCT012F033 | 21 | 9 |
| | 31 years | PCT012F034 | 21 | 9 |
| | 32 years | PCT012F035 | 21 | 9 |
| | 33 years | PCT012F036 | 21 | 9 |
| | 34 years | PCT012F037 | 21 | 9 |
| | 35 years | PCT012F038 | 21 | 9 |
| | 36 years | PCT012F039 | 21 | 9 |
| | | | | |

| | | Data | | |
|---------|--|------------|------|------|
| Table | Table soutouts | dictionary | | |
| number | Table contents | reference | Seg- | Max |
| | | name | ment | size |
| DCT12F | SEV DV ACE (SOME OTHER DACE ALONE) [200] Con | | • | |
| PCTTZF. | SEX BY AGE (SOME OTHER RACE ALONE) [209] —Con. Total—Con. | | | |
| | Male—Con. | | | |
| | 37 years | PCT012F040 | 21 | 9 |
| | 38 years | PCT012F041 | 21 | 9 |
| | 39 years | PCT012F042 | 21 | 9 |
| | 40 years | PCT012F043 | 21 | 9 |
| | 41 years | PCT012F044 | 21 | 9 |
| | 42 years | PCT012F045 | 21 | 9 |
| | 43 years | PCT012F045 | 21 | 9 |
| | 44 years | PCT012F047 | 21 | 9 |
| | 45 years | PCT012F047 | 21 | 9 |
| | 46 years | PCT012F048 | 21 | 9 |
| | • | PCT012F049 | 21 | 9 |
| | 47 years 48 years | PCT012F051 | 21 | 9 |
| | · | | 21 | 9 |
| | 49 years | PCT012F052 | | |
| | 50 years | PCT012F053 | 21 | 9 |
| | 51 years | PCT012F054 | 21 | 9 |
| | 52 years | PCT012F055 | 21 | 9 |
| | 53 years | PCT012F056 | 21 | 9 |
| | 54 years | PCT012F057 | 21 | 9 |
| | 55 years | PCT012F058 | 21 | 9 |
| | 56 years | PCT012F059 | 21 | 9 |
| | 57 years | PCT012F060 | 21 | 9 |
| | 58 years | PCT012F061 | 21 | 9 |
| | 59 years | PCT012F062 | 21 | 9 |
| | 60 years | PCT012F063 | 21 | 9 |
| | 61 years | PCT012F064 | 21 | 9 |
| | 62 years | PCT012F065 | 21 | 9 |
| | 63 years | PCT012F066 | 21 | 9 |
| | 64 years | PCT012F067 | 21 | 9 |
| | 65 years | PCT012F068 | 21 | 9 |
| | 66 years | PCT012F069 | 21 | 9 |
| | 67 years | PCT012F070 | 21 | 9 |
| | 68 years | PCT012F071 | 21 | 9 |
| | 69 years | PCT012F072 | 21 | 9 |
| | 70 years | PCT012F073 | 21 | 9 |
| | 71 years | PCT012F074 | 21 | 9 |
| | 72 years | PCT012F075 | 21 | 9 |
| | 73 years | PCT012F076 | 21 | 9 |
| | 74 years | PCT012F077 | 21 | 9 |
| | 75 years | PCT012F078 | 21 | 9 |
| | 76 years | PCT012F079 | 21 | 9 |
| | 77 years | PCT012F080 | 21 | 9 |
| | 78 years | PCT012F081 | 21 | 9 |
| | 79 years | PCT012F082 | 21 | 9 |
| | 80 years | PCT012F083 | 21 | 9 |
| | 81 years | PCT012F084 | 21 | 9 |
| | or years | | | _ |

7–150 Data Dictionary

| Table number | Table contents | Data dictionary reference name | Seg- ment | Max size |
|-----------------|---|---|--------------|-------------|
| PCT12E | SEX BY AGE (SOME OTHER RACE ALONE) [209]—Co | n | | |
| | Total—Con. | 111 | | |
| | Male—Con. | | | |
| | 83 years | PCT012F086 | 21 | 9 |
| | 84 years | PCT012F087 | 21 | 9 |
| | 85 years | PCT012F088 | 21 | 9 |
| | 86 years | PCT012F089 | 21 | 9 |
| | 87 years | PCT012F090 | 21 | 9 |
| | 88 years | PCT012F091 | 21 | 9 |
| | 89 years | PCT012F092 | 21 | 9 |
| | 90 years | PCT012F093 | 21 | 9 |
| | 91 years | PCT012F094 | 21 | 9 |
| | 92 years | PCT012F095 | 21 | 9 |
| | 93 years | PCT012F096 | 21 | 9 |
| | 94 years | PCT012F097 | 21 | 9 |
| | 95 years | PCT012F098 | 21 | 9 |
| | 96 years | PCT012F099 | 21 | 9 |
| | 97 years | PCT012F100 | 21 | 9 |
| | 98 years | PCT012F101 | 21 | 9 |
| | 99 years | PCT012F102 | 21 | 9 |
| | 100 to 104 years | PCT012F103 | 21 | 9 |
| | 105 to 109 years | PCT012F104 | 21 | 9 |
| | 110 years and over | PCT012F105 | 21 | 9 |
| | Female: | PCT012F106 | 21 | 9 |
| | Under 1 year | PCT012F107 | 21 | 9 |
| | 1 year | PCT012F108 | 21 | 9 |
| | 2 years | PCT012F109 | 21 | 9 |
| | 3 years | PCT012F110 | 21 | 9 |
| | 4 years | PCT012F111 | 21 | 9 |
| | 5 years | PCT012F112 | 21 | 9 |
| | 6 years | PCT012F113 | 21 | 9 |
| | 7 years | PCT012F114 | 21 | 9 |
| | 8 years | PCT012F115 | 21 | 9 |
| | 9 years | PCT012F116 | 21 | 9 |
| | 10 years | PCT012F117 | 21 | 9 |
| | 11 years | PCT012F118 | 21 | 9 |
| | 12 years | PCT012F119 | 21 | 9 |
| | 13 years | PCT012F120 | 21 | 9 |
| | 14 years | PCT012F121 | 21 | 9 |
| | 15 years | PCT012F122 | 21 | 9 |
| | 16 years | PCT012F123 | 21 | 9 |
| | 17 years | PCT012F124 | 21 | 9 |
| | 18 years | PCT012F125 | 21 | 9 |
| | 19 years | PCT012F126 | 21 | 9 |
| | 20 years | PCT012F127 | 21 | 9 |
| | 21 years | PCT012F128 | 21 | 9 |
| | 22 years | PCT012F129 | 21 | 9 |
| | 23 years | PCT012F130 | 21 | 9 |
| | 24 years | PCT012F131 | 21 | 9 |
| | | | | |

| Tabla | | Data | | |
|-----------------|---|------------|------|------|
| Table number | Table contents | dictionary | Coa | Max |
| number | | reference | Seg- | |
| | | name | ment | size |
| PCT12F. | SEX BY AGE (SOME OTHER RACE ALONE) [209]—Con. | | | |
| | Total—Con. | | | |
| | Female—Con. | | | |
| | 25 years | PCT012F132 | 21 | 9 |
| | 26 years | PCT012F133 | 21 | 9 |
| | 27 years | PCT012F134 | 21 | 9 |
| | 28 years | PCT012F135 | 21 | 9 |
| | 29 years | PCT012F136 | 21 | 9 |
| | 30 years | PCT012F137 | 21 | 9 |
| | 31 years | PCT012F138 | 21 | 9 |
| | 32 years | PCT012F139 | 21 | 9 |
| | 33 years | PCT012F140 | 21 | 9 |
| | 34 years | PCT012F141 | 21 | 9 |
| | 35 years | PCT012F142 | 21 | 9 |
| | 36 years | PCT012F143 | 21 | 9 |
| | 37 years | PCT012F144 | 21 | 9 |
| | 38 years | PCT012F145 | 21 | 9 |
| | 39 years | PCT012F146 | 21 | 9 |
| | 40 years | PCT012F147 | 21 | 9 |
| | 41 years | PCT012F148 | 21 | 9 |
| | 42 years | PCT012F149 | 21 | 9 |
| | 43 years | PCT012F150 | 21 | 9 |
| | 44 years | PCT012F151 | 21 | 9 |
| | 45 years | PCT012F152 | 21 | 9 |
| | 46 years | PCT012F153 | 21 | 9 |
| | 47 years | PCT012F154 | 21 | 9 |
| | 48 years | PCT012F155 | 21 | 9 |
| | 49 years | PCT012F156 | 21 | 9 |
| | 50 years | PCT012F157 | 21 | 9 |
| | 51 years | PCT012F158 | 21 | 9 |
| | 52 years | PCT012F159 | 21 | 9 |
| | 53 years | PCT012F160 | 21 | 9 |
| | 54 years | PCT012F161 | 21 | 9 |
| | 55 years | PCT012F162 | 21 | 9 |
| | 56 years | PCT012F163 | 21 | 9 |
| | 57 years | PCT012F164 | 21 | 9 |
| | 58 years | PCT012F165 | 21 | 9 |
| | 59 years | PCT012F166 | 21 | 9 |
| | 60 years | PCT012F167 | 21 | 9 |
| | 61 years | PCT012F168 | 21 | 9 |
| | 62 years | PCT012F169 | 21 | 9 |
| | 63 years | PCT012F170 | 21 | 9 |
| | 64 years | PCT012F171 | 21 | 9 |
| | 65 years | PCT012F172 | 21 | 9 |
| | 66 years | PCT012F173 | 21 | 9 |
| | 67 years | PCT012F174 | 21 | 9 |
| | 68 years | PCT012F175 | 21 | 9 |
| | oo years | | | |
| | 69 years | PCT012F176 | 21 | 9 |

7–152 Data Dictionary

| | | Data | | |
|-----------|---|--------------------|-------------|--------------|
| Table | Table contents | dictionary | | |
| number | Table contents | reference | Seg- | Max |
| | | name | ment | size |
| PCT12F. | SEX BY AGE (SOME OTHER RACE ALONE) [209]—Con. | | | |
| | Total—Con. | | | |
| | Female—Con. | | | |
| | 71 years | PCT012F178 | 21 | 9 |
| | 72 years | PCT012F179 | 21 | 9 |
| | 73 years | PCT012F180 | 21 | 9 |
| | 74 years | PCT012F181 | 21 | 9 |
| | 75 years | PCT012F182 | 21 | 9 |
| | 76 years | PCT012F183 | 21 | 9 |
| | 77 years | PCT012F184 | 21 | 9 |
| | 78 years | PCT012F185 | 21 | 9 |
| | 79 years | PCT012F186 | 21 | 9 |
| | 80 years | PCT012F187 | 21 | 9 |
| | 81 years | PCT012F188 | 21 | 9 |
| | 82 years | PCT012F189 | 21 | 9 |
| | 83 years | PCT012F190 | 21 | 9 |
| | 84 years | PCT012F191 | 21 | 9 |
| | 85 years | PCT012F192 | 21 | 9 |
| | 86 years | PCT012F193 | 21 | 9 |
| | 87 years | PCT012F194 | 21 | 9 |
| | 88 years | PCT012F195 | 21 | 9 |
| | 89 years | PCT012F196 | 21 | 9 |
| | 90 years | PCT012F197 | 21 | 9 |
| | 91 years | PCT012F198 | 21 | 9 |
| | 92 years | PCT012F199 | 21 | 9 |
| | 93 years | PCT012F200 | 21 | 9 |
| | 94 years | PCT012F201 | 21 | 9 |
| | 95 years | PCT012F202 | 21 | 9 |
| | 96 years | PCT012F203 | 21 | 9 |
| | 97 years | PCT012F204 | 21 | 9 |
| | 98 years | PCT012F205 | 21 | 9 |
| | 99 years | PCT012F206 | 21 | 9 |
| | 100 to 104 years | PCT012F207 | 21 | 9 |
| | 105 to 109 years | PCT012F208 | 21 | 9 |
| | 110 years and over | PCT012F209 | 21 | 9 |
| Eile 22 | File Linking Field (comme delimited) | | | |
| riie 22 | File Linking Field (comma delimited) | Date | | |
| | Field name | Data dictionary | **** | 5 |
| | | reference name | MAX size | Data type |
| File Iden | itification | FILEID | 6 | A/N |
| | J.SAbbreviation (USPS) | STUSAB | 2 | A |
| | eristic Iteration | CHARITER | 3 | A/N |
| | eristic Iteration File Sequence Number | CIFSN | 2 | A/N |
| | Record Number | LOGRECNO | 7 | N |
| | | | | |

| | | Data | | |
|--------|--|--------------------------|----------|--------|
| Table | Table contents | dictionary | _ | |
| number | | reference | Seg- | Max |
| | | name | ment | size |
| PCT12G | . SEX BY AGE (TWO OR MORE RACES) [209] | | | |
| | Universe: People who are Two or more races | | | |
| | Total: | PCT012G001 | 22 | 9 |
| | Male: | PCT012G002 | 22 | 9 |
| | Under 1 year | PCT012G003 | 22 | 9 |
| | 1 year | PCT012G004 | 22 | 9 |
| | 2 years | PCT012G005 | 22 | 9 |
| | 3 years | PCT012G006 | 22 | 9 |
| | 4 years | PCT012G007 | 22 | 9 |
| | 5 years | PCT012G008 | 22 | 9 |
| | 6 years | PCT012G009 | 22 | 9 |
| | 7 years | PCT012G010 | 22 | 9 |
| | 8 years | PCT012G011 | 22 | 9 |
| | 9 years | PCT012G012 | 22 | 9 |
| | 10 years | PCT012G013 | 22 | 9 |
| | 11 years | PCT012G014 | 22 | 9 |
| | 12 years | PCT012G015 | 22 | 9 |
| | 13 years | PCT012G016 | 22 | 9 |
| | 14 years | PCT012G017 | 22 | 9 |
| | 15 years | PCT012G018 | 22 | 9 |
| | 16 years 17 years | PCT012G019 | 22 22 | 9 9 |
| | 18 years | PCT012G020 PCT012G021 | 22 | 9 |
| | 19 years | PCT012G021 | 22 | 9 |
| | 20 years | PCT012G022 | 22 | 9 |
| | 21 years | PCT012G023 | 22 | 9 |
| | 22 years | PCT012G025 | 22 | 9 |
| | 23 years | PCT012G026 | 22 | 9 |
| | 24 years | PCT012G027 | 22 | 9 |
| | 25 years | PCT012G028 | 22 | 9 |
| | 26 years | PCT012G029 | 22 | 9 |
| | 27 years | PCT012G030 | 22 | 9 |
| | 28 years | PCT012G031 | 22 | 9 |
| | 29 years | PCT012G032 | 22 | 9 |
| | 30 years | PCT012G033 | 22 | 9 |
| | 31 years | PCT012G034 | 22 | 9 |
| | 32 years | PCT012G035 | 22 | 9 |
| | 33 years | PCT012G036 | 22 | 9 |
| | 34 years | PCT012G037 | 22 | 9 |
| | 35 years | PCT012G038 | 22 | 9 |
| | 36 years | PCT012G039 | 22 | 9 |
| | 37 years | PCT012G040 | 22 | 9 |
| | 38 years | PCT012G041 | 22 | 9 |
| | 39 years | PCT012G042 | 22 | 9 |
| | 40 years | PCT012G043 | 22 | 9 |
| | 41 years | PCT012G044 | 22 | 9 |
| | 42 years | PCT012G045 | 22 | 9 |
| | 43 years | PCT012G046 | 22 | 9 |
| | 44 years | PCT012G047 | 22 | 9 |
| | | | | |

7–154 Data Dictionary

| Table number | Table contents | Data dictionary reference name | Seg- ment | Max size |
|-----------------|------------------------------------|---|--------------|-------------|
| PCT12G. S | SEX BY AGE (TWO OR MORE RACES) [20 | 9] —Con. | | |
| ٦ | 「otal—Con. | | | |
| | Male—Con. | | | |
| | 45 years | PCT012G048 | 22 | 9 |
| | 46 years | PCT012G049 | 22 | 9 |
| | 47 years | PCT012G050 | 22 | 9 |
| | 48 years | PCT012G051 | 22 | 9 |
| | 49 years | PCT012G052 | 22 | 9 |
| | 50 years | PCT012G053 | 22 | 9 |
| | 51 years | PCT012G054 | 22 | 9 |
| | 52 years | PCT012G055 PCT012G056 | 22 22 | 9 |
| | 53 years 54 years | PCT012G036 PCT012G057 | 22 | 9 |
| | 55 years | PCT012G057 | 22 | 9 |
| | 56 years | PCT012G056 | 22 | 9 |
| | 57 years | PCT012G060 | 22 | 9 |
| | 58 years | PCT012G061 | 22 | 9 |
| | 59 years | PCT012G062 | 22 | 9 |
| | 60 years | PCT012G063 | 22 | 9 |
| | 61 years | PCT012G064 | 22 | 9 |
| | 62 years | PCT012G065 | 22 | 9 |
| | 63 years | PCT012G066 | 22 | 9 |
| | 64 years | PCT012G067 | 22 | 9 |
| | 65 years | PCT012G068 | 22 | 9 |
| | 66 years | PCT012G069 | 22 | 9 |
| | 67 years | PCT012G070 | 22 | 9 |
| | 68 years | PCT012G071 | 22 | 9 |
| | 69 years | PCT012G072 | 22 | 9 |
| | 70 years | PCT012G073 | 22 | 9 |
| | 71 years | PCT012G074 | 22 | 9 |
| | 72 years | PCT012G075 | 22 | 9 |
| | 73 years | PCT012G076 | 22 | 9 |
| | 74 years | PCT012G077 | 22 | 9 |
| | 75 years | PCT012G078 | 22 22 | 9 |
| | 76 years | PCT012G079 PCT012G080 | 22 | 9 9 |
| | 77 years | PCT012G080 PCT012G081 | 22 | 9 |
| | 78 years 79 years | PCT012G081 | 22 | 9 |
| | 80 years | PCT012G082 | 22 | 9 |
| | 81 years | PCT012G083 | 22 | 9 |
| | 82 years | PCT012G085 | 22 | 9 |
| | 83 years | PCT012G086 | 22 | 9 |
| | 84 years | PCT012G087 | 22 | 9 |
| | 85 years | PCT012G087 | 22 | 9 |
| | 86 years | PCT012G089 | 22 | 9 |
| | 87 years | PCT012G099 | 22 | 9 |
| | 88 years | PCT012G091 | 22 | 9 |
| | 89 years | PCT012G092 | 22 | 9 |
| | - | | | |

| Table number | Table contents | Data dictionary reference name | Seg- ment | Max size |
|-----------------|---------------------------------------|---|--------------|-------------|
| PCT12G | . SEX BY AGE (TWO OR MORE RACES) [209 | •]—Con. | | |
| | Total—Con. | | | |
| | Male—Con. | | | |
| | 91 years | PCT012G094 | 22 | 9 |
| | 92 years | PCT012G095 | 22 | 9 |
| | 93 years | PCT012G096 | 22 | 9 |
| | 94 years | PCT012G097 | 22 | 9 |
| | 95 years | PCT012G098 | 22 | 9 |
| | 96 years | PCT012G099 | 22 | 9 |
| | 97 years | PCT012G100 | 22 | 9 |
| | 98 years | PCT012G101 | 22 | 9 |
| | 99 years | PCT012G102 | 22 | 9 |
| | 100 to 104 years | PCT012G103 | 22 | 9 |
| | 105 to 109 years | PCT012G104 | 22 | 9 |
| | 110 years and over | PCT012G105 | 22 | 9 |
| | Female: | PCT012G106 | 22 | 9 |
| | Under 1 year | PCT012G107 | 22 | 9 |
| | 1 year | PCT012G108 | 22 | 9 |
| | 2 years | PCT012G109 | 22 | 9 |
| | 3 years | PCT012G110 | 22 | 9 |
| | 4 years | PCT012G111 | 22 | 9 |
| | 5 years | PCT012G112 | 22 | 9 |
| | 6 years | PCT012G113 | 22 | 9 |
| | 7 years | PCT012G114 | 22 | 9 |
| | 8 years | PCT012G115 | 22 | 9 |
| | 9 years | PCT012G116 | 22 | 9 |
| | 10 years | PCT012G117 | 22 | 9 |
| | 11 years | PCT012G118 | 22 | 9 |
| | 12 years | PCT012G119 | 22 | 9 |
| | 13 years | PCT012G120 | 22 | 9 |
| | 14 years | PCT012G121 | 22 | 9 |
| | 15 years | PCT012G122 | 22 | 9 |
| | 16 years | PCT012G123 | 22 | 9 |
| | 17 years | PCT012G124 PCT012G125 | 22 22 | 9 9 |
| | 18 years | | 22 | 9 |
| | 19 years | PCT012G126 PCT012G127 | 22 | 9 |
| | 20 years | | 22 | 9 |
| | 21 years | PCT012G128 PCT012G129 | 22 | 9 |
| | 22 years | PCT012G129 PCT012G130 | 22 | 9 |
| | 23 years 24 years | PCT012G130 | 22 | 9 |
| | 25 years | PCT012G131 | 22 | 9 |
| | 26 years | PCT012G132 PCT012G133 | 22 | 9 |
| | | PCT012G133 | 22 | 9 |
| | 27 years | PCT012G134 PCT012G135 | 22 | 9 |
| | 28 years | PCT012G135 PCT012G136 | 22 | 9 |
| | 29 years 30 years | PCT012G136 PCT012G137 | 22 | 9 |
| | 31 years | PCT012G137 PCT012G138 | 22 | 9 |
| | 32 years | PCT012G138 | 22 | 9 |
| | JZ years | 10120139 | 22 | 9 |

7–156 Data Dictionary

| Table number | Table contents | Data dictionary reference name | Seg- ment | Max size |
|-----------------|-------------------------------------|---|--------------|-------------|
| PCT12G. | SEX BY AGE (TWO OR MORE RACES) [209 | 9] —Con. | | |
| | Total—Con. | | | |
| | Female—Con. | | | |
| | 33 years | PCT012G140 | 22 | 9 |
| | 34 years | PCT012G141 | 22 | 9 |
| | 35 years | PCT012G142 | 22 | 9 |
| | 36 years | PCT012G143 | 22 | 9 |
| | 37 years | PCT012G144 | 22 | 9 |
| | 38 years | PCT012G145 | 22 | 9 |
| | 39 years | PCT012G146 | 22 | 9 |
| | 40 years | PCT012G147 | 22 | 9 |
| | 41 years | PCT012G148 | 22 | 9 |
| | 42 years | PCT012G149 | 22 | 9 |
| | 43 years | PCT012G150 | 22 | 9 |
| | 44 years | PCT012G151 | 22 | 9 |
| | 45 years | PCT012G152 | 22 | 9 |
| | 46 years | PCT012G153 | 22 | 9 |
| | 47 years | PCT012G154 | 22 | 9 |
| | 48 years | PCT012G155 | 22 | 9 |
| | 49 years | PCT012G156 | 22 | 9 |
| | 50 years | PCT012G157 | 22 | 9 |
| | 51 years | PCT012G158 | 22 | 9 |
| | 52 years | PCT012G159 | 22 | 9 |
| | 53 years | PCT012G160 | 22 | 9 |
| | 54 years | PCT012G161 | 22 | 9 |
| | 55 years | PCT012G162 | 22 | 9 |
| | 56 years | PCT012G163 | 22 | 9 |
| | 57 years | PCT012G164 | 22 | 9 |
| | 58 years | PCT012G165 | 22 | 9 |
| | 59 years | PCT012G166 | 22 | 9 |
| | 60 years | PCT012G167 | 22 | 9 |
| | 61 years | PCT012G168 | 22 | 9 |
| | 62 years | PCT012G169 | 22 | 9 |
| | 63 years | PCT012G170 | 22 | 9 |
| | 64 years | PCT012G171 | 22 | 9 |
| | 65 years | PCT012G172 | 22 | 9 |
| | 66 years | PCT012G173 | 22 | 9 |
| | 67 years | PCT012G174 | 22 | 9 |
| | 68 years | PCT012G175 | 22 | 9 |
| | 69 years | PCT012G176 | 22 | 9 |
| | 70 years | PCT012G177 | 22 | 9 |
| | 71 years | PCT012G178 | 22 | 9 |
| | 72 years | PCT012G179 | 22 | 9 |
| | 73 years | PCT012G180 | 22 | 9 |
| | 74 years | PCT012G181 | 22 | 9 |
| | 75 years | PCT012G182 | 22 | 9 |
| | 76 years | PCT012G183 | 22 | 9 |
| | 77 years | PCT012G184 | 22 | 9 |
| | , | | | _ |

| Table number | Table contents | Data dictionary reference name | Seg- ment | Max size |
|-----------------|--|---|--------------|--------------|
| PCT12G | SEX BY AGE (TWO OR MORE RACES) [209]—Con. | | | |
| | Total—Con. | | | |
| | Female—Con. | | | |
| | 79 years | PCT012G186 | 22 | 9 |
| | 80 years | PCT012G187 | 22 | 9 |
| | 81 years | PCT012G188 | 22 | 9 |
| | 82 years | PCT012G189 | 22 | 9 |
| | 83 years | PCT012G190 | 22 | 9 |
| | 84 years | PCT012G191 | 22 | 9 |
| | 85 years | PCT012G192 | 22 22 | 9 |
| | 86 years | PCT012G193 | 22 | 9 9 |
| | 87 years 88 years | PCT012G194 PCT012G195 | 22 | 9 |
| | 89 years | PCT012G193 | 22 | 9 |
| | 90 years | PCT012G190 | 22 | 9 |
| | 91 years | PCT012G197 | 22 | 9 |
| | 92 years | PCT012G199 | 22 | 9 |
| | 93 years | PCT012G200 | 22 | 9 |
| | 94 years | PCT012G201 | 22 | 9 |
| | 95 years | PCT012G202 | 22 | 9 |
| | 96 years | PCT012G203 | 22 | 9 |
| | 97 years | PCT012G204 | 22 | 9 |
| | 98 years | PCT012G205 | 22 | 9 |
| | 99 years | PCT012G206 | 22 | 9 |
| | 100 to 104 years | PCT012G207 | 22 | 9 |
| | 105 to 109 years | PCT012G208 | 22 | 9 |
| | 110 years and over | PCT012G209 | 22 | 9 |
| File 2 | 3 File Linking Fields (comma delimited) | | | |
| | Field name | Data dictionary reference name | MAX size | Data type |
| File Iden | tification | FILEID | 6 | A/N |
| State/U. | SAbbreviation (USPS) | STUSAB | 2 | Α |
| | eristic Iteration | CHARITER | 3 | A/N |
| | eristic Iteration File Sequence Number | CIFSN | 2 | A/N |
| Logical I | Record Number | LOGRECNO | 7 | N |
| PCT12H | SEX BY AGE (HISPANIC OR LATINO) [209] | | | |
| | Universe: People who are Hispanic or Latino | DCT010U001 | 2.2 | |
| | Total: | PCT012H001 | 23 | 9 |
| | Male: | PCT012H002 | 23 | 9 |
| | Under 1 year | PCT012H003 | 23 23 | 9 9 |
| | l year | PCT012H004 PCT012H005 | 23 | 9 |
| | 2 years 3 years | PCT012H005 PCT012H006 | 23 | 9 |
| | 4 years | PCT012H000 | 23 | 9 |
| | 5 years | PCT012H007 | 23 | 9 |
| | 5 years | . 0101211000 | 23 | 9 |

7–158 Data Dictionary

| | | dictionary reference name | Seg- ment | Max size |
|-----------|--------------------------------------|---------------------------------|--------------|-------------|
| PCT12H. 5 | SEX BY AGE (HISPANIC OR LATINO) [209 |)]—Con. | | |
| 7 | Total—Con. | | | |
| | Male—Con. | | | |
| | 6 years | PCT012H009 | 23 | 9 |
| | 7 years | PCT012H010 | 23 | 9 |
| | 8 years | PCT012H011 | 23 | 9 |
| | 9 years | PCT012H012 | 23 | 9 |
| | 10 years | PCT012H013 | 23 | 9 |
| | 11 years | PCT012H014 | 23 | 9 |
| | 12 years | PCT012H015 | 23 | 9 |
| | 13 years | PCT012H016 | 23 | 9 |
| | 14 years | PCT012H017 | 23 | 9 |
| | 15 years | PCT012H018 | 23 | 9 |
| | 16 years | PCT012H019 | 23 | 9 |
| | 17 years | PCT012H020 | 23 | 9 |
| | 18 years | PCT012H021 | 23 | 9 |
| | 19 years | PCT012H022 | 23 | 9 |
| | 20 years | PCT012H023 | 23 | 9 |
| | 21 years | PCT012H024 | 23 | 9 |
| | 22 years | PCT012H025 | 23 | 9 |
| | 23 years | PCT012H026 | 23 | 9 |
| | 24 years | PCT012H027 | 23 | 9 |
| | 25 years | PCT012H028 | 23 | 9 |
| | 26 years | PCT012H029 | 23 | 9 |
| | 27 years | PCT012H030 | 23 | 9 |
| | 28 years | PCT012H031 | 23 | 9 |
| | 29 years | PCT012H032 | 23 | 9 |
| | 30 years | PCT012H033 | 23 | 9 |
| | 31 years | PCT012H034 | 23 | 9 |
| | 32 years | PCT012H035 | 23 | 9 |
| | 33 years | PCT012H036 | 23 | 9 |
| | 34 years | PCT012H037 | 23 | |
| | 35 years | PCT012H038 | 23 23 | 9 |
| | 36 years 37 years | PCT012H039 PCT012H040 | 23 | 9 |
| | 38 years | PCT012H041 | 23 | 9 |
| | 39 years | PCT012H042 | 23 | 9 |
| | 40 years | PCT012H042 | 23 | 9 |
| | 41 years | PCT012H044 | 23 | 9 |
| | 42 years | PCT012H045 | 23 | 9 |
| | 43 years | PCT012H046 | 23 | 9 |
| | 44 years | PCT012H047 | 23 | 9 |
| | 45 years | PCT012H048 | 23 | 9 |
| | 46 years | PCT012H049 | 23 | 9 |
| | 47 years | PCT012H050 | 23 | 9 |
| | 48 years | PCT012H051 | 23 | 9 |
| | 49 years | PCT012H052 | 23 | 9 |
| | 50 years | PCT012H053 | 23 | 9 |
| | 51 years | PCT012H054 | 23 | 9 |

| Table number | Table contents | Data dictionary reference | Seg- | Max |
|--------------|--|---------------------------------|----------|--------|
| | | name | ment | size |
| DCT13U | SEV BY ACE (HISBANIC OR LATINO) [200 | N. Con | | |
| PCTTZH | . SEX BY AGE (HISPANIC OR LATINO) [209 Total—Con. | J—Con. | | |
| | Male—Con. | | | |
| | 52 years | PCT012H055 | 23 | 9 |
| | 53 years | PCT012H056 | 23 | 9 |
| | 54 years | PCT012H057 | 23 | 9 |
| | 55 years | PCT012H058 | 23 | 9 |
| | 56 years | PCT012H059 | 23 | 9 |
| | 57 years | PCT012H060 | 23 | 9 |
| | 58 years | PCT012H061 | 23 | 9 |
| | 59 years | PCT012H062 | 23 | 9 |
| | 60 years | PCT012H063 | 23 | 9 |
| | 61 years | PCT012H064 | 23 | 9 |
| | 62 years | PCT012H065 | 23 | 9 |
| | 63 years | PCT012H066 | 23 | 9 |
| | 64 years | PCT012H067 | 23 | 9 |
| | 65 years | PCT012H068 | 23 | 9 |
| | 66 years | PCT012H069 PCT012H070 | 23 23 | 9 9 |
| | 67 years 68 years | PCT012H070 | 23 | 9 |
| | 69 years | PCT012H071 | 23 | 9 |
| | 70 years | PCT012H073 | 23 | 9 |
| | 71 years | PCT012H073 | 23 | 9 |
| | 72 years | PCT012H075 | 23 | 9 |
| | 73 years | PCT012H076 | 23 | 9 |
| | 74 years | PCT012H077 | 23 | 9 |
| | 75 years | PCT012H078 | 23 | 9 |
| | 76 years | PCT012H079 | 23 | 9 |
| | 77 years | PCT012H080 | 23 | 9 |
| | 78 years | PCT012H081 | 23 | 9 |
| | 79 years | PCT012H082 | 23 | 9 |
| | 80 years | PCT012H083 | 23 | 9 |
| | 81 years | PCT012H084 | 23 | 9 |
| | 82 years | PCT012H085 | 23 | 9 |
| | 83 years | PCT012H086 | 23 | 9 |
| | 84 years | PCT012H087 | 23 | 9 |
| | 85 years | PCT012H088 | 23 | 9 |
| | 86 years | PCT012H089 | 23 | 9 |
| | 87 years | PCT012H090 | 23 | 9 |
| | 88 years | PCT012H091 | 23 | 9 |
| | 89 years | PCT012H092 | 23 | 9 |
| | 90 years | PCT012H093 | 23 | 9 |
| | 91 years | PCT012H094 | 23 | 9 |
| | 92 years | PCT012H095 | 23 | 9 |
| | 93 years | PCT012H096 | 23 | 9 |
| | 94 years | PCT012H097 | 23 | 9 |
| | 95 years | PCT012H098 | 23 | 9 |
| | 96 years | PCT012H099 | 23 | 9 |
| | 97 years | PCT012H100 | 23 | 9 |
| | | | | |

7–160 Data Dictionary

| Table number | Table contents | Data dictionary reference name | Seg- ment | Max size |
|-----------------|-------------------------------------|---|--------------|-------------|
| PCT12H. | SEX BY AGE (HISPANIC OR LATINO) [20 | 9] —Con. | | |
| | Total—Con. | | | |
| | Male—Con. | | | |
| | 98 years | PCT012H101 | 23 | 9 |
| | 99 years | PCT012H102 | 23 | 9 |
| | 100 to 104 years | PCT012H103 | 23 | 9 |
| | 105 to 109 years | PCT012H104 | 23 | 9 |
| | 110 years and over | PCT012H105 | 23 | 9 |
| | Female: | PCT012H106 | 23 | 9 |
| | Under 1 year | PCT012H107 | 23 | 9 |
| | l year | PCT012H108 | 23 | 9 |
| | 2 years | PCT012H109 | 23 | 9 |
| | 3 years | PCT012H110 | 23 | 9 |
| | 4 years | PCT012H111 | 23 | 9 |
| | 5 years | PCT012H112 | 23 | 9 |
| | 6 years | PCT012H113 | 23 | 9 |
| | 7 years | PCT012H114 | 23 | 9 |
| | 8 years | PCT012H115 | 23 | 9 |
| | 9 years | PCT012H116 | 23 | 9 |
| | 10 years | PCT012H117 | 23 | 9 |
| | 11 years | PCT012H118 | 23 | 9 |
| | 12 years | PCT012H119 | 23 | 9 |
| | 13 years | PCT012H120 | 23 | 9 |
| | 14 years | PCT012H121 | 23 | 9 |
| | 15 years | PCT012H122 | 23 | 9 |
| | 16 years | PCT012H123 | 23 | 9 |
| | 17 years | PCT012H124 | 23 | 9 |
| | 18 years | PCT012H125 | 23 | 9 |
| | 19 years | PCT012H126 PCT012H127 | 23 23 | 9 |
| | 20 years | PCT012H127 PCT012H128 | 23 | 9 |
| | 21 years | PCT012H128 PCT012H129 | 23 | 9 9 |
| | 22 years | PCT012H129 | 23 | 9 |
| | 23 years 24 years | PCT012H131 | 23 | 9 |
| | 25 years | PCT012H132 | 23 | 9 |
| | 26 years | PCT012H133 | 23 | 9 |
| | 27 years | PCT012H134 | 23 | 9 |
| | 28 years | PCT012H135 | 23 | 9 |
| | 29 years | PCT012H136 | 23 | 9 |
| | 30 years | PCT012H137 | 23 | 9 |
| | 31 years | PCT012H138 | 23 | 9 |
| | 32 years | PCT012H139 | 23 | 9 |
| | 33 years | PCT012H140 | 23 | 9 |
| | 34 years | PCT012H141 | 23 | 9 |
| | 35 years | PCT012H142 | 23 | 9 |
| | 36 years | PCT012H143 | 23 | 9 |
| | 37 years | PCT012H144 | 23 | 9 |
| | 38 years | PCT012H145 | 23 | 9 |
| | Jo years | ICIUIZIIITI | 23 | 9 |

| T-1-1- | | Data | | |
|--------|---|--------------------------|----------|-------------|
| Table | Table contents | dictionary | C | M |
| number | | reference | Seg- | Max size |
| | | name | ment | Size |
| PCT12H | . SEX BY AGE (HISPANIC OR LATINO) [209]—C | on. | | |
| | Total—Con. | | | |
| | Female—Con. | | | |
| | 40 years | PCT012H147 | 23 | 9 |
| | 41 years | PCT012H148 | 23 | 9 |
| | 42 years | PCT012H149 | 23 | 9 |
| | 43 years | PCT012H150 | 23 | 9 |
| | 44 years | PCT012H151 | 23 | 9 |
| | 45 years | PCT012H152 | 23 | 9 |
| | 46 years | PCT012H153 | 23 | 9 |
| | 47 years | PCT012H154 | 23 | 9 |
| | 48 years | PCT012H155 | 23 | 9 |
| | 49 years | PCT012H156 | 23 | 9 |
| | 50 years | PCT012H157 | 23 | 9 |
| | 51 years | PCT012H158 | 23 | 9 |
| | 52 years | PCT012H159 | 23 | 9 |
| | 53 years | PCT012H160 | 23 | 9 |
| | 54 years | PCT012H161 | 23 | 9 |
| | 55 years | PCT012H162 | 23 | 9 |
| | 56 years | PCT012H163 | 23 | 9 |
| | 57 years | PCT012H164 | 23 | 9 |
| | 58 years | PCT012H165 | 23 | 9 |
| | 59 years | PCT012H166 | 23 | 9 |
| | 60 years | PCT012H167 | 23 | 9 |
| | 61 years | PCT012H168 | 23 | 9 |
| | 62 years | PCT012H169 PCT012H170 | 23 23 | 9 |
| | 63 years 64 years | PCT012H170 PCT012H171 | 23 | 9 9 |
| | • | | 23 | 9 |
| | 65 years 66 years | PCT012H172 PCT012H173 | 23 | 9 |
| | 67 years | PCT012H173 | 23 | 9 |
| | 68 years | PCT012H174 | 23 | 9 |
| | 69 years | PCT012H176 | 23 | 9 |
| | 70 years | PCT012H177 | 23 | 9 |
| | 71 years | PCT012H178 | 23 | 9 |
| | 72 years | PCT012H179 | 23 | 9 |
| | 73 years | PCT012H180 | 23 | 9 |
| | 74 years | PCT012H181 | 23 | 9 |
| | 75 years | PCT012H182 | 23 | 9 |
| | 76 years | PCT012H183 | 23 | 9 |
| | 77 years | PCT012H184 | 23 | 9 |
| | 78 years | PCT012H185 | 23 | 9 |
| | 79 years | PCT012H186 | 23 | 9 |
| | 80 years | PCT012H187 | 23 | 9 |
| | 81 years | PCT012H188 | 23 | 9 |
| | 82 years | PCT012H189 | 23 | 9 |
| | 83 years | PCT012H190 | 23 | 9 |
| | 84 years | PCT012H191 | 23 | 9 |
| | 85 years | PCT012H192 | 23 | 9 |
| | • | | | |

7–162 Data Dictionary

| Table number | Table contents | Data dictionary reference name | Seg- ment | Max size |
|-----------------|---|---|--------------|--------------|
| PCT12H | I. SEX BY AGE (HISPANIC OR LATINO) [209]—Con. | | | |
| | Total—Con. | | | |
| | Female—Con. | DCT012U102 | 2.2 | • |
| | 86 years | PCT012H193 | 23 | 9 |
| | 87 years | PCT012H194 | 23 | 9 |
| | 88 years | PCT012H195 | 23 | 9 |
| | 89 years | PCT012H196 | 23 | 9 |
| | 90 years | PCT012H197 | 23 23 | 9 |
| | 91 years | PCT012H198 PCT012H199 | 23 | 9 |
| | 92 years 93 years | PCT012H199 | 23 | 9 |
| | 94 years | PCT012H200 | 23 | 9 |
| | 95 years | PCT012H201 | 23 | 9 |
| | 96 years | PCT012H203 | 23 | 9 |
| | 97 years | PCT012H204 | 23 | 9 |
| | 98 years | PCT012H205 | 23 | 9 |
| | 99 years | PCT012H206 | 23 | 9 |
| | 100 to 104 years | PCT012H207 | 23 | 9 |
| | 105 to 109 years | PCT012H208 | 23 | 9 |
| | 110 years and over | PCT012H209 | 23 | 9 |
| File 24 | File Linking Fields (comma delimited) | _ | | |
| | Field name | Data dictionary reference name | MAX size | Data type |
| File Ide | ntification | FILEID | 6 | A/N |
| State/U | .SAbbreviation (USPS) | STUSAB | 2 | Α |
| | eristic Iteration | CHARITER | 3 | A/N |
| | eristic Iteration File Sequence Number | CIFSN | 2 | A/N |
| Logical | Record Number | LOGRECNO | 7 | N |
| PCT12I. | SEX BY AGE (WHITE ALONE, NOT HISPANIC OR LATINO) [209] Universe: People who are White alone, not Hispanic or Latino | | | |
| | Total: | PCT012I001 | 24 | 9 |
| | Male: | PCT012I002 | 24 | 9 |
| | Under 1 year | PCT012I003 | 24 | 9 |
| | 1 year | PCT012I004 | 24 | 9 |
| | 2 years | PCT012I005 | 24 | 9 |
| | 3 years | PCT012I006 | 24 | 9 |
| | 4 years | PCT012I007 | 24 | 9 |
| | 5 years | PCT012I008 | 24 | 9 |
| | 6 years | PCT012I009 | 24 | 9 |
| | 7 years | PCT012I010 | 24 | 9 |
| | 8 years | PCT012I011 | 24 | 9 |
| | 9 years | PCT012I012 | 24 | 9 |
| | 10 years | PCT012I013 | 24 | 9 |
| | | | | |

| Table number | Table contents | Data dictionary reference name | Seg- ment | Max size |
|-----------------|--|---|--------------|-------------|
| PCT12I. | SEX BY AGE (WHITE ALONE, NOT HISPANIC OR | | | |
| | LATINO) [209] —Con. | | | |
| | Total—Con. | | | |
| | Male—Con. | | | |
| | 11 years | PCT012I014 | 24 | 9 |
| | 12 years | PCT012I015 | 24 | 9 |
| | 13 years | PCT012I016 | 24 | 9 |
| | 14 years | PCT012I017 | 24 | 9 |
| | 15 years | PCT012I018 | 24 | 9 |
| | 16 years | PCT012I019 | 24 | 9 |
| | 17 years | PCT012I020 | 24 | 9 |
| | 18 years | PCT012I021 | 24 | 9 |
| | 19 years | PCT012I022 | 24 | 9 |
| | 20 years | PCT012I023 | 24 | 9 |
| | 21 years | PCT012I024 | 24 | 9 |
| | 22 years | PCT012I025 | 24 | 9 |
| | 23 years | PCT012I026 | 24 | 9 |
| | 24 years | PCT012I027 | 24 | 9 |
| | 25 years | PCT012I028 | 24 | 9 |
| | 26 years | PCT012I029 | 24 | 9 |
| | 27 years | PCT012I030 | 24 | 9 |
| | 28 years | PCT012I031 | 24 | 9 |
| | 29 years | PCT012I032 | 24 | 9 |
| | 30 years | PCT012I033 | 24 | 9 |
| | 31 years | PCT012I034 | 24 | 9 |
| | 32 years | PCT012I035 | 24 | 9 |
| | 33 years | PCT012I036 | 24 | 9 |
| | 34 years | PCT012I037 | 24 | 9 |
| | 35 years | PCT012I038 | 24 | 9 |
| | 36 years | PCT012I039 | 24 | 9 |
| | 37 years | PCT012I040 | 24 | 9 |
| | 38 years | PCT012I041 | 24 | 9 |
| | 39 years | PCT012I042 | 24 | 9 |
| | 40 years | PCT012I043 | 24 | 9 |
| | 41 years | PCT012I044 | 24 | 9 |
| | 42 years | PCT012I045 | 24 | 9 |
| | 43 years | PCT012I046 | 24 | 9 |
| | 44 years | PCT012I047 | 24 | 9 |
| | 45 years | PCT012I048 | 24 | 9 |
| | 46 years | PCT012I049 | 24 | 9 |
| | 47 years | PCT012I050 | 24 | 9 |
| | 48 years | PCT012I051 | 24 | 9 |
| | 49 years | PCT012I052 | 24 | 9 |
| | 50 years | PCT012I053 | 24 | 9 |
| | 51 years | PCT012I054 | 24 | 9 |
| | 52 years | PCT012I055 | 24 | 9 |
| | 53 years | PCT012I056 | 24 | 9 |
| | 54 years | PCT012I057 | 24 | 9 |
| | 55 years | PCT012I058 | 24 | 9 |

7–164 Data Dictionary

| Table number | Table contents | Data dictionary reference name | Seg- ment | Max size |
|-----------------|--|---|--------------|-------------|
| PCT12I | SEX BY AGE (WHITE ALONE, NOT HISPANIC OR | | | |
| PC1121. | LATINO) [209]—Con. | | | |
| | Total—Con. | | | |
| | Male—Con. | | | |
| | 56 years | PCT012I059 | 24 | 9 |
| | 57 years | PCT012I060 | 24 | 9 |
| | 58 years | PCT012I061 | 24 | 9 |
| | 59 years | PCT012I062 | 24 | 9 |
| | 60 years | PCT012I063 | 24 | 9 |
| | 61 years | PCT012I064 | 24 | 9 |
| | 62 years | PCT012I065 | 24 | 9 |
| | 63 years | PCT012I066 | 24 | 9 |
| | 64 years | PCT012I067 | 24 | 9 |
| | 65 years | PCT012I068 | 24 | 9 |
| | 66 years | PCT012I069 | 24 | 9 |
| | 67 years | PCT012I070 | 24 | 9 |
| | 68 years | PCT012I071 | 24 | 9 |
| | 69 years | PCT012I072 | 24 | 9 |
| | 70 years | PCT012I073 | 24 | 9 |
| | 71 years | PCT012I074 | 24 | 9 |
| | 72 years | PCT012I075 | 24 | 9 |
| | 73 years | PCT012I076 | 24 | 9 |
| | 74 years | PCT012I077 | 24 | 9 |
| | 75 years | PCT012I078 | 24 | 9 |
| | 76 years | PCT012I079 | 24 | 9 |
| | 77 years | PCT012I080 | 24 | 9 |
| | 78 years | PCT012I081 | 24 | 9 |
| | 79 years | PCT012I082 | 24 | 9 |
| | 80 years | PCT012I083 | 24 | 9 |
| | 81 years | PCT012I084 | 24 | 9 |
| | 82 years | PCT012I085 | 24 | 9 |
| | 83 years | PCT012I086 | 24 | 9 |
| | 84 years | PCT012I087 | 24 | 9 |
| | 85 years | PCT012I088 | 24 | 9 |
| | 86 years | PCT012I089 | 24 | 9 |
| | 87 years | PCT012I090 | 24 | 9 |
| | 88 years | PCT012I091 | 24 | 9 |
| | 89 years | PCT012I092 | 24 | 9 |
| | 90 years | PCT012I093 | 24 | 9 |
| | 91 years | PCT012I094 | 24 | 9 |
| | 92 years | PCT012I095 | 24 | 9 |
| | 93 years | PCT012I096 | 24 | 9 |
| | 94 years | PCT012I097 | 24 | 9 |
| | 95 years | PCT012I098 | 24 | 9 |
| | 96 years | PCT012I099 | 24 | 9 |
| | 97 years | PCT012I100 | 24 | 9 |
| | 98 years | PCT012I101 | 24 | 9 |
| | | | | |
| | 99 years 100 to 104 years | PCT012I102 PCT012I103 | 24 | 9 |

| | | Data | | |
|---------|---|--------------------------|----------|--------|
| Table | Table contents | dictionary | | |
| number | Table contents | reference | Seg- | Max |
| | | name | ment | size |
| PCT12I. | SEX BY AGE (WHITE ALONE, NOT HISPANIC OR LATINO) [209]—Con. | | • | |
| | Total—Con. | | | |
| | Male—Con. | | | |
| | 105 to 109 years | PCT012I104 | 24 | 9 |
| | 110 years and over | PCT012I105 | 24 | 9 |
| | Female: | PCT012I106 | 24 | 9 |
| | Under 1 year | PCT012I107 | 24 | 9 |
| | l year | PCT012I108 | 24 | 9 |
| | 2 years | PCT012I109 | 24 | 9 |
| | 3 years | PCT012I110 | 24 | 9 |
| | 4 years | PCT012I111 | 24 | 9 |
| | 5 years | PCT012I112 | 24 | 9 |
| | 6 years | PCT012I113 | 24 | 9 |
| | 7 years 8 years | PCT012I114 | 24 24 | 9 |
| | 9 years | PCT012I115 PCT012I116 | 24 | 9 9 |
| | 10 years | PCT0121110 | 24 | 9 |
| | 11 years | PCT0121117 | 24 | 9 |
| | 12 years | PCT0121119 | 24 | 9 |
| | 13 years | PCT01211120 | 24 | 9 |
| | 14 years | PCT012I121 | 24 | 9 |
| | 15 years | PCT012I122 | 24 | 9 |
| | 16 years | PCT012I123 | 24 | 9 |
| | 17 years | PCT012I124 | 24 | 9 |
| | 18 years | PCT012I125 | 24 | 9 |
| | 19 years | PCT012I126 | 24 | 9 |
| | 20 years | PCT012I127 | 24 | 9 |
| | 21 years | PCT012I128 | 24 | 9 |
| | 22 years | PCT012I129 | 24 | 9 |
| | 23 years | PCT012I130 | 24 | 9 |
| | 24 years | PCT012I131 | 24 | 9 |
| | 25 years | PCT012I132 | 24 | 9 |
| | 26 years | PCT012I133 | 24 | 9 |
| | 27 years | PCT012I134 | 24 | 9 |
| | 28 years | PCT012I135 | 24 | 9 |
| | 29 years | PCT012I136 | 24 | 9 |
| | 30 years | PCT012I137 | 24 | 9 |
| | 31 years | PCT012I138 | 24 | 9 |
| | 32 years | PCT012I139 | 24 | 9 |
| | 33 years | PCT012I140 | 24 | 9 |
| | 34 years | PCT012I141 | 24 | 9 |
| | 35 years | PCT012I142 PCT012I143 | 24 24 | 9 9 |
| | 36 years 37 years | PCT0121143 PCT0121144 | 24 24 | 9 |
| | 38 years | PCT0121144 PCT0121145 | 24 24 | 9 |
| | 39 years | PCT0121145 PCT0121146 | 24 24 | 9 |
| | 40 years | PCT0121140 PCT0121147 | 24 | 9 |
| | 41 years | PCT0121147 | 24 | 9 |
| | TI YCUIS | 1010121170 | 47 | 9 |

7–166 Data Dictionary

| Table number | Table contents | Data dictionary reference name | Seg- ment | Max size |
|-----------------|---|---|--------------|-------------|
| PCT12I. | SEX BY AGE (WHITE ALONE, NOT HISPANIC OR LATINO) [209]—Con. | | | |
| | Total—Con. | | | |
| | Female—Con. | | | |
| | 42 years | PCT012I149 | 24 | 9 |
| | 43 years | PCT012I150 | 24 | 9 |
| | 44 years | PCT012I151 | 24 | 9 |
| | 45 years | PCT012I152 | 24 | 9 |
| | 46 years | PCT012I153 | 24 | 9 |
| | 47 years | PCT012I154 | 24 | 9 |
| | 48 years | PCT012I155 | 24 | 9 |
| | 49 years | PCT012I156 PCT012I157 | 24 | 9 |
| | 50 years | PCT012I157 | 24 24 | 9 |
| | 51 years | PCT0121158 PCT0121159 | 24 | 9 9 |
| | 52 years 53 years | PCT012I139 | 24 | 9 |
| | 54 years | PCT0121161 | 24 | 9 |
| | 55 years | PCT0121161 | 24 | 9 |
| | 56 years | PCT0121163 | 24 | 9 |
| | 57 years | PCT012I164 | 24 | 9 |
| | 58 years | PCT012I165 | 24 | 9 |
| | 59 years | PCT012I166 | 24 | 9 |
| | 60 years | PCT012I167 | 24 | 9 |
| | 61 years | PCT012I168 | 24 | 9 |
| | 62 years | PCT012I169 | 24 | 9 |
| | 63 years | PCT012I170 | 24 | 9 |
| | 64 years | PCT012I171 | 24 | 9 |
| | 65 years | PCT012I172 | 24 | 9 |
| | 66 years | PCT012I173 | 24 | 9 |
| | 67 years | PCT012I174 | 24 | 9 |
| | 68 years | PCT012I175 | 24 | 9 |
| | 69 years | PCT012I176 | 24 | 9 |
| | 70 years | PCT012I177 | 24 | 9 |
| | 71 years | PCT012I178 | 24 | 9 |
| | 72 years | PCT012I179 | 24 | 9 |
| | 73 years | PCT012I180 | 24 | 9 |
| | 74 years | PCT012I181 | 24 | 9 |
| | 75 years | PCT012I182 | 24 | 9 |
| | 76 years | PCT012I183 | 24 | 9 |
| | 77 years | PCT012I184 | 24 | 9 |
| | 78 years | PCT012I185 | 24 | 9 |
| | 79 years | PCT012I186 | 24 | 9 |
| | 80 years | PCT012I187 | 24 | 9 |
| | 81 years | PCT012I188 | 24 | 9 |
| | 82 years | PCT012I189 | 24 | 9 |
| | 83 years | PCT012I190 | 24 | 9 |
| | 84 years | PCT012I191 | 24 | 9 |
| | 85 years | PCT012I192 | 24 | 9 |
| | 86 years | PCT012I193 | 24 | 9 |

| Table number | Table contents | Data dictionary reference name | Seg- ment | Max size |
|-----------------|---|---|--------------|--------------|
| PCT12I. | SEX BY AGE (WHITE ALONE, NOT HISPANIC OR | | | |
| | LATINO) [209] —Con. | | | |
| | Total—Con. | | | |
| | Female—Con. | | | |
| | 87 years | PCT012I194 | 24 | 9 |
| | 88 years | PCT012I195 | 24 | 9 |
| | 89 years | PCT012I196 | 24 | 9 |
| | 90 years | PCT012I197 | 24 | 9 |
| | 91 years | PCT012I198 | 24 | 9 |
| | 92 years | PCT012I199 | 24 | 9 |
| | 93 years | PCT012I200 | 24 | 9 |
| | 94 years | PCT012I201 | 24 | 9 |
| | 95 years | PCT012I202 | 24 | 9 |
| | 96 years | PCT012I203 | 24 | 9 |
| | 97 years | PCT012I204 | 24 | 9 |
| | 98 years | PCT012I205 | 24 | 9 |
| | 99 years | PCT012I206 | 24 | 9 |
| | 100 to 104 years | PCT012I207 | 24 | 9 |
| | 105 to 109 years | PCT012I208 | 24 | 9 |
| | 110 years and over | PCT012I209 | 24 | 9 |
| File 25 l | File Linking Fields (comma delimited) | Data | | |
| | Field name | dictionary reference name | MAX size | Data type |
| | itification | FILEID | 6 | A/N |
| State/U. | SAbbreviation (USPS) | STUSAB | 2 | Α |
| | eristic Iteration | CHARITER | 3 | A/N |
| | eristic Iteration File Sequence Number | CIFSN | 2 | A/N |
| Logical | Record Number | LOGRECNO | 7 | N |
| PCT12J. | SEX BY AGE (BLACK OR AFRICAN AMERICAN ALONE, NOT HISPANIC OR LATINO) [209] Universe: People who are Black or African American | | | |
| | alone, not Hispanic or Latino | DCT0121001 | 25 | 0 |
| | Total: | PCT012J001 | 25 | 9 |
| | Male: | PCT012J002 | 25 | 9 |
| | Under 1 year | PCT012J003 | 25 | 9 |
| | l year | PCT012J004 | 25 | 9 |
| | 2 years | PCT012J005 | 25 | 9 |
| | 3 years | PCT012J006 | 25 | 9 |
| | 4 years | PCT012J007 | 25 | 9 |
| | 5 years | PCT012J008 | 25 | 9 |
| | 6 years | PCT012J009 | 25 | 9 |
| | 7 years | PCT012J010 | 25 | 9 |
| | 8 years | PCT012J011 | 25 | 9 |
| | 9 years | PCT012J012 | 25 | 9 |
| | 10 years | PCT012J013 | 25 | 9 |
| | | | | |

7–168 Data Dictionary

| PCT12]. SEX BY AGE (BLACK OR AFRICAN AMERICAN ALONE, NOT HISPANIC OR LATINO) [209]—Con. Total—Con. Male—Con. 11 years PCT012 014 25 9 12 years PCT012 016 25 9 13 years PCT012 016 25 9 14 years PCT012 018 25 9 16 years PCT012 018 25 9 16 years PCT012 019 25 9 17 years PCT012 019 25 9 18 years PCT012 020 25 9 18 years PCT012 020 25 9 19 years PCT012 021 25 9 19 years PCT012 022 25 9 20 years PCT012 023 25 9 21 years PCT012 024 25 9 22 years PCT012 026 25 9 23 years PCT012 026 25 9 24 years PCT012 026 25 9 25 years PCT012 026 25 9 26 years PCT012 027 25 9 27 years PCT012 028 25 9 28 years PCT012 028 25 9 29 years PCT012 028 25 9 26 years PCT012 028 25 9 27 years PCT012 028 25 9 28 years PCT012 029 25 9 29 years PCT012 030 25 9 30 years PCT012 031 25 9 31 years PCT012 031 25 9 31 years PCT012 032 25 9 33 years PCT012 032 25 9 34 years PCT012 031 25 9 35 years PCT012 034 25 9 36 years PCT012 036 25 9 37 years PCT012 037 25 9 38 years PCT012 036 25 9 34 years PCT012 037 25 9 35 years PCT012 036 25 9 34 years PCT012 037 25 9 35 years PCT012 037 25 9 36 years PCT012 037 25 9 37 years PCT012 037 25 9 38 years PCT012 036 25 9 39 years PCT012 037 25 9 34 years PCT012 037 25 9 34 years PCT012 037 25 9 34 years PCT012 040 25 9 34 years PCT012 045 25 9 34 years PCT012 046 25 9 34 years PCT012 047 25 9 34 years PCT012 048 25 9 35 years PCT012 049 25 9 36 years PCT012 045 25 9 37 years PCT012 045 25 9 38 years PCT012 045 25 9 39 years PCT012 045 25 9 30 years PCT012 045 25 9 31 years PCT012 045 25 9 34 years PCT012 045 25 9 35 years PCT012 055 25 9 36 years PCT012 055 25 9 36 years PCT012 055 25 9 37 years PCT012 055 25 9 38 years PCT012 055 25 9 39 years P | Table number | Table contents | Data dictionary reference name | Seg- ment | Max size |
|--|-----------------|---------------------------------------|---|--------------|-------------|
| Male—Con. 11 years PCT012J014 25 9 12 years PCT012J016 25 9 13 years PCT012J016 25 9 14 years PCT012J017 25 9 15 years PCT012J018 25 9 16 years PCT012J018 25 9 16 years PCT012J019 25 9 17 years PCT012J019 25 9 18 years PCT012J020 25 9 18 years PCT012J021 25 9 19 years PCT012J022 25 9 20 years PCT012J023 25 9 21 years PCT012J024 25 9 22 years PCT012J024 25 9 23 years PCT012J026 25 9 24 years PCT012J026 25 9 25 years PCT012J027 25 9 26 years PCT012J027 25 9 27 years PCT012J028 25 9 28 years PCT012J028 25 9 29 years PCT012J028 25 9 27 years PCT012J029 25 9 28 years PCT012J030 25 9 29 years PCT012J030 25 9 30 years PCT012J031 25 9 30 years PCT012J032 25 9 31 years PCT012J034 25 9 32 years PCT012J035 25 9 33 years PCT012J036 25 9 34 years PCT012J037 25 9 35 years PCT012J037 25 9 36 years PCT012J037 25 9 37 years PCT012J036 25 9 38 years PCT012J037 25 9 39 years PCT012J037 25 9 37 years PCT012J037 25 9 38 years PCT012J037 25 9 39 years PCT012J037 25 9 37 years PCT012J037 25 9 38 years PCT012J037 25 9 39 years PCT012J037 25 9 37 years PCT012J037 25 9 38 years PCT012J037 25 9 39 years PCT012J037 25 9 37 years PCT012J037 25 9 38 years PCT012J037 25 9 39 years PCT012J040 25 9 40 years PCT012J041 25 9 41 years PCT012J044 25 9 42 years PCT012J044 25 9 43 years PCT012J044 25 9 44 years PCT012J044 25 9 45 years PCT012J045 25 9 46 years PCT012J046 25 9 47 years PCT012J046 25 9 48 years PCT012J046 25 9 49 years PCT012J049 25 9 49 years PCT012J056 25 9 49 years PCT012J057 25 9 49 years PCT012J057 25 9 | PCT12J. | NOT HISPANIC OR LATINO) [209]—Con. | | | |
| 11 years | | | | | |
| 12 years | | | DCT0101014 | 2.5 | |
| 13 years | | | _ | | |
| 14 years | | | _ | | |
| 15 years | | | _ | | |
| 16 years | | · · · · · · · · · · · · · · · · · · · | _ | | |
| 17 years | | · · · · · · · · · · · · · · · · · · · | | | |
| 18 years | | | _ | | |
| 19 years | | | _ | | |
| 20 years | | | _ | | |
| 21 years | | | _ | | |
| 22 years PCT012J025 25 9 23 years PCT012J026 25 9 24 years PCT012J027 25 9 25 years PCT012J028 25 9 26 years PCT012J029 25 9 27 years PCT012J030 25 9 28 years PCT012J031 25 9 30 years PCT012J031 25 9 30 years PCT012J033 25 9 31 years PCT012J034 25 9 32 years PCT012J034 25 9 33 years PCT012J036 25 9 34 years PCT012J036 25 9 35 years PCT012J037 25 9 36 years PCT012J037 25 9 36 years PCT012J038 25 9 37 years PCT012J038 25 9 38 years PCT012J039 25 9 39 years PCT012J040 25 9 40 years PCT012J042 | | | _ | | |
| 23 years PCT012J026 25 9 24 years PCT012J027 25 9 25 years PCT012J028 25 9 26 years PCT012J029 25 9 27 years PCT012J030 25 9 28 years PCT012J031 25 9 28 years PCT012J031 25 9 30 years PCT012J032 25 9 31 years PCT012J034 25 9 32 years PCT012J034 25 9 33 years PCT012J034 25 9 34 years PCT012J035 25 9 35 years PCT012J036 25 9 36 years PCT012J036 25 9 37 years PCT012J036 25 9 38 years PCT012J036 25 9 39 years PCT012J036 25 9 39 years PCT012J039 25 9 30 years PCT012J039 25 9 31 years PCT012J039 25 9 32 years PCT012J040 25 9 33 years PCT012J040 25 9 40 years PCT012J041 25 9 41 years PCT012J042 25 9 41 years PCT012J042 25 9 42 years PCT012J044 25 9 43 years PCT012J044 25 9 44 years PCT012J045 25 9 45 years PCT012J046 25 9 46 years PCT012J046 25 9 47 years PCT012J048 25 9 48 years PCT012J048 25 9 47 years PCT012J049 25 9 48 years PCT012J049 25 9 49 years PCT012J050 25 9 50 years PCT012J051 25 9 50 years PCT012J052 25 9 50 years PCT012J052 25 9 51 years PCT012J055 25 9 52 years PCT012J056 25 9 53 years PCT012J056 25 9 53 years PCT012J056 25 9 54 years PCT012J056 25 9 55 years PCT012J056 25 9 55 years PCT012J056 25 9 55 years PCT012J056 25 9 56 years PCT012J057 25 9 | | | _ | | |
| 24 years PCT012J027 25 9 25 years PCT012J029 25 9 26 years PCT012J030 25 9 27 years PCT012J031 25 9 28 years PCT012J031 25 9 29 years PCT012J032 25 9 30 years PCT012J033 25 9 31 years PCT012J034 25 9 32 years PCT012J034 25 9 33 years PCT012J035 25 9 34 years PCT012J036 25 9 34 years PCT012J036 25 9 35 years PCT012J036 25 9 36 years PCT012J038 25 9 37 years PCT012J038 25 9 37 years PCT012J039 25 9 37 years PCT012J040 25 9 39 years PCT012J040 25 9 40 years PCT012J044 25 9 41 years PCT012J044 | | | _ | | |
| 25 years PCT012J028 25 9 26 years PCT012J029 25 9 27 years PCT012J030 25 9 28 years PCT012J031 25 9 29 years PCT012J032 25 9 30 years PCT012J033 25 9 31 years PCT012J034 25 9 32 years PCT012J036 25 9 33 years PCT012J036 25 9 34 years PCT012J037 25 9 35 years PCT012J037 25 9 35 years PCT012J038 25 9 36 years PCT012J038 25 9 37 years PCT012J038 25 9 37 years PCT012J038 25 9 38 years PCT012J040 25 9 38 years PCT012J040 25 9 39 years PCT012J042 25 9 40 years PCT012J044 25 9 42 years PCT012J044 | | | _ | | |
| 26 years PCT012J029 25 9 27 years PCT012J030 25 9 28 years PCT012J031 25 9 29 years PCT012J032 25 9 30 years PCT012J033 25 9 31 years PCT012J034 25 9 32 years PCT012J036 25 9 33 years PCT012J036 25 9 34 years PCT012J037 25 9 35 years PCT012J038 25 9 36 years PCT012J038 25 9 37 years PCT012J039 25 9 38 years PCT012J040 25 9 38 years PCT012J040 25 9 39 years PCT012J041 25 9 40 years PCT012J043 25 9 41 years PCT012J044 25 9 42 years PCT012J045 25 9 43 years PCT012J045 25 9 45 years PCT012J048 | | • | _ | | |
| 27 years PCT012J030 25 9 28 years PCT012J031 25 9 29 years PCT012J032 25 9 30 years PCT012J033 25 9 31 years PCT012J035 25 9 32 years PCT012J036 25 9 33 years PCT012J036 25 9 34 years PCT012J037 25 9 35 years PCT012J038 25 9 36 years PCT012J039 25 9 37 years PCT012J040 25 9 38 years PCT012J040 25 9 39 years PCT012J041 25 9 40 years PCT012J042 25 9 40 years PCT012J043 25 9 41 years PCT012J044 25 9 42 years PCT012J044 25 9 43 years PCT012J046 25 9 44 years PCT012J048 25 9 45 years PCT012J048 | | | _ | | |
| 28 years PCT012J031 25 9 29 years PCT012J032 25 9 30 years PCT012J033 25 9 31 years PCT012J034 25 9 32 years PCT012J035 25 9 33 years PCT012J036 25 9 34 years PCT012J037 25 9 35 years PCT012J038 25 9 36 years PCT012J039 25 9 37 years PCT012J040 25 9 38 years PCT012J040 25 9 39 years PCT012J041 25 9 40 years PCT012J042 25 9 40 years PCT012J042 25 9 41 years PCT012J043 25 9 42 years PCT012J043 25 9 43 years PCT012J045 25 9 44 years PCT012J046 25 9 45 years PCT012J046 25 9 46 years PCT012J048 | | | _ | | |
| 29 years PCT012J032 25 9 30 years PCT012J033 25 9 31 years PCT012J034 25 9 32 years PCT012J035 25 9 33 years PCT012J036 25 9 34 years PCT012J037 25 9 35 years PCT012J038 25 9 36 years PCT012J039 25 9 37 years PCT012J040 25 9 38 years PCT012J041 25 9 39 years PCT012J042 25 9 40 years PCT012J042 25 9 41 years PCT012J043 25 9 42 years PCT012J044 25 9 43 years PCT012J044 25 9 43 years PCT012J045 25 9 45 years PCT012J046 25 9 46 years PCT012J048 25 9 47 years PCT012J050 25 9 48 years PCT012J050 | | | _ | | |
| 30 years | | • | | | |
| 31 years | | | | | |
| 32 years PCT012J035 25 9 33 years PCT012J036 25 9 34 years PCT012J037 25 9 35 years PCT012J038 25 9 36 years PCT012J039 25 9 37 years PCT012J040 25 9 38 years PCT012J041 25 9 39 years PCT012J042 25 9 40 years PCT012J043 25 9 41 years PCT012J044 25 9 42 years PCT012J045 25 9 43 years PCT012J046 25 9 44 years PCT012J046 25 9 45 years PCT012J047 25 9 46 years PCT012J048 25 9 47 years PCT012J048 25 9 48 years PCT012J049 25 9 49 years PCT012J050 25 9 49 years PCT012J050 25 9 50 years PCT012J051 25 9 51 years PCT012J055 25 9 52 years PCT012J055 25 9 53 years PCT012J056 25 9 54 years PCT012J056 25 9 55 years PCT012J056 25 9 | | | _ | 25 | |
| 33 years PCT012J036 25 9 34 years PCT012J037 25 9 35 years PCT012J038 25 9 36 years PCT012J039 25 9 37 years PCT012J040 25 9 38 years PCT012J041 25 9 39 years PCT012J042 25 9 40 years PCT012J042 25 9 41 years PCT012J044 25 9 42 years PCT012J044 25 9 43 years PCT012J045 25 9 44 years PCT012J046 25 9 45 years PCT012J046 25 9 46 years PCT012J047 25 9 46 years PCT012J048 25 9 47 years PCT012J049 25 9 48 years PCT012J049 25 9 49 years PCT012J050 25 9 49 years PCT012J050 25 9 50 years PCT012J051 25 9 51 years PCT012J052 25 9 52 years PCT012J053 25 9 53 years PCT012J055 25 9 53 years PCT012J056 25 9 54 years PCT012J056 25 9 55 years PCT012J056 25 9 56 years PCT012J056 25 9 56 years PCT012J057 25 9 | | | _ | 25 | |
| 35 years PCT012J038 25 9 36 years PCT012J039 25 9 37 years PCT012J040 25 9 38 years PCT012J041 25 9 39 years PCT012J042 25 9 40 years PCT012J043 25 9 41 years PCT012J044 25 9 42 years PCT012J045 25 9 43 years PCT012J046 25 9 44 years PCT012J047 25 9 45 years PCT012J047 25 9 46 years PCT012J048 25 9 47 years PCT012J049 25 9 48 years PCT012J050 25 9 48 years PCT012J051 25 9 49 years PCT012J052 25 9 50 years PCT012J053 25 9 51 years PCT012J054 25 9 52 years PCT012J055 25 9 53 years PCT012J056 | | | PCT012J036 | 25 | 9 |
| 36 years PCT012J039 25 9 37 years PCT012J040 25 9 38 years PCT012J041 25 9 39 years PCT012J042 25 9 40 years PCT012J043 25 9 41 years PCT012J044 25 9 42 years PCT012J045 25 9 43 years PCT012J046 25 9 44 years PCT012J047 25 9 45 years PCT012J048 25 9 46 years PCT012J048 25 9 47 years PCT012J049 25 9 48 years PCT012J050 25 9 49 years PCT012J051 25 9 50 years PCT012J052 25 9 51 years PCT012J053 25 9 52 years PCT012J055 25 9 53 years PCT012J056 25 9 54 years PCT012J057 25 9 | | 34 years | PCT012J037 | 25 | 9 |
| 37 years PCT012J040 25 9 38 years PCT012J041 25 9 39 years PCT012J042 25 9 40 years PCT012J043 25 9 41 years PCT012J044 25 9 42 years PCT012J045 25 9 43 years PCT012J046 25 9 44 years PCT012J047 25 9 45 years PCT012J048 25 9 46 years PCT012J049 25 9 47 years PCT012J050 25 9 48 years PCT012J051 25 9 49 years PCT012J052 25 9 50 years PCT012J053 25 9 51 years PCT012J054 25 9 52 years PCT012J055 25 9 54 years PCT012J056 25 9 54 years PCT012J057 25 9 | | 35 years | PCT012J038 | 25 | 9 |
| 38 years PCT012J041 25 9 39 years PCT012J042 25 9 40 years PCT012J043 25 9 41 years PCT012J044 25 9 42 years PCT012J045 25 9 43 years PCT012J046 25 9 44 years PCT012J047 25 9 45 years PCT012J048 25 9 46 years PCT012J048 25 9 47 years PCT012J050 25 9 48 years PCT012J050 25 9 49 years PCT012J051 25 9 50 years PCT012J053 25 9 51 years PCT012J054 25 9 52 years PCT012J055 25 9 53 years PCT012J056 25 9 54 years PCT012J057 25 9 | | 36 years | PCT012J039 | 25 | 9 |
| 39 years PCT012J042 25 9 40 years PCT012J043 25 9 41 years PCT012J044 25 9 42 years PCT012J045 25 9 43 years PCT012J046 25 9 44 years PCT012J047 25 9 45 years PCT012J048 25 9 46 years PCT012J048 25 9 47 years PCT012J049 25 9 47 years PCT012J050 25 9 48 years PCT012J051 25 9 49 years PCT012J051 25 9 50 years PCT012J053 25 9 51 years PCT012J053 25 9 52 years PCT012J055 25 9 53 years PCT012J056 25 9 54 years PCT012J056 25 9 55 years PCT012J056 25 9 | | 37 years | PCT012J040 | 25 | 9 |
| 40 years PCT012J043 25 9 41 years PCT012J044 25 9 42 years PCT012J045 25 9 43 years PCT012J046 25 9 44 years PCT012J047 25 9 45 years PCT012J048 25 9 46 years PCT012J049 25 9 47 years PCT012J050 25 9 48 years PCT012J051 25 9 49 years PCT012J052 25 9 50 years PCT012J053 25 9 51 years PCT012J054 25 9 52 years PCT012J055 25 9 53 years PCT012J056 25 9 54 years PCT012J057 25 9 | | 38 years | PCT012J041 | 25 | 9 |
| 41 years PCT012J044 25 9 42 years PCT012J045 25 9 43 years PCT012J046 25 9 44 years PCT012J047 25 9 45 years PCT012J048 25 9 46 years PCT012J049 25 9 47 years PCT012J050 25 9 48 years PCT012J051 25 9 49 years PCT012J052 25 9 50 years PCT012J053 25 9 51 years PCT012J054 25 9 52 years PCT012J055 25 9 53 years PCT012J056 25 9 54 years PCT012J057 25 9 | | 39 years | | 25 | 9 |
| 42 years PCT012J045 25 9 43 years PCT012J046 25 9 44 years PCT012J047 25 9 45 years PCT012J048 25 9 46 years PCT012J049 25 9 47 years PCT012J050 25 9 48 years PCT012J051 25 9 49 years PCT012J052 25 9 50 years PCT012J053 25 9 51 years PCT012J054 25 9 52 years PCT012J055 25 9 53 years PCT012J056 25 9 54 years PCT012J057 25 9 | | | | | |
| 43 years PCT012J046 25 9 44 years PCT012J047 25 9 45 years PCT012J048 25 9 46 years PCT012J049 25 9 47 years PCT012J050 25 9 48 years PCT012J051 25 9 49 years PCT012J052 25 9 50 years PCT012J053 25 9 51 years PCT012J054 25 9 52 years PCT012J055 25 9 53 years PCT012J056 25 9 54 years PCT012J057 25 9 | | | | | |
| 44 years PCT012J047 25 9 45 years PCT012J048 25 9 46 years PCT012J049 25 9 47 years PCT012J050 25 9 48 years PCT012J051 25 9 49 years PCT012J052 25 9 50 years PCT012J053 25 9 51 years PCT012J054 25 9 52 years PCT012J055 25 9 53 years PCT012J056 25 9 54 years PCT012J057 25 9 | | | | | |
| 45 years PCT012J048 25 9 46 years PCT012J049 25 9 47 years PCT012J050 25 9 48 years PCT012J051 25 9 49 years PCT012J052 25 9 50 years PCT012J053 25 9 51 years PCT012J054 25 9 52 years PCT012J055 25 9 53 years PCT012J056 25 9 54 years PCT012J057 25 9 | | | _ | | |
| 46 years PCT012J049 25 9 47 years PCT012J050 25 9 48 years PCT012J051 25 9 49 years PCT012J052 25 9 50 years PCT012J053 25 9 51 years PCT012J054 25 9 52 years PCT012J055 25 9 53 years PCT012J056 25 9 54 years PCT012J057 25 9 | | | _ | | |
| 47 yearsPCT012J05025948 yearsPCT012J05125949 yearsPCT012J05225950 yearsPCT012J05325951 yearsPCT012J05425952 yearsPCT012J05525953 yearsPCT012J05625954 yearsPCT012J057259 | | | _ | | |
| 48 years PCT012J051 25 9 49 years PCT012J052 25 9 50 years PCT012J053 25 9 51 years PCT012J054 25 9 52 years PCT012J055 25 9 53 years PCT012J056 25 9 54 years PCT012J057 25 9 | | · · · · · · · · · · · · · · · · · · · | _ | | |
| 49 years PCT012J052 25 9 50 years PCT012J053 25 9 51 years PCT012J054 25 9 52 years PCT012J055 25 9 53 years PCT012J056 25 9 54 years PCT012J057 25 9 | | · | | | |
| 50 years PCT012J053 25 9 51 years PCT012J054 25 9 52 years PCT012J055 25 9 53 years PCT012J056 25 9 54 years PCT012J057 25 9 | | | | | |
| 51 years PCT012J054 25 9 52 years PCT012J055 25 9 53 years PCT012J056 25 9 54 years PCT012J057 25 9 | | | | | |
| 52 years PCT012J055 25 9 53 years PCT012J056 25 9 54 years PCT012J057 25 9 | | | | | |
| 53 years PCT012J056 25 9 54 years PCT012J057 25 9 | | | | | |
| 54 years PCT012J057 25 9 | | | | | |
| • | | | | | |
| 55 years PCIUIZJUS8 25 9 | | | | | |
| | | oo years | PC1012J058 | 25 | 9 |

| Table number | Table contents | Data dictionary reference name | Seg- ment | Max size |
|-----------------|---|---|--------------|-------------|
| PCT12J. | SEX BY AGE (BLACK OR AFRICAN AMERICAN ALONE, NOT HISPANIC OR LATINO) [209]—Con. | | | |
| | Total—Con. | | | |
| | Male—Con. | | | |
| | 56 years | PCT012J059 | 25 | 9 |
| | 57 years | PCT012J060 | 25 | 9 |
| | 58 years | PCT012J061 | 25 | 9 |
| | 59 years | PCT012J062 | 25 | 9 |
| | 60 years | PCT012J063 | 25 | 9 |
| | 61 years | PCT012J064 | 25 | 9 |
| | 62 years | PCT012J065 | 25 | 9 |
| | 63 years | PCT012J066 | 25 | 9 |
| | 64 years | PCT012J067 | 25 | 9 |
| | 65 years | PCT012J068 | 25 | 9 |
| | 66 years | PCT012J069 | 25 | 9 |
| | 67 years | PCT012J070 | 25 25 | 9 |
| | 68 years | PCT012J071 PCT012J072 | 25 | 9 9 |
| | 69 years 70 years | PCT012J072 | 25 | 9 |
| | 70 years 71 years | PCT012J074 | 25 | 9 |
| | 71 years 72 years | PCT012J074 | 25 | 9 |
| | 73 years | PCT012J076 | 25 | 9 |
| | 73 years 74 years | PCT012J077 | 25 | 9 |
| | 75 years | PCT012J078 | 25 | 9 |
| | 76 years | PCT012J079 | 25 | 9 |
| | 77 years | PCT012J080 | 25 | 9 |
| | 78 years | PCT012J081 | 25 | 9 |
| | 79 years | PCT012J082 | 25 | 9 |
| | 80 years | PCT012J083 | 25 | 9 |
| | 81 years | PCT012J084 | 25 | 9 |
| | 82 years | PCT012J085 | 25 | 9 |
| | 83 years | PCT012J086 | 25 | 9 |
| | 84 years | PCT012J087 | 25 | 9 |
| | 85 years | PCT012J088 | 25 | 9 |
| | 86 years | PCT012J089 | 25 | 9 |
| | 87 years | PCT012J090 | 25 | 9 |
| | 88 years | PCT012J091 | 25 | 9 |
| | 89 years | PCT012J092 | 25 | 9 |
| | 90 years | PCT012J093 | 25 | 9 |
| | 91 years | PCT012J094 | 25 | 9 |
| | 92 years | PCT012J095 | 25 | 9 |
| | 93 years | PCT012J096 | 25 | 9 |
| | 94 years | PCT012J097 | 25 | 9 |
| | 95 years | PCT012J098 | 25 | 9 |
| | 96 years | PCT012J099 | 25 | 9 |
| | 97 years | PCT012J100 | 25 | 9 |
| | 98 years | PCT012J101 | 25 | 9 |
| | 99 years | PCT012J102 | 25 | 9 |
| | 100 to 104 years | PCT012J103 | 25 | 9 |

7–170 Data Dictionary

| Table number | Table contents | Data dictionary reference name | Seg- ment | Max size |
|-----------------|---|---|--------------|-------------|
| PCT12J. | SEX BY AGE (BLACK OR AFRICAN AMERICAN ALONE, | | | |
| | NOT HISPANIC OR LATINO) [209]—Con. Total—Con. | | | |
| | Male—Con. | | | |
| | 105 to 109 years | PCT012J104 | 25 | 9 |
| | 110 years and over | PCT012J105 | 25 | 9 |
| | Female: | PCT012J106 | 25 | 9 |
| | Under 1 year | PCT012J107 | 25 | 9 |
| | 1 year | PCT012J108 | 25 | 9 |
| | 2 years | PCT012J109 | 25 | 9 |
| | 3 years | PCT012J110 | 25 | 9 |
| | 4 years | PCT012J111 | 25 | 9 |
| | 5 years | PCT012J112 | 25 | 9 |
| | 6 years | PCT012J113 | 25 | 9 |
| | 7 years | PCT012J114 | 25 | 9 |
| | 8 years | PCT012J115 | 25 | 9 |
| | 9 years | PCT012J116 | 25 | 9 |
| | 10 years | PCT012J117 | 25 | 9 |
| | 11 years | PCT012J118 | 25 | 9 |
| | 12 years | PCT012J119 | 25 | 9 |
| | 13 years | PCT012J120 | 25 | 9 |
| | 14 years | PCT012J121 | 25 | 9 |
| | 15 years | PCT012J122 | 25 | 9 |
| | 16 years | PCT012J123 | 25 | 9 |
| | 17 years | PCT012J124 | 25 | 9 |
| | 18 years | PCT012J125 | 25 | 9 |
| | 19 years | PCT012J126 | 25 | 9 |
| | 20 years | PCT012J127 | 25 | 9 |
| | 21 years | PCT012J128 | 25 | 9 |
| | 22 years | PCT012J129 | 25 | 9 |
| | 23 years | PCT012J130 | 25 | 9 |
| | 24 years | PCT012J131 | 25 | 9 |
| | 25 years | PCT012J132 | 25 | 9 |
| | 26 years | PCT012J133 | 25 | 9 |
| | 27 years | PCT012J134 | 25 | 9 |
| | 28 years | PCT012J135 PCT012J136 | 25 25 | 9 9 |
| | 29 years 30 years | PCT012J137 | 25 | 9 |
| | 31 years | PCT012J137 | 25 | 9 |
| | 32 years | PCT012J139 | 25 | 9 |
| | 33 years | PCT012J140 | 25 | 9 |
| | 34 years | PCT012J141 | 25 | 9 |
| | 35 years | PCT012J141 | 25 | 9 |
| | 36 years | PCT012J143 | 25 | 9 |
| | 37 years | PCT012J144 | 25 | 9 |
| | 38 years | PCT012J145 | 25 | 9 |
| | 39 years | PCT012J146 | 25 | 9 |
| | 40 years | PCT012J147 | 25 | 9 |
| | 41 years | PCT012J148 | 25 | 9 |
| | , | . 5. 5. 2,1 10 | | 3 |

| | <u>.</u> | | | |
|-----------------|---|---|--------------|-------------|
| Table number | Table contents | Data dictionary reference name | Seg- ment | Max size |
| PCT12J. | SEX BY AGE (BLACK OR AFRICAN AMERICAN ALONE, NOT HISPANIC OR LATINO) [209]—Con. | | | |
| | Total—Con. | | | |
| | Female—Con. | B.CT. 1.0.1.4.0 | | |
| | 42 years | PCT012J149 | 25 | 9 |
| | 43 years | PCT012J150 | 25 | 9 |
| | 44 years | PCT012J151 | 25 | 9 |
| | 45 years | PCT012J152 | 25 | 9 |
| | 46 years | PCT012J153 | 25 | 9 |
| | 47 years | PCT012J154 | 25 | 9 |
| | 48 years | PCT012J155 | 25 | 9 |
| | 49 years | PCT012J156 | 25 | 9 |
| | 50 years | PCT012J157 | 25 | 9 |
| | 51 years | PCT012J158 | 25 | 9 |
| | 52 years | PCT012J159 | 25 | 9 |
| | 53 years | PCT012J160 | 25 | 9 |
| | 54 years | PCT012J161 | 25 | 9 |
| | 55 years | PCT012J162 | 25 | 9 |
| | 56 years | PCT012J163 | 25 | 9 |
| | 57 years | PCT012J164 | 25 | 9 |
| | 58 years | PCT012J165 | 25 | 9 |
| | 59 years | PCT012J166 | 25 | 9 |
| | 60 years | PCT012J167 | 25 | 9 |
| | 61 years | PCT012J168 | 25 | 9 |
| | 62 years | PCT012J169 | 25 | 9 |
| | 63 years | PCT012J170 | 25 | 9 |
| | 64 years | PCT012J171 | 25 | 9 |
| | 65 years | PCT012J172 | 25 | 9 |
| | 66 years | PCT012J173 | 25 | 9 |
| | 67 years | PCT012J174 | 25 | 9 |
| | 68 years | PCT012J175 | 25 | 9 |
| | 69 years | PCT012J176 | 25 | 9 |
| | 70 years | PCT012J177 | 25 | 9 |
| | 71 years | PCT012J178 | 25 | 9 |
| | 72 years | PCT012J179 | 25 | 9 |
| | 73 years | PCT012J180 | 25 | 9 |
| | 74 years | PCT012J181 | 25 | 9 |
| | 75 years | PCT012J182 | 25 | 9 |
| | 76 years | PCT012J183 | 25 | 9 |
| | 77 years | PCT012J184 | 25 | 9 |
| | 78 years | PCT012J185 | 25 | 9 |
| | 79 years | PCT012J186 | 25 | 9 |
| | 80 years | PCT012J187 | 25 | 9 |
| | 81 years | PCT012J188 | 25 | 9 |
| | 82 years | PCT012J189 | 25 | 9 |
| | 83 years | PCT012J190 | 25 | 9 |
| | 0.4 | DCT0121101 | 25 | 9 |
| | 84 years | PCT012J191 | 23 | |
| | 84 years 85 years | PCT012J191 | 25 | 9 |

7–172 Data Dictionary

| Table number | Table contents | Data dictionary reference name | Seg- ment | Max size |
|-----------------|--|---|--------------|--------------|
| PCT12J. | SEX BY AGE (BLACK OR AFRICAN AMERICAN ALONE, | | | |
| | NOT HISPANIC OR LATINO) [209]—Con. Total—Con. | | | |
| | Female—Con. | | | |
| | 87 years | PCT012J194 | 25 | 9 |
| | 88 years | PCT012J194 | 25 | 9 |
| | 89 years | PCT012J196 | 25 | 9 |
| | 90 years | PCT012J197 | 25 | 9 |
| | 91 years | PCT012J198 | 25 | 9 |
| | 92 years | PCT012J198 | 25 | 9 |
| | 93 years | PCT012J200 | 25 | 9 |
| | 94 years | PCT012J201 | 25 | 9 |
| | 95 years | PCT012J202 | 25 | 9 |
| | 96 years | PCT012J202 | 25 | 9 |
| | 97 years | PCT012J204 | 25 | 9 |
| | 98 years | PCT012J205 | 25 | 9 |
| | 99 years | PCT012J206 | 25 | 9 |
| | 100 to 104 years | PCT012J207 | 25 | 9 |
| | 105 to 109 years | PCT012J208 | 25 | 9 |
| | 110 years and over | PCT012J209 | 25 | 9 |
| File 26 | File Linking Fields (comma delimited) | Data | | |
| | Field name | Data dictionary reference name | MAX size | Data type |
| File Ide | ntification | FILEID | 6 | A/N |
| State/l | J.SAbbreviation (USPS) | STUSAB | 2 | Α |
| Charact | eristic Iteration | CHARITER | 3 | A/N |
| Charact | eristic Iteration File Sequence Number | CIFSN | 2 | A/N |
| Logical | Record Number | LOGRECNO | 7 | N |
| PCT12K | . SEX BY AGE (AMERICAN INDIAN AND ALASKA NATIVE ALONE, NOT HISPANIC OR LATINO) [209] Universe: People who are American Indian and Alaska Native alone, not Hispanic or Latino | | | |
| | Total: | PCT012K001 | 26 | 9 |
| | Male: | PCT012K001 | 26 | 9 |
| | Under 1 year | PCT012K002 | 26 | 9 |
| | l year | PCT012K004 | 26 | 9 |
| | 2 years | PCT012K005 | 26 | 9 |
| | 3 years | PCT012K006 | 26 | 9 |
| | 4 years | PCT012K007 | 26 | 9 |
| | 5 years | PCT012K008 | 26 | 9 |
| | 6 years | PCT012K009 | 26 | 9 |
| | 7 years | PCT012K010 | 26 | 9 |
| | 8 years | PCT012K011 | 26 | 9 |
| | 9 years | PCT012K012 | 26 | 9 |
| | | | | |

| | T | | | |
|--------|---|-------------|------|------|
| | | Data | | |
| Table | Table contents | dictionary | | |
| number | Tubic contents | reference | Seg- | Max |
| | | name | ment | size |
| PCT12K | SEX BY AGE (AMERICAN INDIAN AND ALASKA NATIVE ALONE, NOT HISPANIC OR LATINO) [209]—Con. | | | |
| | Total—Con. | | | |
| | Male—Con. | DCT012//012 | 2.0 | 0 |
| | 10 years | PCT012K013 | 26 | 9 |
| | 11 years | PCT012K014 | 26 | 9 |
| | 12 years | PCT012K015 | 26 | 9 |
| | 13 years | PCT012K016 | 26 | 9 |
| | 14 years | PCT012K017 | 26 | 9 |
| | 15 years | PCT012K018 | 26 | 9 |
| | 16 years | PCT012K019 | 26 | 9 |
| | 17 years | PCT012K020 | 26 | 9 |
| | 18 years | PCT012K021 | 26 | 9 |
| | 19 years | PCT012K022 | 26 | 9 |
| | 20 years | PCT012K023 | 26 | 9 |
| | 21 years | PCT012K024 | 26 | 9 |
| | 22 years | PCT012K025 | 26 | 9 |
| | 23 years | PCT012K026 | 26 | 9 |
| | 24 years | PCT012K027 | 26 | 9 |
| | 25 years | PCT012K028 | 26 | 9 |
| | 26 years | PCT012K029 | 26 | 9 |
| | 27 years | PCT012K030 | 26 | 9 |
| | 28 years | PCT012K031 | 26 | 9 |
| | 29 years | PCT012K032 | 26 | 9 |
| | 30 years | PCT012K033 | 26 | 9 |
| | 31 years | PCT012K034 | 26 | 9 |
| | 32 years | PCT012K035 | 26 | 9 |
| | 33 years | PCT012K036 | 26 | 9 |
| | 34 years | PCT012K037 | 26 | 9 |
| | 35 years | PCT012K038 | 26 | 9 |
| | 36 years | PCT012K039 | 26 | 9 |
| | 37 years | PCT012K040 | 26 | 9 |
| | 38 years | PCT012K041 | 26 | 9 |
| | 39 years | PCT012K042 | 26 | 9 |
| | 40 years | PCT012K043 | 26 | 9 |
| | 41 years | PCT012K044 | 26 | 9 |
| | 42 years | PCT012K045 | 26 | 9 |
| | 43 years | PCT012K046 | 26 | 9 |
| | 44 years | PCT012K047 | 26 | 9 |
| | 45 years | PCT012K048 | 26 | 9 |
| | 46 years | PCT012K049 | 26 | 9 |
| | 47 years | PCT012K050 | 26 | 9 |
| | 48 years | PCT012K051 | 26 | 9 |
| | 49 years | PCT012K052 | 26 | 9 |
| | 50 years | PCT012K053 | 26 | 9 |
| | 51 years | PCT012K054 | 26 | 9 |
| | 52 years | PCT012K055 | 26 | 9 |
| | 53 years | PCT012K056 | 26 | 9 |
| | 54 years | PCT012K057 | 26 | 9 |
| | | | | |

7–174 Data Dictionary

| PCT12K. SEX BY AGE (AMERICAN INDIAN AND ALASKA NATIVE ALONE, NOT HISPANIC OR LATINO) [209]—Con. Total—Con. Male—Con. 55 years PCT012K058 56 years PCT012K059 57 years PCT012K060 58 years PCT012K061 59 years PCT012K062 60 years PCT012K063 61 years PCT012K064 62 years PCT012K065 63 years PCT012K066 64 years PCT012K066 64 years PCT012K067 65 years PCT012K068 66 years PCT012K068 66 years PCT012K069 67 years PCT012K070 68 years PCT012K070 68 years PCT012K071 69 years PCT012K072 70 years PCT012K073 71 years PCT012K074 72 years PCT012K075 73 years PCT012K077 75 years PCT012K077 75 years PCT012K078 76 years PCT012K077 77 years PCT012K079 77 years PCT012K080 | | Max size |
|---|----------|-------------|
| Male—Con. 55 years PCT012K058 56 years PCT012K059 57 years PCT012K060 58 years PCT012K061 59 years PCT012K062 60 years PCT012K063 61 years PCT012K064 62 years PCT012K065 63 years PCT012K066 64 years PCT012K067 65 years PCT012K069 67 years PCT012K070 68 years PCT012K071 69 years PCT012K072 70 years PCT012K073 71 years PCT012K075 73 years PCT012K076 74 years PCT012K077 75 years PCT012K078 76 years PCT012K079 77 years PCT012K079 77 years PCT012K079 77 years PCT012K079 | | |
| 55 years PCT012K058 56 years PCT012K059 57 years PCT012K060 58 years PCT012K061 59 years PCT012K062 60 years PCT012K063 61 years PCT012K064 62 years PCT012K065 63 years PCT012K066 64 years PCT012K067 65 years PCT012K068 66 years PCT012K070 68 years PCT012K071 69 years PCT012K071 70 years PCT012K073 71 years PCT012K074 72 years PCT012K075 73 years PCT012K076 74 years PCT012K077 75 years PCT012K078 76 years PCT012K079 77 years PCT012K079 77 years PCT012K079 77 years PCT012K080 | | |
| 56 years PCT012K059 57 years PCT012K060 58 years PCT012K061 59 years PCT012K062 60 years PCT012K063 61 years PCT012K064 62 years PCT012K065 63 years PCT012K066 64 years PCT012K067 65 years PCT012K068 66 years PCT012K070 68 years PCT012K071 69 years PCT012K072 70 years PCT012K073 71 years PCT012K074 72 years PCT012K075 73 years PCT012K077 75 years PCT012K078 76 years PCT012K079 77 years PCT012K079 77 years PCT012K080 | 26 | 0 |
| 57 years PCT012K060 58 years PCT012K061 59 years PCT012K062 60 years PCT012K063 61 years PCT012K064 62 years PCT012K065 63 years PCT012K066 64 years PCT012K067 65 years PCT012K068 66 years PCT012K070 68 years PCT012K071 69 years PCT012K071 69 years PCT012K072 70 years PCT012K073 71 years PCT012K074 72 years PCT012K075 73 years PCT012K077 75 years PCT012K078 76 years PCT012K079 77 years PCT012K080 | 26 26 | 9 9 |
| 58 years PCT012K061 59 years PCT012K062 60 years PCT012K063 61 years PCT012K064 62 years PCT012K065 63 years PCT012K066 64 years PCT012K067 65 years PCT012K068 66 years PCT012K069 67 years PCT012K070 68 years PCT012K071 69 years PCT012K071 70 years PCT012K073 71 years PCT012K074 72 years PCT012K075 73 years PCT012K076 74 years PCT012K077 75 years PCT012K078 76 years PCT012K079 77 years PCT012K080 | 26 | 9 |
| 59 years PCT012K062 60 years PCT012K063 61 years PCT012K064 62 years PCT012K065 63 years PCT012K066 64 years PCT012K067 65 years PCT012K068 66 years PCT012K070 68 years PCT012K071 69 years PCT012K072 70 years PCT012K073 71 years PCT012K074 72 years PCT012K075 73 years PCT012K076 74 years PCT012K077 75 years PCT012K078 76 years PCT012K079 77 years PCT012K080 | 26 | 9 |
| 60 years PCT012K063 61 years PCT012K064 62 years PCT012K065 63 years PCT012K066 64 years PCT012K067 65 years PCT012K068 66 years PCT012K069 67 years PCT012K070 68 years PCT012K071 69 years PCT012K072 70 years PCT012K073 71 years PCT012K074 72 years PCT012K075 73 years PCT012K076 74 years PCT012K077 75 years PCT012K078 76 years PCT012K078 76 years PCT012K079 77 years PCT012K079 77 years PCT012K079 | 26 | 9 |
| 61 years PCT012K064 62 years PCT012K065 63 years PCT012K066 64 years PCT012K067 65 years PCT012K068 66 years PCT012K069 67 years PCT012K070 68 years PCT012K071 69 years PCT012K072 70 years PCT012K073 71 years PCT012K074 72 years PCT012K075 73 years PCT012K075 73 years PCT012K077 75 years PCT012K077 75 years PCT012K078 76 years PCT012K079 77 years PCT012K079 77 years PCT012K079 | 26 | 9 |
| 62 years 63 years 63 years 64 years 65 years 65 years 66 years 66 years 67 years 67 years 68 years 69 years 70 years 70 years 71 years 72 years 73 years 74 years 75 years 76 years 77 years 76 years 77 years 77 years 77 years 77 years 77 years 77 years 78 PCT012K078 79 PCT012K077 75 years 77 PCT012K079 77 years PCT012K080 | 26 | 9 |
| 63 years 64 years 64 years 65 years 65 years 66 years 66 years 67 years 67 years 68 years 69 years 70 years 70 years 71 years 72 years 73 years 74 years 75 years 76 years 77 years 77 years 77 years 77 years 78 PCT012K078 79 PCT012K077 75 years 76 years 77 years 78 PCT012K079 77 years 77 Years 78 PCT012K080 | 26 | 9 |
| 64 years PCT012K067 65 years PCT012K068 66 years PCT012K069 67 years PCT012K070 68 years PCT012K071 69 years PCT012K072 70 years PCT012K073 71 years PCT012K074 72 years PCT012K075 73 years PCT012K076 74 years PCT012K077 75 years PCT012K077 75 years PCT012K079 77 years PCT012K079 | 26 | 9 |
| 65 years PCT012K068 66 years PCT012K069 67 years PCT012K070 68 years PCT012K071 69 years PCT012K072 70 years PCT012K073 71 years PCT012K074 72 years PCT012K075 73 years PCT012K076 74 years PCT012K077 75 years PCT012K077 75 years PCT012K078 76 years PCT012K079 77 years PCT012K080 | 26 | 9 |
| 66 years PCT012K069 67 years PCT012K070 68 years PCT012K071 69 years PCT012K072 70 years PCT012K073 71 years PCT012K074 72 years PCT012K075 73 years PCT012K076 74 years PCT012K077 75 years PCT012K078 76 years PCT012K078 77 years PCT012K079 77 years PCT012K080 | 26 | 9 |
| 67 years PCT012K070 68 years PCT012K071 69 years PCT012K072 70 years PCT012K073 71 years PCT012K074 72 years PCT012K075 73 years PCT012K076 74 years PCT012K077 75 years PCT012K078 76 years PCT012K078 77 years PCT012K079 77 years PCT012K080 | 26 | 9 |
| 68 years PCT012K071 69 years PCT012K072 70 years PCT012K073 71 years PCT012K074 72 years PCT012K075 73 years PCT012K076 74 years PCT012K077 75 years PCT012K078 76 years PCT012K079 77 years PCT012K080 | 26 | 9 |
| 70 years PCT012K073 71 years PCT012K074 72 years PCT012K075 73 years PCT012K076 74 years PCT012K077 75 years PCT012K078 76 years PCT012K079 77 years PCT012K080 | 26 | 9 |
| 71 years PCT012K074 72 years PCT012K075 73 years PCT012K076 74 years PCT012K077 75 years PCT012K078 76 years PCT012K079 77 years PCT012K080 | 26 | 9 |
| 72 years PCT012K075 73 years PCT012K076 74 years PCT012K077 75 years PCT012K078 76 years PCT012K079 77 years PCT012K080 | 26 | 9 |
| 73 years PCT012K076 74 years PCT012K077 75 years PCT012K078 76 years PCT012K079 77 years PCT012K080 | 26 | 9 |
| 74 years PCT012K077 75 years PCT012K078 76 years PCT012K079 77 years PCT012K080 | 26 | 9 |
| 75 years PCT012K078 76 years PCT012K079 77 years PCT012K080 | 26 | 9 |
| 76 years PCT012K079 77 years PCT012K080 | 26 | 9 |
| 77 years PCT012K080 | 26 | 9 |
| , | 26 | 9 |
| 70 years DCT0121/001 | 26 | 9 |
| · · | 26 | 9 |
| 79 years PCT012K082 | 26 | 9 |
| 80 years PCT012K083 | 26 | 9 |
| 81 years PCT012K084 | 26 | 9 |
| 82 years PCT012K085 | 26 | 9 |
| 83 years PCT012K086 | 26 | 9 |
| 84 years PCT012K087 | 26 | 9 |
| 85 years PCT012K088 | 26 | 9 |
| 86 years PCT012K089 | 26 | 9 |
| 87 years PCT012K090 88 years PCT012K091 | 26 26 | 9 |
| 88 years PCT012K091 89 years PCT012K092 | 26 | 9 |
| 90 years PCT012K092 | 26 | 9 |
| 91 years PCT012K094 | 26 | 9 |
| 92 years PCT012K095 | 26 | 9 |
| 93 years PCT012K095 | 26 | 9 |
| 94 years PCT012K097 | 26 | 9 |
| 95 years PCT012K098 | 26 | 9 |
| 96 years PCT012K099 | 26 | 9 |
| 97 years PCT012K100 | 26 | 9 |
| 98 years PCT012K101 | 26 | 9 |
| 99 years PCT012K102 | 26 | 9 |

| Table number | Table contents | Data dictionary reference name | Seg- ment | Max size |
|-----------------|--|---|--------------|-------------|
| | | • | | |
| PCT12K | SEX BY AGE (AMERICAN INDIAN AND ALASKA | | | |
| | NATIVE ALONE, NOT HISPANIC OR LATINO) [209]—Con. | | | |
| | Total—Con. | | | |
| | Male—Con. | DCT012V102 | 26 | 0 |
| | 100 to 104 years 105 to 109 years | PCT012K103 PCT012K104 | 26 26 | 9 9 |
| | 110 years and over | PCT012K104 | 26 | 9 |
| | Female: | PCT012K103 | 26 | 9 |
| | Under 1 year | PCT012K100 | 26 | 9 |
| | l year | PCT012K107 | 26 | 9 |
| | 2 years | PCT012K109 | 26 | 9 |
| | 3 years | PCT012K110 | 26 | 9 |
| | 4 years | PCT012K111 | 26 | 9 |
| | 5 years | PCT012K112 | 26 | 9 |
| | 6 years | PCT012K113 | 26 | 9 |
| | 7 years | PCT012K114 | 26 | 9 |
| | 8 years | PCT012K115 | 26 | 9 |
| | 9 years | PCT012K116 | 26 | 9 |
| | 10 years | PCT012K117 | 26 | 9 |
| | 11 years | PCT012K118 | 26 | 9 |
| | 12 years | PCT012K119 | 26 | 9 |
| | 13 years | PCT012K120 | 26 | 9 |
| | 14 years | PCT012K121 | 26 | 9 |
| | 15 years | PCT012K122 | 26 | 9 |
| | 16 years | PCT012K123 | 26 | 9 |
| | 17 years | PCT012K124 | 26 | 9 |
| | 18 years | PCT012K125 | 26 | 9 |
| | 19 years | PCT012K126 | 26 | 9 |
| | 20 years | PCT012K127 | 26 | 9 |
| | 21 years | PCT012K128 | 26 | 9 |
| | 22 years | PCT012K129 | 26 | 9 |
| | 23 years | PCT012K130 | 26 | 9 |
| | 24 years | PCT012K131 | 26 | 9 |
| | 25 years | PCT012K132 | 26 | 9 |
| | 26 years | PCT012K133 | 26 | 9 |
| | 27 years | PCT012K134 | 26 26 | 9 |
| | 28 years 29 years | PCT012K135 PCT012K136 | 26 | 9 9 |
| | 30 years | PCT012K130 | 26 | 9 |
| | 31 years | PCT012K137 | 26 | 9 |
| | 32 years | PCT012K138 | 26 | 9 |
| | 33 years | PCT012K133 | 26 | 9 |
| | 34 years | PCT012K140 | 26 | 9 |
| | 35 years | PCT012K141 | 26 | 9 |
| | 36 years | PCT012K142 | 26 | 9 |
| | 37 years | PCT012K144 | 26 | 9 |
| | 38 years | PCT012K145 | 26 | 9 |
| | 39 years | PCT012K146 | 26 | 9 |
| | 40 years | PCT012K147 | 26 | 9 |
| | • | | | |

7–176 Data Dictionary

| Table number | Table contents | Data dictionary reference name | Seg- ment | Max size |
|-----------------|---|---|--------------|-------------|
| PCT12K | SEX BY AGE (AMERICAN INDIAN AND ALASKA NATIVE ALONE, NOT HISPANIC OR LATINO) [209]—Con. | | | |
| | Total—Con. | | | |
| | Female—Con. | | | |
| | 41 years | PCT012K148 | 26 | 9 |
| | 42 years | PCT012K149 | 26 | 9 |
| | 43 years | PCT012K150 | 26 | 9 |
| | 44 years | PCT012K151 | 26 | 9 |
| | 45 years | PCT012K152 | 26 | 9 |
| | 46 years | PCT012K153 | 26 | 9 |
| | 47 years | PCT012K154 | 26 | 9 |
| | 48 years | PCT012K155 | 26 | 9 |
| | 49 years | PCT012K156 | 26 | 9 |
| | 50 years | PCT012K157 | 26 | 9 |
| | 51 years | PCT012K158 | 26 | 9 |
| | 52 years | PCT012K159 | 26 | 9 |
| | 53 years | PCT012K160 | 26 | 9 |
| | 54 years | PCT012K161 | 26 | 9 |
| | 55 years | PCT012K162 | 26 | 9 |
| | 56 years | PCT012K163 | 26 | 9 |
| | 57 years | PCT012K164 | 26 | 9 |
| | 58 years | PCT012K165 | 26 | 9 |
| | 59 years | PCT012K166 | 26 | 9 |
| | 60 years | PCT012K167 | 26 | 9 |
| | 61 years | PCT012K168 | 26 | 9 |
| | 62 years | PCT012K169 | 26 | 9 |
| | 63 years | PCT012K170 | 26 | 9 |
| | 64 years | PCT012K171 | 26 | 9 |
| | 65 years | PCT012K172 | 26 | 9 |
| | 66 years | PCT012K173 | 26 | 9 |
| | 67 years | PCT012K174 | 26 | 9 |
| | 68 years | PCT012K175 | 26 | 9 |
| | 69 years | PCT012K176 | 26 | 9 |
| | 70 years | PCT012K177 | 26 | 9 |
| | 71 years | PCT012K178 PCT012K179 | 26 | 9 |
| | 72 years 73 years | PCT012K179 | 26 26 | 9 9 |
| | • | PCT012K181 | 26 | 9 |
| | 74 years 75 years | PCT012K181 | 26 | 9 |
| | 75 years 76 years | PCT012K182 | 26 | 9 |
| | • | PCT012K184 | 26 | 9 |
| | 77 years | PCT012K184 | 26 | 9 |
| | 78 years 79 years | PCT012K186 | 26 | 9 |
| | 80 years | PCT012K187 | 26 | 9 |
| | 81 years | PCT012K188 | 26 | 9 |
| | | PCT012K189 | 26 | 9 |
| | 82 years 83 years | PCT012K189 | 26 | 9 |
| | 84 years | PCT012K191 | 26 | 9 |
| | 85 years | PCT012K191 | 26 | 9 |
| | os years | TCTUTZKT3Z | 20 | Э |

| Table number | Table contents | Data dictionary reference name | Seg- ment | Max size |
|-----------------|--|---|--------------|-------------|
| PCT12K. | SEX BY AGE (AMERICAN INDIAN AND ALASKA NATIVE ALONE, NOT HISPANIC OR LATINO) [209]—Con. | | | |
| | Total—Con. | | | |
| | Female—Con. | | | |
| | 86 years | PCT012K193 | 26 | 9 |
| | 87 years | PCT012K194 | 26 | 9 |
| | 88 years | PCT012K195 | 26 | 9 |
| | 89 years | PCT012K196 | 26 | 9 |
| | 90 years | PCT012K197 | 26 | 9 |
| | 91 years | PCT012K198 | 26 | 9 |
| | 92 years | PCT012K199 | 26 | 9 |
| | 93 years | PCT012K200 | 26 | 9 |
| | 94 years | PCT012K201 | 26 | 9 |
| | 95 years | PCT012K202 | 26 | 9 |
| | 96 years | PCT012K203 | 26 | 9 |
| | 97 years | PCT012K204 | 26 | 9 |
| | 98 years | PCT012K205 | 26 | 9 |
| | 99 years | PCT012K206 | 26 | 9 |
| | 100 to 104 years | PCT012K207 | 26 | 9 |
| | 105 to 109 years | PCT012K207 | 26 | 9 |
| | 110 years and over | PCT012K208 | 26 | 9 |
| | 110 years and over | TCTOTZKZOS | 20 | 3 |
| File 27 | File Linking Fields (comma delimited) | | | |
| | Field name | Data dictionary reference name | MAX size | Data type |
| File Iden | tification | FILEID | 6 | A/N |
| | SAbbreviation (USPS) | STUSAB | 2 | A |
| | eristic Iteration | CHARITER | 3 | A/N |
| | ristic Iteration File Sequence Number | CIFSN | 2 | A/N |
| | Record Number | LOGRECNO | 7 | Ň |
| PCT12L. | SEX BY AGE (ASIAN ALONE, NOT HISPANIC OR LATINO) [209] Universe: People who are Asian alone, not Hispanic or | | | |
| | Latino | DCT0131001 | 2= | ^ |
| | Total: | PCT012L001 | 27 | 9 |
| | Male: | PCT012L002 | 27 | |
| | Under 1 year | PCT012L003 | 27 | |
| | 1 year | PCT012L004 | 27 | |
| | 2 years | PCT012L005 | 27 | |
| | 3 years | PCT012L006 | 27 | |
| | 4 years | PCT012L007 | 27 | 9 |
| | 5 years | PCT012L008 | 27 | 9 |
| | 6 years | PCT012L009 | 27 | 9 |
| | 7 years | PCT012L010 | 27 | 9 |
| | 8 years | PCT012L011 | 27 | 9 |
| | 9 years | PCT012L012 | 27 | 9 |

7–178 Data Dictionary

| | T. | · | | |
|-----------------|---------------------------------------|---|--------------|-------------|
| Table number | Table contents | Data dictionary reference name | Seg- ment | Max size |
| DCT12I | SEX BY AGE (ASIAN ALONE, NOT HISPANIC | C OP | | |
| PCTTZL. | LATINO) [209]—Con. | C OK | | |
| | Total—Con. | | | |
| | Male—Con. | | | |
| | 10 years | PCT012L013 | 27 | 9 |
| | 11 years | PCT012L014 | 27 | 9 |
| | 12 years | PCT012L015 | 27 | 9 |
| | 13 years | PCT012L016 | 27 | 9 |
| | 14 years | PCT012L017 | 27 | 9 |
| | 15 years | PCT012L018 | 27 | 9 |
| | 16 years | PCT012L019 | 27 | 9 |
| | 17 years | PCT012L020 | 27 | 9 |
| | 18 years | PCT012L021 | 27 | 9 |
| | 19 years | PCT012L022 | 27 | 9 |
| | 20 years | PCT012L023 | 27 | 9 |
| | 21 years | PCT012L024 | 27 | 9 |
| | 22 years | PCT012L025 | 27 | 9 |
| | 23 years | PCT012L026 | 27 | 9 |
| | 24 years | PCT012L027 | 27 | 9 |
| | 25 years | PCT012L028 | 27 | 9 |
| | 26 years | PCT012L029 | 27 | 9 |
| | 27 years | PCT012L030 | 27 | 9 |
| | 28 years | PCT012L031 | 27 | 9 |
| | 29 years | PCT012L032 | 27 | 9 |
| | 30 years | PCT012L033 | 27 | 9 |
| | 31 years | PCT012L034 | 27 | 9 |
| | 32 years | PCT012L035 | 27 | 9 |
| | 33 years | PCT012L036 | 27 | 9 |
| | 34 years | PCT012L037 | 27 | 9 |
| | 35 years | PCT012L038 | 27 | 9 |
| | 36 years | PCT012L039 | 27 | 9 |
| | 37 years | PCT012L040 | 27 | 9 |
| | 38 years | PCT012L041 | 27 | 9 |
| | 39 years | PCT012L042 | 27 | 9 |
| | 40 years | PCT012L043 | 27 | 9 |
| | 41 years | PCT012L044 | 27 | 9 |
| | 42 years | PCT012L045 | 27 | 9 |
| | 43 years | PCT012L046 | 27 | 9 |
| | 44 years | PCT012L047 | 27 | 9 |
| | 45 years | PCT012L048 | 27 | 9 |
| | 46 years | PCT012L049 | 27 | 9 |
| | 47 years | PCT012L050 | 27 | 9 |
| | 48 years | PCT012L051 | 27 | 9 |
| | 49 years | PCT012L052 | 27 | 9 |
| | 50 years | PCT012L053 | 27 | 9 |
| | 51 years | PCT012L054 | 27 | 9 |
| | 52 years | PCT012L055 | 27 | 9 |
| | F.3 | DCTO12LOEC | 27 | 0 |
| | 53 years | PCT012L056 | 27 | 9 |

| | T . | | | |
|--------|--|------------|------|------|
| | | Data | | |
| Table | Table contents | dictionary | | |
| number | Table contents | reference | Seg- | Max |
| | | name | ment | size |
| DCT12I | SEX BY AGE (ASIAN ALONE, NOT HISPANIC OR | | | |
| PC112L | LATINO) [209]—Con. | | | |
| | Total—Con. | | | |
| | Male—Con. | | | |
| | 55 years | PCT012L058 | 27 | 9 |
| | 56 years | PCT012L059 | 27 | 9 |
| | 57 years | PCT012L060 | 27 | 9 |
| | 58 years | PCT012L061 | 27 | 9 |
| | 59 years | PCT012L062 | 27 | 9 |
| | 60 years | PCT012L063 | 27 | 9 |
| | 61 years | PCT012L064 | 27 | 9 |
| | 62 years | PCT012L065 | 27 | 9 |
| | 63 years | PCT012L066 | 27 | 9 |
| | 64 years | PCT012L067 | 27 | 9 |
| | 65 years | PCT012L068 | 27 | 9 |
| | 66 years | PCT012L069 | 27 | 9 |
| | 67 years | PCT012L070 | 27 | 9 |
| | 68 years | PCT012L071 | 27 | 9 |
| | 69 years | PCT012L072 | 27 | 9 |
| | 70 years | PCT012L073 | 27 | 9 |
| | 71 years | PCT012L074 | 27 | 9 |
| | 72 years | PCT012L075 | 27 | 9 |
| | 73 years | PCT012L076 | 27 | 9 |
| | 74 years | PCT012L077 | 27 | 9 |
| | 75 years | PCT012L078 | 27 | 9 |
| | 76 years | PCT012L079 | 27 | 9 |
| | 77 years | PCT012L080 | 27 | 9 |
| | 78 years | PCT012L081 | 27 | 9 |
| | 79 years | PCT012L082 | 27 | 9 |
| | 80 years | PCT012L083 | 27 | 9 |
| | 81 years | PCT012L084 | 27 | 9 |
| | 82 years | PCT012L085 | 27 | 9 |
| | 83 years | PCT012L086 | 27 | 9 |
| | 84 years | PCT012L087 | 27 | 9 |
| | 85 years | PCT012L088 | 27 | 9 |
| | 86 years | PCT012L089 | 27 | 9 |
| | 87 years | PCT012L090 | 27 | 9 |
| | 88 years | PCT012L091 | 27 | 9 |
| | 89 years | PCT012L092 | 27 | 9 |
| | 90 years | PCT012L093 | 27 | 9 |
| | 91 years | PCT012L094 | 27 | 9 |
| | 92 years | PCT012L095 | 27 | 9 |
| | 93 years | PCT012L096 | 27 | 9 |
| | 94 years | PCT012L097 | 27 | 9 |
| | 95 years | PCT012L098 | 27 | 9 |
| | 96 years | PCT012L099 | 27 | 9 |
| | 97 years | PCT012L100 | 27 | 9 |
| | 98 years | PCT012L101 | 27 | 9 |
| | 99 years | PCT012L102 | 27 | 9 |
| | • | | | |

7–180 Data Dictionary

| Table number | Table contents | Data dictionary reference name | Seg- ment | Max size |
|-----------------|---------------------------------------|---|--------------|-------------|
| PCT12L. | . SEX BY AGE (ASIAN ALONE, NOT HISPAN | IC OR | | |
| | LATINO) [209]—Con. | | | |
| | Total—Con. | | | |
| | Male—Con. | | | |
| | 100 to 104 years | PCT012L103 | 27 | 9 |
| | 105 to 109 years | PCT012L104 | 27 | 9 |
| | 110 years and over | PCT012L105 | 27 | 9 |
| | Female: | PCT012L106 | 27 | 9 |
| | Under 1 year | PCT012L107 | 27 | 9 |
| | l year | PCT012L108 | 27 | 9 |
| | 2 years | PCT012L109 | 27 | 9 |
| | 3 years | PCT012L110 | 27 | 9 |
| | 4 years | PCT012L111 | 27 | 9 |
| | 5 years | PCT012L112 | 27 | 9 |
| | 6 years | PCT012L113 | 27 | 9 |
| | 7 years | PCT012L114 | 27 | 9 |
| | 8 years | PCT012L115 | 27 | 9 |
| | 9 years | PCT012L116 | 27 | 9 |
| | 10 years | PCT012L117 | 27 | 9 |
| | 11 years | PCT012L118 | 27 | 9 |
| | 12 years | PCT012L119 | 27 | 9 |
| | 13 years | PCT012L120 | 27 | 9 |
| | 14 years | PCT012L121 | 27 | 9 |
| | 15 years | PCT012L122 | 27 | 9 |
| | 16 years | PCT012L123 | 27 | 9 |
| | 17 years | PCT012L124 | 27 | 9 |
| | 18 years | PCT012L125 | 27 | 9 |
| | 19 years | PCT012L126 | 27 | 9 |
| | 20 years | PCT012L127 | | 9 |
| | 21 years | PCT012L128 | 27 | 9 |
| | 22 years | PCT012L129 | 27 | 9 |
| | 23 years | PCT012L130 | 27 | 9 |
| | 24 years | PCT012L131 | 27 | 9 |
| | 25 years | PCT012L132 | 27 | 9 |
| | 26 years | PCT012L133 | 27 | 9 |
| | 27 years | PCT012L134 | 27 | 9 |
| | 28 years | PCT012L135 | 27 | 9 |
| | 29 years | PCT012L136 | 27 | 9 |
| | 30 years | PCT012L137 | 27 | 9 |
| | 31 years | PCT012L138 | 27 | 9 |
| | 32 years | PCT012L139 | 27 | 9 |
| | 33 years | PCT012L140 | 27 | 9 |
| | 34 years | PCT012L141 | 27 | 9 |
| | 35 years | PCT012L142 | 27 | 9 |
| | 36 years | PCT012L143 | 27 | 9 |
| | 37 years | PCT012L144 | 27 | 9 |
| | 38 years | PCT012L145 | 27 | 9 |
| | 39 years | PCT012L146 | 27 | 9 |
| | 40 years | PCT012L147 | 27 | 9 |

| Name | | | | | |
|--|---------|---|-------------------------|-----|-------------|
| LATINO 209 —Con. Total—Con. Female—Con. 41 years PCT012L148 27 42 years PCT012L150 27 43 years PCT012L151 27 44 years PCT012L151 27 45 years PCT012L153 27 46 years PCT012L153 27 47 years PCT012L154 27 48 years PCT012L155 27 49 years PCT012L155 27 50 years PCT012L156 27 50 years PCT012L158 27 51 years PCT012L158 27 52 years PCT012L158 27 53 years PCT012L158 27 54 years PCT012L160 27 55 years PCT012L160 27 56 years PCT012L161 27 57 years PCT012L161 27 58 years PCT012L162 27 69 years PCT012L164 27 60 years PCT012L165 27 60 years PCT012L164 27 61 years PCT012L165 27 62 years PCT012L166 27 63 years PCT012L166 27 64 years PCT012L167 27 65 years PCT012L168 27 66 years PCT012L169 27 67 years PCT012L169 27 68 years PCT012L170 27 68 years PCT012L171 27 69 years PCT012L171 27 69 years PCT012L172 27 69 years PCT012L174 27 70 years PCT012L175 27 71 years PCT012L176 27 72 years PCT012L179 27 73 years PCT012L179 27 74 years PCT012L179 27 75 years PCT012L179 27 76 years PCT012L179 27 77 years PCT012L180 27 78 years PCT012L180 27 78 years PCT012L180 27 79 years PCT012L181 27 78 years PCT012L182 27 79 years PCT012L183 27 79 years PCT012L184 27 78 years PCT012L184 27 78 years PCT012L185 27 79 years PCT012L188 27 81 years PCT012L188 27 82 years PCT012L189 27 83 years PCT012L189 27 84 years PCT012L190 27 84 years PCT012L190 27 | | Table contents | dictionary reference | - 1 | Max size |
| LATINO 209 —Con. Total—Con. Female—Con. 41 years PCT012L148 27 42 years PCT012L150 27 43 years PCT012L151 27 44 years PCT012L151 27 45 years PCT012L153 27 46 years PCT012L153 27 47 years PCT012L154 27 48 years PCT012L155 27 49 years PCT012L155 27 50 years PCT012L156 27 50 years PCT012L158 27 51 years PCT012L158 27 52 years PCT012L158 27 53 years PCT012L158 27 54 years PCT012L160 27 55 years PCT012L160 27 56 years PCT012L161 27 57 years PCT012L161 27 58 years PCT012L162 27 69 years PCT012L164 27 60 years PCT012L165 27 60 years PCT012L164 27 61 years PCT012L165 27 62 years PCT012L166 27 63 years PCT012L166 27 64 years PCT012L167 27 65 years PCT012L168 27 66 years PCT012L169 27 67 years PCT012L169 27 68 years PCT012L170 27 68 years PCT012L171 27 69 years PCT012L171 27 69 years PCT012L172 27 69 years PCT012L174 27 70 years PCT012L175 27 71 years PCT012L176 27 72 years PCT012L179 27 73 years PCT012L179 27 74 years PCT012L179 27 75 years PCT012L179 27 76 years PCT012L179 27 77 years PCT012L180 27 78 years PCT012L180 27 78 years PCT012L180 27 79 years PCT012L181 27 78 years PCT012L182 27 79 years PCT012L183 27 79 years PCT012L184 27 78 years PCT012L184 27 78 years PCT012L185 27 79 years PCT012L188 27 81 years PCT012L188 27 82 years PCT012L189 27 83 years PCT012L189 27 84 years PCT012L190 27 84 years PCT012L190 27 | DCT131 | SEV BY ACE (ASIAN ALONE NOT HISBANIC OR | | | |
| Total—Con. Female—Con. 41 years 42 years PCT012L148 27 43 years PCT012L150 27 44 years PCT012L151 27 45 years PCT012L152 27 46 years PCT012L153 27 47 years PCT012L154 27 48 years PCT012L155 27 49 years PCT012L155 27 50 years PCT012L156 27 51 years PCT012L157 52 years PCT012L158 27 53 years PCT012L158 27 54 years PCT012L160 27 55 years PCT012L160 27 55 years PCT012L161 27 56 years PCT012L162 27 57 years PCT012L163 27 58 years PCT012L164 27 58 years PCT012L165 27 59 years PCT012L166 27 60 years PCT012L166 27 61 years PCT012L167 62 years PCT012L168 75 63 years PCT012L168 76 64 years PCT012L169 77 65 years PCT012L169 77 66 years PCT012L167 77 67 years PCT012L170 77 68 years PCT012L171 77 68 years PCT012L172 77 69 years PCT012L174 77 79 years PCT012L176 77 79 years PCT012L177 77 71 years PCT012L178 77 72 years PCT012L180 77 77 years PCT012L180 77 79 years PCT012L190 77 | PCTTZL. | | | | |
| Female—Con. 41 years PCT012L148 27 42 years PCT012L149 27 43 years PCT012L150 27 44 years PCT012L151 27 44 years PCT012L151 27 45 years PCT012L152 27 46 years PCT012L153 27 47 years PCT012L154 27 48 years PCT012L155 27 49 years PCT012L156 27 50 years PCT012L157 27 51 years PCT012L158 27 52 years PCT012L158 27 53 years PCT012L158 27 54 years PCT012L160 27 55 years PCT012L161 27 55 years PCT012L162 27 56 years PCT012L163 27 57 years PCT012L164 27 58 years PCT012L165 27 60 years PCT012L166 27 61 years PCT012L166 27 61 years PCT012L166 27 63 years PCT012L167 27 64 years PCT012L168 27 65 years PCT012L169 27 66 years PCT012L169 27 67 years PCT012L169 27 68 years PCT012L170 27 69 years PCT012L171 27 68 years PCT012L172 27 69 years PCT012L174 27 70 years PCT012L175 27 71 years PCT012L176 27 72 years PCT012L176 27 73 years PCT012L176 27 74 years PCT012L177 27 75 years PCT012L178 27 77 years PCT012L179 27 78 years PCT012L179 27 79 years PCT012L180 27 77 years PCT012L180 27 77 years PCT012L180 27 78 years PCT012L180 27 79 years PCT012L180 27 77 years PCT012L180 27 78 years PCT012L180 27 79 years PCT012L180 27 81 years PCT012L180 27 82 years PCT012L180 27 83 years PCT012L180 27 84 years PCT012L190 27 84 years PCT012L190 27 | | | | | |
| 41 years | | | | | |
| 42 years PCT012L149 27 43 years PCT012L150 27 44 years PCT012L151 27 45 years PCT012L152 27 46 years PCT012L152 27 46 years PCT012L153 27 47 years PCT012L155 27 48 years PCT012L155 27 49 years PCT012L156 27 50 years PCT012L158 27 51 years PCT012L158 27 52 years PCT012L158 27 53 years PCT012L158 27 53 years PCT012L158 27 54 years PCT012L158 27 55 years PCT012L160 27 56 years PCT012L161 27 57 years PCT012L161 27 58 years PCT012L162 27 59 years PCT012L164 27 58 years PCT012L164 27 59 years PCT012L166 27 60 years PCT012L166 27 61 years PCT012L166 27 62 years PCT012L166 27 63 years PCT012L166 27 64 years PCT012L169 27 65 years PCT012L169 27 66 years PCT012L170 27 66 years PCT012L170 27 67 years PCT012L171 27 68 years PCT012L172 27 70 years PCT012L173 27 71 years PCT012L174 27 72 years PCT012L175 27 73 years PCT012L176 27 74 years PCT012L177 27 75 years PCT012L178 27 76 years PCT012L179 27 77 years PCT012L179 27 77 years PCT012L179 27 77 years PCT012L178 27 77 years PCT012L180 27 77 years PCT012L181 27 77 years PCT012L181 27 76 years PCT012L183 27 77 years PCT012L184 27 77 years PCT012L184 27 78 years PCT012L188 27 79 years PCT012L188 27 79 years PCT012L188 27 79 years PCT012L188 27 79 years PCT012L189 27 80 years PCT012L189 27 81 years PCT012L190 27 83 years PCT012L190 27 | | | PCT0121148 | 27 | 9 |
| 43 years PCT012L150 27 44 years PCT012L151 27 45 years PCT012L152 27 46 years PCT012L153 27 47 years PCT012L153 27 48 years PCT012L154 27 48 years PCT012L155 27 49 years PCT012L155 27 49 years PCT012L156 27 50 years PCT012L157 27 51 years PCT012L158 27 52 years PCT012L159 27 53 years PCT012L159 27 53 years PCT012L160 27 54 years PCT012L161 27 55 years PCT012L161 27 55 years PCT012L162 27 56 years PCT012L163 27 57 years PCT012L164 27 58 years PCT012L164 27 59 years PCT012L166 27 60 years PCT012L166 27 61 years PCT012L166 27 62 years PCT012L166 27 63 years PCT012L166 27 64 years PCT012L169 27 65 years PCT012L169 27 66 years PCT012L170 27 66 years PCT012L171 27 66 years PCT012L171 27 67 years PCT012L172 27 68 years PCT012L174 27 70 years PCT012L174 27 71 years PCT012L176 27 70 years PCT012L177 27 71 years PCT012L178 27 72 years PCT012L179 27 73 years PCT012L179 27 74 years PCT012L179 27 75 years PCT012L178 27 76 years PCT012L178 27 77 years PCT012L180 27 78 years PCT012L180 27 79 years PCT012L190 27 84 years PCT012L190 27 | | | | | 9 |
| 44 years 45 years 46 years 46 years 46 years PCT012L152 27 46 years PCT012L153 27 47 years PCT012L154 27 48 years PCT012L155 27 49 years PCT012L155 27 49 years PCT012L155 27 50 years PCT012L156 27 50 years PCT012L158 27 51 years PCT012L158 27 52 years PCT012L158 27 53 years PCT012L160 27 54 years PCT012L161 27 55 years PCT012L161 27 55 years PCT012L162 27 56 years PCT012L163 27 57 years PCT012L164 27 58 years PCT012L164 27 58 years PCT012L165 27 60 years PCT012L166 27 61 years PCT012L167 62 years PCT012L168 62 years PCT012L167 63 years PCT012L168 64 years PCT012L170 65 years PCT012L170 67 years PCT012L171 67 years PCT012L172 68 years PCT012L173 67 years PCT012L174 67 years PCT012L175 67 years PCT012L176 67 years PCT012L176 67 years PCT012L177 67 years PCT012L178 67 years PCT012L179 67 years PCT012L180 67 Years PCT0 | | | | | 9 |
| 45 years PCT012L152 27 46 years PCT012L153 27 47 years PCT012L154 27 48 years PCT012L155 27 49 years PCT012L156 27 50 years PCT012L156 27 51 years PCT012L158 27 52 years PCT012L159 27 53 years PCT012L159 27 53 years PCT012L160 27 54 years PCT012L160 27 55 years PCT012L161 27 55 years PCT012L162 27 56 years PCT012L163 27 57 years PCT012L163 27 57 years PCT012L166 27 60 years PCT012L166 27 60 years PCT012L166 27 61 years PCT012L168 27 62 years PCT012L168 27 63 years PCT012L169 27 63 years PCT012L169 27 64 years PCT012L169 27 65 years PCT012L170 27 66 years PCT012L171 27 65 years PCT012L171 27 65 years PCT012L172 27 66 years PCT012L172 27 67 years PCT012L173 27 67 years PCT012L174 27 68 years PCT012L175 27 70 years PCT012L176 27 71 years PCT012L176 27 72 years PCT012L176 27 73 years PCT012L176 27 74 years PCT012L177 27 75 years PCT012L178 27 76 years PCT012L178 27 77 years PCT012L178 27 78 years PCT012L180 27 77 years PCT012L181 27 75 years PCT012L182 27 76 years PCT012L183 27 77 years PCT012L184 27 78 years PCT012L188 27 79 years PCT012L188 27 79 years PCT012L188 27 79 years PCT012L188 27 80 years PCT012L188 27 81 years PCT012L189 27 83 years PCT012L189 27 83 years PCT012L189 27 83 years PCT012L189 27 84 years PCT012L190 27 84 years PCT012L190 27 | | | | | 9 |
| 46 years PCT012L153 27 47 years PCT012L154 27 48 years PCT012L155 27 49 years PCT012L156 27 50 years PCT012L157 27 51 years PCT012L158 27 52 years PCT012L158 27 53 years PCT012L159 27 53 years PCT012L160 27 54 years PCT012L161 27 55 years PCT012L161 27 55 years PCT012L162 27 56 years PCT012L163 27 57 years PCT012L164 27 58 years PCT012L166 27 59 years PCT012L166 27 60 years PCT012L166 27 61 years PCT012L168 27 62 years PCT012L168 27 63 years PCT012L168 27 64 years PCT012L168 27 65 years PCT012L170 27 64 years PCT012L170 27 65 years PCT012L170 27 66 years PCT012L171 27 67 years PCT012L172 27 68 years PCT012L174 27 68 years PCT012L174 27 69 years PCT012L175 27 70 years PCT012L176 27 71 years PCT012L178 27 72 years PCT012L178 27 73 years PCT012L178 27 74 years PCT012L180 27 75 years PCT012L180 27 76 years PCT012L180 27 77 years PCT012L181 27 77 years PCT012L182 27 76 years PCT012L183 27 77 years PCT012L184 27 78 years PCT012L185 27 79 years PCT012L186 27 79 years PCT012L188 27 79 years PCT012L188 27 79 years PCT012L188 27 79 years PCT012L188 27 80 years PCT012L188 27 81 years PCT012L188 27 82 years PCT012L188 27 83 years PCT012L189 27 83 years PCT012L189 27 84 years PCT012L191 27 | | | | | 9 |
| 47 years 48 years PCT012L154 27 48 years PCT012L155 27 49 years PCT012L156 27 50 years PCT012L157 27 51 years PCT012L158 27 52 years PCT012L159 27 53 years PCT012L160 27 54 years PCT012L161 27 55 years PCT012L162 27 56 years PCT012L162 27 56 years PCT012L163 27 57 years PCT012L164 27 58 years PCT012L165 27 59 years PCT012L165 27 60 years PCT012L166 27 61 years PCT012L168 27 62 years PCT012L168 27 63 years PCT012L169 27 63 years PCT012L169 27 64 years PCT012L170 27 66 years PCT012L171 27 66 years PCT012L172 27 67 years PCT012L172 27 68 years PCT012L174 27 68 years PCT012L175 27 70 years PCT012L176 27 71 years PCT012L177 72 73 years PCT012L178 75 years PCT012L179 77 73 years PCT012L180 27 74 years PCT012L183 27 76 years PCT012L183 27 77 years PCT012L183 27 78 years PCT012L185 27 79 years PCT012L188 27 78 years PCT012L188 27 79 Years PCT012L189 27 83 years PCT012L191 27 | | | | | 9 |
| 48 years 49 years PCT012L155 27 49 years PCT012L156 27 50 years PCT012L157 27 51 years PCT012L158 27 52 years PCT012L159 27 53 years PCT012L161 27 54 years PCT012L161 27 55 years PCT012L162 27 56 years PCT012L163 27 57 years PCT012L164 27 58 years PCT012L165 27 59 years PCT012L166 27 60 years PCT012L166 27 61 years PCT012L168 27 62 years PCT012L169 27 63 years PCT012L169 27 64 years PCT012L170 27 65 years PCT012L171 27 66 years PCT012L172 70 67 years PCT012L173 77 68 years PCT012L174 77 70 years PCT012L176 77 71 years PCT012L177 71 years PCT012L178 72 72 years PCT012L179 73 years PCT012L179 74 years PCT012L180 75 years PCT012L180 77 79 years PCT012L180 77 79 years PCT012L180 77 79 years PCT012L180 77 79 years PCT012L181 77 79 years PCT012L183 77 79 years PCT012L184 77 79 years PCT012L184 77 79 years PCT012L185 77 79 years PCT012L188 77 78 79 79 70 70 70 70 70 70 70 70 70 70 70 70 70 | | | PCT012L154 | 27 | 9 |
| 50 years PCT012L157 27 51 years PCT012L158 27 52 years PCT012L160 27 53 years PCT012L161 27 54 years PCT012L161 27 55 years PCT012L162 27 56 years PCT012L163 27 57 years PCT012L164 27 58 years PCT012L165 27 59 years PCT012L166 27 60 years PCT012L166 27 61 years PCT012L168 27 62 years PCT012L169 27 63 years PCT012L169 27 64 years PCT012L170 27 65 years PCT012L171 27 66 years PCT012L172 27 67 years PCT012L173 27 69 years PCT012L174 27 69 years PCT012L175 27 70 years PCT012L176 27 71 years PCT012L178 27 72 years PCT012L180 27 75 years | | | PCT012L155 | 27 | 9 |
| 51 years PCT012L158 27 52 years PCT012L160 27 53 years PCT012L161 27 54 years PCT012L161 27 55 years PCT012L162 27 56 years PCT012L163 27 57 years PCT012L164 27 58 years PCT012L165 27 60 years PCT012L166 27 61 years PCT012L167 27 61 years PCT012L168 27 62 years PCT012L168 27 63 years PCT012L170 27 64 years PCT012L170 27 64 years PCT012L171 27 65 years PCT012L172 27 66 years PCT012L173 27 67 years PCT012L174 27 68 years PCT012L175 27 69 years PCT012L175 27 70 years PCT012L176 27 71 years PCT012L180 27 72 years PCT012L181 27 75 years | | 49 years | PCT012L156 | 27 | 9 |
| 52 years PCT012L159 27 53 years PCT012L160 27 54 years PCT012L161 27 55 years PCT012L162 27 56 years PCT012L163 27 57 years PCT012L164 27 58 years PCT012L166 27 60 years PCT012L166 27 61 years PCT012L168 27 62 years PCT012L169 27 63 years PCT012L170 27 64 years PCT012L170 27 65 years PCT012L171 27 66 years PCT012L172 27 66 years PCT012L173 27 67 years PCT012L173 27 68 years PCT012L174 27 69 years PCT012L175 27 70 years PCT012L177 27 71 years PCT012L179 27 72 years PCT012L180 27 74 years PCT012L180 27 75 years PCT012L183 27 76 years | | 50 years | PCT012L157 | 27 | 9 |
| 53 years PCT012L160 27 54 years PCT012L161 27 55 years PCT012L162 27 56 years PCT012L163 27 57 years PCT012L164 27 58 years PCT012L165 27 60 years PCT012L166 27 61 years PCT012L168 27 62 years PCT012L169 27 63 years PCT012L170 27 64 years PCT012L171 27 65 years PCT012L172 27 66 years PCT012L173 27 67 years PCT012L173 27 69 years PCT012L175 27 69 years PCT012L175 27 70 years PCT012L176 27 71 years PCT012L177 27 72 years PCT012L178 27 74 years PCT012L180 27 75 years PCT012L181 27 76 years PCT012L182 27 79 years PCT012L185 27 79 years | | 51 years | PCT012L158 | 27 | 9 |
| 54 years PCT012L161 27 55 years PCT012L162 27 56 years PCT012L163 27 57 years PCT012L164 27 58 years PCT012L165 27 59 years PCT012L166 27 60 years PCT012L168 27 61 years PCT012L169 27 63 years PCT012L170 27 64 years PCT012L171 27 65 years PCT012L172 27 66 years PCT012L173 27 67 years PCT012L174 27 68 years PCT012L175 27 69 years PCT012L176 27 70 years PCT012L176 27 71 years PCT012L178 27 72 years PCT012L180 27 74 years PCT012L180 27 75 years PCT012L181 27 76 years PCT012L183 27 77 years PCT012L185 27 79 years PCT012L185 27 79 years | | 52 years | PCT012L159 | 27 | 9 |
| 55 years PCT012L162 27 56 years PCT012L163 27 57 years PCT012L165 27 58 years PCT012L166 27 59 years PCT012L166 27 60 years PCT012L167 27 61 years PCT012L169 27 63 years PCT012L170 27 64 years PCT012L171 27 65 years PCT012L172 27 66 years PCT012L173 27 67 years PCT012L173 27 68 years PCT012L174 27 69 years PCT012L175 27 70 years PCT012L176 27 70 years PCT012L177 27 71 years PCT012L178 27 72 years PCT012L179 27 73 years PCT012L181 27 74 years PCT012L181 27 75 years PCT012L182 27 76 years PCT012L184 27 79 years PCT012L184 27 79 years | | 53 years | PCT012L160 | | 9 |
| 56 years PCT012L163 27 57 years PCT012L164 27 58 years PCT012L165 27 59 years PCT012L166 27 60 years PCT012L167 27 61 years PCT012L169 27 62 years PCT012L170 27 63 years PCT012L171 27 64 years PCT012L172 27 65 years PCT012L173 27 66 years PCT012L174 27 67 years PCT012L174 27 68 years PCT012L175 27 69 years PCT012L176 27 70 years PCT012L177 27 71 years PCT012L177 27 72 years PCT012L178 27 73 years PCT012L180 27 74 years PCT012L180 27 75 years PCT012L181 27 76 years PCT012L182 27 79 years PCT012L184 27 79 years PCT012L185 27 79 years | | 54 years | | | 9 |
| 57 years PCT012L164 27 58 years PCT012L165 27 59 years PCT012L166 27 60 years PCT012L167 27 61 years PCT012L168 27 62 years PCT012L169 27 63 years PCT012L170 27 64 years PCT012L171 27 65 years PCT012L172 27 66 years PCT012L173 27 67 years PCT012L174 27 68 years PCT012L175 27 69 years PCT012L176 27 70 years PCT012L177 27 71 years PCT012L178 27 72 years PCT012L179 27 73 years PCT012L180 27 74 years PCT012L181 27 75 years PCT012L182 27 76 years PCT012L182 27 77 years PCT012L184 27 79 years PCT012L185 27 79 years PCT012L186 27 80 years | | | | | 9 |
| 58 years PCT012L165 27 59 years PCT012L166 27 60 years PCT012L167 27 61 years PCT012L168 27 62 years PCT012L169 27 63 years PCT012L170 27 64 years PCT012L171 27 65 years PCT012L172 27 66 years PCT012L174 27 68 years PCT012L174 27 69 years PCT012L175 27 70 years PCT012L176 27 71 years PCT012L177 27 72 years PCT012L179 27 73 years PCT012L180 27 74 years PCT012L180 27 75 years PCT012L181 27 76 years PCT012L182 27 77 years PCT012L184 27 79 years PCT012L185 27 80 years PCT012L186 27 80 years PCT012L188 27 82 years PCT012L189 27 83 years | | | | | 9 |
| 59 years PCT012L166 27 60 years PCT012L167 27 61 years PCT012L168 27 62 years PCT012L169 27 63 years PCT012L170 27 64 years PCT012L171 27 65 years PCT012L172 27 66 years PCT012L173 27 67 years PCT012L174 27 68 years PCT012L175 27 69 years PCT012L176 27 70 years PCT012L177 27 71 years PCT012L178 27 72 years PCT012L179 27 73 years PCT012L180 27 74 years PCT012L181 27 75 years PCT012L182 27 76 years PCT012L183 27 77 years PCT012L184 27 79 years PCT012L185 27 79 years PCT012L185 27 80 years PCT012L186 27 81 years PCT012L189 27 82 years | | | | | 9 |
| 60 years 61 years 61 years 62 years 62 years 63 years 63 years 64 years 65 years 66 years 67 years 68 years 69 years 69 years 69 years 60 years 60 years 61 years 62 years 63 years 64 years 65 years 65 years 66 years 67 years 68 years 69 years 69 years 69 years 60 years 60 years 61 years 62 years 63 years 64 years 65 years 66 years 66 years 67 years 68 years 69 years 60 years 60 years 61 years 62 years 63 years 64 years 65 years 66 years 66 years 67 years 68 years 69 years 60 years 60 years 61 years 62 years 63 years 64 years 65 years 66 years 67 years 68 years 69 years 60 years 60 years 60 years 60 years 61 years 62 years 63 years 64 years 65 years 66 years 67 years 68 years 69 years 60 | | | | | 9 |
| 61 years | | | | | 9 |
| 62 years 63 years 64 years 64 years 65 years 66 years 67 years 67 years 69 years 69 years 60 years 61 years 62 years 63 years 64 years 65 years 66 years 66 years 67 years 68 years 69 years 60 years 60 years 61 years 62 years 63 years 64 years 65 years 66 years 67 years 68 years 69 years 60 years 61 years 62 years 63 years 64 years 65 years 66 years 67 years 68 years 69 years 60 years 61 years 62 years 63 years 64 years 65 years 66 years 67 years 69 years 60 years 60 years 60 years 61 years 62 years 63 years 64 years 65 years 66 years 66 years 67 years 68 years 69 years 60 years 60 years 60 years 60 years 61 years 62 years 63 years 64 years 65 years 66 years 66 years 67 years 68 years 69 years 60 years 61 years 62 years 63 years 64 years 65 years 66 years 66 years 66 years 66 years 67 years 78 years 79 years 70 years 70 years 70 years 70 years 71 years 72 years 73 years 74 years 75 years 76 years 77 years 78 years 79 years 70 | | | | | 9 |
| 63 years 64 years 64 years 65 years 66 years 66 years 67 years 67 years 68 years 69 years 69 years 69 years 69 years 69 years 60 years 60 years 61 years 62 years 63 years 64 years 65 years 66 years 67 years 68 years 69 years 60 years 60 years 61 years 62 years 63 years 64 years 65 years 66 years 67 years 68 years 69 years 69 years 60 years 60 years 61 years 62 years 63 years 64 years 65 years 66 years 67 years 69 years 60 years 60 years 60 years 61 years 62 years 63 years 64 years 65 years 66 years 66 years 67 years 69 years 60 years 60 years 61 years 62 years 63 years 64 years 65 years 66 years 66 years 66 years 67 years 69 years 60 years 60 years 61 years 62 years 63 years 64 years 65 years 66 years 66 years 66 years 66 years 67 years 68 years 69 years 60 years 61 years 62 years 63 years 64 years 65 years 66 years 66 years 66 years 66 years 67 years 68 years 69 years 60 | | | | | 9 |
| 64 years 65 years 65 years 66 years 67 years 67 years 68 years 69 years 60 years 60 years 61 years 62 years 63 years 64 years 65 years 66 years 66 years 67 years 68 years 69 years 69 years 60 years 60 years 61 years 62 years 63 years 64 years 65 years 66 years 66 years 67 years 69 years 60 years 60 years 60 years 61 years 62 years 63 years 64 years 65 years 66 years 66 years 67 years 69 years 60 years 60 years 61 years 62 years 63 years 64 years 65 years 66 years 66 years 67 years 69 years 60 years 61 years 61 years 62 years 63 years 64 years 65 years 66 years 66 years 66 years 66 years 67 years 68 years 69 years 60 years 60 years 70 years 70 years 71 years 72 years 73 years 74 years 75 years 76 years 77 years 78 years 79 years 70 | | | | | 9 |
| 65 years PCT012L172 27 66 years PCT012L173 27 67 years PCT012L174 27 68 years PCT012L175 27 69 years PCT012L176 27 70 years PCT012L177 27 71 years PCT012L178 27 72 years PCT012L179 27 73 years PCT012L180 27 74 years PCT012L181 27 75 years PCT012L182 27 76 years PCT012L183 27 77 years PCT012L184 27 78 years PCT012L185 27 80 years PCT012L186 27 81 years PCT012L188 27 82 years PCT012L189 27 83 years PCT012L190 27 84 years PCT012L191 27 | | | | | 9 |
| 66 years PCT012L173 27 67 years PCT012L174 27 68 years PCT012L175 27 69 years PCT012L176 27 70 years PCT012L177 27 71 years PCT012L178 27 72 years PCT012L179 27 73 years PCT012L180 27 74 years PCT012L181 27 75 years PCT012L182 27 76 years PCT012L183 27 77 years PCT012L184 27 78 years PCT012L185 27 80 years PCT012L186 27 81 years PCT012L188 27 82 years PCT012L189 27 83 years PCT012L190 27 84 years PCT012L191 27 | | | | | 9 |
| 67 years PCT012L174 27 68 years PCT012L175 27 69 years PCT012L176 27 70 years PCT012L177 27 71 years PCT012L178 27 72 years PCT012L180 27 73 years PCT012L180 27 74 years PCT012L181 27 76 years PCT012L183 27 77 years PCT012L184 27 78 years PCT012L185 27 79 years PCT012L186 27 80 years PCT012L187 27 81 years PCT012L188 27 82 years PCT012L189 27 83 years PCT012L190 27 84 years PCT012L191 27 | | | | | 9 |
| 68 years PCT012L175 27 69 years PCT012L176 27 70 years PCT012L177 27 71 years PCT012L178 27 72 years PCT012L179 27 73 years PCT012L180 27 74 years PCT012L181 27 75 years PCT012L182 27 76 years PCT012L183 27 77 years PCT012L184 27 78 years PCT012L185 27 79 years PCT012L186 27 80 years PCT012L187 27 81 years PCT012L188 27 82 years PCT012L189 27 83 years PCT012L190 27 84 years PCT012L191 27 | | | | | 9 |
| 69 years PCT012L176 27 70 years PCT012L177 27 71 years PCT012L178 27 72 years PCT012L180 27 73 years PCT012L181 27 74 years PCT012L182 27 75 years PCT012L183 27 76 years PCT012L184 27 78 years PCT012L185 27 79 years PCT012L186 27 80 years PCT012L187 27 81 years PCT012L188 27 82 years PCT012L189 27 83 years PCT012L190 27 84 years PCT012L191 27 | | | | | 9 9 |
| 70 years PCT012L177 27 71 years PCT012L178 27 72 years PCT012L179 27 73 years PCT012L180 27 74 years PCT012L181 27 75 years PCT012L182 27 76 years PCT012L183 27 77 years PCT012L184 27 78 years PCT012L185 27 79 years PCT012L186 27 80 years PCT012L187 27 81 years PCT012L188 27 82 years PCT012L189 27 83 years PCT012L190 27 84 years PCT012L191 27 | | | | | 9 |
| 71 years PCT012L178 27 72 years PCT012L179 27 73 years PCT012L180 27 74 years PCT012L181 27 75 years PCT012L182 27 76 years PCT012L183 27 77 years PCT012L184 27 78 years PCT012L185 27 80 years PCT012L186 27 81 years PCT012L188 27 82 years PCT012L189 27 83 years PCT012L190 27 84 years PCT012L191 27 | | | | | 9 |
| 72 years PCT012L179 27 73 years PCT012L180 27 74 years PCT012L181 27 75 years PCT012L182 27 76 years PCT012L183 27 77 years PCT012L184 27 78 years PCT012L185 27 80 years PCT012L186 27 81 years PCT012L188 27 82 years PCT012L189 27 83 years PCT012L190 27 84 years PCT012L191 27 | | | | | 9 |
| 73 years PCT012L180 27 74 years PCT012L181 27 75 years PCT012L182 27 76 years PCT012L183 27 77 years PCT012L184 27 78 years PCT012L185 27 79 years PCT012L186 27 80 years PCT012L187 27 81 years PCT012L188 27 82 years PCT012L189 27 83 years PCT012L190 27 84 years PCT012L191 27 | | | | | 9 |
| 74 years PCT012L181 27 75 years PCT012L182 27 76 years PCT012L183 27 77 years PCT012L184 27 78 years PCT012L185 27 79 years PCT012L186 27 80 years PCT012L187 27 81 years PCT012L188 27 82 years PCT012L189 27 83 years PCT012L190 27 84 years PCT012L191 27 | | | | | 9 |
| 75 years PCT012L182 27 76 years PCT012L183 27 77 years PCT012L184 27 78 years PCT012L185 27 79 years PCT012L186 27 80 years PCT012L187 27 81 years PCT012L188 27 82 years PCT012L189 27 83 years PCT012L190 27 84 years PCT012L191 27 | | | | | 9 |
| 76 years PCT012L183 27 77 years PCT012L184 27 78 years PCT012L185 27 79 years PCT012L186 27 80 years PCT012L187 27 81 years PCT012L188 27 82 years PCT012L189 27 83 years PCT012L190 27 84 years PCT012L191 27 | | | | | 9 |
| 77 years PCT012L184 27 78 years PCT012L185 27 79 years PCT012L186 27 80 years PCT012L187 27 81 years PCT012L188 27 82 years PCT012L189 27 83 years PCT012L190 27 84 years PCT012L191 27 | | | | | 9 |
| 78 years PCT012L185 27 79 years PCT012L186 27 80 years PCT012L187 27 81 years PCT012L188 27 82 years PCT012L189 27 83 years PCT012L190 27 84 years PCT012L191 27 | | | | | 9 |
| 79 years PCT012L186 27 80 years PCT012L187 27 81 years PCT012L188 27 82 years PCT012L189 27 83 years PCT012L190 27 84 years PCT012L191 27 | | | | | 9 |
| 80 years PCT012L187 27 81 years PCT012L188 27 82 years PCT012L189 27 83 years PCT012L190 27 84 years PCT012L191 27 | | · | | | 9 |
| 81 years PCT012L188 27 82 years PCT012L189 27 83 years PCT012L190 27 84 years PCT012L191 27 | | | | | 9 |
| 82 years PCT012L189 27 83 years PCT012L190 27 84 years PCT012L191 27 | | | | | 9 |
| 83 years PCT012L190 27 84 years PCT012L191 27 | | | | | 9 |
| 84 years PCT012L191 27 | | | | | 9 |
| 85 years PCT012L102 27 | | | | | 9 |
| 65 years 1C1012L132 27 | | 85 years | PCT012L192 | 27 | 9 |

7–182 Data Dictionary

| Table number | Table contents | Data dictionary reference name | Seg- ment | Max size |
|-----------------|---|---|--------------|--------------|
| PCT12L | . SEX BY AGE (ASIAN ALONE, NOT HISPANIC OR | | | |
| | LATINO) [209] —Con. | | | |
| | Total—Con. | | | |
| | Female—Con. | | | |
| | 86 years | PCT012L193 | 27 | 9 |
| | 87 years | PCT012L194 | 27 | 9 |
| | 88 years | PCT012L195 | 27 | 9 |
| | 89 years | PCT012L196 | 27 | 9 |
| | 90 years | PCT012L197 | 27 | 9 |
| | 91 years | PCT012L198 | 27 | 9 |
| | 92 years | PCT012L199 | 27 | 9 |
| | 93 years | PCT012L200 | 27 | 9 |
| | 94 years | PCT012L201 | 27 | 9 |
| | 95 years | PCT012L202 | 27 | 9 |
| | 96 years | PCT012L203 | 27 | 9 |
| | 97 years | PCT012L204 | 27 | 9 |
| | 98 years | PCT012L205 | 27 | 9 |
| | 99 years | PCT012L206 | 27 | 9 |
| | 100 to 104 years | PCT012L207 | 27 | 9 |
| | 105 to 109 years | PCT012L208 | 27 | 9 |
| | 110 years and over | PCT012L209 | 27 | 9 |
| File 28 | File Linking Fields (comma delimited) | | | |
| | Field name | Data dictionary reference name | MAX size | Data type |
| | ntification | FILEID | 6 | A/N |
| | SAbbreviation (USPS) | STUSAB | 2 | Α |
| | eristic Iteration | CHARITER | 3 | A/N |
| | eristic Iteration File Sequence Number | CIFSN | 2 7 | A/N N |
| | Record Number | LOGRECNO | , | IN |
| PCTTZW | I. SEX BY AGE (NATIVE HAWAIIAN AND OTHER PACIFIC ISLANDER ALONE, NOT HISPANIC OR LATINO) [209] | | | |
| | Universe: People who are Native Hawaiian and Other Pacific Islander alone, not Hispanic or Latino | | | |
| | Total: | PCT012M001 | 28 | 9 |
| | Male: | PCT012M002 | 28 | 9 |
| | Under 1 year | PCT012M003 | 28 | 9 |
| | 1 year | PCT012M004 | 28 | 9 |
| | 2 years | PCT012M005 | 28 | 9 |
| | 3 years | PCT012M006 | 28 | 9 |
| | 4 years | PCT012M007 | 28 | 9 |
| | 5 years | PCT012M008 | 28 | 9 |
| | 6 years | PCT012M009 | 28 | 9 |
| | 7 years | PCT012M010 | 28 | 9 |
| | 8 years | PCT012M011 | 28 | 9 |
| | | | | |

| PCT12M.SEX BY AGE (NATIVE HAWAIIAN AND OTHER PACIFIC ISLANDER ALONE, NOT HISPANIC OR LATINO) [209]—Con. | | | | | |
|--|--------|---|-------------------------|-----|-------------|
| ISLANDER ALONE, NOT HISPANIC OR LATINO IZ09 —Con. Total—Con. Male—Con. 9 years | | Table contents | dictionary reference | _ | Max size |
| ISLANDER ALONE, NOT HISPANIC OR LATINO IZ09 —Con. Total—Con. Male—Con. 9 years | PCT12M | I. SEX BY AGE (NATIVE HAWAIIAN AND OTHER PA | CIFIC | | |
| Total—Con. Male—Con. 9 years 10 years 11 years 11 years 12 years 12 years 13 years 14 years 15 years 16 years 16 years 17 years 18 years 19 PCT012M016 28 PCT012M016 28 PCT012M017 28 PCT012M017 28 PCT012M017 28 PCT012M019 28 PCT012M019 28 PCT012M019 28 PCT012M020 28 PCT012M020 28 PCT012M020 28 PCT012M021 28 PCT012M022 28 PCT012M022 28 PCT012M022 28 PCT012M023 28 PCT012M023 28 PCT012M023 28 PCT012M024 28 PCT012M025 28 PCT012M026 28 PCT012M026 28 PCT012M027 28 PCT012M026 28 PCT012M027 28 PCT012M026 28 PCT012M026 28 PCT012M027 28 PCT012M026 28 PCT012M027 28 PCT012M028 28 years 26 years 27 years 28 years 29 PCT012M028 28 PCT012M029 28 PCT012M030 28 PCT012M030 28 PCT012M031 28 PCT012M031 28 PCT012M033 28 PCT012M033 28 PCT012M033 28 PCT012M033 28 PCT012M034 28 PCT012M035 28 PCT012M035 28 PCT012M036 28 PCT012M037 28 PCT012M040 28 PCT012M050 28 PCT012 | | | | | |
| Male—Con. 9 years PCT012M012 28 10 years PCT012M013 28 11 years PCT012M014 28 11 years PCT012M015 28 12 years PCT012M016 28 13 years PCT012M017 28 13 years PCT012M017 28 14 years PCT012M017 28 15 years PCT012M018 28 16 years PCT012M019 28 17 years PCT012M020 28 18 years PCT012M020 28 18 years PCT012M021 28 20 years PCT012M022 28 21 years PCT012M023 28 22 years PCT012M024 28 22 years PCT012M026 28 23 years PCT012M026 28 24 years PCT012M026 28 25 years PCT012M027 28 26 years PCT012M026 28 27 years PCT012M027 28 28 years PCT012M026 28 29 years PCT012M027 28 30 years PCT012M028 28 29 years PCT012M028 28 29 years PCT012M030 28 28 years PCT012M030 28 30 years PCT012M031 28 31 years PCT012M031 28 32 years PCT012M031 28 33 years PCT012M031 28 34 years PCT012M031 28 35 years PCT012M032 28 36 years PCT012M031 28 37 years PCT012M031 28 38 years PCT012M032 28 39 years PCT012M031 28 31 years PCT012M032 28 33 years PCT012M033 28 34 years PCT012M034 28 35 years PCT012M035 28 36 years PCT012M036 28 37 years PCT012M038 28 38 years PCT012M038 28 39 years PCT012M039 28 37 years PCT012M030 28 38 years PCT012M034 28 39 years PCT012M034 28 39 years PCT012M040 28 39 years PCT012M050 28 | | | | | |
| 9 years | | | | | |
| 10 years | | | DCT010M010 | 2.0 | |
| 11 years | | • | | | 9 |
| 12 years | | | | | 9 |
| 13 years | | | | | 9 |
| 14 years | | | | | 9 |
| 15 years | | | | | 9 |
| 16 years PCT012M019 28 17 years PCT012M020 28 18 years PCT012M021 28 19 years PCT012M022 28 20 years PCT012M023 28 21 years PCT012M024 28 22 years PCT012M025 28 23 years PCT012M026 28 24 years PCT012M027 28 25 years PCT012M027 28 26 years PCT012M029 28 27 years PCT012M029 28 28 years PCT012M030 28 29 years PCT012M030 28 30 years PCT012M031 28 29 years PCT012M032 28 31 years PCT012M033 28 32 years PCT012M034 28 32 years PCT012M035 28 33 years PCT012M035 28 34 years PCT012M037 28 35 years PCT012M037 28 36 years PCT012M038 28 37 years | | · | | | 9 |
| 17 years PCT012M020 28 18 years PCT012M021 28 19 years PCT012M022 28 20 years PCT012M023 28 21 years PCT012M024 28 22 years PCT012M025 28 23 years PCT012M026 28 24 years PCT012M027 28 25 years PCT012M027 28 26 years PCT012M029 28 27 years PCT012M029 28 27 years PCT012M030 28 28 years PCT012M030 28 29 years PCT012M031 28 30 years PCT012M032 28 31 years PCT012M033 28 32 years PCT012M034 28 33 years PCT012M035 28 34 years PCT012M037 28 35 years PCT012M037 28 36 years PCT012M038 28 37 years PCT012M040 28 38 years PCT012M040 28 40 years | | | | | 9 |
| 18 years PCT012M021 28 19 years PCT012M022 28 20 years PCT012M023 28 21 years PCT012M024 28 22 years PCT012M025 28 23 years PCT012M026 28 24 years PCT012M027 28 25 years PCT012M028 28 26 years PCT012M029 28 27 years PCT012M030 28 28 years PCT012M031 28 29 years PCT012M031 28 30 years PCT012M032 28 31 years PCT012M033 28 32 years PCT012M033 28 33 years PCT012M035 28 34 years PCT012M036 28 35 years PCT012M037 28 36 years PCT012M037 28 37 years PCT012M038 28 39 years PCT012M040 28 39 years PCT012M040 28 40 years PCT012M040 28 41 years | | | | | 9 |
| 19 years | | | | | 9 |
| 20 years 21 years 21 years 22 years 22 years 23 years 24 years 25 years 26 years 27 years 28 PCT012M026 28 PCT012M027 28 PCT012M027 28 PCT012M027 28 PCT012M029 28 PCT012M029 28 PCT012M029 28 PCT012M030 28 PCT012M030 28 PCT012M031 28 PCT012M031 28 PCT012M031 28 PCT012M031 28 PCT012M032 28 PCT012M033 28 PCT012M033 28 PCT012M033 28 PCT012M033 28 PCT012M036 28 PCT012M036 28 PCT012M036 28 PCT012M036 28 PCT012M037 28 PCT012M037 28 PCT012M037 28 PCT012M039 28 PCT012M039 28 PCT012M039 28 PCT012M039 28 PCT012M039 28 PCT012M039 28 PCT012M040 28 PCT012M040 28 PCT012M040 28 PCT012M040 28 PCT012M040 28 PCT012M040 28 PCT012M044 28 PCT012M045 28 PCT012M045 28 PCT012M046 28 PCT012M046 28 PCT012M046 28 PCT012M049 28 PCT012M059 28 PCT012M | | | | | 9 |
| 21 years PCT012M024 28 22 years PCT012M025 28 23 years PCT012M026 28 24 years PCT012M027 28 25 years PCT012M027 28 26 years PCT012M028 28 27 years PCT012M029 28 28 years PCT012M030 28 28 years PCT012M031 28 29 years PCT012M031 28 30 years PCT012M032 28 31 years PCT012M033 28 32 years PCT012M034 28 33 years PCT012M036 28 34 years PCT012M036 28 35 years PCT012M037 28 36 years PCT012M036 28 37 years PCT012M037 28 38 years PCT012M038 28 39 years PCT012M039 28 37 years PCT012M040 28 38 years PCT012M040 28 39 years PCT012M041 28 39 years PCT012M041 28 40 years PCT012M042 28 41 years PCT012M042 28 42 years PCT012M044 28 42 years PCT012M044 28 43 years PCT012M046 28 44 years PCT012M046 28 45 years PCT012M046 28 46 years PCT012M047 28 47 years PCT012M049 28 47 years PCT012M049 28 47 years PCT012M049 28 48 years PCT012M049 28 47 years PCT012M049 28 48 years PCT012M050 28 48 years PCT012M050 28 48 years PCT012M051 28 50 years PCT012M052 28 | | · · · · · · · · · · · · · · · · · · · | | | 9 |
| 22 years PCT012M025 28 23 years PCT012M026 28 24 years PCT012M027 28 25 years PCT012M028 28 26 years PCT012M029 28 27 years PCT012M030 28 28 years PCT012M031 28 29 years PCT012M032 28 30 years PCT012M032 28 31 years PCT012M034 28 32 years PCT012M034 28 33 years PCT012M035 28 34 years PCT012M036 28 34 years PCT012M037 28 35 years PCT012M038 28 36 years PCT012M038 28 37 years PCT012M039 28 37 years PCT012M040 28 38 years PCT012M040 28 39 years PCT012M041 28 40 years PCT012M042 28 41 years PCT012M043 28 42 years PCT012M044 28 43 years | | | | | 9 |
| 23 years PCT012M026 28 24 years PCT012M027 28 25 years PCT012M028 28 26 years PCT012M029 28 27 years PCT012M030 28 28 years PCT012M031 28 29 years PCT012M032 28 30 years PCT012M033 28 31 years PCT012M034 28 32 years PCT012M035 28 33 years PCT012M036 28 34 years PCT012M037 28 35 years PCT012M037 28 36 years PCT012M039 28 37 years PCT012M040 28 38 years PCT012M040 28 39 years PCT012M040 28 40 years PCT012M042 28 41 years PCT012M042 28 42 years PCT012M043 28 43 years PCT012M040 28 44 years PCT012M040 28 45 years PCT012M046 28 46 years | | | | | 9 |
| 24 years PCT012M027 28 25 years PCT012M028 28 26 years PCT012M029 28 27 years PCT012M030 28 28 years PCT012M031 28 29 years PCT012M032 28 30 years PCT012M033 28 31 years PCT012M034 28 32 years PCT012M035 28 33 years PCT012M035 28 34 years PCT012M036 28 35 years PCT012M037 28 36 years PCT012M038 28 37 years PCT012M039 28 37 years PCT012M040 28 38 years PCT012M040 28 39 years PCT012M041 28 40 years PCT012M042 28 41 years PCT012M043 28 42 years PCT012M044 28 43 years PCT012M045 28 44 years PCT012M046 28 45 years PCT012M047 28 46 years | | | PCT012M026 | 28 | 9 |
| 26 years PCT012M029 28 27 years PCT012M030 28 28 years PCT012M031 28 29 years PCT012M032 28 30 years PCT012M033 28 31 years PCT012M034 28 32 years PCT012M035 28 33 years PCT012M036 28 34 years PCT012M037 28 35 years PCT012M037 28 36 years PCT012M039 28 37 years PCT012M040 28 38 years PCT012M040 28 39 years PCT012M040 28 40 years PCT012M042 28 41 years PCT012M042 28 42 years PCT012M044 28 43 years PCT012M044 28 44 years PCT012M045 28 45 years PCT012M046 28 46 years PCT012M049 28 47 years PCT012M050 28 48 years PCT012M051 28 49 years | | | PCT012M027 | 28 | 9 |
| 27 years PCT012M030 28 28 years PCT012M031 28 29 years PCT012M032 28 30 years PCT012M033 28 31 years PCT012M034 28 32 years PCT012M035 28 33 years PCT012M036 28 34 years PCT012M037 28 35 years PCT012M038 28 36 years PCT012M039 28 37 years PCT012M040 28 38 years PCT012M040 28 39 years PCT012M041 28 40 years PCT012M042 28 41 years PCT012M043 28 42 years PCT012M044 28 43 years PCT012M045 28 43 years PCT012M046 28 45 years PCT012M040 28 46 years PCT012M040 28 47 years PCT012M050 28 48 years PCT012M050 28 49 years PCT012M052 28 50 years | | 25 years | PCT012M028 | 28 | 9 |
| 28 years PCT012M031 28 29 years PCT012M032 28 30 years PCT012M033 28 31 years PCT012M034 28 32 years PCT012M035 28 33 years PCT012M036 28 34 years PCT012M037 28 35 years PCT012M038 28 36 years PCT012M039 28 37 years PCT012M040 28 38 years PCT012M041 28 39 years PCT012M042 28 40 years PCT012M042 28 41 years PCT012M043 28 42 years PCT012M044 28 43 years PCT012M045 28 44 years PCT012M047 28 45 years PCT012M048 28 46 years PCT012M049 28 47 years PCT012M050 28 48 years PCT012M051 28 49 years PCT012M053 28 | | 26 years | PCT012M029 | 28 | 9 |
| 29 years PCT012M032 28 30 years PCT012M033 28 31 years PCT012M034 28 32 years PCT012M035 28 33 years PCT012M036 28 34 years PCT012M037 28 35 years PCT012M038 28 36 years PCT012M039 28 37 years PCT012M040 28 38 years PCT012M041 28 39 years PCT012M041 28 40 years PCT012M042 28 41 years PCT012M043 28 42 years PCT012M044 28 43 years PCT012M045 28 44 years PCT012M046 28 45 years PCT012M049 28 46 years PCT012M049 28 47 years PCT012M050 28 48 years PCT012M051 28 49 years PCT012M052 28 50 years PCT012M053 28 | | 27 years | PCT012M030 | 28 | 9 |
| 30 years | | 28 years | PCT012M031 | 28 | 9 |
| 31 years | | 29 years | PCT012M032 | | 9 |
| 32 years PCT012M035 28 33 years PCT012M036 28 34 years PCT012M037 28 35 years PCT012M038 28 36 years PCT012M039 28 37 years PCT012M040 28 38 years PCT012M041 28 39 years PCT012M042 28 40 years PCT012M043 28 41 years PCT012M044 28 42 years PCT012M045 28 43 years PCT012M045 28 44 years PCT012M047 28 45 years PCT012M048 28 46 years PCT012M049 28 47 years PCT012M050 28 48 years PCT012M051 28 49 years PCT012M052 28 50 years PCT012M053 28 | | | | | 9 |
| 33 years PCT012M036 28 34 years PCT012M037 28 35 years PCT012M038 28 36 years PCT012M039 28 37 years PCT012M040 28 38 years PCT012M041 28 39 years PCT012M042 28 40 years PCT012M043 28 41 years PCT012M044 28 42 years PCT012M045 28 43 years PCT012M046 28 44 years PCT012M046 28 45 years PCT012M046 28 46 years PCT012M047 28 45 years PCT012M048 28 46 years PCT012M049 28 47 years PCT012M049 28 48 years PCT012M050 28 48 years PCT012M051 28 49 years PCT012M052 28 50 years PCT012M053 28 | | - | | | 9 |
| 34 years PCT012M037 28 35 years PCT012M038 28 36 years PCT012M039 28 37 years PCT012M040 28 38 years PCT012M041 28 39 years PCT012M042 28 40 years PCT012M044 28 41 years PCT012M044 28 42 years PCT012M045 28 43 years PCT012M046 28 44 years PCT012M047 28 45 years PCT012M049 28 47 years PCT012M050 28 48 years PCT012M051 28 49 years PCT012M052 28 50 years PCT012M053 28 | | | | | 9 |
| 35 years PCT012M038 28 36 years PCT012M039 28 37 years PCT012M040 28 38 years PCT012M041 28 39 years PCT012M042 28 40 years PCT012M043 28 41 years PCT012M044 28 42 years PCT012M045 28 43 years PCT012M046 28 44 years PCT012M046 28 45 years PCT012M047 28 45 years PCT012M048 28 46 years PCT012M049 28 47 years PCT012M049 28 47 years PCT012M050 28 48 years PCT012M051 28 49 years PCT012M052 28 50 years PCT012M053 28 | | | | | 9 |
| 36 years PCT012M039 28 37 years PCT012M040 28 38 years PCT012M041 28 39 years PCT012M042 28 40 years PCT012M043 28 41 years PCT012M044 28 42 years PCT012M045 28 43 years PCT012M046 28 44 years PCT012M047 28 45 years PCT012M048 28 46 years PCT012M049 28 47 years PCT012M050 28 48 years PCT012M051 28 49 years PCT012M052 28 50 years PCT012M053 28 | | | | | 9 |
| 37 years PCT012M040 28 38 years PCT012M041 28 39 years PCT012M042 28 40 years PCT012M043 28 41 years PCT012M044 28 42 years PCT012M045 28 43 years PCT012M046 28 44 years PCT012M047 28 45 years PCT012M048 28 46 years PCT012M049 28 47 years PCT012M050 28 48 years PCT012M051 28 49 years PCT012M052 28 50 years PCT012M053 28 | | | | | 9 |
| 38 years PCT012M041 28 39 years PCT012M042 28 40 years PCT012M043 28 41 years PCT012M044 28 42 years PCT012M045 28 43 years PCT012M046 28 44 years PCT012M047 28 45 years PCT012M048 28 46 years PCT012M049 28 47 years PCT012M050 28 48 years PCT012M051 28 49 years PCT012M052 28 50 years PCT012M053 28 | | | | | 9 |
| 39 years PCT012M042 28 40 years PCT012M043 28 41 years PCT012M044 28 42 years PCT012M045 28 43 years PCT012M046 28 44 years PCT012M047 28 45 years PCT012M048 28 46 years PCT012M049 28 47 years PCT012M050 28 48 years PCT012M051 28 49 years PCT012M052 28 50 years PCT012M053 28 | | | | | 9 |
| 40 years PCT012M043 28 41 years PCT012M044 28 42 years PCT012M045 28 43 years PCT012M046 28 44 years PCT012M047 28 45 years PCT012M048 28 46 years PCT012M049 28 47 years PCT012M050 28 48 years PCT012M051 28 49 years PCT012M052 28 50 years PCT012M053 28 | | | | | 9 |
| 41 years PCT012M044 28 42 years PCT012M045 28 43 years PCT012M046 28 44 years PCT012M047 28 45 years PCT012M048 28 46 years PCT012M049 28 47 years PCT012M050 28 48 years PCT012M051 28 49 years PCT012M052 28 50 years PCT012M053 28 | | | | | 9 |
| 42 years PCT012M045 28 43 years PCT012M046 28 44 years PCT012M047 28 45 years PCT012M048 28 46 years PCT012M049 28 47 years PCT012M050 28 48 years PCT012M051 28 49 years PCT012M052 28 50 years PCT012M053 28 | | - | | | 9 |
| 43 years PCT012M046 28 44 years PCT012M047 28 45 years PCT012M048 28 46 years PCT012M049 28 47 years PCT012M050 28 48 years PCT012M051 28 49 years PCT012M052 28 50 years PCT012M053 28 | | - | | | 9 |
| 44 years PCT012M047 28 45 years PCT012M048 28 46 years PCT012M049 28 47 years PCT012M050 28 48 years PCT012M051 28 49 years PCT012M052 28 50 years PCT012M053 28 | | - | | | 9 |
| 45 years PCT012M048 28 46 years PCT012M049 28 47 years PCT012M050 28 48 years PCT012M051 28 49 years PCT012M052 28 50 years PCT012M053 28 | | | | | 9 |
| 46 years PCT012M049 28 47 years PCT012M050 28 48 years PCT012M051 28 49 years PCT012M052 28 50 years PCT012M053 28 | | | | | 9 |
| 47 years PCT012M050 28 48 years PCT012M051 28 49 years PCT012M052 28 50 years PCT012M053 28 | | | | | 9 |
| 48 years PCT012M051 28 49 years PCT012M052 28 50 years PCT012M053 28 | | | | | 9 |
| 49 years PCT012M052 28 50 years PCT012M053 28 | | | | | 9 |
| 50 years PCT012M053 28 | | | | | 9 |
| | | | | | 9 |
| 51 years PC1012M054 28 | | 51 years | PCT012M054 | 28 | 9 |
| 52 years PCT012M055 28 | | - | | | 9 |

7–184 Data Dictionary

| Table number | Table contents | Data dictionary reference name | Seg- ment | Max size |
|-----------------|---|---|--------------|-------------|
| DCT12N | CEV DV A CE (MATINE HANVAHANI AND OTHER DA CIEV | - | | |
| PC112N | I. SEX BY AGE (NATIVE HAWAIIAN AND OTHER PACIFIC | | | |
| | ISLANDER ALONE, NOT HISPANIC OR LATINO [209]—Con. | , | | |
| | Total—Con. | | | |
| | Male—Con. | | | |
| | 53 years | PCT012M056 | 28 | 9 |
| | 54 years | PCT012M057 | 28 | 9 |
| | 55 years | PCT012M057 | 28 | 9 |
| | 56 years | PCT012M050 | 28 | 9 |
| | 57 years | PCT012M060 | 28 | 9 |
| | 58 years | PCT012M061 | 28 | 9 |
| | 59 years | PCT012M062 | 28 | 9 |
| | 60 years | PCT012M063 | 28 | 9 |
| | 61 years | PCT012M064 | 28 | 9 |
| | 62 years | PCT012M065 | 28 | 9 |
| | 63 years | PCT012M066 | 28 | 9 |
| | 64 years | PCT012M067 | 28 | 9 |
| | 65 years | PCT012M068 | 28 | 9 |
| | 66 years | PCT012M069 | 28 | 9 |
| | 67 years | PCT012M070 | 28 | 9 |
| | 68 years | PCT012M071 | 28 | 9 |
| | 69 years | PCT012M072 | 28 | 9 |
| | 70 years | PCT012M073 | 28 | 9 |
| | 71 years | PCT012M074 | 28 | 9 |
| | 72 years | PCT012M075 | 28 | 9 |
| | 73 years | PCT012M076 | 28 | 9 |
| | 74 years | PCT012M077 | 28 | 9 |
| | 75 years | PCT012M078 | 28 | 9 |
| | 76 years | PCT012M079 | 28 | 9 |
| | 77 years | PCT012M080 | 28 | 9 |
| | 78 years | PCT012M081 | 28 | 9 |
| | 79 years | PCT012M082 | 28 | 9 |
| | 80 years | PCT012M083 | 28 | 9 |
| | 81 years | PCT012M084 | 28 | 9 |
| | 82 years | PCT012M085 | 28 | 9 |
| | 83 years | PCT012M086 | 28 | 9 |
| | 84 years | PCT012M087 | 28 | 9 |
| | 85 years | PCT012M088 | 28 | 9 |
| | 86 years | PCT012M089 | 28 | 9 |
| | 87 years | PCT012M090 | 28 | 9 |
| | 88 years | PCT012M091 | 28 | 9 |
| | 89 years | PCT012M091 | 28 | 9 |
| | 90 years | PCT012M093 | 28 | 9 |
| | 91 years | PCT012M093 | 28 | 9 |
| | 92 years | PCT012M095 | 28 | 9 |
| | 93 years | PCT012M096 | 28 | 9 |
| | 94 years | PCT012M097 | 28 | 9 |
| | 95 years | PCT012M097 | 28 | 9 |
| | 96 years | PCT012M099 | 28 | 9 |
| | Jo years | 101012141033 | 20 | , |

| | 1 | | | |
|-----------------|---|---|--------------|-------------|
| Table number | Table contents | Data dictionary reference name | Seg- ment | Max size |
| | | | <u>'</u> | |
| PCT12M | I.SEX BY AGE (NATIVE HAWAIIAN AND OTHER PACIFI ISLANDER ALONE, NOT HISPANIC OR LATING | | | |
| | [209] —Con. Total—Con. | | | |
| | Male—Con. | | | |
| | 97 years | PCT012M100 | 28 | 9 |
| | 98 years | PCT012M101 | 28 | 9 |
| | 99 years | PCT012M102 | 28 | 9 |
| | 100 to 104 years | PCT012M103 | 28 | 9 |
| | 105 to 109 years | PCT012M104 | 28 | 9 |
| | 110 years and over | PCT012M105 | 28 | 9 |
| | Female: | PCT012M106 | 28 | 9 |
| | Under 1 year | PCT012M107 | 28 | 9 |
| | 1 year | PCT012M108 | 28 | 9 |
| | 2 years | PCT012M109 | 28 | 9 |
| | 3 years | PCT012M110 | 28 | 9 |
| | 4 years | PCT012M111 | 28 | 9 |
| | 5 years | PCT012M112 | 28 | 9 |
| | 6 years | PCT012M113 | 28 | 9 |
| | 7 years | PCT012M114 | 28 | 9 |
| | 8 years | PCT012M115 | 28 | 9 |
| | 9 years | PCT012M116 | 28 | 9 |
| | 10 years | PCT012M117 | 28 | 9 |
| | 11 years | PCT012M118 | 28 | 9 |
| | 12 years | PCT012M119 | 28 | 9 |
| | 13 years | PCT012M120 | 28 | 9 |
| | 14 years | PCT012M121 | 28 | 9 |
| | 15 years | PCT012M122 | 28 | 9 |
| | 16 years | PCT012M123 | 28 | 9 |
| | 17 years | PCT012M124 | 28 | 9 |
| | 18 years | PCT012M125 | 28 | 9 |
| | 19 years | PCT012M126 | 28 | 9 |
| | 20 years | PCT012M127 PCT012M128 | 28 28 | 9 9 |
| | 21 years 22 years | PCT012M128 PCT012M129 | 28 28 | 9 |
| | 23 years | PCT012M129 | 28 | 9 |
| | 24 years | PCT012M130 | 28 | 9 |
| | 25 years | PCT012M131 | 28 | 9 |
| | 26 years | PCT012M133 | 28 | 9 |
| | 27 years | PCT012M134 | 28 | 9 |
| | 28 years | PCT012M135 | 28 | 9 |
| | 29 years | PCT012M136 | 28 | 9 |
| | 30 years | PCT012M137 | 28 | 9 |
| | 31 years | PCT012M138 | 28 | 9 |
| | 32 years | PCT012M139 | 28 | 9 |
| | 33 years | PCT012M140 | 28 | 9 |
| | 34 years | PCT012M141 | 28 | 9 |
| | 35 years | PCT012M142 | 28 | 9 |
| | 36 years | PCT012M143 | 28 | 9 |
| | | | | |

7–186 Data Dictionary

| Table number | Table contents | Data dictionary reference name | Seg- ment | Max size |
|-----------------|---|---|--------------|-------------|
| | | _ | | |
| PCT12N | I. SEX BY AGE (NATIVE HAWAIIAN AND OTHER PACIFI | | | |
| | ISLANDER ALONE, NOT HISPANIC OR LATING |)) | | |
| | [209]—Con. | | | |
| | Total—Con. | | | |
| | Female—Con. | DCT012M144 | 20 | 0 |
| | 37 years | PCT012M144 | 28 | 9 |
| | 38 years | PCT012M145 | 28 | 9 |
| | 39 years | PCT012M146 | 28 | 9 |
| | 40 years | PCT012M147 | 28 28 | 9 |
| | 41 years | PCT012M148 | | 9 |
| | 42 years | PCT012M149 | 28 | 9 |
| | 43 years | PCT012M150 | 28 | 9 |
| | 44 years | PCT012M151 | 28 | 9 |
| | 45 years | PCT012M152 | 28 | 9 |
| | 46 years | PCT012M153 | 28 | 9 |
| | 47 years | PCT012M154 | 28 | 9 |
| | 48 years | PCT012M155 | 28 | 9 |
| | 49 years | PCT012M156 | 28 | 9 |
| | 50 years | PCT012M157 | 28 | 9 |
| | 51 years | PCT012M158 | 28 | 9 |
| | 52 years | PCT012M159 | 28 | 9 |
| | 53 years | PCT012M160 | 28 | 9 |
| | 54 years | PCT012M161 | 28 | 9 |
| | 55 years | PCT012M162 | 28 | 9 |
| | 56 years | PCT012M163 | 28 | 9 |
| | 57 years | PCT012M164 | 28 | 9 |
| | 58 years | PCT012M165 | 28 | 9 |
| | 59 years | PCT012M166 | 28 | 9 |
| | 60 years | PCT012M167 | 28 | 9 |
| | 61 years | PCT012M168 | 28 | 9 |
| | 62 years | PCT012M169 | 28 | 9 |
| | 63 years | PCT012M170 | 28 | 9 |
| | 64 years | PCT012M171 | 28 | 9 |
| | 65 years | PCT012M172 | 28 | 9 |
| | 66 years | PCT012M173 | 28 | 9 |
| | 67 years | PCT012M174 | 28 | 9 |
| | 68 years | PCT012M175 | 28 | 9 |
| | 69 years | PCT012M176 | 28 | 9 |
| | 70 years | PCT012M177 | 28 | 9 |
| | 71 years | PCT012M178 | 28 | 9 |
| | 72 years | PCT012M179 | 28 | 9 |
| | 73 years | PCT012M180 | 28 | 9 |
| | 74 years | PCT012M181 | 28 | 9 |
| | 75 years | PCT012M182 | 28 | 9 |
| | 76 years | PCT012M183 | 28 | 9 |
| | 77 years | PCT012M184 | 28 | 9 |
| | 78 years | PCT012M185 | 28 | 9 |
| | 79 years | PCT012M186 | 28 | 9 |
| | 80 years | PCT012M187 | 28 | 9 |
| | oo years | 101211107 | 20 | 9 |

| | | Data | | |
|---------|---|--------------------|------|------------|
| Table | Table as use use | dictionary | | |
| number | Table contents | reference | Seg- | Max |
| | | name | ment | size |
| PCT12M | I. SEX BY AGE (NATIVE HAWAIIAN AND OTHER PACIFIC ISLANDER ALONE, NOT HISPANIC OR LATINO) [209]—Con. Total—Con. | | | |
| | Female—Con. | | | |
| | | DCT012M100 | 20 | 0 |
| | 81 years | PCT012M188 | 28 | 9 |
| | 82 years | PCT012M189 | 28 | 9 |
| | 83 years | PCT012M190 | 28 | 9 |
| | 84 years | PCT012M191 | 28 | 9 |
| | 85 years | PCT012M192 | 28 | 9 |
| | 86 years | PCT012M193 | 28 | 9 |
| | 87 years | PCT012M194 | 28 | 9 |
| | 88 years | PCT012M195 | 28 | 9 |
| | 89 years | PCT012M196 | 28 | 9 |
| | 90 years | PCT012M197 | 28 | 9 |
| | 91 years | PCT012M198 | 28 | 9 |
| | 92 years | PCT012M199 | 28 | 9 |
| | 93 years | PCT012M200 | 28 | 9 |
| | 94 years | PCT012M201 | 28 | 9 |
| | 95 years | PCT012M202 | 28 | 9 |
| | 96 years | PCT012M203 | 28 | 9 |
| | 97 years | PCT012M204 | 28 | 9 |
| | 98 years | PCT012M205 | 28 | 9 |
| | 99 years | PCT012M206 | 28 | 9 |
| | 100 to 104 years | PCT012M207 | 28 | 9 |
| | 105 to 109 years | PCT012M208 | 28 | 9 |
| | 110 years and over | PCT012M209 | 28 | 9 |
| File 29 | File Linking Fields (comma delimited) | | | |
| | | Data dictionary | | |
| | Field name | reference | MAX | Data |
| E11 1.1 | | name | size | type |
| | ntification | FILEID | 6 | A/N |
| | .SAbbreviation (USPS) eristic Iteration | STUSAB | 2 | A /N |
| | eristic iteration eristic Iteration File Sequence Number | CHARITER CIFSN | 2 | A/N A/N |
| | Record Number | LOGRECNO | 7 | N N |
| PCT12N | SEX BY AGE (SOME OTHER RACE ALONE, NOT HISPANIC OR LATINO) [209] | | | |
| | Universe: People who are Some other race alone, not | | | |
| | Hispanic or Latino | | | |
| | Total: | PCT012N001 | 29 | 9 |
| | Male: | PCT012N002 | 29 | 9 |
| | Under 1 year | PCT012N003 | 29 | 9 |
| | 1 year | PCT012N004 | 29 | 9 |
| | 2 years | PCT012N005 | 29 | 9 |
| | 3 years | PCT012N006 | 29 | 9 |
| | 4 years | PCT012N007 | 29 | 9 |
| | | | | |

7–188 Data Dictionary

| Table number | Table contents | Data dictionary reference name | Seg- ment | Max size |
|-----------------|--|---|--------------|-------------|
| PCT12N. | SEX BY AGE (SOME OTHER RACE ALONE, NOT | | | |
| | HISPANIC OR LATINO) [209]—Con. | | | |
| | Total—Con. Male—Con. | | | |
| | 5 years | PCT012N008 | 29 | 9 |
| | 6 years | PCT012N008 | 29 | 9 |
| | 7 years | PCT012N009 | 29 | 9 |
| | 8 years | PCT012N010 | 29 | 9 |
| | 9 years | PCT012N011 | 29 | 9 |
| | 10 years | PCT012N013 | 29 | 9 |
| | 11 years | PCT012N014 | 29 | 9 |
| | 12 years | PCT012N015 | 29 | 9 |
| | 13 years | PCT012N016 | 29 | 9 |
| | 14 years | PCT012N017 | 29 | 9 |
| | 15 years | PCT012N018 | 29 | 9 |
| | 16 years | PCT012N019 | 29 | 9 |
| | 17 years | PCT012N020 | 29 | 9 |
| | 18 years | PCT012N021 | 29 | 9 |
| | 19 years | PCT012N022 | 29 | 9 |
| | 20 years | PCT012N023 | 29 | 9 |
| | 21 years | PCT012N024 | 29 | 9 |
| | 22 years | PCT012N025 | 29 | 9 |
| | 23 years | PCT012N026 | 29 | 9 |
| | 24 years | PCT012N027 | 29 | 9 |
| | 25 years | PCT012N028 | 29 | 9 |
| | 26 years | PCT012N029 | 29 | 9 |
| | 27 years | PCT012N030 | 29 | 9 |
| | 28 years | PCT012N031 | 29 | 9 |
| | 29 years | PCT012N032 | 29 | 9 |
| | 30 years | PCT012N033 | 29 | 9 |
| | 31 years | PCT012N034 | 29 | 9 |
| | 32 years | PCT012N035 | 29 | 9 |
| | 33 years | PCT012N036 | 29 | 9 |
| | 34 years | PCT012N037 | 29 | 9 |
| | 35 years | PCT012N038 | 29 | 9 |
| | 36 years | PCT012N039 | 29 | 9 |
| | 37 years | PCT012N040 | 29 | 9 |
| | 38 years | PCT012N041 | 29 | 9 |
| | 39 years | PCT012N042 | 29 | 9 |
| | 40 years | PCT012N043 | 29 | 9 |
| | 41 years 42 years | PCT012N044 PCT012N045 | 29 29 | 9 9 |
| | 43 years | PCT012N043 | 29 | 9 |
| | - | PCT012N040 | 29 | 9 |
| | 44 years 45 years | PCT012N047 PCT012N048 | 29 | 9 |
| | 45 years | PCT012N048 PCT012N049 | 29 | 9 |
| | 46 years | PCT012N049 PCT012N050 | 29 | 9 |
| | 48 years | PCT012N030 | 29 | 9 |
| | 49 years | PCT012N051 | 29 | 9 |
| | 15 years | 101211032 | 23 | 5 |

| PCT12N. SEX BY AGE (SOME OTHER RACE ALONE, NOT HISPANIC OR LATINO) [209]—Con. Total—Con. Male—Con. 50 years PCT012N053 29 51 years PCT012N055 29 52 years PCT012N056 29 53 years PCT012N057 29 54 years PCT012N057 29 55 years PCT012N058 29 56 years PCT012N058 29 57 years PCT012N058 29 57 years PCT012N058 29 58 years PCT012N058 29 60 years PCT012N060 29 58 years PCT012N060 29 60 years PCT012N062 29 60 years PCT012N062 29 61 years PCT012N063 29 62 years PCT012N064 29 63 years PCT012N066 29 64 years PCT012N066 29 65 years PCT012N066 29 66 years PCT012N066 29 67 years PCT012N067 29 68 years PCT012N069 29 67 years PCT012N070 29 68 years PCT012N070 29 68 years PCT012N070 29 70 years PCT012N070 29 71 years PCT012N074 29 71 years PCT012N074 29 72 years PCT012N074 29 | Max size |
|--|-------------|
| Male—Con. FCT012N053 29 51 years PCT012N054 29 52 years PCT012N055 29 53 years PCT012N056 29 54 years PCT012N057 29 55 years PCT012N058 29 56 years PCT012N059 29 57 years PCT012N060 29 58 years PCT012N061 29 59 years PCT012N062 29 60 years PCT012N063 29 61 years PCT012N063 29 62 years PCT012N065 29 63 years PCT012N065 29 64 years PCT012N066 29 65 years PCT012N068 29 67 years PCT012N069 29 67 years PCT012N070 29 68 years PCT012N071 29 69 years PCT012N072 29 70 years PCT012N073 29 71 years PCT012N074 29 | |
| 50 years PCT012N053 29 51 years PCT012N054 29 52 years PCT012N055 29 53 years PCT012N056 29 54 years PCT012N057 29 55 years PCT012N058 29 57 years PCT012N059 29 58 years PCT012N060 29 58 years PCT012N061 29 59 years PCT012N062 29 60 years PCT012N063 29 61 years PCT012N063 29 62 years PCT012N064 29 63 years PCT012N065 29 64 years PCT012N066 29 65 years PCT012N067 29 66 years PCT012N070 29 67 years PCT012N071 29 68 years PCT012N072 29 70 years PCT012N073 29 71 years PCT012N074 29 | |
| 51 years PCT012N054 29 52 years PCT012N055 29 53 years PCT012N056 29 54 years PCT012N057 29 55 years PCT012N058 29 56 years PCT012N059 29 57 years PCT012N060 29 58 years PCT012N061 29 59 years PCT012N062 29 60 years PCT012N063 29 61 years PCT012N064 29 62 years PCT012N065 29 63 years PCT012N066 29 64 years PCT012N067 29 65 years PCT012N068 29 67 years PCT012N070 29 68 years PCT012N071 29 69 years PCT012N072 29 70 years PCT012N073 29 71 years PCT012N074 29 | 0 |
| 52 years PCT012N055 29 53 years PCT012N056 29 54 years PCT012N057 29 55 years PCT012N058 29 56 years PCT012N060 29 57 years PCT012N061 29 58 years PCT012N061 29 59 years PCT012N062 29 60 years PCT012N063 29 61 years PCT012N064 29 62 years PCT012N065 29 63 years PCT012N066 29 64 years PCT012N067 29 65 years PCT012N069 29 67 years PCT012N070 29 68 years PCT012N071 29 69 years PCT012N072 29 70 years PCT012N073 29 71 years PCT012N074 29 | 9 |
| 53 years PCT012N056 29 54 years PCT012N057 29 55 years PCT012N058 29 56 years PCT012N059 29 57 years PCT012N060 29 58 years PCT012N061 29 59 years PCT012N062 29 60 years PCT012N063 29 61 years PCT012N064 29 62 years PCT012N065 29 63 years PCT012N066 29 64 years PCT012N067 29 65 years PCT012N068 29 67 years PCT012N070 29 68 years PCT012N071 29 69 years PCT012N072 29 70 years PCT012N073 29 71 years PCT012N074 29 | 9 |
| 54 years PCT012N057 29 55 years PCT012N058 29 56 years PCT012N059 29 57 years PCT012N060 29 58 years PCT012N061 29 59 years PCT012N062 29 60 years PCT012N063 29 61 years PCT012N064 29 62 years PCT012N065 29 63 years PCT012N066 29 64 years PCT012N067 29 65 years PCT012N069 29 67 years PCT012N070 29 68 years PCT012N071 29 69 years PCT012N072 29 70 years PCT012N073 29 71 years PCT012N074 29 | 9 |
| 55 years PCT012N058 29 56 years PCT012N059 29 57 years PCT012N060 29 58 years PCT012N061 29 59 years PCT012N062 29 60 years PCT012N063 29 61 years PCT012N064 29 62 years PCT012N065 29 63 years PCT012N066 29 64 years PCT012N067 29 65 years PCT012N069 29 67 years PCT012N070 29 68 years PCT012N071 29 69 years PCT012N072 29 70 years PCT012N073 29 71 years PCT012N074 29 | 9 |
| 56 years PCT012N059 29 57 years PCT012N060 29 58 years PCT012N061 29 59 years PCT012N062 29 60 years PCT012N063 29 61 years PCT012N064 29 62 years PCT012N065 29 63 years PCT012N066 29 64 years PCT012N067 29 65 years PCT012N068 29 67 years PCT012N070 29 68 years PCT012N071 29 69 years PCT012N072 29 70 years PCT012N073 29 71 years PCT012N074 29 | 9 |
| 57 years PCT012N060 29 58 years PCT012N061 29 59 years PCT012N062 29 60 years PCT012N063 29 61 years PCT012N064 29 62 years PCT012N065 29 63 years PCT012N066 29 64 years PCT012N067 29 65 years PCT012N068 29 67 years PCT012N070 29 68 years PCT012N071 29 69 years PCT012N072 29 70 years PCT012N073 29 71 years PCT012N074 29 | 9 |
| 58 years PCT012N061 29 59 years PCT012N062 29 60 years PCT012N063 29 61 years PCT012N064 29 62 years PCT012N065 29 63 years PCT012N066 29 64 years PCT012N067 29 65 years PCT012N068 29 66 years PCT012N070 29 68 years PCT012N071 29 69 years PCT012N071 29 70 years PCT012N072 29 71 years PCT012N073 29 71 years PCT012N074 29 | 9 |
| 59 years PCT012N062 29 60 years PCT012N063 29 61 years PCT012N064 29 62 years PCT012N065 29 63 years PCT012N066 29 64 years PCT012N067 29 65 years PCT012N068 29 67 years PCT012N070 29 68 years PCT012N071 29 69 years PCT012N072 29 70 years PCT012N073 29 71 years PCT012N074 29 | 9 |
| 60 years PCT012N063 29 61 years PCT012N064 29 62 years PCT012N065 29 63 years PCT012N066 29 64 years PCT012N067 29 65 years PCT012N068 29 66 years PCT012N069 29 67 years PCT012N070 29 68 years PCT012N071 29 69 years PCT012N072 29 70 years PCT012N073 29 71 years PCT012N074 29 | 9 |
| 61 years PCT012N064 29 62 years PCT012N065 29 63 years PCT012N066 29 64 years PCT012N067 29 65 years PCT012N068 29 66 years PCT012N069 29 67 years PCT012N070 29 68 years PCT012N071 29 69 years PCT012N072 29 70 years PCT012N073 29 71 years PCT012N074 29 | 9 |
| 63 years PCT012N066 29 64 years PCT012N067 29 65 years PCT012N068 29 66 years PCT012N069 29 67 years PCT012N070 29 68 years PCT012N071 29 69 years PCT012N072 29 70 years PCT012N073 29 71 years PCT012N074 29 | 9 |
| 64 years PCT012N067 29 65 years PCT012N068 29 66 years PCT012N069 29 67 years PCT012N070 29 68 years PCT012N071 29 69 years PCT012N072 29 70 years PCT012N073 29 71 years PCT012N074 29 | 9 |
| 65 years PCT012N068 29 66 years PCT012N069 29 67 years PCT012N070 29 68 years PCT012N071 29 69 years PCT012N072 29 70 years PCT012N073 29 71 years PCT012N074 29 | 9 |
| 66 years PCT012N069 29 67 years PCT012N070 29 68 years PCT012N071 29 69 years PCT012N072 29 70 years PCT012N073 29 71 years PCT012N074 29 | 9 |
| 67 years PCT012N070 29 68 years PCT012N071 29 69 years PCT012N072 29 70 years PCT012N073 29 71 years PCT012N074 29 | 9 |
| 68 years PCT012N071 29 69 years PCT012N072 29 70 years PCT012N073 29 71 years PCT012N074 29 | 9 |
| 69 years PCT012N072 29 70 years PCT012N073 29 71 years PCT012N074 29 | 9 |
| 70 years PCT012N073 29 71 years PCT012N074 29 | 9 |
| 71 years PCT012N074 29 | 9 |
| , | 9 |
| 72 years PCT012N075 29 | 9 |
| | 9 |
| 73 years PCT012N076 29 | 9 |
| 74 years PCT012N077 29 | 9 |
| 75 years PCT012N078 29 | 9 |
| 76 years PCT012N079 29 | 9 |
| 77 years PCT012N080 29 | 9 |
| 78 years PCT012N081 29 79 years PCT012N082 29 | 9 |
| 79 years PCT012N082 29 80 years PCT012N083 29 | 9 9 |
| 81 years PCT012N084 29 | 9 |
| 82 years PCT012N085 29 | 9 |
| 83 years PCT012N086 29 | 9 |
| 84 years PCT012N087 29 | 9 |
| 85 years PCT012N088 29 | 9 |
| 86 years PCT012N089 29 | 9 |
| 87 years PCT012N090 29 | 9 |
| 88 years PCT012N091 29 | 9 |
| 89 years PCT012N092 29 | 9 |
| 90 years PCT012N093 29 | 9 |
| 91 years PCT012N094 29 | 9 |
| 92 years PCT012N095 29 | 9 |
| 93 years PCT012N096 29 | 9 |
| 94 years PCT012N097 29 | 9 |

7–190 Data Dictionary

| Table number | Table contents | Data dictionary reference name | Seg- ment | Max size |
|-----------------|---|---|--------------|-------------|
| PCT12N | SEX BY AGE (SOME OTHER RACE ALONE, NOT HISPANIC OR LATINO) [209]—Con. | | | |
| | Total—Con. | | | |
| | Male—Con. | | | |
| | 95 years | PCT012N098 | 29 | 9 |
| | 96 years | PCT012N099 | 29 | 9 |
| | 97 years | PCT012N100 | 29 | 9 |
| | 98 years | PCT012N101 | 29 | 9 |
| | 99 years | PCT012N102 | 29 | 9 |
| | 100 to 104 years | PCT012N103 | 29 | 9 |
| | 105 to 109 years | PCT012N104 | 29 | 9 |
| | 110 years and over | PCT012N105 | 29 | 9 |
| | Female: | PCT012N106 | 29 | 9 |
| | Under 1 year | PCT012N107 | 29 | 9 |
| | l year | PCT012N108 | 29 | 9 |
| | 2 years | PCT012N109 | 29 | 9 |
| | 3 years | PCT012N110 | 29 | 9 |
| | 4 years | PCT012N111 | 29 | 9 |
| | 5 years | PCT012N112 | 29 | 9 |
| | 6 years | PCT012N113 | 29 | 9 |
| | 7 years | PCT012N114 | 29 | 9 |
| | 8 years | PCT012N115 | 29 | 9 |
| | 9 years | PCT012N116 | 29 | 9 |
| | 10 years | PCT012N117 | 29 | 9 |
| | 11 years | PCT012N118 | 29 | 9 |
| | 12 years | PCT012N119 | 29 | 9 |
| | 13 years | PCT012N120 | 29 | 9 |
| | 14 years | PCT012N121 | 29 | 9 |
| | 15 years | PCT012N122 | 29 | 9 |
| | 16 years | PCT012N123 | 29 | 9 |
| | 17 years | PCT012N124 | 29 | 9 |
| | 18 years | PCT012N125 | 29 | 9 |
| | 19 years | PCT012N126 | 29 | 9 |
| | 20 years | PCT012N127 | 29 | 9 |
| | 21 years | PCT012N128 | 29 | 9 |
| | 22 years | PCT012N129 | 29 | 9 |
| | 23 years | PCT012N130 | 29 | 9 |
| | 24 years | PCT012N131 | 29 | 9 |
| | 25 years | PCT012N132 | 29 | 9 |
| | 26 years | PCT012N133 | 29 | 9 |
| | 27 years | PCT012N134 | 29 | 9 |
| | 28 years | PCT012N135 | 29 | 9 |
| | 29 years | PCT012N136 | 29 | 9 |
| | 30 years | PCT012N137 | 29 | 9 |
| | 31 years | PCT012N138 | 29 | 9 |
| | 32 years | PCT012N139 | 29 | 9 |
| | 33 years | PCT012N140 | 29 | 9 |
| | 34 years | PCT012N141 | 29 | 9 |
| | 35 years | PCT012N142 | 29 | 9 |
| | | | | |

| HISPANIC OR LATINO) [209]—Con. Total—Con. Female—Con. 36 years PCT012N143 29 37 years PCT012N144 29 38 years PCT012N145 29 39 years PCT012N146 29 40 years PCT012N147 29 41 years PCT012N148 29 42 years PCT012N148 29 43 years PCT012N149 29 44 years PCT012N151 29 45 years PCT012N151 29 46 years PCT012N152 29 47 years PCT012N154 29 48 years PCT012N154 29 49 years PCT012N155 29 49 years PCT012N155 29 50 years PCT012N156 29 51 years PCT012N157 29 53 years PCT012N156 29 55 years PCT012N156 29 56 years PCT012N156 29 57 years PCT012N156 29 58 years PCT012N156 29 59 years PCT012N156 29 59 years PCT012N156 29 50 years PCT012N156 29 51 years PCT012N156 29 53 years PCT012N160 29 54 years PCT012N160 29 55 years PCT012N160 29 56 years PCT012N162 29 57 years PCT012N162 29 58 years PCT012N162 29 59 years PCT012N166 29 60 years PCT012N166 29 61 years PCT012N166 29 63 years PCT012N166 29 64 years PCT012N166 29 65 years PCT012N166 29 66 years PCT012N166 29 67 years PCT012N167 29 68 years PCT012N168 29 69 years PCT012N169 29 69 years PCT012N170 29 66 years PCT012N171 29 67 years PCT012N177 29 68 years PCT012N177 29 70 years PCT012N178 29 71 years PCT012N179 29 72 years PCT012N179 29 73 years PCT012N179 29 74 years PCT012N179 29 75 years PCT012N179 29 76 years PCT012N179 29 77 years PCT012N180 29 77 years PCT012N185 29 | | Table contents | dictionary reference | | Max size |
|--|--------|--------------------------------|-------------------------|----|-------------|
| Female—Con. 36 years 37 years 37 years PCT012N143 29 38 years PCT012N145 29 39 years PCT012N146 29 40 years PCT012N147 29 41 years PCT012N148 29 42 years PCT012N149 29 43 years PCT012N150 29 44 years PCT012N151 29 45 years PCT012N152 29 46 years PCT012N153 29 47 years PCT012N154 29 48 years PCT012N155 29 49 years PCT012N155 29 50 years PCT012N156 29 51 years PCT012N157 29 52 years PCT012N158 29 PCT012N158 29 PCT012N156 29 55 years PCT012N156 29 57 years PCT012N159 29 58 years PCT012N160 29 56 years PCT012N160 29 57 years PCT012N162 29 56 years PCT012N163 29 PCT012N164 29 56 years PCT012N166 29 56 years PCT012N166 29 60 years PCT012N166 29 60 years PCT012N166 29 60 years PCT012N166 29 60 years PCT012N166 29 61 years PCT012N166 29 62 years PCT012N166 29 63 years PCT012N166 29 64 years PCT012N169 29 65 years PCT012N169 29 66 years PCT012N169 29 67 years PCT012N170 29 68 years PCT012N171 29 69 years PCT012N177 29 69 years PCT012N177 29 70 years PCT012N178 29 70 years PCT012N178 29 71 years PCT012N179 29 72 years PCT012N179 29 73 years PCT012N181 29 75 years PCT012N181 29 76 years PCT012N183 29 77 years PCT012N184 29 PCT012N184 29 PCT012N184 29 PCT012N183 29 PCT012N184 29 PCT012N184 29 PCT012N185 29 PCT012N184 29 PCT012N185 29 PCT012N185 29 PCT012N185 29 PCT012N184 29 PCT012N185 29 PCT012N184 29 PCT012N185 29 PCT012N186 29 PCT012N186 29 P | PCT12N | HISPANIC OR LATINO) [209]—Con. | | | |
| 36 years PCT012N143 29 37 years PCT012N144 29 38 years PCT012N145 29 39 years PCT012N146 29 40 years PCT012N147 29 41 years PCT012N148 29 42 years PCT012N149 29 43 years PCT012N150 29 44 years PCT012N150 29 45 years PCT012N151 29 46 years PCT012N152 29 47 years PCT012N153 29 47 years PCT012N155 29 48 years PCT012N155 29 49 years PCT012N156 29 50 years PCT012N156 29 51 years PCT012N158 29 52 years PCT012N158 29 53 years PCT012N158 29 54 years PCT012N158 29 55 years PCT012N156 29 56 years PCT012N158 29 57 years PCT012N159 29 58 years PCT012N160 29 59 years PCT012N160 29 56 years PCT012N160 29 57 years PCT012N161 29 58 years PCT012N162 29 59 years PCT012N164 29 56 years PCT012N164 29 57 years PCT012N165 29 58 years PCT012N166 29 60 years PCT012N166 29 61 years PCT012N166 29 62 years PCT012N166 29 63 years PCT012N166 29 64 years PCT012N169 29 65 years PCT012N169 29 66 years PCT012N169 29 67 years PCT012N170 29 68 years PCT012N171 29 69 years PCT012N171 29 69 years PCT012N173 29 67 years PCT012N174 29 68 years PCT012N177 29 70 years PCT012N177 29 71 years PCT012N178 29 72 years PCT012N178 29 73 years PCT012N179 29 73 years PCT012N179 29 73 years PCT012N179 29 74 years PCT012N181 29 75 years PCT012N181 29 76 years PCT012N181 29 77 years PCT012N183 29 76 years PCT012N184 29 76 years PCT012N183 29 77 years PCT012N184 29 77 years PCT012N184 29 77 years PCT012N185 29 | | | | | |
| 37 years 38 years 9 CT012N145 29 39 years PCT012N146 29 40 years PCT012N147 29 41 years PCT012N148 29 42 years PCT012N148 29 43 years PCT012N148 29 43 years PCT012N149 29 43 years PCT012N150 29 44 years PCT012N151 29 45 years PCT012N151 29 46 years PCT012N153 29 47 years PCT012N153 29 48 years PCT012N155 29 49 years PCT012N155 29 50 years PCT012N156 29 51 years PCT012N157 29 53 years PCT012N158 29 54 years PCT012N158 29 55 years PCT012N158 29 56 years PCT012N160 29 57 years PCT012N160 29 58 years PCT012N161 29 59 years PCT012N161 29 56 years PCT012N162 29 57 years PCT012N163 29 57 years PCT012N164 29 58 years PCT012N165 29 60 years PCT012N166 29 61 years PCT012N166 29 62 years PCT012N167 29 63 years PCT012N168 29 64 years PCT012N167 29 66 years PCT012N169 29 67 years PCT012N169 29 68 years PCT012N170 29 66 years PCT012N170 29 66 years PCT012N171 29 67 years PCT012N177 29 68 years PCT012N178 29 70 years PCT012N179 29 71 years PCT012N179 29 72 years PCT012N179 29 73 years PCT012N180 29 74 years PCT012N180 29 75 years PCT012N179 29 76 years PCT012N179 29 77 years PCT012N180 29 77 years PCT012N180 29 76 years PCT012N180 29 77 years PCT012N183 29 PCT012N183 29 PCT012N184 29 PCT012N183 29 PCT012N183 29 PCT012N183 29 PCT012N183 29 PCT012N184 29 PCT012N183 29 PCT012N184 29 PCT012N188 29 PCT012N183 29 PCT012N183 29 PCT012N188 29 PCT0 | | | PCT012N143 | 29 | 9 |
| 38 years 39 years 39 years 40 years 40 years PCT012N147 29 41 years PCT012N148 29 42 years PCT012N149 29 43 years PCT012N150 29 44 years PCT012N151 29 45 years PCT012N152 29 46 years PCT012N152 29 47 years PCT012N153 29 47 years PCT012N155 29 48 years PCT012N155 29 49 years PCT012N155 29 49 years PCT012N155 29 49 years PCT012N156 29 50 years PCT012N157 29 51 years PCT012N158 29 52 years PCT012N159 29 53 years PCT012N159 29 54 years PCT012N150 29 55 years PCT012N160 29 56 years PCT012N161 29 57 years PCT012N163 29 57 years PCT012N164 29 58 years PCT012N165 29 60 years PCT012N166 29 60 years PCT012N166 29 61 years PCT012N168 29 62 years PCT012N168 29 63 years PCT012N168 29 66 years PCT012N168 29 67 years PCT012N168 29 68 years PCT012N170 29 66 years PCT012N170 29 66 years PCT012N171 29 67 years PCT012N177 29 68 years PCT012N177 29 71 years PCT012N178 29 72 years PCT012N179 29 73 years PCT012N179 29 74 years PCT012N179 29 75 years PCT012N179 29 76 years PCT012N179 29 77 years PCT012N180 29 77 years PCT012N180 29 76 years PCT012N180 29 77 years PCT012N180 29 77 years PCT012N180 29 76 years PCT012N183 29 77 years PCT012N183 29 PCT012N184 29 PCT012N183 29 PCT012N184 29 PCT012N183 29 PCT012N183 29 PCT012N183 29 PCT012N184 29 PCT012N184 29 PCT012N184 29 PCT012N188 29 PCT012N184 29 PCT012N183 29 PCT012N183 29 PCT012N184 29 PCT012N183 29 PCT012N188 29 PCT012N184 29 PCT012N188 | | • | | | 9 |
| 39 years | | | | | 9 |
| 40 years | | | | | 9 |
| 41 years | | | | | 9 |
| 42 years | | | | | 9 |
| 43 years 44 years PCT012N150 29 44 years PCT012N151 29 45 years PCT012N152 29 46 years PCT012N153 29 47 years PCT012N153 29 48 years PCT012N155 29 49 years PCT012N156 29 50 years PCT012N157 29 51 years PCT012N157 29 52 years PCT012N158 29 53 years PCT012N160 29 54 years PCT012N160 29 55 years PCT012N161 29 55 years PCT012N161 29 57 years PCT012N162 29 58 years PCT012N163 29 57 years PCT012N164 29 58 years PCT012N165 29 59 years PCT012N166 29 60 years PCT012N166 29 61 years PCT012N168 29 62 years PCT012N168 29 63 years PCT012N169 29 63 years PCT012N170 29 64 years PCT012N170 29 65 years PCT012N171 29 66 years PCT012N171 29 67 years PCT012N173 29 67 years PCT012N174 29 68 years PCT012N175 29 70 years PCT012N176 29 71 years PCT012N177 29 71 years PCT012N177 29 73 years PCT012N177 29 73 years PCT012N178 29 74 years PCT012N180 29 75 years PCT012N180 29 76 years PCT012N180 29 77 years PCT012N181 29 77 years PCT012N181 29 77 years PCT012N184 29 77 years PCT012N184 29 77 years PCT012N184 29 PCT012N185 29 | | | | | 9 |
| 44 years 45 years PCT012N151 29 46 years PCT012N152 29 47 years PCT012N154 29 48 years PCT012N155 29 49 years PCT012N155 29 50 years PCT012N156 29 50 years PCT012N157 29 51 years PCT012N158 29 52 years PCT012N158 29 53 years PCT012N160 29 54 years PCT012N160 29 55 years PCT012N161 29 56 years PCT012N162 29 57 years PCT012N162 29 58 years PCT012N162 29 59 60 years PCT012N165 29 60 years PCT012N166 29 61 years PCT012N166 29 62 years PCT012N168 29 63 years PCT012N169 29 63 years PCT012N169 29 64 years PCT012N169 29 65 years PCT012N169 29 66 years PCT012N170 29 66 years PCT012N171 29 67 years PCT012N172 29 68 years PCT012N173 29 67 years PCT012N174 29 68 years PCT012N175 29 70 years PCT012N177 29 71 years PCT012N177 29 71 years PCT012N177 29 73 years PCT012N177 29 74 years PCT012N178 29 75 years PCT012N179 29 73 years PCT012N179 29 73 years PCT012N179 29 73 years PCT012N179 29 74 years PCT012N180 29 75 years PCT012N180 29 77 years PCT012N181 29 77 years PCT012N181 29 77 years PCT012N183 29 77 years PCT012N184 29 77 years PCT012N184 29 77 years PCT012N184 29 PCT012N188 | | | | | 9 |
| 46 years PCT012N153 29 47 years PCT012N154 29 48 years PCT012N155 29 49 years PCT012N156 29 50 years PCT012N157 29 51 years PCT012N158 29 52 years PCT012N158 29 53 years PCT012N160 29 54 years PCT012N161 29 55 years PCT012N161 29 55 years PCT012N162 29 56 years PCT012N163 29 57 years PCT012N163 29 57 years PCT012N164 29 58 years PCT012N165 29 59 years PCT012N166 29 60 years PCT012N166 29 61 years PCT012N167 29 61 years PCT012N168 29 62 years PCT012N169 29 63 years PCT012N170 29 64 years PCT012N170 29 65 years PCT012N171 29 66 years PCT012N171 29 66 years PCT012N172 29 66 years PCT012N172 29 66 years PCT012N173 29 67 years PCT012N174 29 68 years PCT012N175 29 70 years PCT012N176 29 71 years PCT012N177 29 71 years PCT012N177 29 73 years PCT012N178 29 74 years PCT012N178 29 75 years PCT012N181 29 75 years PCT012N181 29 76 years PCT012N181 29 77 years PCT012N181 29 76 years PCT012N181 29 77 years PCT012N183 29 77 years PCT012N184 29 77 years PCT012N184 29 78 years PCT012N184 29 78 years PCT012N185 29 | | | | | 9 |
| 47 years | | • | PCT012N152 | 29 | 9 |
| 48 years PCT012N155 29 49 years PCT012N156 29 50 years PCT012N157 29 51 years PCT012N158 29 52 years PCT012N159 29 53 years PCT012N160 29 54 years PCT012N161 29 55 years PCT012N162 29 56 years PCT012N163 29 57 years PCT012N164 29 58 years PCT012N165 29 59 years PCT012N165 29 60 years PCT012N166 29 61 years PCT012N166 29 62 years PCT012N168 29 63 years PCT012N169 29 63 years PCT012N169 29 64 years PCT012N170 29 65 years PCT012N170 29 66 years PCT012N170 29 67 years PCT012N170 29 68 years PCT012N171 29 69 years PCT012N172 29 67 years PCT012N173 29 67 years PCT012N174 29 68 years PCT012N175 29 69 years PCT012N176 29 70 years PCT012N177 29 71 years PCT012N177 29 72 years PCT012N177 29 73 years PCT012N178 29 74 years PCT012N179 29 75 years PCT012N179 29 76 years PCT012N179 29 77 years PCT012N179 29 78 years PCT012N180 29 76 years PCT012N180 29 77 years PCT012N180 29 76 years PCT012N180 29 77 years PCT012N184 29 78 years PCT012N184 29 78 years PCT012N185 29 | | | PCT012N153 | 29 | 9 |
| 49 years PCT012N156 29 50 years PCT012N157 29 51 years PCT012N158 29 52 years PCT012N159 29 53 years PCT012N160 29 54 years PCT012N161 29 55 years PCT012N162 29 56 years PCT012N163 29 57 years PCT012N164 29 58 years PCT012N165 29 59 years PCT012N166 29 60 years PCT012N166 29 61 years PCT012N166 29 62 years PCT012N168 29 63 years PCT012N169 29 64 years PCT012N169 29 65 years PCT012N170 29 64 years PCT012N171 29 65 years PCT012N171 29 66 years PCT012N172 29 67 years PCT012N173 29 68 years PCT012N174 29 68 years PCT012N175 29 69 years PCT012N176 29 70 years PCT012N177 29 71 years PCT012N177 29 72 years PCT012N178 29 73 years PCT012N179 29 73 years PCT012N179 29 73 years PCT012N179 29 74 years PCT012N179 29 75 years PCT012N179 29 76 years PCT012N179 29 77 years PCT012N180 29 76 years PCT012N180 29 77 years PCT012N181 29 76 years PCT012N181 29 77 years PCT012N183 29 77 years PCT012N183 29 77 years PCT012N183 29 77 years PCT012N184 29 78 years PCT012N184 29 | | 47 years | PCT012N154 | 29 | 9 |
| 50 years PCT012N157 29 51 years PCT012N158 29 52 years PCT012N160 29 53 years PCT012N161 29 54 years PCT012N161 29 55 years PCT012N162 29 56 years PCT012N163 29 57 years PCT012N164 29 58 years PCT012N165 29 59 years PCT012N166 29 60 years PCT012N167 29 61 years PCT012N168 29 62 years PCT012N169 29 63 years PCT012N170 29 64 years PCT012N170 29 65 years PCT012N171 29 66 years PCT012N172 29 68 years PCT012N173 29 69 years PCT012N176 29 70 years PCT012N176 29 71 years PCT012N176 29 72 years PCT012N180 29 74 years PCT012N181 29 75 years | | 48 years | PCT012N155 | 29 | 9 |
| 51 years PCT012N158 29 52 years PCT012N159 29 53 years PCT012N160 29 54 years PCT012N161 29 55 years PCT012N162 29 56 years PCT012N163 29 57 years PCT012N164 29 58 years PCT012N165 29 59 years PCT012N166 29 60 years PCT012N167 29 61 years PCT012N168 29 62 years PCT012N169 29 63 years PCT012N170 29 64 years PCT012N171 29 65 years PCT012N171 29 66 years PCT012N172 29 67 years PCT012N173 29 69 years PCT012N174 29 69 years PCT012N176 29 70 years PCT012N176 29 70 years PCT012N177 29 72 years PCT012N179 29 73 years PCT012N180 29 74 years | | 49 years | PCT012N156 | 29 | 9 |
| 52 years PCT012N159 29 53 years PCT012N160 29 54 years PCT012N161 29 55 years PCT012N162 29 56 years PCT012N163 29 57 years PCT012N164 29 58 years PCT012N165 29 59 years PCT012N166 29 60 years PCT012N167 29 61 years PCT012N169 29 63 years PCT012N170 29 64 years PCT012N171 29 65 years PCT012N171 29 66 years PCT012N172 29 67 years PCT012N173 29 68 years PCT012N174 29 69 years PCT012N175 29 70 years PCT012N176 29 71 years PCT012N178 29 72 years PCT012N180 29 74 years PCT012N180 29 75 years PCT012N181 29 76 years PCT012N183 29 77 years | | 50 years | PCT012N157 | 29 | 9 |
| 53 years PCT012N160 29 54 years PCT012N161 29 55 years PCT012N162 29 56 years PCT012N163 29 57 years PCT012N164 29 58 years PCT012N165 29 59 years PCT012N166 29 60 years PCT012N167 29 61 years PCT012N168 29 62 years PCT012N169 29 63 years PCT012N170 29 64 years PCT012N171 29 65 years PCT012N171 29 66 years PCT012N172 29 67 years PCT012N173 29 68 years PCT012N175 29 69 years PCT012N175 29 70 years PCT012N176 29 71 years PCT012N179 29 72 years PCT012N180 29 74 years PCT012N181 29 75 years PCT012N182 29 76 years PCT012N184 29 77 years | | 51 years | PCT012N158 | 29 | 9 |
| 54 years PCT012N161 29 55 years PCT012N162 29 56 years PCT012N163 29 57 years PCT012N164 29 58 years PCT012N165 29 59 years PCT012N166 29 60 years PCT012N167 29 61 years PCT012N168 29 62 years PCT012N169 29 63 years PCT012N170 29 64 years PCT012N171 29 65 years PCT012N172 29 66 years PCT012N173 29 67 years PCT012N174 29 68 years PCT012N175 29 69 years PCT012N176 29 70 years PCT012N177 29 71 years PCT012N178 29 72 years PCT012N180 29 74 years PCT012N181 29 75 years PCT012N182 29 76 years PCT012N184 29 77 years PCT012N184 29 78 years | | 52 years | PCT012N159 | | 9 |
| 55 years PCT012N162 29 56 years PCT012N163 29 57 years PCT012N164 29 58 years PCT012N165 29 59 years PCT012N166 29 60 years PCT012N167 29 61 years PCT012N168 29 62 years PCT012N169 29 63 years PCT012N170 29 64 years PCT012N171 29 65 years PCT012N172 29 66 years PCT012N173 29 67 years PCT012N173 29 68 years PCT012N174 29 69 years PCT012N177 29 70 years PCT012N176 29 71 years PCT012N178 29 72 years PCT012N178 29 73 years PCT012N180 29 74 years PCT012N181 29 75 years PCT012N183 29 76 years PCT012N184 29 77 years PCT012N185 29 | | | | | 9 |
| 56 years PCT012N163 29 57 years PCT012N164 29 58 years PCT012N165 29 59 years PCT012N166 29 60 years PCT012N167 29 61 years PCT012N168 29 62 years PCT012N169 29 63 years PCT012N170 29 64 years PCT012N171 29 65 years PCT012N172 29 66 years PCT012N173 29 67 years PCT012N174 29 68 years PCT012N175 29 69 years PCT012N177 29 70 years PCT012N177 29 71 years PCT012N178 29 72 years PCT012N179 29 73 years PCT012N180 29 74 years PCT012N181 29 75 years PCT012N183 29 76 years PCT012N184 29 77 years PCT012N185 29 | | | | | 9 |
| 57 years PCT012N164 29 58 years PCT012N165 29 59 years PCT012N166 29 60 years PCT012N167 29 61 years PCT012N168 29 62 years PCT012N169 29 63 years PCT012N170 29 64 years PCT012N171 29 65 years PCT012N172 29 66 years PCT012N173 29 67 years PCT012N174 29 68 years PCT012N175 29 69 years PCT012N175 29 70 years PCT012N176 29 71 years PCT012N178 29 72 years PCT012N179 29 73 years PCT012N180 29 74 years PCT012N181 29 75 years PCT012N182 29 76 years PCT012N183 29 77 years PCT012N184 29 78 years PCT012N185 29 | | | | | 9 |
| 58 years PCT012N165 29 59 years PCT012N166 29 60 years PCT012N167 29 61 years PCT012N168 29 62 years PCT012N169 29 63 years PCT012N170 29 64 years PCT012N171 29 65 years PCT012N172 29 66 years PCT012N173 29 67 years PCT012N174 29 68 years PCT012N175 29 69 years PCT012N176 29 70 years PCT012N177 29 71 years PCT012N178 29 72 years PCT012N179 29 73 years PCT012N180 29 74 years PCT012N181 29 75 years PCT012N182 29 76 years PCT012N184 29 77 years PCT012N184 29 78 years PCT012N185 29 | | | | | 9 |
| 59 years PCT012N166 29 60 years PCT012N167 29 61 years PCT012N168 29 62 years PCT012N169 29 63 years PCT012N170 29 64 years PCT012N171 29 65 years PCT012N172 29 66 years PCT012N173 29 67 years PCT012N174 29 68 years PCT012N175 29 69 years PCT012N176 29 70 years PCT012N177 29 71 years PCT012N178 29 72 years PCT012N179 29 73 years PCT012N180 29 74 years PCT012N181 29 75 years PCT012N182 29 76 years PCT012N183 29 77 years PCT012N184 29 78 years PCT012N185 29 | | | | | 9 |
| 60 years PCT012N167 29 61 years PCT012N168 29 62 years PCT012N169 29 63 years PCT012N170 29 64 years PCT012N171 29 65 years PCT012N172 29 66 years PCT012N173 29 67 years PCT012N174 29 68 years PCT012N175 29 69 years PCT012N176 29 70 years PCT012N177 29 71 years PCT012N178 29 72 years PCT012N179 29 73 years PCT012N179 29 74 years PCT012N180 29 75 years PCT012N181 29 76 years PCT012N181 29 76 years PCT012N182 29 76 years PCT012N183 29 77 years PCT012N183 29 77 years PCT012N184 29 78 years PCT012N184 29 78 years PCT012N184 29 78 years PCT012N184 29 78 years PCT012N184 29 | | | | | 9 |
| 61 years PCT012N168 29 62 years PCT012N169 29 63 years PCT012N170 29 64 years PCT012N171 29 65 years PCT012N172 29 66 years PCT012N173 29 67 years PCT012N174 29 68 years PCT012N175 29 69 years PCT012N176 29 70 years PCT012N177 29 71 years PCT012N178 29 72 years PCT012N178 29 73 years PCT012N178 29 74 years PCT012N179 29 75 years PCT012N180 29 76 years PCT012N181 29 76 years PCT012N181 29 76 years PCT012N182 29 76 years PCT012N183 29 77 years PCT012N183 29 77 years PCT012N184 29 78 years PCT012N184 29 78 years PCT012N184 29 78 years PCT012N184 29 | | | | | 9 |
| 62 years PCT012N169 29 63 years PCT012N170 29 64 years PCT012N171 29 65 years PCT012N172 29 66 years PCT012N173 29 67 years PCT012N174 29 68 years PCT012N175 29 69 years PCT012N176 29 70 years PCT012N177 29 71 years PCT012N178 29 72 years PCT012N179 29 73 years PCT012N179 29 74 years PCT012N180 29 75 years PCT012N181 29 76 years PCT012N182 29 76 years PCT012N183 29 77 years PCT012N183 29 77 years PCT012N184 29 78 years PCT012N184 29 | | | | | 9 |
| 63 years PCT012N170 29 64 years PCT012N171 29 65 years PCT012N172 29 66 years PCT012N173 29 67 years PCT012N174 29 68 years PCT012N175 29 69 years PCT012N176 29 70 years PCT012N177 29 71 years PCT012N178 29 72 years PCT012N178 29 73 years PCT012N179 29 73 years PCT012N180 29 74 years PCT012N181 29 75 years PCT012N181 29 76 years PCT012N182 29 76 years PCT012N183 29 77 years PCT012N183 29 77 years PCT012N184 29 78 years PCT012N184 29 78 years PCT012N185 29 | | | | | 9 |
| 64 years PCT012N171 29 65 years PCT012N172 29 66 years PCT012N173 29 67 years PCT012N174 29 68 years PCT012N175 29 69 years PCT012N176 29 70 years PCT012N177 29 71 years PCT012N178 29 72 years PCT012N178 29 73 years PCT012N179 29 74 years PCT012N180 29 75 years PCT012N181 29 76 years PCT012N182 29 76 years PCT012N183 29 77 years PCT012N183 29 78 years PCT012N184 29 78 years PCT012N184 29 | | | | | 9 |
| 65 years PCT012N172 29 66 years PCT012N173 29 67 years PCT012N174 29 68 years PCT012N175 29 69 years PCT012N176 29 70 years PCT012N177 29 71 years PCT012N178 29 72 years PCT012N179 29 73 years PCT012N180 29 74 years PCT012N181 29 75 years PCT012N182 29 76 years PCT012N183 29 77 years PCT012N184 29 78 years PCT012N185 29 | | | | | 9 |
| 66 years PCT012N173 29 67 years PCT012N174 29 68 years PCT012N175 29 69 years PCT012N176 29 70 years PCT012N177 29 71 years PCT012N178 29 72 years PCT012N179 29 73 years PCT012N180 29 74 years PCT012N181 29 75 years PCT012N182 29 76 years PCT012N183 29 77 years PCT012N184 29 78 years PCT012N185 29 | | | | | 9 |
| 67 years PCT012N174 29 68 years PCT012N175 29 69 years PCT012N176 29 70 years PCT012N177 29 71 years PCT012N178 29 72 years PCT012N179 29 73 years PCT012N180 29 74 years PCT012N181 29 75 years PCT012N181 29 76 years PCT012N182 29 76 years PCT012N183 29 77 years PCT012N184 29 78 years PCT012N184 29 | | | | | 9 9 |
| 68 years PCT012N175 29 69 years PCT012N176 29 70 years PCT012N177 29 71 years PCT012N178 29 72 years PCT012N179 29 73 years PCT012N180 29 74 years PCT012N181 29 75 years PCT012N182 29 76 years PCT012N183 29 77 years PCT012N183 29 78 years PCT012N184 29 78 years PCT012N185 29 | | | | | 9 |
| 69 years PCT012N176 29 70 years PCT012N177 29 71 years PCT012N178 29 72 years PCT012N179 29 73 years PCT012N180 29 74 years PCT012N181 29 75 years PCT012N181 29 76 years PCT012N182 29 76 years PCT012N183 29 77 years PCT012N184 29 78 years PCT012N185 29 | | | | | 9 |
| 70 years PCT012N177 29 71 years PCT012N178 29 72 years PCT012N179 29 73 years PCT012N180 29 74 years PCT012N181 29 75 years PCT012N181 29 76 years PCT012N183 29 77 years PCT012N184 29 78 years PCT012N185 29 | | | | | 9 |
| 71 years PCT012N178 29 72 years PCT012N179 29 73 years PCT012N180 29 74 years PCT012N181 29 75 years PCT012N182 29 76 years PCT012N183 29 77 years PCT012N184 29 78 years PCT012N185 29 | | | | | 9 |
| 72 years PCT012N179 29 73 years PCT012N180 29 74 years PCT012N181 29 75 years PCT012N182 29 76 years PCT012N183 29 77 years PCT012N184 29 78 years PCT012N185 29 | | | | | 9 |
| 73 years PCT012N180 29 74 years PCT012N181 29 75 years PCT012N182 29 76 years PCT012N183 29 77 years PCT012N184 29 78 years PCT012N185 29 | | | | | 9 |
| 74 years PCT012N181 29 75 years PCT012N182 29 76 years PCT012N183 29 77 years PCT012N184 29 78 years PCT012N185 29 | | | | | 9 |
| 75 years PCT012N182 29 76 years PCT012N183 29 77 years PCT012N184 29 78 years PCT012N185 29 | | | | | 9 |
| 76 years PCT012N183 29 77 years PCT012N184 29 78 years PCT012N185 29 | | | | | 9 |
| 77 years PCT012N184 29 78 years PCT012N185 29 | | | | | 9 |
| 78 years PCT012N185 29 | | | | | 9 |
| , | | | | | 9 |
| | | | | | 9 |
| 80 years PCT012N187 29 | | | | | 9 |

7–192 Data Dictionary

| | | Data | | |
|-----------|---|--------------------------|----------|------|
| Table | | dictionary | | |
| number | Table contents | reference | Seg- | Max |
| | | name | ment | size |
| DCT12N | SEV BY ACE (SOME OTHER BACE ALONE | NOT | | |
| PC112N | I. SEX BY AGE (SOME OTHER RACE ALONE, IN HISPANIC OR LATINO) [209]—Con. | NOI | | |
| | Total—Con. | | | |
| | Female—Con. | | | |
| | 81 years | PCT012N188 | 29 | 9 |
| | 82 years | PCT012N189 | 29 | 9 |
| | 83 years | PCT012N190 | 29 | 9 |
| | 84 years | PCT012N191 | 29 | 9 |
| | 85 years | PCT012N192 | 29 | 9 |
| | 86 years | PCT012N193 | 29 | 9 |
| | 87 years | PCT012N194 | 29 | 9 |
| | 88 years | PCT012N195 | 29 | 9 |
| | 89 years | PCT012N196 | 29 | 9 |
| | - | PCT012N190 PCT012N197 | 29 | 9 |
| | 90 years | PCT012N197 PCT012N198 | 29 | |
| | 91 years | PCT012N198 PCT012N199 | 29 29 | 9 |
| | 92 years | PCT012N199 PCT012N200 | 29 29 | 9 |
| | 93 years | PCT012N200 PCT012N201 | | 9 |
| | 94 years | | 29 | 9 |
| | 95 years | PCT012N202 | 29 | 9 |
| | 96 years | PCT012N203 | 29 | 9 |
| | 97 years | PCT012N204 | 29 | 9 |
| | 98 years | PCT012N205 | 29 | 9 |
| | 99 years | PCT012N206 | 29 | 9 |
| | 100 to 104 years | PCT012N207 | 29 | 9 |
| | 105 to 109 years | PCT012N208 | 29 | 9 |
| | 110 years and over | PCT012N209 | 29 | 9 |
| File 30 | File Linking Fields (comma delimited) | | | |
| | | Data dictionary | | |
| | Field name | reference | MAX | Data |
| | | name | size | type |
| File Ider | ntification | FILEID | 6 | A/N |
| State/U. | .SAbbreviation (USPS) | STUSAB | 2 | Α |
| | eristic Iteration | CHARITER | 3 | A/N |
| | eristic Iteration File Sequence Number | CIFSN | 2 | A/N |
| Logical | Record Number | LOGRECNO | 7 | N |
| PCT120 | SEX BY AGE (TWO OR MORE RACES, NOT | | | |
| | HISPANIC OR LATINO) [209] | | | |
| | Universe: People who are Two or more races, | not | | |
| | Hispanic or Latino | | | |
| | Total: | PCT0120001 | 30 | 9 |
| | Male: | PCT0120002 | 30 | 9 |
| | Under 1 year | PCT0120003 | 30 | 9 |
| | 1 year | PCT0120004 | 30 | 9 |
| | 2 years | PCT0120005 | 30 | 9 |
| | 3 years | PCT0120006 | 30 | 9 |
| | 4 years | PCT0120007 | 30 | 9 |
| | 5 years | PCT012O008 | 30 | 9 |

| Table number | Table contents | Data dictionary reference name | Seg- ment | Max size |
|-----------------|---|---|--------------|-------------|
| PCT120 | SEX BY AGE (TWO OR MORE RACES, NOT HISPANIC OR LATINO) [209]—Con. | | | |
| | Total—Con. | | | |
| | Male—Con. | PCT0120000 | 2.0 | 0 |
| | 6 years | PCT0120009 | 30 | 9 |
| | 7 years | PCT0120010 | 30 | 9 |
| | 8 years | PCT0120011 | 30 | 9 |
| | 9 years | PCT0120012 | 30 | 9 |
| | 10 years | PCT0120013 | 30 | 9 |
| | 11 years | PCT0120014 | 30 | 9 |
| | 12 years | PCT0120015 | 30 | 9 |
| | 13 years | PCT0120016 | 30 | 9 |
| | 14 years | PCT0120017 | 30 | 9 |
| | 15 years | PCT0120018 | 30 | 9 |
| | 16 years 17 years | PCT0120019 | 30 30 | 9 |
| | 18 years | PCT012O020 PCT012O021 | 30 | 9 9 |
| | • | PCT0120021 PCT0120022 | 30 | 9 |
| | 19 years 20 years | PCT0120022 PCT0120023 | 30 | 9 |
| | 21 years | PCT0120023 PCT0120024 | 30 | 9 |
| | | PCT0120024 PCT0120025 | 30 | 9 |
| | 22 years | PCT0120023 PCT0120026 | 30 | 9 |
| | 23 years 24 years | PCT0120020 PCT0120027 | 30 | 9 |
| | 25 years | PCT0120027 PCT0120028 | 30 | 9 |
| | 26 years | PCT0120028 PCT0120029 | 30 | 9 |
| | 27 years | PCT0120029 PCT0120030 | 30 | 9 |
| | 28 years | PCT0120030 | 30 | 9 |
| | 29 years | PCT0120031 | 30 | 9 |
| | 30 years | PCT0120032 | 30 | 9 |
| | 31 years | PCT0120033 | 30 | 9 |
| | 32 years | PCT0120034 | 30 | 9 |
| | 33 years | PCT0120036 | 30 | 9 |
| | 34 years | PCT0120030 | 30 | 9 |
| | 35 years | PCT0120037 | 30 | 9 |
| | 36 years | PCT0120030 | 30 | 9 |
| | 37 years | PCT0120040 | 30 | 9 |
| | 38 years | PCT0120041 | 30 | 9 |
| | 39 years | PCT0120042 | 30 | 9 |
| | 40 years | PCT0120043 | 30 | 9 |
| | 41 years | PCT0120044 | 30 | 9 |
| | 42 years | PCT0120045 | 30 | 9 |
| | 43 years | PCT0120046 | 30 | 9 |
| | 44 years | PCT0120047 | 30 | 9 |
| | 45 years | PCT0120048 | 30 | 9 |
| | 46 years | PCT0120049 | 30 | 9 |
| | 47 years | PCT0120050 | 30 | 9 |
| | 48 years | PCT0120051 | 30 | 9 |
| | 49 years | PCT0120052 | 30 | 9 |
| | 50 years | PCT0120053 | 30 | 9 |
| | 50 704.5 | . 0.0.2000 | | |

7–194 Data Dictionary

| Table number | Table contents | Data dictionary reference name | Seg- ment | Max size |
|-----------------|---|---|--------------|-------------|
| PCT12O | SEX BY AGE (TWO OR MORE RACES, NOT | | | |
| | HISPANIC OR LATINO) [209]—Con. Total—Con. | | | |
| | Male—Con. | | | |
| | 51 years | PCT0120054 | 30 | 9 |
| | 52 years | PCT0120051 | 30 | 9 |
| | 53 years | PCT0120056 | 30 | 9 |
| | 54 years | PCT0120057 | 30 | 9 |
| | 55 years | PCT0120058 | 30 | 9 |
| | 56 years | PCT0120059 | 30 | 9 |
| | 57 years | PCT012O060 | 30 | 9 |
| | 58 years | PCT012O061 | 30 | 9 |
| | 59 years | PCT012O062 | 30 | 9 |
| | 60 years | PCT012O063 | 30 | 9 |
| | 61 years | PCT0120064 | 30 | 9 |
| | 62 years | PCT0120065 | 30 | 9 |
| | 63 years | PCT0120066 | 30 | 9 |
| | 64 years | PCT012O067 | 30 | 9 |
| | 65 years | PCT012O068 | 30 | 9 |
| | 66 years | PCT012O069 | 30 | 9 |
| | 67 years | PCT012O070 | 30 | 9 |
| | 68 years | PCT0120071 | 30 | 9 |
| | 69 years | PCT0120072 | 30 | 9 |
| | 70 years | PCT0120073 | 30 | 9 |
| | 71 years | PCT0120074 | 30 | 9 |
| | 72 years | PCT0120075 | 30 | 9 |
| | 73 years | PCT0120076 | 30 | 9 |
| | 74 years | PCT0120077 | 30 | 9 |
| | 75 years | PCT0120078 | 30 | 9 |
| | 76 years | PCT0120079 | 30 | 9 |
| | 77 years | PCT0120080 | 30 | 9 |
| | 78 years | PCT0120081 | 30 | 9 |
| | 79 years | PCT0120082 | 30 | 9 |
| | 80 years | PCT0120083 | 30 | 9 |
| | 81 years | PCT0120084 | 30 | 9 |
| | 82 years | PCT0120085 | 30 | 9 |
| | 83 years | PCT0120086 | 30 | 9 |
| | 84 years | PCT0120087 | 30 | 9 |
| | 85 years | PCT0120088 | 30 | 9 |
| | 86 years | PCT0120089 | 30 | 9 |
| | 87 years | PCT0120090 | 30 | 9 |
| | 88 years | PCT0120091 | 30 | 9 9 |
| | 89 years | PCT0120092 | 30 | 9 |
| | 90 years | PCT0120093 | 30 | 9 |
| | 91 years | PCT0120094 | 30 | |
| | 92 years | PCT0120095 | 30 | 9 9 |
| | 93 years 94 years | PCT0120096 PCT0120097 | 30 30 | 9 |
| | 95 years | PCT0120097 | 30 | 9 |
| | JJ YEAIS | 1010120090 | 30 | 9 |

| Table number | Table contents | Data dictionary reference name | Seg- ment | Max size |
|-----------------|--------------------------------------|---|--------------|-------------|
| PCT120 | . SEX BY AGE (TWO OR MORE RACES, NOT | | | |
| | HISPANIC OR LATINO) [209]—Con. | | | |
| | Total—Con. | | | |
| | Male—Con. | PCT0120099 | 30 | 0 |
| | 96 years 97 years | PCT0120099 PCT0120100 | 30 | 9 9 |
| | 98 years | PCT0120100 PCT0120101 | 30 | 9 |
| | 99 years | PCT0120101 | 30 | 9 |
| | 100 to 104 years | PCT0120102 | 30 | 9 |
| | 105 to 109 years | PCT0120103 | 30 | 9 |
| | 110 years and over | PCT0120105 | 30 | 9 |
| | Female: | PCT0120106 | 30 | 9 |
| | Under 1 year | PCT0120107 | 30 | 9 |
| | 1 year | PCT0120108 | 30 | 9 |
| | 2 years | PCT0120109 | 30 | 9 |
| | 3 years | PCT0120110 | 30 | 9 |
| | 4 years | PCT0120111 | 30 | 9 |
| | 5 years | PCT0120112 | 30 | 9 |
| | 6 years | PCT0120113 | 30 | 9 |
| | 7 years | PCT0120114 | 30 | 9 |
| | 8 years | PCT0120115 | 30 | 9 |
| | 9 years | PCT0120116 | 30 | 9 |
| | 10 years | PCT0120117 | 30 | 9 |
| | 11 years | PCT0120118 | 30 | 9 |
| | 12 years | PCT0120119 | 30 | 9 |
| | 13 years | PCT0120120 | 30 | 9 |
| | 14 years | PCT0120121 | 30 | 9 |
| | 15 years | PCT0120122 | 30 | 9 |
| | 16 years | PCT0120123 | 30 | 9 |
| | 17 years | PCT0120124 | 30 | 9 |
| | 18 years | PCT0120125 | 30 | 9 |
| | 19 years | PCT0120126 | 30 | 9 |
| | 20 years | PCT0120127 | 30 | 9 |
| | 21 years | PCT0120128 | 30 | 9 |
| | 22 years | PCT0120129 | 30 | 9 |
| | 23 years | PCT0120130 | 30 | 9 |
| | 24 years | PCT0120131 | 30 | 9 |
| | 25 years | PCT0120132 | 30 | 9 |
| | 26 years | PCT0120133 | 30 | 9 |
| | 27 years | PCT0120134 | 30 | 9 |
| | 28 years | PCT0120135 | 30 30 | 9 9 |
| | 29 years | PCT0120136 | | 9 |
| | 30 years | PCT0120137 PCT0120138 | 30 30 | 9 |
| | 31 years 32 years | PCT0120138 PCT0120139 | 30 | 9 |
| | 33 years | PCT0120139 PCT0120140 | 30 | 9 |
| | 34 years | PCT0120140 PCT0120141 | 30 | 9 |
| | 35 years | PCT0120141 PCT0120142 | 30 | 9 |
| | 36 years | PCT0120142 PCT0120143 | 30 | 9 |
| | Jo years | 1010120173 | 50 | , |

7–196 Data Dictionary

| Table number | Table contents | Data dictionary reference name | Seg- ment | Max size |
|-----------------|--------------------------------------|---|--------------|-------------|
| PCT12O | . SEX BY AGE (TWO OR MORE RACES, NOT | | | |
| | HISPANIC OR LATINO) [209]—Con. | | | |
| | Total—Con. | | | |
| | Female—Con. | DCT0120144 | 20 | 0 |
| | 37 years | PCT0120144 | 30 | 9 |
| | 38 years 39 years | PCT0120145 PCT0120146 | 30 30 | 9 9 |
| | 40 years | PCT0120140 PCT0120147 | 30 | 9 |
| | 41 years | PCT0120147 PCT0120148 | 30 | 9 |
| | 42 years | PCT0120148 | 30 | 9 |
| | 43 years | PCT0120143 | 30 | 9 |
| | 44 years | PCT0120151 | 30 | 9 |
| | 45 years | PCT0120151 | 30 | 9 |
| | 46 years | PCT0120153 | 30 | 9 |
| | 47 years | PCT0120154 | 30 | 9 |
| | 48 years | PCT0120155 | 30 | 9 |
| | 49 years | PCT0120156 | 30 | 9 |
| | 50 years | PCT0120157 | 30 | 9 |
| | 51 years | PCT0120158 | 30 | 9 |
| | 52 years | PCT0120159 | 30 | 9 |
| | 53 years | PCT0120160 | 30 | 9 |
| | 54 years | PCT0120161 | 30 | 9 |
| | 55 years | PCT0120162 | 30 | 9 |
| | 56 years | PCT0120163 | 30 | 9 |
| | 57 years | PCT0120164 | 30 | 9 |
| | 58 years | PCT0120165 | 30 | 9 |
| | 59 years | PCT0120166 | 30 | 9 |
| | 60 years | PCT0120167 | 30 | 9 |
| | 61 years | PCT0120168 | 30 | 9 |
| | 62 years | PCT0120169 | 30 | 9 |
| | 63 years | PCT0120170 | 30 | 9 |
| | 64 years | PCT0120171 | 30 | 9 |
| | 65 years | PCT0120172 | 30 | 9 |
| | 66 years | PCT0120173 | 30 | 9 |
| | 67 years | PCT0120174 | 30 | 9 |
| | 68 years | PCT0120175 | 30 | 9 |
| | 69 years | PCT0120176 | 30 | 9 |
| | 70 years | PCT0120177 | 30 | 9 |
| | 71 years | PCT0120178 | 30 | 9 |
| | 72 years | PCT0120179 | 30 | 9 |
| | 73 years | PCT0120180 | 30 | 9 |
| | 74 years | PCT0120181 | 30 | 9 |
| | 75 years | PCT0120182 | 30 | 9 |
| | 76 years | PCT0120183 | 30 | 9 9 |
| | 77 years | PCT0120184 | 30 | |
| | 78 years | PCT0120185 | 30 | 9 9 |
| | 79 years 80 years | PCT0120186 PCT0120187 | 30 30 | 9 |
| | 81 years | PCT0120188 | 30 | 9 |
| | or years | 101111111111111111111111111111111111111 | 30 | Э |

| Table number Table contents Seg- name Seg- name ment PCT120. SEX BY AGE (TWO OR MORE RACES, NOT HISPANIC OR LATINO) [209]—Con. Total—Con. Female—Con. 82 years PCT0120199 30 83 years PCT0120191 30 85 years PCT0120192 30 86 years PCT0120193 30 87 years PCT0120193 30 88 years PCT0120194 30 88 years PCT0120195 30 89 years PCT0120195 30 89 years PCT0120196 30 90 years PCT0120196 30 91 years PCT0120196 30 91 years PCT0120197 30 92 years PCT0120198 30 93 years PCT0120199 30 94 years PCT0120199 30 95 years PCT0120190 30 97 years PCT0120109 30 97 years PCT0120200 30 96 years PCT0120200 30 97 years PCT0120201 30 97 years PCT0120203 30 98 years PCT0120203 30 100 to 104 years PCT0120206 30 100 to 104 years PCT0120206 30 100 to 104 years PCT0120207 30 105 to 109 years PCT0120208 30 110 years and over PCT0120209 30 File 31 File Linking Fields (comma delimited) Field name dictionary reference name size File Identification State/U.SAbbreviation (USPS) STUSAB 2 Characteristic Iteration File Sequence Number CIFSN 2 | Max size |
|--|--------------|
| HISPANIC OR LATINO) [209]—Con. Total—Con. Female—Con. | |
| HISPANIC OR LATINO) [209]—Con. Total—Con. Female—Con. | |
| Total—Con. Female—Con. Sez years PCT0120189 30 30 33 years PCT0120190 30 34 years PCT0120191 30 35 years PCT0120191 30 35 years PCT0120192 30 36 years PCT0120192 30 36 years PCT0120193 30 37 years PCT0120194 30 30 37 years PCT0120195 30 30 30 30 30 30 30 3 | |
| Female—Con. 82 years PCT0120189 30 83 years PCT0120190 30 84 years PCT0120191 30 85 years PCT0120192 30 86 years PCT0120192 30 86 years PCT0120193 30 87 years PCT0120193 30 87 years PCT0120194 30 88 years PCT0120195 30 89 years PCT0120196 30 90 years PCT0120197 30 90 years PCT0120197 30 91 years PCT0120197 30 92 years PCT0120198 30 92 years PCT0120199 30 93 years PCT0120200 30 94 years PCT0120200 30 95 years PCT0120201 30 95 years PCT0120202 30 96 years PCT0120203 30 97 years PCT0120203 30 97 years PCT0120204 30 98 years PCT0120205 30 99 years PCT0120206 30 100 to 104 years PCT0120207 30 105 to 109 years PCT0120207 30 105 to 109 years PCT0120207 30 105 to 109 years PCT0120207 30 PCT0120209 30 | |
| S2 years PCT0120189 30 83 years PCT0120190 30 84 years PCT0120191 30 85 years PCT0120192 30 86 years PCT0120193 30 87 years PCT0120193 30 87 years PCT0120194 30 88 years PCT0120195 30 89 years PCT0120196 30 90 years PCT0120196 30 90 years PCT0120197 30 91 years PCT0120198 30 92 years PCT0120199 30 93 years PCT0120199 30 93 years PCT0120200 30 94 years PCT0120200 30 94 years PCT0120201 30 95 years PCT0120201 30 95 years PCT0120203 30 97 years PCT0120203 30 97 years PCT0120203 30 97 years PCT0120204 30 98 years PCT0120205 30 99 years PCT0120206 30 100 to 104 years PCT0120206 30 105 to 109 years PCT0120208 30 105 to 109 years PCT0120208 30 110 years and over PCT0120209 30 PCT0120209 30 PCT0120209 30 PCT0120209 30 PCT0120208 30 PCT0120208 | |
| 83 years | |
| 84 years | 9 |
| 85 years PCT0120192 30 86 years PCT0120193 30 87 years PCT0120194 30 88 years PCT0120195 30 89 years PCT0120196 30 90 years PCT0120197 30 91 years PCT0120198 30 92 years PCT0120199 30 93 years PCT0120200 30 94 years PCT0120201 30 95 years PCT0120202 30 96 years PCT0120203 30 97 years PCT0120204 30 98 years PCT0120205 30 99 years PCT0120205 30 100 to 104 years PCT0120207 30 105 to 109 years PCT0120208 30 110 years and over PCT0120209 30 File Identification Field name Field name Field name Size File Identification GHARITER ACHARITER CHARITER | 9 |
| 86 years PCT0120193 30 87 years PCT0120194 30 88 years PCT0120195 30 89 years PCT0120197 30 90 years PCT0120197 30 91 years PCT0120198 30 92 years PCT0120199 30 93 years PCT0120200 30 94 years PCT0120201 30 95 years PCT0120202 30 96 years PCT0120203 30 97 years PCT0120204 30 98 years PCT0120205 30 99 years PCT0120205 30 99 years PCT0120207 30 105 to 104 years PCT0120207 30 105 to 109 years PCT0120208 30 110 years and over PCT0120209 30 File Identification File Identification State/U.SAbbreviation (USPS) STUSAB Characteristic Iteration File Sequence Number CIFSN 2 CHARITER 3 | 9 |
| R8 years | 9 |
| R9 years | 9 |
| 90 years PCT0120197 30 91 years PCT0120198 30 92 years PCT0120199 30 93 years PCT0120200 30 94 years PCT0120201 30 95 years PCT0120202 30 96 years PCT0120203 30 97 years PCT0120203 30 98 years PCT0120204 30 98 years PCT0120205 30 99 years PCT0120205 30 100 to 104 years PCT0120206 30 100 to 104 years PCT0120207 30 105 to 109 years PCT0120208 30 110 years and over PCT0120209 30 File 31 File Linking Fields (comma delimited) Field name dictionary reference MAX name size File Identification File Linking Fields (Comma delimited) File Identification File Sequence Number CIFSN 2 | 9 |
| 91 years | 9 |
| 92 years PCT012O199 30 93 years PCT012O200 30 94 years PCT012O201 30 95 years PCT012O202 30 96 years PCT012O203 30 97 years PCT012O204 30 98 years PCT012O205 30 99 years PCT012O205 30 99 years PCT012O205 30 100 to 104 years PCT012O206 30 105 to 109 years PCT012O207 30 105 to 109 years PCT012O208 30 110 years and over PCT012O209 30 File 31 File Linking Fields (comma delimited) File Identification File Identification File State/U.SAbbreviation (USPS) STUSAB 2 Characteristic Iteration File Sequence Number CIFSN 2 | 9 |
| 93 years PCT012O200 30 94 years PCT012O201 30 95 years PCT012O202 30 96 years PCT012O203 30 97 years PCT012O204 30 98 years PCT012O205 30 99 years PCT012O205 30 99 years PCT012O206 30 100 to 104 years PCT012O207 30 105 to 109 years PCT012O207 30 110 years and over PCT012O208 30 110 years ADDATE PCT012O209 30 File 31 File Linking Fields (comma delimited) Field name Data dictionary reference Name Size File Identification FILEID 6 State/U.SAbbreviation (USPS) STUSAB 2 Characteristic Iteration CHARITER 3 Characteristic Iteration File Sequence Number CIFSN 2 | 9 |
| 94 years PCT012O201 30 95 years PCT012O202 30 96 years PCT012O203 30 97 years PCT012O204 30 98 years PCT012O205 30 99 years PCT012O205 30 100 to 104 years PCT012O206 30 105 to 109 years PCT012O207 30 105 to 109 years PCT012O208 30 110 years and over PCT012O209 30 File 31 File Linking Fields (comma delimited) Field name dictionary reference name size File Identification FILEID 6 State/U.SAbbreviation (USPS) STUSAB 2 Characteristic Iteration CHARITER 3 Characteristic Iteration File Sequence Number CIFSN 2 | 9 |
| 95 years PCT0120202 30 96 years PCT0120203 30 97 years PCT0120204 30 98 years PCT0120205 30 99 years PCT0120206 30 100 to 104 years PCT0120207 30 105 to 109 years PCT0120208 30 110 years and over PCT0120209 30 File 31 File Linking Fields (comma delimited) Field name dictionary reference NMAX name size File Identification FILEID 6 State/U.SAbbreviation (USPS) STUSAB 2 Characteristic Iteration CHARITER 3 Characteristic Iteration File Sequence Number CIFSN 2 | 9 |
| 96 years PCT012O2O3 30 97 years PCT012O2O4 30 98 years PCT012O2O5 30 99 years PCT012O2O6 30 100 to 104 years PCT012O2O7 30 105 to 109 years PCT012O2O8 30 110 years and over PCT012O2O8 30 110 years And over PCT012O2O9 30 File 31 File Linking Fields (comma delimited) Field name Size File Identification FILEID 6 State/U.SAbbreviation (USPS) STUSAB 2 Characteristic Iteration CHARITER 3 Characteristic Iteration File Sequence Number CIFSN 2 | 9 |
| 97 years PCT012O2O4 30 98 years PCT012O2O5 30 99 years PCT012O2O6 30 100 to 104 years PCT012O2O7 30 105 to 109 years PCT012O2O8 30 110 years and over PCT012O2O9 30 File 31 File Linking Fields (comma delimited) Field name Comma delimited File Identification File Identification FILEID 6 State/U.SAbbreviation (USPS) STUSAB 2 Characteristic Iteration CHARITER 3 Characteristic Iteration File Sequence Number CIFSN 2 | 9 |
| 98 years PCT012O205 30 99 years PCT012O206 30 100 to 104 years PCT012O207 30 105 to 109 years PCT012O208 30 110 years and over PCT012O209 30 File 31 File Linking Fields (comma delimited) Field name Data dictionary reference MAX name size File Identification FILEID 6 State/U.SAbbreviation (USPS) STUSAB 2 Characteristic Iteration CHARITER 3 Characteristic Iteration File Sequence Number CIFSN 2 | 9 |
| 99 years PCT012O206 30 100 to 104 years PCT012O207 30 105 to 109 years PCT012O208 30 110 years and over PCT012O209 30 File 31 File Linking Fields (comma delimited) Field name Data dictionary reference name size File Identification File Identification FILEID 6 State/U.SAbbreviation (USPS) STUSAB 2 Characteristic Iteration CHARITER 3 Characteristic Iteration File Sequence Number CIFSN 2 | 9 |
| 100 to 104 years 105 to 109 years PCT012O208 30 110 years and over PCT012O209 30 File 31 File Linking Fields (comma delimited) Field name Field name Field name File Identification File Identification File State/U.SAbbreviation (USPS) Characteristic Iteration Characteristic Iteration File Sequence Number PCT012O209 30 Data dictionary reference MAX name size FILEID 6 State/U.SAbbreviation (USPS) STUSAB 2 CHARITER 3 CHARITER 3 CHARITER 3 | 9 |
| 105 to 109 years 110 years and over File 31 File Linking Fields (comma delimited) Field name Field name File Identification File Identification State/U.SAbbreviation (USPS) Characteristic Iteration Characteristic Iteration File Sequence Number PCT0120208 30 PCT0120209 30 Data dictionary reference MAX name size File Identification FILEID 6 State/U.SAbbreviation (USPS) STUSAB 2 CHARITER 3 CHARITER 3 CIFSN 2 | 9 |
| File 31 File Linking Fields (comma delimited) Field name Field name File Identification File Identification File Identification (USPS) Characteristic Iteration Characteristic Iteration File Sequence Number PCT012O209 30 Data dictionary reference MAX name size FILEID 6 State/U.SAbbreviation (USPS) CHARITER 3 CHARITER 3 CHARITER 3 | 9 |
| File 31 File Linking Fields (comma delimited) Field name Field name Adictionary reference MAX name size File Identification FILEID 6 State/U.SAbbreviation (USPS) Characteristic Iteration CHARITER 3 Characteristic Iteration File Sequence Number CIFSN 2 | 9 |
| Field name Field name Field name File Identification File Identification State/U.SAbbreviation (USPS) Characteristic Iteration Characteristic Iteration File Sequence Number CIFSN 2 | 9 |
| Field name dictionary reference MAX name size File Identification FILEID 6 State/U.SAbbreviation (USPS) STUSAB 2 Characteristic Iteration CHARITER 3 Characteristic Iteration File Sequence Number CIFSN 2 | |
| File Identification File Identification (USPS) STUSAB 2 Characteristic Iteration CHARITER 3 Characteristic Iteration File Sequence Number CIFSN 2 | |
| State/U.SAbbreviation (USPS)STUSAB2Characteristic IterationCHARITER3Characteristic Iteration File Sequence NumberCIFSN2 | Data type |
| Characteristic IterationCHARITER3Characteristic Iteration File Sequence NumberCIFSN2 | A/N |
| Characteristic Iteration File Sequence Number CIFSN 2 | Α |
| • | A/N |
| Logical Record Number LOGRECNO 7 | A/N N |
| PCT13A. SEX BY AGE (WHITE ALONE) [49] | |
| Universe: People in households who are White alone Total: PCT013A001 31 | 0 |
| Total: PCT013A001 31 Male: PCT013A002 31 | 9 |
| | 9 |
| • | 9 |
| 5 to 9 years PCT013A004 31 10 to 14 years PCT013A005 31 | 9 9 |
| 15 to 17 years PCT013A006 31 | 9 |
| 18 and 19 years PCT013A007 31 | 9 |
| 20 years PCT013A007 31 | 9 |
| 21 years PCT013A009 31 | 9 |
| 22 to 24 years PCT013A010 31 | 9 |
| 25 to 29 years PCT013A011 31 | 9 |
| 30 to 34 years PCT013A012 31 | 9 |

7–198 Data Dictionary

| Table number | Table contents | Data dictionary reference name | Seg- ment | Max size |
|-----------------|--|---|--------------|-------------|
| PCT13A | . SEX BY AGE (WHITE ALONE) [49]—Con. | | | |
| | Total—Con. | | | |
| | Male—Con. | | | |
| | 35 to 39 years | PCT013A013 | 31 | 9 |
| | 40 to 44 years | PCT013A014 | 31 | 9 |
| | 45 to 49 years | PCT013A015 | 31 | 9 |
| | 50 to 54 years | PCT013A016 | 31 | 9 |
| | 55 to 59 years | PCT013A017 | 31 | 9 |
| | 60 and 61 years | PCT013A018 | 31 | 9 |
| | 62 to 64 years | PCT013A019 | 31 | 9 |
| | 65 and 66 years | PCT013A020 | 31 | 9 |
| | 67 to 69 years | PCT013A021 | 31 | 9 |
| | 70 to 74 years | PCT013A022 | 31 | 9 |
| | 75 to 79 years | PCT013A023 | 31 | 9 |
| | 80 to 84 years | PCT013A024 | 31 | 9 |
| | 85 years and over | PCT013A025 | 31 | 9 |
| | Female: | PCT013A026 | 31 | 9 |
| | Under 5 years | PCT013A027 | 31 | 9 |
| | 5 to 9 years | PCT013A028 | 31 | 9 |
| | 10 to 14 years | PCT013A029 | 31 | 9 |
| | 15 to 17 years | PCT013A030 | 31 | 9 |
| | 18 and 19 years | PCT013A031 | 31 | 9 |
| | 20 years | PCT013A031 | 31 | 9 |
| | 21 years | PCT013A033 | 31 | 9 |
| | 22 to 24 years | PCT013A034 | 31 | 9 |
| | 25 to 29 years | PCT013A034 | 31 | 9 |
| | 30 to 34 years | PCT013A035 | 31 | 9 |
| | 35 to 39 years | PCT013A030 | 31 | 9 |
| | 40 to 44 years | PCT013A037 | 31 | 9 |
| | 45 to 49 years | PCT013A038 | 31 | 9 |
| | 50 to 54 years | PCT013A039 | 31 | 9 |
| | 55 to 59 years | PCT013A040 | 31 | 9 |
| | | | 31 | 9 |
| | 60 and 61 years 62 to 64 years | PCT013A042 PCT013A043 | 31 | 9 |
| | 65 and 66 years | PCT013A043 | 31 | 9 |
| | 67 to 69 years | PCT013A044 | 31 | 9 |
| | 70 to 74 years | PCT013A043 | 31 | 9 |
| | 75 to 74 years | PCT013A040 PCT013A047 | 31 | 9 |
| | 80 to 84 years | PCT013A047 | 31 | 9 |
| | 85 years and over | PCT013A048 | 31 | 9 |
| | , | | 31 | 9 |
| PCT13B | . SEX BY AGE (BLACK OR AFRICAN AMERICAN ALONE [49] |) | | |
| | Universe: People in households who are Black or | | | |
| | African American alone | | | |
| | Total: | PCT013B001 | 31 | 9 |
| | Male: | PCT013B002 | 31 | 9 |
| | Under 5 years | PCT013B003 | 31 | 9 |
| | 5 to 9 years | PCT013B004 | 31 | 9 |
| | 10 to 14 years | PCT013B005 | 31 | 9 |
| | | | | |

| Table number | Table contents | Data dictionary reference name | Seg- ment | Max size |
|-----------------|--|---|--------------|-------------|
| DCT12D | SEV DV ACE (DI ACI/ OD AFDICAN AMEDICAN AL ONE) | | | |
| PCTT3B. | SEX BY AGE (BLACK OR AFRICAN AMERICAN ALONE) [49]—Con. | | | |
| | Total—Con. | | | |
| | Male—Con. | | | |
| | | PCT013B006 | 31 | 0 |
| | 15 to 17 years 18 and 19 years | PCT013B007 | 31 | 9 |
| | 20 years | PCT013B007 | 31 | 9 |
| | 21 years | PCT013B008 | 31 | 9 |
| | 21 years 22 to 24 years | PCT013B010 | 31 | 9 |
| | 25 to 29 years | PCT013B011 | 31 | 9 |
| | 30 to 34 years | PCT013B011 | 31 | 9 |
| | 35 to 39 years | PCT013B012 | 31 | 9 |
| | 40 to 44 years | PCT013B013 | 31 | 9 |
| | 45 to 49 years | PCT013B014 | 31 | 9 |
| | 50 to 54 years | PCT013B015 | 31 | 9 |
| | 55 to 59 years | PCT013B017 | 31 | 9 |
| | 60 and 61 years | PCT013B017 | 31 | 9 |
| | 62 to 64 years | PCT013B019 | 31 | 9 |
| | 65 and 66 years | PCT013B019 | 31 | 9 |
| | 67 to 69 years | PCT013B021 | 31 | 9 |
| | 70 to 74 years | PCT013B021 | 31 | 9 |
| | 75 to 79 years | PCT013B023 | 31 | 9 |
| | 80 to 84 years | PCT013B024 | 31 | 9 |
| | 85 years and over | PCT013B025 | 31 | 9 |
| | Female: | PCT013B026 | 31 | 9 |
| | Under 5 years | PCT013B027 | 31 | 9 |
| | 5 to 9 years | PCT013B028 | 31 | 9 |
| | 10 to 14 years | PCT013B029 | 31 | 9 |
| | 15 to 17 years | PCT013B030 | 31 | 9 |
| | 18 and 19 years | PCT013B031 | 31 | 9 |
| | 20 years | PCT013B032 | 31 | 9 |
| | 21 years | PCT013B033 | 31 | 9 |
| | 22 to 24 years | PCT013B034 | 31 | 9 |
| | 25 to 29 years | PCT013B035 | 31 | 9 |
| | 30 to 34 years | PCT013B036 | 31 | 9 |
| | 35 to 39 years | PCT013B037 | 31 | 9 |
| | 40 to 44 years | PCT013B038 | 31 | 9 |
| | 45 to 49 years | PCT013B039 | 31 | 9 |
| | 50 to 54 years | PCT013B040 | 31 | 9 |
| | 55 to 59 years | PCT013B041 | 31 | 9 |
| | 60 and 61 years | PCT013B042 | 31 | 9 |
| | 62 to 64 years | PCT013B043 | 31 | 9 |
| | 65 and 66 years | PCT013B044 | 31 | 9 |
| | 67 to 69 years | PCT013B045 | 31 | 9 |
| | 70 to 74 years | PCT013B046 | 31 | 9 |
| | 75 to 79 years | PCT013B047 | 31 | 9 |
| | 80 to 84 years | PCT013B048 | 31 | 9 |
| | 85 years and over | PCT013B049 | 31 | 9 |
| | os years and over | 1 010130013 | 31 | |

7–200 Data Dictionary

| Table number | Table contents | Data dictionary reference name | Seg- ment | Max size |
|-----------------|---|---|--------------|-------------|
| PCT13C. | SEX BY AGE (AMERICAN INDIAN AND ALASKA | | | |
| | NATIVE ALONE) [49] | | | |
| | Universe: People in households who are American | | | |
| | Indian and Alaska Native alone | | | |
| | Total: | PCT013C001 | 31 | 9 |
| | Male: | PCT013C002 | 31 | 9 |
| | Under 5 years | PCT013C003 | 31 | 9 |
| | 5 to 9 years | PCT013C004 | 31 | 9 |
| | 10 to 14 years | PCT013C005 | 31 | 9 |
| | 15 to 17 years | PCT013C006 | 31 | 9 |
| | 18 and 19 years | PCT013C007 | 31 | 9 |
| | 20 years | PCT013C008 | 31 | 9 |
| | 21 years | PCT013C009 | 31 | 9 |
| | 22 to 24 years | PCT013C010 | 31 | 9 |
| | 25 to 29 years | PCT013C011 | 31 | 9 |
| | 30 to 34 years | PCT013C012 | 31 | 9 |
| | 35 to 39 years | PCT013C013 | 31 | 9 |
| | 40 to 44 years | PCT013C014 | 31 | 9 |
| | 45 to 49 years | PCT013C015 | 31 | 9 |
| | 50 to 54 years | PCT013C016 | 31 | 9 |
| | 55 to 59 years | PCT013C017 | 31 | 9 |
| | 60 and 61 years | PCT013C018 | 31 | 9 |
| | 62 to 64 years | PCT013C019 | 31 | 9 |
| | 65 and 66 years | PCT013C020 | 31 | 9 |
| | 67 to 69 years | PCT013C021 | 31 | 9 |
| | 70 to 74 years | PCT013C022 | 31 | 9 |
| | 75 to 79 years | PCT013C023 | 31 | 9 |
| | 80 to 84 years | PCT013C024 | 31 | 9 |
| | 85 years and over | PCT013C025 | 31 | 9 |
| | Female: | PCT013C026 | 31 | 9 |
| | Under 5 years | PCT013C027 | 31 | 9 |
| | 5 to 9 years | PCT013C028 | 31 | 9 |
| | 10 to 14 years | PCT013C029 | 31 | 9 |
| | 15 to 17 years | PCT013C030 | 31 | 9 |
| | 18 and 19 years | PCT013C031 | 31 | 9 |
| | 20 years | PCT013C032 | 31 | 9 |
| | 21 years | PCT013C033 | 31 | 9 |
| | 22 to 24 years | PCT013C034 | 31 | 9 |
| | 25 to 29 years | PCT013C035 | 31 | 9 |
| | 30 to 34 years | PCT013C036 | 31 | 9 |
| | 35 to 39 years | PCT013C037 | 31 | 9 |
| | 40 to 44 years | PCT013C038 | 31 | 9 |
| | 45 to 49 years | PCT013C039 | 31 | 9 |
| | 50 to 54 years | PCT013C040 | 31 | 9 |
| | 55 to 59 years | PCT013C041 | 31 | 9 |
| | 60 and 61 years | PCT013C042 | 31 | 9 |
| | 62 to 64 years | PCT013C043 | 31 | 9 |
| | 65 and 66 years | PCT013C044 | 31 | 9 |
| | 67 to 69 years | PCT013C045 | 31 | 9 |

| PCT13C. SEX BY AGE (AMERICAN INDIAN AND ALASKA NATIVE ALONE) [49]—Con. Total—Con. Female—Con. 70 to 74 years PCT013C046 31 9 75 to 79 years PCT013C047 31 9 80 to 84 years PCT013C049 31 9 80 to 84 years PCT013C049 31 9 80 to 85 years and over PCT013C049 31 9 80 to 86 years and over PCT013C049 31 9 80 to 87 years and over PCT013D000 31 9 80 to 87 years PCT013D002 31 9 80 to 87 years PCT013D002 31 9 80 to 87 years PCT013D000 31 9 80 to 87 years PCT013D000 31 9 80 to 87 years PCT013D000 31 9 80 to 14 years PCT013D000 31 9 80 to 17 years PCT013D000 31 9 80 to 18 and 19 years PCT013D000 31 9 80 to 18 years PCT013D000 31 9 80 to 20 years PCT013D000 31 9 80 to 20 years PCT013D000 31 9 80 to 34 years PCT013D000 31 9 80 to 34 years PCT013D000 31 9 80 to 34 years PCT013D01 31 9 80 to 54 years PCT013D01 31 9 80 to 54 years PCT013D01 31 9 80 to 64 years PCT013D01 31 9 80 to 64 years PCT013D01 31 9 80 to 68 years PCT013D01 31 9 80 to 69 years PCT013D01 31 9 80 to 84 years PCT013D01 31 9 80 to 84 years PCT013D002 31 9 80 to 84 years PCT013D002 31 9 80 to 84 years PCT013D002 31 9 80 to 85 years PCT013D002 31 9 80 to 84 years PCT013D002 31 9 81 and 19 years PCT013D002 31 9 81 and 19 years PCT013D002 31 9 81 and 19 years PCT013D003 31 9 81 and 19 years PCT013D003 31 9 82 years PCT013D003 31 9 83 to 39 years PCT013D003 31 9 84 years PCT013D003 31 9 85 years PCT013D003 31 9 85 years PCT013D003 31 9 85 years PCT013D003 31 9 80 to 84 years PCT013D003 31 9 | Table number | Table contents | Data dictionary reference name | Seg- ment | Max size |
|--|-----------------|--|---|--------------|-------------|
| Total—Con. Female—Con. 70 to 74 years PCT013C046 31 9 75 to 79 years PCT013C047 31 9 80 to 84 years PCT013C049 31 9 85 years and over PCT013C049 31 9 PCT13D. SEX BY AGE (ASIAN ALONE) [49] Universe: People in households who are Asian alone Total: PCT013D002 31 9 Male: PCT013D002 31 9 Under 5 years PCT013D003 31 9 5 to 9 years PCT013D004 31 9 10 to 14 years PCT013D005 31 9 115 to 17 years PCT013D006 31 9 18 and 19 years PCT013D006 31 9 20 years PCT013D007 31 9 20 years PCT013D007 31 9 21 years PCT013D007 31 9 22 to 24 years PCT013D007 31 9 23 to 34 years PCT013D009 31 9 25 to 29 years PCT013D009 31 9 25 to 29 years PCT013D010 31 9 30 to 34 years PCT013D010 31 9 35 to 39 years PCT013D010 31 9 40 to 44 years PCT013D011 31 9 45 to 49 years PCT013D014 31 9 45 to 49 years PCT013D015 31 9 50 to 54 years PCT013D016 31 9 55 to 59 years PCT013D017 31 9 66 and 61 years PCT013D016 31 9 67 to 69 years PCT013D017 31 9 67 to 69 years PCT013D019 31 9 67 to 69 years PCT013D019 31 9 68 to 54 years PCT013D010 31 9 67 to 69 years PCT013D010 31 9 67 to 69 years PCT013D010 31 9 68 to 54 years PCT013D010 31 9 67 to 69 years PCT013D010 31 9 68 to 54 years PCT013D010 31 9 69 to 54 years PCT013D010 31 9 67 to 69 years PCT013D010 31 9 68 to 59 years PCT013D010 31 9 69 to 64 years PCT013D010 31 9 67 to 69 years PCT013D010 31 9 68 to 59 years PCT013D020 31 9 69 to 64 years PCT013D020 31 9 67 to 69 years PCT013D020 31 9 67 to 69 years PCT013D020 31 9 68 to 99 years PCT013D020 31 9 69 to 14 years PCT013D020 31 9 60 to 34 years PCT013D020 31 9 61 to 14 years PCT013D020 31 9 62 to 24 years PCT013D020 31 9 63 to 99 years PCT013D020 31 9 64 to 14 years PCT013D020 31 9 65 to 29 years PCT013D030 31 9 | PCT13C | . SEX BY AGE (AMERICAN INDIAN AND ALASKA | | | |
| Female—Con. 70 to 74 years PCT013C046 31 9 75 to 79 years PCT013C047 31 9 80 to 84 years PCT013C048 31 9 85 years and over PCT013C049 31 9 9 9 9 9 9 9 9 9 | | | | | |
| 70 to 74 years PCT013C046 31 9 75 to 79 years PCT013C047 31 9 80 to 84 years PCT013C048 31 9 85 years and over PCT013C049 31 9 PCT13D. SEX BY AGE (ASIAN ALONE) [49] Universe: People in households who are Asian alone Total: PCT013D002 31 9 Male: PCT013D002 31 9 Under 5 years PCT013D003 31 9 5 to 9 years PCT013D005 31 9 10 to 14 years PCT013D005 31 9 15 to 17 years PCT013D005 31 9 18 and 19 years PCT013D007 31 9 20 years PCT013D007 31 9 21 years PCT013D007 31 9 22 to 24 years PCT013D007 31 9 22 to 24 years PCT013D007 31 9 23 to 39 years PCT013D009 31 9 25 to 29 years PCT013D010 31 9 26 to 29 years PCT013D010 31 9 40 to 44 years PCT013D01 31 9 40 to 44 years PCT013D01 31 9 45 to 49 years PCT013D01 31 9 55 to 59 years PCT013D01 31 9 60 and 61 years PCT013D01 31 9 60 to 64 years PCT013D01 31 9 60 to 64 years PCT013D01 31 9 65 To 69 years PCT013D01 31 9 66 to 69 years PCT013D01 31 9 67 to 69 years PCT013D01 31 9 68 to 84 years PCT013D01 31 9 69 to 71 to 74 years PCT013D02 31 9 70 to 74 years PCT013D02 31 9 85 years and over PCT013D02 31 9 65 to 9 years PCT013D02 31 9 66 to 14 years PCT013D02 31 9 67 to 69 years PCT013D02 31 9 68 to 94 years PCT013D02 31 9 69 to 14 years PCT013D02 31 9 60 to 84 years PCT013D02 31 9 61 to 17 years PCT013D02 31 9 62 to 14 years PCT013D02 31 9 63 to 14 years PCT013D02 31 9 64 to 14 years PCT013D02 31 9 65 to 19 years PCT013D02 31 9 65 to 29 years PCT013D03 31 9 | | | | | |
| 75 to 79 years | | | | | |
| 80 to 84 years 85 years and over 87 PCT013C048 31 9 PCT13D. SEX BY AGE (ASIAN ALONE) [49] Universe: People in households who are Asian alone Total: PCT013D001 31 9 Male: PCT013D002 31 9 Under 5 years PCT013D003 31 9 10 to 14 years PCT013D005 31 9 115 to 17 years PCT013D006 31 9 12 years PCT013D006 31 9 13 to 19 years PCT013D006 31 9 14 sand 19 years PCT013D006 31 9 15 to 17 years PCT013D006 31 9 16 to 19 years PCT013D007 31 9 17 years PCT013D007 31 9 18 and 19 years PCT013D008 31 9 19 years PCT013D008 31 9 20 years PCT013D009 31 9 21 years PCT013D009 31 9 25 to 29 years PCT013D010 31 9 25 to 29 years PCT013D010 31 9 25 to 29 years PCT013D011 31 9 30 to 34 years PCT013D012 31 9 30 to 34 years PCT013D013 31 9 40 to 44 years PCT013D014 31 9 45 to 49 years PCT013D015 31 9 50 to 54 years PCT013D016 31 9 55 to 59 years PCT013D016 31 9 60 and 61 years PCT013D017 31 9 60 and 61 years PCT013D017 31 9 65 and 66 years PCT013D019 31 9 65 to 64 years PCT013D019 31 9 65 to 64 years PCT013D019 31 9 65 to 69 years PCT013D012 31 9 67 to 69 years PCT013D012 31 9 68 to 84 years PCT013D020 31 9 67 to 69 years PCT013D022 31 9 67 to 69 years PCT013D023 31 9 68 to 84 years PCT013D024 31 9 69 to 64 years PCT013D025 31 9 60 to 74 years PCT013D025 31 9 61 to 14 years PCT013D026 31 9 61 to 14 years PCT013D026 31 9 61 to 14 years PCT013D027 31 9 61 to 14 years PCT013D026 31 9 61 to 14 years PCT013D026 31 9 61 to 14 years PCT013D027 31 9 61 to 14 years PCT013D028 31 9 61 to 14 years PCT013D028 31 9 61 to 14 years PCT013D030 31 9 61 to 14 years PCT013D031 31 9 62 to 24 years PCT013D033 31 9 62 to 24 years PCT013D033 31 9 62 to 24 years PCT013D033 31 9 62 to 24 years PCT013D034 31 9 62 to 24 years PCT013D034 31 9 62 to 24 years PCT013D034 31 9 62 to 24 years PCT013D035 31 9 62 to 24 years PCT013D035 31 9 62 to 24 years PCT013D035 31 9 63 to 34 years PCT013D035 31 9 64 to 24 years PCT013D035 31 9 65 to 29 years PCT013D035 31 9 | | • | | _ | |
| 85 years and over PCT013C049 31 9 PCT013D.SEX BY AGE (ASIAN ALONE) [49] Universe: People in households who are Asian alone Total: PCT013D001 31 9 Male: PCT013D002 31 9 Under 5 years PCT013D003 31 9 5 to 9 years PCT013D005 31 9 10 to 14 years PCT013D006 31 9 15 to 17 years PCT013D006 31 9 18 and 19 years PCT013D007 31 9 20 years PCT013D007 31 9 21 years PCT013D008 31 9 21 years PCT013D009 31 9 22 to 24 years PCT013D010 31 9 25 to 29 years PCT013D010 31 9 30 to 34 years PCT013D011 31 9 40 to 44 years PCT013D012 31 9 45 to 49 years PCT013D015 | | | | | |
| PCT13D. SEX BY AGE (ASIAN ALONE) [49] Universe: People in households who are Asian alone Total: | | · | | | |
| Universe: People in households who are Asian alone Total: | | 85 years and over | PCT013C049 | 31 | 9 |
| Total: PCT013D001 31 9 Male: PCT013D002 31 9 Under 5 years PCT013D003 31 9 5 to 9 years PCT013D004 31 9 10 to 14 years PCT013D005 31 9 15 to 17 years PCT013D006 31 9 18 and 19 years PCT013D007 31 9 20 years PCT013D008 31 9 21 years PCT013D009 31 9 22 to 24 years PCT013D009 31 9 25 to 29 years PCT013D010 31 9 25 to 29 years PCT013D011 31 9 30 to 34 years PCT013D011 31 9 35 to 39 years PCT013D012 31 9 45 to 49 years PCT013D013 31 9 45 to 49 years PCT013D015 31 9 50 to 54 years PCT013D015 31 9 62 to 64 years PCT013D018 | PCT13D | | | | |
| Under 5 years PCT013D003 31 9 5 to 9 years PCT013D004 31 9 10 to 14 years PCT013D005 31 9 115 to 17 years PCT013D006 31 9 12 to 17 years PCT013D007 31 9 20 years PCT013D008 31 9 21 years PCT013D009 31 9 22 to 24 years PCT013D010 31 9 25 to 29 years PCT013D010 31 9 30 to 34 years PCT013D011 31 9 30 to 34 years PCT013D012 31 9 35 to 39 years PCT013D014 31 9 45 to 49 years PCT013D015 31 9 50 to 54 years PCT013D015 31 9 50 to 54 years PCT013D016 31 9 55 to 59 years PCT013D017 31 9 60 and 61 years PCT013D018 31 9 62 to 64 years PCT013D018 31 9 65 and 66 years PCT013D019 31 9 67 to 69 years PCT013D019 31 9 67 to 69 years PCT013D019 31 9 67 to 69 years PCT013D020 31 9 67 to 79 years PCT013D021 31 9 70 to 74 years PCT013D022 31 9 75 to 79 years PCT013D023 31 9 80 to 84 years PCT013D024 31 9 85 years and over PCT013D025 31 9 Female: PCT013D026 31 9 10 to 14 years PCT013D027 31 9 10 to 14 years PCT013D027 31 9 15 to 17 years PCT013D020 31 9 18 and 19 years PCT013D030 31 9 18 and 19 years PCT013D031 31 9 20 years PCT013D031 31 9 21 years PCT013D031 31 9 22 to 24 years PCT013D031 31 9 22 to 24 years PCT013D035 31 9 22 to 24 years PCT013D036 31 9 23 to 34 years PCT013D036 31 9 24 to 24 years PCT013D036 31 9 25 to 29 years PCT013D036 31 9 | | | | 31 | 9 |
| 5 to 9 years PCT013D004 31 9 10 to 14 years PCT013D005 31 9 15 to 17 years PCT013D006 31 9 18 and 19 years PCT013D007 31 9 20 years PCT013D008 31 9 21 years PCT013D009 31 9 22 to 24 years PCT013D010 31 9 35 to 29 years PCT013D011 31 9 35 to 39 years PCT013D012 31 9 40 to 44 years PCT013D013 31 9 40 to 44 years PCT013D013 31 9 45 to 49 years PCT013D014 31 9 50 to 54 years PCT013D015 31 9 55 to 59 years PCT013D016 31 9 60 and 61 years PCT013D017 31 9 65 and 66 years PCT013D019 31 9 67 to 69 years PCT013D020 31 9 70 to 74 years PCT013D022 31 9 85 years and over PCT013D023 <td></td> <td>Male:</td> <td></td> <td>31</td> <td>9</td> | | Male: | | 31 | 9 |
| 10 to 14 years | | Under 5 years | PCT013D003 | 31 | 9 |
| 10 to 14 years | | 5 to 9 years | PCT013D004 | 31 | 9 |
| 18 and 19 years PCT013D007 31 9 20 years PCT013D008 31 9 21 years PCT013D009 31 9 22 to 24 years PCT013D010 31 9 25 to 29 years PCT013D011 31 9 30 to 34 years PCT013D012 31 9 35 to 39 years PCT013D013 31 9 40 to 44 years PCT013D014 31 9 45 to 49 years PCT013D015 31 9 50 to 54 years PCT013D016 31 9 55 to 59 years PCT013D017 31 9 60 and 61 years PCT013D017 31 9 62 to 64 years PCT013D018 31 9 65 and 66 years PCT013D020 31 9 67 to 69 years PCT013D020 31 9 75 to 79 years PCT013D022 31 9 85 years and over PCT013D023 31 9 85 years PCT013D025 31 9 9 to 9 years PCT013D026 | | | PCT013D005 | 31 | 9 |
| 20 years PCT013D008 31 9 21 years PCT013D009 31 9 22 to 24 years PCT013D010 31 9 25 to 29 years PCT013D011 31 9 30 to 34 years PCT013D012 31 9 35 to 39 years PCT013D013 31 9 40 to 44 years PCT013D014 31 9 45 to 49 years PCT013D015 31 9 50 to 54 years PCT013D016 31 9 55 to 59 years PCT013D017 31 9 60 and 61 years PCT013D018 31 9 62 to 64 years PCT013D018 31 9 65 and 66 years PCT013D019 31 9 65 and 66 years PCT013D019 31 9 67 to 69 years PCT013D020 31 9 70 to 74 years PCT013D021 31 9 75 to 79 years PCT013D022 31 9 75 to 79 years PCT013D023 31 9 80 to 84 years PCT013D024 31 9 85 years and over PCT013D025 31 9 Female: PCT013D026 31 9 10 to 14 years PCT013D027 31 9 5 to 9 years PCT013D026 31 9 15 to 17 years PCT013D027 31 9 15 to 17 years PCT013D029 31 9 15 to 17 years PCT013D029 31 9 15 to 17 years PCT013D029 31 9 15 to 17 years PCT013D020 31 9 18 and 19 years PCT013D030 31 9 18 and 19 years PCT013D031 31 9 20 years PCT013D031 31 9 21 years PCT013D032 31 9 22 to 24 years PCT013D034 31 9 25 to 29 years PCT013D035 31 9 30 to 34 years PCT013D035 31 9 | | 15 to 17 years | PCT013D006 | 31 | 9 |
| 21 years PCT013D009 31 9 22 to 24 years PCT013D010 31 9 25 to 29 years PCT013D011 31 9 30 to 34 years PCT013D012 31 9 35 to 39 years PCT013D013 31 9 40 to 44 years PCT013D014 31 9 45 to 49 years PCT013D015 31 9 50 to 54 years PCT013D016 31 9 55 to 59 years PCT013D017 31 9 60 and 61 years PCT013D018 31 9 62 to 64 years PCT013D019 31 9 65 and 66 years PCT013D020 31 9 67 to 69 years PCT013D021 31 9 75 to 79 years PCT013D022 31 9 85 years and over PCT013D023 31 9 85 years and over PCT013D025 31 9 Female: PCT013D026 31 9 Under 5 years PCT013D027 31 9 5 to 9 years PCT013D030 <td></td> <td>18 and 19 years</td> <td>PCT013D007</td> <td>31</td> <td>9</td> | | 18 and 19 years | PCT013D007 | 31 | 9 |
| 22 to 24 years PCT013D010 31 9 25 to 29 years PCT013D011 31 9 30 to 34 years PCT013D012 31 9 35 to 39 years PCT013D013 31 9 40 to 44 years PCT013D014 31 9 45 to 49 years PCT013D015 31 9 50 to 54 years PCT013D016 31 9 55 to 59 years PCT013D017 31 9 60 and 61 years PCT013D018 31 9 62 to 64 years PCT013D019 31 9 65 to 69 years PCT013D020 31 9 67 to 69 years PCT013D021 31 9 75 to 79 years PCT013D022 31 9 80 to 84 years PCT013D023 31 9 85 years and over PCT013D025 31 9 Female: PCT013D025 31 9 Under 5 years PCT013D026 31 9 15 to 9 years PCT013D028 31 9 15 to 17 years PCT013D030 | | 20 years | PCT013D008 | 31 | 9 |
| 25 to 29 years PCT013D011 31 9 30 to 34 years PCT013D012 31 9 35 to 39 years PCT013D013 31 9 40 to 44 years PCT013D015 31 9 45 to 49 years PCT013D015 31 9 50 to 54 years PCT013D016 31 9 55 to 59 years PCT013D017 31 9 60 and 61 years PCT013D018 31 9 62 to 64 years PCT013D019 31 9 65 and 66 years PCT013D020 31 9 67 to 69 years PCT013D021 31 9 70 to 74 years PCT013D022 31 9 75 to 79 years PCT013D023 31 9 80 to 84 years PCT013D024 31 9 85 years and over PCT013D025 31 9 Female: PCT013D026 31 9 Under 5 years PCT013D027 31 9 10 to 14 years PCT013D029 31 9 15 to 17 years PCT013D0 | | 21 years | PCT013D009 | 31 | 9 |
| 30 to 34 years PCT013D012 31 9 35 to 39 years PCT013D013 31 9 40 to 44 years PCT013D014 31 9 45 to 49 years PCT013D015 31 9 50 to 54 years PCT013D016 31 9 55 to 59 years PCT013D017 31 9 60 and 61 years PCT013D018 31 9 62 to 64 years PCT013D019 31 9 65 and 66 years PCT013D020 31 9 67 to 69 years PCT013D021 31 9 70 to 74 years PCT013D022 31 9 75 to 79 years PCT013D022 31 9 80 to 84 years PCT013D024 31 9 85 years and over PCT013D025 31 9 Female: PCT013D026 31 9 5 to 9 years PCT013D026 31 9 10 to 14 years PCT013D027 31 9 5 to 9 years PCT013D027 31 9 5 to 9 years PCT013D026 31 9 15 to 17 years PCT013D029 31 9 15 to 17 years PCT013D029 31 9 15 to 17 years PCT013D030 31 9 18 and 19 years PCT013D031 31 9 20 years PCT013D031 31 9 21 years PCT013D032 31 9 22 to 24 years PCT013D033 31 9 25 to 29 years PCT013D034 31 9 25 to 29 years PCT013D035 31 9 30 to 34 years PCT013D035 31 9 | | 22 to 24 years | PCT013D010 | 31 | 9 |
| 35 to 39 years PCT013D013 31 9 40 to 44 years PCT013D014 31 9 45 to 49 years PCT013D015 31 9 50 to 54 years PCT013D016 31 9 55 to 59 years PCT013D017 31 9 60 and 61 years PCT013D018 31 9 62 to 64 years PCT013D019 31 9 65 and 66 years PCT013D020 31 9 67 to 69 years PCT013D021 31 9 70 to 74 years PCT013D022 31 9 75 to 79 years PCT013D023 31 9 80 to 84 years PCT013D024 31 9 85 years and over PCT013D025 31 9 Female: PCT013D026 31 9 Under 5 years PCT013D026 31 9 5 to 9 years PCT013D027 31 9 5 to 9 years PCT013D027 31 9 10 to 14 years PCT013D029 31 9 15 to 17 years PCT013D020 31 9 15 to 17 years PCT013D020 31 9 18 and 19 years PCT013D030 31 9 18 and 19 years PCT013D030 31 9 20 years PCT013D031 31 9 21 years PCT013D032 31 9 22 to 24 years PCT013D034 31 9 25 to 29 years PCT013D035 31 9 30 to 34 years PCT013D035 31 9 | | 25 to 29 years | PCT013D011 | 31 | 9 |
| 40 to 44 years PCT013D014 31 9 45 to 49 years PCT013D015 31 9 50 to 54 years PCT013D016 31 9 55 to 59 years PCT013D017 31 9 60 and 61 years PCT013D018 31 9 62 to 64 years PCT013D019 31 9 65 and 66 years PCT013D020 31 9 67 to 69 years PCT013D021 31 9 70 to 74 years PCT013D022 31 9 75 to 79 years PCT013D023 31 9 80 to 84 years PCT013D024 31 9 85 years and over PCT013D025 31 9 Female: PCT013D026 31 9 Under 5 years PCT013D026 31 9 5 to 9 years PCT013D027 31 9 5 to 9 years PCT013D028 31 9 10 to 14 years PCT013D028 31 9 10 to 14 years PCT013D029 31 9 15 to 17 years PCT013D029 31 9 18 and 19 years PCT013D030 31 9 18 and 19 years PCT013D031 31 9 20 years PCT013D031 31 9 21 years PCT013D032 31 9 22 to 24 years PCT013D034 31 9 25 to 29 years PCT013D035 31 9 30 to 34 years PCT013D035 31 9 | | 30 to 34 years | PCT013D012 | 31 | 9 |
| 45 to 49 years PCT013D015 31 9 50 to 54 years PCT013D016 31 9 55 to 59 years PCT013D017 31 9 60 and 61 years PCT013D018 31 9 62 to 64 years PCT013D019 31 9 65 and 66 years PCT013D020 31 9 67 to 69 years PCT013D021 31 9 70 to 74 years PCT013D022 31 9 75 to 79 years PCT013D023 31 9 80 to 84 years PCT013D024 31 9 85 years and over PCT013D025 31 9 Female: PCT013D026 31 9 Under 5 years PCT013D027 31 9 5 to 9 years PCT013D028 31 9 10 to 14 years PCT013D028 31 9 15 to 17 years PCT013D029 31 9 15 to 17 years PCT013D030 31 9 18 and 19 years PCT013D030 31 9 20 years PCT013D031 31 9 21 years PCT013D032 31 9 22 to 24 years PCT013D033 31 9 25 to 29 years PCT013D034 31 9 25 to 29 years PCT013D035 31 9 30 to 34 years PCT013D035 31 9 | | 35 to 39 years | PCT013D013 | 31 | 9 |
| 50 to 54 years PCT013D016 31 9 55 to 59 years PCT013D017 31 9 60 and 61 years PCT013D018 31 9 62 to 64 years PCT013D019 31 9 65 and 66 years PCT013D020 31 9 67 to 69 years PCT013D021 31 9 70 to 74 years PCT013D022 31 9 75 to 79 years PCT013D023 31 9 80 to 84 years PCT013D024 31 9 85 years and over PCT013D025 31 9 Female: PCT013D026 31 9 Under 5 years PCT013D026 31 9 5 to 9 years PCT013D028 31 9 10 to 14 years PCT013D029 31 9 15 to 17 years PCT013D030 31 9 20 years PCT013D031 31 9 21 years PCT013D032 31 9 22 to 24 years PCT013D035 31 9 25 to 29 years PCT013D035 | | 40 to 44 years | PCT013D014 | 31 | 9 |
| 55 to 59 years PCT013D017 31 9 60 and 61 years PCT013D018 31 9 62 to 64 years PCT013D019 31 9 65 and 66 years PCT013D020 31 9 67 to 69 years PCT013D021 31 9 70 to 74 years PCT013D022 31 9 75 to 79 years PCT013D023 31 9 80 to 84 years PCT013D024 31 9 85 years and over PCT013D025 31 9 Female: PCT013D025 31 9 Under 5 years PCT013D026 31 9 5 to 9 years PCT013D027 31 9 10 to 14 years PCT013D028 31 9 15 to 17 years PCT013D030 31 9 18 and 19 years PCT013D031 31 9 20 years PCT013D032 31 9 21 years PCT013D034 31 9 25 to 29 years PCT013D035 31 9 30 to 34 years PCT013D036 | | 45 to 49 years | PCT013D015 | 31 | |
| 60 and 61 years PCT013D018 31 9 62 to 64 years PCT013D019 31 9 65 and 66 years PCT013D020 31 9 67 to 69 years PCT013D021 31 9 70 to 74 years PCT013D022 31 9 75 to 79 years PCT013D023 31 9 80 to 84 years PCT013D024 31 9 85 years and over PCT013D025 31 9 Female: PCT013D026 31 9 Under 5 years PCT013D027 31 9 5 to 9 years PCT013D027 31 9 10 to 14 years PCT013D028 31 9 115 to 17 years PCT013D029 31 9 18 and 19 years PCT013D030 31 9 18 and 19 years PCT013D031 31 9 20 years PCT013D031 31 9 21 years PCT013D032 31 9 22 to 24 years PCT013D034 31 9 25 to 29 years PCT013D035 31 9 30 to 34 years PCT013D035 31 9 | | | PCT013D016 | 31 | |
| 62 to 64 years PCT013D019 31 9 65 and 66 years PCT013D020 31 9 67 to 69 years PCT013D021 31 9 70 to 74 years PCT013D022 31 9 75 to 79 years PCT013D023 31 9 80 to 84 years PCT013D024 31 9 85 years and over PCT013D025 31 9 Female: PCT013D026 31 9 Under 5 years PCT013D027 31 9 5 to 9 years PCT013D028 31 9 10 to 14 years PCT013D029 31 9 15 to 17 years PCT013D030 31 9 18 and 19 years PCT013D031 31 9 20 years PCT013D032 31 9 21 years PCT013D033 31 9 25 to 29 years PCT013D035 31 9 30 to 34 years PCT013D036 31 9 | | · | PCT013D017 | 31 | |
| 65 and 66 years PCT013D020 31 9 67 to 69 years PCT013D021 31 9 70 to 74 years PCT013D022 31 9 75 to 79 years PCT013D023 31 9 80 to 84 years PCT013D024 31 9 85 years and over PCT013D025 31 9 Female: PCT013D026 31 9 Under 5 years PCT013D027 31 9 5 to 9 years PCT013D028 31 9 10 to 14 years PCT013D029 31 9 15 to 17 years PCT013D030 31 9 18 and 19 years PCT013D031 31 9 20 years PCT013D032 31 9 21 years PCT013D033 31 9 25 to 29 years PCT013D035 31 9 30 to 34 years PCT013D036 31 9 | | | PCT013D018 | 31 | 9 |
| 67 to 69 years PCT013D021 31 9 70 to 74 years PCT013D022 31 9 75 to 79 years PCT013D023 31 9 80 to 84 years PCT013D024 31 9 85 years and over PCT013D025 31 9 Female: PCT013D026 31 9 Under 5 years PCT013D027 31 9 5 to 9 years PCT013D028 31 9 10 to 14 years PCT013D029 31 9 15 to 17 years PCT013D030 31 9 18 and 19 years PCT013D031 31 9 20 years PCT013D032 31 9 21 years PCT013D033 31 9 22 to 24 years PCT013D034 31 9 25 to 29 years PCT013D035 31 9 30 to 34 years PCT013D036 31 9 | | · | | 31 | |
| 70 to 74 years PCT013D022 31 9 75 to 79 years PCT013D023 31 9 80 to 84 years PCT013D024 31 9 85 years and over PCT013D025 31 9 Female: PCT013D026 31 9 Under 5 years PCT013D027 31 9 5 to 9 years PCT013D028 31 9 10 to 14 years PCT013D029 31 9 15 to 17 years PCT013D030 31 9 18 and 19 years PCT013D031 31 9 20 years PCT013D032 31 9 21 years PCT013D033 31 9 22 to 24 years PCT013D034 31 9 25 to 29 years PCT013D035 31 9 30 to 34 years PCT013D036 31 9 | | · | PCT013D020 | | |
| 75 to 79 years PCT013D023 31 9 80 to 84 years PCT013D024 31 9 85 years and over PCT013D025 31 9 Female: PCT013D026 31 9 Under 5 years PCT013D027 31 9 5 to 9 years PCT013D028 31 9 10 to 14 years PCT013D029 31 9 15 to 17 years PCT013D030 31 9 18 and 19 years PCT013D031 31 9 20 years PCT013D032 31 9 21 years PCT013D033 31 9 22 to 24 years PCT013D034 31 9 25 to 29 years PCT013D035 31 9 30 to 34 years PCT013D036 31 9 | | · | | | |
| 80 to 84 years PCT013D024 31 9 85 years and over PCT013D025 31 9 Female: PCT013D026 31 9 Under 5 years PCT013D027 31 9 5 to 9 years PCT013D028 31 9 10 to 14 years PCT013D029 31 9 15 to 17 years PCT013D030 31 9 18 and 19 years PCT013D031 31 9 20 years PCT013D032 31 9 21 years PCT013D033 31 9 22 to 24 years PCT013D034 31 9 25 to 29 years PCT013D035 31 9 30 to 34 years PCT013D036 31 9 | | · | | | |
| 85 years and over PCT013D025 31 9 Female: PCT013D026 31 9 Under 5 years PCT013D027 31 9 5 to 9 years PCT013D028 31 9 10 to 14 years PCT013D029 31 9 15 to 17 years PCT013D030 31 9 18 and 19 years PCT013D031 31 9 20 years PCT013D032 31 9 21 years PCT013D033 31 9 22 to 24 years PCT013D034 31 9 25 to 29 years PCT013D035 31 9 30 to 34 years PCT013D036 31 9 | | | | | |
| Female: PCT013D026 31 9 Under 5 years PCT013D027 31 9 5 to 9 years PCT013D028 31 9 10 to 14 years PCT013D029 31 9 15 to 17 years PCT013D030 31 9 18 and 19 years PCT013D031 31 9 20 years PCT013D032 31 9 21 years PCT013D033 31 9 22 to 24 years PCT013D034 31 9 25 to 29 years PCT013D035 31 9 30 to 34 years PCT013D036 31 9 | | · | | | |
| Under 5 years PCT013D027 31 9 5 to 9 years PCT013D028 31 9 10 to 14 years PCT013D029 31 9 15 to 17 years PCT013D030 31 9 18 and 19 years PCT013D031 31 9 20 years PCT013D032 31 9 21 years PCT013D033 31 9 22 to 24 years PCT013D034 31 9 25 to 29 years PCT013D035 31 9 30 to 34 years PCT013D036 31 9 | | | | | |
| 5 to 9 years PCT013D028 31 9 10 to 14 years PCT013D029 31 9 15 to 17 years PCT013D030 31 9 18 and 19 years PCT013D031 31 9 20 years PCT013D032 31 9 21 years PCT013D033 31 9 22 to 24 years PCT013D034 31 9 25 to 29 years PCT013D035 31 9 30 to 34 years PCT013D036 31 9 | | | | | |
| 10 to 14 years PCT013D029 31 9 15 to 17 years PCT013D030 31 9 18 and 19 years PCT013D031 31 9 20 years PCT013D032 31 9 21 years PCT013D033 31 9 22 to 24 years PCT013D034 31 9 25 to 29 years PCT013D035 31 9 30 to 34 years PCT013D036 31 9 | | | | | |
| 15 to 17 years PCT013D030 31 9 18 and 19 years PCT013D031 31 9 20 years PCT013D032 31 9 21 years PCT013D033 31 9 22 to 24 years PCT013D034 31 9 25 to 29 years PCT013D035 31 9 30 to 34 years PCT013D036 31 9 | | | | | |
| 18 and 19 years PCT013D031 31 9 20 years PCT013D032 31 9 21 years PCT013D033 31 9 22 to 24 years PCT013D034 31 9 25 to 29 years PCT013D035 31 9 30 to 34 years PCT013D036 31 9 | | | | | |
| 20 years PCT013D032 31 9 21 years PCT013D033 31 9 22 to 24 years PCT013D034 31 9 25 to 29 years PCT013D035 31 9 30 to 34 years PCT013D036 31 9 | | | | | |
| 21 years PCT013D033 31 9 22 to 24 years PCT013D034 31 9 25 to 29 years PCT013D035 31 9 30 to 34 years PCT013D036 31 9 | | | | | |
| 22 to 24 years PCT013D034 31 9 25 to 29 years PCT013D035 31 9 30 to 34 years PCT013D036 31 9 | | | | | |
| 25 to 29 years PCT013D035 31 9 30 to 34 years PCT013D036 31 9 | | | | | |
| 30 to 34 years PCT013D036 31 9 | | | | | |
| , | | | | | |
| 35 to 39 years PCT013D037 31 9 | | | | | |
| | | 35 to 39 years | PC1013D037 | 31 | 9 |

7–202 Data Dictionary

| Table number | Table contents | Data dictionary reference name | Seg- ment | Max size |
|-----------------|---|---|--------------|-------------|
| PCT13D | . SEX BY AGE (ASIAN ALONE) [49]—Con. | | | |
| | Total—Con. | | | |
| | Female—Con. | | | |
| | 40 to 44 years | PCT013D038 | 31 | 9 |
| | 45 to 49 years | PCT013D039 | 31 | 9 |
| | 50 to 54 years | PCT013D040 | 31 | 9 |
| | 55 to 59 years | PCT013D041 | 31 | 9 |
| | 60 and 61 years | PCT013D042 | 31 | 9 |
| | 62 to 64 years | PCT013D043 | 31 | 9 |
| | 65 and 66 years | PCT013D044 | 31 | 9 |
| | 67 to 69 years | PCT013D045 | 31 | 9 |
| | 70 to 74 years | PCT013D046 | 31 | 9 |
| | 75 to 79 years | PCT013D047 | 31 | 9 |
| | 80 to 84 years | PCT013D048 | 31 | 9 |
| | 85 years and over | PCT013D049 | 31 | 9 |
| PCT13E. | SEX BY AGE (NATIVE HAWAIIAN AND OTHER PACIFIC | | | |
| | ISLANDER ALONE) [49] | | | |
| | Universe: People in households who are Native | | | |
| | Hawaiian and Other Pacific Islander alone | | | |
| | Total: | PCT013E001 | 31 | 9 |
| | Male: | PCT013E002 | 31 | 9 |
| | Under 5 years | PCT013E003 | 31 | 9 |
| | 5 to 9 years | PCT013E004 | 31 | 9 |
| | 10 to 14 years | PCT013E005 | 31 | 9 |
| | 15 to 17 years | PCT013E006 | 31 | 9 |
| | 18 and 19 years | PCT013E007 | 31 | 9 |
| | 20 years | PCT013E008 | 31 | 9 |
| | 21 years | PCT013E009 | 31 | 9 |
| | 22 to 24 years | PCT013E010 | 31 | 9 |
| | 25 to 29 years | PCT013E011 | 31 | 9 |
| | 30 to 34 years | PCT013E012 | 31 | 9 |
| | 35 to 39 years | PCT013E013 | 31 | 9 |
| | 40 to 44 years | PCT013E014 | 31 | 9 |
| | 45 to 49 years | PCT013E015 | 31 | 9 |
| | 50 to 54 years | PCT013E016 | 31 | 9 |
| | 55 to 59 years | PCT013E017 | 31 | 9 |
| | 60 and 61 years | PCT013E018 | 31 | 9 |
| | 62 to 64 years | PCT013E019 | 31 | 9 |
| | 65 and 66 years | PCT013E020 | 31 | 9 |
| | 67 to 69 years | PCT013E021 | 31 | 9 |
| | 70 to 74 years | PCT013E022 | 31 | 9 |
| | 75 to 79 years | PCT013E023 | 31 | 9 |
| | 80 to 84 years | PCT013E024 | 31 | 9 |
| | 85 years and over | PCT013E025 | 31 | 9 |
| | • | | | |

| | | Data | | |
|-----------|---|-------------------------|------|------|
| Table | | dictionary | | |
| number | Table contents | reference | Seg- | Max |
| | | name | ment | size |
| | | ı | | |
| PCT13E. | SEX BY AGE (NATIVE HAWAIIAN AND OTHER PACIFIC | | | |
| | ISLANDER ALONE) [49]—Con. Total—Con. | | | |
| | Female: | PCT013E026 | 31 | 0 |
| | Under 5 years | PCT013E026 | 31 | 9 |
| | , | PCT013E027 | 31 | 9 |
| | 5 to 9 years | | | 9 |
| | 10 to 14 years | PCT013E029 | 31 | 9 |
| | 15 to 17 years | PCT013E030 | 31 | 9 |
| | 18 and 19 years | PCT013E031 | 31 | 9 |
| | 20 years | PCT013E032 | 31 | 9 |
| | 21 years | PCT013E033 | 31 | 9 |
| | 22 to 24 years | PCT013E034 | 31 | 9 |
| | 25 to 29 years | PCT013E035 | 31 | 9 |
| | 30 to 34 years | PCT013E036 | 31 | 9 |
| | 35 to 39 years | PCT013E037 | 31 | 9 |
| | 40 to 44 years | PCT013E038 | 31 | 9 |
| | 45 to 49 years | PCT013E039 | 31 | 9 |
| | 50 to 54 years | PCT013E040 | 31 | 9 |
| | 55 to 59 years | PCT013E041 | 31 | 9 |
| | 60 and 61 years | PCT013E042 | 31 | 9 |
| | 62 to 64 years | PCT013E043 | 31 | 9 |
| | 65 and 66 years | PCT013E044 | 31 | 9 |
| | 67 to 69 years | PCT013E045 | 31 | 9 |
| | 70 to 74 years | PCT013E046 | 31 | 9 |
| | 75 to 79 years | PCT013E047 | 31 | 9 |
| | 80 to 84 years | PCT013E048 | 31 | 9 |
| | 85 years and over | PCT013E049 | 31 | 9 |
| File 32 | File Linking Fields (comma delimited) | | | |
| | | Data | | |
| | Field name | dictionary reference | MAX | Data |
| | | name | size | type |
| File Ider | ntification | FILEID | 6 | A/N |
| | J.SAbbreviation (USPS) | STUSAB | 2 | A |
| • | eristic Iteration | CHARITER | 3 | A/N |
| | teristic Iteration File Sequence Number | CIFSN | 2 | A/N |
| | Record Number | LOGRECNO | 7 | N |
| | | | | |
| PCT13F. | SEX BY AGE (SOME OTHER RACE ALONE) [49] | | | |
| | Universe: People in households who are Some other | | | |
| | race alone | DCT012500: | 2.2 | _ |
| | Total: | PCT013F001 | 32 | 9 |
| | Male: | PCT013F002 | 32 | 9 |
| | Under 5 years | PCT013F003 | 32 | 9 |
| | 5 to 9 years | PCT013F004 | 32 | 9 |
| | 10 to 14 years | PCT013F005 | 32 | 9 |
| | 15 to 17 years | PCT013F006 | 32 | 9 |
| | | | | |

7–204 Data Dictionary

| PCT13F. SEX BY AGE (SOME OTHER RACE ALONE) [49]—Con. Total—Con. Male—Con. 18 and 19 years 20 years 21 years 22 to 24 years 25 to 29 years 30 to 34 years 40 to 44 years 45 to 49 years 50 to 54 years 50 to 54 years 60 and 61 years 62 to 64 years 63 to 69 years 65 and 66 years 66 to 69 years PCT013F022 PCT013F019 66 and 66 years PCT013F019 67 to 69 years PCT013F020 PCT013F020 PCT013F020 | 32 9 9 9 9 9 9 9 9 9 9 9 9 9 9 9 9 9 9 9 |
|--|--|
| Total—Con. Male—Con. 18 and 19 years PCT013F007 20 years PCT013F008 21 years PCT013F009 22 to 24 years PCT013F010 25 to 29 years PCT013F011 30 to 34 years PCT013F012 35 to 39 years PCT013F013 40 to 44 years PCT013F014 45 to 49 years PCT013F015 50 to 54 years PCT013F016 55 to 59 years PCT013F016 55 to 59 years PCT013F017 60 and 61 years PCT013F018 62 to 64 years PCT013F019 65 and 66 years PCT013F020 67 to 69 years PCT013F021 70 to 74 years PCT013F022 | 32 9 9 9 9 9 9 9 9 9 9 9 9 9 9 9 9 9 9 9 |
| Total—Con. Male—Con. 18 and 19 years PCT013F007 20 years PCT013F008 21 years PCT013F009 22 to 24 years PCT013F010 25 to 29 years PCT013F011 30 to 34 years PCT013F012 35 to 39 years PCT013F013 40 to 44 years PCT013F014 45 to 49 years PCT013F015 50 to 54 years PCT013F016 55 to 59 years PCT013F016 65 to 59 years PCT013F017 60 and 61 years PCT013F018 62 to 64 years PCT013F019 65 and 66 years PCT013F020 67 to 69 years PCT013F021 70 to 74 years PCT013F022 | 32 9 9 9 9 9 9 9 9 9 9 9 9 9 9 9 9 9 9 9 |
| Male—Con. 18 and 19 years PCT013F007 20 years PCT013F008 21 years PCT013F009 22 to 24 years PCT013F010 25 to 29 years PCT013F011 30 to 34 years PCT013F012 35 to 39 years PCT013F013 40 to 44 years PCT013F014 45 to 49 years PCT013F015 50 to 54 years PCT013F016 55 to 59 years PCT013F017 60 and 61 years PCT013F018 62 to 64 years PCT013F019 65 and 66 years PCT013F020 67 to 69 years PCT013F021 70 to 74 years PCT013F022 | 32 9 9 9 9 9 9 9 9 9 9 9 9 9 9 9 9 9 9 9 |
| 18 and 19 years PCT013F007 20 years PCT013F008 21 years PCT013F009 22 to 24 years PCT013F010 25 to 29 years PCT013F011 30 to 34 years PCT013F012 35 to 39 years PCT013F013 40 to 44 years PCT013F014 45 to 49 years PCT013F015 50 to 54 years PCT013F016 55 to 59 years PCT013F017 60 and 61 years PCT013F018 62 to 64 years PCT013F019 65 and 66 years PCT013F020 67 to 69 years PCT013F021 70 to 74 years PCT013F022 | 32 9 9 9 9 9 9 9 9 9 9 9 9 9 9 9 9 9 9 9 |
| 20 years PCT013F008 21 years PCT013F009 22 to 24 years PCT013F010 25 to 29 years PCT013F011 30 to 34 years PCT013F012 35 to 39 years PCT013F013 40 to 44 years PCT013F014 45 to 49 years PCT013F015 50 to 54 years PCT013F016 55 to 59 years PCT013F017 60 and 61 years PCT013F018 62 to 64 years PCT013F019 65 and 66 years PCT013F020 67 to 69 years PCT013F021 70 to 74 years PCT013F022 | 32 9 9 9 9 9 9 9 9 9 9 9 9 9 9 9 9 9 9 9 |
| 21 years PCT013F009 22 to 24 years PCT013F010 25 to 29 years PCT013F011 30 to 34 years PCT013F012 35 to 39 years PCT013F013 40 to 44 years PCT013F014 45 to 49 years PCT013F015 50 to 54 years PCT013F016 55 to 59 years PCT013F017 60 and 61 years PCT013F018 62 to 64 years PCT013F019 65 and 66 years PCT013F020 67 to 69 years PCT013F021 70 to 74 years PCT013F022 | 32 9 9 9 9 9 9 9 9 9 9 9 9 9 9 9 9 9 9 9 |
| 22 to 24 years PCT013F010 25 to 29 years PCT013F011 30 to 34 years PCT013F012 35 to 39 years PCT013F013 40 to 44 years PCT013F014 45 to 49 years PCT013F015 50 to 54 years PCT013F016 55 to 59 years PCT013F017 60 and 61 years PCT013F018 62 to 64 years PCT013F019 65 and 66 years PCT013F020 67 to 69 years PCT013F021 70 to 74 years PCT013F022 | 32 9 9 9 9 9 9 9 9 9 9 9 9 9 9 9 9 9 9 9 |
| 25 to 29 years | 32 9 32 9 32 9 32 9 32 9 32 9 32 9 32 9 |
| 30 to 34 years PCT013F012 35 to 39 years PCT013F013 40 to 44 years PCT013F014 45 to 49 years PCT013F015 50 to 54 years PCT013F016 55 to 59 years PCT013F017 60 and 61 years PCT013F018 62 to 64 years PCT013F019 65 and 66 years PCT013F020 67 to 69 years PCT013F021 70 to 74 years PCT013F022 | 32 9 32 9 32 9 32 9 32 9 32 9 32 9 32 9 |
| 35 to 39 years PCT013F013 40 to 44 years PCT013F014 45 to 49 years PCT013F015 50 to 54 years PCT013F016 55 to 59 years PCT013F017 60 and 61 years PCT013F018 62 to 64 years PCT013F019 65 and 66 years PCT013F020 67 to 69 years PCT013F021 70 to 74 years PCT013F022 | 32 9 32 9 32 9 32 9 32 9 32 9 32 9 32 9 |
| 40 to 44 years PCT013F014 45 to 49 years PCT013F015 50 to 54 years PCT013F016 55 to 59 years PCT013F017 60 and 61 years PCT013F018 62 to 64 years PCT013F019 65 and 66 years PCT013F020 67 to 69 years PCT013F021 70 to 74 years PCT013F022 | 32 9 32 9 32 9 32 9 32 9 32 9 32 9 |
| 50 to 54 years PCT013F016 55 to 59 years PCT013F017 60 and 61 years PCT013F018 62 to 64 years PCT013F019 65 and 66 years PCT013F020 67 to 69 years PCT013F021 70 to 74 years PCT013F022 | 32 9 32 9 32 9 32 9 32 9 32 9 |
| 55 to 59 years PCT013F017 60 and 61 years PCT013F018 62 to 64 years PCT013F019 65 and 66 years PCT013F020 67 to 69 years PCT013F021 70 to 74 years PCT013F022 | 32 9 32 9 32 9 32 9 32 9 |
| 60 and 61 years PCT013F018 62 to 64 years PCT013F019 65 and 66 years PCT013F020 67 to 69 years PCT013F021 70 to 74 years PCT013F022 | 32 9 32 9 32 9 32 9 |
| 62 to 64 years PCT013F019 65 and 66 years PCT013F020 67 to 69 years PCT013F021 70 to 74 years PCT013F022 | 32 9 32 9 32 9 |
| 65 and 66 years PCT013F020 67 to 69 years PCT013F021 70 to 74 years PCT013F022 | 32 <u>9</u> 32 <u>9</u> |
| 67 to 69 years PCT013F021 70 to 74 years PCT013F022 | 32 9 |
| 70 to 74 years PCT013F022 | |
| , | 32 |
| 7F to 70 years DCT012F022 | |
| · | 32 9 |
| • | 32 9 |
| • | 32 9 |
| | 32 9 |
| , | 32 9 |
| • | 32 9 |
| • | 32 9 |
| • | 32 9 |
| , | 32 9 |
| , | 32 9 |
| , | 32 9 32 9 |
| | 32 9 |
| | 32 9 |
| | 32 9 |
| • | 32 9 |
| | 32 9 |
| | 32 9 |
| | 32 9 |
| | 32 9 |
| | 32 9 |
| | 32 9 |
| | 32 9 |
| | 32 9 |
| | 32 9 |
| | 32 9 |
| | 32 |

| Univel races Total: Male Ui 5 | Y AGE (TWO OR MORE RACES) [49 rse: People in households who are Tw | | | |
|--|---|--------------------------|----------|--------|
| races Total: Male Ui 5 | - | o or more | | |
| Total: Male Ui 5 | | | | |
| Male Ui 5 1 (| | | | |
| Uı 5 1 (| | PCT013G001 | 32 | 9 |
| 5 10 | | PCT013G002 | 32 | 9 |
| 10 | nder 5 years | PCT013G003 | 32 | 9 |
| | to 9 years | PCT013G004 | 32 | 9 |
| 15 | to 14 years | PCT013G005 | 32 | 9 |
| <u> </u> | to 17 years | PCT013G006 | 32 | 9 |
| | 3 and 19 years | PCT013G007 | 32 | 9 |
| |) years | PCT013G008 | 32 | 9 |
| | years | PCT013G009 | 32 | 9 |
| | 2 to 24 years | PCT013G010 | 32 | 9 |
| | to 29 years | PCT013G011 | 32 | 9 |
| | to 34 years | PCT013G012 | 32 | 9 |
| | to 39 years | PCT013G013 | 32 | 9 |
| | to 44 years | PCT013G014 | 32 | 9 |
| | 5 to 49 years | PCT013G015 | 32 | 9 |
| | to 54 years | PCT013G016 | 32 | 9 |
| | to 59 years | PCT013G017 | 32 | 9 |
| | and 61 years | PCT013G018 | 32 | 9 |
| | to 64 years | PCT013G019 | 32 | 9 |
| | and 66 years | PCT013G020 | 32 | 9 |
| | 7 to 69 years | PCT013G021 | 32 | 9 |
| | to 74 years | PCT013G022 | 32 | 9 |
| | 5 to 79 years | PCT013G023 | 32 | 9 |
| | to 84 years | PCT013G024 | 32 | 9 |
| | years and over | PCT013G025 | 32 | 9 |
| Fem | | PCT013G026 | 32 | 9 |
| | nder 5 years | PCT013G027 | 32 | 9 |
| | to 9 years | PCT013G028 | 32 | 9 |
| | to 14 years | PCT013G029 PCT013G030 | 32 | 9 |
| | 5 to 17 years 3 and 19 years | PCT013G030 | 32 32 | 9 9 |
| |) years | PCT013G031 | 32 | 9 |
| | years | PCT013G032 | 32 | 9 |
| | to 24 years | PCT013G033 | 32 | 9 |
| | to 24 years 5 to 29 years | PCT013G034 | 32 | 9 |
| | to 34 years | PCT013G035 | 32 | 9 |
| | to 34 years | PCT013G037 | 32 | 9 |
| | to 33 years to 44 years | PCT013G037 | 32 | 9 |
| | to 49 years | PCT013G039 | 32 | 9 |
| | to 54 years | PCT013G049 | 32 | 9 |
| | to 54 years | PCT013G040 | 32 | 9 |
| | and 61 years | PCT013G041 | 32 | 9 |
| | to 64 years | PCT013G042 | 32 | 9 |
| | 5 and 66 years | PCT013G043 | 32 | 9 |
| | 7 to 69 years | PCT013G044 | 32 | 9 |
| | to 74 years | PCT013G045 | 32 | 9 |

7–206 Data Dictionary

| · | | | | |
|-----------------|---|---|--------------|-------------|
| Table number | Table contents | Data dictionary reference name | Seg- ment | Max size |
| PCT13C | . SEX BY AGE (TWO OR MORE RACES) [49]—Con. | | | |
| PCTTSG | Total—Con. | | | |
| | Female—Con. | | | |
| | 75 to 79 years | PCT013G047 | 32 | 9 |
| | 80 to 84 years | PCT013G048 | 32 | 9 |
| | 85 years and over | PCT013G049 | 32 | 9 |
| DCT13U | SEV DV ACE (HISDANIC OD LATINO) [40] | | | |
| PCTT3H | . SEX BY AGE (HISPANIC OR LATINO) [49] | | | |
| | Universe: People in households who are Hispanic or Latino | | | |
| | Total: | PCT013H001 | 32 | 9 |
| | Male: | PCT013H002 | 32 | 9 |
| | Under 5 years | PCT013H003 | 32 | 9 |
| | 5 to 9 years | PCT013H004 | 32 | 9 |
| | 10 to 14 years | PCT013H005 | 32 | 9 |
| | 15 to 17 years | PCT013H006 | 32 | 9 |
| | 18 and 19 years | PCT013H007 | 32 | 9 |
| | 20 years | PCT013H008 | 32 | 9 |
| | 21 years | PCT013H009 | 32 | 9 |
| | 22 to 24 years | PCT013H010 | 32 | 9 |
| | 25 to 29 years | PCT013H011 | 32 | 9 |
| | 30 to 34 years | PCT013H012 | 32 | 9 |
| | 35 to 39 years | PCT013H013 | 32 | 9 |
| | 40 to 44 years | PCT013H014 | 32 | 9 |
| | 45 to 49 years | PCT013H015 | 32 | 9 |
| | 50 to 54 years | PCT013H016 | 32 | 9 |
| | 55 to 59 years | PCT013H017 | 32 | 9 |
| | 60 and 61 years | PCT013H018 | 32 | 9 |
| | 62 to 64 years | PCT013H019 | 32 | 9 |
| | 65 and 66 years | PCT013H020 | 32 | 9 |
| | 67 to 69 years | PCT013H021 | 32 | 9 |
| | 70 to 74 years | PCT013H022 | 32 | 9 |
| | 75 to 79 years | PCT013H023 | 32 | 9 |
| | 80 to 84 years | PCT013H024 | 32 | 9 |
| | 85 years and over | PCT013H025 | 32 | 9 |
| | Female: | PCT013H026 | 32 | 9 |
| | Under 5 years | PCT013H027 | 32 | 9 |
| | 5 to 9 years | PCT013H028 | 32 | 9 |
| | 10 to 14 years | PCT013H029 | 32 | 9 |
| | 15 to 17 years | PCT013H030 | 32 | 9 |
| | 18 and 19 years | PCT013H031 | 32 | 9 |
| | 20 years | PCT013H032 | 32 32 | 9 |
| | 21 years 22 to 24 years | PCT013H033 PCT013H034 | 32 32 | 9 |
| | 25 to 29 years | PCT013H034 | 32 | 9 |
| | 30 to 34 years | PCT013H035 | 32 | 9 |
| | JO TO JT YEARS | 1 0101311030 | 32 | Э |

| Table number | Table contents | Data dictionary reference name | Seg- ment | Max size |
|-----------------|--|---|--------------|-------------|
| PCT13H | . SEX BY AGE (HISPANIC OR LATINO) [49]—Con. | | | |
| | Total—Con. | | | |
| | Female—Con. | DCT012U027 | 22 | 0 |
| | 35 to 39 years | PCT013H037 | 32 32 | 9 |
| | 40 to 44 years 45 to 49 years | PCT013H038 PCT013H039 | 32 | 9 |
| | 50 to 54 years | PCT013H039 | 32 | 9 |
| | 55 to 59 years | PCT013H041 | 32 | 9 |
| | 60 and 61 years | PCT013H042 | 32 | 9 |
| | 62 to 64 years | PCT013H043 | 32 | 9 |
| | 65 and 66 years | PCT013H044 | 32 | 9 |
| | 67 to 69 years | PCT013H045 | 32 | 9 |
| | 70 to 74 years | PCT013H046 | 32 | 9 |
| | 75 to 79 years | PCT013H047 | 32 | 9 |
| | 80 to 84 years | PCT013H048 | 32 | 9 |
| | 85 years and over | PCT013H049 | 32 | 9 |
| PCT13I. | SEX BY AGE (WHITE ALONE, NOT HISPANIC OR LATINO) [49] Universe: People in households who are White alone, not Hispanic or Latino | | | |
| | Total: | PCT013I001 | 32 | 9 |
| | Male: | PCT013I002 | 32 | 9 |
| | Under 5 years | PCT013I003 | 32 | 9 |
| | 5 to 9 years | PCT013I004 | 32 | 9 |
| | 10 to 14 years | PCT013I005 | 32 | 9 |
| | 15 to 17 years | PCT013I006 | 32 | 9 |
| | 18 and 19 years | PCT013I007 | 32 | 9 |
| | 20 years | PCT013I008 | 32 | 9 |
| | 21 years | PCT013I009 | 32 | 9 |
| | 22 to 24 years | PCT013I010 | 32 | 9 |
| | 25 to 29 years | PCT013I011 | 32 | 9 |
| | 30 to 34 years | PCT013I012 | 32 | 9 |
| | 35 to 39 years | PCT013I013 | 32 | 9 |
| | 40 to 44 years 45 to 49 years | PCT013I014 PCT013I015 | 32 32 | 9 9 |
| | 50 to 54 years | PCT013I015 | 32 | 9 |
| | 55 to 59 years | PCT013I017 | 32 | 9 |
| | 60 and 61 years | PCT013I017 | 32 | 9 |
| | 62 to 64 years | PCT013I019 | 32 | 9 |
| | 65 and 66 years | PCT013I020 | 32 | 9 |
| | 67 to 69 years | PCT013I021 | 32 | 9 |
| | 70 to 74 years | PCT013I022 | 32 | 9 |
| | 75 to 79 years | PCT013I023 | 32 | 9 |
| | 80 to 84 years | PCT013I024 | 32 | 9 |
| | 85 years and over | PCT013I025 | 32 | 9 |
| | | | | |

7–208 Data Dictionary

| Table number | Table contents | Data dictionary reference | Seg- | Max |
|-----------------|---|---------------------------------|------|------|
| | | name | ment | size |
| PCT13I. | SEX BY AGE (WHITE ALONE, NOT HISPANIC OR LATINO) [49]—Con. Total—Con. | | | |
| | Female: | PCT013I026 | 32 | 9 |
| | Under 5 years | PCT013I027 | 32 | 9 |
| | 5 to 9 years | PCT013I028 | 32 | 9 |
| | 10 to 14 years | PCT013I029 | 32 | 9 |
| | 15 to 17 years | PCT013I030 | 32 | 9 |
| | 18 and 19 years | PCT013I031 | 32 | 9 |
| | 20 years | PCT013I032 | 32 | 9 |
| | 21 years | PCT013I033 | 32 | 9 |
| | 22 to 24 years | PCT013I034 | 32 | 9 |
| | 25 to 29 years | PCT013I035 | 32 | 9 |
| | 30 to 34 years | PCT013I036 | 32 | 9 |
| | 35 to 39 years | PCT013I037 | 32 | 9 |
| | 40 to 44 years | PCT013I038 | 32 | 9 |
| | 45 to 49 years | PCT013I039 | 32 | 9 |
| | 50 to 54 years | PCT013I040 | 32 | 9 |
| | 55 to 59 years | PCT013I041 | 32 | 9 |
| | 60 and 61 years | PCT013I042 | 32 | 9 |
| | 62 to 64 years | PCT013I043 | 32 | 9 |
| | 65 and 66 years | PCT013I044 | 32 | 9 |
| | 67 to 69 years | PCT013I045 | 32 | 9 |
| | 70 to 74 years | PCT013I046 | 32 | 9 |
| | 75 to 79 years | PCT013I047 | 32 | 9 |
| | 80 to 84 years | PCT013I048 | 32 | 9 |
| | 85 years and over | PCT013I049 | 32 | 9 |
| PCT15A | . NONRELATIVES BY HOUSEHOLD TYPE (WHITE ALONE) [13] | | | |
| | Universe: Nonrelatives who are White alone | | | |
| | Total: | PCT015A001 | 32 | 9 |
| | In family households: | PCT015A002 | 32 | 9 |
| | Roomer or boarder | PCT015A003 | 32 | 9 |
| | Housemate or roommate | PCT015A004 | 32 | 9 |
| | Unmarried partner | PCT015A005 | 32 | 9 |
| | Foster child | PCT015A006 | 32 | 9 |
| | Other nonrelatives | PCT015A007 | 32 | 9 |
| | In nonfamily households: | PCT015A008 | 32 | 9 |
| | Roomer or boarder | PCT015A009 | 32 | 9 |
| | Housemate or roommate | PCT015A010 | 32 | 9 |
| | Unmarried partner | PCT015A011 | 32 | 9 |
| | Foster child | PCT015A012 | 32 | 9 |
| | Other nonrelatives | PCT015A013 | 32 | 9 |
| | | | | |

| | | Data | | |
|-----------|--|---------------------------------|-------------|--------------|
| Table | | dictionary | | |
| number | Table contents | reference | Seg- | Max |
| | | name | ment | size |
| PCT15B | NONRELATIVES BY HOUSEHOLD TYPE (BLACK OR AFRICAN AMERICAN ALONE) [13] Universe: Nonrelatives who are Black or African | | | |
| | American alone | | | |
| | Total: | PCT015B001 | 32 | 9 |
| | In family households: | PCT015B002 | 32 | 9 |
| | Roomer or boarder | PCT015B003 | 32 | 9 |
| | Housemate or roommate | PCT015B004 | 32 | 9 |
| | Unmarried partner | PCT015B005 | 32 | 9 |
| | Foster child | PCT015B006 | 32 | 9 |
| | Other nonrelatives | PCT015B007 | 32 | 9 |
| | In nonfamily households: | PCT015B008 | 32 | 9 |
| | Roomer or boarder | PCT015B009 | 32 | 9 |
| | Housemate or roommate | PCT015B010 | 32 | 9 |
| | Unmarried partner | PCT015B011 | 32 | 9 |
| | Foster child | PCT015B012 | 32 | 9 |
| | Other nonrelatives | PCT015B013 | 32 | 9 |
| | CAN INDIAN AND ALASKA NATIVE ALONE) [13] Universe: Nonrelatives who are American Indian and Alaska Native alone Total: | | 32 | 9 |
| | In family households: | PCT015C002 | 32 | 9 |
| | Roomer or boarder | PCT015C003 | 32 | 9 |
| | Housemate or roommate | PCT015C004 | 32 | 9 |
| | Unmarried partner | PCT015C005 | 32 | 9 |
| | Foster child | PCT015C006 | 32 | 9 |
| | Other nonrelatives | PCT015C007 | 32 | 9 |
| | In nonfamily households: | PCT015C008 | 32 | 9 |
| | Roomer or boarder | PCT015C009 | 32 | 9 |
| | Housemate or roommate | PCT015C010 | 32 | 9 |
| | Unmarried partner | PCT015C011 | 32 | 9 |
| | Foster child | PCT015C012 | 32 | 9 |
| | Other nonrelatives | PCT015C013 | 32 | 9 |
| File 33 | File Linking Fields (comma delimited) | | | |
| | | Data | | |
| | Field name | dictionary reference name | MAX size | Data type |
| File Ider | ntification | FILEID | 6 | A/N |
| State/U. | SAbbreviation (USPS) | STUSAB | 2 | Α |
| | eristic Iteration | CHARITER | 3 | A/N |
| | teristic Iteration File Sequence Number | CIFSN | 2 | A/N |
| Logical | Record Number | LOGRECNO | 7 | N |

7–210 Data Dictionary

| Table number | Table contents | Data dictionary reference name | Seg- ment | Max size |
|-----------------|--|--|--|-----------------------|
| PCT15D | . NONRELATIVES BY HOUSEHOLD TYPE (ASIAN ALONE) | | | |
| | [13] Universe: Nonrelatives who are Asian alone | | | |
| | Total: | PCT015D001 | 33 | 9 |
| | In family households: | PCT015D002 | 33 | 9 |
| | Roomer or boarder | PCT015D003 | 33 | 9 |
| | Housemate or roommate | PCT015D004 | 33 | 9 |
| | Unmarried partner | PCT015D005 | 33 | 9 |
| | Foster child | PCT015D006 | 33 | 9 |
| | Other nonrelatives | PCT015D007 | 33 | 9 |
| | In nonfamily households: Roomer or boarder | PCT015D008 PCT015D009 | 33 33 | 9 |
| | Housemate or roommate | PCT015D009 | 33 | 9 9 |
| | Unmarried partner | PCT015D010 | 33 | 9 |
| | Foster child | PCT015D011 | 33 | 9 |
| | Other nonrelatives | PCT015D013 | 33 | 9 |
| PCT15E. | HAWAIIAN AND OTHER PACIFIC ISLANDER ALONE) [13] Universe: Nonrelatives who are Native Hawaiian and Other Pacific Islander alone Total: In family households: Roomer or boarder Housemate or roommate Unmarried partner Foster child Other nonrelatives In nonfamily households: Roomer or boarder Housemate or roommate Unmarried partner | PCT015E001 PCT015E002 PCT015E003 PCT015E004 PCT015E006 PCT015E007 PCT015E008 PCT015E009 PCT015E010 PCT015E011 | 33 33 33 33 33 33 33 33 | 9 9 9 9 9 9 9 9 9 9 |
| | Foster child Other nonrelatives | PCT015E012 PCT015E013 | 33 33 | 9 9 |
| PCT15F. | NONRELATIVES BY HOUSEHOLD TYPE (SOME OTHER RACE ALONE) [13] Universe: Nonrelatives who are Some other race alone Total: In family households: Roomer or boarder Housemate or roommate Unmarried partner Foster child Other nonrelatives | PCT015F001 PCT015F002 PCT015F003 PCT015F004 PCT015F005 PCT015F006 PCT015F007 | 33 33 33 33 33 33 | 9 9 9 9 9 |

| | | Data | | |
|--------|---|------------|------|------|
| Table | T.1. | dictionary | | |
| number | Table contents | reference | Seg- | Max |
| | | name | ment | size |
| PCT15F | NONRELATIVES BY HOUSEHOLD TYPE (SOME OTHER | | | _ |
| | RACE ALONE) [13]—Con. | | | |
| | Total—Con. | | | |
| | In nonfamily households: | PCT015F008 | 33 | 9 |
| | Roomer or boarder | PCT015F009 | 33 | 9 |
| | Housemate or roommate | PCT015F010 | 33 | 9 |
| | Unmarried partner | PCT015F011 | 33 | 9 |
| | Foster child | PCT015F012 | 33 | 9 |
| | Other nonrelatives | PCT015F013 | 33 | 9 |
| PCT15G | . NONRELATIVES BY HOUSEHOLD TYPE (TWO OR | | | |
| 101130 | MORE RACES) [13] | | | |
| | Universe: Nonrelatives who are Two or more races | | | |
| | Total: | PCT015G001 | 33 | 9 |
| | In family households: | PCT015G002 | 33 | 9 |
| | Roomer or boarder | PCT015G003 | 33 | 9 |
| | Housemate or roommate | PCT015G004 | 33 | 9 |
| | Unmarried partner | PCT015G005 | 33 | 9 |
| | Foster child | PCT015G006 | 33 | 9 |
| | Other nonrelatives | PCT015G007 | 33 | 9 |
| | In nonfamily households: | PCT015G008 | 33 | 9 |
| | Roomer or boarder | PCT015G009 | 33 | 9 |
| | Housemate or roommate | PCT015G010 | 33 | 9 |
| | Unmarried partner | PCT015G011 | 33 | 9 |
| | Foster child | PCT015G012 | 33 | 9 |
| | Other nonrelatives | PCT015G013 | 33 | 9 |
| PCT15H | . NONRELATIVES BY HOUSEHOLD TYPE (HISPANIC | | | |
| | OR LATINO) [13] | | | |
| | Universe: Nonrelatives who are Hispanic or Latino | | | |
| | Total: | PCT015H001 | 33 | 9 |
| | In family households: | PCT015H002 | 33 | 9 |
| | Roomer or boarder | PCT015H003 | 33 | 9 |
| | Housemate or roommate | PCT015H004 | 33 | 9 |
| | Unmarried partner | PCT015H005 | 33 | 9 |
| | Foster child | PCT015H006 | 33 | 9 |
| | Other nonrelatives | PCT015H007 | 33 | 9 |
| | In nonfamily households: | PCT015H008 | 33 | 9 |
| | Roomer or boarder | PCT015H009 | 33 | 9 |
| | Housemate or roommate | PCT015H010 | 33 | 9 |
| | Unmarried partner | PCT015H011 | 33 | 9 |
| | Foster child | PCT015H012 | 33 | 9 |
| | Other nonrelatives | PCT015H013 | 33 | 9 |

7–212 Data Dictionary

| Table number | Table contents | Data dictionary reference name | Seg- ment | Max size |
|-----------------|---|--|--|-------------|
| DCT151 | NONRELATIVES BY HOUSEHOLD TYPE (WHITE ALONE | | | |
| PCTT31. | NOT HISPANIC OR LATINO) [13] | , | | |
| | Universe: Nonrelatives who are White alone, not | | | |
| | Hispanic or Latino | | | |
| | Total: | PCT015I001 | 33 | 9 |
| | In family households: | PCT015I001 | 33 | |
| | Roomer or boarder | PCT0151002 | 33 | |
| | Housemate or roommate | PCT0151003 | 33 | |
| | Unmarried partner | PCT0151004 PCT0151005 | 33 | |
| | Foster child | PCT0151005 | 33 | |
| | Other nonrelatives | PCT0151000 | 33 | |
| | In nonfamily households: | PCT0151007 | 33 | |
| | Roomer or boarder | PCT0151008 | 33 | |
| | Housemate or roommate | PCT0151009 | 33 | |
| | | | 33 | |
| | Unmarried partner Foster child | PCT015I011 PCT015I012 | 33 | |
| | Other nonrelatives | PCT015I012 | 33 | |
| | other homelatives | 1010131013 | 33 | |
| | Universe: Population in group quarters who are White | 7 | | |
| | Universe: Population in group quarters who are White alone | | | |
| | alone Total: | PCT017A001 | 33 | |
| | alone Total: Male: | PCT017A001 PCT017A002 | 33 | |
| | alone Total: Male: Under 18 years: | PCT017A001 PCT017A002 PCT017A003 | 33 33 | |
| | alone Total: Male: Under 18 years: Institutionalized population: | PCT017A001 PCT017A002 PCT017A003 PCT017A004 | 33 33 33 | |
| | alone Total: Male: Under 18 years: Institutionalized population: Correctional institutions | PCT017A001 PCT017A002 PCT017A003 PCT017A004 PCT017A005 | 33 33 33 33 | |
| | alone Total: Male: Under 18 years: Institutionalized population: Correctional institutions Nursing homes | PCT017A001 PCT017A002 PCT017A003 PCT017A004 PCT017A005 PCT017A006 | 33 33 33 | |
| | alone Total: Male: Under 18 years: Institutionalized population: Correctional institutions Nursing homes Hospitals/wards and hospices for chronically | PCT017A001 PCT017A002 PCT017A003 PCT017A004 PCT017A005 PCT017A006 | 33 33 33 33 33 | |
| | alone Total: Male: Under 18 years: Institutionalized population: Correctional institutions Nursing homes Hospitals/wards and hospices for chronically ill | PCT017A001 PCT017A002 PCT017A003 PCT017A004 PCT017A005 PCT017A006 | 33 33 33 33 33 33 | |
| | alone Total: Male: Under 18 years: Institutionalized population: Correctional institutions Nursing homes Hospitals/wards and hospices for chronically ill Mental (Psychiatric) hospitals or wards | PCT017A001 PCT017A002 PCT017A003 PCT017A004 PCT017A005 PCT017A006 | 33 33 33 33 33 33 | |
| | alone Total: Male: Under 18 years: Institutionalized population: Correctional institutions Nursing homes Hospitals/wards and hospices for chronically ill Mental (Psychiatric) hospitals or wards Juvenile institutions | PCT017A001 PCT017A002 PCT017A003 PCT017A004 PCT017A005 PCT017A006 PCT017A007 PCT017A008 PCT017A009 | 33 33 33 33 33 33 33 33 | |
| | alone Total: Male: Under 18 years: Institutionalized population: Correctional institutions Nursing homes Hospitals/wards and hospices for chronically ill Mental (Psychiatric) hospitals or wards Juvenile institutions Other institutions | PCT017A001 PCT017A002 PCT017A003 PCT017A004 PCT017A005 PCT017A006 PCT017A007 PCT017A008 PCT017A009 PCT017A010 | 33 33 33 33 33 33 33 33 | |
| | alone Total: Male: Under 18 years: Institutionalized population: Correctional institutions Nursing homes Hospitals/wards and hospices for chronically ill Mental (Psychiatric) hospitals or wards Juvenile institutions Other institutions Noninstitutionalized population: | PCT017A001 PCT017A002 PCT017A003 PCT017A004 PCT017A005 PCT017A006 PCT017A007 PCT017A008 PCT017A009 PCT017A010 PCT017A011 | 33 33 33 33 33 33 33 33 | |
| | alone Total: Male: Under 18 years: Institutionalized population: Correctional institutions Nursing homes Hospitals/wards and hospices for chronically ill Mental (Psychiatric) hospitals or wards Juvenile institutions Other institutions Noninstitutionalized population: College dormitories (includes college quarters | PCT017A001 PCT017A002 PCT017A003 PCT017A004 PCT017A005 PCT017A006 PCT017A007 PCT017A008 PCT017A009 PCT017A010 PCT017A011 | 33 33 33 33 33 33 33 33 33 | |
| | alone Total: Male: Under 18 years: Institutionalized population: Correctional institutions Nursing homes Hospitals/wards and hospices for chronically ill Mental (Psychiatric) hospitals or wards Juvenile institutions Other institutions Noninstitutionalized population: College dormitories (includes college quarters off campus) | PCT017A001 PCT017A002 PCT017A003 PCT017A004 PCT017A005 PCT017A006 PCT017A007 PCT017A008 PCT017A009 PCT017A010 PCT017A011 | 33 33 33 33 33 33 33 33 33 | |
| | alone Total: Male: Under 18 years: Institutionalized population: Correctional institutions Nursing homes Hospitals/wards and hospices for chronically ill Mental (Psychiatric) hospitals or wards Juvenile institutions Other institutions Noninstitutionalized population: College dormitories (includes college quarters off campus) Military quarters | PCT017A001 PCT017A002 PCT017A003 PCT017A004 PCT017A005 PCT017A006 PCT017A007 PCT017A008 PCT017A009 PCT017A010 PCT017A011 S PCT017A012 PCT017A013 | 33 33 33 33 33 33 33 33 33 33 | |
| | alone Total: Male: Under 18 years: Institutionalized population: Correctional institutions Nursing homes Hospitals/wards and hospices for chronically ill Mental (Psychiatric) hospitals or wards Juvenile institutions Other institutions Noninstitutionalized population: College dormitories (includes college quarters off campus) Military quarters Other noninstitutional group quarters | PCT017A001 PCT017A002 PCT017A003 PCT017A004 PCT017A005 PCT017A006 PCT017A007 PCT017A008 PCT017A009 PCT017A010 PCT017A011 PCT017A011 PCT017A012 PCT017A013 PCT017A014 | 33 33 33 33 33 33 33 33 33 33 | |
| | alone Total: Male: Under 18 years: Institutionalized population: Correctional institutions Nursing homes Hospitals/wards and hospices for chronically ill Mental (Psychiatric) hospitals or wards Juvenile institutions Other institutions Noninstitutionalized population: College dormitories (includes college quarters off campus) Military quarters Other noninstitutional group quarters 18 to 64 years: | PCT017A001 PCT017A002 PCT017A003 PCT017A004 PCT017A005 PCT017A006 PCT017A007 PCT017A008 PCT017A009 PCT017A010 PCT017A011 PCT017A011 PCT017A012 PCT017A013 PCT017A014 PCT017A015 | 33 33 33 33 33 33 33 33 33 33 33 33 | |
| | alone Total: Male: Under 18 years: Institutionalized population: Correctional institutions Nursing homes Hospitals/wards and hospices for chronically ill Mental (Psychiatric) hospitals or wards Juvenile institutions Other institutions Noninstitutionalized population: College dormitories (includes college quarters off campus) Military quarters Other noninstitutional group quarters 18 to 64 years: Institutionalized population: | PCT017A001 PCT017A002 PCT017A003 PCT017A004 PCT017A005 PCT017A006 PCT017A007 PCT017A008 PCT017A009 PCT017A010 PCT017A011 PCT017A011 PCT017A012 PCT017A013 PCT017A014 PCT017A015 PCT017A016 | 33 33 33 33 33 33 33 33 33 33 33 33 | |
| | alone Total: Male: Under 18 years: Institutionalized population: Correctional institutions Nursing homes Hospitals/wards and hospices for chronically ill Mental (Psychiatric) hospitals or wards Juvenile institutions Other institutions Noninstitutionalized population: College dormitories (includes college quarters off campus) Military quarters Other noninstitutional group quarters 18 to 64 years: Institutionalized population: Correctional institutions | PCT017A001 PCT017A002 PCT017A003 PCT017A004 PCT017A005 PCT017A006 PCT017A007 PCT017A008 PCT017A009 PCT017A010 PCT017A011 FCT017A011 PCT017A012 PCT017A013 PCT017A014 PCT017A015 PCT017A016 PCT017A017 | 33 33 33 33 33 33 33 33 33 33 33 33 33 | |
| | alone Total: Male: Under 18 years: Institutionalized population: Correctional institutions Nursing homes Hospitals/wards and hospices for chronically ill Mental (Psychiatric) hospitals or wards Juvenile institutions Other institutions Noninstitutionalized population: College dormitories (includes college quarters off campus) Military quarters Other noninstitutional group quarters 18 to 64 years: Institutionalized population: Correctional institutions Nursing homes | PCT017A001 PCT017A002 PCT017A003 PCT017A004 PCT017A005 PCT017A006 PCT017A007 PCT017A008 PCT017A009 PCT017A010 PCT017A011 S PCT017A012 PCT017A013 PCT017A014 PCT017A015 PCT017A016 PCT017A017 PCT017A018 | 33 33 33 33 33 33 33 33 33 33 33 33 | |
| | alone Total: Male: Under 18 years: Institutionalized population: Correctional institutions Nursing homes Hospitals/wards and hospices for chronically ill Mental (Psychiatric) hospitals or wards Juvenile institutions Other institutions Noninstitutionalized population: College dormitories (includes college quarters off campus) Military quarters Other noninstitutional group quarters 18 to 64 years: Institutionalized population: Correctional institutions Nursing homes Hospitals/wards and hospices for chronically | PCT017A001 PCT017A002 PCT017A003 PCT017A004 PCT017A005 PCT017A006 PCT017A007 PCT017A008 PCT017A009 PCT017A010 PCT017A011 PCT017A011 PCT017A012 PCT017A013 PCT017A014 PCT017A015 PCT017A016 PCT017A017 PCT017A018 | 33 33 33 33 33 33 33 33 33 33 33 33 33 | |
| | alone Total: Male: Under 18 years: Institutionalized population: Correctional institutions Nursing homes Hospitals/wards and hospices for chronically ill Mental (Psychiatric) hospitals or wards Juvenile institutions Other institutions Noninstitutionalized population: College dormitories (includes college quarters off campus) Military quarters Other noninstitutional group quarters 18 to 64 years: Institutionalized population: Correctional institutions Nursing homes Hospitals/wards and hospices for chronically ill | PCT017A001 PCT017A002 PCT017A003 PCT017A004 PCT017A005 PCT017A006 PCT017A007 PCT017A008 PCT017A009 PCT017A010 PCT017A011 S PCT017A012 PCT017A013 PCT017A014 PCT017A015 PCT017A016 PCT017A017 PCT017A018 | 33 33 33 33 33 33 33 33 33 33 33 33 33 | |
| | alone Total: Male: Under 18 years: Institutionalized population: Correctional institutions Nursing homes Hospitals/wards and hospices for chronically ill Mental (Psychiatric) hospitals or wards Juvenile institutions Other institutions Noninstitutionalized population: College dormitories (includes college quarters off campus) Military quarters Other noninstitutional group quarters 18 to 64 years: Institutionalized population: Correctional institutions Nursing homes Hospitals/wards and hospices for chronically ill Mental (Psychiatric) hospitals or wards | PCT017A001 PCT017A002 PCT017A003 PCT017A004 PCT017A005 PCT017A006 PCT017A007 PCT017A008 PCT017A010 PCT017A011 PCT017A011 PCT017A012 PCT017A013 PCT017A014 PCT017A015 PCT017A016 PCT017A016 PCT017A017 PCT017A018 PCT017A019 PCT017A019 | 33 33 33 33 33 33 33 33 33 33 33 33 33 | |
| | alone Total: Male: Under 18 years: Institutionalized population: Correctional institutions Nursing homes Hospitals/wards and hospices for chronically ill Mental (Psychiatric) hospitals or wards Juvenile institutions Other institutions Noninstitutionalized population: College dormitories (includes college quarters off campus) Military quarters Other noninstitutional group quarters 18 to 64 years: Institutionalized population: Correctional institutions Nursing homes Hospitals/wards and hospices for chronically ill | PCT017A001 PCT017A002 PCT017A003 PCT017A004 PCT017A005 PCT017A006 PCT017A007 PCT017A008 PCT017A009 PCT017A010 PCT017A011 S PCT017A012 PCT017A013 PCT017A014 PCT017A015 PCT017A016 PCT017A017 PCT017A018 | 33 33 33 33 33 33 33 33 33 33 33 33 33 | |

| Table | | Data dictionary | | |
|--------|---|--------------------------|--------------|-------------|
| number | Table contents | reference name | Seg- ment | Max size |
| PCT17A | GROUP QUARTERS POPULATION BY SEX BY AGE BY GROUP QUARTERS TYPE (WHITE ALONE) [75]—Con. Total—Con. Male—Con. | | | |
| | 18 to 64 years—Con. Noninstitutionalized population: | PCT017A023 | 33 | 9 |
| | College dormitories (includes college quarters | | | |
| | off campus) | PCT017A024 | 33 | 9 |
| | Military quarters | PCT017A025 | 33 | 9 |
| | Other noninstitutional group quarters | PCT017A026 | 33 | 9 |
| | 65 years and over: | PCT017A027 | 33 | 9 |
| | Institutionalized population: | PCT017A028 | 33 | 9 |
| | Correctional institutions | PCT017A029 | 33 | 9 |
| | Nursing homes | PCT017A030 | 33 | 9 |
| | Hospitals/wards and hospices for chronically | | | |
| | ill | PCT017A031 | 33 | 9 |
| | Mental (Psychiatric) hospitals or wards | PCT017A032 | 33 | 9 |
| | Juvenile institutions | PCT017A033 | 33 | 9 |
| | Other institutions | PCT017A034 | 33 | 9 |
| | Noninstitutionalized population: College dormitories (includes college quarters | PCT017A035 | 33 | 9 |
| | off campus) | PCT017A036 | 33 | 9 |
| | Military quarters | PCT017A037 | 33 | 9 |
| | Other noninstitutional group quarters | PCT017A038 | 33 | 9 |
| | Female: | PCT017A039 | 33 | 9 |
| | Under 18 years: | PCT017A040 | 33 | 9 |
| | Institutionalized population: | PCT017A041 | 33 | 9 |
| | Correctional institutions | PCT017A042 | 33 | 9 |
| | Nursing homes | PCT017A043 | 33 | 9 |
| | Hospitals/wards and hospices for chronically | DCT0174044 | 2.2 | 0 |
| | ill | PCT017A044 | 33 | 9 |
| | Mental (Psychiatric) hospitals or wards | PCT017A045 | 33 | 9 |
| | Juvenile institutions | PCT017A046 | 33 | 9 |
| | Other institutions Noninstitutionalized population: | PCT017A047 | 33 | 9 |
| | College dormitories (includes college quarters | PCT017A048 | 33 | 9 |
| | off campus) | PCT017A049 | 33 | 9 |
| | Military quarters | PCT017A050 | 33 | 9 |
| | Other noninstitutional group quarters | PCT017A050 | 33 | 9 |
| | 18 to 64 years: | PCT017A051 | 33 | 9 |
| | Institutionalized population: | PCT017A053 | 33 | 9 |
| | Correctional institutions | PCT017A054 | 33 | 9 |
| | Nursing homes | PCT017A055 | 33 | 9 |
| | Hospitals/wards and hospices for chronically | | | |
| | ill Mari 1/8 aliani Nama da | PCT017A056 | 33 | 9 |
| | Mental (Psychiatric) hospitals or wards | PCT017A057 | 33 | 9 |
| | Juvenile institutions Other institutions | PCT017A058 PCT017A059 | 33 33 | 9 |

7–214 Data Dictionary

| | | Data | | |
|--------|---|--------------------------|------|------|
| Table | | dictionary | | |
| number | Table contents | reference | Seg- | Max |
| namber | | name | ment | size |
| DCT174 | CROUP QUARTERS POPULATION BY SEV BY ACC | | | |
| PC117A | . GROUP QUARTERS POPULATION BY SEX BY AGE BY GROUP QUARTERS TYPE (WHITE ALONE) [75]—Con. | | | |
| | Total—Con. | | | |
| | Female—Con. | | | |
| | 18 to 64 years—Con. | | | |
| | Noninstitutionalized population: | PCT017A060 | 33 | 9 |
| | College dormitories (includes college quarters | | 33 | |
| | off campus) | PCT017A061 | 33 | 9 |
| | Military quarters | PCT017A062 | 33 | 9 |
| | Other noninstitutional group quarters | PCT017A063 | 33 | 9 |
| | 65 years and over: | PCT017A064 | 33 | 9 |
| | Institutionalized population: | PCT017A065 | 33 | 9 |
| | Correctional institutions | PCT017A066 | 33 | 9 |
| | Nursing homes | PCT017A067 | 33 | 9 |
| | Hospitals/wards and hospices for chronically | | 33 | 5 |
| | ill | PCT017A068 | 33 | 9 |
| | Mental (Psychiatric) hospitals or wards | PCT017A069 | 33 | 9 |
| | Juvenile institutions | PCT017A070 | 33 | 9 |
| | Other institutions | PCT017A071 | 33 | 9 |
| | Noninstitutionalized population: | PCT017A071 | 33 | 9 |
| | | | 33 | 9 |
| | College dormitories (includes college quarters | | 33 | 0 |
| | off campus) | PCT017A073 PCT017A074 | 33 | 9 |
| | Military quarters Other noninstitutional group quarters | PCT017A074 | 33 | 9 |
| | Other Hollinstitutional group quarters | FCT017A073 | 33 | 9 |
| PCT17B | . GROUP QUARTERS POPULATION BY SEX BY AGE | | | |
| | BY GROUP QUARTERS TYPE (BLACK OR AFRICAN | | | |
| | AMERICAN ALONE) [75] | | | |
| | Universe: Population in group quarters who are Black or African American alone | | | |
| | Total: | PCT017B001 | 33 | 9 |
| | Male: | PCT017B002 | 33 | 9 |
| | Under 18 years: | PCT017B003 | 33 | 9 |
| | Institutionalized population: | PCT017B004 | 33 | 9 |
| | Correctional institutions | PCT017B005 | 33 | 9 |
| | Nursing homes | PCT017B006 | 33 | 9 |
| | Hospitals/wards and hospices for chronically | | | |
| | ill | PCT017B007 | 33 | 9 |
| | Mental (Psychiatric) hospitals or wards | PCT017B008 | 33 | 9 |
| | Juvenile institutions | PCT017B009 | 33 | 9 |
| | Other institutions | PCT017B010 | 33 | 9 |
| | Noninstitutionalized population: | PCT017B011 | 33 | 9 |
| | College dormitories (includes college quarters | | | |
| | off campus) | PCT017B012 | 33 | 9 |
| | Military quarters | PCT017B013 | 33 | 9 |
| | Other noninstitutional group quarters | PCT017B014 | 33 | 9 |
| | 3 1 1 | | | |

| | · | | | |
|-----------------|---|---|--------------|-------------|
| Table number | Table contents | Data dictionary reference name | Seg- ment | Max size |
| | | | | |
| PCT17B | GROUP QUARTERS POPULATION BY SEX BY AGE | | | |
| | BY GROUP QUARTERS TYPE (BLACK OR AFRICAN | | | |
| | AMERICAN ALONE) [75]—Con. | | | |
| | Total—Con. | | | |
| | Male—Con. | DCT017D015 | 2.2 | 0 |
| | 18 to 64 years: | PCT017B015 | 33 | 9 |
| | Institutionalized population: | PCT017B016 | 33 | 9 |
| | Correctional institutions | PCT017B017 | 33 | 9 |
| | Nursing homes | PCT017B018 | 33 | 9 |
| | Hospitals/wards and hospices for chronically ill | DCT017D010 | 33 | 0 |
| | Mental (Psychiatric) hospitals or wards | PCT017B019 PCT017B020 | 33 | 9 9 |
| | Juvenile institutions | PCT017B020 | 33 | 9 |
| | Other institutions | PCT017B021 | 33 | 9 |
| | | PCT017B022 | 33 | 9 |
| | Noninstitutionalized population: College dormitories (includes college quarters | PC1017B023 | 33 | 9 |
| | off campus) | PCT017B024 | 33 | 9 |
| | Military quarters | PCT017B024 | 33 | 9 |
| | , · | | 33 | |
| | Other noninstitutional group quarters | PCT017B026 | 33 | 9 |
| | 65 years and over: | PCT017B027 | | 9 |
| | Institutionalized population: | PCT017B028 | 33 | 9 |
| | Correctional institutions | PCT017B029 | 33 33 | 9 |
| | Nursing homes | PCT017B030 | 33 | 9 |
| | Hospitals/wards and hospices for chronically ill | DCT017D021 | 33 | 0 |
| | *** | PCT017B031 PCT017B032 | 33 | 9 9 |
| | Mental (Psychiatric) hospitals or wards Juvenile institutions | PCT017B032 | 33 | 9 |
| | Other institutions | | 33 | 9 |
| | Noninstitutionalized population: | PCT017B034 | 33 | 9 |
| | · | PCT017B035 | 33 | 9 |
| | College dormitories (includes college quarters | PCT017B036 | 33 | 9 |
| | off campus) Military quarters | | | _ |
| | | PCT017B037 PCT017B038 | 33 33 | 9 9 |
| | Other noninstitutional group quarters Female: | PCT017B038 | 33 | 9 |
| | Under 18 years: | PCT017B039 | 33 | 9 |
| | Institutionalized population: | PCT017B040 | 33 | 9 |
| | Correctional institutions | PCT017B041 | 33 | 9 |
| | Nursing homes | PCT017B042 | 33 | 9 |
| | Hospitals/wards and hospices for chronically | FC1017B043 | 33 | 9 |
| | ill | PCT017B044 | 33 | 9 |
| | Mental (Psychiatric) hospitals or wards | PCT017B044 | 33 | 9 |
| | Juvenile institutions | PCT017B043 | 33 | 9 |
| | Other institutions | PCT017B046 PCT017B047 | 33 | 9 |
| | Noninstitutionalized population: | PCT017B047 | 33 | 9 |
| | College dormitories (includes college quarters | 1 017 0040 | 33 | 9 |
| | off campus) | PCT017B049 | 33 | 0 |
| | Military quarters | PCT017B049 PCT017B050 | 33 | 9 |
| | Other noninstitutional group quarters | PCT017B030 | 33 | 9 |
| | other normistitutional group quarters | 1 (1017) | ,,, | Э |

7–216 Data Dictionary

| Table number | Table contents | Data dictionary reference | Seg- | Max |
|-----------------|---|---|-------------|--------------|
| | | name | ment | size |
| PCT17B | . GROUP QUARTERS POPULATION BY SEX BY AGE BY GROUP QUARTERS TYPE (BLACK OR AFRICAN AMERICAN ALONE) [75]—Con. Total—Con. | | | |
| | Female—Con. | | | |
| | 18 to 64 years: | PCT017B052 | 33 | 9 |
| | Institutionalized population: | PCT017B053 | 33 | 9 |
| | Correctional institutions | PCT017B054 | 33 | 9 |
| | Nursing homes | PCT017B055 | 33 | 9 |
| | Hospitals/wards and hospices for chronically | | | |
| | ill | PCT017B056 | 33 | 9 |
| | Mental (Psychiatric) hospitals or wards | PCT017B057 | 33 | 9 |
| | Juvenile institutions | PCT017B058 | 33 | 9 |
| | Other institutions | PCT017B059 | 33 | 9 |
| | Noninstitutionalized population: | PCT017B060 | 33 | 9 |
| | College dormitories (includes college quarters | | | |
| | off campus) | PCT017B061 | 33 | 9 |
| | Military quarters | PCT017B062 | 33 | 9 |
| | Other noninstitutional group quarters | PCT017B063 | 33 | 9 |
| | 65 years and over: | PCT017B064 | 33 | 9 |
| | Institutionalized population: | PCT017B065 | 33 | 9 |
| | Correctional institutions | PCT017B066 | 33 | 9 |
| | Nursing homes | PCT017B067 | 33 | 9 |
| | Hospitals/wards and hospices for chronically | | | |
| | ill | PCT017B068 | 33 | 9 |
| | Mental (Psychiatric) hospitals or wards | PCT017B069 | 33 | 9 |
| | Juvenile institutions | PCT017B070 | 33 | 9 |
| | Other institutions | PCT017B071 | 33 | 9 |
| | Noninstitutionalized population: | PCT017B072 | 33 | 9 |
| | College dormitories (includes college quarters | | | |
| | off campus) | PCT017B073 | 33 | 9 |
| | Military quarters | PCT017B074 | 33 | 9 |
| | Other noninstitutional group quarters | PCT017B075 | 33 | 9 |
| File 34 | File Linking Fields (comma delimited) | | | |
| | Field name | Data dictionary reference name | MAX size | Data type |
| File Ider | ntification | FILEID | 6 | A/N |
| State/l | J.SAbbreviation (USPS) | STUSAB | 2 | Α |
| Charact | eristic Iteration | CHARITER | 3 | A/N |
| | eristic Iteration File Sequence Number | CIFSN | 2 | A/N |
| Logical | Record Number | LOGRECNO | 7 | N |

| PCT17C. GROUP QUARTERS POPULATION BY SEX BY AGE BY GROUP QUARTERS TYPE (AMERICAN INDIAN AND ALASKA NATIVE ALONE) [75] Universe: Population in group quarters who are American Indian and Alaska Native alone Total: PCT017C002 34 Male: PCT017C003 34 Under 18 years: PCT017C004 34 Correctional institutions PCT017C005 34 Nursing homes PCT017C006 34 Hospitals/wards and hospices for chronically ill Amental (Psychiatric) hospitals or wards PCT017C007 34 Noninstitutionalized population: PCT017C007 34 Mental (Psychiatric) hospitals or wards PCT017C008 34 Juvenile institutions PCT017C009 34 Other institutions PCT017C009 34 Noninstitutionalized population: PCT017C010 34 Noninstitutionalized population: PCT017C011 34 College dormitories (includes college quarters off campus) PCT017C012 34 Military quarters PCT017C013 34 Other noninstitutional group quarters PCT017C014 34 18 to 64 years: PCT017C015 34 Institutionalized population: PCT017C016 34 Hospitals/wards and hospices for chronically ill Mental (Psychiatric) hospitals or wards PCT017C019 34 Hospitals/wards and hospices for chronically ill Mental (Psychiatric) hospitals or wards PCT017C020 34 Noninstitutional propulation: PCT017C020 34 Noninstitutional PCT017C020 34 College dormitories (includes college quarters off campus) PCT017C021 34 Other institutions PCT017C020 34 Noninstitutional PCT017C020 34 Military quarters PCT017C020 34 College dormitories (includes college quarters off campus) PCT017C020 34 Military quarters PCT017C020 34 College dormitories (includes college quarters PCT017C020 34 Military quarters PCT017C020 34 College dormitories (includes college quarters PCT017C020 34 Military quarters PCT017C020 34 Military quarters PCT017C020 34 Military quarters PCT017C023 34 College dormitories (includes college quarters PCT017C020 34 Military quarters PCT017C020 34 Military quarters PCT017C023 34 College dormitories (includes college quarters PCT017C020 34 Military quarters PCT017C020 34 Military quarters PCT017C021 34 Milita | Table number | Table contents | Data dictionary reference name | Seg- ment | Max size |
|--|-----------------|--|---|--------------|-------------|
| BY GROUP QUARTERS TYPE (AMERICAN INDIAN AND ALASKA NATIVE ALONE) [75] Universe: Population in group quarters who are American Indian and Alaska Native alone Total: PCT017C002 34 Male: PCT017C003 34 Under 18 years: PCT017C004 34 Correctional institutions PCT017C006 34 Nursing homes PCT017C006 34 Hospitals/wards and hospices for chronically ill PCT017C007 34 Mental (Psychiatric) hospitals or wards PCT017C009 34 Juvenile institutions PCT017C009 34 Noninstitutionalized population: PCT017C001 34 Noninstitutionalized population: PCT017C011 34 College dormitories (includes college quarters off campus) PCT017C011 34 Other noninstitutional group quarters PCT017C012 34 Military quarters PCT017C013 34 18 to 64 years: PCT017C013 34 Institutionalized population: PCT017C016 34 Institutionalized population: PCT017C017 34 Institutionalized population: PCT017C016 34 Institutionalized population: PCT017C017 34 Nursing homes PCT017C018 34 Hospitals/wards and hospices for chronically ill PCT017C012 34 Noninstitutions PCT017C013 34 Other institutions PCT017C012 34 Noninstitutions PCT017C012 34 Noninstitutionalized population: PCT017C012 34 Noninstitutional proup quarters PCT017C013 34 College dormitories (includes college quarters off campus) PCT017C012 34 Noninstitutional PCT017C013 34 College dormitories (includes college quarters off campus) PCT017C022 34 Noninstitutional PCT017C023 34 College dormitories (includes college quarters PCT017C024 34 Institutionalized population: PCT017C026 34 Correctional institutions PCT017C027 34 Institutionalized population: PCT017C029 34 Nursing homes PCT017C029 34 Nursing homes PCT017C029 34 Nursing homes PCT017C020 34 Hospitals/wards and hospices for chronically ill PCT017C023 34 Other institutions PCT017C023 34 Other institutions PCT017C023 34 Other institutions PCT017C033 34 Other institutions PCT017C033 34 | PCT17C | . GROUP QUARTERS POPULATION BY SEX BY AGE | <u> </u> | | |
| Universe: Population in group quarters who are American Indian and Alaska Native alone Total: Male: PCT017C002 34 Male: PCT017C003 34 Institutionalized population: PCT017C004 Alinstitutions PCT017C005 Alinstitutions PCT017C006 Alinstitutions PCT017C006 Alinstitutions PCT017C006 Alinstitutions PCT017C007 Alinstitutions Alinstitutions PCT017C007 Alinstitutions Alinstitutionalized population: Correctional institutions Alinstitutionalized population: Alinstitutionalized popula | | BY GROUP QUARTERS TYPE (AMERICAN INDIAN | | | |
| American Indian and Alaska Native alone Total: PCT017C001 34 Male: PCT017C002 34 Under 18 years: PCT017C003 34 Institutionalized population: PCT017C004 34 Correctional institutions PCT017C005 34 Hospitals/wards and hospices for chronically ill PCT017C006 34 Juvenile institutions PCT017C007 34 Noninstitutionalized population: PCT017C007 34 Noninstitutional PCT017C009 34 Other institutions PCT017C009 34 Noninstitutionalized population: PCT017C010 34 College dormitories (includes college quarters off campus) PCT017C012 34 Military quarters PCT017C013 34 Other noninstitutional group quarters PCT017C014 34 18 to 64 years: PCT017C015 34 Institutionalized population: PCT017C016 34 Correctional institutions PCT017C016 34 Hospitals/wards and hospices for chronically ill PCT017C018 34 Hospitals/wards and hospices for chronically ill PCT017C012 34 Noninstitutions PCT017C012 34 Noninstitutions PCT017C020 34 Juvenile institutions PCT017C022 34 Noninstitutionalized population: PCT017C023 34 College dormitories (includes college quarters off campus) PCT017C023 34 College dormitories (includes college quarters off campus) PCT017C022 34 Noninstitutionalized population: PCT017C023 34 College dormitories (includes college quarters off campus) PCT017C022 34 Noninstitutional group quarters PCT017C023 34 College dormitories (includes college quarters off campus) PCT017C022 34 Noninstitutionalized population: PCT017C023 34 College dormitories (includes college quarters PCT017C023 34 College dormitories (includes college quarters PCT017C024 34 Military quarters PCT017C025 34 College dormitories (includes college quarters PCT017C025 34 Noninstitutionalized population: PCT017C023 34 College dormitories (includes college quarters PCT017C025 34 College dormitories (includes college quarters PCT017C025 34 Noninstitutionalized population: PCT017C023 34 Noninstitutionalized population: PCT017C023 34 Noninstitutionalized population: PCT017C023 34 Noninstitutionalized population: PCT017C023 34 Noninstitutionalized population: PCT017C030 34 Non | | | | | |
| Total: PCT017C001 34 Male: PCT017C002 34 Under 18 years: PCT017C003 34 Institutionalized population: PCT017C005 34 Nursing homes PCT017C006 34 Hospitals/wards and hospices for chronically ill PCT017C006 34 Juvenile institutions PCT017C006 34 Noninstitutions PCT017C007 34 Noninstitutions PCT017C008 34 Noninstitutions PCT017C008 34 Noninstitutions PCT017C009 34 College dormitories (includes college quarters off campus) PCT017C012 34 Military quarters PCT017C013 34 Other noninstitutional group quarters PCT017C014 34 18 to 64 years: PCT017C015 34 Institutionalized population: PCT017C016 34 Correctional institutions PCT017C017 34 Nursing homes PCT017C017 34 Hospitals/wards and hospices for chronically ill PCT017C018 34 Juvenile institutions PCT017C019 34 Mental (Psychiatric) hospitals or wards PCT017C019 34 Juvenile institutions PCT017C020 34 Juvenile institutions PCT017C021 34 College dormitories (includes college quarters off campus) PCT017C021 34 Moninstitutionalized population: PCT017C021 34 College dormitories (includes college quarters off campus) PCT017C021 34 Noninstitutional group quarters PCT017C021 34 Noninstitutional group quarters PCT017C021 34 Other institutions PCT017C023 34 College dormitories (includes college quarters PCT017C024 34 Military quarters PCT017C025 34 Other noninstitutional group quarters PCT017C027 34 Institutionalized population: PCT017C024 34 Norinstitutionalized population: PCT017C025 34 Other noninstitutional group quarters PCT017C026 34 Nursing homes PCT017C027 34 Institutionalized population: PCT017C027 34 Hospitals/wards and hospices for chronically ill PCT017C031 34 Hospitals/wards and hospices for chronically ill PCT017C031 34 Mental (Psychiatric) hospitals or wards PCT017C031 34 Uvenile institutions PCT017C033 34 Other institutions PCT017C033 34 Other institutions PCT017C034 34 | | | | | |
| Male: PCT017C002 34 Under 18 years: PCT017C003 34 Institutionalized population: PCT017C004 34 Correctional institutions PCT017C006 34 Nursing homes PCT017C006 34 Hospitals/wards and hospices for chronically ill PCT017C007 34 Mental (Psychiatric) hospitals or wards PCT017C009 34 Juvenile institutions PCT017C009 34 Noninstitutionalized population: PCT017C010 34 Noninstitutionalized population: PCT017C011 34 College dormitories (includes college quarters off campus) PCT017C012 34 Military quarters PCT017C013 34 Institutionalized population: PCT017C014 34 18 to 64 years: PCT017C015 34 Institutionalized population: PCT017C016 34 Correctional institutions PCT017C016 34 Correctional institutions PCT017C017 34 Nursing homes PCT017C018 34 Hospitals/wards and hospices for chronically ill PCT017C020 34 Juvenile institutions PCT017C020 34 Noninstitutionalized population: PCT017C021 34 Other institutions PCT017C022 34 Noninstitutionalized population: PCT017C023 34 College dormitories (includes college quarters off campus) PCT017C023 34 Noninstitutionalized population: PCT017C023 34 Other institutions PCT017C025 34 Military quarters PCT017C025 34 Military quarters PCT017C025 34 Other noninstitutional group quarters PCT017C025 34 Military quarters PCT017C025 34 Other institutional group quarters PCT017C027 34 Institutionalized population: PCT017C026 34 Correctional institutions PCT017C027 34 Institutionalized population: PCT017C029 34 Nursing homes PCT017C029 34 Hospitals/wards and hospices for chronically ill PCT017C031 34 Mental (Psychiatric) hospitals or wards PCT017C031 34 Mental (Psychiatric) hospitals or wards PCT017C031 34 Mental (Psychiatric) hospitals or wards PCT017C031 34 Other institutions PCT017C033 34 | | | PCT017C001 | 2./ | 9 |
| Under 18 years: PCT017C003 34 Institutionalized population: PCT017C004 34 Correctional institutions PCT017C006 34 Nursing homes PCT017C006 34 Hospitals/wards and hospices for chronically ill PCT017C007 34 Mental (Psychiatric) hospitals or wards PCT017C008 34 Juvenile institutions PCT017C010 34 Noninstitutionalized population: PCT017C010 34 Noninstitutionalized population: PCT017C011 34 College dormitories (includes college quarters off campus) PCT017C013 34 Military quarters PCT017C013 34 Other noninstitutional group quarters PCT017C013 34 Is to 64 years: PCT017C015 34 Institutionalized population: PCT017C016 34 Correctional institutions PCT017C016 34 Correctional institutions PCT017C017 34 Hospitals/wards and hospices for chronically ill PCT017C019 34 Juvenile institutions PCT017C019 34 Juvenile institutions PCT017C019 34 College dormitories (includes college quarters off campus) PCT017C022 34 Noninstitutionalized population: PCT017C023 34 College dormitories (includes college quarters off campus) PCT017C024 34 Military quarters PCT017C025 34 Other noninstitutional group quarters PCT017C025 34 Other noninstitutional group quarters PCT017C025 34 Institutionalized population: PCT017C026 34 Correctional institutions PCT017C026 34 Institutionalized population: PCT017C027 34 Institutionalized population: PCT017C026 34 Correctional institutions PCT017C027 34 Hospitals/wards and hospices for chronically ill PCT017C031 34 | | | | _ | 9 |
| Institutionalized population: PCT017C004 34 Correctional institutions PCT017C005 34 Nursing homes PCT017C006 34 Hospitals/wards and hospices for chronically ill PCT017C007 34 Mental (Psychiatric) hospitals or wards PCT017C008 34 Juvenile institutions PCT017C009 34 Noninstitutionalized population: PCT017C010 34 College dormitories (includes college quarters off campus) PCT017C011 34 Nother noninstitutional group quarters PCT017C013 34 Other noninstitutions PCT017C013 34 Is to 64 years: PCT017C014 34 Is to 64 years: PCT017C015 34 Institutionalized population: PCT017C016 34 Correctional institutions PCT017C017 34 Nursing homes PCT017C017 34 Hospitals/wards and hospices for chronically ill PCT017C018 34 Mental (Psychiatric) hospitals or wards PCT017C020 34 Juvenile institutions PCT017C021 34 Other institutions PCT017C021 34 College dormitories (includes college quarters off campus) PCT017C023 34 College dormitories (includes college quarters off campus) PCT017C024 34 Military quarters PCT017C025 34 Other noninstitutional group quarters PCT017C025 34 Other noninstitutional group quarters PCT017C026 34 Correctional institutions PCT017C027 34 Institutionalized population: PCT017C027 34 Institutionalized population: PCT017C027 34 Nursing homes PCT017C027 34 Hospitals/wards and hospices for chronically ill PCT017C029 34 Nursing homes PCT017C029 34 Hospitals/wards and hospices for chronically ill PCT017C031 34 Mental (Psychiatric) hospitals or wards PCT017C032 34 Uvenile institutions PCT017C032 34 Other institutions PCT017C033 34 Other institutions PCT017C033 34 Other institutions PCT017C033 34 | | | | _ | 9 |
| Correctional institutions Nursing homes Nursing homes Hospitals/wards and hospices for chronically ill PCT017C007 34 Mental (Psychiatric) hospitals or wards Juvenile institutions Other institutions Other noninstitutionalized population: Other noninstitutional group quarters off campus) Military quarters Often of the state of the | | | | _ | 9 |
| Nursing homes Hospitals/wards and hospices for chronically ill PCT017C007 Admental (Psychiatric) hospitals or wards Juvenile institutions Other includes college quarters off campus) Military quarters Other noninstitutional group quarters Other noninstitutional group quarters Other noninstitutions Other noninstitutional group quarters Other noninstitutions Other noninstit | | | | _ | 9 |
| Hospitals/wards and hospices for chronically ill PCT017C007 34 Mental (Psychiatric) hospitals or wards PCT017C008 34 Juvenile institutions PCT017C009 34 Other institutions PCT017C010 34 Noninstitutionalized population: PCT017C011 34 College dormitories (includes college quarters off campus) PCT017C012 34 Military quarters PCT017C013 34 Other noninstitutional group quarters PCT017C014 34 18 to 64 years: PCT017C015 34 Institutionalized population: PCT017C016 34 Correctional institutions PCT017C017 34 Nursing homes PCT017C018 34 Hospitals/wards and hospices for chronically ill PCT017C019 34 Mental (Psychiatric) hospitals or wards PCT017C020 34 Juvenile institutions PCT017C021 34 Noninstitutionalized population: PCT017C022 34 Noninstitutionalized population: PCT017C023 34 College dormitories (includes college quarters off campus) PCT017C024 34 Military quarters PCT017C025 34 Other noninstitutional group quarters PCT017C026 34 Military quarters PCT017C027 34 Institutionalized population: PCT017C027 34 Correctional institutions PCT017C029 34 Nursing homes PCT017C029 34 Hospitals/wards and hospices for chronically ill PCT017C030 34 Hospitals/wards and hospices for chronically ill PCT017C031 34 Mental (Psychiatric) hospitals or wards PCT017C031 34 Mental (Psychiatric) hospitals or wards PCT017C032 34 Juvenile institutions PCT017C032 34 Juvenile institutions PCT017C032 34 Juvenile institutions PCT017C033 34 Other institutions PCT017C033 34 | | | | _ | 9 |
| ill Mental (Psychiatric) hospitals or wards PCT017C007 34 Juvenile institutions PCT017C009 34 Other institutions PCT017C010 34 Noninstitutionalized population: PCT017C011 34 College dormitories (includes college quarters off campus) PCT017C013 34 Military quarters PCT017C013 34 Other noninstitutional group quarters PCT017C013 34 Other noninstitutional group quarters PCT017C014 34 18 to 64 years: PCT017C015 34 Institutionalized population: PCT017C016 34 Correctional institutions PCT017C017 34 Nursing homes PCT017C017 34 Hospitals/wards and hospices for chronically ill PCT017C018 34 Juvenile institutions PCT017C019 34 Mental (Psychiatric) hospitals or wards PCT017C020 34 Juvenile institutions PCT017C021 34 Other institutions PCT017C022 34 Noninstitutionalized population: PCT017C023 34 College dormitories (includes college quarters off campus) PCT017C024 34 Military quarters PCT017C025 34 Other noninstitutional group quarters PCT017C026 34 G5 years and over: PCT017C027 34 Institutionalized population: PCT017C027 34 Correctional institutions PCT017C029 34 Nursing homes PCT017C029 34 Nursing homes PCT017C029 34 Hospitals/wards and hospices for chronically ill PCT017C030 34 Mental (Psychiatric) hospitals or wards PCT017C031 34 Mental (Psychiatric) hospitals or wards PCT017C032 34 Juvenile institutions PCT017C032 34 Juvenile institutions PCT017C032 34 Juvenile institutions PCT017C033 34 Other institutions PCT017C033 34 | | 5 | | | |
| Juvenile institutions Other institutions Other institutions Other institutions PCT017C010 34 Noninstitutionalized population: College dormitories (includes college quarters off campus) PCT017C012 Military quarters Other noninstitutional group quarters PCT017C013 Institutionalized population: PCT017C015 PCT017C016 PCT017C016 PCT017C017 PCT017C017 PCT017C018 PCT017C018 PCT017C018 PCT017C019 PCT017C019 PCT017C020 PCT017C020 PCT017C020 PCT017C021 PCT017C022 PCT017C023 PCT017C023 PCT017C024 PCT017C024 PCT017C025 PCT017C025 PCT017C026 PCT017C026 PCT017C026 PCT017C027 PCT017C027 PCT017C028 PCT017C028 PCT017C029 PCT017C020 PCT017C030 PCT017C031 PCT017C032 PCT017C032 PCT017C033 | | | | 34 | 9 |
| Juvenile institutions PCT017C009 34 Other institutions PCT017C010 34 Noninstitutionalized population: PCT017C011 34 College dormitories (includes college quarters off campus) PCT017C012 34 Military quarters PCT017C013 34 Other noninstitutional group quarters PCT017C014 34 Is to 64 years: PCT017C015 34 Institutionalized population: PCT017C016 34 Correctional institutions PCT017C017 34 Nursing homes PCT017C018 34 Hospitals/wards and hospices for chronically ill PCT017C019 34 Mental (Psychiatric) hospitals or wards PCT017C020 34 Juvenile institutions PCT017C021 34 Other institutions PCT017C022 34 Noninstitutionalized population: PCT017C023 34 College dormitories (includes college quarters off campus) PCT017C024 34 Military quarters PCT017C025 34 Other noninstitutional group quarters PCT017C026 34 Institutionalized population: PCT017C027 34 Institutionalized population: PCT017C027 34 Institutionalized population: PCT017C029 34 Nursing homes PCT017C029 34 Hospitals/wards and hospices for chronically ill PCT017C030 34 Hospitals/wards and hospices for chronically ill PCT017C031 34 Mental (Psychiatric) hospitals or wards PCT017C032 34 Juvenile institutions PCT017C033 34 Other institutions PCT017C033 34 Other institutions PCT017C033 34 | | Mental (Psychiatric) hospitals or wards | PCT017C008 | 34 | 9 |
| Noninstitutionalized population: College dormitories (includes college quarters off campus) Military quarters Other noninstitutional group quarters PCT017C013 34 Nother noninstitutional group quarters PCT017C014 18 to 64 years: Institutionalized population: PCT017C015 At Correctional institutions PCT017C017 Nursing homes PCT017C018 Hospitals/wards and hospices for chronically Ill PCT017C019 Mental (Psychiatric) hospitals or wards PCT017C021 At Noninstitutions PCT017C022 At Noninstitutions PCT017C023 At Noninstitutionalized population: College dormitories (includes college quarters off campus) Military quarters Of campus PCT017C024 At Military quarters PCT017C025 At Military quarters PCT017C026 At Military quarters PCT017C027 At Institutionalized population: PCT017C028 At Correctional institutions PCT017C029 At Hospitals/wards and hospices for chronically Ill Mental (Psychiatric) hospitals or wards PCT017C031 At Mental (Psychiatric) hospitals or wards PCT017C033 At Mental (Psychiatric) hospitals or wards PCT017C033 At Mental (Psychiatric) hospitals or wards PCT017C033 At Other institutions PCT017C033 At Duvenile institutions PCT017C033 At Duvenile institutions PCT017C033 At Duvenile institutions PCT017C033 At Duvenile institutions PCT017C034 At Duvenile institutions PCT017C034 At Duvenile institutions PCT017C033 At Duvenile institutions PCT017C034 At Duvenile institutions | | | PCT017C009 | 34 | 9 |
| College dormitories (includes college quarters off campus) Military quarters Other noninstitutional group quarters PCT017C013 34 Other noninstitutional group quarters PCT017C015 34 Institutionalized population: PCT017C016 A4 Correctional institutions PCT017C017 A7 Nursing homes PCT017C018 A8 Hospitals/wards and hospices for chronically ill PCT017C019 A9 Mental (Psychiatric) hospitals or wards PCT017C020 A9 Juvenile institutions PCT017C021 A9 Other institutions PCT017C022 A9 Noninstitutionalized population: College dormitories (includes college quarters off campus) A9 Military quarters Ofther noninstitutional group quarters PCT017C025 A9 Other noninstitutional group quarters PCT017C026 A9 Other noninstitutions PCT017C027 A9 Institutionalized population: PCT017C028 A9 Nursing homes PCT017C029 A9 Nursing homes PCT017C030 A9 Hospitals/wards and hospices for chronically ill Mental (Psychiatric) hospitals or wards PCT017C031 A9 Juvenile institutions PCT017C033 A4 Juvenile institutions PCT017C033 A9 Other institutions PCT017C033 A9 Other institutions PCT017C034 A1 | | Other institutions | PCT017C010 | 34 | 9 |
| off campus) PCT017C012 34 Military quarters PCT017C013 34 Other noninstitutional group quarters PCT017C014 34 18 to 64 years: PCT017C015 34 Institutionalized population: PCT017C016 34 Correctional institutions PCT017C017 34 Nursing homes PCT017C018 34 Hospitals/wards and hospices for chronically ill PCT017C019 34 Mental (Psychiatric) hospitals or wards PCT017C020 34 Juvenile institutions PCT017C021 34 Other institutions PCT017C022 34 Noninstitutionalized population: PCT017C023 34 College dormitories (includes college quarters off campus) PCT017C025 34 Military quarters PCT017C025 34 Other noninstitutional group quarters PCT017C026 34 Other noninstitutions PCT017C027 34 Institutionalized population: PCT017C028 34 Correctional institutions PCT017C029 34 Hospitals/wards and hospices for chronically ill PCT017C031 34 Mental (Psychiatric) hospitals or wards PCT017C032 34 Juvenile institutions PCT017C032 34 Juvenile institutions PCT017C033 34 Other institutions PCT017C033 34 Other institutions PCT017C033 34 Other institutions PCT017C033 34 | | Noninstitutionalized population: | PCT017C011 | 34 | 9 |
| Military quarters Other noninstitutional group quarters PCT017C014 34 18 to 64 years: PCT017C015 34 Institutionalized population: Correctional institutions PCT017C017 Nursing homes Hospitals/wards and hospices for chronically ill PCT017C019 Aunumental (Psychiatric) hospitals or wards Duvenile institutions PCT017C020 Aunumental (Psychiatric) hospitals or wards PCT017C021 Aunumental (Psychiatric) hospitals or wards Duvenile institutions PCT017C021 Aunumental (Psychiatric) hospitals or wards PCT017C021 Aunumental (Psychiatric) hospitals or wards PCT017C022 Aunumental (Psychiatric) hospitals or wards PCT017C023 Aunumental (Psychiatric) hospitals or wards PCT017C024 Aunumental (Psychiatric) hospitals or wards PCT017C025 Aunumental (Psychiatric) hospitals or wards PCT017C031 Aunumental (Psychiatric) hospitals or wards PCT017C032 Aunumental (Psychiatric) hospitals or wards PCT017C033 Aunumental (Psychiatric) hospitals or wards PCT017C034 Aunumental (Psychiatric) hospitals or wards PCT017C034 Aunumental (Psychiatric) hospitals or wards PCT017C033 Aunumental (Psychiatric) hospitals or wards PCT017C034 A | | College dormitories (includes college quarters | 5 | | |
| Other noninstitutional group quarters PCT017C014 34 18 to 64 years: PCT017C015 34 Institutionalized population: PCT017C016 34 Correctional institutions PCT017C017 34 Nursing homes PCT017C018 34 Hospitals/wards and hospices for chronically ill PCT017C020 34 Juvenile institutions PCT017C021 34 Other institutions PCT017C022 34 Noninstitutionalized population: PCT017C023 34 College dormitories (includes college quarters off campus) PCT017C025 34 Military quarters PCT017C025 34 Other noninstitutional group quarters PCT017C026 34 G5 years and over: PCT017C027 34 Institutionalized population: PCT017C028 34 Correctional institutions PCT017C029 34 Nursing homes PCT017C029 34 Hospitals/wards and hospices for chronically ill PCT017C031 34 Mental (Psychiatric) hospitals or wards PCT017C032 34 Juvenile institutions PCT017C033 34 Other institutions PCT017C033 34 Other institutions PCT017C033 34 Other institutions PCT017C033 34 | | off campus) | PCT017C012 | 34 | 9 |
| Institutionalized population: PCT017C015 34 Correctional institutions PCT017C016 34 Nursing homes PCT017C018 34 Hospitals/wards and hospices for chronically ill PCT017C020 34 Juvenile institutions PCT017C020 34 Other institutions PCT017C022 34 Noninstitutionalized population: PCT017C023 34 College dormitories (includes college quarters off campus) PCT017C025 34 Military quarters PCT017C026 34 Other noninstitutional group quarters PCT017C026 34 Correctional institutions PCT017C027 34 Institutionalized population: PCT017C026 34 Correctional institutions PCT017C027 34 Nursing homes PCT017C029 34 Nursing homes PCT017C029 34 Hospitals/wards and hospices for chronically ill PCT017C030 34 Juvenile institutions PCT017C031 34 Mental (Psychiatric) hospitals or wards PCT017C032 34 Juvenile institutions PCT017C033 34 Other institutions PCT017C033 34 Other institutions PCT017C033 34 | | Military quarters | PCT017C013 | 34 | 9 |
| Institutionalized population: PCT017C016 34 Correctional institutions PCT017C017 34 Nursing homes PCT017C018 34 Hospitals/wards and hospices for chronically ill PCT017C020 34 Juvenile institutions PCT017C020 34 Other institutions PCT017C021 34 College dormitories (includes college quarters off campus) PCT017C024 34 Military quarters PCT017C025 34 Other noninstitutional group quarters PCT017C026 34 Institutionalized population: PCT017C027 34 Institutionalized population: PCT017C027 34 Correctional institutions PCT017C027 34 Hospitals/wards and hospices for chronically ill PCT017C030 34 Mental (Psychiatric) hospitals or wards PCT017C032 34 Juvenile institutions PCT017C032 34 Other institutions PCT017C031 34 Mental (Psychiatric) hospitals or wards PCT017C032 34 Juvenile institutions PCT017C033 34 Other institutions PCT017C033 34 | | Other noninstitutional group quarters | PCT017C014 | 34 | 9 |
| Correctional institutions Nursing homes PCT017C018 Nursing homes PCT017C018 Roughlass/wards and hospices for chronically Ill PCT017C019 Representations PCT017C020 Representations PCT017C021 Representations PCT017C021 Representations PCT017C021 Representations PCT017C022 Representations PCT017C023 Representations PCT017C023 Representations PCT017C024 Representations PCT017C025 Representations Rep | | | PCT017C015 | 34 | 9 |
| Nursing homes Hospitals/wards and hospices for chronically ill PCT017C019 A Mental (Psychiatric) hospitals or wards Juvenile institutions PCT017C020 A Other institutions PCT017C022 A Noninstitutionalized population: College dormitories (includes college quarters off campus) PCT017C023 A Military quarters Other noninstitutional group quarters PCT017C025 A Other noninstitutional group quarters PCT017C026 A Institutionalized population: PCT017C027 A Institutionalized population: PCT017C028 A Nursing homes PCT017C029 A Hospitals/wards and hospices for chronically ill PCT017C031 A Mental (Psychiatric) hospitals or wards Juvenile institutions PCT017C033 A Other institutions PCT017C033 A Other institutions PCT017C034 A Other institutions PCT017C034 | | Institutionalized population: | PCT017C016 | 34 | 9 |
| Hospitals/wards and hospices for chronically ill PCT017C019 34 Mental (Psychiatric) hospitals or wards PCT017C020 34 Juvenile institutions PCT017C021 34 Other institutions PCT017C022 34 Noninstitutionalized population: PCT017C023 34 College dormitories (includes college quarters off campus) PCT017C024 34 Military quarters PCT017C025 34 Other noninstitutional group quarters PCT017C026 34 65 years and over: PCT017C027 34 Institutionalized population: PCT017C028 34 Correctional institutions PCT017C029 34 Nursing homes PCT017C029 34 Hospitals/wards and hospices for chronically ill PCT017C031 34 Mental (Psychiatric) hospitals or wards PCT017C032 34 Juvenile institutions PCT017C033 34 Other institutions PCT017C033 34 Other institutions PCT017C034 34 | | | | 34 | 9 |
| ill PCT017C019 34 Mental (Psychiatric) hospitals or wards PCT017C020 34 Juvenile institutions PCT017C021 34 Other institutions PCT017C022 34 Noninstitutionalized population: PCT017C023 34 College dormitories (includes college quarters off campus) PCT017C024 34 Military quarters PCT017C025 34 Other noninstitutional group quarters PCT017C026 34 65 years and over: PCT017C027 34 Institutionalized population: PCT017C028 34 Correctional institutions PCT017C029 34 Nursing homes PCT017C029 34 Hospitals/wards and hospices for chronically ill PCT017C031 34 Mental (Psychiatric) hospitals or wards PCT017C032 34 Juvenile institutions PCT017C033 34 Other institutions PCT017C033 34 | | | | 34 | 9 |
| Mental (Psychiatric) hospitals or wards Juvenile institutions PCT017C021 34 Other institutions PCT017C022 34 Noninstitutionalized population: College dormitories (includes college quarters off campus) PCT017C024 Military quarters Other noninstitutional group quarters PCT017C025 34 Other noninstitutional group quarters PCT017C026 34 65 years and over: PCT017C027 34 Institutionalized population: PCT017C027 34 Correctional institutions PCT017C029 34 Nursing homes PCT017C029 34 Hospitals/wards and hospices for chronically ill PCT017C031 34 Mental (Psychiatric) hospitals or wards Juvenile institutions PCT017C032 34 Other institutions PCT017C033 34 Other institutions | | | | | |
| Juvenile institutions PCT017C021 34 Other institutions PCT017C022 34 Noninstitutionalized population: PCT017C023 34 College dormitories (includes college quarters off campus) PCT017C024 34 Military quarters PCT017C025 34 Other noninstitutional group quarters PCT017C026 34 65 years and over: PCT017C027 34 Institutionalized population: PCT017C028 34 Correctional institutions PCT017C029 34 Nursing homes PCT017C030 34 Hospitals/wards and hospices for chronically ill PCT017C031 34 Mental (Psychiatric) hospitals or wards PCT017C032 34 Juvenile institutions PCT017C033 34 Other institutions PCT017C034 34 | | *** | | | 9 |
| Other institutions PCT017C022 34 Noninstitutionalized population: PCT017C023 34 College dormitories (includes college quarters off campus) PCT017C024 34 Military quarters PCT017C025 34 Other noninstitutional group quarters PCT017C026 34 65 years and over: PCT017C027 34 Institutionalized population: PCT017C028 34 Correctional institutions PCT017C029 34 Nursing homes PCT017C030 34 Hospitals/wards and hospices for chronically ill PCT017C031 34 Mental (Psychiatric) hospitals or wards PCT017C032 34 Juvenile institutions PCT017C033 34 Other institutions PCT017C034 34 | | | | | 9 |
| Noninstitutionalized population: PCT017C023 34 College dormitories (includes college quarters off campus) PCT017C024 34 Military quarters PCT017C025 34 Other noninstitutional group quarters PCT017C026 34 65 years and over: PCT017C027 34 Institutionalized population: PCT017C028 34 Correctional institutions PCT017C029 34 Nursing homes PCT017C030 34 Hospitals/wards and hospices for chronically ill PCT017C031 34 Mental (Psychiatric) hospitals or wards PCT017C032 34 Juvenile institutions PCT017C033 34 Other institutions PCT017C034 34 | | | | | 9 |
| College dormitories (includes college quarters off campus) PCT017C024 Military quarters Other noninstitutional group quarters PCT017C025 34 Other noninstitutional group quarters PCT017C026 34 65 years and over: PCT017C027 34 Institutionalized population: PCT017C028 34 Correctional institutions PCT017C029 34 Nursing homes PCT017C030 34 Hospitals/wards and hospices for chronically ill PCT017C031 34 Mental (Psychiatric) hospitals or wards PCT017C032 34 Juvenile institutions PCT017C033 34 Other institutions | | | | _ | 9 |
| off campus) PCT017C024 34 Military quarters PCT017C025 34 Other noninstitutional group quarters PCT017C026 34 65 years and over: PCT017C027 34 Institutionalized population: PCT017C028 34 Correctional institutions PCT017C029 34 Nursing homes PCT017C030 34 Hospitals/wards and hospices for chronically ill PCT017C031 34 Mental (Psychiatric) hospitals or wards PCT017C032 34 Juvenile institutions PCT017C033 34 Other institutions PCT017C034 34 | | | | 34 | 9 |
| Military quarters Other noninstitutional group quarters PCT017C026 34 65 years and over: PCT017C027 34 Institutionalized population: PCT017C028 34 Correctional institutions PCT017C029 34 Nursing homes PCT017C029 34 Hospitals/wards and hospices for chronically ill PCT017C031 34 Mental (Psychiatric) hospitals or wards Juvenile institutions PCT017C032 34 Other institutions PCT017C033 34 | | | | 2.4 | 0 |
| Other noninstitutional group quarters PCT017C026 34 65 years and over: PCT017C027 34 Institutionalized population: PCT017C028 34 Correctional institutions PCT017C029 34 Nursing homes PCT017C030 34 Hospitals/wards and hospices for chronically ill PCT017C031 34 Mental (Psychiatric) hospitals or wards PCT017C032 34 Juvenile institutions PCT017C033 34 Other institutions PCT017C034 34 | | · · · · · · · · · · · · · · · · · · · | | _ | 9 |
| 65 years and over: Institutionalized population: Correctional institutions Nursing homes Hospitals/wards and hospices for chronically ill Mental (Psychiatric) hospitals or wards Juvenile institutions Other institutions PCT017C027 34 PCT017C029 34 PCT017C030 34 PCT017C031 34 PCT017C032 34 PCT017C032 34 Other institutions PCT017C033 34 | | | | _ | 9 9 |
| Institutionalized population: PCT017C028 34 Correctional institutions PCT017C029 34 Nursing homes PCT017C030 34 Hospitals/wards and hospices for chronically ill PCT017C031 34 Mental (Psychiatric) hospitals or wards PCT017C032 34 Juvenile institutions PCT017C033 34 Other institutions PCT017C034 34 | | | | _ | 9 |
| Correctional institutions PCT017C029 34 Nursing homes PCT017C030 34 Hospitals/wards and hospices for chronically ill PCT017C031 34 Mental (Psychiatric) hospitals or wards PCT017C032 34 Juvenile institutions PCT017C033 34 Other institutions PCT017C034 34 | | | | _ | 9 |
| Nursing homes PCT017C030 34 Hospitals/wards and hospices for chronically ill PCT017C031 34 Mental (Psychiatric) hospitals or wards PCT017C032 34 Juvenile institutions PCT017C033 34 Other institutions PCT017C034 34 | | · · · | | _ | 9 |
| Hospitals/wards and hospices for chronically ill PCT017C031 34 Mental (Psychiatric) hospitals or wards PCT017C032 34 Juvenile institutions PCT017C033 34 Other institutions PCT017C034 34 | | | | _ | 9 |
| ill PCT017C031 34 Mental (Psychiatric) hospitals or wards PCT017C032 34 Juvenile institutions PCT017C033 34 Other institutions PCT017C034 34 | | | | 3. | 3 |
| Mental (Psychiatric) hospitals or wardsPCT017C03234Juvenile institutionsPCT017C03334Other institutionsPCT017C03434 | | | | 34 | 9 |
| Juvenile institutionsPCT017C03334Other institutionsPCT017C03434 | | | | _ | 9 |
| Other institutions PCT017C034 34 | | | | _ | 9 |
| | | | | _ | 9 |
| Noninstitutionalized population: PCT017C035 34 | | Noninstitutionalized population: | | _ | 9 |
| College dormitories (includes college quarters | | | | | |
| off campus) PCT017C036 34 | | | | 34 | 9 |
| Military quarters PCT017C037 34 | | • | | 34 | 9 |
| Other noninstitutional group quarters PCT017C038 34 | | Other noninstitutional group quarters | PCT017C038 | 34 | 9 |

7–218 Data Dictionary

| Table number | Table contents | Data dictionary reference name | Seg- ment | Max size |
|-----------------|--|---|--------------|-------------|
| PCT17C. | GROUP QUARTERS POPULATION BY SEX BY AGI BY GROUP QUARTERS TYPE (AMERICAN INDIAN | | | |
| | AND ALASKA NATIVE ALONE) [75]—Con. | | | |
| | Total—Con. | | | |
| | Female: | PCT017C039 | 34 | 9 |
| | Under 18 years: | PCT017C040 | 34 | 9 |
| | Institutionalized population: | PCT017C041 | 34 | 9 |
| | Correctional institutions | PCT017C042 | 34 | 9 |
| | Nursing homes | PCT017C043 | 34 | 9 |
| | Hospitals/wards and hospices for chronically | У | | |
| | ill | PCT017C044 | 34 | 9 |
| | Mental (Psychiatric) hospitals or wards | PCT017C045 | 34 | 9 |
| | Juvenile institutions | PCT017C046 | 34 | 9 |
| | Other institutions | PCT017C047 | 34 | 9 |
| | Noninstitutionalized population: | PCT017C048 | 34 | 9 |
| | College dormitories (includes college quarter | S | | |
| | off campus) | PCT017C049 | 34 | 9 |
| | Military quarters | PCT017C050 | 34 | 9 |
| | Other noninstitutional group quarters | PCT017C051 | 34 | 9 |
| | 18 to 64 years: | PCT017C052 | 34 | 9 |
| | Institutionalized population: | PCT017C053 | 34 | 9 |
| | Correctional institutions | PCT017C054 | 34 | 9 |
| | Nursing homes | PCT017C055 | 34 | 9 |
| | Hospitals/wards and hospices for chronically | - | | |
| | ill | PCT017C056 | 34 | 9 |
| | Mental (Psychiatric) hospitals or wards | PCT017C057 | 34 | 9 |
| | Juvenile institutions | PCT017C058 | 34 | 9 |
| | Other institutions | PCT017C059 | 34 | 9 |
| | Noninstitutionalized population: | PCT017C060 | 34 | 9 |
| | College dormitories (includes college quarter | | 2.4 | 0 |
| | off campus) | PCT017C061 | 34 | 9 |
| | Military quarters | PCT017C062 | 34 | 9 |
| | Other noninstitutional group quarters | PCT017C063 | 34 | 9 |
| | 65 years and over: | PCT017C064 | 34 34 | 9 |
| | Institutionalized population: Correctional institutions | PCT017C065 | 34 34 | 9 |
| | | PCT017C066 | 34 34 | 9 |
| | Nursing homes | PCT017C067 | 34 | 9 |
| | Hospitals/wards and hospices for chronically ill | у РСТ017С068 | 34 | 0 |
| | | PCT017C068 PCT017C069 | 34 34 | 9 |
| | Mental (Psychiatric) hospitals or wards Juvenile institutions | PCT017C069 PCT017C070 | 34 34 | 9 9 |
| | Other institutions | PCT017C070 | 34 | 9 |
| | | | 34 | 9 |
| | Noninstitutionalized population: College dormitories (includes college quarter) | PCT017C072 | 34 | 9 |
| | Conede aorinnones uncludes collede duarter | 3 | | |
| | | | 2.4 | 0 |
| | off campus) Military quarters | PCT017C073 PCT017C074 | 34 34 | 9 9 |

| Table number | Table contents | Data dictionary reference name | Seg- ment | Max size |
|-----------------|--|---|--------------|-------------|
| DCT17D | . GROUP QUARTERS POPULATION BY SEX BY AG | = | | |
| PC117D | BY GROUP QUARTERS TYPE (ASIAN ALONE) [75 | | | |
| | Universe: Population in group quarters who are Asian | _ | | |
| | alone | | | |
| | Total: | PCT017D001 | 34 | 9 |
| | Male: | PCT017D002 | 34 | 9 |
| | Under 18 years: | PCT017D003 | 34 | 9 |
| | Institutionalized population: | PCT017D004 | 34 | 9 |
| | Correctional institutions | PCT017D005 | 34 | 9 |
| | Nursing homes | PCT017D006 | 34 | 9 |
| | Hospitals/wards and hospices for chronically | У | | |
| | ill | PCT017D007 | 34 | 9 |
| | Mental (Psychiatric) hospitals or wards | PCT017D008 | 34 | 9 |
| | Juvenile institutions | PCT017D009 | 34 | 9 |
| | Other institutions | PCT017D010 | 34 | 9 |
| | Noninstitutionalized population: | PCT017D011 | 34 | 9 |
| | College dormitories (includes college quarter | S | | |
| | off campus) | PCT017D012 | 34 | 9 |
| | Military quarters | PCT017D013 | 34 | 9 |
| | Other noninstitutional group quarters | PCT017D014 | 34 | 9 |
| | 18 to 64 years: | PCT017D015 | 34 | 9 |
| | Institutionalized population: | PCT017D016 | 34 | 9 |
| | Correctional institutions | PCT017D017 | 34 | 9 |
| | Nursing homes | PCT017D018 | 34 | 9 |
| | Hospitals/wards and hospices for chronically | У | | |
| | ill | PCT017D019 | 34 | 9 |
| | Mental (Psychiatric) hospitals or wards | PCT017D020 | 34 | 9 |
| | Juvenile institutions | PCT017D021 | 34 | 9 |
| | Other institutions | PCT017D022 | 34 | 9 |
| | Noninstitutionalized population: | PCT017D023 | 34 | 9 |
| | College dormitories (includes college quarter | S | | |
| | off campus) | PCT017D024 | 34 | 9 |
| | Military quarters | PCT017D025 | 34 | 9 |
| | Other noninstitutional group quarters | PCT017D026 | 34 | 9 |
| | 65 years and over: | PCT017D027 | 34 | 9 |
| | Institutionalized population: | PCT017D028 | 34 | 9 |
| | Correctional institutions | PCT017D029 | 34 | 9 |
| | Nursing homes | PCT017D030 | 34 | 9 |
| | Hospitals/wards and hospices for chronicall | У | | |
| | ill | PCT017D031 | 34 | 9 |
| | Mental (Psychiatric) hospitals or wards | PCT017D032 | 34 | 9 |
| | Juvenile institutions | PCT017D033 | 34 | 9 |
| | Other institutions | PCT017D034 | 34 | 9 |
| | Noninstitutionalized population: | PCT017D035 | 34 | 9 |
| | College dormitories (includes college quarter | S | | |
| | off campus) | PCT017D036 | 34 | 9 |
| | Military quarters | PCT017D037 | 34 | 9 |
| | Other noninstitutional group quarters | PCT017D038 | 34 | 9 |
| | | | | |

7–220 Data Dictionary

| Table number | Table contents | Data dictionary reference name | Seg- ment | Max size |
|-----------------|---|---|--------------|-------------|
| DCT17D | CROUD OHARTERS BORIN ATION BY SEV BY ACE | | | |
| PC117D | . GROUP QUARTERS POPULATION BY SEX BY AGE BY GROUP QUARTERS TYPE (ASIAN ALONE) [75]—Con. | | | |
| | Total—Con. | | | |
| | Female: | PCT017D039 | 34 | 9 |
| | Under 18 years: | PCT017D039 | 34 | 9 |
| | Institutionalized population: | PCT017D040 | 34 | 9 |
| | Correctional institutions | PCT017D041 | 34 | 9 |
| | Nursing homes | PCT017D042 | 34 | 9 |
| | Hospitals/wards and hospices for chronically | 10170043 | 74 | 9 |
| | ill | PCT017D044 | 34 | 9 |
| | Mental (Psychiatric) hospitals or wards | PCT017D044 | 34 | 9 |
| | Juvenile institutions | PCT017D043 | 34 | 9 |
| | Other institutions | PCT017D040 | 34 | 9 |
| | Noninstitutionalized population: | PCT017D047 | 34 | 9 |
| | College dormitories (includes college quarters | 10170040 | 74 | 9 |
| | off campus) | PCT017D049 | 34 | 9 |
| | Military quarters | PCT017D049 | 34 | 9 |
| | Other noninstitutional group quarters | PCT017D030 | 34 | 9 |
| | 18 to 64 years: | PCT017D031 | 34 | 9 |
| | Institutionalized population: | PCT017D032 | 34 | 9 |
| | Correctional institutions | PCT017D053 | 34 | 9 |
| | | PCT017D034 PCT017D055 | 34 | 9 |
| | Nursing homes Hospitals/wards and hospices for chronically | PC1017D033 | 34 | 9 |
| | ill | PCT017D056 | 34 | 9 |
| | Mental (Psychiatric) hospitals or wards | PCT017D030 | 34 | 9 |
| | Juvenile institutions | PCT017D037 | 34 | 9 |
| | Other institutions | PCT017D038 | 34 | 9 |
| | Noninstitutionalized population: | PCT017D039 | 34 | 9 |
| | College dormitories (includes college quarters | FC1017D000 | 34 | 9 |
| | off campus) | PCT017D061 | 34 | 9 |
| | Military quarters | PCT017D061 | 34 | 9 |
| | Other noninstitutional group quarters | PCT017D002 | 34 | 9 |
| | 65 years and over: | PCT017D063 | 34 | 9 |
| | Institutionalized population: | PCT017D004 | 34 | 9 |
| | Correctional institutions | PCT017D065 | 34 | 9 |
| | Nursing homes | PCT017D067 | 34 | 9 |
| | Hospitals/wards and hospices for chronically | 1017007 | 34 | 3 |
| | ill | PCT017D068 | 34 | 9 |
| | Mental (Psychiatric) hospitals or wards | PCT017D069 | 34 | 9 |
| | Juvenile institutions | PCT017D003 | 34 | 9 |
| | Other institutions | PCT017D070 | 34 | 9 |
| | Noninstitutionalized population: | PCT017D071 | 34 | 9 |
| | College dormitories (includes college quarters | 10170072 | 24 | 9 |
| | off campus) | PCT017D073 | 34 | 0 |
| | Military quarters | PCT017D073 | 34 34 | 9 |
| | | PCT017D074 PCT017D075 | 34 34 | 9 |
| | Other noninstitutional group quarters | FC101/D0/3 | 54 | 9 |

| Table number | Table contents | Data dictionary reference name | Seg- ment | Max size |
|-----------------|--|---|--------------|-------------|
| PCT17E. | GROUP QUARTERS POPULATION BY SEX BY AGE BY GROUP QUARTERS TYPE (NATIVE HAWAIIAN AND OTHER PACIFIC ISLANDER ALONE) [75] Universe: Population in group quarters who are Native Hawaiian and Other Pacific Islander alone | | | |
| | Total: | PCT017E001 | 34 | 9 |
| | Male: | PCT017E001 | 34 | 9 |
| | Under 18 years: | PCT017E002 | 34 | 9 |
| | Institutionalized population: | PCT017E003 | 34 | 9 |
| | Correctional institutions | PCT017E004 | 34 | 9 |
| | Nursing homes | PCT017E006 | 34 | 9 |
| | Hospitals/wards and hospices for chronically | 10171000 | 74 | 9 |
| | ill | PCT017E007 | 34 | 9 |
| | Mental (Psychiatric) hospitals or wards | PCT017E007 | 34 | 9 |
| | Juvenile institutions | PCT017E009 | 34 | 9 |
| | Other institutions | PCT017E010 | 34 | 9 |
| | Noninstitutionalized population: | PCT017E011 | 34 | 9 |
| | College dormitories (includes college quarters | 10172011 | 31 | 3 |
| | off campus) | PCT017E012 | 34 | 9 |
| | Military quarters | PCT017E012 | 34 | 9 |
| | Other noninstitutional group quarters | PCT017E014 | 34 | 9 |
| | 18 to 64 years: | PCT017E015 | 34 | 9 |
| | Institutionalized population: | PCT017E016 | 34 | 9 |
| | Correctional institutions | PCT017E017 | 34 | 9 |
| | Nursing homes | PCT017E018 | 34 | 9 |
| | Hospitals/wards and hospices for chronically | | | |
| | ill | PCT017E019 | 34 | 9 |
| | Mental (Psychiatric) hospitals or wards | PCT017E020 | 34 | 9 |
| | Juvenile institutions | PCT017E021 | 34 | 9 |
| | Other institutions | PCT017E022 | 34 | 9 |
| | Noninstitutionalized population: | PCT017E023 | 34 | 9 |
| | College dormitories (includes college quarters | | | |
| | off campus) | PCT017E024 | 34 | 9 |
| | Military quarters | PCT017E025 | 34 | 9 |
| | Other noninstitutional group quarters | PCT017E026 | 34 | 9 |
| | 65 years and over: | PCT017E027 | 34 | 9 |
| | Institutionalized population: | PCT017E028 | 34 | 9 |
| | Correctional institutions | PCT017E029 | 34 | 9 |
| | Nursing homes | PCT017E030 | 34 | 9 |
| | Hospitals/wards and hospices for chronically | | | |
| | ill | PCT017E031 | 34 | 9 |
| | Mental (Psychiatric) hospitals or wards | PCT017E032 | 34 | 9 |
| | Juvenile institutions | PCT017E033 | 34 | 9 |
| | Other institutions | PCT017E034 | 34 | 9 |
| | Noninstitutionalized population: College dormitories (includes college quarters | PCT017E035 | 34 | 9 |
| | off campus) | PCT017E036 | 34 | 9 |
| | Military quarters | PCT017E037 | 34 | 9 |
| | Other noninstitutional group quarters | PCT017E038 | 34 | 9 |

7–222 Data Dictionary

| Table number | Table contents | Data dictionary reference name | Seg- ment | Max size |
|-----------------|---|---|--------------|-------------|
| DCT17E | CROUD QUARTERS ROBULATION BY SEV BY ACE | | | |
| PCTT/E | GROUP QUARTERS POPULATION BY SEX BY AGE BY GROUP QUARTERS TYPE (NATIVE HAWAIIAN | | | |
| | AND OTHER PACIFIC ISLANDER ALONE) [75]—Con. | | | |
| | Total—Con. | | | |
| | Female: | PCT017E039 | 34 | 9 |
| | Under 18 years: | PCT017E040 | 34 | 9 |
| | Institutionalized population: | PCT017E041 | 34 | 9 |
| | Correctional institutions | PCT017E042 | 34 | 9 |
| | Nursing homes | PCT017E043 | 34 | 9 |
| | Hospitals/wards and hospices for chronically | | | |
| | ill | PCT017E044 | 34 | 9 |
| | Mental (Psychiatric) hospitals or wards | PCT017E045 | 34 | 9 |
| | Juvenile institutions | PCT017E046 | 34 | 9 |
| | Other institutions | PCT017E047 | 34 | 9 |
| | Noninstitutionalized population: | PCT017E048 | 34 | 9 |
| | College dormitories (includes college quarters | | | |
| | off campus) | PCT017E049 | 34 | 9 |
| | Military quarters | PCT017E050 | 34 | 9 |
| | Other noninstitutional group quarters | PCT017E051 | 34 | 9 |
| | 18 to 64 years: | PCT017E052 | 34 | 9 |
| | Institutionalized population: | PCT017E053 | 34 | 9 |
| | Correctional institutions | PCT017E054 | 34 | 9 |
| | Nursing homes | PCT017E055 | 34 | 9 |
| | Hospitals/wards and hospices for chronically | DOTO 1 = 50 = 6 | 2.4 | • |
| | ill | PCT017E056 | 34 | 9 |
| | Mental (Psychiatric) hospitals or wards | PCT017E057 | 34 | 9 |
| | Juvenile institutions | PCT017E058 | 34 | 9 |
| | Other institutions | PCT017E059 | 34 | 9 |
| | Noninstitutionalized population: | PCT017E060 | 34 | 9 |
| | College dormitories (includes college quarters off campus) | PCT017E061 | 34 | 9 |
| | Military quarters | PCT017E061 | 34 | 9 |
| | Other noninstitutional group quarters | PCT017E062 | 34 | 9 |
| | 65 years and over: | PCT017E063 | 34 | 9 |
| | Institutionalized population: | PCT017E065 | 34 | 9 |
| | Correctional institutions | PCT017E066 | 34 | 9 |
| | Nursing homes | PCT017E067 | 34 | 9 |
| | Hospitals/wards and hospices for chronically | | | |
| | ill | PCT017E068 | 34 | 9 |
| | Mental (Psychiatric) hospitals or wards | PCT017E069 | 34 | 9 |
| | Juvenile institutions | PCT017E070 | 34 | 9 |
| | Other institutions | PCT017E071 | 34 | 9 |
| | Noninstitutionalized population: | PCT017E072 | 34 | 9 |
| | College dormitories (includes college quarters | | | |
| | off campus) | PCT017E073 | 34 | 9 |
| | Military quarters | PCT017E074 | 34 | 9 |
| | Other noninstitutional group quarters | PCT017E075 | 34 | 9 |
| | | | | |

| Table number | Table contents | Data dictionary reference name | Seg- ment | Max size |
|-----------------|--|---|--------------|--------------|
| File 35 | File Linking Fields (comma delimited) | | | |
| | Field name | Data dictionary reference name | MAX size | Data type |
| | ntification .SAbbreviation (USPS) | FILEID STUSAB | 6 2 | A/N A |
| Charact | eristic Iteration | CHARITER | 3 | A/N |
| | eristic Iteration File Sequence Number Record Number | CIFSN LOGRECNO | 2 7 | A/N N |
| PCT17F | GROUP QUARTERS POPULATION BY SEX BY AGE BY GROUP QUARTERS TYPE (SOME OTHER RACE ALONE) [75] Universe: Population in group quarters who are Some other race alone | | | |
| | other race alone Total: | PCT017F001 | 35 | 0 |
| | Male: | PCT017F001 | 35 | 9 |
| | Under 18 years: | PCT017F002 | 35 | 9 |
| | Institutionalized population: | PCT017F003 | 35 | 9 |
| | Correctional institutions | PCT017F004 | 35 | 9 |
| | Nursing homes | PCT017F006 | 35 | 9 |
| | Hospitals/wards and hospices for chronically | 10171000 | 33 | 3 |
| | ill | PCT017F007 | 35 | 9 |
| | Mental (Psychiatric) hospitals or wards | PCT017F008 | 35 | 9 |
| | Juvenile institutions | PCT017F009 | 35 | 9 |
| | Other institutions | PCT017F010 | 35 | 9 |
| | Noninstitutionalized population: | PCT017F011 | 35 | 9 |
| | College dormitories (includes college quarters | | | |
| | off campus) | PCT017F012 | 35 | 9 |
| | Military quarters | PCT017F013 | 35 | 9 |
| | Other noninstitutional group quarters | PCT017F014 | 35 | 9 |
| | 18 to 64 years: | PCT017F015 | 35 | 9 |
| | Institutionalized population: | PCT017F016 | 35 | 9 |
| | Correctional institutions | PCT017F017 | 35 | 9 |
| | Nursing homes Hospitals/wards and hospices for chronically | PCT017F018 | 35 | 9 |
| | ill | PCT017F019 | 35 | 9 |
| | Mental (Psychiatric) hospitals or wards | PCT017F020 | 35 | 9 |
| | Juvenile institutions | PCT017F021 | 35 | 9 |
| | Other institutions | PCT017F022 | 35 | 9 |
| | Noninstitutionalized population: College dormitories (includes college quarters | PCT017F023 | 35 | 9 |
| | off campus) | PCT017F024 | 35 | 0 |
| | Military quarters | PCT017F024 PCT017F025 | 35 | 9 |
| | Other noninstitutional group quarters | PCT017F025 | 35 | 9 |
| | Other hollinstitutional group quarters | 10171020 | 33 | 9 |

7–224 Data Dictionary

| Table number | Table contents | Data dictionary reference name | Seg- ment | Max size |
|-----------------|--|---|--------------|-------------|
| | | | | |
| PCT17F. | GROUP QUARTERS POPULATION BY SEX BY AGE | | | |
| | BY GROUP QUARTERS TYPE (SOME OTHER RACE | | | |
| | ALONE) [75]—Con. Total—Con. | | | |
| | Male—Con. | | | |
| | | DCT017E027 | 25 | 0 |
| | 65 years and over: Institutionalized population: | PCT017F027 PCT017F028 | 35 35 | 9 |
| | Correctional institutions | PCT017F028 | 35 | 9 |
| | Nursing homes | PCT017F029 | 35 | 9 |
| | Hospitals/wards and hospices for chronically | 10171030 | 33 | 9 |
| | ill | PCT017F031 | 35 | 9 |
| | Mental (Psychiatric) hospitals or wards | PCT017F031 | 35 | 9 |
| | Juvenile institutions | PCT017F032 | 35 | 9 |
| | Other institutions | PCT017F033 | 35 | 9 |
| | Noninstitutionalized population: | PCT017F035 | 35 | 9 |
| | College dormitories (includes college quarters | 10171033 | 33 | 9 |
| | off campus) | PCT017F036 | 35 | 9 |
| | Military quarters | PCT017F037 | 35 | 9 |
| | Other noninstitutional group quarters | PCT017F037 | 35 | 9 |
| | Female: | PCT017F039 | 35 | 9 |
| | Under 18 years: | PCT017F049 | 35 | 9 |
| | Institutionalized population: | PCT017F040 | 35 | 9 |
| | Correctional institutions | PCT017F041 | 35 | 9 |
| | Nursing homes | PCT017F042 | 35 | 9 |
| | Hospitals/wards and hospices for chronically | PC1017F043 | 33 | 9 |
| | ill | PCT017F044 | 35 | 9 |
| | Mental (Psychiatric) hospitals or wards | PCT017F044 | 35 | 9 |
| | Juvenile institutions | PCT017F046 | 35 | 9 |
| | Other institutions | PCT017F047 | 35 | 9 |
| | Noninstitutionalized population: | PCT017F047 | 35 | 9 |
| | College dormitories (includes college quarters | FC10171046 | 33 | 9 |
| | off campus) | PCT017F049 | 35 | 9 |
| | Military quarters | PCT017F050 | 35 | 9 |
| | Other noninstitutional group quarters | PCT017F051 | 35 | 9 |
| | 18 to 64 years: | PCT017F051 | 35 | 9 |
| | Institutionalized population: | PCT017F053 | 35 | 9 |
| | Correctional institutions | PCT017F054 | 35 | 9 |
| | Nursing homes | PCT017F055 | 35 | 9 |
| | Hospitals/wards and hospices for chronically | 10171033 | 33 | 5 |
| | ill | PCT017F056 | 35 | 9 |
| | Mental (Psychiatric) hospitals or wards | PCT017F057 | 35 | 9 |
| | Juvenile institutions | PCT017F058 | 35 | 9 |
| | Other institutions | PCT017F059 | 35 | 9 |
| | Noninstitutionalized population: | PCT017F060 | 35 | 9 |
| | College dormitories (includes college quarters | 10171000 | 33 | 9 |
| | off campus) | PCT017F061 | 35 | 0 |
| | Military quarters | PCT017F062 | 35 | 9 9 |
| | Other noninstitutional group quarters | PCT017F062 | 35 | 9 |
| | Other normistitutional group quarters | 1 C 1 U 1 / F U U 3 | 33 | 9 |

| Table number | Table contents | Data dictionary reference name | Seg- ment | Max size |
|-----------------|--|---|--------------|-------------|
| PCT 1 7F. | GROUP QUARTERS POPULATION BY SEX BY AGE BY GROUP QUARTERS TYPE (SOME OTHER RACE ALONE) [75]—Con. Total—Con. | | | |
| | Female—Con. | 2070175064 | | |
| | 65 years and over: | PCT017F064 | 35 | 9 |
| | Institutionalized population: Correctional institutions | PCT017F065 PCT017F066 | 35 35 | 9 |
| | Nursing homes | PCT017F067 | 35 | 9 |
| | Hospitals/wards and hospices for chronically | | 33 | 5 |
| | ill | PCT017F068 | 35 | 9 |
| | Mental (Psychiatric) hospitals or wards | PCT017F069 | 35 | 9 |
| | Juvenile institutions | PCT017F070 | 35 | 9 |
| | Other institutions | PCT017F071 | 35 | 9 |
| | Noninstitutionalized population: College dormitories (includes college quarters | PCT017F072 | 35 | 9 |
| | off campus) | PCT017F073 | 35 | 9 |
| | Military quarters | PCT017F074 | 35 | 9 |
| | Other noninstitutional group quarters | PCT017F075 | 35 | 9 |
| 101170 | GROUP QUARTERS POPULATION BY SEX BY AGE BY GROUP QUARTERS TYPE (TWO OR MORE RACES) [75] Universe: Population in group quarters who are Two or more races |) | | |
| | Total: | PCT017G001 | 35 | 9 |
| | Male: | PCT017G002 | 35 | 9 |
| | Under 18 years: | PCT017G003 | 35 | 9 |
| | Institutionalized population: | PCT017G004 | 35 | 9 |
| | Correctional institutions | PCT017G005 | 35 | 9 |
| | Nursing homes | PCT017G006 | 35 | 9 |
| | Hospitals/wards and hospices for chronically | | 2.5 | 0 |
| | ill Mental (Psychiatric) hospitals or wards | PCT017G007 PCT017G008 | 35 35 | 9 |
| | Juvenile institutions | PCT017G008 | 35 | 9 |
| | Other institutions | PCT017G003 | 35 | 9 |
| | Noninstitutionalized population: | PCT017G011 | 35 | 9 |
| | College dormitories (includes college quarters | | | |
| | off campus) | PCT017G012 | 35 | 9 |
| | Military quarters | PCT017G013 | 35 | 9 |
| | Other noninstitutional group quarters | PCT017G014 | 35 | 9 |
| | 18 to 64 years: | PCT017G015 | 35 | 9 |
| | Institutionalized population: | PCT017G016 | 35 | 9 |
| | Correctional institutions | PCT017G017 | 35 | 9 |
| | Nursing homes Hospitals/wards and hospices for chronically | PCT017G018 | 35 | 9 |
| | ill | PCT017G019 | 35 | 9 |
| | | PCT017G019 | 35 | 9 |
| | Mental (Psychiatric) nospitals or wards | PC101/G020 | | 9 |
| | Mental (Psychiatric) hospitals or wards Juvenile institutions | PCT017G020 | 35 | 9 |

7–226 Data Dictionary

| Table number | Table contents | Data dictionary reference name | Seg- ment | Max size |
|-----------------|---|---|--------------|-------------|
| DCT17C | CROUP QUARTERS POPULATION BY SEV BY ACE | | | |
| PC11/G | . GROUP QUARTERS POPULATION BY SEX BY AGE BY GROUP QUARTERS TYPE (TWO OR MORE RACES) | | | |
| | [75]—Con. | | | |
| | Total—Con. | | | |
| | Male—Con. | | | |
| | 18 to 64 years—Con. | | | |
| | Noninstitutionalized population: | PCT017G023 | 35 | 9 |
| | College dormitories (includes college quarters | | | |
| | off campus) | PCT017G024 | 35 | 9 |
| | Military quarters | PCT017G025 | 35 | 9 |
| | Other noninstitutional group quarters | PCT017G026 | 35 | 9 |
| | 65 years and over: | PCT017G027 | 35 | 9 |
| | Institutionalized population: Correctional institutions | PCT017G028 | 35 35 | 9 |
| | Nursing homes | PCT017G029 PCT017G030 | 35 | 9 |
| | Hospitals/wards and hospices for chronically | 10170030 | 33 | 9 |
| | ill | PCT017G031 | 35 | 9 |
| | Mental (Psychiatric) hospitals or wards | PCT017G032 | 35 | 9 |
| | Juvenile institutions | PCT017G033 | 35 | 9 |
| | Other institutions | PCT017G034 | 35 | 9 |
| | Noninstitutionalized population: | PCT017G035 | 35 | 9 |
| | College dormitories (includes college quarters | | | |
| | off campus) | PCT017G036 | 35 | 9 |
| | Military quarters | PCT017G037 | 35 | 9 |
| | Other noninstitutional group quarters | PCT017G038 | 35 | 9 |
| | Female: | PCT017G039 PCT017G040 | 35 35 | 9 9 |
| | Under 18 years: Institutionalized population: | PCT017G040 PCT017G041 | 35 | 9 |
| | Correctional institutions | PCT017G041 | 35 | 9 |
| | Nursing homes | PCT017G043 | 35 | 9 |
| | Hospitals/wards and hospices for chronically | | | |
| | ill | PCT017G044 | 35 | 9 |
| | Mental (Psychiatric) hospitals or wards | PCT017G045 | 35 | 9 |
| | Juvenile institutions | PCT017G046 | 35 | 9 |
| | Other institutions | PCT017G047 | 35 | 9 |
| | Noninstitutionalized population: | PCT017G048 | 35 | 9 |
| | College dormitories (includes college quarters | DCT017C040 | 2.5 | 0 |
| | off campus) | PCT017G049 | 35 | 9 |
| | Military quarters Other noninstitutional group quarters | PCT017G050 PCT017G051 | 35 35 | 9 9 |
| | 18 to 64 years: | PCT017G031 | 35 | 9 |
| | Institutionalized population: | PCT017G052 | 35 | 9 |
| | Correctional institutions | PCT017G054 | 35 | 9 |
| | Nursing homes | PCT017G055 | 35 | 9 |
| | Hospitals/wards and hospices for chronically | | | 3 |
| | ill | PCT017G056 | 35 | 9 |
| | Mental (Psychiatric) hospitals or wards | PCT017G057 | 35 | 9 |
| | Juvenile institutions | PCT017G058 | 35 | 9 |
| | Other institutions | PCT017G059 | 35 | 9 |

| Table number | Table contents | Data dictionary reference name | Seg- ment | Max size |
|-----------------|--|---|--------------|-------------|
| | | | • | |
| PCT17G | . GROUP QUARTERS POPULATION BY SEX BY AGE | | | |
| | BY GROUP QUARTERS TYPE (TWO OR MORE RACES) | | | |
| | [75]—Con. | | | |
| | Total—Con. Female—Con. | | | |
| | | | | |
| | 18 to 64 years—Con. | DCT017C060 | 35 | 0 |
| | Noninstitutionalized population: | PCT017G060 | 33 | 9 |
| | College dormitories (includes college quarters | DCT017C0C1 | 2.5 | 0 |
| | off campus) | PCT017G061 | 35 35 | 9 |
| | Military quarters | PCT017G062 | 35 | 9 |
| | Other noninstitutional group quarters | PCT017G063 | 35 | 9 |
| | 65 years and over: | PCT017G064 | | 9 |
| | Institutionalized population: | PCT017G065 PCT017G066 | 35 | 9 |
| | Correctional institutions | | 35 | 9 |
| | Nursing homes | PCT017G067 | 35 | 9 |
| | Hospitals/wards and hospices for chronically | | 2.5 | 0 |
| | ill | PCT017G068 | 35 | 9 |
| | Mental (Psychiatric) hospitals or wards | PCT017G069 | 35 | 9 |
| | Juvenile institutions | PCT017G070 | 35 | 9 |
| | Other institutions | PCT017G071 | 35 | 9 |
| | Noninstitutionalized population: | PCT017G072 | 35 | 9 |
| | College dormitories (includes college quarters | DCT017C072 | 2.5 | 0 |
| | off campus) | PCT017G073 | 35 | 9 |
| | Military quarters | PCT017G074 | 35 | 9 |
| | Other noninstitutional group quarters | PCT017G075 | 35 | 9 |
| PCT17H | . GROUP QUARTERS POPULATION BY SEX BY AGE | | | |
| | BY GROUP QUARTERS TYPE (HISPANIC OR LATINO) | | | |
| | [75] | | | |
| | Universe: Population in group quarters who are | | | |
| | Hispanic or Latino | | | |
| | Total: | PCT017H001 | 35 | 9 |
| | Male: | PCT017H002 | 35 | 9 |
| | Under 18 years: | PCT017H003 | 35 | 9 |
| | Institutionalized population: | PCT017H004 | 35 | 9 |
| | Correctional institutions | PCT017H005 | 35 | 9 |
| | Nursing homes | PCT017H006 | 35 | 9 |
| | Hospitals/wards and hospices for chronically | | | |
| | ill | PCT017H007 | 35 | 9 |
| | Mental (Psychiatric) hospitals or wards | PCT017H008 | 35 | 9 |
| | Juvenile institutions | PCT017H009 | 35 | 9 |
| | Other institutions | PCT017H010 | 35 | 9 |
| | Noninstitutionalized population: | PCT017H011 | 35 | 9 |
| | College dormitories (includes college quarters | | | |
| | off campus) | PCT017H012 | 35 | 9 |
| | Military quarters | PCT017H013 | 35 | 9 |
| | Other noninstitutional group quarters | PCT017H014 | 35 | 9 |
| | 5 J n | - | | |

7–228 Data Dictionary

| Table number | Table contents | Data dictionary reference name | Seg- ment | Max size |
|-----------------|--|---|--------------|-------------|
| PCT17H | . GROUP QUARTERS POPULATION BY SEX BY AGE | | | |
| | BY GROUP QUARTERS TYPE (HISPANIC OR LATINO) | | | |
| | [75]—Con. | | | |
| | Total—Con. | | | |
| | Male—Con. | DCT017U01F | 2.5 | 0 |
| | 18 to 64 years: | PCT017H015 | 35 | 9 |
| | Institutionalized population: | PCT017H016 | 35 | 9 |
| | Correctional institutions | PCT017H017 | 35 | 9 |
| | Nursing homes | PCT017H018 | 35 | 9 |
| | Hospitals/wards and hospices for chronically ill | PCT017H019 | 35 | 0 |
| | Mental (Psychiatric) hospitals or wards | PCT017H019 | 35 35 | 9 |
| | Juvenile institutions | PCT017H020 | 35 | 9 |
| | Other institutions | PCT017H021 | 35 | 9 |
| | Noninstitutionalized population: | PCT017H022 | 35 | 9 |
| | College dormitories (includes college quarters | | 33 | 9 |
| | off campus) | PCT017H024 | 35 | 9 |
| | Military quarters | PCT017H025 | 35 | 9 |
| | Other noninstitutional group quarters | PCT017H026 | 35 | 9 |
| | 65 years and over: | PCT017H027 | 35 | 9 |
| | Institutionalized population: | PCT017H028 | 35 | 9 |
| | Correctional institutions | PCT017H028 | 35 | 9 |
| | Nursing homes | PCT017H029 | 35 35 | 9 |
| | Hospitals/wards and hospices for chronically | | 33 | 9 |
| | ill | PCT017H031 | 35 | 9 |
| | Mental (Psychiatric) hospitals or wards | PCT017H031 | 35 | 9 |
| | Juvenile institutions | PCT017H032 | 35 | 9 |
| | Other institutions | PCT017H033 | 35 | 9 |
| | Noninstitutionalized population: | PCT017H035 | 35 | 9 |
| | College dormitories (includes college quarters | | 33 | 9 |
| | off campus) | PCT017H036 | 35 | 9 |
| | Military quarters | PCT017H037 | 35 | 9 |
| | Other noninstitutional group quarters | PCT017H038 | 35 | 9 |
| | Female: | PCT017H039 | 35 | 9 |
| | Under 18 years: | PCT017H040 | 35 | 9 |
| | Institutionalized population: | PCT017H041 | 35 | 9 |
| | Correctional institutions | PCT017H042 | 35 | 9 |
| | Nursing homes | PCT017H043 | 35 | 9 |
| | Hospitals/wards and hospices for chronically | | 33 | 3 |
| | ill | PCT017H044 | 35 | 9 |
| | Mental (Psychiatric) hospitals or wards | PCT017H045 | 35 | 9 |
| | Juvenile institutions | PCT017H046 | 35 | 9 |
| | Other institutions | PCT017H047 | 35 | 9 |
| | Noninstitutionalized population: | PCT017H048 | 35 | 9 |
| | College dormitories (includes college quarters | | 55 | 5 |
| | off campus) | PCT017H049 | 35 | 9 |
| | Military quarters | PCT017H050 | 35 | 9 |
| | Other noninstitutional group quarters | PCT017H051 | 35 | 9 |
| | | | | 9 |

| - | | | | |
|-----------------|--|---|--------------|-------------|
| Table number | Table contents | Data dictionary reference name | Seg- ment | Max size |
| | | | | |
| PCT17H | GROUP QUARTERS POPULATION BY SEX BY AGI | | | |
| | BY GROUP QUARTERS TYPE (HISPANIC OR LATINO |) | | |
| | [75]—Con. Total—Con. | | | |
| | Female—Con. | | | |
| | 18 to 64 years: | PCT017H052 | 35 | 9 |
| | Institutionalized population: | PCT017H032 PCT017H053 | 35 | 9 |
| | Correctional institutions | PCT017H033 | 35 | 9 |
| | Nursing homes | PCT017H034 PCT017H055 | 35 | 9 |
| | Hospitals/wards and hospices for chronically | | 33 | 9 |
| | ill | PCT017H056 | 35 | 9 |
| | Mental (Psychiatric) hospitals or wards | PCT017H057 | 35 | 9 |
| | Juvenile institutions | PCT017H057 | 35 | 9 |
| | Other institutions | PCT017H058 | 35 | 9 |
| | Noninstitutionalized population: | PCT017H060 | 35 | 9 |
| | College dormitories (includes college quarters | | 33 | 3 |
| | off campus) | PCT017H061 | 35 | 9 |
| | Military quarters | PCT017H062 | 35 | 9 |
| | Other noninstitutional group quarters | PCT017H063 | 35 | 9 |
| | 65 years and over: | PCT017H064 | 35 | 9 |
| | Institutionalized population: | PCT017H065 | 35 | 9 |
| | Correctional institutions | PCT017H066 | 35 | 9 |
| | Nursing homes | PCT017H067 | 35 | 9 |
| | Hospitals/wards and hospices for chronically | | 33 | 3 |
| | ill | PCT017H068 | 35 | 9 |
| | Mental (Psychiatric) hospitals or wards | PCT017H069 | 35 | 9 |
| | Juvenile institutions | PCT017H070 | 35 | 9 |
| | Other institutions | PCT017H071 | 35 | 9 |
| | Noninstitutionalized population: | PCT017H071 | 35 | 9 |
| | College dormitories (includes college quarters | | 33 | 3 |
| | off campus) | PCT017H073 | 35 | 9 |
| | Military quarters | PCT017H074 | 35 | 9 |
| | Other noninstitutional group quarters | PCT017H075 | 35 | 9 |
| | other normstitutional group quarters | 101711075 | 33 | 3 |
| File 36 | File Linking Fields (comma delimited) | | | |
| | | Data | | |
| | Field name | dictionary reference | MAX | Data |
| | | name | size | type |
| File Iden | itification | FILEID | 6 | A/N |
| State/U. | SAbbreviation (USPS) | STUSAB | 2 | Α |
| Characte | eristic Iteration | CHARITER | 3 | A/N |
| | eristic Iteration File Sequence Number | CIFSN | 2 | A/N |
| Logical I | Record Number | LOGRECNO | 7 | N |
| | | | | |

7–230 Data Dictionary

| Table number | Table contents | Data dictionary reference name | Seg- ment | Max size |
|-----------------|--|---|--------------|-------------|
| | | <u> </u> | | |
| PCT 171. | GROUP QUARTERS POPULTION BY SEX BY AGE BY | | | |
| | GROUP QUARTERS TYPE (WHITE ALONE, NOT | | | |
| | HISPANIC OR LATINO) [75] | | | |
| | Universe: Population in group quarters who are White | | | |
| | alone, not Hispanic or Latino | DCT0171001 | 2.0 | 0 |
| | Total: Male: | PCT017I001 | 36 36 | 9 |
| | | PCT0171002 PCT0171003 | 36 | 9 |
| | Under 18 years: Institutionalized population: | PCT0171003 PCT0171004 | 36 | 9 |
| | Correctional institutions | PCT0171004 PCT0171005 | 36 | 9 |
| | Nursing homes | PCT0171003 | 36 | 9 |
| | Hospitals/wards and hospices for chronically | 10171000 | 30 | 3 |
| | ill | PCT017I007 | 36 | 9 |
| | Mental (Psychiatric) hospitals or wards | PCT017I008 | 36 | 9 |
| | Juvenile institutions | PCT017I009 | 36 | 9 |
| | Other institutions | PCT017I010 | 36 | 9 |
| | Noninstitutionalized population: | PCT017I011 | 36 | 9 |
| | College dormitories (includes college quarters | | | |
| | off campus) | PCT017I012 | 36 | 9 |
| | Military quarters | PCT017I013 | 36 | 9 |
| | Other noninstitutional group quarters | PCT017I014 | 36 | 9 |
| | 18 to 64 years: | PCT017I015 | 36 | 9 |
| | Institutionalized population: | PCT017I016 | 36 | 9 |
| | Correctional institutions | PCT017I017 | 36 | 9 |
| | Nursing homes | PCT017I018 | 36 | 9 |
| | Hospitals/wards and hospices for chronically | | | |
| | ill | PCT017I019 | 36 | 9 |
| | Mental (Psychiatric) hospitals or wards | PCT017I020 | 36 | 9 |
| | Juvenile institutions | PCT017I021 | 36 | 9 |
| | Other institutions | PCT017I022 | 36 | 9 |
| | Noninstitutionalized population: | PCT017I023 | 36 | 9 |
| | College dormitories (includes college quarters | | | |
| | off campus) | PCT017I024 | 36 | 9 |
| | Military quarters | PCT017I025 | 36 | 9 |
| | Other noninstitutional group quarters | PCT017I026 | 36 | 9 |
| | 65 years and over: | PCT017I027 | 36 | 9 |
| | Institutionalized population: | PCT017I028 | 36 | 9 |
| | Correctional institutions | PCT017I029 | 36 | 9 |
| | Nursing homes | PCT017I030 | 36 | 9 |
| | Hospitals/wards and hospices for chronically | DCT017I021 | 2.0 | 0 |
| | ill Montal (Daychiatric) hospitals or words | PCT017I031 | 36 36 | 9 |
| | Mental (Psychiatric) hospitals or wards Juvenile institutions | PCT017I032 PCT017I033 | 36 36 | 9 |
| | Other institutions | PCT0171033 PCT0171034 | 36 | 9 |
| | Noninstitutionalized population: | PCT0171034 PCT0171035 | 36 | 9 |
| | College dormitories (includes college quarters | 1 010171033 | 30 | 9 |
| | off campus) | PCT017I036 | 36 | 9 |
| | Military quarters | PCT0171030 PCT0171037 | 36 | 9 |
| | Other noninstitutional group quarters | PCT0171037 | 36 | 9 |
| | eme memberational group quarters | . 2. 3. 7. 1030 | 30 | 3 |

| Table number | Table contents | Data dictionary reference name | Seg- ment | Max size |
|-----------------|--|---|--------------|-------------|
| DCT 1 71 | GROUP QUARTERS POPULTION BY SEX BY AGE BY | - | | |
| PC1171. | GROUP QUARTERS TYPE (WHITE ALONE, NOT | | | |
| | HISPANIC OR LATINO) [75]—Con. | | | |
| | Total—Con. | | | |
| | Female: | PCT017I039 | 36 | 9 |
| | Under 18 years: | PCT017I040 | 36 | 9 |
| | Institutionalized population: | PCT017I041 | 36 | 9 |
| | Correctional institutions | PCT017I042 | 36 | 9 |
| | Nursing homes | PCT017I043 | 36 | 9 |
| | Hospitals/wards and hospices for chronically | | | |
| | ill | PCT017I044 | 36 | 9 |
| | Mental (Psychiatric) hospitals or wards | PCT017I045 | 36 | 9 |
| | Juvenile institutions | PCT017I046 | 36 | 9 |
| | Other institutions | PCT017I047 | 36 | 9 |
| | Noninstitutionalized population: | PCT017I048 | 36 | 9 |
| | College dormitories (includes college quarters | | | |
| | off campus) | PCT017I049 | 36 | 9 |
| | Military quarters | PCT017I050 | 36 | 9 |
| | Other noninstitutional group quarters | PCT017I051 | 36 | 9 |
| | 18 to 64 years: | PCT017I052 | 36 | 9 |
| | Institutionalized population: | PCT017I053 | 36 | 9 |
| | Correctional institutions Nursing homes | PCT017I054 PCT017I055 | 36 36 | 9 |
| | Hospitals/wards and hospices for chronically | FC10171033 | 30 | 9 |
| | ill | PCT017I056 | 36 | 9 |
| | Mental (Psychiatric) hospitals or wards | PCT0171057 | 36 | 9 |
| | Juvenile institutions | PCT017I057 | 36 | 9 |
| | Other institutions | PCT017I059 | 36 | 9 |
| | Noninstitutionalized population: | PCT017I060 | 36 | 9 |
| | College dormitories (includes college quarters | | | |
| | off campus) | PCT017I061 | 36 | 9 |
| | Military quarters | PCT017I062 | 36 | 9 |
| | Other noninstitutional group quarters | PCT017I063 | 36 | 9 |
| | 65 years and over: | PCT017I064 | 36 | 9 |
| | Institutionalized population: | PCT017I065 | 36 | 9 |
| | Correctional institutions | PCT017I066 | 36 | 9 |
| | Nursing homes | PCT017I067 | 36 | 9 |
| | Hospitals/wards and hospices for chronically | | | |
| | ill | PCT017I068 | 36 | 9 |
| | Mental (Psychiatric) hospitals or wards | PCT017I069 | 36 | 9 |
| | Juvenile institutions | PCT017I070 | 36 | 9 |
| | Other institutions | PCT017I071 | 36 | 9 |
| | Noninstitutionalized population: | PCT017I072 | 36 | 9 |
| | College dormitories (includes college quarters | | | |
| | off campus) | PCT017I073 | 36 | 9 |
| | Military quarters | PCT017I074 | 36 | 9 |
| | Other noninstitutional group quarters | PCT017I075 | 36 | 9 |

7–232 Data Dictionary

| Table number | Table contents | Data dictionary reference name | Seg- ment | Max size |
|--------------------|--|---|-------------------|----------------------|
| File 37 | File Linking Fields (comma delimited) | | | |
| | Field size | Data | | |
| | dictior refere na ntification | nary | Data type 6 | A/N |
| Charact Charact | .SAbbreviation (USPS) seristic Iteration seristic Iteration File Sequence Number Record Number | STUSAB CHARITER CIFSN LOGRECNO | 2 3 2 7 | A A/N A/N N |
| н1. | HOUSING UNITS [1] Universe: Housing units | | | |
| | Total | H001001 | 37 | 9 |
| H2. | URBAN AND RURAL [6] Universe: Housing units | | | |
| | Total: Urban: | H002001 H002002 | 37 37 | 9 |
| | Inside urbanized areas | H002002 | 37 | 9 |
| | Inside urban clusters | H002004 | 37 | 9 |
| | Rural | H002005 | 37 | 9 |
| | Not defined for this file | H002006 | 37 | 9 |
| Н3. | OCCUPANCY STATUS [3] | | | |
| | Universe: Housing units Total: | H003001 | 37 | 9 |
| | Occupied | H003002 | 37 | 9 |
| | Vacant | H003003 | 37 | 9 |
| H4. | TENURE [3] | | | |
| | Universe: Occupied housing units Total: | H004001 | 37 | 9 |
| | Owner occupied | H004002 | 37 | 9 |
| | Renter occupied | H004003 | 37 | 9 |
| H5. | VACANCY STATUS [7] Universe: Vacant housing units | | | |
| | Total: | H005001 | 37 | 9 |
| | For rent For sale only | H005002 H005003 | 37 37 | 9 9 |
| | Rented or sold, not occupied | H005004 | 37 | 9 |
| | For seasonal, recreational, or occasional use | H005005 | 37 | 9 |
| | For migrant workers | H005006 | 37 | 9 |
| | Other vacant | H005007 | 37 | 9 |
| Н6. | RACE OF HOUSEHOLDER [8] Universe: Occupied housing units | | | |
| | Total: | H006001 | 37 | 9 |
| | Householder who is White alone Householder who is Black or African American alo | H006002 | 37 | 9 |
| | Householder who is American Indian and Ala | | 37 | 9 |
| | Native alone | H006004 | 37 | 9 |
| | Householder who is Asian alone | H006005 | 37 | 9 |
| | | | | |

| Table number | Table contents | Data dictionary reference name | Seg- ment | Max size |
|-----------------|---|---|--------------|-------------|
| Н6. | RACE OF HOUSEHOLDER [8] | | | |
| | Total—Con. | | | |
| | Householder who is Native Hawaiian and Other Pacific | | | |
| | Islander alone | H006006 | 37 | 9 |
| | Householder who is Some other race alone | H006007 | 37 | 9 |
| | Householder who is Two or more races | H006008 | 37 | 9 |
| H7. | HISPANIC OR LATINO HOUSEHOLDER BY RACE OF | | | |
| | HOUSEHOLDER [17] | | | |
| | Universe: Occupied housing units | | | |
| | Total: | H007001 | 37 | 9 |
| | Not Hispanic or Latino householder: | H007002 | 37 | 9 |
| | Householder who is White alone | H007003 | 37 | 9 |
| | Householder who is Black or African American | 11007004 | 27 | 0 |
| | alone | H007004 | 37 | 9 |
| | Householder who is American Indian and Alaska | 11007005 | 27 | 0 |
| | Native alone Householder who is Asian alone | H007005 H007006 | 37 37 | 9 9 |
| | Householder who is Native Hawaiian and Other | HUU7UU0 | 57 | 9 |
| | Pacific Islander alone | H007007 | 37 | 9 |
| | Householder who is Some other race alone | H007007 | 37 | 9 |
| | Householder who is Two or more races | H007009 | 37 | 9 |
| | Hispanic or Latino householder: | H007010 | 37 | 9 |
| | Householder who is White alone | H007011 | 37 | 9 |
| | Householder who is Black or African American | | | |
| | alone | H007012 | 37 | 9 |
| | Householder who is American Indian and Alaska | | | |
| | Native alone | H007013 | 37 | 9 |
| | Householder who is Asian alone | H007014 | 37 | 9 |
| | Householder who is Native Hawaiian and Other | | | |
| | Pacific Islander alone | H007015 | 37 | 9 |
| | Householder who is Some other race alone | H007016 | 37 | 9 |
| | Householder who is Two or more races | H007017 | 37 | 9 |
| Н8. | TOTAL RACES TALLIED FOR HOUSEHOLDERS [7] Universe: Total races tallied for householders in occupied housing units | | | |
| | Total races tallied for householders: | H008001 | 37 | 9 |
| | White alone or in combination with one or more | 11000001 | 31 | 3 |
| | other races | H008002 | 37 | 9 |
| | Black or African American alone or in combination | | | |
| | with one or more other races | H008003 | 37 | 9 |
| | American Indian and Alaska Native alone or in | | | |
| | combination with one or more other races | H008004 | 37 | 9 |
| | Asian alone or in combination with one or more | | | |
| | other races | H008005 | 37 | 9 |
| | Native Hawaiian and Other Pacific Islander alone or | | | |
| | in combination with one or more other races | H008006 | 37 | 9 |
| | Some other race alone or in combination with one or | | | |
| | more other races | H008007 | 37 | 9 |
| | | | | |

7–234 Data Dictionary

| Table number | Table contents | Data dictionary reference name | Seg- ment | Max size |
|-----------------|--|---|--------------|-------------|
| Н9. | HISPANIC OR LATINO BY TOTAL RACES TALLIED FOR HOUSEHOLDERS [15] | | | |
| | Universe: Total races tallied for householders in | | | |
| | occupied housing units Total races tallied for householders: | H009001 | 37 | 9 |
| | Total races tallied for Not Hispanic or Latino house- holders: | H009002 | 37 | 9 |
| | White alone or in combination with one or more | H009002 | 37 | 9 |
| | other races | H009003 | 37 | 9 |
| | Black or African American alone or in combination with one or more other races | H009004 | 37 | 9 |
| | American Indian and Alaska Native alone or in | 11003004 | 37 | 3 |
| | combination with one or more other races | H009005 | 37 | 9 |
| | Asian alone or in combination with one or more other races | H009006 | 37 | 9 |
| | Native Hawaiian and Other Pacific Islander alone | 11003000 | 3, | J |
| | or in combination with one or more other races Some other race alone or in combination with one | H009007 | 37 | 9 |
| | or more other races | H009008 | 37 | 9 |
| | Total races tallied for Hispanic or Latino | | | |
| | householders: White alone or in combination with one or more | H009009 | 37 | 9 |
| | other races | H009010 | 37 | 9 |
| | Black or African American alone or in combination | | | _ |
| | with one or more other races American Indian and Alaska Native alone or in | H009011 | 37 | 9 |
| | combination with one or more other races | H009012 | 37 | 9 |
| | Asian alone or in combination with one or more | 11000013 | 2.7 | 0 |
| | other races Native Hawaiian and Other Pacific Islander alone | H009013 | 37 | 9 |
| | or in combination with one or more other races | H009014 | 37 | 9 |
| | Some other race alone or in combination with one | 11000015 | 2.7 | 0 |
| | or more other races | H009015 | 37 | 9 |
| H10. | TOTAL POPULATION IN OCCUPIED HOUSING UNITS[1] Universe: Population in occupied housing units | | | |
| | Total | H010001 | 37 | 9 |
| н11. | TOTAL POPULATION IN OCCUPIED HOUSING UNITS | | | |
| | BY TENURE [3] | | | |
| | Universe: Population in occupied housing units Total population in occupied housing units: | H011001 | 37 | 9 |
| | Owner occupied | H011001 | 37 | 9 |
| | Renter occupied | H011003 | 37 | 9 |

| Table number | Table contents | Data dictionary reference name | Seg- ment | Max size |
|-----------------|--|--|--|-----------------------|
| H12. | AVERAGE HOUSEHOLD SIZE OF OCCUPIED HOUSING UNITS BY TENURE [3] (2 expressed decimals) | | | |
| | Universe: Occupied housing units Average household size— Total Owner occupied Renter occupied | H012001 H012002 H012003 | 37 37 37 | 9 9 9 |
| H13. | HOUSEHOLD SIZE [8] | | | |
| | Universe: Occupied housing units Total: 1-person household 2-person household 3-person household 4-person household 5-person household 6-person household 7-or-more person household | H013001 H013002 H013003 H013004 H013005 H013006 H013007 H013008 | 37 37 37 37 37 37 37 | 9 9 9 9 9 |
| H14. | TENURE BY RACE OF HOUSEHOLDER [17] | | | |
| | Universe: Occupied housing units Total: Owner occupied: Householder who is White alone Householder who is Black or African American | H014001 H014002 H014003 | 37 37 37 | 9 9 9 |
| | alone | H014004 | 37 | 9 |
| | Householder who is American Indian and Alaska Native alone Householder who is Asian alone Householder who is Native Hawaiian and Other | H014005 H014006 | 37 37 | 9 9 |
| | Pacific Islander alone Householder who is Some other race alone | H014007 H014008 | 37 37 | 9 |
| | Householder who is Two or more races Renter occupied: | H014009 H014010 | 37 37 | 9 9 |
| | Householder who is White alone Householder who is Black or African American | H014011 | 37 | 9 |
| | alone Householder who is American Indian and Alaska | H014012 | 37 | 9 |
| | Native alone | H014013 | 37 | 9 |
| | Householder who is Asian alone Householder who is Native Hawaiian and Other | H014014 | 37 | 9 |
| | Pacific Islander alone | H014015 | 37 | 9 |
| | Householder who is Some other race alone Householder who is Two or more races | H014016 H014017 | 37 37 | 9 |

7–236 Data Dictionary

| Table number | Table contents | Data dictionary reference name | Seg- ment | Max size |
|-----------------|--|---|--------------|-------------|
| H15. | TENURE BY HOUSEHOLD SIZE [17] | | • | |
| | Universe: Occupied housing units | | | |
| | Total: | H015001 | 37 | 9 |
| | Owner occupied: | H015002 | 37 | 9 |
| | 1-person household | H015003 | 37 | 9 |
| | 2-person household | H015004 | 37 | 9 |
| | 3-person household | H015005 | 37 | 9 |
| | 4-person household | H015006 | 37 | 9 |
| | 5-person household | H015007 | 37 | 9 |
| | 6-person household | H015008 | 37 | 9 |
| | 7-or-more person household | H015009 | 37 | 9 |
| | Renter occupied: | H015010 | 37 | 9 |
| | 1-person household | H015011 | 37 37 | 9 9 |
| | 2-person household 3-person household | H015012 H015013 | 37 | 9 |
| | 4-person household | H015014 | 37 | 9 |
| | 5-person household | H015015 | 37 | 9 |
| | 6-person household | H015016 | 37 | 9 |
| | 7-or-more person household | H015017 | 37 | 9 |
| H16. | TENURE BY AGE OF HOUSEHOLDER [19] Universe: Occupied housing units | | | |
| | Total: | H016001 | 37 | 9 |
| | Owner occupied: | H016002 | 37 | 9 |
| | Householder 15 to 24 years | H016003 | 37 | 9 |
| | Householder 25 to 34 years | H016004 | 37 | 9 |
| | Householder 35 to 44 years | H016005 | 37 | 9 |
| | Householder 45 to 54 years | H016006 | 37 | 9 |
| | Householder 55 to 64 years | H016007 | 37 | 9 |
| | Householder 65 to 74 years | H016008 | 37 | 9 |
| | Householder 75 to 84 years | H016009 | 37 | 9 |
| | Householder 85 years and over | H016010 | 37 | 9 |
| | Renter occupied: | H016011 | 37 | 9 |
| | Householder 15 to 24 years | H016012 | 37 | 9 |
| | Householder 25 to 34 years | H016013 | 37 | 9 |
| | Householder 35 to 44 years | H016014 | 37 | 9 |
| | Householder 45 to 54 years | H016015 | 37 | 9 |
| | Householder 55 to 64 years | H016016 | 37 | 9 |
| | Householder 65 to 74 years | H016017 | 37 | 9 |
| | Householder 75 to 84 years Householder 85 years and over | H016018 | 37 37 | 9 |
| | Householder of years allu over | H016019 | 37 | 9 |

| Table number | Table contents | Data dictionary reference name | Seg- ment | Max size |
|-----------------|--|---|--------------|-------------|
| | | lI | | |
| H17. | TENURE BY HOUSEHOLD TYPE (INCLUDING | | | |
| | LIVING ALONE) BY AGE OF HOUSEHOLDER [69] | | | |
| | Universe: Occupied housing units | 11017001 | 27 | 0 |
| | Total: | H017001 | 37 | 9 |
| | Owner occupied: | H017002 | 37 | 9 |
| | Family households: | H017003 | 37 | 9 |
| | Married-couple family: | H017004 | 37 | 9 |
| | Householder 15 to 34 years | H017005 | 37 | 9 |
| | Householder 35 to 64 years | H017006 | 37 | 9 |
| | Householder 65 years and over | H017007 | 37 | 9 |
| | Other family: | H017008 | 37 | 9 |
| | Male householder, no wife present: | H017009 | 37 | 9 |
| | Householder 15 to 34 years | H017010 | 37 | 9 |
| | Householder 35 to 64 years | H017011 | 37 | 9 |
| | Householder 65 years and over | H017012 | 37 | 9 |
| | Female householder, no husband present: | H017013 | 37 | 9 |
| | Householder 15 to 34 years | H017014 | 37 | 9 |
| | Householder 35 to 64 years | H017015 | 37 | 9 |
| | Householder 65 years and over | H017016 | 37 | 9 |
| | Nonfamily households: | H017017 | 37 | 9 |
| | Male householder: | H017018 | 37 | 9 |
| | Living alone: | H017019 | 37 | 9 |
| | Householder 15 to 34 years | H017020 | 37 | 9 |
| | Householder 35 to 64 years | H017021 | 37 | 9 |
| | Householder 65 years and over | H017022 | 37 | 9 |
| | Not living alone: | H017023 | 37 | 9 |
| | Householder 15 to 34 years | H017024 | 37 | 9 |
| | Householder 35 to 64 years | H017025 | 37 | 9 |
| | Householder 65 years and over | H017026 | 37 | 9 |
| | Female householder: | H017027 | 37 | 9 |
| | Living alone: | H017028 | 37 | 9 |
| | Householder 15 to 34 years | H017029 | 37 | 9 |
| | Householder 35 to 64 years | H017030 | 37 | 9 |
| | Householder 65 years and over | H017031 | 37 | 9 |
| | Not living alone: | H017032 | 37 | 9 |
| | Householder 15 to 34 years | H017033 | 37 | 9 |
| | Householder 35 to 64 years | H017034 | 37 | 9 |
| | Householder 65 years and over | H017035 | 37 | 9 |
| | Renter occupied: | H017036 | 37 | 9 |
| | Family households: | H017037 | 37 | 9 |
| | Married-couple family: | H017038 | 37 | 9 |
| | Householder 15 to 34 years | H017039 | 37 | 9 |
| | Householder 35 to 64 years | H017040 | 37 | 9 |
| | Householder 65 years and over | H017041 | 37 | 9 |
| | | | | |

7–238 Data Dictionary

| Table number Table contents | Data dictionary reference name | Seg- ment | Max |
|---|---|--------------|--------|
| I lable contents I | reference | - | |
| | | - | |
| | • | | size |
| H17. TENURE BY HOUSEHOLD TYPE (INCLUDING LIVING ALONE) BY AGE OF HOUSEHOLDER [69]—Con. Total—Con. | | | |
| Renter occupied—Con. | | | |
| Family households—Con. | | | |
| Other family: | H017042 | 37 | 9 |
| Male householder, no wife present: | H017043 | 37 | 9 |
| Householder 15 to 34 years | H017044 | 37 | 9 |
| Householder 35 to 64 years | H017045 | 37 | 9 |
| Householder 65 years and over | H017046 | 37 | 9 |
| Female householder, no husband present: | H017047 | 37 | 9 |
| Householder 15 to 34 years | H017048 | 37 | 9 |
| Householder 35 to 64 years | H017049 | 37 | 9 |
| Householder 65 years and over | H017050 | 37 | 9 |
| Nonfamily households: | H017051 | 37 | 9 |
| Male householder: | H017052 | 37 | 9 |
| Living alone: | H017053 | 37 | 9 |
| Householder 15 to 34 years | H017054 | 37 | 9 |
| Householder 35 to 64 years | H017055 | 37 | 9 |
| Householder 65 years and over | H017056 | 37 | 9 |
| Not living alone: | H017057 | 37 | 9 |
| Householder 15 to 34 years | H017058 | 37 | 9 |
| Householder 35 to 64 years | H017059 | 37 | 9 |
| Householder 65 years and over | H017060 | 37 | 9 |
| Female householder: | H017061 | 37 37 | 9 9 |
| Living alone: | H017062 H017063 | 37 37 | 9 |
| Householder 15 to 34 years Householder 35 to 64 years | H017063 | 37 | 9 |
| Householder 65 years and over | H017065 | 37 | 9 |
| Not living alone: | H017066 | 37 | 9 |
| Householder 15 to 34 years | H017067 | 37 | 9 |
| Householder 35 to 64 years | H017067 | 37 | 9 |
| Householder 65 years and over | H017069 | 37 | 9 |
| H18. OCCUPIED HOUSING UNITS SUBSTITUTED [3] Universe: Occupied housing units | | | |
| Total: | H018001 | 37 | 9 |
| Substituted | H018002 | 37 | 9 |
| Not substituted | H018003 | 37 | 9 |
| H19. IMPUTATION OF VACANCY STATUS [5] Universe: Vacant housing units | | | |
| Total: | H019001 | 37 | 9 |
| Substituted | H019002 | 37 | 9 |
| Not substituted: | H019003 | 37 | 9 |
| Allocated | H019004 | 37 | 9 |
| Not allocated | H019005 | 37 | 9 |

| Table number | Table contents | Data dictionary reference name | Seg- ment | Max size |
|-----------------|--|---|----------------|--------------|
| H20. | IMPUTATION OF TENURE [5] | | | |
| | Universe: Occupied housing units | | | |
| | Total: | H020001 | 37 | 9 |
| | Substituted | H020002 | 37 | 9 |
| | Not substituted: Allocated | H020003 H020004 | 37 37 | 9 9 |
| | Not allocated | H020005 | 37 | 9 |
| File 38 | File Linking Fields (comma delimited) | | | |
| | Field name | Data dictionary reference name | MAX size | Data type |
| | ntification | FILEID | 6 | A/N |
| | SAbbreviation (USPS) | STUSAB | 2 | A (N) |
| | eristic Iteration eristic Iteration File Sequence Number | CHARITER CIFSN | 3 2 | A/N A/N |
| | Record Number | LOGRECNO | 7 | N |
| | TOTAL POPULATION IN OCCUPIED HOUSING UNITS BY TENURE (WHITE ALONE HOUSEHOLDER) [3] Universe: Population in occupied housing units with a householder who is White alone Total population in occupied housing units: Owner occupied Renter occupied | H011A001 H011A002 H011A003 | 38 38 38 | 9 9 9 |
| H11B. | TOTAL POPULATION IN OCCUPIED HOUSING UNITS BY TENURE (BLACK OR AFRICAN AMERICAN ALONE HOUSEHOLDER) [3] Universe: Population in occupied housing units with a householder who is Black or African American alone Total population in occupied housing units: Owner occupied Renter occupied | H011B001 H011B002 H011B003 | 38 38 38 | 9 9 9 |
| н11С. | TOTAL POPULATION IN OCCUPIED HOUSING UNITS BY TENURE (AMERICAN INDIAN AND ALASKA NATIVE ALONE HOUSEHOLDER) [3] Universe: Population in occupied housing units with a householder who is American Indian and Alaska Native alone | | | |
| | Total population in occupied housing units: Owner occupied Renter occupied | H011C001 H011C002 H011C003 | 38 38 38 | 9 9 9 |
| H11D. | TOTAL POPULATION IN OCCUPIED HOUSING UNITS BY TENURE (ASIAN ALONE HOUSEHOLDER) [3] Universe: Population in occupied housing units with a householder who is Asian alone Total population in occupied housing units: | H011D001 | 38 | 9 |
| | Owner occupied Renter occupied | H011D002 H011D003 | 38 38 | 9 |

7–240 Data Dictionary

| Table number | Table contents | Data dictionary reference name | Seg- ment | Max size |
|-----------------|---|---|----------------|-------------|
| HIIE. | TOTAL POPULATION IN OCCUPIED HOUSING UNITS BY TENURE (NATIVE HAWAIIAN AND OTHER PACIFIC ISLANDER ALONE HOUSEHOLDER) [3] Universe: Population in occupied housing units with a householder who is Native Hawaiian and Other Pacific Islander alone Total population in occupied housing units: | H011E001 | 38 | 9 |
| | Owner occupied Renter occupied | H011E002 H011E003 | 38 38 | 9 9 |
| H11F. | TOTAL POPULATION IN OCCUPIED HOUSING UNITS BY TENURE (SOME OTHER RACE ALONE HOUSE-HOLDER) [3] Universe: Population in occupied housing units with a householder who is Some other race alone | U0115001 | 20 | 0 |
| | Total population in occupied housing units: Owner occupied Renter occupied | H011F001 H011F002 H011F003 | 38 38 38 | 9 9 9 |
| H11G. | TOTAL POPULATION IN OCCUPIED HOUSING UNITS BY TENURE (TWO OR MORE RACES HOUSEHOLDER) [3] Universe: Population in occupied housing units with a householder who is Two or more races Total population in occupied housing units: Owner occupied Renter occupied | H011G001 H011G002 H011G003 | 38 38 38 | 9 9 9 |
| н11н. | TOTAL POPULATION IN OCCUPIED HOUSING UNITS BY TENURE (HISPANIC OR LATINO HOUSEHOLDER) [3] Universe: Population in occupied housing units with a householder who is Hispanic or Latino Total population in occupied housing units: Owner occupied Renter occupied | H011H001 H011H002 H011H003 | 38 38 38 | 9 9 9 |
| н111. | TOTAL POPULATION IN OCCUPIED HOUSING UNITS BY TENURE (WHITE ALONE, NOT HISPANIC OR LATINO HOUSEHOLDER) [3] Universe: Population in occupied housing units with a householder who is White alone, not Hispanic or Latino | | | |
| | Total population in occupied housing units: Owner occupied Renter occupied | H0111001 H0111002 H0111003 | 38 38 38 | 9 9 9 |
| | | | | |

| | | Data | | |
|-----------------|--|----------------------------------|----------------|-------------|
| Table number | Table contents | dictionary reference name | Seg- ment | Max size |
| H12A. | AVERAGE HOUSEHOLD SIZE OF OCCUPIED HOUSING UNITS BY TENURE (WHITE ALONE HOUSEHOLDER) [3] (2 expressed decimals) Universe: Occupied housing units with a householder who is White alone | | | |
| | Average household size— Total | H012A001 | 38 | 9 |
| | Owner occupied Renter occupied | H012A002 H012A003 | 38 38 | 9 |
| Н12В. | AVERAGE HOUSEHOLD SIZE OF OCCUPIED HOUSING UNITS BY TENURE (BLACK OR AFRICAN AMERICAN ALONE HOUSEHOLDER) [3] (2 expressed decimals) Universe: Occupied housing units with a householder who is Black or African American alone Average household size— | 110122003 | 30 | , |
| | Total Owner occupied | H012B001 H012B002 | 38 38 | 9 |
| | Renter occupied | H012B003 | 38 | 9 |
| H12C. | AVERAGE HOUSEHOLD SIZE OF OCCUPIED HOUSING UNITS BY TENURE (AMERICAN INDIAN AND ALASKA NATIVE ALONE HOUSEHOLDER) [3] (2 expressed decimals) Universe: Occupied housing units with a householder who is American Indian and Alaska Native alone Average household size— Total Owner occupied Renter occupied | H012C001 H012C002 H012C003 | 38 38 38 | 9 9 9 |
| H12D. | AVERAGE HOUSEHOLD SIZE OF OCCUPIED HOUSING UNITS BY TENURE (ASIAN ALONE HOUSE-HOLDER) [3] (2 expressed decimals) Universe: Occupied housing units with a householder who is Asian alone Average household size— Total Owner occupied | H012D001 H012D002 | 38 38 | 9 |
| H12E. | Renter occupied AVERAGE HOUSEHOLD SIZE OF OCCUPIED HOUSING UNITS BY TENURE (NATIVE HAWAIIAN AND OTHER PACIFIC ISLANDER ALONE HOUSE-HOLDER) [3] (2 expressed decimals) Universe: Occupied housing units with a householder who is Native Hawaiian and Other Pacific Islander alone Average household size— | H012D003 | 38 | 9 |
| | Total Owner occupied | H012E001 | 38 | 9 |
| | Owner occupied | H012E002 | 38 | 9 |

7–242 Data Dictionary

| Table number | Table contents | Data dictionary reference name | Seg- ment | Max size |
|-----------------|--|--|--|----------------------------|
| H12F. | AVERAGE HOUSEHOLD SIZE OF OCCUPIED HOUSING UNITS BY TENURE (SOME OTHER RACE ALONE HOUSEHOLDER) [3] (2 expressed decimals) Universe: Occupied housing units with a householder who is Some other race alone | | | |
| | Average household size— Total Owner occupied Renter occupied | H012F001 H012F002 H012F003 | 38 38 38 | 9 9 9 |
| H12G. | AVERAGE HOUSEHOLD SIZE OF OCCUPIED HOUSING UNITS BY TENURE (TWO OR MORE RACES HOUSEHOLDER) [3] (2 expressed decimals) Universe: Occupied housing units with a householder who is Two or more races Average household size— | | | |
| | Total Owner occupied Renter occupied | H012G001 H012G002 H012G003 | 38 38 38 | 9 9 9 |
| Н12Н. | AVERAGE HOUSEHOLD SIZE OF OCCUPIED HOUSING UNITS BY TENURE (HISPANIC OR LATINO HOUSEHOLDER) [3] (2 expressed decimals) Universe: Occupied housing units with a householder who is Hispanic or Latino Average household size— | | | |
| | Total Owner occupied Renter occupied | H012H001 H012H002 H012H003 | 38 38 38 | 9 9 9 |
| H12I. | AVERAGE HOUSEHOLD SIZE OF OCCUPIED HOUSING UNITS BY TENURE (WHITE ALONE, NOT HISPANIC OR LATINO HOUSEHOLDER) [3] (2 expressed decimals) Universe: Occupied housing units with a householder who is White alone, not Hispanic or Latino Average household size— | | | |
| | Total Owner occupied Renter occupied | H012I001 H012I002 H012I003 | 38 38 38 | 9 9 9 |
| H15A. | TENURE BY HOUSEHOLD SIZE (WHITE ALONE HOUSE-HOLDER) [17] Universe: Occupied housing units with a householder | | | |
| | who is White alone Total: Owner occupied: 1-person household 2-person household 3-person household 4-person household 5-person household 6-person household 7-or-more person household | H015A001 H015A002 H015A003 H015A004 H015A005 H015A006 H015A007 H015A008 H015A009 | 38 38 38 38 38 38 38 38 | 9 9 9 9 9 9 |

| | | - | | |
|-----------------|---|---|--------------|-------------|
| Table number | Table contents | Data dictionary reference name | Seg- ment | Max size |
| H15A. | TENURE BY HOUSEHOLD SIZE (WHITE ALONE HOUSE- | | | |
| птэа. | HOLDER) [17]—Con. | | | |
| | Total—Con. | | | |
| | Renter occupied: | H015A010 | 38 | 9 |
| | 1-person household | H015A011 | 38 | 9 |
| | 2-person household | H015A012 | 38 | 9 |
| | 3-person household | H015A013 | 38 | 9 |
| | 4-person household | H015A014 | 38 | 9 |
| | 5-person household | H015A015 | 38 | 9 |
| | 6-person household | H015A016 | 38 | 9 |
| | 7-or-more person household | H015A017 | 38 | 9 |
| H15B. | TENURE BY HOUSEHOLD SIZE (BLACK OR AFRICAN AMERICAN ALONE HOUSEHOLDER) [17] Universe: Occupied housing units with a householder | | | |
| | who is Black or African American alone | | | |
| | Total: | H015B001 | 38 | 9 |
| | Owner occupied: | H015B002 | 38 | 9 |
| | 1-person household | H015B003 | 38 | 9 |
| | 2-person household | H015B004 | 38 | 9 |
| | 3-person household | H015B005 | 38 | 9 |
| | 4-person household | H015B006 | 38 | 9 |
| | 5-person household | H015B007 | 38 | 9 |
| | 6-person household | H015B008 | 38 | 9 9 |
| | 7-or-more person household | H015B009 H015B010 | 38 38 | 9 |
| | Renter occupied: 1-person household | H015B011 | 38 | 9 |
| | 2-person household | H015B012 | 38 | 9 |
| | 3-person household | H015B012 | 38 | 9 |
| | 4-person household | H015B014 | 38 | 9 |
| | 5-person household | H015B014 | 38 | 9 |
| | 6-person household | H015B016 | 38 | 9 |
| | 7-or-more person household | H015B017 | 38 | 9 |
| н15С. | TENURE BY HOUSEHOLD SIZE (AMERICAN INDIAN AND ALASKA NATIVE ALONE HOUSEHOLDER) [17] | | | |
| | Universe: Occupied housing units with a householder | | | |
| | who is American Indian and Alaska Native alone | | | |
| | Total: | H015C001 | 38 | 9 |
| | Owner occupied: | H015C002 | 38 | 9 |
| | 1-person household | H015C003 | 38 | 9 |
| | 2-person household | H015C004 | 38 | 9 |
| | 3-person household | H015C005 | 38 | 9 |
| | 4-person household | H015C006 | 38 | 9 |
| | 5-person household | H015C007 | 38 | 9 |
| | 6-person household | H015C008 | 38 | 9 |
| | 7-or-more person household | H015C009 | 38 | 9 |

7–244 Data Dictionary

| Table number | Table contents | Data dictionary reference name | Seg- ment | Max size |
|-----------------|--|--|--|----------------------------|
| H15C. | TENURE BY HOUSEHOLD SIZE (AMERICAN INDIAN AND ALASKA NATIVE ALONE HOUSEHOLDER) [17]—Con. | | | |
| | Total—Con. Renter occupied: 1-person household 2-person household 3-person household 4-person household 5-person household 6-person household 7-or-more person household | H015C010 H015C011 H015C012 H015C013 H015C014 H015C015 H015C016 | 38 38 38 38 38 38 38 | 9 9 9 9 9 9 |
| H15D. | TENURE BY HOUSEHOLD SIZE (ASIAN ALONE HOUSE-HOLDER) [17] Universe: Occupied housing units with a householder | | | |
| H15E. | who is Asian alone Total: Owner occupied: 1-person household 2-person household 3-person household 4-person household 5-person household 7-or-more person household Renter occupied: 1-person household 2-person household 3-person household 3-person household 4-person household 5-person household 7-or-more person household Tenure by Household Tenure by Household Size (Native Hawaiian and Other Pacific Islander alone Householder) [17] Universe: Occupied housing units with a householder | H015D001 H015D002 H015D003 H015D004 H015D006 H015D007 H015D008 H015D010 H015D011 H015D011 H015D013 H015D013 H015D014 H015D015 H015D015 H015D016 | 38 38 38 38 38 38 38 38 38 38 38 38 38 | 999999999999 |
| | Universe: Occupied housing units with a householder who is Native Hawaiian and Other Pacific Islander alone Total: Owner occupied: 1-person household 2-person household 3-person household 4-person household 5-person household 6-person household 7-or-more person household | H015E001 H015E002 H015E003 H015E004 H015E005 H015E006 H015E007 H015E008 H015E009 | 38 38 38 38 38 38 38 38 | 9 9 9 9 9 9 |

| H15E. TENURE BY HOUSEHOLD SIZE (NATIVE HAWAIIAN AND OTHER PACIFIC ISLANDER ALONE HOUSE-HOLDER) [17]—Con. Total—Con. Renter occupied: H015E010 38 1-person household H015E011 38 2-person household H015E012 38 3-person household H015E013 38 4-person household H015E014 38 5-person household H015E015 38 6-person household H015E015 38 7-or-more person household H015E016 38 7-or-more person household H015E017 38 H15F. TENURE BY HOUSEHOLD SIZE (SOME OTHER RACE ALONE HOUSEHOLDER) [17] Universe: Occupied housing units with a householder who is Some other race alone Total: H015F001 38 1-person household H015F002 38 1-person household H015F003 38 2-person household H015F004 38 3-person household H015F005 38 4-person household H015F006 38 5-person household H015F007 38 6-person household H015F007 38 7-or-more person household H015F008 38 7-or-more person household H015F008 38 7-or-more person household H015F009 38 | Max size |
|---|-------------|
| Renter occupied: | |
| 1-person household 2-person household 3-person household 3-person household 3-person household 4-person household 4-person household 4-person household 5-person household 6-person household 6-person household 7-or-more person household H15F. TENURE BY HOUSEHOLD SIZE (SOME OTHER RACE ALONE HOUSEHOLDER) [17] Universe: Occupied housing units with a householder who is Some other race alone Total: Owner occupied: 1-person household 1-person household 4-person household 4-person household 4-person household 4-person household 4-person household 4-person household 5-person household 6-person household 4-person household | |
| 2-person household H015E012 38 3-person household H015E013 38 4-person household H015E014 38 5-person household H015E015 38 6-person household H015E016 38 7-or-more person household H015E017 38 H15F. TENURE BY HOUSEHOLD SIZE (SOME OTHER RACE ALONE HOUSEHOLDER) [17] Universe: Occupied housing units with a householder who is Some other race alone Total: H015F001 38 Owner occupied: H015F002 38 1-person household H015F003 38 2-person household H015F004 38 3-person household H015F005 38 4-person household H015F005 38 4-person household H015F006 38 5-person household H015F007 38 6-person household H015F007 38 6-person household H015F007 38 7-or-more person household H015F008 38 | 9 |
| 3-person household 4-person household 4-person household 5-person household 6-person household 7-or-more person household H015E015 38 6-person household H015E016 38 7-or-more person household H015E017 38 H15F. TENURE BY HOUSEHOLD SIZE (SOME OTHER RACE ALONE HOUSEHOLDER) [17] Universe: Occupied housing units with a householder who is Some other race alone Total: H015F001 38 Owner occupied: H015F002 38 1-person household H015F003 38 2-person household H015F004 38 3-person household H015F005 38 4-person household H015F006 38 5-person household H015F007 38 6-person household H015F007 38 6-person household H015F008 38 7-or-more person household H015F008 38 | 9 |
| 4-person household 5-person household 6-person household H015E015 38 6-person household H015E016 38 7-or-more person household H015E017 38 H15F. TENURE BY HOUSEHOLD SIZE (SOME OTHER RACE ALONE HOUSEHOLDER) [17] Universe: Occupied housing units with a householder who is Some other race alone Total: Owner occupied: H015F001 38 Owner occupied: H015F002 38 1-person household H015F003 38 2-person household H015F004 38 3-person household H015F005 38 4-person household H015F006 38 5-person household H015F007 38 6-person household H015F007 38 6-person household H015F008 38 7-or-more person household H015F008 38 | 9 |
| 5-person household 6-person household 7-or-more person household H015E015 38 7-or-more person household H015E017 38 H15F. TENURE BY HOUSEHOLD SIZE (SOME OTHER RACE ALONE HOUSEHOLDER) [17] Universe: Occupied housing units with a householder who is Some other race alone Total: Owner occupied: 1-person household H015F002 38 1-person household H015F003 38 2-person household H015F004 38 3-person household H015F005 38 4-person household H015F006 38 5-person household H015F007 38 6-person household H015F007 38 6-person household H015F008 38 7-or-more person household | 9 |
| 6-person household 7-or-more person household H015E016 38 7-or-more person household H015E017 38 H15F. TENURE BY HOUSEHOLD SIZE (SOME OTHER RACE ALONE HOUSEHOLDER) [17] Universe: Occupied housing units with a householder who is Some other race alone Total: H015F001 38 Owner occupied: H015F002 38 1-person household H015F003 38 2-person household H015F004 38 3-person household H015F005 38 4-person household H015F006 38 5-person household H015F007 38 6-person household H015F008 38 7-or-more person household H015F008 38 | 9 |
| 7-or-more person household H015E017 38 H15F. TENURE BY HOUSEHOLD SIZE (SOME OTHER RACE ALONE HOUSEHOLDER) [17] Universe: Occupied housing units with a householder who is Some other race alone Total: H015F001 38 Owner occupied: H015F002 38 1-person household H015F003 38 2-person household H015F004 38 3-person household H015F005 38 4-person household H015F006 38 5-person household H015F007 38 6-person household H015F007 38 7-or-more person household H015F008 38 | 9 |
| ALONE HOUSEHOLDER) [17] Universe: Occupied housing units with a householder who is Some other race alone Total: H015F001 38 Owner occupied: H015F002 38 1-person household H015F003 38 2-person household H015F004 38 3-person household H015F005 38 4-person household H015F006 38 5-person household H015F007 38 6-person household H015F007 38 7-or-more person household H015F009 38 | 9 |
| Total: H015F001 38 Owner occupied: H015F002 38 1-person household H015F003 38 2-person household H015F004 38 3-person household H015F005 38 4-person household H015F006 38 5-person household H015F007 38 6-person household H015F008 38 7-or-more person household H015F009 38 | |
| Owner occupied: H015F002 38 1-person household H015F003 38 2-person household H015F004 38 3-person household H015F005 38 4-person household H015F006 38 5-person household H015F007 38 6-person household H015F008 38 7-or-more person household H015F009 38 | |
| 1-person household H015F003 38 2-person household H015F004 38 3-person household H015F005 38 4-person household H015F006 38 5-person household H015F007 38 6-person household H015F008 38 7-or-more person household H015F009 38 | 9 |
| 2-person household H015F004 38 3-person household H015F005 38 4-person household H015F006 38 5-person household H015F007 38 6-person household H015F008 38 7-or-more person household H015F009 38 | 9 |
| 3-person household H015F005 38 4-person household H015F006 38 5-person household H015F007 38 6-person household H015F008 38 7-or-more person household H015F009 38 | 9 |
| 4-person household H015F006 38 5-person household H015F007 38 6-person household H015F008 38 7-or-more person household H015F009 38 | 9 |
| 5-person household H015F007 38 6-person household H015F008 38 7-or-more person household H015F009 38 | 9 |
| 6-person household H015F008 38 7-or-more person household H015F009 38 | 9 |
| 7-or-more person household H015F009 38 | 9 |
| Denter acquired: | 9 |
| Renter occupied: H015F010 38 | 9 |
| 1-person household H015F011 38 | 9 |
| 2-person household H015F012 38 | 9 |
| 3-person household H015F013 38 | 9 |
| 4-person household H015F014 38 | 9 |
| 5-person household H015F015 38 | 9 |
| 6-person household H015F016 38 7-or-more person household H015F017 38 | 9 |
| H15G. TENURE BY HOUSEHOLD SIZE (TWO OR MORE RACES HOUSEHOLDER) [17] Universe: Occupied housing units with a householder | |
| who is Two or more races Total: H015G001 38 | 9 |
| Owner occupied: H015G002 38 | 9 |
| 1-person household H015G003 38 | 9 |
| 2-person household H015G004 38 | 9 |
| 3-person household H015G005 38 | 9 |
| 4-person household H015G006 38 | 9 |
| 5-person household H015G007 38 | 9 |
| 6-person household H015G008 38 | 9 |
| 7-or-more person household H015G009 38 | 9 |

7–246 Data Dictionary

| | | Data | | |
|--------|---|------------|------|------|
| Table | Table contents | dictionary | | |
| number | Tubic contents | reference | Seg- | Max |
| | | name | ment | size |
| H15G. | TENURE BY HOUSEHOLD SIZE (TWO OR MORE RACES HOUSEHOLDER) [17]—Con. Total—Con. | | | |
| | Renter occupied: | H015G010 | 38 | 9 |
| | 1-person household | H015G011 | 38 | 9 |
| | 2-person household | H015G012 | 38 | 9 |
| | 3-person household | H015G013 | 38 | 9 |
| | 4-person household | H015G014 | 38 | 9 |
| | 5-person household | H015G015 | 38 | 9 |
| | 6-person household | H015G016 | 38 | 9 |
| | 7-or-more person household | H015G017 | 38 | 9 |
| н15н. | TENURE BY HOUSEHOLD SIZE (HISPANIC OR LATINO HOUSEHOLDER) [17] | | | |
| | Universe: Occupied housing units with a householder | | | |
| | who is Hispanic or Latino | | | |
| | Total: | H015H001 | 38 | 9 |
| | Owner occupied: | H015H002 | 38 | 9 |
| | 1-person household | H015H003 | 38 | 9 |
| | 2-person household | H015H004 | 38 | 9 |
| | 3-person household | H015H005 | 38 | 9 |
| | 4-person household | H015H006 | 38 | 9 |
| | 5-person household | H015H007 | 38 | 9 |
| | 6-person household | H015H008 | 38 | 9 |
| | 7-or-more person household | H015H009 | 38 | 9 |
| | Renter occupied: | H015H010 | 38 | 9 |
| | 1-person household | H015H011 | 38 | 9 |
| | 2-person household | H015H012 | 38 | 9 |
| | 3-person household | H015H013 | 38 | 9 |
| | 4-person household | H015H014 | 38 | 9 |
| | 5-person household | H015H015 | 38 | 9 |
| | 6-person household | H015H016 | 38 | 9 |
| | 7-or-more person household | H015H017 | 38 | 9 |
| H15I. | TENURE BY HOUSEHOLD SIZE (WHITE ALONE, | | | |
| | NOT HISPANIC OR LATINO HOUSEHOLDER) [17] Universe: Occupied housing units with a householder | | | |
| | who is White alone, not Hispanic or Latino | | | |
| | Total: | H015I001 | 38 | 9 |
| | Owner occupied: | H015I001 | 38 | 9 |
| | 1-person household | H015I003 | 38 | 9 |
| | 2-person household | H015I004 | 38 | 9 |
| | 3-person household | H015I005 | 38 | 9 |
| | 4-person household | H015I006 | 38 | 9 |
| | 5-person household | H015I007 | 38 | 9 |
| | 6-person household | H015I007 | 38 | 9 |
| | 7-or-more person household | H015I009 | 38 | 9 |
| | | | | 3 |

| Table number | Table contents | Data dictionary reference name | Seg- ment | Max size |
|-------------------------------|---|---|--|---|
| H15I. | TENURE BY HOUSEHOLD SIZE (WHITE ALONE, NOT HISPANIC OR LATINO HOUSEHOLDER) [17]—Con. Total—Con. | | | |
| | Renter occupied: | H015I010 | 38 | 9 |
| | 1-person household | H015I011 | 38 | 9 |
| | 2-person household | H015I012 | 38 | 9 |
| | 3-person household | H015I013 | 38 | 9 |
| | 4-person household | H015I014 | 38 | 9 |
| | 5-person household | H015I015 | 38 | 9 |
| | 6-person household | H015I016 | 38 | 9 |
| | 7-or-more person household | H015I017 | 38 | 9 |
| File 39 | File Linking Fields (comma delimited) | | | |
| | | Data | | |
| | Field name | dictionary | | _ |
| | ricia name | reference name | MAX size | Data type |
| File Idei | ntification | FILEID | 6 | A/N |
| State/U.SAbbreviation (USPS) | | STUSAB | 2 | Α Α |
| | | | | |
| • | eristic Iteration | CHARITER | 3 | A/N |
| Charact | eristic Iteration eristic Iteration File Sequence Number | CHARITER CIFSN | 3 2 | |
| Charact Charact | | | | A/N |
| Charact Charact Logical | reristic Iteration File Sequence Number Record Number TENURE BY AGE OF HOUSEHOLDER (WHITE ALONE | CIFSN | 2 | A/N |
| Charact Charact Logical | reristic Iteration File Sequence Number Record Number TENURE BY AGE OF HOUSEHOLDER (WHITE ALONE HOUSEHOLDER) [19] Universe: Occupied housing units with a householder | CIFSN | 2 | A/N |
| Charact Charact Logical | Record Number Record Number TENURE BY AGE OF HOUSEHOLDER (WHITE ALONE HOUSEHOLDER) [19] Universe: Occupied housing units with a householder who is White alone | CIFSN LOGRECNO | 2 7 | A/N N |
| Charact Charact Logical | Record Number Record Number TENURE BY AGE OF HOUSEHOLDER (WHITE ALONE HOUSEHOLDER) [19] Universe: Occupied housing units with a householder who is White alone Total: | CIFSN LOGRECNO H016A001 | 2 7 39 | A/N N |
| Charact Charact Logical | Record Number Record Number TENURE BY AGE OF HOUSEHOLDER (WHITE ALONE HOUSEHOLDER) [19] Universe: Occupied housing units with a householder who is White alone Total: Owner occupied: | CIFSN LOGRECNO H016A001 H016A002 | 2 7 39 39 | A/N N 9 |
| Charact Charact Logical | Record Number Record Number TENURE BY AGE OF HOUSEHOLDER (WHITE ALONE HOUSEHOLDER) [19] Universe: Occupied housing units with a householder who is White alone Total: Owner occupied: Householder 15 to 24 years | CIFSN LOGRECNO H016A001 H016A002 H016A003 | 2 7 39 39 39 | A/N N 9 9 |
| Charact Charact Logical | Record Number Record Number TENURE BY AGE OF HOUSEHOLDER (WHITE ALONE HOUSEHOLDER) [19] Universe: Occupied housing units with a householder who is White alone Total: Owner occupied: Householder 15 to 24 years Householder 25 to 34 years | CIFSN LOGRECNO H016A001 H016A002 H016A003 H016A004 | 2 7 39 39 39 39 | A/N N 9 9 9 |
| Charact Charact Logical | Record Number TENURE BY AGE OF HOUSEHOLDER (WHITE ALONE HOUSEHOLDER) [19] Universe: Occupied housing units with a householder who is White alone Total: Owner occupied: Householder 15 to 24 years Householder 25 to 34 years Householder 35 to 44 years | CIFSN LOGRECNO H016A001 H016A002 H016A003 H016A004 H016A005 | 2 7 39 39 39 39 39 | A/N N 9 9 9 9 |
| Charact Charact Logical | Record Number Record Number TENURE BY AGE OF HOUSEHOLDER (WHITE ALONE HOUSEHOLDER) [19] Universe: Occupied housing units with a householder who is White alone Total: Owner occupied: Householder 15 to 24 years Householder 25 to 34 years Householder 35 to 44 years Householder 45 to 54 years | CIFSN LOGRECNO H016A001 H016A002 H016A003 H016A004 H016A005 H016A006 | 39 39 39 39 39 39 | A/N N 9 9 9 9 |
| Charact Charact Logical | Record Number Record Number TENURE BY AGE OF HOUSEHOLDER (WHITE ALONE HOUSEHOLDER) [19] Universe: Occupied housing units with a householder who is White alone Total: Owner occupied: Householder 15 to 24 years Householder 25 to 34 years Householder 35 to 44 years Householder 45 to 54 years Householder 55 to 64 years | CIFSN LOGRECNO H016A001 H016A002 H016A003 H016A004 H016A005 H016A006 H016A007 | 39 39 39 39 39 39 39 | A/N N 9 9 9 9 |
| Charact Charact Logical | Record Number Record Number TENURE BY AGE OF HOUSEHOLDER (WHITE ALONE HOUSEHOLDER) [19] Universe: Occupied housing units with a householder who is White alone Total: Owner occupied: Householder 15 to 24 years Householder 25 to 34 years Householder 35 to 44 years Householder 45 to 54 years Householder 55 to 64 years Householder 65 to 74 years | CIFSN LOGRECNO H016A001 H016A002 H016A003 H016A004 H016A005 H016A006 H016A007 H016A008 | 39 39 39 39 39 39 39 | A/N N 9 9 9 9 9 9 |
| Charact Charact Logical | Record Number Record Number TENURE BY AGE OF HOUSEHOLDER (WHITE ALONE HOUSEHOLDER) [19] Universe: Occupied housing units with a householder who is White alone Total: Owner occupied: Householder 15 to 24 years Householder 25 to 34 years Householder 35 to 44 years Householder 45 to 54 years Householder 55 to 64 years Householder 55 to 64 years Householder 65 to 74 years Householder 75 to 84 years | CIFSN LOGRECNO H016A001 H016A002 H016A003 H016A004 H016A005 H016A006 H016A007 H016A008 H016A009 | 39 39 39 39 39 39 39 39 | A/N N 9 9 9 9 9 9 |
| Charact Charact Logical | Record Number Record Number TENURE BY AGE OF HOUSEHOLDER (WHITE ALONE HOUSEHOLDER) [19] Universe: Occupied housing units with a householder who is White alone Total: Owner occupied: Householder 15 to 24 years Householder 25 to 34 years Householder 35 to 44 years Householder 45 to 54 years Householder 55 to 64 years Householder 65 to 74 years Householder 75 to 84 years Householder 75 to 84 years Householder 85 years and over | CIFSN LOGRECNO H016A001 H016A002 H016A003 H016A004 H016A006 H016A007 H016A008 H016A009 H016A010 | 39 39 39 39 39 39 39 39 39 | A/N N 9 9 9 9 9 9 |
| Charact Charact Logical | Record Number Record Number TENURE BY AGE OF HOUSEHOLDER (WHITE ALONE HOUSEHOLDER) [19] Universe: Occupied housing units with a householder who is White alone Total: Owner occupied: Householder 15 to 24 years Householder 25 to 34 years Householder 35 to 44 years Householder 45 to 54 years Householder 55 to 64 years Householder 65 to 74 years Householder 75 to 84 years Householder 85 years and over Renter occupied: | CIFSN LOGRECNO H016A001 H016A002 H016A003 H016A005 H016A006 H016A007 H016A008 H016A009 H016A010 H016A011 | 39 39 39 39 39 39 39 39 39 39 | A/N N 9 9 9 9 9 9 9 9 |
| Charact Charact Logical | Record Number Record Number TENURE BY AGE OF HOUSEHOLDER (WHITE ALONE HOUSEHOLDER) [19] Universe: Occupied housing units with a householder who is White alone Total: Owner occupied: Householder 15 to 24 years Householder 25 to 34 years Householder 35 to 44 years Householder 45 to 54 years Householder 55 to 64 years Householder 65 to 74 years Householder 75 to 84 years Householder 85 years and over Renter occupied: Householder 15 to 24 years | CIFSN LOGRECNO H016A001 H016A002 H016A003 H016A005 H016A006 H016A007 H016A008 H016A009 H016A010 H016A011 H016A011 | 39 39 39 39 39 39 39 39 39 39 | A/N N 9 9 9 9 9 9 9 9 |
| Charact Charact Logical | Record Number Record Number TENURE BY AGE OF HOUSEHOLDER (WHITE ALONE HOUSEHOLDER) [19] Universe: Occupied housing units with a householder who is White alone Total: Owner occupied: Householder 15 to 24 years Householder 25 to 34 years Householder 35 to 44 years Householder 45 to 54 years Householder 55 to 64 years Householder 65 to 74 years Householder 75 to 84 years Householder 85 years and over Renter occupied: Householder 15 to 24 years Householder 25 to 34 years | CIFSN LOGRECNO H016A001 H016A002 H016A003 H016A005 H016A006 H016A007 H016A009 H016A010 H016A011 H016A012 H016A013 | 39 39 39 39 39 39 39 39 39 39 39 | A/N 9 9 9 9 9 9 9 9 9 |
| Charact Charact Logical | Record Number Record Number TENURE BY AGE OF HOUSEHOLDER (WHITE ALONE HOUSEHOLDER) [19] Universe: Occupied housing units with a householder who is White alone Total: Owner occupied: Householder 15 to 24 years Householder 25 to 34 years Householder 35 to 44 years Householder 45 to 54 years Householder 55 to 64 years Householder 65 to 74 years Householder 75 to 84 years Householder 85 years and over Renter occupied: Householder 15 to 24 years Householder 35 to 34 years Householder 35 to 44 years | CIFSN LOGRECNO H016A001 H016A002 H016A003 H016A005 H016A006 H016A007 H016A009 H016A010 H016A011 H016A011 H016A013 H016A014 | 39 39 39 39 39 39 39 39 39 39 39 | A/N 9 9 9 9 9 9 9 9 9 |
| Charact Charact Logical | Record Number Record Number TENURE BY AGE OF HOUSEHOLDER (WHITE ALONE HOUSEHOLDER) [19] Universe: Occupied housing units with a householder who is White alone Total: Owner occupied: Householder 15 to 24 years Householder 25 to 34 years Householder 35 to 44 years Householder 45 to 54 years Householder 55 to 64 years Householder 65 to 74 years Householder 75 to 84 years Householder 85 years and over Renter occupied: Householder 15 to 24 years Householder 35 to 34 years Householder 35 to 44 years | CIFSN LOGRECNO H016A001 H016A002 H016A003 H016A005 H016A006 H016A007 H016A009 H016A010 H016A011 H016A011 H016A013 H016A014 H016A015 | 39 39 39 39 39 39 39 39 39 39 39 39 | A/N N 9 9 9 9 9 9 9 9 9 |
| Charact Charact Logical | Record Number Record Number TENURE BY AGE OF HOUSEHOLDER (WHITE ALONE HOUSEHOLDER) [19] Universe: Occupied housing units with a householder who is White alone Total: Owner occupied: Householder 15 to 24 years Householder 25 to 34 years Householder 35 to 44 years Householder 45 to 54 years Householder 55 to 64 years Householder 65 to 74 years Householder 75 to 84 years Householder 85 years and over Renter occupied: Householder 15 to 24 years Householder 35 to 34 years Householder 35 to 54 years Householder 35 to 54 years Householder 35 to 54 years Householder 35 to 64 years | CIFSN LOGRECNO H016A001 H016A002 H016A003 H016A006 H016A007 H016A008 H016A009 H016A010 H016A011 H016A012 H016A013 H016A014 H016A015 H016A016 | 39 39 39 39 39 39 39 39 39 39 39 39 | A/N N 9 9 9 9 9 9 9 9 9 9 9 9 9 9 9 9 9 9 |
| Charact Charact Logical | Record Number Record Number TENURE BY AGE OF HOUSEHOLDER (WHITE ALONE HOUSEHOLDER) [19] Universe: Occupied housing units with a householder who is White alone Total: Owner occupied: Householder 15 to 24 years Householder 25 to 34 years Householder 35 to 44 years Householder 45 to 54 years Householder 55 to 64 years Householder 65 to 74 years Householder 75 to 84 years Householder 85 years and over Renter occupied: Householder 15 to 24 years Householder 35 to 34 years Householder 35 to 44 years | CIFSN LOGRECNO H016A001 H016A002 H016A003 H016A005 H016A006 H016A007 H016A009 H016A010 H016A011 H016A011 H016A013 H016A014 H016A015 | 39 39 39 39 39 39 39 39 39 39 39 39 | |

7–248 Data Dictionary

| Table number | Table contents | Data dictionary reference name | Seg- ment | Max size |
|-----------------|---|---|--------------|-------------|
| H16B. | TENURE BY AGE OF HOUSEHOLDER (BLACK OR | | | |
| | AFRICAN AMERICAN ALONE HOUSEHOLDER) [19] | | | |
| | Universe: Occupied housing units with a householder | | | |
| | who is Black or African American alone | | | |
| | Total: | H016B001 | 39 | 9 |
| | Owner occupied: | H016B002 | 39 | 9 |
| | Householder 15 to 24 years | H016B003 | 39 | 9 |
| | Householder 25 to 34 years | H016B004 | 39 | 9 |
| | Householder 35 to 44 years | H016B005 | 39 | 9 |
| | Householder 45 to 54 years | H016B006 | 39 | 9 |
| | Householder 55 to 64 years | H016B007 | 39 | 9 |
| | Householder 65 to 74 years | H016B008 | 39 | 9 |
| | Householder 75 to 84 years | H016B009 | 39 | 9 |
| | Householder 85 years and over | H016B010 | 39 | 9 |
| | Renter occupied: | H016B011 | 39 | 9 |
| | Householder 15 to 24 years | H016B012 | 39 | 9 |
| | Householder 25 to 34 years | H016B013 | 39 | 9 |
| | Householder 35 to 44 years | H016B014 | 39 | 9 |
| | Householder 45 to 54 years | H016B015 | 39 | 9 |
| | Householder 55 to 64 years | H016B016 | 39 | 9 |
| | Householder 65 to 74 years | H016B017 | 39 | 9 |
| | Householder 75 to 84 years | H016B018 | 39 | 9 |
| | Householder 85 years and over | H016B019 | 39 | 9 |
| H16C. | TENURE BY AGE OF HOUSEHOLDER (AMERICAN | | | |
| | INDIAN AND ALASKA NATIVE ALONE HOUSEHOLDER) | | | |
| | [19] | | | |
| | Universe: Occupied housing units with a householder | | | |
| | who is American Indian and Alaska Native alone | | | |
| | Total: | H016C001 | 39 | 9 |
| | Owner occupied: | H016C002 | 39 | 9 |
| | Householder 15 to 24 years | H016C003 | 39 | 9 |
| | Householder 25 to 34 years | H016C004 | 39 | 9 |
| | Householder 35 to 44 years | H016C005 | 39 | 9 |
| | Householder 45 to 54 years | H016C006 | 39 | 9 |
| | Householder 55 to 64 years | H016C007 | 39 | 9 |
| | Householder 65 to 74 years | H016C008 | 39 | 9 |
| | Householder 75 to 84 years | H016C009 | 39 | 9 |
| | Householder 85 years and over | H016C010 | 39 | 9 |
| | Renter occupied: | H016C011 | 39 | 9 |
| | Householder 15 to 24 years | H016C012 | 39 | 9 |
| | Householder 25 to 34 years | H016C013 | 39 | 9 |
| | Householder 35 to 44 years | H016C014 | 39 | 9 |
| | Householder 45 to 54 years | H016C015 | 39 | 9 |
| | Householder 55 to 64 years | H016C016 | 39 | 9 |
| | Householder 65 to 74 years | H016C017 | 39 | 9 |
| | Householder 75 to 84 years | H016C018 | 39 | 9 |
| | Householder 85 years and over | H016C019 | 39 | 9 |
| | | | | |

| Table number | Table contents | Data dictionary reference name | Seg- ment | Max size |
|-----------------|--|---|--------------|-------------|
| H16D. | TENURE BY AGE OF HOUSEHOLDER (ASIAN ALONE | | | |
| | HOUSEHOLDER) [19] | | | |
| | Universe: Occupied housing units with a householder who is Asian alone | | | |
| | Total: | H016D001 | 39 | 9 |
| | Owner occupied: | H016D002 | 39 | 9 |
| | Householder 15 to 24 years | H016D003 | 39 | 9 |
| | Householder 25 to 34 years | H016D004 | 39 | 9 |
| | Householder 35 to 44 years | H016D005 | 39 | 9 |
| | Householder 45 to 54 years | H016D006 | 39 | 9 |
| | Householder 55 to 64 years | H016D007 | 39 | 9 |
| | Householder 65 to 74 years | H016D008 | 39 | 9 |
| | Householder 75 to 84 years | H016D009 | 39 | 9 |
| | Householder 85 years and over | H016D010 | 39 | 9 |
| | Renter occupied: | H016D011 | 39 | 9 |
| | Householder 15 to 24 years | H016D012 | 39 | 9 |
| | Householder 25 to 34 years | H016D013 | 39 | 9 |
| | Householder 35 to 44 years | H016D014 | 39 | 9 |
| | Householder 45 to 54 years | H016D015 | 39 | 9 |
| | Householder 55 to 64 years | H016D016 | 39 | 9 |
| | Householder 65 to 74 years | H016D017 | 39 | 9 |
| | Householder 75 to 84 years | H016D018 | 39 | 9 |
| | Householder 85 years and over | H016D019 | 39 | 9 |
| H16E. | TENURE BY AGE OF HOUSEHOLDER (NATIVE HAWAI- | | | |
| | IAN AND OTHER PACIFIC ISLANDER ALONE HOUSE- | | | |
| | HOLDER) [19] | | | |
| | Universe: Occupied housing units with a householder | | | |
| | who is Native Hawaiian and Other Pacific Islander | | | |
| | alone | | | |
| | Total: | H016E001 | 39 | 9 |
| | Owner occupied: | H016E002 | 39 | 9 |
| | Householder 15 to 24 years | H016E003 | 39 | 9 |
| | Householder 25 to 34 years | H016E004 | 39 | 9 |
| | Householder 35 to 44 years | H016E005 | 39 | 9 |
| | Householder 45 to 54 years | H016E006 | 39 | 9 |
| | Householder 55 to 64 years | H016E007 | 39 | 9 |
| | Householder 65 to 74 years | H016E008 | 39 | 9 |
| | Householder 75 to 84 years | H016E009 | 39 | 9 |
| | Householder 85 years and over | H016E010 | 39 | 9 |
| | Renter occupied: | H016E011 | 39 | 9 |
| | Householder 15 to 24 years | H016E012 | 39 | 9 |
| | Householder 25 to 34 years | H016E013 | 39 | 9 |
| | Householder 35 to 44 years | H016E014 | 39 | 9 |
| | Householder 55 to 64 years | H016E015 | 39 | 9 |
| | Householder 55 to 64 years | H016E016 | 39 | 9 |
| | Householder 75 to 94 years | H016E017 | 39 | 9 |
| | Householder 75 to 84 years | H016E018 | 39 | 9 |
| | Householder 85 years and over | H016E019 | 39 | 9 |

7–250 Data Dictionary

| Table number | Table contents | Data dictionary reference name | Seg- ment | Max size |
|-----------------|--|---|--------------|-------------|
| H16F. | TENURE BY AGE OF HOUSEHOLDER (SOME OTHER | | | |
| | RACE ALONE HOUSEHOLDER) [19] | | | |
| | Universe: Occupied housing units with a householder | | | |
| | who is Some other race alone Total: | 1101.0001 | 20 | 0 |
| | | H016F001 | 39 | 9 |
| | Owner occupied: | H016F002 | 39 | 9 |
| | Householder 35 to 34 years | H016F003 | 39 39 | 9 |
| | Householder 25 to 34 years Householder 35 to 44 years | H016F004 H016F005 | 39 39 | 9 |
| | Householder 45 to 54 years | H016F006 | 39 39 | 9 |
| | Householder 55 to 64 years | H016F007 | 39 | 9 |
| | Householder 65 to 74 years | H016F008 | 39 | 9 |
| | Householder 75 to 84 years | H016F009 | 39 | 9 |
| | Householder 85 years and over | H016F010 | 39 | 9 |
| | Renter occupied: | H016F011 | 39 | 9 |
| | Householder 15 to 24 years | H016F012 | 39 | 9 |
| | Householder 25 to 34 years | H016F013 | 39 | 9 |
| | Householder 35 to 44 years | H016F014 | 39 | 9 |
| | Householder 45 to 54 years | H016F015 | 39 | 9 |
| | Householder 55 to 64 years | H016F016 | 39 | 9 |
| | Householder 65 to 74 years | H016F017 | 39 | 9 |
| | Householder 75 to 84 years | H016F018 | 39 | 9 |
| | Householder 85 years and over | H016F019 | 39 | 9 |
| H16G. | TENURE BY AGE OF HOUSEHOLDER (TWO OR | | | |
| | MORE RACES HOUSEHOLDER) [19] | | | |
| | Universe: Occupied housing units with a householder | | | |
| | who is Two or more races | | | |
| | Total: | H016G001 | 39 | 9 |
| | Owner occupied: | H016G002 | 39 | 9 |
| | Householder 15 to 24 years | H016G003 | 39 | 9 |
| | Householder 25 to 34 years | H016G004 | 39 | 9 |
| | Householder 35 to 44 years | H016G005 | 39 | 9 |
| | Householder 45 to 54 years | H016G006 | 39 | 9 |
| | Householder 55 to 64 years | H016G007 | 39 | 9 |
| | Householder 65 to 74 years | H016G008 | 39 | 9 |
| | Householder 75 to 84 years | H016G009 | 39 | 9 |
| | Householder 85 years and over | H016G010 | 39 | 9 |
| | Renter occupied: | H016G011 | 39 | 9 |
| | Householder 15 to 24 years | H016G012 | 39 | 9 |
| | Householder 25 to 34 years | H016G013 | 39 | 9 |
| | Householder 35 to 44 years | H016G014 | 39 | 9 |
| | Householder 45 to 54 years | H016G015 | 39 | 9 |
| | Householder 55 to 64 years | H016G016 | 39 | 9 |
| | Householder 65 to 74 years | H016G017 | 39 | 9 |
| | Householder 75 to 84 years | H016G018 | 39 | 9 |
| | Householder 85 years and over | H016G019 | 39 | 9 |

| Table number | Table contents | Data dictionary reference name | Seg- ment | Max size |
|-----------------|--|---|--------------|-------------|
| н16н. | TENURE BY AGE OF HOUSEHOLDER (HISPANIC OR | | | |
| | LATINO HOUSEHOLDER) [19] | | | |
| | Universe: Occupied housing units with a householder | | | |
| | who is Hispanic or Latino | | 2.0 | |
| | Total: | H016H001 | 39 | 9 |
| | Owner occupied: | H016H002 | 39 | 9 |
| | Householder 15 to 24 years | H016H003 | 39 | 9 |
| | Householder 25 to 34 years | H016H004 | 39 | 9 |
| | Householder 35 to 44 years | H016H005 | 39 | 9 |
| | Householder 45 to 54 years | H016H006 | 39 | 9 |
| | Householder 55 to 64 years | H016H007 | 39 | 9 |
| | Householder 65 to 74 years | H016H008 | 39 | 9 |
| | Householder 75 to 84 years | H016H009 | 39 | 9 |
| | Householder 85 years and over | H016H010 | 39 | 9 |
| | Renter occupied: | H016H011 | 39 | 9 |
| | Householder 15 to 24 years | H016H012 | 39 | 9 |
| | Householder 25 to 34 years | H016H013 | 39 | 9 |
| | Householder 35 to 44 years | H016H014 | 39 | 9 |
| | Householder 45 to 54 years | H016H015 | 39 | 9 |
| | Householder 55 to 64 years | H016H016 | 39 | 9 |
| | Householder 65 to 74 years | H016H017 | 39 | 9 |
| | Householder 75 to 84 years | H016H018 | 39 | 9 |
| | Householder 85 years and over | H016H019 | 39 | 9 |
| H16I. | TENURE BY AGE OF HOUSEHOLDER (WHITE ALONE, NOT HISPANIC OR LATINO HOUSEHOLDER) [19] Universe: Occupied housing units with a householder who is White alone, not Hispanic or Latino | | | |
| | Total: | H016I001 | 39 | 9 |
| | Owner occupied: | H016I002 | 39 | 9 |
| | Householder 15 to 24 years | H016I003 | 39 | 9 |
| | Householder 25 to 34 years | H016I003 | 39 | 9 |
| | Householder 35 to 44 years | H016I005 | 39 | 9 |
| | Householder 45 to 54 years | H016I006 | 39 | 9 |
| | Householder 55 to 64 years | H016I007 | 39 | 9 |
| | Householder 65 to 74 years | H016I008 | 39 | 9 |
| | Householder 75 to 84 years | H016I009 | 39 | 9 |
| | Householder 85 years and over | H016I010 | 39 | 9 |
| | Renter occupied: | H016I011 | 39 | 9 |
| | Householder 15 to 24 years | H016I012 | 39 | 9 |
| | Householder 25 to 34 years | H016I013 | 39 | 9 |
| | Householder 35 to 44 years | H016I014 | 39 | 9 |
| | Householder 45 to 54 years | H016I014 | 39 | 9 |
| | Householder 45 to 54 years Householder 55 to 64 years | H016I016 | 39 | 9 |
| | | | 39 | 9 |
| | Householder 75 to 84 years | H016I017 | | 9 |
| | Householder 85 years and over | H016I018 | 39 | 9 |
| | Householder 85 years and over | H016I019 | 39 | 9 |

7–252 Data Dictionary

Chapter 8. Accuracy of the Data

MASTER ADDRESS FILE AND ENUMERATION PROCEDURES

The majority of addresses in the United States are in what is known for census purposes as the mailout/mailback area, which in general consists of areas with predominantly city-style mailing addresses. The original source of addresses on the Master Address File (MAF) for the mailout/mailback areas was the 1990 Census address file, the Address Control File (ACF). The first update to the ACF addresses is a U.S. Postal Service (USPS) Delivery Sequence File (DSF) of addresses. The November 1997, September 1998, November 1999, and April 2000 DSFs were incorporated into the MAF.

Until shortly before the census, the ACF addresses and the November 1997 and September 1998 residential DSF addresses constituted the MAF. These addresses were tested against Census Bureau geographic information to determine their location at the census block level. The geographic information is maintained in the Census Bureau's Topologically Integrated Geographic Encoding Referencing (TIGER®) system. When an address on the MAF can be uniquely matched to the address range in TIGER® for a street segment that forms one of the boundaries of a particular block, the address is said to be geocoded to that block. Valid and geocoded addresses appeared on each address list used for a field operation.

The Block Canvass operation was the next major address list operation in the mailout/mailback areas for Census 2000, taking place in January through May 1999. There was a 100-percent canvass of every block. Every geocoded address was printed in a block-by-block address register, and Block Canvassing listers identified the addresses as verified as a housing unit (with possible corrections to the address); a delete (no such address); a duplicate, implying the unit exists elsewhere on the list with a different, unmatchable designation, such as a different street name or building name; uninhabitable; or nonresidential.

Occurring in approximately the same time frame as Block Canvassing was a cooperative address list check with local governmental units throughout the country, called Local Update of Census Addresses (LUCA) 98. In LUCA 98, the participating governmental units received an address list and were asked for input mostly on added units but also on deleted units and corrected street names or directionals. The outcome of this operation was similar to that of Block Canvassing; units were added to and deleted from blocks, and address corrections were made.

The Decennial Master Address File (DMAF) was created in July 1999. This was the file used for printing most of the Census 2000 questionnaires. In the mailout/mailback areas, the operations that had yielded housing units and their status before this initial printing stage were the ACF, the November 1997 DSF, the September 1998 DSF, LUCA 98, and Block Canvassing.

Following the creation of the initial DMAF, there were updates to the DMAF. Addresses were added by the November 1999, February 2000, and April 2000 DSFs. Address update operations that occurred subsequent to the creation of the initial DMAF were the LUCA 98 field verification and appeal processes. Units receiving a conflicting status from the Block Canvassing and the LUCA 98 operation were sent for field verification by the Census Bureau; the results of the field verification were sent to the governmental units. At this stage the governmental unit could appeal the Census Bureau's findings for particular units. At an appeal, the Census Bureau and the governmental unit submitted their evidence of the status of a housing unit for independent review, and a ruling was issued. Both the field verification and the appeal process had the potential to change the status of a housing unit.

A final operation in mailout/mailback areas that added addresses before Census Day was the New Construction operation, another cooperative effort with participating governmental units. This operation used governmental units' local knowledge to identify new housing units in February and March of 2000.

Accuracy of the Data 8-1

After mailout/mailback, the second most common method of questionnaire delivery was update/leave. The address list for update/leave areas was constructed during a Census Bureau field operation called Address Listing rather than from the ACF and DSF, because the addresses are primarily noncity-style. Census employees were sent to the field with maps of their assignment areas and were instructed to record the city-style address, noncity-style address or location description, or possibly some combination of the above, for every housing unit. In addition, the location of the unit was noted on the census map with what is known as a map spot. This operation took place in the fall of 1998.

At the completion of the processing of the address listing data, it was possible to tabulate the number of housing units in each block. Because the housing units in these areas may have non-standard mailing addresses and may be recorded in census files solely with a location description, the governmental units participating in the local review operation in these areas were sent lists of housing unit counts by block. This operation was called LUCA 99. When the LUCA 99 participant disagreed with a Census block count, that block was sent out for LUCA 99 recanvassing, in which census employees were redeployed to make updates to the address list. There was also a LUCA 99 appeal process for settling housing unit status discrepancies, which has the potential to add units to the address list. The LUCA 99 recanvassing and LUCA 99 appeal process took place at various times during the updating of the DMAF. Most of the LUCA 99 entities had their recanvassing results processed before creation of the initial DMAF, but many did not. There were DMAF updates designed specifically for getting late recanvassing and appeal results added into the census files in time for USPS delivery of a questionnaire.

The last address list-building operation in the update/leave areas was the Update/Leave operation itself. This operation was responsible for having a census questionnaire hand-delivered at every housing unit. In the process the MAF and the maps were updated.

In the most remote areas of the United States, the housing units were listed at the time of Census 2000 as the persons within them were enumerated. These operations were called List/Enumerate and Remote Alaska enumeration. This was the only source of addresses in these areas. All housing units were map spotted at the time of enumeration.

For some other regions of the country, where the address list had already been created, it was thought that an enumeration of the population would be more successful than mailback of the forms. Here an update/enumerate operation was instituted. There are two types of update/enumerate areas. The urban areas had passed through all the mailout/mailback operations up through the point of the creation of the initial DMAF, and the rural areas had passed through Address Listing, and sometimes LUCA 99, by the time of the creation of the initial DMAF. Because of these separate paths taken, it was necessary to distinguish between the urban and rural update/enumerate areas.

Another special enumeration is urban update/leave, which took place in areas where mail delivery was considered to be problematic. The addresses had passed through all the operations of the mailout/mailback areas up through the creation of the initial DMAF, but the area was visited by enumerators during the census, and, therefore, additions, deletions, and corrections to the address list were made.

People who did not receive a questionnaire at their house could submit a Be Counted Form, or they could call Telephone Questionnaire Assistance and have their information collected over the phone. Addresses from these operations that did not match those already on the DMAF were visited in a Field Verification operation to determine if they exist. Verified addresses were added to the address list.

One more source of information about housing units listed on the DMAF is the Nonresponse Follow-up (NRFU) operation. During NRFU, enumerators follow up on units that had not returned a preaddressed census form. Units in NRFU can possibly be deleted or deemed vacant. At the same time, units that do not appear on the address list or maps could be added and enumerated concurrently. This operation occurs in mailout/mailback, update/leave, and urban update/leave areas.

SERVICE-BASED ENUMERATION

Service-Based Enumeration (SBE) was designed to account for persons without usual residence that use service facilities (i.e., shelters, soup kitchens, and mobile food vans). Only people using

8–2 Accuracy of the Data

the service facility on the interview day were enumerated. In addition, people enumerated in targeted nonshelter outdoor locations and persons without usual residence that filed Be-Counted Forms (BCF) augmented the SBE count. The final total was included in the total population. This component of the enumeration should *not* be interpreted as a complete count of the homeless population.

CONFIDENTIALITY OF THE DATA

The Census Bureau has modified some data in this data release to protect confidentiality. Title 13, United States Code, Section 9, prohibits the Census Bureau from publishing results in which an individual's data can be identified.

The Census Bureau's internal Disclosure Review Board sets the confidentiality rules for all data releases. A checklist approach is used to ensure that all potential risks to the confidentiality of the data are considered and addressed. Questions about confidentiality may be addressed to: webmaster@census.gov Attention Policy.

Title 13, United States Code

Title 13 of the United States Code authorizes the Census Bureau to conduct censuses and surveys. Section 9 of the same Title requires that any information collected from the public under the authority of Title 13 be maintained as confidential. Section 214 of Title 13 and Sections 3559 and 3571 of Title 18 of the United States Code provide for the imposition of penalties of up to 5 years in prison and up to \$250,000 in fines for wrongful disclosure of confidential census information.

Disclosure Limitation

Disclosure limitation is the process for protecting the confidentiality of data. A disclosure of data occurs when someone can use published statistical information to identify an individual that has provided information under a pledge of confidentiality. Using disclosure limitation procedures, the Census Bureau modifies or removes the characteristics that put confidential information at risk for disclosure. Although it may appear that a table shows information about a specific individual, the Census Bureau has taken steps to disguise the original data while making sure the results are still useful.

Data Swapping

Data swapping is a method of disclosure limitation designed to protect confidentiality in tables of frequency data (the number or percentage of the population with certain characteristics). Data swapping is done by editing the source data or exchanging records for a sample of cases when creating a table. A sample of households is selected and matched on a set of selected key variables with households in neighboring geographic areas that have similar characteristics (such as the same number of adults and same number of children). Because the swap often occurs within a neighboring area, there is no effect on the marginal totals for the area or for totals that include data from multiple areas. Because of data swapping, users should not assume that tables with cells having a value of one or two reveal information about specific individuals.

NONSAMPLING ERROR

In any large-scale statistical operation, such as Census 2000, human- and computer-related errors occur. These errors are commonly referred to as nonsampling errors. Such errors include not enumerating every household or every person in the population, not obtaining all required information from the respondents, obtaining incorrect or inconsistent information, and recording information incorrectly. In addition, errors can occur during the field review of the enumerators' work, during clerical handling of the census questionnaires, or during the electronic processing of the questionnaires.

While it is impossible to completely eliminate nonsampling error from an operation as large and complex as the decennial census, the Census Bureau attempts to control the sources of such error during the collection and processing operations. Described below are the primary sources of non-sampling error and the programs instituted to control this error in Census 2000. The success of

Accuracy of the Data 8–3

these programs, however, was contingent upon how well the instructions actually were carried out during the census. As part of the Census 2000 evaluation program, both the effects of these programs and the amount of error remaining after their application will be evaluated.

Types of Nonsampling Error

Nonresponse. Nonresponse to particular questions on the census questionnaire or the failure to obtain any information for a housing unit allows for the introduction of bias into the data because the characteristics of the nonrespondents have not been observed and may differ from those reported by respondents. As a result, any imputation procedure using respondent data may not completely reflect these differences either at the elemental level (individual person or housing unit) or on the average. Some protection against the introduction of large biases is afforded by minimizing nonresponse. Characteristics for the nonresponses were imputed by using reported data for a person or housing unit with similar characteristics.

Respondent and enumerator error. The person answering the mail questionnaire for a household or responding to the questions posed by an enumerator could serve as a source of error. Although the question wording was extensively tested in several experimental studies prior to the census, the mail respondent may overlook or misunderstand a question, or answer a question in a way that cannot be interpreted correctly by the data capture system. The enumerator may also misinterpret or otherwise incorrectly record information given by a respondent, may fail to collect some of the information for a person or household, or may collect data for households that were not designated as part of the sample. To control problems such as these with the field enumeration, the work of enumerators was monitored carefully. Field staff were prepared for their tasks by using standardized training packages that included hands-on experience in using census materials. A sample of the households interviewed by each enumerator was reinterviewed to control for the possibility of fabricated data being submitted by an enumerator.

Processing error. The many phases involved in processing the census data represent potential sources for the introduction of nonsampling error. The processing of the census questionnaires completed by enumerators included field review by the crew leader, check-in, and transmittal of completed questionnaires. No field reviews were done on the mail return questionnaires for this census. Error may also be introduced by the misinterpretation of data by the data capture system or the failure to capture all the information that the respondents or enumerators provided on the forms. Write-in entries go through coding operations, which may also be a source of processing error in the data. Many of the various field, coding, and computer operations undergo a number of quality assurance and quality control checks to help ensure their accurate application.

Reduction of Nonsampling Error

To reduce various types of nonsampling errors, a number of techniques were implemented during the planning, development of the mailing address list, data collection, and data processing activities. Quality assurance methods were used throughout the data collection and processing phases of the census to improve the quality of the data. A reinterview program was implemented to minimize the errors in the data collection phase for enumerator-filled questionnaires.

Several coverage improvement programs were implemented during the development of the census address list and census enumeration and processing to minimize undercoverage of the population and housing units. These programs were developed based on experience from the 1990 census and results from the Census 2000 testing cycle.

- Be Counted questionnaires, unaddressed forms requesting all short form items, plus a few additional items were available in public locations for people who believed they were not otherwise counted.
- An introductory letter was sent to all mailout/mailback addresses and many addresses in update/leave areas prior to the mailing of the census form. A reminder postcard was also sent to these addresses.

- Forms in Spanish or other languages were mailed to those who requested them by returning the introductory letter.
- A well-publicized, toll-free telephone number was available to answer questions about the forms. Also, responses of households who had received a short form could be taken over the phone.
- Under the Local Update of Census Addresses (LUCA) program, many local governments had the opportunity to address specific concerns about the accuracy and completeness of the Master Address File before mailings began.

Resolving Multiple Responses

With multiple ways for people to initiate their enumeration, as well as the field follow-up operations, it was very likely that some people would be enumerated more than once. A special computer process was implemented to control the extent of this type of nonsampling error by resolving situations where more than one form was received from an address. The process consisted of several steps. Addresses that had more than one viable return were analyzed. Housing data from one form were chosen as the housing data to use in subsequent census processing. Within each of these addresses, comparisons of the person records on each return were made against the person records on the other returns at the same address. People found to have been included on two or more different returns were marked as such, and only one of the person records was used in subsequent processing.

IMPUTING HOUSING UNIT STATUS AND POPULATION COUNTS

Following the completion of all data collection activities for Census 2000, a computer file of census housing units was created. For some housing units, information about whether the housing unit was occupied, vacant, or nonexistent was not available. These housing units were defined as "unclassified." Unclassified housing units were assigned a housing unit status of occupied, vacant, or nonexistent by assigning the status of a nearby housing unit to the unclassified unit. Additionally, the number of persons living in some housing units known to be occupied was unknown. Housing units with unknown population were assigned the population count of a nearby occupied housing unit. All other data for these housing units was assigned via substitution or allocation during the editing of unacceptable data described in the next section.

EDITING OF UNACCEPTABLE DATA

The objective of the processing operation was to produce a set of data that describes the population as accurately and clearly as possible. In a major change from past practice, the information on Census 2000 questionnaires generally was not edited during field data collection nor during data capture operations for consistency, completeness, and acceptability. Enumerator-filled questionnaires were reviewed by census crew leaders and local office clerks for adherence to specified procedures. No clerical review of mail return questionnaires was done to ensure that the information on the form could be data captured, nor were households contacted as in previous censuses to collect data that were missing from census returns.

Most census questionnaires received by mail from respondents as well as those filled by enumerators were processed through a new contractor-built image scanning system that used optical mark and character recognition to convert the responses into computer files. The optical character recognition, or OCR, process used several pattern and context checks to estimate accuracy thresholds for each write-in field. The system also used "soft edits" on most interpreted numeric write-in responses to decide whether the field values read by the machine interpretation were acceptable. If the value read had a lower than acceptable accuracy threshold or was outside of the soft edit range, the image of the item was displayed to a keyer, who then entered the response.

To control the creation of possibly erroneous people from questionnaires completed incorrectly or containing stray marks, an edit on the number of people indicated on each mail return and enumerator-filled questionnaire was implemented as part of the data capture system. Failure of this edit resulted in the review of the questionnaire image at a workstation by an operator, that identified erroneous person records and corrected OCR interpretation errors in the population count field.

Accuracy of the Data 8-5

At Census Bureau headquarters, the mail response data records were subjected to a computer edit that identified households exhibiting a possible coverage problem and those with more than six household members—the maximum number of persons who could be enumerated on a mail questionnaire. Attempts were made to contact these households on the telephone to correct the count inconsistency and to collect the census data for those people for whom there was no room on the questionnaire.

Incomplete or inconsistent information on the questionnaire data records was assigned acceptable values using imputation procedures during the final automated edit of the collected data. Imputations, or computer assignments of acceptable codes in place of unacceptable entries or blanks, are needed most often when an entry for a given item is lacking or when the information reported for a person on that item is inconsistent with other information for that person. This process is known as allocation. As in previous censuses, the general procedure for changing unacceptable entries was to assign an entry for a person that was consistent with entries for persons with similar characteristics. The assignment of acceptable codes in place of blanks or unacceptable entries enhances the usefulness of the data. Allocation rates for census items are made available with the published census data.

Another way corrections were made during the computer editing process was through substitution; that is, the assignment of a full set of characteristics for people in a household. When there was an indication that a household was occupied by a specified number of people, but the questionnaire contained no information for the people within the household or the occupants were not listed on the questionnaire, a previously accepted household of the same size was selected as a substitute, and the full set of characteristics for the substitute was duplicated. Housing characteristics are not substituted. Matrix H18, Occupied Housing Units Substituted, represents a count of occupied housing units into which all persons have been substituted.

Chapter 9. User Updates

User updates supply data users with additional or corrected information that becomes available after the technical documentation or files are prepared. They are issued as Count Question Resolution Notes, Data Notes, Geography Notes, and Technical Documentation Notes in a numbered series and are available in portable document format (PDF) on our Web site at http://www.census.gov.

If you print the documentation, please file the user updates cover sheet behind this notice. If there are technical documentation replacement pages, they should be filed in their proper location and the original pages destroyed.

User Updates 9-1

In Census 2000, during the conversion process of making the race write-in entries on the enumerator-filled questionnaire consistent with those in the mailout/mailback questionnaire, a step was inadvertently omitted. This resulted in an overstatement by about 1 million people reporting more than one race (or about 15 percent of the Two or More Races population). This overstatement almost entirely affects race combinations involving Some Other Race with the five race groups identified by the Office of Management and Budget (White, Black or African American, American Indian or Alaska Native, Asian, and Native Hawaiian or Other Pacific Islander). The overstatement does not significantly affect the totals for the Office of Management and Budget race groups reporting a single race ("race alone") or the reporting of the single race and at least one other race ("race alone or in combination").

State Legislative District Summary File (100-Percent)

INDEX TO STATE LEGISLATIVE DISTRICT SUMMARY FILE (100-PERCENT) GEOGRAPHY NOTES

| Note | Geographic area |
|------|-----------------|
| 1 | Alaska |
| 2 | California |
| 3 | Connecticut |
| 4 | Florida |
| 5 | Georgia |
| 6 | Nebraska |
| 7 | Tennessee |
| 8 | Wisconsin |

Alaska: 02

Nelson Lagoon Alaska Native village statistical area (ANVSA) (AIANHH 7025) erroneously contains block 2010, census tract 1 (000100) in Aleutians East census area (01598), Aleutians East Borough (013). This block should have not been coded to any ANVSA (9999). This is incorrect in both the PL 94-171 data products and Summary File (SF) data products.

This note applies to American FactFinder (AFF), CD-ROM, and redistricting data downloaded from the FTP site.

Internal Errata ID 02-003

California: 06

Los Angeles city (FIPS code 44000) erroneously contains block 1011, census tract 4002.03 (400203) in East San Gabriel Valley CCD (FIPS code 90810), Los Angeles County (FIPS code 037), CA (FIPS code 06). This block should have been coded to the place Balance of East San Gabriel Valley CCD (FIPS code 99999). This is incorrect in both the PL 94-171 data products and Summary File (SF) data products.

This note applies to American FactFinder (AFF), CD-ROM, and redistricting data downloaded from the FTP side.

Internal Errata ID 06-001

Connecticut: 09

The place record, Balance of Milford town (FIPS code 99999) erroneously contains block 2999, census tract 1502 (150200) in Milford town (FIPS code 47535), New Haven County (FIPS code 009), CT (FIPS code 09). This block should have been coded to place Milford city (balance) (FIPS code 47515). This is incorrect in both the PL 94-171 data products and Summary File (SF) data products.

This note applies to American FactFinder (AFF), CD-ROM, and redistricting data downloaded from the FTP site.

Internal Errata ID 09-001

Florida: 12

Yeehaw Junction CDP (FIPS code 78975) in St. Cloud CCD (FIPS code 93029), Osceola County (FIPS code 097), FL (FIPS code 12) should be named Buenaventura Lakes with FIPS code 09415. In 1990, this area was named Buena Ventura Lakes (FIPS code 09415). The area that should have been Yeehaw Junction CDP was erroneously not defined and does not appear in any Census 2000 products.

Internal Errata ID 12-001

Georgia: 13

The place record Balance of Athens CCD (FIPS code 99999) erroneously contains blocks 2021 and 2023, census tract 1305 (130500) in Athens CCD (FIPS code 90138), Clarke County (FIPS code 059). Both blocks should have been coded to Bogart town (FIPS code 09068).

The place record Balance of Winterville CCD (FIPS code 99999) erroneously contains blocks 1008 and 1009, census tract 1406 (140600) in Winterville CCD (93402), Clarke County (FIPS code 059). Both blocks should have been coded to the place Athens-Clarke County (balance) (FIPS code 03440). This is incorrect in both the PL 94-171 data products and Summary File (SF) data products.

This note applies to American FactFinder (AFF), CD-ROM, and redistricting data downloaded from the FTP site.

Internal Errata ID 13-001

Nebraska: 31

In the PL 94-171 and Summary File (SF) data products, Cisco CDP (FIPS code 09112) in Lisco precinct (FIPS code 91790), Garden County (FIPS code 069), NE (FIPS code 31) should be named Lisco with FIPS code of 28315.

Internal Errata ID 31-002

Tennessee: 47

The place record Balance of Metropolitan Government CCD (FIPS code 99999) erroneously contains blocks 1001 and 1008, census tract 171 (017100) in Metropolitan Government CCD (FIPS code 92200), Davidson County (FIPS code 037), TN (FIPS code 47). Both blocks should have been coded to place Nashville-Davidson (balance) (FIPS code 52006). This is incorrect in both the PL 94-171 data products and Summary File (SF) data products.

Internal Errata ID 47-001

Wisconsin: 55

The county subdivision of Scott town (FIPS code 72200), in place Balance of Scott town (FIPS code 99999) erroneously contains blocks 2048, 2063, and 2064, census tract 203 (020300), Brown County (FIPS code 009), WI (FIPS code 55). These blocks should have been coded to county subdivision and place Pulaski village (FIPS code 65675).

The county subdivision of Pittsfield town (FIPS code 63075), in place Balance of Pittsfield town (FIPS code 99999) erroneously contains block 2049, census tract 203 (020300), Brown County (FIPS code 009). This block should have been coded to county subdivision and place Pulaski village (FIPS code 65675). This is incorrect in both the PL 94-171 data products and Summary File (SF) data products.

Internal Errata ID 55-001

Appendix A. Census 2000 Geographic Terms and Concepts

CONTENTS

| Alaska Native Regional Corporation (ANRC) (See American Indian Area, Alaska Native Area |
|---|
| Hawaiian Home Land) |
| Home Land) |
| Alaska Native Village Statistical Area (ANVSA) (See American Indian Area, Alaska Native |
| Area, Hawaiian Home Land) |
| American Indian Area, Alaska Native Area, Hawaiian Home Land |
| American Indian Off-Reservation Trust Land (See American Indian Area, Alaska Native |
| Area, Hawaiian Home Land) |
| |
| Home Land) |
| Hawaiian Home Land) |
| American Samoa (See Island Areas of the United States) |
| Area Measurement |
| Barrio (See Puerto Rico) |
| Barrio-Pueblo (See Puerto Rico) |
| Block (See Census Block) |
| Block Group (BG) |
| Borough (See County (or Statistically Equivalent Entity), see County Subdivision, |
| see Place) |
| Boundary Changes |
| Census Area (See County (or Statistically Equivalent Entity)) |
| Census Block |
| Census Code (See Geographic Code) |
| Census County Division (CCD) (See County Subdivision) |
| Census Designated Place (CDP) (See Place) |
| Census Division (See also Census Region) |
| Census Geographic Code (See Geographic Code) |
| Census Region (See also Census Division) |
| Census Subarea (See County Subdivision) |
| Census Tract |
| Central City (See Metropolitan Area) |
| Central Place (See Urban and Rural) |
| City (See Place) |
| Commonwealth of the Northern Mariana Islands (See Island Areas of the United States) |
| Comparability (See Boundary Changes) |
| Comunidad (See Puerto Rico) |
| Congressional District (CD) |
| Consolidated Metropolitan Statistical Area (CMSA) (See Metropolitan Area) |
| Consolidated City (See Place) |
| County (or Statistically Equivalent Entity) |
| County Subdivision |
| District (See County (or Statistically Equivalent Entity)) |
| |
| Division (See Census Division) |
| |
| Extended Place (See Urban and Rural) |
| Federal Information Processing Standards (FIPS) Code (See Geographic Code) |
| Geographic Code |
| Geographic Hierarchy (See Introduction—Geographic Presentation of Data) |

| Geographic Presentation (See Introduction—Geographic Presentation of Data) |
|--|
| Guam (See Island Areas of the United States) |
| Hawaiian Home Land (HHL) (See American Indian Area, Alaska Native Area, Hawaiian |
| Home Land) |
| Hierarchical Presentation (See Introduction—Geographic Presentation of Data) |
| Incorporated Place (See Place, see County Subdivision) |
| Independent City (See County (or Statistically Equivalent Entity)) |
| Internal Point |
| Introduction—Geographic Presentation of Data |
| Inventory Presentation (See Introduction—Geographic Presentation of Data) |
| Island (See County (or Statistically Equivalent Entity)) |
| Island Areas of the United States |
| Joint Use Area (See American Indian Area, Alaska Native Area, Hawaiian Home Land) |
| Land Area (See Area Measurement) |
| Latitude (See Internal Point) |
| Longitude (See Internal Point) |
| Metropolitan Area (MA) |
| Metropolitan Area Title and Code (See Metropolitan Area) |
| Metropolitan Statistical Area (MSA) (See Metropolitan Area) |
| Minor Civil Division (MCD) (See County Subdivision) |
| Municipality (See County (or Statistically Equivalent Entity)) |
| Municipio (See Puerto Rico) |
| New England County Metropolitan Area (NECMA) (See Metropolitan Area) |
| Off-Reservation Trust Land (See American Indian Area, Alaska Native Area, Hawaiian Home |
| Land) |
| Oklahoma Tribal Statistical Area (OTSA) (See American Indian Area, Alaska Native Area, |
| Hawaiian Home Land) |
| Outlying Areas (See Island Areas of the United States) |
| Parish (See County) |
| Place Wishin Consolidated City (See Place) |
| Place Within Consolidated City (See Place) |
| Propulation or Housing Unit Density |
| Precinct (See Voting District) |
| Primary Metropolitan Statistical Area (PMSA) (See Metropolitan Area) |
| Public Use Microdata Sample (PUMS) File (See Public Use Microdata Area) |
| Puerto Rico |
| Region (See Census Region). |
| Rural (See Urban and Rural) |
| School District |
| State (or Statistically Equivalent Entity) |
| State Designated American Indian Statistical Area (SDAISA) (See American Indian Area, |
| Alaska Native Area, Hawaiian Home Land) |
| State Legislative District (SLD) |
| Subbarrio (See Puerto Rico) |
| Sub-MCD (See Puerto Rico) |
| Super-PUMA (See Public Use Microdata Area) |
| Tabulation Block Group (See Block Group) |
| TIGER® Database |
| Town (See County Subdivision, see Place) |
| Township (See County Subdivision) |
| Tract (See Census Tract) |
| |
| Traffic Analysis Zone (TAZ) |
| Tribal Block Group |
| Tribal Census Tract |
| Tribal Designated Statistical Area (TDSA) (See American Indian Area, Alaska Native Area, |
| Hawaiian Home Land) |
| Tribal Jurisdiction Statistical Area (TJSA) (See American Indian Area, Alaska Native Area, |
| Hawaiian Home Land) |
| Trust Land (See American Indian Area, Alaska Native Area, Hawaiian Home Land) |
| United States |

| United States Postal Service (USPS) Code (See Geographic Code) | A-15 |
|---|------|
| Unorganized Territory (See County Subdivision) | A-14 |
| Urban (See Urban and Rural) | A-22 |
| Urban and Rural | A-22 |
| Urban Cluster (UC) (See Urban and Rural) | A-22 |
| Urban Cluster Central Place (See Urban and Rural) | A-22 |
| Urban Cluster Title and Code (See Urban and Rural) | A-22 |
| Urban Growth Area (UGA) | A-23 |
| Urban Growth Boundary (See Urban Growth Area) | A-23 |
| Urbanized Area (UA) (See Urban and Rural) | A-22 |
| Urbanized Area Central Place (See Urban and Rural) | A-23 |
| Urbanized Area Title and Code (See Urban and Rural) | A-23 |
| Village (See Place) | A-17 |
| Virgin Islands of the United States (See Island Areas of the United States) | A-15 |
| Voting District (VTD) | A-23 |
| Water Area (See Area Measurement) | A-7 |
| ZIP Code® (See ZIP Code® Tabulation Area) | A-24 |
| ZIP Code® Tabulation Area (ZCTA™) | A-24 |
| Zona Urbana (See Puerto Rico) | A-20 |

INTRODUCTION—GEOGRAPHIC PRESENTATION OF DATA

In decennial census data products, geographic entities usually are presented in an hierarchical arrangement or as an inventory listing.

Hierarchical Presentation

An hierarchical geographic presentation shows the geographic entities in a superior/subordinate structure. This structure is derived from the legal, administrative, or areal relationships of the entities. The hierarchical structure is depicted in report tables by means of indentation and is explained for computer-readable media in the geographic coverage portion of the abstract in the technical documentation. An example of hierarchical presentation is the "standard census geographic hierarchy": census block, within block group, within census tract, within place, within county subdivision, within county, within state, within division, within region, within the United States. Graphically, this is shown as:

```
United States
Region
Division
State
County
County subdivision
Place (or part)
Census tract (or part)
Block group (or part)
Census block
```

Figure A-1, which is a diagram of the geographic hierarchy, presents this information as a series of "nesting" relationships. For example, a line joining the lower-level entity "place" and the higher-level entity "state" means that a place cannot cross a state boundary; a line linking "census tract" and "county" means that a census tract cannot cross a county line; and so forth.

Inventory Presentation

An inventory presentation of geographic entities is one in which all entities of the same type are shown in alphabetical, code, or geographic sequence, without reference to their hierarchical relationships. Generally, an inventory presentation shows totals for entities that may be split in a hierarchical presentation, such as place, census tract, or block group. An example of a series of inventory presentations is state, followed by all the counties in that state, followed by all the places in that state. Graphically, this is shown as:

State

County A

County B

County C

Place X

Place Y

Place Z

American Indian/Alaska Native Area/Hawaiian Home Land (AIANA/HHL) Entities

Exceptions to the standard hierarchical presentation occur in the case of some American Indian/Alaska Native area (AIANA) entities, which do not necessarily "nest" within states and counties. For instance, the following American Indian entities can cross state lines: federally recognized American Indian reservations, off-reservation trust lands, tribal subdivisions, and tribal designated statistical areas. National summary data for American Indian reservations may be presented as an alphabetical listing of reservation names followed by the state portions of each reservation. Also, a census tract or block group delineated by American Indian tribal authorities may be located in more than one state or county (see CENSUS TRACT, TRIBAL BLOCK GROUP, and TRIBAL CENSUS TRACT) for the purpose of presenting census data in the American Indian/Alaska Native area/Hawaiian home land (AIANA/HHL) hierarchy.

The diagram in Figure A-2 shows geographic relationships among geographic entities in the AIANA/HHL hierarchy. It does not show the geographic levels "county," "county subdivision," and "place" because AIANA/HHL entities do not necessarily nest within them.

The definitions below are for geographic entities and concepts that the U.S. Census Bureau includes in its standard data products. Not all entities and concepts are shown in any one data product.

AMERICAN INDIAN AREA, ALASKA NATIVE AREA, HAWAIIAN HOME LAND

There are both legal and statistical American Indian, Alaska Native, and native Hawaiian entities for which the U.S. Census Bureau provides data for Census 2000. The legal entities consist of federally recognized American Indian reservations and off-reservation trust land areas, the tribal subdivisions that can divide these entities, state recognized American Indian reservations, Alaska Native Regional Corporations, and Hawaiian home lands. The statistical entities are Alaska Native village statistical areas, Oklahoma tribal statistical areas, tribal designated statistical areas, and state designated American Indian statistical areas. Tribal subdivisions can exist within the statistical Oklahoma tribal statistical areas.

In all cases, these areas are mutually exclusive in that no American Indian, Alaska Native, or Hawaiian home land can overlap another tribal entity, except for tribal subdivisions, which subdivide some American Indian entities, and Alaska Native village statistical areas, which exist within Alaska Native Regional Corporations. In some cases where more than one tribe claims jurisdiction over an area, the U.S. Census Bureau creates a joint use area as a separate entity to define this area of dual claims. The following provides more detail about each of the various American Indian areas, Alaska Native areas, and Hawaiian home lands.

Alaska Native Regional Corporation (ANRC)

Alaska Native Regional Corporations (ANRCs) are corporate entities established to conduct both business and nonprofit affairs of Alaska Natives pursuant to the Alaska Native Claims Settlement Act of 1972 (Public Law 92-203). Twelve ANRCs are geographic entities that cover most of the state of Alaska (the Annette Island Reserve–an American Indian reservation–is excluded from any ANRC). (A thirteenth ANRC represents Alaska Natives who do not live in Alaska and do not identify with any of the 12 corporations; the U.S. Census Bureau does not provide data for this ANRC because it has no geographic extent.) The boundaries of ANRCs have been legally established.

The U.S. Census Bureau offers representatives of the 12 nonprofit ANRCs the opportunity to review and update the ANRC boundaries. The U.S. Census Bureau first provided data for ANRCs for the 1990 census.

Each ANRC is assigned a five-digit Federal Information Processing Standards (FIPS) code, which is assigned in alphabetical order by ANRC name.

Alaska Native Village Statistical Area (ANVSA)

Alaska Native village statistical areas (ANVSAs) are statistical entities that represent the densely settled portion of Alaska Native villages (ANVs), which constitute associations, bands, clans, communities, groups, tribes or villages, recognized pursuant to the Alaska Native Claims Settlement Act of 1972 (Public Law 92-203). ANVSAs are reviewed and delineated by officials of the ANV (or officials of the Alaska Native Regional Corporation (ANRC) in which the ANV is located if no ANV official chooses to participate in the delineation process) solely for data presentation purposes.

An ANVSA may not overlap the boundary of another ANVSA, an American Indian reservation, or a tribal designated statistical area. The U.S. Census Bureau first provided data for ANVSAs for the 1990 census.

Each ANVSA is assigned a national four-digit census code ranging from 6000 through 7999. Each ANVSA also is assigned a state-based five-digit Federal Information Processing Standards (FIPS) code. Both the census and FIPS codes are assigned in alphabetical order by ANVSA name.

American Indian Reservation

Federal American Indian reservations are areas that have been set aside by the United States for the use of tribes, the exterior boundaries of which are more particularly defined in the final tribal treaties, agreements, executive orders, federal statutes, secretarial orders, or judicial determinations. The U.S. Census Bureau recognizes federal reservations as territory over which American Indian tribes have primary governmental authority. These entities are known as colonies, communities, pueblos, rancherias, ranches, reservations, reserves, villages, Indian communities, and Indian villages. The Bureau of Indian Affairs maintains a list of federally recognized tribal governments. The U.S. Census Bureau contacts representatives of American Indian tribal governments to identify the boundaries for federal reservations.

Some state governments have established reservations for tribes recognized by the state. A governor-appointed state liaison provides the names and boundaries for state recognized American Indian reservations to the U.S. Census Bureau. The names of these reservations are followed by "(State)" in census data presentations.

Federal reservations may cross state boundaries, and federal and state reservations may cross county, county subdivision, and place boundaries. For reservations that cross state boundaries, only the portions of the reservations in a given state are shown in the data products for that state. Lands that are administered jointly and/or are claimed by two tribes, whether federally or state recognized, are called "joint use areas," and are treated as if they are separate American Indian reservations for data presentation purposes. The entire reservations are shown in data products for the United States. The U.S. Census Bureau first provided data for American Indian reservations in the 1970 census.

Each federal American Indian reservation is assigned a four-digit census code ranging from 0001 through 4999. These census codes are assigned in alphabetical order of American Indian reservation names nationwide, except that joint use areas appear at the end of the code range. Each state American Indian reservation is assigned a four-digit census code ranging from 9000 through 9499. Each American Indian reservation also is assigned a five-digit Federal Information Processing Standards (FIPS) code; because FIPS codes are assigned in alphabetical sequence within each state, the FIPS code is different in each state for reservations that include territory in more than one state.

American Indian Off-Reservation Trust Land

Trust lands are areas for which the United States holds title in trust for the benefit of a tribe (tribal trust land) or for an individual Indian (individual trust land). Trust lands can be alienated or encumbered only by the owner with the approval of the Secretary of the Interior or his/her authorized representative. Trust lands may be located on or off of a reservation. The U.S. Census Bureau

recognizes and tabulates data for reservations and off-reservation trust lands because American Indian tribes have primary governmental authority over these lands. Primary tribal governmental authority generally is not attached to tribal lands located off the reservation until the lands are placed in trust.

In the U.S. Census Bureau's data tabulations, off-reservation trust lands always are associated with a specific federally recognized reservation and/or tribal government. Such trust lands may be located in more than one state. Only the portions of off-reservation trust lands in a given state are shown in the data products for that state; all off-reservation trust lands associated with a reservation or tribe are shown in data products for the United States. The U.S. Census Bureau first provided trust land data for off-reservation tribal trust lands in the 1980 census; in 1990, the trust land data included both tribal and individual trust lands. The U.S. Census Bureau does not identify restricted fee land or land in fee simple status as a specific geographic category.

In decennial census data tabulations, off-reservation trust lands are assigned a four-digit census code and a five-digit Federal Information Processing Standards (FIPS) code that is the same as that for the reservation with which they are associated. As with reservations, FIPS codes for off-reservation trust lands are unique within state, so they will differ if they extend into more than one state. The FIPS codes for such off-reservation trust lands are the same as those for the associated reservation. In the TIGER/Line® products, a letter code—"T" for tribal and "I" for individual—identifies off-reservation trust lands. In decennial census data tabulations, a trust land flag uniquely identifies off-reservation trust lands. Printed reports show separate tabulations for all off-reservation trust land areas, but do not provide separate tabulations for the tribal versus individual trust lands. Trust lands associated with tribes that do not have a reservation are presented and coded by tribal name, interspersed alphabetically among the reservation names.

American Indian Tribal Subdivision

American Indian tribal subdivisions are administrative subdivisions of federally recognized American Indian reservations, off-reservation trust lands, or Oklahoma tribal statistical areas (OTSAs), known as areas, chapters, communities, or districts. These entities are internal units of self-government or administration that serve social, cultural, and/or economic purposes for the American Indians on the reservations, off-reservation trust lands, or OTSAs.

The U.S. Census Bureau obtains the boundary and name information for tribal subdivisions from tribal governments. The U.S. Census Bureau first provided data for American Indian tribal subdivisions in the 1980 census when it identified them as "American Indian subreservation areas." It did not provide data for these entities in conjunction with the 1990 census.

Each American Indian tribal subdivision is assigned a three-digit census code that is alphabetically in order and unique within each reservation, associated off-reservation trust land, and OTSA. Each tribal subdivision also is assigned a five-digit Federal Information Processing Standards (FIPS) code. FIPS codes are assigned alphabetically within state; the FIPS codes are different in each state for tribal subdivisions that extend into more than one state.

Hawaiian Home Land (HHL)

Hawaiian home lands (HHLs) are areas held in trust for native Hawaiians by the state of Hawaii, pursuant to the Hawaiian Homes Commission Act of 1920, as amended. The U.S. Census Bureau obtained the names and boundaries of HHLs from state officials. HHLs are a new geographic entity for Census 2000.

Each HHL area is assigned a national four-digit census code ranging from 5000 through 5499 based on the alphabetical sequence of each HHL name. Each HHL also is assigned a five-digit Federal Information Processing Standards (FIPS) code in alphabetical order within the state of Hawaii.

Oklahoma Tribal Statistical Area (OTSA)

Oklahoma tribal statistical areas (OTSAs) are statistical entities identified and delineated by the U.S. Census Bureau in consultation with federally recognized American Indian tribes in Oklahoma that do not currently have a reservation, but once had a reservation in that state. Boundaries of

OTSAs will be those of the former reservations in Oklahoma, except where modified by agreements with neighboring tribes for data presentation purposes. OTSAs replace the "tribal jurisdiction statistical areas" of the 1990 census. The U.S. Census Bureau first provided data for the former Oklahoma reservations in conjunction with the 1980 census, when it defined a single allencompassing geographic entity called the "Historic Areas of Oklahoma (excluding urbanized areas)."

Each OTSA is assigned a national four-digit census code ranging from 5500 through 5999 based on the alphabetical sequence of each OTSA's name, except that the joint use areas appear at the end of the code range. Each OTSA also is assigned a five-digit Federal Information Processing Standards (FIPS) code in alphabetical order in Oklahoma.

State Designated American Indian Statistical Area (SDAISA)

State designated American Indian statistical areas (SDAISAs) are statistical entities for state recognized American Indian tribes that do not have a state recognized land base (reservation). SDAISAs are identified and delineated for the U.S. Census Bureau by a state liaison identified by the governor's office in each state. SDAISAs generally encompass a compact and contiguous area that contains a concentration of people who identify with a state recognized American Indian tribe and in which there is structured or organized tribal activity. A SDAISA may not be located in more than one state unless the tribe is recognized by both states, and it may not include area within an American Indian reservation, off-reservation trust land, Alaska Native village statistical area, tribal designated statistical area (TDSA), or Oklahoma tribal statistical area.

The U.S. Census Bureau established SDAISAs as a new geographic statistical entity for Census 2000, to differentiate between state recognized tribes without a land base and federally recognized tribes without a land base. For the 1990 census, all such tribal entities had been identified as TDSAs.

Each SDAISA is assigned a four-digit census code ranging from 9500 through 9999 in alphabetical sequence of SDAISA names nationwide. Each SDAISA also is assigned a five-digit Federal Information Processing Standards (FIPS) code in alphabetical order within state.

Tribal Designated Statistical Area (TDSA)

Tribal designated statistical areas (TDSAs) are statistical entities identified and delineated for the U.S. Census Bureau by federally recognized American Indian tribes that do not currently have a federally recognized land base (reservation or off-reservation trust land). A TDSA generally encompasses a compact and contiguous area that contains a concentration of people who identify with a federally recognized American Indian tribe and in which there is structured or organized tribal activity. A TDSA may be located in more than one state, and it may not include area within an American Indian reservation, off-reservation trust land, Alaska Native village statistical area, state designated American Indian statistical area (SDAISA), or Oklahoma tribal statistical area.

The U.S. Census Bureau first reported data for TDSAs in conjunction with the 1990 census, when both federally and state recognized tribes could identify and delineate TDSAs. TDSAs now apply only to federally recognized tribes. State recognized tribes without a land base, including those that were TDSAs in 1990, are identified as SDAISAs, a new geographic entity for Census 2000.

Each TDSA is assigned a four-digit census code ranging from 8000 through 8999 in alphabetical sequence of TDSA names nationwide. Each TDSA also is assigned a five-digit Federal Information Processing Standards (FIPS) code in alphabetical order within state; because FIPS codes are assigned within each state, the FIPS code is different in each state for TDSAs that extend into more than one state.

AREA MEASUREMENT

Area measurement data provide the size, in square units (metric and nonmetric) of geographic entities for which the U.S. Census Bureau tabulates and disseminates data. Area is calculated from the specific boundary recorded for each entity in the U.S. Census Bureau's geographic database

(see TIGER® database). These area measurements are recorded as whole square meters. (To convert square meters to square kilometers, divide by 1,000,000; to convert square kilometers to square miles, divide by 2,589,988; to convert square meters to square miles, divide by 2,589,988.)

The U.S. Census Bureau provides area measurement data for both land area and total water area. The water area figures include inland, coastal, Great Lakes, and territorial water. (For the 1990 census, the U.S. Census Bureau provided area measurements for land and total water; water area for each of the four water classifications was available in the Geographic Identification Code Scheme (GICS) product only.) "Inland water" consists of any lake, reservoir, pond, or similar body of water that is recorded in the U.S. Census Bureau's geographic database. It also includes any river, creek, canal, stream, or similar feature that is recorded in that database as a two-dimensional feature (rather than as a single line). The portions of the oceans and related large embayments (such as the Chesapeake Bay and Puget Sound), the Gulf of Mexico, and the Caribbean Sea that belong to the United States and its territories are classified as "coastal" and "territorial" waters; the Great Lakes are treated as a separate water entity. Rivers and bays that empty into these bodies of water are treated as "inland water" from the point beyond which they are narrower than one nautical mile across. Identification of land and inland, coastal, territorial, and Great Lakes waters is for data presentation purposes only and does not necessarily reflect their legal definitions.

Land and water area measurements may disagree with the information displayed on U.S. Census Bureau maps and in the TIGER® database because, for area measurement purposes, features identified as "intermittent water" and "glacier" are reported as land area. For this reason, it may not be possible to derive the land area for an entity by summing the land area of its component census blocks. In addition, the water area measurement reported for some geographic entities includes water that is not included in any lower-level geographic entity. Therefore, because water is contained only in a higher-level geographic entity, summing the water measurements for all the component lower-level geographic entities will not yield the water area of that higher-level entity. This occurs, for example, where water is associated with a county but is not within the legal boundary of any minor civil division. Crews-of-vessels entities (see CENSUS TRACT and CENSUS BLOCK) do not encompass territory and, therefore, have no area measurements.

The accuracy of any area measurement data is limited by the accuracy inherent in (1) the location and shape of the various boundary information in the TIGER® database, (2) the location and shapes of the shorelines of water bodies in that database, and (3) rounding affecting the last digit in all operations that compute and/or sum the area measurements.

BLOCK GROUP (BG)

A block group (BG) is a cluster of census blocks having the same first digit of their four-digit identifying numbers within a census tract. For example, block group 3 (BG 3) within a census tract includes all blocks numbered from 3000 to 3999. BGs generally contain between 600 and 3,000 people, with an optimum size of 1,500 people. BGs on American Indian reservations, off-reservation trust lands, and special places must contain a minimum of 300 people. (Special places include correctional institutions, military installations, college campuses, worker's dormitories, hospitals, nursing homes, and group homes.)

Most BGs were delineated by local participants as part of the U.S. Census Bureau's Participant Statistical Areas Program. The U.S. Census Bureau delineated BGs only where a local, state, or tribal government declined to participate or where the U.S. Census Bureau could not identify a potential local or tribal participant.

BGs never cross the boundaries of states, counties, or statistically equivalent entities, except for a BG delineated by American Indian tribal authorities, and then only when tabulated within the American Indian hierarchy (see TRIBAL BLOCK GROUP). BGs never cross the boundaries of census tracts, but may cross the boundary of any other geographic entity required as a census block boundary (see CENSUS BLOCK).

In decennial census data tabulations, a BG may be split to present data for every unique combination of American Indian area, Alaska Native area, Hawaiian home land, congressional district, county subdivision, place, voting district, or other tabulation entity shown in the data products. For example, if BG 3 is partly in a city and partly outside the city, there are separate tabulated records for each portion of BG 3. BGs are used in tabulating data nationwide, as was done for the

1990 census, for all block-numbered areas in the 1980 census, and for selected areas in the 1970 census. For data presentation purposes, BGs are a substitute for the enumeration districts (EDs) used for reporting data in many parts of the United States for the 1970 and 1980 censuses and in all areas before 1970. Also, BGs are the lowest level of the geographic hierarchy for which the U.S. Census Bureau tabulates and presents sample data.

BOUNDARY CHANGES

Many of the legal and statistical entities for which the U.S. Census Bureau tabulates decennial census data have had boundary changes between the 1990 census and Census 2000; that is, between January 2, 1990, and January 1, 2000. Boundary changes to legal entities result from:

- 1. Annexations to or detachments from legally established governmental units.
- 2. Mergers or consolidations of two or more governmental units.
- 3. Establishment of new governmental units.
- 4. Disincorporations or disorganizations of existing governmental units.
- 5. Changes in treaties or executive orders, and governmental action placing additional lands in trust.
- 6. Decisions by federal, state, and local courts.
- 7. Redistricting for congressional districts or county subdivisions that represent single-member districts for election to a county governing board.

Statistical entity boundaries generally are reviewed by local, state, or tribal governments and can have changes to adjust boundaries to visible features to better define the geographic area each encompasses or to account for shifts and changes in the population distribution within an area.

The historical counts shown for counties, county subdivisions, places, and American Indian, Alaska Native, and Native Hawaiian areas are not updated for such changes, and thus reflect the population and housing units in each entity as delineated at the time of each decennial census. Boundary changes are not reported for some entities, such as census designated places and block groups.

Changes to the boundaries for census tracts and, for the first time, for census blocks are available in relationship files, which are only available in computer-readable form. The census tract relationship files feature the relationship of census tracts/block numbering areas at the time of the 1990 census to census tracts for Census 2000, and vice versa, including partial relationships. For the first time, the census tract relationship files show a measure of the magnitude of change using the proportion of the length of roads and sides of roads contained in partial census tracts. This information can be used to proportion the data for the areas where census tracts have changed.

The census block relationship files, which are available only in computer-readable form, present relationships of the 1990 census and Census 2000 blocks on the basis of whole blocks or part blocks ("P"). The following relationships can be derived:

| | 1990 census block | 2000 census block |
|-------------|-------------------------------------|--|
| One to one | 601 101 P 101 P | 1017 3028 2834 |
| Many to one | 410 503 404 501 P 502 P | 2554 P 2554 P 2554 P 1007 P 1007 P 1008 P |

Block relationship files are available to compare the following sets of census blocks:

1990 tabulation block to 2000 collection block, 2000 collection block to 2000 tabulation block, and 1990 tabulation block to 2000 tabulation block.

Census tract relationship files and block relationship files are not geographic equivalency files. For a true areal comparison between the census tracts/block numbering areas and blocks used for the 1990 census and the census tracts and blocks used for Census 2000 (as well as other geographic areas), it is necessary to use the 2000 TIGER/Line® files. The 2000 TIGER/Line files will contain 1990 and 2000 boundaries for counties and statistically equivalent entities, county subdivisions, places, American Indian areas, Alaska Native village statistical areas, census tracts, census blocks, and by derivation from the census blocks, block groups.

CENSUS BLOCK

Census blocks are areas bounded on all sides by visible features, such as streets, roads, streams, and railroad tracks, and by invisible boundaries, such as city, town, township, and county limits, property lines, and short, imaginary extensions of streets and roads. Generally, census blocks are small in area; for example, a block bounded by city streets. However, census blocks in sparsely settled areas may contain many square miles of territory.

All territory in the United States, Puerto Rico, and the Island Areas has been assigned block numbers, as was the case for the 1990 census. To improve operational efficiency and geographic identifications, the U.S. Census Bureau has introduced different numbering systems for tabulation blocks used in decennial census data products, and for collection blocks, used in administering the census. (In 1990, there generally was a single numbering system.) Collection block numbers are available only in the TIGER/Line® data products; the U.S. Census Bureau does not tabulate data for collection blocks.

Many tabulation blocks, used in decennial census data products, represent the same geographic area as the collection blocks used in the Census 2000 enumeration process. Where the collection blocks include territory in two or more geographic entities, each unique piece required for data tabulation is identified as a separate tabulation block with a separate block number. It is possible for two or more collection blocks to be combined into a single tabulation block. This situation can occur when a visible feature established as a collection block boundary is deleted during the field update operation. Tabulation blocks do not cross the boundaries of any entity for which the U.S. Census Bureau tabulates data, including American Indian areas, Alaska Native areas, Hawaiian home lands, census tracts, congressional districts, counties, county subdivisions, places, state legislative districts, urban and rural areas, school districts, voting districts, and ZIP Code® tabulation areas. Tabulation blocks also generally do not cross the boundaries of certain landmarks, including military installations, national parks, and national monuments.

Tabulation blocks are identified uniquely within census tract by means of a four-digit number. (The 1990 census block numbers had three digits, with a potential alphabetic suffix.) The Census 2000 collection blocks are numbered uniquely within county (or statistically equivalent entity), and consist of four or five digits. For its Census 2000 data tabulations, the U.S. Census Bureau created a unique set of census block numbers immediately before beginning the tabulation process. These are the census block numbers seen in the data presentations. For the 1990 census, the U.S. Census Bureau created a separate block with a suffix of "Z" to identify crews-of-vessels population. For Census 2000, crews-of-vessels population is assigned to the land block identified by the U.S. Census Bureau as associated with the home port of the vessel.

Participants in certain U.S. Census Bureau-sponsored programs were able to request that line features in the TIGER® database be held as tabulation block boundaries, provided that these conformed to U.S. Census Bureau criteria. This option was available to participants in the Census 2000 Redistricting Data Program (the Block Boundary Suggestion Project), American Indian and Alaska Native Area Tribal Review (Block Definition Project), and the District of Columbia and the Puerto Rico Block Boundary Definition Project.

The U.S. Census Bureau introduced a different method for identifying the water areas of census blocks. For the 1990 census, water was not uniquely identified within a census block; instead, all water area internal to a block group was given a single block number ending in "99" (for example,

in block group 1, all water was identified as block 199). A suffix was added to each water block number where the block existed in more than one tabulation entity within its block group. For Census 2000, water area located completely within the boundary of a single land tabulation block has the same block number as that land block. Water area that touches more than one land block is assigned a unique block number not associated with any adjacent land block. The water block numbers begin with the block group number followed by "999" and proceed in descending order (for example, in block group 3, the numbers assigned to water areas that border multiple land blocks are 3999, 3998, etc.). In some block groups, the numbering of land blocks might use enough of the available numbers to reach beyond the 900 range within the block group. For this reason, and because some land blocks include water (ponds and small lakes), no conclusions about whether a block is all land or all water can be made by looking at the block number. The land/water flag, set at the polygon level in the TIGER® database and shown in TIGER/Line® and statistical data tabulation files, is the only way to know if a block is all water when viewing the computer files. On maps, water areas are shown with a screen symbol.

CENSUS DIVISION

Census divisions are groupings of states and the District of Columbia that are subdivisions of the four census regions. There are nine census divisions, which the U.S. Census Bureau established in 1910 for the presentation of census data. Each census division is identified by a one-digit census code; the same number appears as the first digit in the two-digit census state code (see STATE).

Puerto Rico and the Island Areas are not part of any census region or census division. For a list of all census regions, census divisions, and their constituent states, see Figure A-3.

CENSUS REGION

Census regions are groupings of states and the District of Columbia that subdivide the United States for the presentation of census data. There are four census regions—Northeast, Midwest, South, and West. Each of the four census regions is divided into two or more census divisions. Before 1984, the Midwest region was named the North Central region. From 1910, when census regions were established, through the 1940s, there were three census regions—North, South, and West. Each census region is identified by a single-digit census code.

Puerto Rico and the Island Areas are not part of any census region or census division. For a list of all census regions, census divisions, and their constituent states, see Figure A-3.

CENSUS TRACT

Census tracts are small, relatively permanent statistical subdivisions of a county or statistically equivalent entity delineated by local participants as part of the U.S. Census Bureau's Participant Statistical Areas Program. The U.S. Census Bureau delineated census tracts where no local participant existed or where a local or tribal government declined to participate. The primary purpose of census tracts is to provide a stable set of geographic units for the presentation of decennial census data. This is the first decennial census for which the entire United States is covered by census tracts. For the 1990 census, some counties had census tracts and others had block numbering areas (BNAs). For Census 2000, all BNAs were replaced by census tracts, which may or may not represent the same areas.

Census tracts in the United States, Puerto Rico, and the Virgin Islands of the United States generally have between 1,500 and 8,000 people, with an optimum size of 4,000 people. For American Samoa, the Northern Mariana Islands, and Guam, the optimum size is 2,500 people. Counties and statistically equivalent entities with fewer than 1,500 people have a single census tract. Census tracts on American Indian reservations, off-reservation trust lands, and special places must contain a minimum of 1,000 people. (Special places include correctional institutions, military installations, college campuses, workers' dormitories, hospitals, nursing homes, and group homes.) When first delineated, census tracts are designed to be relatively homogeneous with respect to population characteristics, economic status, and living conditions. The spatial size of census tracts varies widely depending on the density of settlement. Census tract boundaries are

delineated with the intention of being maintained over many decades so that statistical comparisons can be made from decennial census to decennial census. However, physical changes in street patterns caused by highway construction, new developments, and so forth, may require occasional boundary revisions. In addition, census tracts occasionally are split due to population growth or combined as a result of substantial population decline.

Census tracts are identified by a four-digit basic number and may have a two-digit numeric suffix; for example, 6059.02. The decimal point separating the four-digit basic tract number from the two-digit suffix is shown in the printed reports and on census maps. In computer-readable files, the decimal point is implied. Many census tracts do not have a suffix; in such cases, the suffix field is either left blank or is zero-filled. Leading zeros in a census tract number (for example, 002502) are shown only in computer-readable files. Census tract suffixes may range from .01 to .98. For the 1990 census, the .99 suffix was reserved for census tracts/block numbering areas (BNAs) that contained only crews-of-vessels population; for Census 2000, the crews-of-vessels population is included with the related census tract.

Census tract numbers range from 1 to 9999 and are unique within a county or statistically equivalent entity. The U.S. Census Bureau reserves the basic census tract numbers 9400 to 9499 for census tracts delineated within or to encompass American Indian reservations and off-reservation trust lands that exist in multiple states or counties (see TRIBAL CENSUS TRACTS). The number 0000 in computer-readable files identifies a census tract delineated to provide complete coverage of water area in territorial seas and the Great Lakes.

CONGRESSIONAL DISTRICT (CD)

Congressional districts (CDs) are the 435 areas from which people are elected to the U.S. House of Representatives. After the apportionment of congressional seats among the states, based on census population counts, each state is responsible for establishing CDs for the purpose of electing representatives. Each CD is to be as equal in population to all other CDs in the state as practicable.

The CDs in effect at the time of Census 2000 are those of the 106th Congress, whose session began in January 1999. The CDs of the 103rd Congress (January 1993 to 1995) were the first to reflect redistricting based on the 1990 census. These CD boundaries and numbers remained in effect until after Census 2000, except where a state initiative or a court-ordered redistricting had required a change. Six states redistricted for the 104th Congress (Georgia, Louisiana, Maine, Minnesota, South Carolina, and Virginia), five states redistricted for the 105th Congress (Florida, Georgia, Kentucky, Louisiana, and Texas), and three states (New York, North Carolina, and Virginia) redistricted for the 106th Congress. The 108th Congress will be the first to reflect reapportionment and redistricting based on Census 2000 data.

CDs are identified with a two-digit Federal Information Processing Standards (FIPS) code. The code "00" is used for states with a single representative.

American Samoa, Guam, the Virgin Islands of the United States, and the District of Columbia are represented in the House of Representatives by a delegate, and Puerto Rico by a resident commissioner, all of whom may not vote on the floor of the House of Representatives, but may vote on legislation as it is considered by committees to which they have been named. In computer-readable data products that display a congressional district field, the two-digit FIPS code "98" is used to identify such representational areas. The Northern Mariana Islands does not have representation in Congress. The FIPS code "99" identifies areas with no representation in Congress.

COUNTY (OR STATISTICALLY EQUIVALENT ENTITY)

The primary legal divisions of most states are termed "counties." In Louisiana, these divisions are known as parishes. In Alaska, which has no counties, the statistically equivalent entities are census areas, city and boroughs (as in Juneau City and Borough), a municipality (Anchorage), and organized boroughs. Census areas are delineated cooperatively for data presentation purposes by the state of Alaska and the U.S. Census Bureau. In four states (Maryland, Missouri, Nevada, and Virginia), there are one or more incorporated places that are independent of any county organization and thus constitute primary divisions of their states; these incorporated places are known as "independent cities" and are treated as equivalent to counties for data presentation purposes. (In

some data presentations, they may be treated as county subdivisions and places.) The District of Columbia has no primary divisions, and the entire area is considered equivalent to a county for data presentation purposes. In American Samoa, the primary divisions are districts and islands; in the Northern Mariana Islands, municipalities; in the Virgin Islands of the United States, the principal islands of St. Croix, St. John, and St. Thomas. Guam has no primary divisions, and the entire area is considered equivalent to a county for data presentation purposes.

Each county and statistically equivalent entity is assigned a three-digit Federal Information Processing Standards code that is unique within state. These codes are assigned in alphabetical order of county or county equivalent within state, except for the independent cities, which are assigned codes higher than and following the listing of counties.

COUNTY SUBDIVISION

County subdivisions are the primary divisions of counties and statistically equivalent entities for data presentation purposes. They include census county divisions, census subareas, minor civil divisions (MCDs), unorganized territories, and incorporated places that are independent of any MCD.

Each county subdivision is assigned a five-digit Federal Information Processing Standards (FIPS) code in alphabetical order within each state.

Census County Division (CCD)

Census county divisions (CCDs) are county subdivisions that were delineated by the U.S. Census Bureau, in cooperation with state and local government officials for data presentation purposes. CCDs have been established in 21 states where there are no legally established minor civil divisions (MCDs), where the MCDs do not have governmental or administrative purposes, where the boundaries of the MCDs are ambiguous or change frequently, and/or where the MCDs generally are not known to the public. CCDs have no legal functions and are not governmental units.

The boundaries of CCDs usually are delineated to follow visible features and coincide with census tracts where applicable. (In a few instances, two CCDs may constitute a single census tract.) The name of each CCD is based on a place, county, or well-known local name that identifies its location. CCDs have been established in the following 21 states: Alabama, Arizona, California, Colorado, Delaware, Florida, Georgia, Hawaii, Idaho, Kentucky, Montana, Nevada, New Mexico, Oklahoma, Oregon, South Carolina, Tennessee, Texas, Utah, Washington, and Wyoming.

Census Subarea

Census subareas are statistical subdivisions of boroughs, census areas, city and boroughs, and the municipality (entities that are statistically equivalent to counties) in Alaska. Census subareas are delineated cooperatively by the state of Alaska and the U.S. Census Bureau. They were first used for data presentation purposes in conjunction with the 1980 census.

Minor Civil Division (MCD)

Minor civil divisions (MCDs) are the primary governmental or administrative divisions of a county in many states (parish in Louisiana). MCDs represent many different kinds of legal entities with a wide variety of governmental and/or administrative functions. MCDs are variously designated as American Indian reservations, assessment districts, boroughs, charter townships, election districts, election precincts, gores, grants, locations, magisterial districts, parish governing authority districts, plantations, precincts, purchases, road districts, supervisors' districts, towns, and townships. In some states, all or some incorporated places are not located in any MCD (independent places) and thus serve as MCDs in their own right. In other states, incorporated places are part of the MCDs in which they are located (dependent places), or the pattern is mixed–some incorporated places are independent of MCDs and others are included within one or more MCDs. Independent cities, which are statistically equivalent to a county, also are treated as a separate MCD equivalent in states containing MCDs. In Maine and New York, there are American Indian reservations and off-reservation trust lands that serve as MCD equivalents; a separate MCD is created in each case where the American Indian area crosses a county boundary.

The U.S. Census Bureau recognizes MCDs in the following 28 states: Arkansas, Connecticut, Illinois, Indiana, Iowa, Kansas, Louisiana, Maine, Maryland, Massachusetts, Michigan, Minnesota, Mississippi, Missouri, Nebraska, New Hampshire, New Jersey, New York, North Carolina, North Dakota, Ohio, Pennsylvania, Rhode Island, South Dakota, Vermont, Virginia, West Virginia, and Wisconsin. The District of Columbia has no primary divisions, and the city of Washington is considered equivalent to an MCD for data presentation purposes. Arlington County, VA, also has no MCDs and the entire county is designated as an MCD with the name Arlington.

In the Island Areas, the U.S. Census Bureau recognizes the following entities as MCDs:

- American Samoa: Counties (within the three districts; the two islands have no legal subdivisions).
- Northern Mariana Islands: Municipal districts.
- Guam: Election districts.
- Virgin Islands of the United States: Census subdistricts.

The MCDs in 12 states (Connecticut, Maine, Massachusetts, Michigan, Minnesota, New Hampshire, New Jersey, New York, Pennsylvania, Rhode Island, Vermont, and Wisconsin) also serve as general-purpose local governments that generally can perform the same governmental functions as incorporated places. The U.S. Census Bureau presents data for these MCDs in all data products in which it provides data for places.

In eight MCD states (Illinois, Indiana, Kansas, Missouri, Nebraska, North Dakota, Ohio, and South Dakota) the MCD townships serve as general-purpose local governments but do not have the ability to perform all the governmental functions as incorporated places. This category also includes the counties in American Samoa. Missouri is exceptional in that it has a minority of townships that serve as general-purpose governments (the majority of townships in Missouri fall into the category described below).

In the remaining eight MCD states (Arkansas, Iowa, Louisiana, Maryland, Mississippi, North Carolina, Virginia, and West Virginia); the counties containing precincts in Illinois and Nebraska; the townships in Williamson County, Illinois; and the majority of townships in Missouri, the MCDs are geographic subdivisions of the counties and are not governmental units. The MCDs in Puerto Rico and the Island Areas (except American Samoa) also fall into this classification.

Unorganized Territory

Unorganized territories occur in 10 minor civil division (MCD) states (Arkansas, Indiana, Iowa, Louisiana, Maine, Minnesota, North Carolina, North Dakota, Ohio, and South Dakota) where portions of counties are not included in any legally established MCD or independent incorporated place. The U.S. Census Bureau recognizes such areas as one or more separate county subdivisions for purposes of data presentation. It assigns each unorganized territory a descriptive name, followed by the designation "unorganized territory" or "UT." Unorganized territories were first used for data presentation purposes in conjunction with the 1960 census.

GEOGRAPHIC CODE

Geographic codes are shown primarily in computer-readable data products, such as computer tape and CD-ROM/DVD media, including data tabulations and data tables associated with computer-readable boundary files, but they also are shown on some U.S. Census Bureau maps. Census codes are used only if there is no Federal Information Processing Standards (FIPS) code for the same geographic entity or if the FIPS code is not adequate for data presentation. A code that is not identified as either "census" or "FIPS" is usually a census code for which there is no FIPS equivalent. Entities that use only FIPS codes in U.S. Census Bureau products are congressional district, county and statistically equivalent entity, county subdivision, subbarrio, Alaska Native Regional Corporation, metropolitan area (that is, metropolitan statistical area, consolidated metropolitan statistical area, primary metropolitan statistical area, and New England county metropolitan area), place, and state. (A census code exists for each state, but was not assigned in alphabetical sequence and serves to organize the states by census region and census division.)

Census Code

Census codes are assigned for a variety of geographic entities, including American Indian area, Alaska Native village statistical area, Hawaiian home land, census division, census region, urbanized area, urban cluster, state legislative district, school district, urban growth area, and voting district. The structure, format, and meaning of census codes used in U.S. Census Bureau data products appear in the appropriate technical documentation.

Federal Information Processing Standards (FIPS) Code

Federal Information Processing Standards (FIPS) codes are assigned for a variety of geographic entities, including American Indian area, Alaska Native area, Hawaiian home land, congressional district, county, county subdivision, metropolitan area, place, and state. The structure, format, and meaning of FIPS codes used in U.S. Census Bureau data products appear in the appropriate technical documentation.

The objective of FIPS codes is to improve the ability to use the data resources of the federal government and avoid unnecessary duplication and incompatibilities in the collection, processing, and dissemination of data. The FIPS codes and FIPS code documentation are available online at http://www.itl.nist.gov/fipspubs/index.htm. Further information about the FIPS 5-2, 6-4, and 9-1 publications (states, counties, and congressional districts, respectively) is available from the Geographic Areas Branch, Geography Division, U.S. Census Bureau, Washington, DC 20233-7400, telephone 301- 457-1099. Further information about the FIPS 55-DC3 publication (places, consolidated cities, county subdivisions, and noncensus locational entities) is available from the Geographic Names Office, National Mapping Division, U.S. Geological Survey, 523 National Center, Reston, VA 20192, telephone 703-648-4544.

United States Postal Service (USPS) Code

United States Postal Service (USPS) codes for states are used in all decennial census data products. The codes are two-character alphabetic abbreviations. These codes are the same as the Federal Information Processing Standards two-character alphabetic abbreviations.

INTERNAL POINT

An internal point is a set of geographic coordinates (latitude and longitude) that is located within a specified geographic entity. A single point is identified for each entity; for many entities, this point represents the approximate geographic center of that entity. If the shape of the entity causes this point to be located outside the boundary of the entity or in a water body, it is relocated to land area within the entity. In computer-readable products, internal points are shown to six decimal places; the decimal point is implied.

The first character of the latitude or longitude is a plus (+) or a minus (-) sign. A plus sign in the latitude identifies the point as being in the Northern Hemisphere, while a minus sign identifies a location in the Southern Hemisphere. For longitude, a plus sign identifies the point as being in the Eastern Hemisphere, while a minus sign identifies a location in the Western Hemisphere.

ISLAND AREAS OF THE UNITED STATES

The Island Areas of the United States are American Samoa, Guam, the Commonwealth of the Northern Mariana Islands (Northern Mariana Islands), and the Virgin Islands of the United States. The U.S. Census Bureau treats the Island Areas as entities that are statistically equivalent to states for data presentation purposes. Geographic definitions specific to the Island Areas are shown in the appropriate publications and documentation that accompany the data products for the Island Areas.

Sometimes the Island Areas are referred to as "Island Territories" or "Insular Areas." For the 1990 and previous censuses, the U.S. Census Bureau referred to the entities as "Outlying Areas." The term "U.S. Minor Outlying Islands" refers to certain small islands under U.S. jurisdiction in the Caribbean and Pacific: Baker Island, Howland Island, Jarvis Island, Johnston Atoll, Kingman Reef, Midway Islands, Navassa Island, Palmyra Atoll, and Wake Island.

METROPOLITAN AREA (MA)

The general concept of a metropolitan area (MA) is one of a large population nucleus, together with adjacent communities that have a high degree of economic and social integration with that nucleus. Some MAs are defined around two or more nuclei.

The MAs and the central cities within an MA are designated and defined by the federal Office of Management and Budget, following a set of official standards that are published in a Federal Register Notice. These standards were developed by the interagency Federal Executive Committee on Metropolitan Areas, with the aim of producing definitions that are as consistent as possible for all MAs nationwide.

Each MA must contain either a place with a minimum population of 50,000 or a U.S. Census Bureau-defined urbanized area and a total MA population of at least 100,000 (75,000 in New England). An MA contains one or more central counties. An MA also may include one or more outlying counties that have close economic and social relationships with the central county. An outlying county must have a specified level of commuting to the central counties and also must meet certain standards regarding metropolitan character, such as population density, urban population, and population growth. In New England, MAs consist of groupings of cities and county subdivisions (mostly towns) rather than whole counties.

The territory, population, and housing units in MAs are referred to as "metropolitan." The metropolitan category is subdivided into "inside central city" and "outside central city." The territory, population, and housing units located outside territory designated "metropolitan" are referred to as "nonmetropolitan." The metropolitan and nonmetropolitan classification cuts across the other hierarchies; for example, generally there are both urban and rural territory within both metropolitan and nonmetropolitan areas.

To meet the needs of various users, the standards provide for a flexible structure of metropolitan definitions that classify each MA either as a metropolitan statistical area (MSA) or as a consolidated metropolitan statistical area divided into primary metropolitan statistical areas. In New England, there also is an alternative county-based definition of MSAs known as the New England County Metropolitan Areas. (See definitions below.) Documentation of the MA standards and how they are applied is available from the Population Distribution Branch, Population Division, U.S. Census Bureau, Washington, DC 20233-8800, telephone 301-457-2419.

Central City

In each metropolitan statistical area and consolidated metropolitan statistical area, the largest place and, in some cases, one or more additional places are designated as "central cities" under the official standards. A few primary metropolitan statistical areas do not have central cities. The largest central city and, in some cases, up to two additional central cities, are included in the title of the metropolitan area (MA); there also are central cities that are not included in an MA title. An MA central city does not include any part of that place that extends outside the MA boundary.

Consolidated and Primary Metropolitan Statistical Area (CMSA and PMSA)

If an area that qualifies as a metropolitan area (MA) has 1 million people or more, two or more primary metropolitan statistical areas (PMSAs) may be defined within it. Each PMSA consists of a large urbanized county or cluster of counties (cities and towns in New England) that demonstrate very strong internal economic and social links, in addition to close ties to other portions of the larger area. When PMSAs are established, the larger MA of which they are component parts is designated a consolidated metropolitan statistical area (CMSA). CMSAs and PMSAs are established only where local governments favor such designations for a large MA.

Metropolitan Statistical Area (MSA)

Metropolitan statistical areas (MSAs) are metropolitan areas (MAs) that are not closely associated with other MAs. These areas typically are surrounded by nonmetropolitan counties (county subdivisions in New England).

Metropolitan Area Title and Code

The title of a metropolitan statistical area (MSA) contains the name of its largest central city and up to two additional central city names, provided that the additional places meet specified levels of population, employment, and commuting. Generally, a place with a population of 250,000 or more is in the title, regardless of other criteria.

The title of a primary metropolitan statistical area (PMSA) may contain up to three place names, as determined above, or up to three county names, sequenced in order of population size, from largest to smallest. A consolidated metropolitan statistical area (CMSA) title also may include up to three names, the first of which generally is the most populous central city in the area. The second name may be the first city or county name in the most populous remaining PMSA; the third name may be the first city or county name in the next most populous PMSA. A regional designation may be substituted for the second and/or third names in a CMSA title if local opinion supports such a designation and the federal Office of Management and Budget deems it to be unambiguous and suitable.

The titles for all metropolitan areas (MAs) also contain the U.S. Postal Service's abbreviation for the name of each state in which the MA is located. Each MA is assigned a four-digit Federal Information Processing Standards (FIPS) code, in alphabetical order nationwide. If the fourth digit of the code is "2," it identifies a CMSA. Additionally, there is a separate set of two-digit FIPS codes for CMSAs, also assigned alphabetically.

New England County Metropolitan Area (NECMA)

New England county metropolitan areas (NECMAs) are defined as a county-based alternative to the city- and town-based New England metropolitan statistical areas (MSAs) and consolidated metropolitan statistical areas (CMSAs). The NECMA defined for an MSA or a CMSA includes:

- The county containing the first-named city in that MSA/CMSA title (this county may include the first-named cities of other MSAs/CMSAs as well), and
- Each additional county having at least half its population in the MSAs/CMSAs whose first-named cities are in the previously identified county. NECMAs are not identified for individual primary metropolitan statistical areas.

Central cities of a NECMA are those places in the NECMA that qualify as central cities of an MSA or a CMSA. NECMA titles derive from the names of these central cities. Each NECMA is assigned a four-digit Federal Information Processing Standards (FIPS) code.

PLACE

Places, for the reporting of decennial census data, include census designated places, consolidated cities, and incorporated places. Each place is assigned a five-digit Federal Information Processing Standards (FIPS) code, based on the alphabetical order of the place name within each state. If place names are duplicated within a state and they represent distinctly different areas, a separate code is assigned to each place name alphabetically by primary county in which each place is located, or if both places are in the same county, alphabetically by their legal description (for example, "city" before "village").

Census Designated Place (CDP)

Census designated places (CDPs) are delineated for each decennial census as the statistical counterparts of incorporated places. CDPs are delineated to provide census data for concentrations of population, housing, and commercial structures that are identifiable by name but are not within an incorporated place. CDP boundaries usually are defined in cooperation with state, local, and tribal officials. These boundaries, which usually coincide with visible features or the boundary of an adjacent incorporated place or other legal entity boundary, have no legal status, nor do these places have officials elected to serve traditional municipal functions. CDP boundaries may change from one decennial census to the next with changes in the settlement pattern; a CDP with the same name as in an earlier census does not necessarily have the same boundary.

For Census 2000, for the first time, CDPs did not need to meet a minimum population threshold to qualify for tabulation of census data. For the 1990 census and earlier censuses, the U.S. Census Bureau required CDPs to qualify on the basis of various minimum population size criteria.

Beginning with the 1950 census, the U.S. Census Bureau, in cooperation with state and local governments (and American Indian tribal officials starting with the 1990 census), identified and delineated boundaries and names for CDPs. In the data products issued in conjunction with Census 2000, the name of each such place is followed by "CDP," as was the case for the 1990 and 1980 censuses. In the data products issued in conjunction with the 1950, 1960, and 1970 censuses, these places were identified by "(U)," meaning "unincorporated place."

Hawaii is the only state that has no incorporated places recognized by the U.S. Census Bureau. All places shown in the data products for Hawaii are CDPs. By agreement with the state of Hawaii, the U.S. Census Bureau does not show data separately for the city of Honolulu, which is coextensive with Honolulu County.

All places in the Northern Mariana Islands and Guam are CDPs. The Virgin Islands of the United States has both CDPs and incorporated places. There are no CDPs in American Samoa; the U.S. Census Bureau treats the traditional villages as statistically equivalent to incorporated places.

Consolidated City

A consolidated government is a unit of local government for which the functions of an incorporated place and its county or minor civil division (MCD) have merged. The legal aspects of this action may result in both the primary incorporated place and the county or MCD continuing to exist as legal entities, even though the county or MCD performs few or no governmental functions and has few or no elected officials. Where this occurs, and where one or more other incorporated places in the county or MCD continue to function as separate governments, even though they have been included in the consolidated government, the primary incorporated place is referred to as a consolidated city.

The presentation of data for consolidated cities varies depending on the geographic presentation. In some hierarchical presentations, consolidated cities are not shown. These presentations include the places within the consolidated city and the "consolidated city (balance)." Although hierarchical presentations do not show the consolidated city, the data for it are the same as the county or county subdivision with which it is coextensive. Other hierarchical presentations do show the consolidated city, county or county subdivision, and (balance) as separate entities.

For inventory geographic presentations, the consolidated city appears alphabetically sequenced within the listing of places; in 1990, consolidated places appeared at the end of the listing. The data for the consolidated city include the data for all places that are part of and within the consolidated city. The "consolidated city (balance)" entry shows the data for the portion of the consolidated government minus the separately incorporated places within the consolidated city, and is shown in alphabetical sequence with other places that comprise the consolidated city. For data presentation purposes these "balance" entities are treated as statistically equivalent to a place; they have no legal basis or functions.

In summary presentations by size of place, the consolidated city is not included. The places within consolidated cities are categorized by their size, as is the "consolidated city (balance)." A few incorporated places are partially inside and partially outside a consolidated city. Data tabulations by place will include all territory within the place, while the tabulation for the place within a consolidated city is only for part of the place.

Each consolidated city is assigned a five-digit Federal Information Processing Standards (FIPS) code that is unique within state. The places within consolidated cities and the "consolidated city (balance)" also are assigned five-digit FIPS place codes that are unique within state. The code assigned to each place within a consolidated city is the same as its regular place code; a place that is partially included in a consolidated city does not have a different code for the portions inside and outside the consolidated city. FIPS codes are assigned based on alphabetical sequence within each state.

Incorporated Place

Incorporated places recognized in decennial census data products are those reported to the U.S. Census Bureau as legally in existence on January 1, 2000, under the laws of their respective

states, as cities, boroughs, city and boroughs, municipalities, towns, and villages, with the following exceptions: the towns in the New England states, New York, and Wisconsin, and the boroughs in New York are recognized as minor civil divisions for decennial census purposes; the boroughs, city and boroughs (as in Juneau City and Borough), and municipality (Anchorage) in Alaska are county equivalents for decennial census statistical presentation purposes. In four states (Maryland, Missouri, Nevada, and Virginia), there are one or more incorporated places known as "independent cities" that are primary divisions of a state and legally not part of any county. For data presentation purposes, the U.S. Census Bureau may treat an independent city as a county equivalent, county subdivision, and place.

The U.S. Census Bureau treats the villages in American Samoa as incorporated places because they have their own officials, who have specific legal powers as authorized in the American Samoa Code. The village boundaries are traditional rather than being specific, legally defined locations. There are no incorporated places in Guam and the Northern Mariana Islands. The U.S. Census Bureau treats the three towns in the Virgin Islands of the United States as incorporated places.

There are a few incorporated places that do not have a legal description. An incorporated place is established to provide governmental functions for a concentration of people as opposed to a minor civil division, which generally is created to provide services or administer an area without regard, necessarily, to population.

POPULATION OR HOUSING UNIT DENSITY

Population and housing unit density are computed by dividing the total population or number of housing units within a geographic entity (for example, United States, state, county, place) by the land area of that entity measured in square kilometers or square miles. Density is expressed as both "people (or housing units) per square kilometer" and "people (or housing units) per square mile" of land area.

PUBLIC USE MICRODATA AREA (PUMA)

A public use microdata area (PUMA) is a decennial census area for which the U.S. Census Bureau provides specially selected extracts of raw data from a small sample of long-form census records that are screened to protect confidentiality. These extracts are referred to as "public use microdata sample (PUMS)" files. Since 1960, data users have been using these files to create their own statistical tabulations and data summaries.

For Census 2000, state, District of Columbia, Puerto Rico, and Island Area participants, following U.S. Census Bureau criteria, delineated two types of PUMAs within their states. PUMAs of one type comprise areas that contain at least 100,000 people. The PUMS files for these PUMAs contain a 5-percent sample of the long-form records. The other type of PUMAs, super-PUMAs, comprise areas of at least 400,000 people. The sample size is 1 percent for the PUMS files for super-PUMAs.

PUMAs cannot be in more than one state or statistically equivalent entity. The larger 1-percent PUMAs are aggregations of the smaller 5-percent PUMAs. PUMAs of both types, wherever the population size criteria permit, comprise areas that are entirely within or outside metropolitan areas or the central cities of metropolitan areas.

PUERTO RICO

The U.S. Census Bureau treats the Commonwealth of Puerto Rico as the statistical equivalent of a state for data presentation purposes. Each state and statistically equivalent entity is assigned a two-digit Federal Information Processing Standards (FIPS) code in alphabetical order by state name, followed in alphabetical order by Puerto Rico and the Island Areas. Each state and statistically equivalent entity also is assigned the two-letter FIPS/U.S. Postal Service code.

Municipio

The primary legal divisions of Puerto Rico are termed "municipios." For data presentation purposes, the U.S. Census Bureau treats a municipio as the equivalent of a county in the United States.

Each municipio is assigned a unique three-digit Federal Information Processing Standards (FIPS) code in alphabetical order within Puerto Rico.

Barrio, Barrio-Pueblo, and Subbarrio

The U.S. Census Bureau recognizes barrios and barrios-pueblo as the primary legal divisions of municipios. These entities are similar to the minor civil divisions (MCDs) used for reporting decennial census data in 28 states of the United States. Subbarrios in 23 municipios are the primary legal subdivisions of the barrios-pueblo and some barrios. The U.S. Census Bureau presents the same types of Census 2000 data for these "sub-MCDs" as it does for the barrios and barrios-pueblo. (There is no geographic entity in the United States equivalent to the subbarrio.)

Each barrio, barrio-pueblo, and subbarrio is assigned a five-digit Federal Information Processing Standards (FIPS) code in alphabetical order within Puerto Rico.

Zona Urbana and Comunidad

There are no incorporated places in Puerto Rico; instead, the U.S. Census Bureau provides decennial census data for two types of census designated places (CDPs): (1) zonas urbanas, representing the governmental center of each municipio, and (2) comunidades, representing other settlements. For Census 2000, there are no minimum population size requirements for CDPs. (For the 1990 census, the U.S. Census Bureau had required comunidades to have at least 1,000 people.)

Each zona urbana and comunidad is assigned a five-digit Federal Information Processing Standards (FIPS) code in alphabetical order within Puerto Rico.

SCHOOL DISTRICT

School districts are geographic entities within which state, county, or local officials or the Department of Defense provide public educational services for the areas residents. The U.S. Census Bureau obtains the boundaries and names for school districts from state officials. The U.S. Census Bureau first provided data for school districts in conjunction with the 1970 census. For Census 2000, the U.S. Census Bureau tabulated data for three types of school districts: elementary, secondary, and unified.

Each school district is assigned a five-digit code that is unique within state. School district codes are assigned by the Department of Education and are not necessarily in alphabetical order by school district name.

STATE (OR STATISTICALLY EQUIVALENT ENTITY)

States are the primary governmental divisions of the United States. The District of Columbia is treated as a statistical equivalent of a state for data presentation purposes. For Census 2000, the U.S. Census Bureau also treats a number of entities that are not legal divisions of the United States as statistically equivalent to a state: American Samoa, the Commonwealth of the Northern Mariana Islands, Guam, Puerto Rico, and the Virgin Islands of the United States.

Each state and statistically equivalent entity is assigned a two-digit numeric Federal Information Processing Standards (FIPS) code in alphabetical order by state name, followed in alphabetical order by Puerto Rico and the Island Areas. Each state and statistically equivalent entity also is assigned a two-letter FIPS/U.S. Postal Service code and a two-digit census code. The census code is assigned on the basis of the geographic sequence of each state within each census division; the first digit of the code identifies the respective division, except for Puerto Rico and the Island Areas, which are not assigned to any region or division. The census regions, census divisions, and their component states are listed in Figure A–3.

STATE LEGISLATIVE DISTRICT (SLD)

State legislative districts (SLDs) are the areas from which members are elected to state legislatures. The SLDs embody the upper (senate) and lower (house) chambers of the state legislature. (Nebraska has a unicameral legislature that the U.S. Census Bureau treats only as an upper-chamber legislative area for data presentation purposes.) A unique census code of up to three characters, identified by state participants, is assigned to each SLD within state. The code "ZZZ" identifies parts of a county in which no SLDs were identified.

As an option in the Census 2000 Redistricting Data Program (Public Law 94-171), participating states receive P.L. 94-171 census data for their SLDs. As part of the 2010 Census Redistricting Data Program, all states are participating, as well as Puerto Rico and the District of Columbia.

TIGER® DATABASE

TIGER® is an acronym for the Topologically Integrated Geographic Encoding and Referencing (System or database). It is a digital (computer-readable) geographic database that automates the mapping and related geographic activities required to support the U.S. Census Bureau's census and survey programs. The U.S. Census Bureau developed the TIGER System to automate the geographic support processes needed to meet the major geographic needs of the 1990 census: producing the cartographic products to support data collection and map presentations, providing the geographic structure for tabulation and dissemination of the collected statistical data, assigning residential and employer addresses to the correct geographic location and relating those locations to the geographic entities used for data tabulation, and so forth. The content of the TIGER database is undergoing continuous updates and is made available to the public through a variety of TIGER/Line® files that may be obtained free of charge from the Internet or packaged on CD-ROM or DVD from Customer Services, U.S. Census Bureau, Washington, DC 20233-1900; telephone 301-763-INFO (4636); Internet http://www.census.gov/geo/www/tiger.

TRAFFIC ANALYSIS ZONE (TAZ)

A traffic analysis zone (TAZ) is a statistical entity delineated by state and/or local transportation officials for tabulating traffic-related census data–especially journey-to-work and place-of-work statistics. A TAZ usually consists of one or more census blocks, block groups, or census tracts. For the 1990 census, TAZs were defined as part of the Census Transportation Planning Package (CTPP). The U.S. Census Bureau first provided data for TAZs in conjunction with the 1980 census, when it identified them as "traffic zones."

Each TAZ is identified by a six-character alphanumeric code that is unique within county or statistically equivalent entity. For the 1990 census, TAZ codes were unique within CTPP area, which generally conformed to a metropolitan area.

TRIBAL BLOCK GROUP

A tribal block group (BG) is a cluster of census blocks having the same first digit of their four-digit identifying numbers and are within a single tribal census tract. For example, tribal BG 3 consists of all blocks within tribal tract 9406 numbered from 3000 to 3999. Where a federally recognized American Indian reservation and/or off-reservation trust land crosses county and/or state lines, the same tribal BG may be assigned on both sides of the state/county boundary within a tribal census tract that is numbered from 9400 to 9499. The optimum size for a tribal BG is 1,000 people; it must contain a minimum of 300 people. (See also BLOCK GROUP (BG).)

The difference between a tribal BG and a nontribal BG is in the hierarchical presentation of the data. A tribal BG is part of the American Indian hierarchy; that is, the tribal BG is within a tribal census tract that is within a federally recognized American Indian reservation and/or off-reservation trust land. (See INTRODUCTION—GEOGRAPHIC PRESENTATION OF DATA.)

TRIBAL CENSUS TRACT

Tribal census tracts are small, relatively permanent statistical subdivisions of a federally recognized American Indian reservation and/or off-reservation trust land. The optimum size for a tribal census tract is 2,500 people; it must contain a minimum of 1,000 people. Where a federally recognized American Indian reservation or off-reservation trust land crosses county or state lines, the

same tribal census tract number may be assigned on both sides of the state/county boundary. The U.S. Census Bureau uses the census tract numbers 9400 to 9499 for tribal census tracts that cross state/county boundaries and are within or encompassing American Indian reservations and off-reservation trust land. (See also CENSUS TRACT.)

The difference between a tribal census tract and a nontribal census tract is in the hierarchical presentation of the data. A tribal census tract is part of the American Indian hierarchy; that is, the tribal census tract is within a federally recognized American Indian reservation and/or off-reservation trust land. (See INTRODUCTION—GEOGRAPHIC PRESENTATION OF DATA.)

UNITED STATES

The United States consists of the 50 states and the District of Columbia.

URBAN AND RURAL¹

The U.S. Census Bureau classifies as urban all territory, population, and housing units located within urbanized areas (UAs) and urban clusters (UCs). It delineates UA and UC boundaries to encompass densely settled territory, which generally consists of:

- A cluster of one or more block groups or census blocks each of which has a population density of at least 1,000 people per square mile at the time, and
- Surrounding block groups and census blocks each of which has a population density of at least 500 people per square mile at the time, and
- Less densely settled blocks that form enclaves or indentations, or are used to connect discontiguous areas with qualifying densities.

Rural consists of all territory, population, and housing units located outside of UAs and UCs. Geographic entities, such as metropolitan areas, counties, minor civil divisions (MCDs), and places, often contain both urban and rural territory, population, and housing units.

Urban Cluster (UC)

An urban cluster (UC) consists of densely settled territory that has at least 2,500 people but fewer than 50,000 people. (A UC can have 50,000 or more people if fewer than 35,000 people live in an area that is not part of a military reservation.)

The U.S. Census Bureau introduced the UC for Census 2000 to provide a more consistent and accurate measure of the population concentration in and around places. UCs replace the provision in the 1990 and previous censuses that defined as urban only those places with 2,500 or more people located outside of urbanized areas.

Urban Cluster Central Place. A central place functions as the dominant center of a UC. The U.S. Census Bureau identifies one or more central places for a UC, with a preference for the most populous incorporated place(s). (Some UCs do not have a central place.)

Urban Cluster Title and Code. The title of a UC may contain up to three incorporated place names, and will include the two-letter U.S. Postal Service abbreviation for each state into which the UC extends. However, if the UC does not contain an incorporated place, the UC title will include the single name of the geographic entity that occurs first from the following list: census designated place (CDP), minor civil division (MCD), or populated place recognized by the U.S. Geological Survey.

Each UC is assigned a five-digit census code in alphabetical sequence on a nationwide basis. The alphabetic assignment of codes for urban areas includes both urbanized areas (UAs) and UCs. A separate flag is included in data tabulation files to differentiate between UAs and UCs. In printed reports, this differentiation is included in the name.

¹This definition will not be final until its publication in the final *Federal Register* Notice, which will take place in the summer of 2001.

Urbanized Area (UA)

An urbanized area (UA) consists of densely settled territory that contains 50,000 or more people. The U.S. Census Bureau delineates UAs to provide a better separation of urban and rural territory, population, and housing in the vicinity of large places. At least 35,000 people in a UA must live in an area that is not part of a military reservation.

For Census 2000, the UA criteria specify that the delineations be performed using a zero-based approach. Because of the more stringent density requirements and the less restrictive extended place criteria, some territory that was classified as urbanized for the 1990 census has been reclassified as rural. (Area that was part of a 1990 UA has not been automatically grandfathered into the 2000 UA.) In addition, some areas that were identified as UAs for the 1990 census have been reclassified as urban clusters.

Urbanized Area Central Place. The UA central place is an incorporated place or a census designated place (CDP) with the most population within the UA. Additional place(s) may become UA central places provided that:

- The place's population within the UA exceeds 50,000 people; or
- The place's population size is at least 2/3 of the most populous UA central place.

Urbanized Area Title and Code. The title of a UA may contain up to three incorporated place names, and will include the two-letter U.S. Postal Service abbreviation for each state into which the UA extends. However, if the UA does not contain an incorporated place, the UA title will include the single name of the geographic entity that occurs first from the following list: census designated place (CDP), minor civil division (MCD), or populated place recognized by the U.S. Geological Survey.

Each UA is assigned a five-digit census code in alphabetical sequence on a nationwide basis, interspersed with the codes for urban clusters (UCs), also in alphabetical sequence. For the 1990 census, the U.S. Census Bureau assigned a four-digit UA code based on the metropolitan area codes. For Census 2000, a separate flag is included in data tabulation files to differentiate between UAs and UCs. In printed reports, this differentiation is included in the name.

Extended Place

As a result of the urbanized area (UA) and urban cluster (UC) delineations, an incorporated place or census designated place may be partially within and partially outside of a UA or UC. Any place that is split by a UA or UC is referred to as an extended place.

For the 1990 and previous censuses, extended places were called extended cities. An extended city had to contain either 25 percent of the total land area or at least 25 square miles with an overall population density lower than 100 people per square mile. Such pieces of territory had to cover at least 5 square miles. This low-density area was classified as rural and the other, more densely settled portion of the incorporated place was classified as urban. For the 1970 and 1980 censuses, the U.S. Census Bureau identified extended cities only within UAs. For the 1990 census, the U.S. Census Bureau also applied this classification to qualifying incorporated places located outside UAs.

Documentation of the UA, UC, and extended place criteria is available from the Geographic Areas Branch, Geography Division, U.S. Census Bureau, Washington, DC 20233-7400; telephone 301-763-1099.

URBAN GROWTH AREA (UGA)

An urban growth area (UGA) is a legally defined geographic entity in Oregon that the U.S. Census Bureau includes in the TIGER® database in agreement with the state. UGAs, which are defined around incorporated places, are used to control urban growth. UGA boundaries, which need not follow visible features, are delineated cooperatively by state and local officials and then confirmed in state law. UGAs are a new geographic entity for Census 2000.

Each UGA is identified by a five-digit census code, which generally is the same as the Federal Information Processing Standards (FIPS) code for the incorporated place for which the UGA is named. The codes are assigned alphabetically within Oregon.

VOTING DISTRICT (VTD)

Voting district (VTD) is the generic name for geographic entities, such as precincts, wards, and election districts, established by state, local, and tribal governments for the purpose of conducting elections. States participating in the Census Redistricting Data Program as part of Public Law 94-171 (1975) may provide boundaries, codes, and names for their VTDs to the U.S. Census Bureau.

For Census 2000, each VTD is identified by a one- to six-character alphanumeric census code that is unique within county. The code "ZZZZZZ" identifies parts of a county in which no VTDs were identified. For a state or county that did not participate in the VTD project, the code fields are blank.

ZIP CODE® TABULATION AREA (ZCTA™)

A ZIP Code® tabulation area (ZCTA™) is a statistical geographic entity that approximates the delivery area for a U.S. Postal Service five-digit or three-digit ZIP Code. ZCTAs are aggregations of census blocks that have the same predominant ZIP Code associated with the residential mailing addresses in the U.S. Census Bureau's Master Address File. Three-digit ZCTA codes are applied to large contiguous areas for which the U.S. Census Bureau does not have five-digit ZIP Code information in its Master Address File. ZCTAs do not precisely depict ZIP Code delivery areas, and do not include all ZIP Codes used for mail delivery. The U.S. Census Bureau has established ZCTAs as a new geographic entity similar to, but replacing, data tabulations for ZIP Codes undertaken in conjunction with the 1990 and earlier censuses.

Figure A-1. Standard Hierarchy of Census Geographic Entities

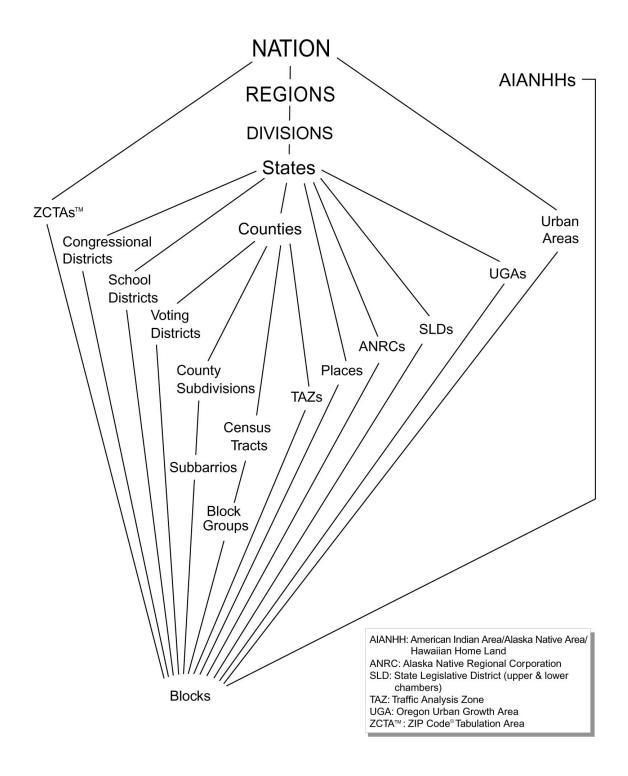


Figure A-2. Hierarchy of American Indian, Alaska Native, and Native Hawaiian Entities

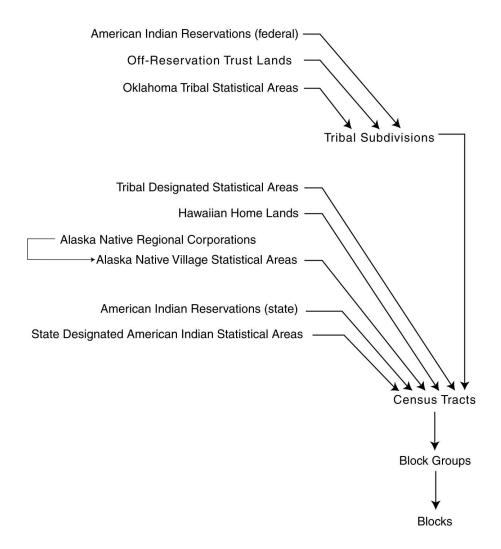


Figure A-3. Census Regions, Census Divisions, and Their Constituent States

Northeast Region

New England Division:

Maine, New Hampshire, Vermont, Massachusetts, Rhode Island, Connecticut

Middle Atlantic Division:

New York, New Jersey, Pennsylvania

Midwest Region

East North Central Division:

Ohio, Indiana, Illinois, Michigan, Wisconsin

West North Central Division:

Minnesota, Iowa, Missouri, North Dakota, South Dakota, Nebraska, Kansas

South Region

South Atlantic Division:

Delaware, Maryland, District of Columbia, Virginia, West Virginia, North Carolina, South Carolina, Georgia, Florida

East South Central Division:

Kentucky, Tennessee, Alabama, Mississippi

West South Central Division:

Arkansas, Louisiana, Oklahoma, Texas

West Region

Mountain Division:

Montana, Idaho, Wyoming, Colorado, New Mexico, Arizona, Utah, Nevada

Pacific Division:

Washington, Oregon, California, Alaska, Hawaii

Appendix B. Definitions of Subject Characteristics

CONTENTS

| PORTUGATION GUARA CTERISTICS | Page |
|---|------|
| POPULATION CHARACTERISTICS | |
| Age | B-2 |
| Alaska Native Tribe (See Race) | B-12 |
| American Indian Tribe (See Race) | B-12 |
| Average Family Size (See Household Type and Relationship) | B-11 |
| Average Household Size (See Household Type and Relationship) | B-9 |
| Child (See Household Type and Relationship) | B-10 |
| Families (See Household Type and Relationship) | B-11 |
| Family Composition (See Household Type and Relationship) | B-11 |
| Family Size (See Household Type and Relationship) | B-11 |
| Family Type (See Household Type and Relationship) | B-11 |
| Foster Children (See Household Type and Relationship) | B-11 |
| Group Quarters | B-3 |
| Hispanic or Latino | B-8 |
| Household (See Household Type and Relationship) | B-9 |
| Household Size (See Household Type and Relationship) | B-9 |
| Household Type and Relationship | B-9 |
| Householder (See Household Type and Relationship) | B-9 |
| Institutionalized Population (See Group Quarters) | B-3 |
| Median Age (See Age) | B-2 |
| Noninstitutionalized Population (See Group Quarters) | B-5 |
| Nonrelatives (See Household Type and Relationship) | B-10 |
| Other Relatives (See Household Type and Relationship) | B-10 |
| Own Child (See Household Type and Relationship) | B-10 |
| People in Family (See Household Type and Relationship) | B-9 |
| People in Household (See Household Type and Relationship) | B-9 |
| Presence of Children (See Household Type and Relationship) | B-9 |
| Race | B-12 |
| Related Children (See Household Type and Relationship) | B-10 |
| Relationship to Householder (See Household Type and Relationship) | B-9 |
| Sex | B-17 |
| Sex Ratio (See Sex) | B-17 |
| Spanish Origin (See Hispanic or Latino) | B-8 |
| Spouse (See Household Type and Relationship) | B-9 |
| Stepfamily (See Household Type and Relationship) | B-9 |
| Type of Institution (See Group Quarters) | B-3 |
| Unmarried-Partner Household (See Household Type and Relationship) | B-11 |
| Unrelated Individual (See Household Type and Relationship) | B-11 |
| | |
| HOUSING CHARACTERISTICS | |
| A :1.1.1 11 (C.)/ | D 20 |
| Available Housing (See Vacancy Status) | B-20 |
| Average Household Size of Owner-Occupied Unit | B-18 |
| Average Household Size of Renter-Occupied Unit | B-18 |
| Homeowner Vacancy Rate (See Vacancy Status) | B-20 |
| Housing Unit (See Living Quarters) | B-17 |
| Living Quarters | B-17 |
| Occupied Housing Unit (See Living Quarters) | B-17 |
| Owner-Occupied Housing Unit (See Tenure) | B-18 |
| Rental Vacancy Rate (See Vacancy Status) | B-19 |
| | |

HOUSING CHARACTERISTICS—Con.

| Renter-Occupied Housing Unit (See Tenure) | B-19 |
|---|------|
| Tenure | |
| Vacancy Status | B-19 |
| Vacant Housing Unit (See Living Quarters) | B-17 |
| DERIVED MEASURES | |
| Average | |
| Interpolation | |
| Mean | |
| Median | |
| Percentage | B-21 |
| Rate | B-21 |
| Rounding | B-21 |

POPULATION CHARACTERISTICS

Age

The data on age were derived from answers to a question that was asked of all people. The age classification is based on the age of the person in complete years as of April 1, 2000. The age of the person was usually derived from their date of birth information. Their reported age was used only when date of birth information was unavailable.

Data on age are used to determine the applicability of some of the sample questions for a person and to classify other characteristics in census tabulations. Age data are needed to interpret most social and economic characteristics used to plan and examine many programs and policies.

Median age. This measure divides the age distribution into two equal parts: one-half of the cases falling below the median value and one-half above the value. Median age is computed on the basis of a single year of age distribution.

Limitation of the data. The most general limitation for many decades has been the tendency of people to overreport ages or years of birth that end in zero or five. This phenomenon is called "age heaping." In addition, the counts in the 1970 and 1980 censuses for people 100 years old and over were substantially overstated. So also were the counts of people aged 69 in 1970 and aged 79 in 1980. Improvements have been made since then in the questionnaire design, and in the allocation procedures which have further minimized these problems. The count of people aged 89 in the 1990 census was not overstated.

Review of detailed 1990 census information indicated that respondents tended to provide their age as of the date they completed the questionnaire, not their age as of April 1, 1990. One reason this happened was that respondents were not specifically instructed to provide their age as of April 1, 1990. Another reason was that data collection efforts continued well past the census date. In addition, there may have been a tendency for respondents to round their age up if they were close to having a birthday. It is likely that approximately 10 percent of people in most age groups were actually one year younger. For most single years of age, the misstatements were largely offsetting. The problem is most pronounced at age zero because people lost to age one probably were not fully offset by the inclusion of babies born after April 1, 1990. Also, there may have been more rounding up to age one to avoid reporting age as zero years. (Age in complete months was not collected for infants under age one.)

The reporting of age one year older than true age on April 1, 1990, is likely to have been greater in areas where the census data were collected later in calendar year 1990. The magnitude of this problem was much less in the 1960, 1970, and 1980 censuses where age was typically derived from respondent data on year of birth and quarter of birth.

These shortcomings were minimized in Census 2000 because age was usually calculated from exact date of birth and because respondents were specifically asked to provide their age as of April 1, 2000. (For more information on the design of the age question, see the section below that discusses "Comparability.")

Comparability. Age data have been collected in every census. For the first time since 1950, the 1990 data were not available by quarter year of age. This change was made so that coded information could be obtained for both age and year of birth. In 2000, each individual has both an age and an exact date of birth. In each census since 1940, the age of a person was assigned when it was not reported. In censuses before 1940, with the exception of 1880, people of unknown age were shown as a separate category. Since 1960, assignment of unknown age has been performed by a general procedure described as "imputation." The specific procedures for imputing age have been different in each census. (For more information on imputation, see "Accuracy of the Data.")

Group Quarters

All people not living in housing units are classified by the Census Bureau as living in group quarters. We recognize two general categories of people in group quarters: (1) institutionalized population and (2) noninstitutionalized population.

Institutionalized population. Includes people under formally authorized, supervised care or custody in institutions at the time of enumeration. Such people are classified as "patients or inmates" of an institution regardless of the availability of nursing or medical care, the length of stay, or the number of people in the institution. Generally, the institutionalized population is restricted to the institutional buildings and grounds (or must have passes or escorts to leave) and thus have limited interaction with the surrounding community. Also, they are generally under the care of trained staff who have responsibility for their safekeeping and supervision.

Type of institution. The type of institution was determined as part of census enumeration activities. For institutions that specialize in only one specific type of service, all patients or inmates were given the same classification. For institutions that had multiple types of major services (usually general hospitals and Veterans' Administration hospitals), patients were classified according to selected types of wards. For example, in psychiatric wards of hospitals, patients were classified in "mental (psychiatric) hospitals"; in general hospital wards for people with chronic diseases, patients were classified in "other hospitals for the chronically ill." Each patient or inmate was classified in only one type of institution. Institutions include the following types:

Correctional institutions. Includes prisons, federal detention centers, military disciplinary barracks and jails, police lockups, halfway houses used for correctional purposes, local jails, and other confinement facilities, including work farms.

Prisons. Where people convicted of crimes serve their sentences. In some census products, the prisons are classified by two types of control: (1) "federal" (operated by the Bureau of Prisons of the Department of Justice) and (2) "state." In census products this category includes federal detention centers. Residents who are criminally insane were classified on the basis of where they resided at the time of enumeration: (1) in institutions (or hospital wards) operated by departments of correction or similar agencies, or (2) in institutions operated by departments of mental health or similar agencies.

Federal detention centers. Operated by the Immigration and Naturalization Service (INS) and the Bureau of Prisons. These facilities include: detention centers used by the Park Police; Bureau of Indian Affairs Detention Centers; INS Centers, such as the INS Federal Alien Detention Facility; INS Processing Centers; INS Contract Detention Centers used to detain aliens under exclusion or deportation proceedings, as well as those aliens who have not been placed into proceedings, such as custodial required departures; and INS Detention Centers operated within local jails, and state and federal prisons.

Military disciplinary barracks and jails. Operated by military police and used to hold people awaiting trial or convicted of violating military laws.

Local jails and other confinement facilities. Includes facilities operated by counties and cities that primarily hold people beyond arraignment, usually for more than 48 hours and police lockups operated by county and city police that hold people for 48 hours or less only if they

have not been formally charged in court. Also, includes work farms used to hold people awaiting trial or serving time on relatively short sentences and jails run by private businesses under contract for local governments (but not by state governments).

Halfway houses. Operated for correctional purposes and include probation and restitution centers, prerelease centers, and community-residential centers.

Other types of correctional institutions. Privately operated correctional facilities and correctional facilities specifically for alcohol or drug abuse.

Nursing homes. Comprises a heterogeneous group of places providing continuous nursing and other services to patients. The majority of patients are elderly, although people who require nursing care because of chronic physical conditions may be found in these homes regardless of their age. Included in this category are skilled-nursing facilities, intermediate-care facilities, long-term care rooms in wards or buildings on the grounds of hospitals, or long-term care rooms/nursing wings in congregate housing facilities. Also included are nursing, convalescent, and rest homes, such as soldiers', sailors', veterans', and fraternal or religious homes for the aged, with nursing care.

Mental (psychiatric) hospitals. Includes hospitals or wards for the criminally insane not operated by a prison and psychiatric wards of general hospitals and veterans' hospitals. Patients receive supervised medical/nursing care from formally trained staff.

Hospitals or wards for chronically ill. Includes hospitals for patients who require long-term care, including those in military hospitals and wards for the chronically ill located on military bases; or other hospitals or wards for the chronically ill, which include tuberculosis hospitals or wards; wards in general and Veterans' Administration hospitals for the chronically ill; neurological wards; hospices and homes for chronically ill patients; wards for patients with Hansen's Disease (leprosy) and other incurable diseases; and other unspecified wards for the chronically ill. Patients who had no usual home elsewhere were enumerated as part of the institutional population in the wards of general and military hospitals. Most hospital patients are at the hospital temporarily and were enumerated at their usual place of residence. In some census products, patients in hospitals or wards for the chronically ill are classified in three categories: (1) military hospitals or wards for chronically ill, (2) other hospitals or wards for chronically ill, and (3) hospices or homes for chronically ill.

Schools, hospitals, or wards for the mentally retarded. Includes those institutions such as wards in hospitals for the mentally retarded and intermediate-care facilities for the mentally retarded that provide supervised medical/nursing care from formally trained staff.

Schools, hospitals, or wards for the physically handicapped. Includes three types of institutions: institutions for the blind, those for the deaf, and orthopedic wards and institutions for the physically handicapped. Institutions for people with speech problems are classified with "institutions for the deaf." The category "orthopedic wards and institutions for the physically handicapped" includes those institutions providing relatively long-term care to accident victims and to people with polio, cerebral palsy, and muscular dystrophy.

Hospitals and wards for drug/alcohol abuse. Includes hospitals and wards for drug/alcohol abuse. These facilities are equipped medically and designed for the diagnosis and treatment of medical or psychiatric illnesses associated with alcohol or drug abuse. Patients receive supervised medical care from formally trained staff.

Wards in general hospitals for patients who have no usual home elsewhere. Includes maternity, neonatal, pediatric (including wards for boarder babies), and surgical wards of hospitals and wards for people with infectious diseases. If not shown separately, this category includes wards in military hospitals for patients who have no usual home elsewhere.

Wards in military hospitals for patients who have no usual home elsewhere. (See above definition for "Wards in general hospitals for patients who have no usual home elsewhere.")

Juvenile institutions. Includes homes, schools, and other institutions providing care for children (short- or long-term care). Juvenile institutions include the following types:

Homes for abused, dependent, and neglected children. Includes orphanages and other institutions that provide long-term care (usually more than 30 days) for children.

Residential treatment centers. Includes those institutions that primarily serve children who, by clinical diagnosis, are moderately or seriously disturbed emotionally. Also, these institutions provide long-term treatment services, usually supervised or directed by a psychiatrist.

Training schools for juvenile delinquents. Includes residential training schools or homes, and industrial schools, camps, or farms for juvenile delinquents.

Public training schools for juvenile delinquents. Usually operated by a state agency (for example, department of welfare, corrections, or a youth authority). Some are operated by county and city governments. These public training schools are specialized institutions serving delinquent children, generally between the ages of 10 and 17 years old, all of whom are committed by the courts.

Private training schools. Operated under private auspices. Some of the children they serve are committed by the courts as delinquents. Others are referred by parents or social agencies because of delinquent behavior. One difference between private and public training schools is that, by their administrative policy, private schools have control over their selection and intake.

Detention centers. Includes institutions providing short-term care (usually 30 days or less) primarily for delinquent children pending disposition of their cases by a court. This category also covers diagnostic centers. In practice, such institutions may be caring for both delinquent and neglected children pending court disposition.

Noninstitutionalized population. Includes people who live in group quarters other than institutions. Includes staff residing in military and nonmilitary group quarters on institutional grounds who provide formally authorized, supervised care or custody for the institutionalized population.

Group Homes. Includes "community-based homes" that provide care and supportive services. Such places include homes for the mentally ill, mentally retarded, and physically handicapped; drug/alcohol halfway houses not operated for correctional purposes; communes; and maternity homes for unwed mothers.

Homes for the mentally ill. Includes community-based homes that provide care primarily for the mentally ill. Homes that combine treatment of the physically handicapped with treatment of the mentally ill are counted as homes for the mentally ill.

Homes for the mentally retarded. Includes community-based homes that provide care primarily for the mentally retarded. Homes that combine treatment of the physically handicapped with treatment of the mentally retarded are counted as homes for the mentally retarded.

Homes for the physically handicapped. Includes community-based homes for the blind, for the deaf, and other community-based homes for the physically handicapped. People with speech problems are classified with homes for the deaf. Homes that combine treatment of the physically handicapped with treatment of the mentally ill are counted as homes for the mentally ill. Homes that combine treatment of the physically handicapped with treatment of the mentally retarded are counted as homes for the mentally retarded.

Homes or halfway houses for drug/alcohol abuse. Includes people with no usual home elsewhere in places that provide community-based care and supportive services to people suffering from a drug/alcohol addiction and to recovering alcoholics and drug abusers. Places providing community-based care for drug and alcohol abusers include group homes, detoxification centers, quarterway houses (residential treatment facilities that work closely with accredited hospitals), halfway houses, and recovery homes for ambulatory, mentally competent recovering alcoholics and drug abusers who may be reentering the work force.

Other group homes. Includes people with no usual home elsewhere in communes, foster care homes, and maternity homes for unwed mothers. Most of these types of places provide communal living quarters, generally for people who have formed their own community in which they have common interests and often share or own property jointly. The maternity homes for unwed mothers provide domestic care for unwed mothers and their children. These homes may provide social services and postnatal care within the facility, or may make arrangements for women to receive such services in the community. Nursing services are usually available in the facility.

Religious group quarters. Includes, primarily, group quarters for nuns teaching in parochial schools and for priests living in rectories. It also includes other convents and monasteries, except those associated with a general hospital or an institution.

College quarters off campus. Includes university-owned off-campus housing, if the place is reserved exclusively for occupancy by college students who do not have their families living with them. In census products, people in this category are classified as living in a college dormitory.

College dormitories. Includes college students in dormitories (provided the dormitory is restricted to students who do not have their families living with them), fraternity and sorority houses, and on-campus residential quarters used exclusively for those in religious orders who are attending college. College dormitory housing includes university-owned, on-campus and off-campus housing for unmarried residents.

Military quarters. Includes military personnel living in barracks and dormitories on base, transient quarters on base for temporary residents (both civilian and military), and military ships. However, patients in military hospitals receiving treatment for chronic diseases or who had no usual home elsewhere, and people being held in military disciplinary barracks were included as part of the institutionalized population.

Agriculture workers' dormitories. Includes people in migratory farm workers' camps on farms, bunkhouses for ranch hands, and other dormitories on farms, such as those on "tree farms." (A tree farm is an area of forest land managed to ensure continuous commercial production.)

Other workers' dormitories. Includes people in logging camps, construction workers' camps, fire-house dormitories, job-training camps, energy enclaves (Alaska only), and nonfarm migratory workers' camps (for example, workers in mineral and mining camps).

Dormitories for nurses and interns in general and military hospitals. Includes group quarters for nurses and other staff members, excluding patients. If not shown separately, dormitories for nurses and interns in general and military hospitals are included in the category "Staff Residents of Institutions."

Job corps and vocational training facilities. Includes facilities that provide a full-time, year-round residential program offering a comprehensive array of training, education, and supportive services, including supervised dormitory housing, meals, and counseling for at-risk youth ages 16 through 24.

Emergency and transitional shelters (with sleeping facilities). Includes people without conventional housing who stayed overnight on March 27, 2000, in permanent and emergency housing, missions, Salvation Army shelters, transitional shelters, hotels and motels used to shelter people without conventional housing, and similar places known to have people without conventional housing staying overnight. Also included are shelters that operate on a first come, first-serve basis where people must leave in the morning and have no guaranteed bed for the next night OR where people know that they have a bed for a specified period of time (even if they leave the building every day). Shelters also include facilities that provide temporary shelter during extremely cold weather (such as churches). If shown, this category also includes shelters for children who are runaways, neglected, or without conventional housing.

Shelters for children who are runaways, neglected, or without conventional housing. Includes shelters/group homes that provide temporary sleeping facilities for juveniles. In census products, this category is included with emergency and transitional housing.

Shelters for abused women (shelters against domestic violence or family crisis centers). Includes community-based homes or shelters that provide domiciliary care for women who have sought shelter from family violence and who may have been physically abused. Most shelters also provide care for children of abused women. These shelters may provide social services, meals, psychiatric treatment, and counseling. In census products, this category is included with "other non-institutional group quarters."

Soup kitchens. Includes soup kitchens, food lines, and programs distributing prepared breakfasts, lunches, or dinners on March 28, 2000. These programs may be organized as food service lines, bag or box lunches, or tables where people are seated, then served by program personnel. These programs may or may not have a place for clients to sit and eat the meal. In census products, this category is included with "other noninstitutional group quarters." This category excludes regularly scheduled mobile food vans.

Regularly scheduled mobile food vans. Includes mobile food vans that are regularly scheduled to visit designated street locations for the primary purpose of providing food to people without conventional housing. In census products, this category is included with "other noninstitutional group quarters."

Targeted nonsheltered outdoor locations. Includes geographically identifiable outdoor locations open to the elements where there is evidence that people who do not usually receive services at soup kitchens, shelters, and mobile food vans lived on March 29, 2000, without paying to stay there. Sites must have a specific location description that allowed a census enumeration team to physically locate the site; for example, "the Brooklyn Bridge at the corner of Bristol Drive" or "the 700 block of Taylor Street behind the old warehouse." Excludes pay-for-use campgrounds; drop-in centers; post offices; hospital emergency rooms; and commercial sites, including all-night theaters and all-night diners. In census products, this category is included with "other noninstitutional group quarters."

Crews of maritime vessels. Includes officers, crew members, and passengers of maritime U.S. flag vessels. All ocean-going and Great Lakes ships are included.

Residential facilities providing "protective oversight." Includes facilities providing assistance to people with disabilities.

Staff residents of institutions. Includes staff residing in military and nonmilitary group quarters on institutional grounds who provide formally authorized, supervised care or custody for the institutionalized population.

Other nonhousehold living situations. Includes people with no usual home elsewhere enumerated at locations such as YMCAs, YWCAs, and hostels. People enumerated at those places that did not have a usual home elsewhere are included in this category.

Living quarters for victims of natural disasters. Includes living quarters for people temporarily displaced by natural disasters.

Comparability. For Census 2000, the definition of the institutionalized population was consistent with the definition used in the 1990 census. As in 1990, the definition of "care" only includes people under organized medical or formally authorized, supervised care or custody.

In Census 2000, the 1990 and 1980 rule of classifying ten or more unrelated people living together as living in noninstitutional group quarters was dropped. In 1970, the criteria was six or more unrelated people.

Several changes have occurred in the tabulation of specific types of group quarters. In Census 2000, police lockups were included with local jails and other confinement facilities, and homes for unwed mothers were included in "Other group homes"; in 1990, these categories were shown

separately. For the first time, Census 2000 tabulates separately the following types of group quarters: military hospitals or wards for the chronically ill, other hospitals or wards for the chronically ill, hospices or homes for the chronically ill, wards in military hospitals with patients who have no usual home elsewhere, wards in general hospitals with patients who have no usual home elsewhere, and job corps and vocational training facilities. For Census 2000, rooming and boarding houses were classified as housing units rather than group quarters as in 1990.

As in 1990, workers' dormitories were classified as group quarters regardless of the number of people sharing the dormitory. In 1980, ten or more unrelated people had to share the dorm for it to be classified as a group quarters. In 1960, data on people in military barracks were shown only for men. In subsequent censuses, they include both men and women.

The phrase "institutionalized persons" in 1990 data products was changed to "institutionalized population" for Census 2000. In 1990, the Census Bureau used the phrase "other persons in group quarters" for people living in noninstitutional group quarters. In 2000, this group is referred to as the "noninstitutionalized population." The phrase "staff residents" was used for staff living in institutions in both 1990 and 2000.

In Census 2000, the category "emergency and transitional shelters" includes emergency shelters, transitional shelters, and shelters for children who are runaways, neglected, or without conventional housing. Those people tabulated at shelters for abused women, soup kitchens, regularly scheduled mobile food vans, and targeted nonsheltered outdoor locations were included in the category "other noninstitutional group quarters." Each of these categories were enumerated from March 27-29, 2000, during Service-Based enumeration. (For more information on the "Service-Based Enumeration" operation, see "Collection and Processing Procedures.")

Hispanic or Latino

The data on the Hispanic or Latino population were derived from answers to a question that was asked of all people. The terms "Spanish," "Hispanic origin," and "Latino" are used interchangeably. Some respondents identify with all three terms while others may identify with only one of these three specific terms. Hispanics or Latinos who identify with the terms "Spanish," "Hispanic," or "Latino" are those who classify themselves in one of the specific Spanish, Hispanic, or Latino categories listed on the questionnaire ("Mexican," "Puerto Rican," or "Cuban") as well as those who indicate that they are "other Spanish/Hispanic/Latino." People who do not identify with one of the specific origins listed on the questionnaire but indicate that they are "other Spanish, Hispanic, or Latino" are those whose origins are from Spain, the Spanish-speaking countries of Central or South America, the Dominican Republic, or people identifying themselves generally as Spanish, Spanish-American, Hispanic, Hispano, Latino, and so on. All write-in responses to the "other Spanish/Hispanic/Latino" category were coded.

Origin can be viewed as the heritage, nationality group, lineage, or country of birth of the person or the person's parents or ancestors before their arrival in the United States. People who identify their origin as Spanish, Hispanic, or Latino may be of any race.

Some tabulations are shown by the origin of the householder. In all cases where the origin of households, families, or occupied housing units is classified as Spanish, Hispanic, or Latino, the origin of the householder is used. (See the discussion of householder under "Household Type and Relationship.")

If an individual could not provide a Hispanic origin response, their origin was assigned using specific rules of precedence of household relationship. For example, if origin was missing for a natural-born daughter in the household, then either the origin of the householder, another natural-born child, or spouse of the householder was assigned. If Hispanic origin was not reported for anyone in the household, the Hispanic origin of a householder in a previously processed household with the same race was assigned. This procedure is a variation of the general imputation procedures described in "Accuracy of the Data" and is similar to those used in 1990, except for Census 2000 race and Spanish surnames were used to assist in assigning an origin (see the "Comparability" section below also).

Comparability. There are two important changes to the Hispanic origin question for Census 2000. First, the sequence of the race and Hispanic origin questions for Census 2000 differs from that in 1990; in 1990, the race question preceded the Hispanic origin question. Testing prior to

Census 2000 indicated that response to the Hispanic origin question could be improved by placing it before the race question without affecting the response to the race question. Second, there is an instruction preceding the Hispanic origin question indicating that respondents should answer both the Hispanic origin and the race questions. This instruction was added to give emphasis to the distinct concepts of the Hispanic origin and race questions, and to emphasize the need for both pieces of information.

Furthermore, there has been a change in the processing of the Hispanic origin and race responses. In the 1990 census, respondents provided Hispanic origin responses in the race question and race responses in the Hispanic origin question. In 1990, the Hispanic origin question and the race question had separate edits; therefore, although information may have been present on the questionnaire, it was not fully utilized due to the discrete nature of the edits. However, for Census 2000 there is a joint race and Hispanic origin edit, which can utilize Hispanic origin and race information that was reported in the inappropriate question.

Household Type and Relationship

Household

A household includes all of the people who occupy a housing unit. A housing unit is a house, an apartment, a mobile home, a group of rooms, or a single room occupied (or if vacant, intended for occupancy) as separate living quarters. Separate living quarters are those in which the occupants live separately from any other people in the building and that have direct access from the outside of the building or through a common hall. The occupants may be a single family, one person living alone, two or more families living together, or any other group of related or unrelated people who share living quarters.

In 100-percent tabulations, the count of households or householders always equals the count of occupied housing units. In sample tabulations, the numbers may differ as a result of the weighting process.

Average household size. A measure obtained by dividing the number of people in households by the number of households (or householders). In cases where household members are tabulated by race or Hispanic origin, household members are classified by the race or Hispanic origin of the householder rather than the race or Hispanic origin of each individual.

Relationship to Householder

The phrase "Coverage Improvement Adjustment" was included in the table outlines and the technical documentation before the review, analysis, and recommendation on whether to adjust Census 2000 data for coverage improvement was completed. As the data are not adjusted, a zero (0) will appear. This phrase does not refer to any other outreach or collection opertions that were introduced to improve coverage in Census 2000.

Householder. The data on relationship to householder were derived from the question "How is this person related to Person 1," which was asked of Persons 2 and higher in housing units. One person in each household is designated as the householder (Person 1). In most cases, this is the person, or one of the people, in whose name the home is owned, being bought, or rented. If there is no such person in the household, any household member 15 years old or over could be designated as the householder (that is, Person 1).

Households are classified by type according to the sex of the householder and the presence of relatives. Two types of householders are distinguished: family householders and nonfamily householders. A family householder is a householder living with one or more people related to him or her by birth, marriage, or adoption. The householder and all of the people in the household related to him or her are family members. A nonfamily householder is a householder living alone or with nonrelatives only.

Spouse (husband/wife). Includes a person married to and living with a householder. This category includes people in formal marriages, as well as people in common-law marriages. The number of spouses is equal to the number of "married-couple families" or "married-couple households" in 100-percent tabulations. Marital status categories cannot be inferred from the 100-percent tabulations since the marital status item was not included on the 100-percent form.

Child. Includes a son or daughter by birth, a stepchild, or an adopted child of the householder, regardless of the child's age or marital status. The category excludes sons-in-law, daughters-in-law, and foster children.

Natural-born son/daughter. A son or daughter of the householder by birth, regardless of the age of the child.

Adopted son/daughter. A son or daughter of the householder by legal adoption, regardless of the age of the child. If the stepson/stepdaughter of the householder has been legally adopted by the householder, the child is then classified as an adopted child.

Stepson/stepdaughter. A son or daughter of the householder through marriage but not by birth, regardless of the age of the child. If the stepson/stepdaughter of the householder has been legally adopted by the householder, the child is then classified as an adopted child.

Own child. A child under 18 years old who is a son or daughter by birth, marriage (a stepchild), or adoption. In certain tabulations, own children are further classified as living with two parents or with one parent only. For 100-percent tabulations, own children consist of all sons/daughters of householders who are under 18 years of age. For sample data, own children consist of sons/daughters of householders who are under 18 years of age and who have never been married, therefore, numbers of own children of householders may be different in these two tabulations.

"Related children" in a family include own children and all other people under 18 years of age in the household, who are related to the householder, except the spouse of the householder. Foster children are not included since they are not related to the householder.

Other relatives. Includes any household member related to the householder by birth, marriage, or adoption, but not included specifically in another relationship category. In certain detailed tabulations, the following categories may be shown:

Grandchild. The grandson or granddaughter of the householder.

Brother/sister. The brother or sister of the householder, including stepbrothers, stepsisters, and brothers and sisters by adoption. Brothers-in-law and sisters-in-law are included in the "Other relative" category on the questionnaire.

Parent. The father or mother of the householder, including a stepparent or adoptive parent. Fathers-in-law and mothers-in-law are included in the "Parent-in-law" category on the questionnaire.

Parent-in-law. Includes the mother-in-law or father-in-law of the householder.

Son-in-law/daughter-in-law. By definition, these are spouses of the children of the householder.

Other relatives. Anyone not listed in a reported category above who is related to the householder by birth, marriage, or adoption (brother-in-law, grandparent, nephew, aunt, cousin, and so forth).

Nonrelatives. Includes any household member who is not related to the householder by birth, marriage, or adoption, including foster children. The following categories may be presented in more detailed tabulations:

Roomer, boarder. Includes roomers or boarders, who live in a room in the household of Person 1 (householder). Some sort of cash or noncash payment (e.g., chores) is usually made for their living accommodations.

Housemate or roommate. A person who is not related to the householder and who shares living quarters primarily to share expenses.

Unmarried partner. A person who is not related to the householder, who shares living quarters, and who has a close personal relationship with the householder.

Foster child. Foster children are people under 18 placed by the local government in a household to receive parental care. They may be living in the household for just a brief period or for several years. Foster children are nonrelatives of the householder. If the foster child is also related to the householder, the child should be classified as that specific relative.

Other nonrelatives. A person who is not related by birth, marriage, or adoption to the householder and who is not described by the categories given above.

When relationship is not reported for an individual, it is imputed according to the responses for the age and sex for that person while maintaining consistency with responses for other individuals in the household.

Unrelated Individual

An unrelated individual is: (1) a householder living alone or with nonrelatives only, (2) a household member who is not related to the householder, or (3) a person living in group quarters who is not an inmate of an institution.

Family Type

A family includes a householder and one or more other people living in the same household who are related to the householder by birth, marriage, or adoption. All people in a household who are related to the householder are regarded as members of his or her family. A household can contain only one family for purposes of census tabulations. Not all households contain families since a household may be a group of unrelated people or one person living alone.

Families are classified by type as either a "married-couple family" or an "other family" according to the presence of a spouse. "Other family" is further broken out according to the sex of the householder. The data on family type are based on answers to questions on sex and relationship that were asked on a 100-percent basis.

Married-couple family. A family in which the householder and his or her spouse are enumerated as members of the same household.

Other family

Male householder, no wife present. A family with a male householder and no spouse of the householder present.

Female householder, no husband present. A family with a female householder and no spouse of the householder present.

Nonfamily household. A householder living alone or with nonrelatives only.

Average family size. A measure obtained by dividing the number of people in families by the total number of families (or family householders). In cases where this measure is tabulated by race or Hispanic origin, the race or Hispanic origin refers to that of the householder rather than to the race or Hispanic origin of each individual.

Unmarried-Partner Household

An unmarried-partner household is a household other than a "married-couple household" that includes a householder and an "unmarried partner." An "unmarried partner" can be of the same sex or of the opposite sex of the householder. An "unmarried partner" in an "unmarried-partner household" is an adult who is unrelated to the householder, but shares living quarters and has a close personal relationship with the householder.

Comparability. The 1990 relationship category "Natural-born or adopted son/daughter" has been replaced by "Natural-born son/daughter" and "Adopted son/daughter." The following categories have been added: "Parent-in-law" and "Son-in-law/daughter-in-law." The 1990 nonrelative category, "Roomer, boarder, foster child" has been replaced by two categories, "Roomer, boarder" and "Foster child." In 2000, foster children had to be in the local governments' foster care system to be so classified. In 1990, foster children were estimated to be those children in households who were not related to the householder nor who had any people over 18 who may have been their parents. In 1990, stepchildren who were adopted by the householder were still classified as stepchildren. In 2000, stepchildren who were legally adopted by the householder were classified as adopted children.

Race

The data on race were derived from answers to the question on race that was asked of all people. The concept of race, as used by the Census Bureau, reflects self-identification by people according to the race or races with which they most closely identify. These categories are sociopolitical constructs and should not be interpreted as being scientific or anthropological in nature. Furthermore, the race categories include both racial and national-origin groups.

The racial classifications used by the Census Bureau adhere to the October 30, 1997, Federal Register Notice entitled, "Revisions to the Standards for the Classification of Federal Data on Race and Ethnicity" issued by the Office of Management and Budget (OMB). These standards govern the categories used to collect and present federal data on race and ethnicity. The OMB requires five minimum categories (White, Black or African American, American Indian or Alaska Native, Asian, and Native Hawaiian or Other Pacific Islander) for race. The race categories are described below with a sixth category, "Some other race," added with OMB approval. In addition to the five race groups, the OMB also states that respondents should be offered the option of selecting one or more races.

If an individual did not provide a race response, the race or races of the householder or other household members were assigned using specific rules of precedence of household relationship. For example, if race was missing for a natural-born child in the household, then either the race or races of the householder, another natural-born child, or the spouse of the householder were assigned. If race was not reported for anyone in the household, the race or races of a householder in a previously processed household were assigned. This procedure is a variation of the general imputation procedures described in "Accuracy of the Data."

White. A person having origins in any of the original peoples of Europe, the Middle East, or North Africa. It includes people who indicate their race as "White" or report entries such as Irish, German, Italian, Lebanese, Near Easterner, Arab, or Polish.

Black or African American. A person having origins in any of the Black racial groups of Africa. It includes people who indicate their race as "Black, African Am., or Negro," or provide written entries such as African American, Afro American, Kenyan, Nigerian, or Haitian.

American Indian or Alaska Native. A person having origins in any of the original peoples of North and South America (including Central America) and who maintain tribal affiliation or community attachment. It includes people who classified themselves as described below.

American Indian. Includes people who indicated their race as "American Indian," entered the name of an Indian tribe, or reported such entries as Canadian Indian, French American Indian, or Spanish-American Indian.

American Indian tribe. Respondents who identified themselves as American Indian were asked to report their enrolled or principal tribe. Therefore, tribal data in tabulations reflect the written entries reported on the questionnaires. Some of the entries (for example, Iroquois, Sioux, Colorado River, and Flathead) represent nations or reservations. The information on tribe is based on self identification and therefore does not reflect any designation of federally or state-recognized tribe. Information on American Indian tribes is presented in summary files. The information for Census 2000 is derived from the American Indian Tribal Classification List for the 1990 census that was updated based on a December 1997 Federal Register Notice, entitled "Indian Entities Recognized and Eligible to Receive Service From the United States Bureau of Indian Affairs," Department of the Interior, Bureau of Indian Affairs, issued by the Office of Management and Budget.

Alaska Native. Includes written responses of Eskimos, Aleuts, and Alaska Indians as well as entries such as Arctic Slope, Inupiat, Yupik, Alutiiq, Egegik, and Pribilovian. The Alaska tribes are the Alaskan Athabascan, Tlingit, and Haida. The information for Census 2000 is based on the American Indian Tribal Classification List for the 1990 census, which was expanded to list the individual Alaska Native Villages when provided as a written response for race.

Asian. A person having origins in any of the original peoples of the Far East, Southeast Asia, or the Indian subcontinent including, for example, Cambodia, China, India, Japan, Korea, Malaysia, Pakistan, the Philippine Islands, Thailand, and Vietnam. It includes "Asian Indian," "Chinese," "Filipino," "Korean," "Japanese," "Vietnamese," and "Other Asian."

Asian Indian. Includes people who indicated their race as "Asian Indian" or identified themselves as Bengalese, Bharat, Dravidian, East Indian, or Goanese.

Chinese. Includes people who indicate their race as "Chinese" or who identify themselves as Cantonese, or Chinese American. In some census tabulations, written entries of Taiwanese are included with Chinese while in others they are shown separately.

Filipino. Includes people who indicate their race as "Filipino" or who report entries such as Philipino, Philipine, or Filipino American.

Japanese. Includes people who indicate their race as "Japanese" or who report entries such as Nipponese or Japanese American.

Korean. Includes people who indicate their race as "Korean" or who provide a response of Korean American.

Vietnamese. Includes people who indicate their race as "Vietnamese" or who provide a response of Vietnamese American.

Cambodian. Includes people who provide a response such as Cambodian or Cambodia.

Hmong. Includes people who provide a response such as Hmong, Laohmong, or Mong.

Laotian. Includes people who provide a response such as Laotian, Laos, or Lao.

Thai. Includes people who provide a response such as Thai, Thailand, or Siamese.

Other Asian. Includes people who provide a response of Bangladeshi; Bhutanese; Burmese; Indochinese; Indonesian; Iwo Jiman; Madagascar; Malaysian; Maldivian; Nepalese; Okinawan; Pakistani; Singaporean; Sri Lankan; or Other Asian, specified and Other Asian, not specified.

Native Hawaiian or Other Pacific Islander. A person having origins in any of the original peoples of Hawaii, Guam, Samoa, or other Pacific Islands. It includes people who indicate their race as "Native Hawaiian," "Guamanian or Chamorro," "Samoan," and "Other Pacific Islander."

Native Hawaiian. Includes people who indicate their race as "Native Hawaiian" or who identify themselves as "Part Hawaiian" or "Hawaiian."

Guamanian or Chamorro. Includes people who indicate their race as such, including written entries of Chamorro or Guam.

Samoan. Includes people who indicate their race as "Samoan" or who identify themselves as American Samoan or Western Samoan.

Other Pacific Islander. Includes people who provide a write-in response of a Pacific Islander group, such as Carolinian, Chuukese (Trukese), Fijian, Kosraean, Melanesian, Micronesian, Northern Mariana Islander, Palauan, Papua New Guinean, Pohnpeian, Polynesian, Solomon Islander, Tahitian, Tokelauan, Tongan, Yapese, or Pacific Islander, not specified.

Some other race. Includes all other responses not included in the "White," "Black or African American," "American Indian or Alaska Native," "Asian," and "Native Hawaiian or Other Pacific Islander" race categories described above. Respondents providing write-in entries such as multiracial, mixed, interracial, or a Hispanic/Latino group (for example, Mexican, Puerto Rican, or Cuban) in the "Some other race" write-in space are included in this category.

Two or more races. People may have chosen to provide two or more races either by checking two or more race response check boxes, by providing multiple write-in responses, or by some combination of check boxes and write-in responses. The race response categories shown on the questionnaire are collapsed into the five minimum race groups identified by the OMB, and the Census Bureau "Some other race" category. For data product purposes, "Two or more races" refers to combinations of two or more of the following race categories:

- 1. White
- 2. Black or African American
- 3. American Indian and Alaska Native
- 4. Asian
- 5. Native Hawaiian and Other Pacific Islander
- 6. Some other race

There are 57 possible combinations (see Figure B-1) involving the race categories shown above. Thus, according to this approach, a response of "White" and "Asian" was tallied as two or more races, while a response of "Japanese" and "Chinese" was not because "Japanese" and "Chinese" are both Asian responses. Tabulations of responses involving reporting of two or more races within the American Indian and Alaska Native, Asian, or Native Hawaiian and Other Pacific Islander categories are available in other data products.

Given the many possible ways of displaying data on two or more races, data products will provide varying levels of detail. The most common presentation shows a single line indicating "Two or more races." Some data products provide totals of all 57 possible combinations of two or more races, as well as subtotals of people reporting a specific number of races, such as people reporting two races, people reporting three races, and so on.

In other presentations on race, data are shown for the total number of people who reported one of the six categories alone or in combination with one or more other race categories. For example, the category "Asian alone or in combination with one or more other races" includes people who reported Asian alone and people who reported Asian in combination with White, Black or African American, Native Hawaiian and Other Pacific Islander, and Some other race. This number, therefore, represents the maximum number of people who reported as Asian in the question on race. When this data presentation is used, the individual race categories will add to more than the total population because people may be included in more than one category.

Coding of write-in entries. During 100-percent processing of Census 2000 questionnaires, subject-matter specialists reviewed and coded written entries from four response categories on the race item American Indian or Alaska Native, Other Asian, Other Pacific Islander, and Some other race. The Other Asian and Other Pacific Islander response categories shared the same write-in area on the questionnaire.

Comparability. The data on race in Census 2000 are not directly comparable to those collected in previous censuses. The October 1997 revised standards issued by the OMB led to changes in the question on race for Census 2000. The Census 2000 Dress Rehearsal data were the first to reflect these changes. First, respondents were allowed to select more than one category for race. Second, the sequence of the questions on race and Hispanic origin changed. In 1990, the question on race (Item 4) preceded the question on Hispanic origin (Item 7) with two intervening questions. For Census 2000, the question on race immediately follows the question on Hispanic origin. Third, there were terminology changes to the response categories, such as spelling out "American" instead of "Amer." for the American Indian or Alaska Native category; and adding "Native" to the Hawaiian response category. The 1990 category "Other race" was renamed "Some other race."

Other differences that may affect comparability involve the individual categories on the Census 2000 questionnaire. The 1990 category, "Asian and Pacific Islander" was separated into two categories, "Asian" and "Native Hawaiian and Other Pacific Islander." Accordingly, on the Census 2000 questionnaire, there were seven Asian categories and four Native Hawaiian and Other Pacific Islander categories. The two residual categories, "Other Asian" and "Other Pacific Islander," replaced the 1990 single category "Other API." The 1990 categories "American Indian," "Eskimo," and "Aleut" were combined into "American Indian and Alaska Native." American Indians and Alaska Natives can report one or more tribes.

As in 1990, people who reported a Hispanic or Latino ethnicity in the question on race and did not mark a specific race category were classified in the "Some other race" category ("Other race" in 1990). They commonly provided a write-in entry such as Mexican, Puerto Rican, or Latino. In the 1970 census, most of these responses were included in the "White" category. In addition, some ethnic entries that in 1990 may have been coded as White or Black are now shown in the "Some other race" group.

For Puerto Rico, separate questions on race and Hispanic origin were included on their Census 2000 questionnaire, identical to the questions used in the United States. The 1950 census was the last census to include these questions on the Puerto Rico questionnaire.

Census 2000 included an automated review, computer edit, and coding operation on a 100-percent basis for the write-in responses to the race question, similar to that used in the 1990 census. Write-in responses such as Laotian or Thai, and Guamanian or Tongan were reviewed, coded, and tabulated as "Other Asian" and "Other Pacific Islander," respectively, in the census. All tribal entries were coded as either American Indian or as Alaska Native.

Figure B-1. Two or More Races (57 Possible Specified Combinations)

- 1. White; Black or African American
- 2. White; American Indian and Alaska Native
- 3. White; Asian
- 4. White; Native Hawaiian and Other Pacific Islander
- 5. White; Some other race
- 6. Black; American Indian and Alaska Native
- 7. Black; Asian
- 8. Black; Native Hawaiian and Other Pacific Islander
- 9. Black; Some other race
- 10. American Indian and Alaska Native; Asian
- 11. American Indian and Alaska Native; Native Hawaiian or Other Pacific Islander
- 12. American Indian and Alaska Native; Some other race
- 13. Asian; Native Hawaiian and Other Pacific Islander
- 14. Asian; Some other race

Figure B-1. Two or More Races (57 Possible Specified Combinations)—Con.

- 15. Native Hawaiian and Other Pacific Islander; Some other race
- 16. White; Black; American Indian and Alaska Native
- 17. White; Black; Asian
- 18. White; Black; Native Hawaiian and Other Pacific Islander
- 19. White; Black; Some other race
- 20. White; American Indian and Alaska Native; Asian
- 21. White; American Indian and Alaska Native; Native Hawaiian and Other Pacific Islander
- 22. White; American Indian and Alaska Native; Some other race
- 23. White; Asian; Native Hawaiian and Other Pacific Islander
- 24. White; Asian; Some other race
- 25. White; Native Hawaiian and Other Pacific Islander; Some other race
- 26. Black; American Indian and Alaska Native; Asian
- 27. Black; American Indian and Alaska Native; Native Hawaiian and Other Pacific Islander
- 28. Black; American Indian and Alaska Native; Some other race
- 29. Black; Asian; Native Hawaiian and Other Pacific Islander
- 30. Black; Asian; Some other race
- 31. Black; Native Hawaiian and Other Pacific Islander; Some other race
- 32. American Indian and Alaska Native; Asian; Native Hawaiian and Other Pacific Islander
- 33. American Indian and Alaska Native; Asian; Some other race
- 34. American Indian and Alaska Native; Native Hawaiian and Other Pacific Islander; Some other race
- 35. Asian; Native Hawaiian and Other Pacific Islander; Some other race
- 36. White; Black; American Indian and Alaska Native; Asian
- 37. White; Black; American Indian and Alaska Native; Native Hawaiian and Other Pacific Islander
- 38. White; Black; American Indian and Alaska Native; Some other race
- 39. White; Black; Asian; Native Hawaiian and Other Pacific Islander
- 40. White; Black; Asian; Some other race
- 41. White; Black; Native Hawaiian and Other Pacific Islander; Some other race
- 42. White; American Indian and Alaska Native; Asian; Native Hawaiian and Other Pacific Islander
- 43. White: American Indian and Alaska Native: Asian: Some other race
- 44. White; American Indian and Alaska Native; Native Hawaiian and Other Pacific Islander; Some other race
- 45. White; Asian; Native Hawaiian and Other Pacific Islander; Some other race
- 46. Black; American Indian and Alaska Native; Asian; Native Hawaiian and Other Pacific Islander
- 47. Black; American Indian and Alaska Native; Asian; Some other race
- 48. Black; American Indian and Alaska Native; Native Hawaiian and Other Pacific Islander; Some other race
- 49. Black; Asian; Native Hawaiian and Other Pacific Islander; Some other race
- 50. American Indian and Alaska Native; Asian; Native Hawaiian and Other Pacific Islander; Some other race
- 51. White; Black; American Indian and Alaska Native; Asian; Native Hawaiian and Other Pacific Islander
- 52. White; Black; American Indian and Alaska Native; Asian; Some other race
- 53. White; Black; American Indian and Alaska Native; Native Hawaiian and Other Pacific Islander; Some other race
- 54. White; Black; Asian; Native Hawaiian and Other Pacific Islander; Some other race
- 55. White; American Indian and Alaska Native; Asian; Native Hawaiian and Other Pacific Islander; Some other race
- 56. Black; American Indian and Alaska Native; Asian; Native Hawaiian and Other Pacific Islander; Some other race
- 57. White; Black; American Indian and Alaska Native; Asian; Native Hawaiian and Other Pacific Islander; Some other race

Sex

The data on sex were derived from answers to a question that was asked of all people. Individuals were asked to mark either "male" or "female" to indicate their sex. For most cases in which sex was not reported, it was determined by the appropriate entry from the person's given (i.e., first) name and household relationship. Otherwise, sex was imputed according to the relationship to the householder and the age of the person. (For more information on imputation, see "Accuracy of the Data.")

Sex ratio. A measure derived by dividing the total number of males by the total number of females and multiplying by 100.

Comparability. A question on the sex of individuals has been asked of the total population in every census.

HOUSING CHARACTERISTICS

Living Quarters

Living quarters are either housing units or group quarters. (For more information, see the discussion of "Group Quarters" under "Population Characteristics.") Living quarters are usually found in structures intended for residential use, but also may be found in structures intended for non-residential use as well as in places such as tents, vans, emergency and transition shelters, dormitories, and barracks.

Housing unit. A housing unit may be a house, an apartment, a mobile home, a group of rooms, or a single room that is occupied (or, if vacant, is intended for occupancy) as separate living quarters. Separate living quarters are those in which the occupants live separately from any other individuals in the building and that have direct access from outside the building or through a common hall. For vacant units, the criteria of separateness and direct access are applied to the intended occupants whenever possible. If that information cannot be obtained, the criteria are applied to the previous occupants.

Both occupied and vacant housing units are included in the housing unit inventory. Boats, recreational vehicles (RVs), vans, tents, and the like are housing units only if they are occupied as someone's usual place of residence. Vacant mobile homes are included provided they are intended for occupancy on the site where they stand. Vacant mobile homes on dealers' lots, at the factory, or in storage yards are excluded from the housing inventory. Also excluded from the housing inventory are quarters being used entirely for nonresidential purposes, such as a store or an office, or quarters used for the storage of business supplies or inventory, machinery, or agricultural products.

Occupied housing unit. A housing unit is occupied if it is the usual place of residence of the person or group of people living in it at the time of enumeration or if the occupants are only temporarily absent; that is, away on vacation or business. The occupants may be a single family, one person living alone, two or more families living together, or any other group of related or unrelated people who share living quarters.

Occupied rooms or suites of rooms in hotels, motels, and similar places are classified as housing units only when occupied by permanent residents; that is, people who consider the hotel as their usual place of residence or who have no usual place of residence elsewhere.

If any of the occupants in rooming or boarding houses, congregate housing, or continuing care facilities live separately from others in the building and have direct access, their quarters are classified as separate housing units.

The living quarters occupied by staff personnel within any group quarters are separate housing units if they satisfy the housing unit criteria of separateness and direct access; otherwise, they are considered group quarters.

Vacant housing unit. A housing unit is vacant if no one is living in it at the time of enumeration, unless its occupants are only temporarily absent. Units temporarily occupied at the time of enumeration entirely by people who have a usual residence elsewhere are classified as vacant.

New units not yet occupied are classified as vacant housing units if construction has reached a point where all exterior windows and doors are installed and final usable floors are in place.

Vacant units are excluded from the housing inventory if they are open to the elements; that is, the roof, walls, windows, and/or doors no longer protect the interior from the elements. Also excluded are vacant units with a sign that they are condemned or they are to be demolished.

Comparability. The first Census of Housing in 1940 established the "dwelling unit" concept. Although the term became "housing unit" and the definition was modified slightly in succeeding censuses, the housing unit definition remained essentially comparable between 1940 and 1990. Since 1990, two changes were made to the housing unit definition.

The first change eliminated the concept of "eating separately." The elimination of the eating criterion is more in keeping with the United Nations' definition of a housing unit that stresses the entire concept of separateness rather than the specific "eating" element. Although we previously included the "eating separately" criterion in the definition of a housing unit, data were not collected that allowed us to distinguish whether the occupants ate separately from any other people in the building. (Questions that asked households about their eating arrangements have not been included in the census after 1970.) Therefore, the current definition better reflects the information that is used in the determination of a housing unit.

The second change for Census 2000 eliminated the "number of nonrelatives" criterion; that is, "9 or more people unrelated to the householder" which caused a conversion of housing units to group quarters. This change was prompted by the following considerations: (1) there were relatively few such conversions made as a result of this rule in 1990; (2) household relationship and housing data were lost by converting these units to group quarters; and (3) there was no empirical support for establishing a particular number of nonrelatives as a threshold for these conversions.

In 1960, 1970, and 1980, vacant rooms in hotels, motels, and other similar places where 75 percent or more of the accommodations were occupied by permanent residents were counted as part of the housing inventory. We intended to classify these vacant units as housing units in the 1990 census. However, an evaluation of the data collection procedures prior to the 1990 census indicated that the concept of permanency was a difficult and confusing procedure for enumerators to apply correctly. Consequently, in the 1990 census, vacant rooms in hotels, motels, and similar places were not counted as housing units. In Census 2000, we continued the procedure adopted in 1990.

Average Household Size of Owner-Occupied Unit

A measure obtained by dividing the number of people living in owner-occupied housing units by the number of owner-occupied housing units.

Average Household Size of Renter-Occupied Unit

A measure obtained by dividing the number of people living in renter-occupied housing units by the number of renter-occupied housing units.

Tenure

Tenure was asked at all occupied housing units. All occupied housing units are classified as either owner occupied or renter occupied.

Owner occupied. A housing unit is owner occupied if the owner or co-owner lives in the unit even if it is mortgaged or not fully paid for. The owner or co-owner must live in the unit and usually is Person 1 on the questionnaire. The unit is "Owned by you or someone in this household with a mortgage or loan" if it is being purchased with a mortgage or some other debt arrangement, such as a deed of trust, trust deed, contract to purchase, land contract, or purchase agreement. The unit is also considered owned with a mortgage if it is built on leased land and there is a mortgage on the unit.

A housing unit is "Owned by you or someone in this household free and clear (without a mortgage or loan)" if there is no mortgage or other similar debt on the house, apartment, or mobile home including units built on leased land if the unit is owned outright without a mortgage. Although owner-occupied units are divided between mortgaged and owned free and clear on the questionnaire, census data products containing 100-percent data show only total owner-occupied counts. More extensive mortgage information is collected on the long-form questionnaire.

Renter occupied. All occupied housing units that are not owner occupied, whether they are rented for cash rent or occupied without payment of cash rent, are classified as renter occupied. "No cash rent" units are separately identified in the rent tabulations. Such units are generally provided free by friends or relatives or in exchange for services, such as resident manager, caretaker, minister, or tenant farmer. Housing units on military bases also are classified in the "No cash rent" category. "Rented for cash rent" includes units in continuing care, sometimes called life care arrangements. These arrangements usually involve a contract between one or more individuals and a service provider guaranteeing the individual shelter, usually a house or apartment, and services, such as meals or transportation to shopping or recreation.

Comparability. Data on tenure have been collected since 1890. In 1990, the response categories were expanded to allow the respondent to report whether the unit was owned with a mortgage or loan, or free and clear (without a mortgage). The distinction between units owned with a mortgage and units owned free and clear was added in 1990 to improve the count of owner-occupied units. Research after the 1980 census indicated some respondents did not consider their units owned if they had a mortgage. In Census 2000, we continued with the same tenure categories used in the 1990 census.

Vacancy Status

The data on vacancy status were obtained from Enumerator Questionnaire, Item C. Vacancy status and other characteristics of vacant units were determined by census enumerators obtaining information from landlords, owners, neighbors, rental agents, and others. Vacant units are subdivided according to their housing market classification as follows:

For rent. These are vacant units offered "for rent" and vacant units offered either "for rent or for sale."

For sale only. These are vacant units offered "for sale only," including units in cooperatives and condominium projects if the individual units are offered "for sale only."

Rented or sold, not occupied. If any money rent has been paid or agreed upon but the new renter has not moved in as of the date of enumeration, or if the unit has recently been sold but the new owner has not yet moved in, the vacant unit is classified as "rented or sold, not occupied."

For seasonal, recreational, or occasional use. These are vacant units used or intended for use only in certain seasons, for weekends, or other occasional use throughout the year. Seasonal units include those used for summer or winter sports or recreation, such as beach cottages and hunting cabins. Seasonal units also may include quarters for such workers as herders and loggers. Interval ownership units, sometimes called shared-ownership or time-sharing condominiums, also are included in this category.

For migrant workers. These include vacant units intended for occupancy by migratory workers employed in farm work during the crop season. (Work in a cannery, a freezer plant, or a food-processing plant is not farm work.)

Other vacant. If a vacant unit does not fall into any of the classifications specified above, it is classified as "other vacant." For example, this category includes units held for occupancy by a caretaker or janitor, and units held for personal reasons of the owner.

Available housing. Available housing units are vacant units that are for sale only or for rent.

Available housing vacancy rate. The proportion of the housing inventory that is available for sale only or for rent. It is computed by dividing the number of available units by the sum of the occupied units and the number of available units, and then multiplying by 100.

Homeowner vacancy rate. The proportion of the homeowner housing inventory that is vacant for sale. It is computed by dividing the number of vacant units for sale only by the sum of the owner-occupied units and vacant units that are for sale only, and then multiplying by 100.

Rental vacancy rate. The proportion of the rental inventory that is vacant for rent. It is computed by dividing the number of vacant units for rent by the sum of the renter-occupied units and the number of vacant units for rent, and then multiplying by 100.

Comparability. Data on vacancy status have been collected since 1940. Since 1990, we have used the category "For seasonal, recreational, or occasional use." In earlier censuses, separate categories were used to collect data on these types of vacant units. Also, in 1970 and 1980, housing characteristics generally were presented only for year-round units. Beginning in 1990 and continuing into Census 2000, housing characteristics are shown for all housing units.

DERIVED MEASURES

Census data products include various derived measures, such as medians, means, and percentages, as well as certain rates and ratios. Derived measures that round to less than 0.1 are not shown but indicated as zero.

Average

See mean.

Interpolation

Interpolation frequently is used in calculating medians based on interval data and in approximating standard errors from tables. Linear interpolation is used to estimate values of a function between two known values. This is the form of interpolation used to calculate median age.

Mean

This measure represents an arithmetic average of a set of values. It is derived by dividing the sum (or aggregate) of a group of numerical items by the total number of items in that group. For example, average family size is obtained by dividing the number of people in families by the total number of families (or family householders). (Additional information on means and aggregates is included in the separate explanations of many of the population and housing subjects.)

Median

This measure represents the middle value (if n is odd) or the average of the two middle values (if n is even) in an ordered list of n data values. The median divides the total frequency distribution into two equal parts: one-half of the cases fall below the median and one-half of the cases exceed the median. Each median is calculated using a standard distribution. (See also "Interpolation.")

For data products in publication or display table format, if the median falls within the upper interval of an open-ended distribution, the median is shown as the initial value of the interval followed by a plus sign (+), or if within the lower interval, the median is shown as the upper value of the category followed by a minus sign (-).

For products on CD-ROM and products that can be downloaded by a user as data files (no text, just numbers), if the median falls within the upper or lower interval, it is set to a specified value, but with no plus or minus symbol.

Percentage

This measure is calculated by taking the number of items in a group possessing a characteristic of interest and dividing by the total number of items in that group, and then multiplying by 100.

Rate

This is a measure of occurrences in a given period of time divided by the possible number of occurrences during that period. Rates are sometimes presented as percentages.

Rounding

The computation of means and, especially, medians to a fixed number of decimal places can introduce nonsampling error—computational rounding. This will only be noticable when each of two situations obtains: (1) the value being computed is very near (to less than one part in a billion) to or is exactly halfway between two representable numbers (e.g., a value of 35.85 when rounding to one decimal place), and (2) the same result has been computed in two separate data products (e.g., Summary File 1 State files or Advanced file as compared to the Final National file.

Thus, if for a particular datum one data product were to report 35.8 and a different data product reported 35.9, this is because the value, if computed exactly from the same sampled and edited data would lie somewhere between 35.8499999999 and 35.8500000001.

Appendix C. Data Collection and Processing Procedures

CONTENTS

| | Page |
|--|------|
| Enumeration and Residence Rules | C-1 |
| United States | C-1 |
| Puerto Rico | C-3 |
| Major Components of the Census 2000 Plan | C-4 |
| Master Address File | C-4 |
| Public Outreach and Marketing | C-5 |
| Questionnaire Mailout/Mailback | C-6 |
| Collecting Data on Populations Living in Nontraditional Households | C-7 |
| Collecting Long Form Data to Meet Federal Requirements | C-7 |
| Retrieving and Processing the Data From Returned Forms | C-7 |
| Matching and Unduplication | C-7 |
| Geographic Database Development – TIGER® | C-8 |
| Field Offices and Staffing | C-8 |
| Data Collection: Basic Enumeration Strategy | C-9 |
| Special Populations | C-11 |
| Telecommunications Support and Automated Data Processing | C-13 |
| Quality Assurance | C-13 |
| The Census 2000 Dress Rehearsal in 1998 | C-13 |
| Data Dissemination Through the Internet | C-14 |
| Evaluation and Preparation for 2010 | C-14 |
| Glossary | C-14 |

ENUMERATION AND RESIDENCE RULES

In accordance with census practice dating back to the first U.S. census in 1790, each person was to be enumerated as an inhabitant of his or her "usual residence" in Census 2000. Usual residence is the place where the person lives and sleeps most of the time. This place is not necessarily the same as the person's legal residence or voting residence. In the vast majority of cases, however, the use of these different bases of classification would produce substantially the same statistics, although there might be appreciable differences for a few areas.

The implementation of this practice has resulted in the establishment of rules for certain categories of people whose usual place of residence is not immediately apparent. Furthermore, this practice means that people were not always counted as residents of the place where they happened to be staying on Census Day (April 1, 2000).

United States

Enumeration rules. Each person whose usual residence was in the United States was to be included in the census, without regard to the person's legal status or citizenship. As in previous censuses, people specifically excluded from the census were citizens of foreign countries temporarily traveling or visiting in the United States who had not established a residence.

Americans temporarily overseas were to be enumerated at their usual residence in the United States. With some exceptions, Americans with a usual residence outside the United States were not enumerated in Census 2000. U.S. military personnel and federal civilian employees stationed outside the United States and their dependents living with them, are included in the population counts for the 50 states for purposes of Congressional apportionment but are excluded from all other tabulations for states and their subdivisions. The counts of overseas U.S. military personnel,

federal civilian employees, and their dependents were obtained from administrative records maintained by the employing federal departments and agencies. Other Americans living overseas who were not affiliated with the U.S. government were not included in the census.

Residence rules. Each person included in the census was to be counted at his or her usual residence the place where he or she lives and sleeps most of the time. If a person had no usual residence, the person was to be counted where he or she was staying on Census Day.

People temporarily away from their usual residence, such as on a vacation or business trip, were to be counted at their usual residence. People who moved around Census Day were counted at the place they considered to be their usual residence.

Armed forces personnel in the United States. Members of the U.S. Armed Forces were counted at their usual residence (the place where they lived and slept most of the time), whether it was on or off the military installation. Family members of armed forces personnel were counted at their usual residence (for example, with the armed forces person or at another location).

Personnel assigned to each Navy and Coast Guard vessel with a U.S. homeport were given the opportunity to report an onshore residence where they usually stayed when they were off the ship. Those who reported an onshore residence were counted there; those who did not were counted at their vessel's homeport.

Personnel on U.S. flag merchant vessels. Crews of U.S. flag merchant vessels docked in a U.S. port, sailing from one U.S. port to another U.S. port, or sailing from a U.S. port to a Puerto Rico port were counted at their usual onshore residence if they reported one. Those who did not were counted as residents of the ship and were attributed as follows:

- The U.S. port, if the vessel was docked there on Census Day.
- The port of departure, if the ship was sailing from one U.S. port to another U.S. port, or from a U.S. port to a Puerto Rico port.

Crews of U.S. merchant ships docked in a foreign port (including the U.S. Virgin Islands, American Samoa, the Commonwealth of the Northern Mariana Islands, and Guam), sailing from one foreign port to another foreign port, sailing from a U.S. port to a foreign port, or sailing from a foreign port to a U.S. port were not included in the census.

People away at school. College students were counted as residents of the area in which they were living while attending college, as they have been since the 1950 census. Children in boarding schools below the college level were counted at their parental home.

People in institutions. People under formally authorized, supervised care or custody, such as in federal or state prisons; local jails; federal detention centers; juvenile institutions; nursing or convalescent homes for the aged or dependent; or homes, schools, hospitals, or wards for the physically handicapped, mentally retarded, or mentally ill; or in drug/alcohol recovery facilities were counted at these places.

People in general hospitals. People in general hospitals or wards (including Veterans Affairs hospitals) on Census Day were counted at their usual residence. Newborn babies were counted at the residence where they would be living.

People in shelters. People staying on Census Day at emergency or transitional shelters with sleeping facilities for people without housing, such as for abused women or runaway or neglected youth, were counted at the shelter.

People with multiple residences. People who lived at more than one residence during the week, month, or year were counted at the place where they lived most of the time. For example, commuter workers living away part of the week while working were counted at the residence where they stayed most of the week. Likewise, people who lived in one state but spent the winter in another state with a warmer climate ("snowbirds") were to be counted at the residence where they lived most of the year.

People away from their usual residence on Census Day. Temporary, migrant, or seasonal workers who did not report a usual U.S. residence elsewhere were counted as residents of the place where they were on Census Day.

In some areas, natural disasters (hurricanes, tornadoes, flooding, and so forth) displaced households from their usual place of residence. If these people reported a destroyed or damaged residence as their usual residence, they were counted at that location.

People away from their usual residence were counted by means of interviews with other members of their families, resident managers, or neighbors.

Puerto Rico

Enumeration rules. Each person whose usual residence was in Puerto Rico was to be included in the census, without regard to the person's legal status or citizenship. As in previous censuses, people specifically excluded from the census were citizens of foreign countries temporarily traveling or visiting in Puerto Rico who had not established a residence.

Americans usually living in Puerto Rico but temporarily overseas were to be enumerated at their usual residence in Puerto Rico. Americans with a usual residence outside Puerto Rico were not counted as part of the Puerto Rico resident population.

Residence rules. Each person included in the census was to be counted at his or her usual residence the place where he or she lives and sleeps most of the time. If a person had no usual residence, the person was to be counted where he or she was staying on Census Day.

People temporarily away from their usual residence were to be counted at their usual residence. People who moved around Census Day were counted at the place they considered to be their usual residence.

Armed forces personnel in Puerto Rico. Members of the U.S. Armed Forces were counted at their usual residence (the place where they lived and slept most of the time), whether it was on or off the military installation. Family members of armed forces personnel were counted at their usual residence (for example, with the armed forces person or at another location).

Personnel assigned to each Navy and Coast Guard vessel with a Puerto Rico homeport were given the opportunity to report an onshore residence where they usually stayed when they were off the ship. Those who reported an onshore residence were counted there; those who did not were counted at their vessel's homeport.

Personnel on U.S. flag merchant vessels. Crews of U.S. flag merchant vessels docked in a Puerto Rico port, sailing from one Puerto Rico port to another Puerto Rico port, or sailing from a Puerto Rico port to a U.S. port were counted at their usual onshore residence if they reported one. Those who did not were counted as residents of the ship and were attributed as follows:

- The Puerto Rico port if the vessel was docked there on Census Day.
- The port of departure if the ship was sailing from one Puerto Rico port to another Puerto Rico port or from a Puerto Rico port to a U.S. port.

Crews of U.S. merchant ships docked in a foreign port (including the U.S. Virgin Islands, American Samoa, the Commonwealth of the Northern Mariana Islands, and Guam), sailing from a Puerto Rico port to a foreign port, or sailing from a foreign port to a Puerto Rico port were not included in the census.

People away at school. College students were counted as residents of the area in which they were living while attending college, as they have been since the 1950 census. Children in boarding schools below the college level were counted at their parental home.

People in institutions. People under formally authorized, supervised care or custody, such as in federal or state prisons; local jails; federal detention centers; juvenile institutions; nursing or convalescent homes for the aged or dependent; or homes, schools, hospitals, or wards for the physically handicapped, mentally retarded, or mentally ill; or in drug/alcohol recovery facilities were counted at these places.

People in general hospitals. People in general hospitals or wards (including Veterans Affairs hospitals) on Census Day were counted at their usual residence. Newborn babies were counted at the residence where they would be living.

People in shelters. People staying on Census Day at emergency or transitional shelters with sleeping facilities for people without housing, such as for abused women or runaway or neglected youth, were counted at the shelter.

People with multiple residences. People who lived at more than one residence during the week, month, or year were counted at the place where they lived most of the time. For example, commuter workers living away part of the week while working were counted at the residence where they stayed most of the week.

People away from their usual residence on Census Day. Temporary, migrant, or seasonal workers who did not report a usual Puerto Rico residence elsewhere were counted as residents of the place where they were on Census Day.

In some areas, natural disasters (hurricanes, tornadoes, flooding, and so forth) displaced households from their usual place of residence. If these people reported a destroyed or damaged residence as their usual residence, they were counted at that location.

People away from their usual residence were counted by means of interviews with other members of their families, resident managers, or neighbors.

MAJOR COMPONENTS OF THE CENSUS 2000 PLAN

The Census Bureau prepared the Census 2000 plan to ensure the most accurate decennial census legally possible. This plan included data collection from 100 percent of households and housing units. In addition, the plan included an extensive statistical operation to measure and correct overall and differential coverage of U.S. residents in Census 2000. This operation consisted of a scientific sample of approximately 300,000 housing units and used regional groupings to generate corrected counts. To ensure that Census 2000 will be both more accurate and more cost-effective than the 1990 Census, the Census Bureau reviewed its procedures with input from a wide array of experts. In addition, the Census Bureau and Department of Commerce officials held more than 100 briefings for the members of Congress and their staff on the plan for Census 2000. The result has been an innovative departure from past practices that substantially increased overall accuracy and addressed the differential undercount of children, renters, and minorities. At the same time, the new methods of enumeration saved money and delivered results more quickly. The major components of the plan for Census 2000 included:

1. The Master Address File

To conduct Census 2000, the Census Bureau needed to identify and locate an estimated 118 million housing units in the Nation. The Census Bureau accomplished this goal by developing and maintaining the Master Address File (MAF). This vital operation took place with the assistance of the U.S. Postal Service (USPS); other federal agencies; tribal, state and local governments; community organizations; and by an intensive canvass of selected areas. The resulting file was more comprehensive than ever before.

In 1990, the Census Bureau relied on address lists purchased from vendors. As these lists were originally generated for marketing purposes, they proved to be less accurate in low-income areas. As a result, during the 1990 census, housing units were missed often enough to contribute notably to the undercount problem. Plans for Census 2000 were designed to address weaknesses found in the 1990 address list. The Census 2000 MAF started with the USPS address list, a list that does not discriminate against certain areas because of their marketing potential. Partnerships with state and local officials, community organizations, and tribal governments also played an important role in making sure the MAF is accurate; the local officials who knew the areas best helped develop the MAF. Finally, the Bureau made intensive efforts to create address lists in rural areas well in advance of the census.

City-style addresses. The USPS uses the term "city-style" for an address such as "123 Main Street," even though such an address may occur in small towns and increasingly along country roads. In areas where the USPS delivers mail primarily to city-style addresses, the Census Bureau created the MAF by combining addresses from the 1990 Census Address Control File with those addresses in the USPS Delivery Sequence File (DSF). The DSF is a national file of individual delivery point addresses. As part of a cooperative agreement, the USPS provided the Census Bureau with updated DSFs on a regular basis. The Bureau then located these addresses in its computer mapping system called TIGER® (Topologically Integrated Geographic Encoding and Referencing). If an address could not be located, the location was researched and resolved through an office operation or through assistance from local partners. As a result of this research, the Bureau identified new features and corrected and added address ranges to the TIGER® database.

Noncity-style addresses. In late 1998 and early 1999, the Census Bureau launched a comprehensive effort to canvass areas where most residences did not have city-style addresses. Over 30,000 canvassers visited approximately 22 million residences without a street address to enter their locations in the TIGER® system. The combination of innovative use of computer data and technology along with these visits allowed the Bureau to construct the most accurate address list ever, giving field enumerators more time to meet other challenges presented by the 2000 count.

Remote areas. In a few extremely remote and sparsely settled areas, census enumerators created the address list at the time of the initial census data collection while canvassing their assignment area and picking up or completing unaddressed questionnaires that the USPS previously had delivered to each household.

Nontraditional living quarters. A separate operation built an inventory of all facilities that were not traditional living quarters; for example, prisons and hospitals. The Bureau interviewed an official at each location using a Facility Questionnaire. The responses to the questionnaire identified each group quarters and any housing units associated with the location. The Bureau classified each group quarters and its associated housing units at the location according to whether they would be enumerated as part of special place enumeration or through regular enumeration. The Bureau added these group quarters and housing units to the MAF and linked them to the TIGER® database.

Local government partnerships. The Bureau relied on local knowledge to build the MAF. State, local, and tribal governments; regional and metropolitan planning agencies; and related nongovernmental organizations were encouraged to submit locally developed and maintained city-style address lists to the Census Bureau to enhance the MAF. The Bureau matched the local lists both to the MAF and TIGER® database and verified the status of each newly identified address through ongoing matches to updated address information from the USPS, other independent sources, and its own field operations. The Local Update of Census Addresses (LUCA) program was a partnership that allowed local and tribal governments to designate a liaison to review the portion of the MAF that covered their jurisdiction to help ensure its completeness. After processing the LUCA input, the Census Bureau provided feedback on the status of the adds, deletes, and corrections of addresses to the liaisons. The updated address list then was used to deliver census questionnaires.

2. Public Outreach and Marketing

In 1990, the mail response rate dropped in spite of the Census Bureau's support of a public service announcement (PSA) effort that aired donated advertisements. Part of this drop was caused by the Bureau's inability to ensure that PSAs were broadcast at optimum times and in appropriate markets. An evaluation of the 1990 PSA campaign noted that the ads were seldom placed at optimal times because decisions about when to air PSAs rested with local radio and television stations. Sixty percent of the U.S. population received 91 percent of the census advertising impact; 40 percent received only 9 percent. Based on its studies of prior outreach campaigns, the Bureau concluded that the professional control of a paid media campaign would produce the best results. Census 2000 launched a vigorous public outreach campaign to educate everyone about the importance of being counted. Among the improvements in public outreach and marketing were:

Partnerships/targeted community outreach. The Census Bureau built partnerships with local and tribal governments, businesses, and community groups to get the word out, to endorse the census, and to encourage constituents to respond. Beginning in 1996 and expanding in 1998, the Bureau hired government and community specialists to build relationships with local community and service-based organizations, focusing on groups representing traditionally undercounted populations. The Bureau deployed an extensive outreach program to reach schools, public sector employees, American Indians, and religious organizations. Businesses, nonprofit groups, and labor organizations also were asked to endorse participation and to publicize the census through employee newsletters, inserts with paychecks, and through communications with members and local chapters.

Direct mail. The census questionnaire and related materials delivered to individual addresses carried the same themes and messages as the overall campaign.

Public relations. The Census Bureau used public meetings and the news media to inform the public about the value of the census and to encourage response. Communications specialists were assigned to each field office to perform media outreach, to respond to media inquiries, and to coordinate the dissemination of the Census 2000 message. In many communities, the Census Bureau established local broadcaster/news director committees to emphasize Census 2000 to television viewers and radio listeners through broadcast segments and editorials in newspapers.

Paid advertising. The Census Bureau planned a targeted campaign to reach everyone through ads in newspapers, magazines, billboards, posters, radio, and television. A private advertising firm designed and implemented the Census 2000 advertising campaign. The Census Bureau conducted a first-ever paid advertising campaign, including a national media campaign aimed at increasing mail response. The campaign included advertising directed at raising mail response rates among historically undercounted populations, with special messages targeted to hard-to-enumerate populations. Advertising also focused on encouraging cooperation during the nonresponse follow-up procedures.

Media public relations. The Census Bureau assigned media specialists to the regional census centers to cultivate local press contacts and respond to local media inquiries.

Promotion and special events. A variety of special events, including parades, athletic events and public services television documentaries were cosponsored by state, local, and tribal governments and by community organizations and businesses to motivate people to respond.

More ways to respond. In 2000, in addition to mailing the census questionnaires, the Census Bureau made the forms available in stores and malls, in civic or community centers, in schools, and in other locations frequented by the public. A well-publicized, toll-free telephone number was available for those who wished to respond to the census by telephone. People also had the option to respond to the short form via the Internet.

Multiple languages. In 2000, as in all prior decennial censuses, questionnaires were in English (the Census Bureau has made Spanish-language questionnaires available in the past). However, for the first time in a decennial census, households had the option to request and receive questionnaires in five other languages (Spanish, Chinese, Korean, Tagalog, and Vietnamese). In addition, questionnaire assistance booklets were available in 49 languages.

3. Questionnaire Mailout/Mailback

In Census 2000, the questionnaire mailout/mailback system was the primary means of census-taking, as it has been since 1970. The short form was delivered to approximately 83 percent of all housing units. The short form asked only the basic population and housing questions, while the long form included additional questions on the characteristics of each person and of the housing unit. The long form was delivered to a sample of approximately 17 percent of all housing units.

USPS letter carriers delivered questionnaires to the vast majority of housing units that had citystyle addresses. In areas without such addresses, enumerators hand delivered addressed census questionnaires to each housing unit. In very remote or sparsely populated areas, enumerators visited each housing unit and picked up or completed unaddressed questionnaires that the USPS previously delivered to each unit.

4. Collecting Data on Populations Living in Nontraditional Households

During a decennial census, the Census Bureau not only counts people living in houses and apartments, but also must count people who live in group quarters and other nontraditional housing units, as well as people with no usual residence. These units include nursing homes, group homes, college dormitories, migrant and seasonal farm worker camps, military barracks or installations, American Indian reservations, and remote areas in Alaska.

Some of the methods that were used for these special populations are listed below:

- The Census Bureau designed an operation for Census 2000 called Service-Based Enumeration (SBE) to improve the count of individuals who might not be included through standard enumeration methods. The SBE operation was conducted in selected service locations, such as shelters and soup kitchens, and at targeted outdoor locations.
- Another special operation counted highly transient individuals living at recreational vehicle campgrounds and parks, commercial or public campgrounds, marinas, and even workers' quarters at fairs and carnivals.
- The Census Bureau worked with tribal officials to select the appropriate data collection methodologies for American Indian reservations.
- Remote areas of Alaska, often accessible only by small airplanes, snowmobiles, four wheeldrive vehicles, or dogsleds, were enumerated beginning in mid-February. This special timing permitted travel to these areas while conditions are most favorable.
- The Census Bureau worked with the Department of Defense and the U.S. Coast Guard to count individuals living on military installations, and with the U.S. Maritime Administration to identify maritime vessels for enumeration.

5. Collecting Long Form Data to Meet Federal Requirements

The census is the only data gathering effort that collects the same information from enough people to get comparable data for every geographic area in the United States. The Census Bureau has used the long form on a sample basis since 1940 to collect more data, while reducing overall respondent burden. The Census 2000 long form asked questions addressing the same 7 subjects that appeared on the short form, plus an additional 27 subjects which were either specifically required by law to be included in the census or were required in order to implement other federal programs.

6. Retrieving and Processing the Data From the Returned Forms

The Census Bureau contracted with the private sector to secure the best available data capture technology. This technology allowed the Census Bureau to control, manage, and process Census 2000 data more efficiently.

The Census 2000 Data Capture System has been a complex network of operational controls and processing routines. The Census Bureau recorded a full electronic image of many of the questionnaires, sorted mail-return questionnaires automatically, used optical mark recognition for all check-box items, and used optical character recognition to capture write-in character based data items. The system allowed the Census Bureau to reduce the logistical burdens associated with handling large volumes of paper questionnaires. Once forms were checked in, prepared, and scanned, all subsequent operations were accomplished using the electronic image and data capture.

7. Matching and Unduplication

One of the main goals of Census 2000 was to make it simpler for people to be counted by having census forms available in public locations and providing multiple language translations. Responses also were accepted over the telephone and, for the short form only, on the Internet. These options made it easier for everyone to be counted, but increased the possibility of multiple responses for a given person and household. Advances in computer technology in the areas of computer storage, retrieval, and matching, along with image capture and recognition, gave the Census Bureau the flexibility to provide multiple response options without incurring undue risk to

the accuracy of the resulting census data. Unduplication of multiple responses in past censuses required massive clerical operations. Modern technology allowed the Census Bureau to spot and eliminate multiple responses from the same household.

8. Geographic Database Development—TIGER®

The Census Bureau's TIGER® (Topologically Integrated Geographic Encoding and Referencing) system provided the geographic structure for the control of the data collection, tabulation, and dissemination operations for Census 2000. The TIGER® system links each living quarter to a spatial location, each location to a specific geographic area, and each geographic area to the correct name or number and attributes. The database constantly changes; for example, when new streets are built and the names and address ranges of existing streets change. To ensure that the TIGER® database is complete and correct, the Census Bureau works with other federal agencies; state, local and tribal governments; and other public and private groups to update both its inventory of geographic features and its depiction of the boundaries, names, and attributes of the various geographic entities for which the Census Bureau tabulates data.

The Census Bureau obtains updates to the features in the TIGER® system, including associated address ranges, from its various address list improvement activities, from partnership efforts like the Local Update of Census Addresses (LUCA) program, from digital files provided by some local and tribal governments, and from local and tribal governments in response to a preview of the census map of their jurisdictions.

As a part of updating the TIGER® system, the Census Bureau conducted boundary surveys in 1998 and 1999 to determine the boundaries that were in effect on January 1, 2000, which were the official Census 2000 boundaries for functioning governments. The Census Bureau also relied on other programs to update the TIGER® boundaries data, including a program that allowed local or tribal officials to review proposed Census 2000 boundaries a program that allowed local and tribal participants the opportunity to delineate Census 2000 participant statistical areas (block groups, census county divisions, census designated places, and census tracts) and additional programs that offered participants the opportunity to identify other areas for which the Census Bureau would tabulate data (for example, traffic analysis zones).

9. Field Offices and Staffing

The Census Bureau opened a national network of temporary offices from which employees collected and processed the data for Census 2000. Establishing the office network required, for most offices, the leasing of office space, purchasing furniture and equipment, purchasing and installing computer hardware and software, and establishing voice and data line connections. The plan for the office structure included:

- 12 Regional Census Centers (RCCs). Through a network of Census Field Offices, the RCCs managed all census field data collections operations, address listings, and address list enhancement for city-style address areas; coordinated the LUCA program; produced maps; updated TIGER®; worked with local participants in the Public Law 94–171 Redistricting Data Program; and recruited temporary staff.
- **402 Census Field Offices (CFOs).** Opened in September 1998, these offices helped with address listing; conducted local recruiting; and performed clerical review of completed field address listing work.
- **520 Local Census Offices (LCOs).** These offices produced enumerator maps and assignments; conducted local recruiting; conducted outreach and promotion; conducted group quarters and service-based enumeration activities; conducted update/leave and list/enumerate operations; conducted nonresponse follow-up, coverage improvement follow-up, and address verifications; and performed the block canvass operations.
- 3 New Data Capture Centers (DCCs). These centers checked in mail returns, prepared questionnaires, and conducted data capture.
- 1 National Processing Center (NPC). In addition to performing the functions of a Data Processing Center, it processed address listing data and performed coding of questionnaire data.

To conduct a successful Census 2000, the Census Bureau recruited and tested hundreds of thousands of applicants for a wide range of positions, such as local census office managers, enumerators, partnership specialists, media specialists, and clerks. This required an extraordinary recruiting effort throughout the country. Every job applicant was required to pass a written test and was screened for criminal history. Applicants selected for employment had to take an oath of office and sign an affidavit agreeing not to disclose census information.

Many factors converged to present the Census Bureau with unprecedented challenges in hiring, retraining, and training the necessary employees for Census 2000. To address this challenge, the Census Bureau implemented several new approaches:

- Innovative methods of setting pay and incentives.
- Expanding the potential labor force by working with other federal agencies and state agencies to reduce barriers presented by various income transfer programs, and encouraging recipients of these programs to work for the Census Bureau. Consistent with these efforts, the Census Bureau hired more welfare-to-work employees than any other federal agency.
- Earlier and expanded training for enumerators.

10. Data Collection: Basic Enumeration Strategy

To ensure that the Census Bureau obtained a completed questionnaire from every household, or as close to that as possible, the Census Bureau developed a ten-part, integrated enumeration strategy.

- The first part of this strategy ensured that a questionnaire was delivered to every housing unit, by one of three data collection methods:
 - **Mailout/mailback.** U.S. Postal Service delivered questionnaires to every "city style" housing unit with a street name and house number.
 - **Update/leave.** Census enumerators delivered questionnaires to housing units without street names and house numbers to be mailed back, mainly in rural areas, and corrected and updated the address list and maps for any additions or errors.
 - **List/enumerate.** In remote and sparsely populated areas, enumerators visited every housing unit and completed the enumeration as delivered.
- The second part of this strategy provided people with assistance, as needed, to complete and return their questionnaires.
 - **Telephone questionnaire assistance (TQA).** The Census Bureau operated a toll-free TQA system, in English, Spanish, and several other languages, providing automated touchtone answers to common questions, personal operator answers to those requesting it, and special service for the hearing impaired to assist them in completing a short form. Callers also could request a questionnaire.
 - **Internet.** Respondents were able to access an Internet Web site to both receive assistance and, for short forms, submit their responses.
 - **Questionnaire assistance centers.** The Census Bureau opened Walk-In Questionnaire Assistance Centers in convenient locations to assist respondents with filling out questionnaires in person. Bilingual staff was available in these centers.
 - Questionnaire assistance guides. Questionnaire Assistance Guides were available in 49 languages.
- The third part of this strategy provided a means for people who believed they had not received a questionnaire or were not included on one. Part of this operation was targeted to members of historically undercounted groups. The major element of this operation was the distribution of "Be Counted Questionnaires." The Census Bureau distributed these questionnaires at public locations, such as Walk-In Questionnaire Assistance Centers and some public and private facilities, staffed with bilingual competencies when appropriate. These forms were available in English, Spanish, Korean, Chinese, Vietnamese, and Tagalog.

- The fourth part of this strategy was designed to enumerate people who did not live in traditional housing units, including group quarters situations, such as nursing homes and college dormitories; people living in migrant farm worker camps, on boats, on military installations; and federal employees living overseas. This part of the strategy was expanded further because the Census 2000 Dress Rehearsal results indicated that, compared to 1990, many more people did not live in traditional housing units.
 - **Group quarters enumeration.** This operation identified the location of all group living quarters and made advance visits to each group quarter. Census staff listed all residents in April 2000 and distributed questionnaire packets.
 - **Transient night operation.** Transient Night enumerated people living a mobile lifestyle by visiting and interviewing people at racetracks, commercial or public campgrounds and those for recreational vehicles, fairs and carnivals, and marinas.
 - **Remote Alaska enumeration.** This operation sent out enumerators to deliver and complete questionnaires for people living in outlying or remote settlements in Alaska.
 - **Domestic military/maritime enumeration.** The Census Bureau, in cooperation with the Department of Defense and U.S. Coast Guard, identified living quarters and housing units on military installations and ships assigned to a U.S. home port and used appropriate enumeration methods.
 - Overseas enumeration. The Census Bureau, in cooperation with the Department of Defense and other departments, counted federal employees assigned overseas (including members of the armed forces) and their dependents, for apportionment purposes.
- The fifth part of this strategy targeted people with no usual residence or address. This operation was conducted at selective service locations, such as shelters and soup kitchens and non-sheltered outdoor locations.
- The sixth part of this strategy deployed special data collection methods to improve cooperation and enumeration in certain hard-to-enumerate areas.
 - Regional Census Centers used the planning database and their knowledge of local conditions
 to identify appropriate areas for targeted methods. A team of enumerators then went to targeted areas, such as areas with high concentrations of multiunit buildings, safety concerns
 or low enumerator production rates, and conducted team enumerations.
 - Mail response rates and maps were available to local and tribal officials so they could work with Census Bureau staff to identify low-response areas and implement additional outreach and publicity efforts and targeted enumeration efforts.
 - In partnership with local and tribal governments and community-based organizations, local census offices established Walk-In Questionnaire Assistance Centers in locations, such as community centers and large apartment buildings, to provide assistance in English, Spanish, and other and foreign languages.
 - The Be Counted Program made unaddressed questionnaires available in the Walk-In Assistance Centers and other locations.
 - Letters were mailed to managers of large multiunit structures and gated communities informing them of upcoming census operations.
 - In preidentified census blocks, census enumerators canvassed the blocks, updated the address list, and delivered and completed census questionnaires for all housing units.
 - In preidentified blocks originally classified as "Mailout/Mailback" areas, enumerators delivered the questionnaire and updated the address list (Urban Update/Leave).
- The seventh part of this strategy, coverage-edit and telephone follow-up, reviewed completed questionnaires for potential missing, incomplete, or inconsistent data.

- **Coverage edit.** The Census Bureau checked completed questionnaires for discrepancies between the number of persons reported and the number of persons for whom information was provided, forms returned where population count was blank, and forms for certain households that contained complex living arrangements.
- **Follow-up.** Telephone clerks contacted and reinterviewed the households with discrepancies identified after mail returns were data captured; field staff resolved discrepancies found on enumerator returned questionnaires.
- **Content edit.** Computer operations identified missing or incomplete responses to population or housing units and used statistical imputation to complete the information.
- The eighth part of this strategy, nonresponse follow-up (NRFU), was the effort to secure a response in Census 2000 from every housing unit and resident. One hundred percent of nonresponding households were followed up.
 - In the initial period, the Census Bureau used reminder publicity urging people to return their questionnaires.
 - Following the period of mail response, nonresponding households were identified and listed.
 - Enumerators visited all nonresponding addresses to obtain a completed questionnaire for each household.
 - In mailout/mailback areas, enumerators also followed up 100 percent of housing units identified as nonexistent or vacant by the U.S. Postal Service.
 - In update/leave areas, enumerators followed up 100 percent of housing units where the Census Bureau was unable to deliver questionnaires.
 - The Census Bureau conducted quality assurance checks of NRFU to ensure the completeness and accuracy of the operations.
- The ninth part of strategy involved additional operations to improve the coverage of Census 2000.
 - In mailout/mailback areas, enumerators revisited addresses for which questionnaires were returned in NRFU reporting the housing unit as vacant or delete and which were not initially identified by the U.S. Postal Service as undeliverable as addressed.
 - In update/leave areas, enumerators revisited addresses for which a questionnaire was returned as vacant or nonexistent in NRFU, but the questionnaire was not returned as undeliverable during the update/leave operation.
 - In both mailout/mailback and update/leave areas, mail returns checked in but not data captured were rechecked and, if necessary, revisited.
- The tenth part of this strategy was unduplication, which involved reviewing and selecting person information when more than one questionnaire data set was reported for a single address. Dress Rehearsal results showed that the multiple ways in which people could respond to the census increased the possibility of more than one response being submitted for a given person or household. Automated matching technologies allowed the Census Bureau to resolve situations where more than one form was received for an address.

11. Special Populations

American Indian and Alaska Native Areas and Hawaiian Home Lands

The Census Bureau based its strategy for enumerating the populations in the American Indian and Alaska Native Areas (AIANAs) and Hawaiian home lands on building partnerships for:

• Address list development. The Census Bureau used U.S. Postal Service's Delivery Sequence Files in AlANAs and Hawaiian home lands where there were city-style addresses. In other areas, the Census enumerators used the "update/leave" method where a form is left with the respondent for return by mail. In more remote areas, the census enumerator actually delivered the

form and conducted the census interview all in one visit. Tribal governments had an opportunity to participate in the LUCA program. The Census Bureau worked with tribal officials to select the appropriate data collection methodology for each area.

- **Geographic programs.** There were many programs available to review and define geographic areas (see Appendix A for more details).
- Marketing. Census Bureau staff and tribal liaisons compiled lists of available media for paid advertising and promotion. The Census Bureau also enlisted the help of tribal liaisons and locally established "Complete Count Committees" to assist with promotional activities.
- **Field operations.** The Census Bureau worked with tribal governments to assist in all levels of field operations, including training local staff in cultural awareness, assisting in recruiting efforts, and identifying locations for census questionnaire assistance centers.
- **Data dissemination.** While most data were processed in the same way as data for rest of the nation, the Census Bureau worked with tribal governments to meet their data needs.

Puerto Rico

The Census 2000 operations in Puerto Rico were comparable to activities in the 50 states and the District of Columbia. The Census Bureau worked in partnership with the government of Puerto Rico to ensure that Census 2000 data met the federal legal requirements.

- Build partnerships at every stage of the process. The Census Bureau entered a Memorandum of Agreement with the governor of Puerto Rico which outlined mutual roles and responsibilities. In consultation with the government of Puerto Rico, census questionnaire content was developed to meet the legislative and programmatic needs of Puerto Rico. A separate advertisement and promotion campaign was conducted in Puerto Rico to build awareness of the census and boost participation. Address list development allowed Puerto Rico to participate in the LUCA program.
- **Census questionnaires.** Census questionnaires were readily available in Spanish and also in English, if requested. In Puerto Rico, only update/leave method was used to distribute questionnaires. However, questionnaires also were placed in Walk-In Questionnaire Assistance Centers and other locations identified through consultation with local partners.
- **Use of technology.** The Census Bureau made use of the same technological advances that were used in the United States. Many operations performed clerically in 1990 were automated. Data users have access to Census 2000 data products through the Internet using the American FactFinder (AFF) system. The AFF offers a separate user interface utilizing the Spanish language for Census 2000 Puerto Rico data.
- Special techniques to improve coverage. The update/leave methodology for census data collection was used for the first time in Puerto Rico. Census enumerators updated the Master Address File for Puerto Rico while delivering questionnaires. Respondents had the opportunity to complete the census questionnaires and return them by mail.

Island Areas

The Census Bureau conducted the Census 2000 operations in American Samoa, the Commonwealth of the Northern Mariana Islands, Guam, and the U.S. Virgin Islands (collectively referred to as the "Island Areas") in partnerships with the government of each area. These partnerships ensured that Census 2000 data met federal legal requirements, as well as the specific needs of each area. The Census 2000 operations in the Island Areas were built around the following:

• **Data collection.** Data collection in the Island Areas used the list/enumerate method. This decision was based on recommendations from Island Area representatives and an analysis of the various data collection methodologies. Unlike stateside list/enumerate procedures, the Census Bureau delivered Advance Census Reports before the list/enumerate operation and asked respondents to complete the form and hold it for enumerator to pick up.

- Build partnerships at every stage of the process. The Census Bureau developed and signed a Memorandum of Agreement with the governor of each Island Area that outlined mutual roles and responsibilities. In consultation with the governments of the Island Areas, census questionnaire content was developed to meet the legislative and programmatic needs of each Island Area. A separate advertisement and promotion campaign was developed for each Island Area to build awareness of the census and boost participation.
- **Census questionnaires.** Census questionnaires and other forms were readily available to respondents in convenient locations identified through consultation with local partners.
- **Use of technology.** The Census Bureau made greater use of the telephone to provide assistance to respondents with questions about Census 2000. Data users have access to Census 2000 data and products through the Internet using the American FactFinder system.

12. Telecommunications Support and Automated Data Processing

Using dedicated links and other secure lines, the Census 2000 telecommunications network linked all census offices including: Census Headquarters in Suitland, Maryland, the 520 Local Census Offices, the 12 Regional Census Offices, the 12 Regional Census Centers, the Puerto Rico Area Office, the Maryland Computer Center in Bowie, the National Processing Center in Jeffersonville, Indiana, and the three contracted Data Capture Centers (Phoenix, AZ, Pomona, CA, and Essex, MD). The Census Bureau also established communication links with planned commercial telephone centers to assist with the Telephone Questionnaire Assistance program and the coverage edit follow-up program.

The use of electronic imaging reduced the logistical and staffing requirements of handling large volumes of paper questionnaires. Some components of data capture were performed by private-sector partners. The Census Bureau used commercially available advanced hardware and software rather than limiting itself to creating in-house solutions.

The most significant features of the Data Capture System included (1) work divided among four centers, (2) full electronic imaging and processing of questionnaires, (3) automated sorting of mailed responses, (4) optical mark recognition for check-box data, (5) optical character recognition for write-in data with automated processes to resolve difficult cases, and (6) quality assurance checks.

13. Quality Assurance

To detect, correct, and minimize performance errors in critical census operations, the Census Bureau developed individual quality assurance plans for all activities that could contribute to errors in outcome, such as misprinted census forms, inaccurate maps or address lists, faulty intelligent character recognition, inadequate training of enumerators, and miskeyed entries.

14. The Census 2000 Dress Rehearsal in 1998

A good dress rehearsal is crucial to a successful census, and the key to any dress rehearsal is making it as much like the actual event as possible. The Census Bureau conducted Census 2000 Dress Rehearsal in three sites: Sacramento, California; Columbia, South Carolina along with 11 surrounding counties in north central South Carolina; and the Menominee American Indian Reservation in northeastern Wisconsin.

Since the summer of 1996, the Census Bureau worked closely with local officials and community-based organizations in each of the three sites to plan and build the various infrastructures needed to ensure a successful dress rehearsal. These joint activities included refining the geographic database, building and refining the address list, and working with community and tribal organizations to plan effective outreach and promotion efforts. Also, the Census Bureau recruited staff in all three sites to complete address list development and verification.

The dress rehearsal allowed for a thorough demonstration of the most critical procedures for Census 2000. These procedures included address list development; marketing and promotion; and data collection, processing, and tabulation. The dress rehearsal plan also demonstrated the use of statistical sampling in four major census operations: nonresponse follow-up, housing units designated as undeliverable as addressed by the U.S. Postal Service, integrated coverage measurement (ICM), and the long form survey.

15. Data Dissemination Through the Internet

The census provides a wealth of data that researchers, businesses, and government agencies are eager to use. Taking advantage of modern computer and Internet capabilities, the Census Bureau planned to make data from Census 2000 more readily available than any previous decennial census data. The Census 2000 data are tabulated using the Data Products Production (DPP) system and disseminated using the American FactFinder (AFF) system on the Internet, in addition to CD-ROMs and DVDs. The AFF provides an interactive electronic system to allow data users to access data products, documents, and online help, as well as to build custom data products.

The Census Bureau solicited the advice and recommendations of data users throughout the planning, design, and testing stages of the AFF system (initially known as the Data Access and Dissemination System (DADS)). The system is accessible to the widest possible array of users through the Internet and all available intermediaries, including the nearly 1,800 data centers and affiliates, the 1,400 Federal Depository libraries and other libraries, universities, and private organizations. It also allows users to create customized products, such as tables, charts, graphs, and maps for census geographic areas of their choice, and access metadata that provide documentation and explanatory information for data subjects and geographic areas.

16. Evaluation and Preparation for 2010

After the completion of Census 2000, the Census Bureau plans to conduct a variety of post census evaluation studies, as it has after all the previous censuses. These studies will help data users, both within and outside the Census Bureau, to assess the data and plan for the 2010 Census. The evaluation studies generally rely on demographic analysis, statistical methods, and ethnographic analyses.

GLOSSARY

100-Percent Data

Information based on a limited number of basic population and housing questions collected from both the short form and the long form for every inhabitant and housing unit in the United States.

100-Percent Edited Detail File (HEDF)

Files composed of individual records of information on people and housing units for the 100-percent census data items from the census questionnaires. Estimation is included in these files. These files are used for tabulation purposes and are not released to the public.

Accuracy and Coverage Evaluation (A.C.E.)

The Accuracy and Coverage Evaluation (A.C.E.) is a survey designed to measure the undercount/overcount of the census. The A.C.E. was designed to assess the size and characteristics of the population missed or double-counted in Census 2000, similar to the originally planned Integrated Coverage Measurement (ICM) Survey.

Advance Notice Letter/Reminder Card (ANL/RC)

These are part of the questionnaire mailing strategy. In every area except list/enumerate, the Census Bureau sends an advance notice letter to every mailout address to alert households that the census form will be sent to them soon. Reminder Card is a postcard that is sent to addresses on the decennial Master Address File (see definition below) to remind respondents to return their census questionnaires or to thank them if they already have. All addresses in mailout/mailback areas receive a postcard. The Census Bureau also mails these postcards to postal patrons in update/leave areas.

American FactFinder (AFF)

An electronic system for access and dissemination of Census Bureau data. The system is available through the Internet and offers prepackaged data products and the ability to build custom products. The system serves as the vehicle for accessing and disseminating data from Census 2000 (as well as economic censuses and the American Community Survey). The system was formerly known as the Data Access and Dissemination System (DADS).

Apportionment

Apportionment is the process of dividing up the 435 memberships, or seats, in the House of Representatives among the 50 states. The Census Bureau has a dual responsibility in this connection. It conducts the census at 10-year intervals. At the conclusion of each census, the Census Bureau uses the results for calculating the number of House memberships each state is entitled to have. The latter process is the initial use of the basic results of each census.

Be Counted Enumeration and Be Counted Form

The Be Counted enumeration procedure targets areas that are traditionally undercounted. Unaddressed census questionnaires (Be Counted forms) are placed at selected sites where people who believe they were not counted can pick them up, complete them, and mail them to the Census Bureau. The sites are in targeted areas that local governments and community groups, in conjunction with the Census Bureau, identify as traditionally undercounted.

Census 2000 Publicity Office (C2PO)

An office at the Census Bureau which developed, implemented, and coordinated an integrated marketing program for Census 2000, including paid advertising, direct mail, public relations, partnerships, and local outreach.

Census Address List Improvement Act of 1994

See Program for Address List Supplementation (PALS) below.

Census Edited File (CEF)

This file contains the 100-percent edited characteristics/records for all households and people in the census. The edits include consistency edits and imputation for items or persons where the data are insufficient. See descriptions for 100-percent data and census unedited file.

Census Information Center (CIC)

The Census Information Center Program (CIC) is the community-based component of the Census Bureau's data dissemination network. While census data are readily available on CD-ROM, the Census Bureau's Web site on the Internet, in its 12 Regional Offices, 1,400 Federal Depository Libraries, and 1,800 state and local government agencies participating in the State Data Center Program, the CICs provide access to local communities that might not have access through these traditional channels. CIC's goal is to provide efficient access to Census Bureau data and data products to organizations representing populations that have been traditionally undercounted in censuses and surveys.

Census Unedited File (CUF)

A file created by merging the control file for the decennial master address file with the decennial response file of unedited data after the primary selection algorithm has been applied. This file contains the final housing unit and person counts. It is used to generate apportionment data as well as related "raw" or unedited census data.

Computer-Assisted Personal Interview (CAPI)

A method of data collection consisting of the interviewer asking questions displayed on a laptop computer screen and entering the answers directly into the computer.

Computer-Assisted Telephone Interviewing (CATI)

A method of data collection using telephone interviews in which the questions to be asked are displayed on a computer screen and responses are entered directly into the computer.

Confidentiality

The guarantee made by law (Title 13, United States Code) to individuals who provide census information regarding nondisclosure of that information to others.

Confidentiality Edit

The name for the Census 2000 disclosure avoidance procedure.

Coverage Edit/Coverage Edit Follow-Up (CEFU)

An edit performed on the mailback census response universe. Census staff make telephone calls to resolve forms that are incomplete or have other coverage discrepancies, such as a difference between the number of people reported in that household and the number of people for whom census information was provided on the form. This edit includes the large household follow-up.

Coverage Improvement Adjustment

This phrase was included in the table outlines and the technical documentation before the review, analysis, and recommendation on whether to adjust Census 2000 data for coverage improvement was completed. As the data are not adjusted, a zero (0) will appear. This phrase does not refer to any other outreach or collection operations which were introduced to improve coverage in Census 2000.

Coverage Improvement Follow-Up (CIFU)

A procedure for the traditional census in which housing units with conflicting status information are followed up.

Data Access and Dissemination System (DADS)

The system is now known as the American FactFinder (AFF).

Data Capture Center (DCC)

A decentralized facility that checks in questionnaires returned by mail, creates images of all questionnaire pages, and converts data to computer readable format. The DCCs also perform other computer processing activities, including automated questionnaire edits, work flow management, and data storage. There is one permanent DCC, the National Processing Center in Jeffersonville, Indiana. For Census 2000, the Census Bureau set up three temporary DCCs. The temporary facilities were provided and operated by a private contractor through the Data Capture Services contract.

Data Capture System 2000 (DCS 2000)

The DCS 2000 is a data capture system that is used to capture information from census forms. For Census 2000, this system processed more than 150 million incoming forms, digitally captured and processed billions of bits of information on the forms, converted automatically the image of the form to text-based data, and edited/repaired data that the system was unable to decipher automatically.

Decennial Census

The census of population and housing, taken by the Census Bureau in years ending in 0 (zero). Article I of the Constitution requires that a census be taken every 10 years for the purpose of reapportioning the U.S. House of Representatives.

Decennial Master Address File (DMAF)

The decennial version of the Master Address File has features for controlling and tracking the long- and short-term operations and programs of the Census 2000. The DMAF contains the processing status information to support document mailouts; data capture progress control, tracking, and reporting; and field enumeration processes (notably follow-ups). The DMAF is limited to addresses that the Census Bureau has successfully linked to the TIGER® database. See Master Address File.

Decennial Response File (DRF)

Contains every response to the census from all sources. The primary selection algorithm is applied to this file to unduplicate people between multiple returns for a housing unit and to determine the housing unit record and the people to include at the housing unit. The DRF is then combined with the Decennial Master Address File to create the census unedited file (CUF).

Delivery Sequence File (DSF)

A computerized file containing all delivery point addresses serviced by the U.S. Postal Service (USPS). The USPS updates the DSF continuously as its letter carriers identify addresses for new delivery points or changes in the status of existing addresses.

Demographic Analysis (DA)

A method the Census Bureau uses to measure coverage at the national level. It differs from survey coverage estimates, such as Post-Enumeration Survey, Integrated Coverage Measurement, or Accuracy and Coverage Evaluation, in that it does not rely on case-by-case matching of census records. To produce an estimate of the total population, DA relies on administrative records to provide estimates of births, deaths, immigration, and emigration. DA provides estimates on the national level only.

Derived Measures

Census data products include various derived measures, such as medians, means, and percentages, as well as certain rates and ratios. Derived measures that round to less than 0.1 are normally indicated as 0.

Disclosure Avoidance (DA)

Statistical methods used in the tabulation of data prior to releasing data products to ensure the confidentiality of responses.

Dual-System Estimation (DSE)

The estimation methodology used for the Accuracy and Coverage Evaluation (A.C.E.). This operation uses a geographic sample of block clusters to find people missed by the census or A.C.E. and any errors from the census. The information is then processed using computer matching, clerical matching, and field follow-up to resolve discrepancies.

Family

A group of two or more people who reside together and who are related by birth, marriage, or adoption.

Geocoding

A code assigned to identify a geographic entity; to assign an address (such as housing unit, business, industry, farm) to the full set of geographic code(s) applicable to the location of that address on the surface of Earth.

Group Quarters

A facility where people live that is not a typical household-type living arrangement. The Census Bureau classifies all individuals not living in households as living in group quarters. There are two types of group quarters institutional (for example, correctional facilities, nursing homes, and mental hospitals) and noninstitutional (for example, college dormitories, military bases and ships, hotels, motels, rooming houses, group homes, missions, shelters, and flophouses).

Heterogeneity

Heterogeneity occurs when blocks of housing units assigned to sampling strata or groupings are not similar in terms of the likelihood of being included or missed by the census. Heterogeneity creates difficulty for the small area estimation process because the correction factor gets applied to all people with the specified characteristic in that sampling poststratum, even through some of them do not actually have the coverage characteristics.

Homogeneity

The assumption of homogeneity expects that all people in a particular sampling stratum or grouping will be very much alike in terms of their likelihood of being included or missed by the census. The grouping of people in a particular stratum is called poststratum, such as all White, non-Hispanic male renters ages 18-22 in a rural area. A lack of homogeneity in a particular sample block is not an error, but it does create difficulty for the small area estimation process. This happens because the correction factor gets applied to all people with the specified characteristic in that poststratum, even though some of them do not exhibit the same coverage characteristics.

Household

Household refers to all of the people who occupy a housing unit.

Housing Unit

A housing unit is a house, an apartment, a mobile home or trailer, a group of rooms, or a single room occupied as a separate living quarters, or if vacant, intended for occupancy as a separate living quarters. Separate living quarters are those in which the occupants live separately from any other individuals in the building and which have direct access from outside the building or through a common hall. For vacant units, the criteria of separateness and direct access are applied to the intended occupants whenever possible.

Imputation

When information is missing or inconsistent, the Census Bureau uses a method called imputation to assign values. Imputation relies on the statistical principle of "homogeneity," or the tendency of households within a small geographic area to be similar in most characteristics. For example, the value of "rented" is likely to be imputed for a housing unit not reporting on owner/renter status in a neighborhood with multiunits or apartments where other respondents reported "rented" on the census questionnaire. In past censuses, when the occupancy status or the number of residents was not known for a housing unit, this information was imputed.

Internet Questionnaire Assistance (IQA) An operation which allows respondents to use the Census Bureau's Internet site to (1) ask questions and receive answers about the census form, job opportunities, or the purpose of the census and (2) provide responses to the short form.

Interpolation Interpolation frequently is used in calculating medians or quartiles based on interval data and in approximating standard errors from tables. Linear interpolation is used to estimate values of a function between two known values. Pareto interpolation is an alternative to linear interpolation. In Pareto interpolation, the median is derived by interpolating between the logarithms of the upper and lower income limits of the median category. It is used by the Census Bureau in calculating median income within intervals wider than \$2,500.

List/Enumerate

A method of data collection in which temporary field staff, called enumerators, list each residential address, spot the location of each on a census map, and interview the residents of the household during a single visit. This completes the census address list for these areas and provides the information needed to update the TIGER® database and Master Address File (see definitions below).

Local Update of Census Addresses (LUCA)

A Census 2000 program, established in response to requirements of P. L. 103-430. It provided an opportunity for state, local, and tribal governments to review and update individual address information in the Master Address File and associated geographic information in the TIGER® database before using the addresses for questionnaire delivery. This improved the completeness and accuracy of both computer files and the census.

Long Form

The decennial census questionnaire, sent to approximately one in six households, contains all questions on the short form, as well as additional detailed questions relating to the social, economic, and housing characteristics of each individual and household. Information derived from the long form is referred to as sample data and is tabulated for geographic entities as small as the block group level.

Mailout/Mailback (MO/MB)

A method of data collection in which the U.S. Postal Service delivers addressed questionnaires to residents who are asked to complete and mail back the questionnaire to the appropriate Census Bureau office. This method is used for more than 80 percent of all households (usually with city-style addresses).

Master Address File (MAF)

A computer file based on a combination of the addresses in the 1990 census address file and current versions, supplemented by address information provided by state, local, and tribal governments. The MAF is continually updated to provide a basis for creating the Census 2000 address list, the address list for the American Community Survey, and the address list for the Census Bureau's other demographic surveys.

Metadata

Information about the content, quality, condition, and other characteristics of data.

Microdata

Nonaggregated data about the units sampled. For surveys of individuals, microdata contain records for each individual interviewed; for surveys of organizations, the microdata contain records for each organization.

Nongovernment Organization

The partnerships developed during Census 2000 planning include national and local organizations and community groups that are not governmental entities.

Nonresponse Follow-up

A census follow-up operation in which temporary field staff, known as enumerators, visit addresses from which no response was received.

Nonsampling Error

Errors that occur during the measuring or data collection process. Nonsampling errors can be the most serious types of errors because they yield biased results when most of the errors distort the results in the same direction. Unfortunately, the full extent of nonsampling error is unknown. Decennial censuses traditionally have experienced nonsampling errors, most notably undercount, resulting from people being missed in the enumeration processes.

Optical Character Recognition (OCR)

Technology that uses an optical scanner and computer software to "read" human handwriting.

Optical Mark Recognition (OMR)

Technology that uses an optical scanner and computer software to scan a page, recognize the presence of marks in predesignated areas, and assign a value to the mark depending on its specific location and intensity on a page.

Poststratum

Information about the current occupants of each housing unit in the Accuracy and Coverage Evaluation (A.C.E.) survey found during the A.C.E. interview is used to form groupings called "poststrata." This information, including the age of respondent, current owner/renter status, etc., is used to form homogeneous groupings and improve the estimation process. By contrast, the initial A.C.E. strata are formed using aggregate information about each block as of the 1990 census.

Primary Selection Algorithm (PSA)

Computer program applied to the decennial response file (DRF) to eliminate duplicate responses and to determine the housing unit record and the people to include at the housing unit. After this procedure, the DRF is merged with the Decennial Master Address File to create the census unedited file.

Program for Address List Supplementation (PALS)

A program providing all governmental units and regional and metropolitan agencies the opportunity to submit lists of individual addresses for their community to the Census Bureau for use in building the MAF. Ongoing submissions and feedback between the Census Bureau and local governments on this program, enabled by the Census Address List Improvement Act of 1994 (P.L. 103-430) help ensure the completeness and accuracy of the Master Address File and the TIGER® database.

Public Law (P.L.) 94-171

Public Law (P.L.) 94-171, enacted in 1975, directs the Census Bureau to make special preparations to provide redistricting data needed by the 50 states. Within a year following Census Day, the Census Bureau must send the data agreed upon to redraw districts for the state legislature to each state's governor and majority and minority legislative leaders.

To meet this legal requirement, the Census Bureau set up a voluntary program that enables participating states to receive data for voting districts (e.g., election precincts, wards, state house, and senate districts) in addition to standard census geographic areas, such as counties, cities, census tracts, and blocks.

Public Law (P.L.) 103-430

Public Law (P.L.) 103-430, enacted in 1994, amends Title 13, United States Code, to allow designated local and tribal officials access to the address information in the Master Address File to verify its accuracy and completeness. This law also requires the U.S. Postal Service to provide its address information to the Census Bureau to improve the Master Address File.

Public Law (P.L.) 105-119

Public Law (P.L.) 105-119, enacted in 1997, directs the Census Bureau to make publicly available a second version of Census 2000 data that does not include the corrections for overcounts and undercounts measured in the Accuracy and Coverage Evaluation (A.C.E.). The format, timing, geographic levels, and price of the P.L. 94-171 and these data are identical.

Public Use Microdata Area (PUMA)

An area that defines the extent of territory for which the Census Bureau tabulates public use microdata sample (PUMS) data.

Public Use Microdata Sample (PUMS)

Hierarchical files containing small samples (5% and 1%) of individual records from the census long form showing characteristics of the housing units and people included on those forms.

Quality Assurance (QA)

Quality assurance represents a broad philosophy and specific procedures that are designed to build quality into the system, constantly improve the system, and integrate responsibility for quality with production.

Questionnaire Mailing Strategy

For Census 2000, an advance notice letter, a questionnaire, and a reminder/thank you postcard were sent to every mailout address.

Reapportionment

The redistribution of seats in the U.S. House of Representatives among several states on the basis of the most recent decennial census as required by Article 1, Section 2 of the Constitution. See apportionment and redistricting.

Redistricting

The process of revising the geographic boundaries of areas from which people elect representatives to the U.S. Congress, a state legislature, a county or city council, a school board, and the like to meet the legal requirement that such areas be as equal in population as possible following a census. See apportionment and reapportionment.

Sample Census Edited File (SCEF)

A file containing 100-percent and sample characteristics for housing units and people in the long form sample. Processing for the SCEF includes merging the results of industry and occupation coding and place of work and migration coding, coding several other items, and weighting the long forms.

Sample Edited Detail File (SEDF)

A file containing 100-percent and sample characteristics for housing units and people in the long form sample. The file is used for tabulation purposes only and is not released to the public.

Sampling Error

Errors that occur because only a part of the population is being contacted directly. With any sample, differences are likely to exist between the characteristics of the sampled population and the larger group from which the sample was chosen. However, sampling error, unlike nonsampling error, is readily measured.

Sampling Stratum

A sampling stratum, as used in the A.C.E., is a grouping or classification that has a similar set of characteristics, based on the 1990 census. For example, one might define a stratum as all blocks in large central cities with a 1990 census population that was 30 percent or more Black renters.

Scanner

Equipment used to capture images from documents for the purpose of entering the information into an electronic format. For Census 2000, scanners replaced some keying operations.

Seasonal/Recreational/Occasional Use

A housing unit held for occupancy only during limited portions of the year, such as a beach cottage, ski cabin, or time-share condominium.

Separate Living Quarters

Those living quarters in which the occupants live separately from any other individual in the building and which have direct access from outside the building or through a common hall. For vacant units, the criteria of separateness and direct access are applied to the intended occupants whenever possible.

Service-Based Enumeration (SBE)

An operation designed to enumerate people at facilities where they might receive services, such as shelters, soup kitchens, healthcare facilities, and other selected locations. This operation targets the types of services that primarily serve people who have no usual residence.

Service Locations

Locations where clients are enumerated during the service-based enumeration operation, such as emergency or transitional shelters, soup kitchens, regularly scheduled mobile food vans, and targeted nonsheltered outdoor locations.

Short Form

The decennial census questionnaire, sent to approximately 5 of 6 households, that contains population questions related to household relationship, age, sex, relationship, race, Hispanic origin, and tenure (i.e., whether home is owned or rented). The questions contained on the short form also are asked, along with additional questions, on the long form.

Simplified Enumerator Questionnaire (SEQ)

A questionnaire that enumerators use for transient, or T-night, enumeration and when conducting the nonresponse follow-up after the decennial census.

Soup Kitchens

Includes soup kitchens, food lines, and programs distributing prepared breakfasts, lunches, or dinners. These programs may be organized as food service lines, bag or box lunches, or tables where people are seated, then served by program personnel. These programs may or may not have a place for clients to sit and eat the meal. These are service locations.

Special Place

An institution that includes facilities where people live or stay other than the usual house, apartment, or mobile home. Examples are colleges and universities, nursing homes, hospitals, and prisons. Often the facilities that house people are group quarters, but they may include standard houses or apartments as well.

Special Place Facility Questionnaire (SPFQ)

A questionnaire used to interview an official at a special place for the purpose of collecting/updating address information for the special place and any associated group quarters and housing units, determining the type of special place/group quarters, and collecting additional administrative information about each group quarters at the special place.

State Data Center (SDC)

A state agency or university facility identified by the governor of each state and state equivalent to participate in the Census Bureau's cooperative network for the dissemination of census data. SDCs also provide demographic data to local agencies participating in the Census Bureau's statistical areas programs and assist the Census Bureau in the delineation and identification of statistical areas.

Summary File (SF)

A series of census summary tabulations of 100-percent and sample population and housing data available for public use on CD-ROM and the Internet. In 1990, these files were available on computer tapes and, as a result, were known as summary tape files (STF).

Summary Table

A collection of one or more data elements that are classified into some logical structure either as dimensions or data points.

Tabulation Block

A physical block that does not have any legal or statistical boundaries passing through it; or each portion of a physical block after the Census Bureau recognizes any legal or statistical boundaries that pass through it.

Targeted Nonsheltered Outdoor Location (TNSOL)

A geographically identifiable outdoor location open to the elements where there is evidence that people might be living without paying and who also do not usually receive services at soup kitchens, shelters, and mobile food vans. These sites must have a specific location description that allows a census enumeration team to physically locate the site and excludes pay-for-use campgrounds, drop-in centers, post offices, hospital emergency rooms, and commercial sites (including all-night theaters and all-night diners).

Telephone Questionnaire Assistance (TQA)

A toll-free service that was provided by a commercial phone center to answer questions about Census 2000 and the Census 2000 questionnaire and to take interviews from people who prefer to be interviewed over the telephone.

Thematic Map

A map that reveals the geographic patterns in statistical data.

Title 13 (United States Code)

The law under which the Census Bureau operates and that guarantees the confidentiality of census information and establishes penalties for disclosing this information.

Topologically Integrated Geographic Encoding and Referencing (TIGER®)

A computer database that contains a digital representation of all census-required map features (streets, roads, rivers, railroads, lakes, and so forth), the related attributes for each (street names, address ranges, etc.), and the geographic identification codes for all entities used by the Census Bureau to tabulate data for the United States, Puerto Rico, and the Island Areas. The TIGER® database records the interrelationships among these features, attributes, and geographic codes and provides a resource for the production of maps, entity headers for data tabulations, and automated assignment of addresses to a geographic location in a process known as "geocoding."

Transient Night (T-Night)/T-Night Enumeration (TNE)

A method of enumeration in which Census Bureau staff enumerate people at transient locations, such as campgrounds at race tracks, recreational vehicle campgrounds or parks, commercial or public campgrounds, fairs and carnivals, and marinas. Enumerators conduct a personal interview using Simplified Enumerator Questionnaire. No vacant units are generated by this operation.

Type of Enumeration Area (TEA)

A classification identifying how the Census Bureau takes the decennial census of a geographic area. Examples of TEAs include (1) the area inside the "blue line" - this is the mailout/mailback and urban update/leave operations area, (2) address listing areas, (3) list/enumerate areas, and (4) remote areas of Alaska.

Urban Update/Leave (UU/L)

Update/leave procedures are used in targeted urban areas where mail delivery may be a problem, such as an apartment building where the mail carrier may leave the forms in a common area. Enumerators deliver census questionnaires for residents to complete and mail back, update the address register, and update the census maps.

Usual Home Elsewhere (UHE)

A housing unit that is temporarily occupied by a person(s) who has a usual home elsewhere.

Usual Residence

The living quarters where a person spends more nights during a year than any other place.

Voting District (VTD)

Any of a variety of areas, such as election districts, precincts, legislative districts, or wards, established by states and local governments for voting purposes.

Whole Household Usual Home Elsewhere (WHUHE)

See Usual Home Elsewhere.



U.S. Department of Commerce • Bureau of the Census



| easy, and your answers help your community go | for all the people at this address. It is quick and are protected by law. Complete the Census and et what it needs — today and in the future! |
|---|--|
| Start Here Please use a black or blue pen. 1. How many people were living or staying in this house, apartment, or mobile home on April 1, 2000? Number of people INCLUDE in this number: • foster children, roomers, or housemates • people staying here on April 1, 2000 who have no other permanent place to stay • people living here most of the time while working, even if they have another place to live DO NOT INCLUDE in this number: • college students living away while attending college | 4. What is Person 1's telephone number? We may call this person if we don't understand an answer. Area Code + Number |
| people in a correctional facility, nursing home, or mental hospital on April 1, 2000 Armed Forces personnel living somewhere else people who live or stay at another place most of the time | Month Day Year of birth |
| 2. Is this house, apartment, or mobile home — Mark \(\) ONE box. Owned by you or someone in this household with a mortgage or loan? Owned by you or someone in this household free and clear (without a mortgage or loan)? Rented for cash rent? | 7. Is Person 1 Spanish/Hispanic/Latino? Mark the "No" box if not Spanish/Hispanic/Latino. No, not Spanish/Hispanic/Latino Yes, Puerto Rican Yes, Mexican, Mexican Am., Chicano Yes, Cuban Yes, other Spanish/Hispanic/Latino — Print group. |
| 3. Please answer the following questions for each person living in this house, apartment, or mobile home. Start with the name of one of the people living here who owns, is buying, or rents this house, apartment, or mobile home. If there is no such person, start with any adult living or staying here. We will refer to this person as Person 1. | 8. What is Person 1's race? Mark ☒ one or more races to indicate what this person considers himself/herself to be. ☐ White ☐ Black, African Am., or Negro ☐ American Indian or Alaska Native — Print name of enrolled or principal tribe. ☐ |
| What is this person's name? Print name below. Last Name | Asian Indian Japanese Native Hawaiian Chinese Korean Guamanian or Chamorro Filipino Vietnamese Samoan |
| | Other Asian — Print race. Other Pacific Islander — Print race. Other Pacific Islander — Print race. |
| | Some other race — Print race. |
| OMB No. 0607-0856: Approval Expires 12/31/2000 | → If more people live here, continue with Person 2. |

Questionnaire D-1

| | Person 2 | Person 3 Census information helps your community get financial assistance for roads, hospitals, schools, and more. |
|----|---|--|
| 1. | What is Person 2's name? Print name below. Last Name | 1. What is Person 3's name? Print name below. Last Name |
| | | |
| | First Name MI | First Name MI |
| 2 | How is this person related to Person 1? Mark X ONE box. | 2. How is this person related to Person 1? Mark ONE box. |
| | Husband/wife | Husband/wife If NOT RELATED to Person 1: Natural-born son/daughter Roomer, boarder Adopted son/daughter Housemate, roommate Stepson/stepdaughter Unmarried partner Brother/sister Foster child Father/mother Other nonrelative Grandchild Parent-in-law Son-in-law/daughter-in-law Other relative — Print exact relationship. |
| 3. | What is this person's sex? Mark X ONE box. | 3. What is this person's sex? Mark 🗷 ONE box. |
| 4 | ✓ Male✓ FemaleWhat is this person's age and what is this person's date | Male FemaleWhat is this person's age and what is this person's date |
| Τ. | of birth? Print numbers in boxes. Age on April 1, 2000 Month Day Year of birth | of birth? Print numbers in boxes. Age on April 1, 2000 Month Day Year of birth |
| | | |
| | | |
| _ | NOTE: Please answer ROTH Questions 5 and 6 | → NOTE: Please answer ROTH Questions 5 and 6 |
| - | NOTE: Please answer BOTH Questions 5 and 6. Is this person Spanish / Hispanic / Latino? Mark the | → NOTE: Please answer BOTH Questions 5 and 6. 5. Is this person Spanish / Hispanic / Latino? Mark 🔀 the |
| - | | _ |
| - | Is this person Spanish/Hispanic/Latino? Mark the "No" box if not Spanish/Hispanic/Latino. No, not Spanish/Hispanic/Latino Yes, Puerto Rican Yes, Mexican, Mexican Am., Chicano Yes, Cuban | 5. Is this person Spanish / Hispanic / Latino? Mark "No" box if not Spanish / Hispanic / Latino. No, not Spanish / Hispanic / Latino Yes, Puerto Rican Yes, Mexican, Mexican Am., Chicano Yes, Cuban |
| 5. | Is this person Spanish / Hispanic / Latino? Mark the "No" box if not Spanish / Hispanic / Latino Yes, Puerto Rican Yes, Mexican, Mexican Am., Chicano Yes, Cuban Yes, other Spanish / Hispanic / Latino Print group. What is this person's race? Mark one or more races to indicate what this person considers himself/herself to be. White Black, African Am., or Negro American Indian or Alaska Native — Print name of enrolled or principal tribe. | 5. Is this person Spanish / Hispanic / Latino? Mark the "No" box if not Spanish / Hispanic / Latino. No, not Spanish / Hispanic / Latino Yes, Puerto Rican Yes, Mexican, Mexican Am., Chicano Yes, Cuban Yes, other Spanish / Hispanic / Latino — Print group. Hispanic / Latino — Print group. Ohnamos of the spanish / Hispanic / Latino — Print group. What is this person's race? Mark one or more races to indicate what this person considers himself/herself to be. White Black, African Am., or Negro American Indian or Alaska Native — Print name of enrolled or principal tribe. |
| 5. | Is this person Spanish / Hispanic / Latino? Mark the "No" box if not Spanish / Hispanic / Latino Yes, Puerto Rican Yes, Mexican, Mexican Am., Chicano Yes, Cuban Yes, other Spanish / Hispanic / Latino Print group. What is this person's race? Mark one or more races to indicate what this person considers himself/herself to be. White Black, African Am., or Negro American Indian or Alaska Native — Print name of enrolled or principal tribe. | 5. Is this person Spanish / Hispanic / Latino? Mark the "No" box if not Spanish / Hispanic / Latino. No, not Spanish / Hispanic / Latino Yes, Puerto Rican Yes, Mexican, Mexican Am., Chicano Yes, Cuban Yes, other Spanish / Hispanic / Latino — Print group. 6. What is this person's race? Mark one or more races to indicate what this person considers himself/herself to be. White Black, African Am., or Negro American Indian or Alaska Native — Print name of enrolled or principal tribe. |
| 5. | Is this person Spanish / Hispanic / Latino? Mark the "No" box if not Spanish / Hispanic / Latino Yes, Puerto Rican Yes, Mexican, Mexican Am., Chicano Yes, Cuban Yes, other Spanish / Hispanic / Latino Print group. What is this person's race? Mark one or more races to indicate what this person considers himself / herself to be. White Black, African Am., or Negro American Indian or Alaska Native — Print name of enrolled or principal tribe. Asian Indian Japanese Native Hawaiian Ghinese Korean Guamanian or Chamorro Samoan | 5. Is this person Spanish / Hispanic / Latino? Mark he "No" box if not Spanish / Hispanic / Latino. No, not Spanish / Hispanic / Latino Yes, Puerto Rican Yes, Mexican, Mexican Am., Chicano Yes, Cuban Yes, other Spanish / Hispanic / Latino — Print group. 6. What is this person's race? Mark one or more races to indicate what this person considers himself/herself to be. White Black, African Am., or Negro American Indian or Alaska Native — Print name of enrolled or principal tribe. Asian Indian Japanese Native Hawaiian Chinese Korean Guamanian or Chamorro Filipino Vietnamese Samoan |
| 5. | Is this person Spanish / Hispanic / Latino? Mark the "No" box if not Spanish / Hispanic / Latino Yes, Puerto Rican Yes, Mexican, Mexican Am., Chicano Yes, Cuban Yes, other Spanish / Hispanic / Latino Print group. What is this person's race? Mark one or more races to indicate what this person considers himself / herself to be. White Black, African Am., or Negro American Indian or Alaska Native — Print name of enrolled or principal tribe. Asian Indian Japanese Native Hawaiian Ghinese Korean Guamanian or Chamorro Samoan | 5. Is this person Spanish / Hispanic / Latino? Mark he "No" box if not Spanish / Hispanic / Latino. No, not Spanish / Hispanic / Latino Yes, Puerto Rican Yes, Mexican, Mexican Am., Chicano Yes, Cuban Yes, other Spanish / Hispanic / Latino — Print group. 6. What is this person's race? Mark one or more races to indicate what this person considers himself/herself to be. White Black, African Am., or Negro American Indian or Alaska Native — Print name of enrolled or principal tribe. Asian Indian Japanese Native Hawaiian Chinese Korean Guamanian or Chamorro Filipino Vietnamese Samoan |
| 5. | Is this person Spanish / Hispanic / Latino? Mark | 5. Is this person Spanish / Hispanic / Latino? Mark he "No" box if not Spanish / Hispanic / Latino. No, not Spanish / Hispanic / Latino Yes, Puerto Rican Yes, Mexican, Mexican Am., Chicano Yes, Cuban Yes, other Spanish / Hispanic / Latino — Print group. Hispanic / Latino Ailan or more races to indicate what this person considers himself/herself to be. Hispanic / Latino Ailan or more races to indicate what this person considers himself/herself to be. Hispanic / Latino Ailan or more races to indicate what this person considers himself/herself to be. Hispanic / Latino Ailan or more races to indicate what this person considers himself/herself to be. Hispanic / Latino Ailan or more races to indicate what this person considers himself/herself to be. Hispanic / Latino Ailan or more races to indicate what this person considers himself/herself to be. Hispanic / Latino Ailan or more races to indicate what this person considers himself/herself to be. Hispanic / Latino Ailan or more races to indicate what this person considers himself/herself to be. Hispanic / Latino Ailan or more races to indicate what this person considers himself/herself to be. Hispanic / Latino Ailan or more races to indicate what this person considers himself/herself to be. Hispanic / Latino Ailan or more races to indicate what this person considers himself/herself to be. Hispanic / Latino Ailan or more races to indicate what this person considers himself/herself to be. Hispanic / Latino Ailan or more races to indicate what this person considers himself/herself to be. Hispanic / Latino Ailan or more races to indicate what this person considers himself/herself to be. Hispan |

D-2 Questionnaire

| 1. | Person 4 Information about children helps your community plan for child care, education, and recreation. What is Person 4's name? Print name below. Last Name | 1. | Person 5 Knowing about age, race, and sex helps your community better meet the needs of everyone. What is Person 5's name? Print name below. Last Name MI First Name MI |
|----|---|----------|---|
| 2. | How is this person related to Person 1? Mark ONE box. Husband/wife | 2. | How is this person related to Person 1? Mark ONE box. Husband/wife |
| 3. | What is this person's sex? Mark 🗵 ONE box. | 3. | What is this person's sex? Mark 🗷 ONE box. |
| 4. | Male Female What is this person's age and what is this person's date of birth? Print numbers in boxes. Age on April 1, 2000 Month Day Year of birth | 4. | Male Female What is this person's age and what is this person's date of birth? Print numbers in boxes. Age on April 1, 2000 Month Day Year of birth |
| | NOTE: Please answer BOTH Questions 5 and 6. | _ | NOTE: Please answer BOTH Questions 5 and 6. |
| 5. | Is this person Spanish / Hispanic / Latino? Mark "No" box if not Spanish / Hispanic / Latino. No, not Spanish / Hispanic / Latino Yes, Puerto Rican Yes, Mexican, Mexican Am., Chicano Yes, Cuban Yes, other Spanish / Hispanic / Latino — Print group. | 5. | Is this person Spanish/Hispanic/Latino? Mark "No" box if not Spanish/Hispanic/Latino. No, not Spanish/Hispanic/Latino |
| 6. | What is this person's race? Mark ☒ one or more races to indicate what this person considers himself/herself to be. White Black, African Am., or Negro American Indian or Alaska Native — Print name of enrolled or principal tribe. ▼ Asian Indian | 6. | What is this person's race? Mark one or more races to indicate what this person considers himself/herself to be. White Black, African Am., or Negro American Indian or Alaska Native — Print name of enrolled or principal tribe. Asian Indian Asian Indian Japanese Native Hawaiian Chinese Korean Guamanian or Chamorro Filipino Vietnamese Other Asian — Print race. Other Pacific Islander — Print race. Some other race — Print race. Other Asian — Print race. Some other race — Print race. Other Asian — Print race. Some other race — Print race. Other Pacific Islander |
| | | _ | |
| → | If more people live here, continue with Person 5. | → | If more people live here, continue with Person 6. |
| | | | 1042 |

Questionnaire D-3

| | Person 6 Your answers help your community plan for the future. |
|----------------|--|
| 1. | What is Person 6's name? Print name below. Last Name |
| | |
| | First Name MI |
| | |
| 2. | How is this person related to Person 1? Mark ☑ ONE box. ☐ Husband/wife ☐ If NOT RELATED to Person 1: ☐ Natural-born son/daughter ☐ Roomer, boarder ☐ Adopted son/daughter ☐ Housemate, roommate ☐ Stepson/stepdaughter ☐ Unmarried partner ☐ Brother/sister ☐ Foster child ☐ Father/mother ☐ Other nonrelative ☐ Grandchild ☐ Parent-in-law ☐ Son-in-law/daughter-in-law |
| | Other relative — Print |
| 3. | what is this person's sex? Mark 🗷 ONE box. |
| ٥. | ☐ Male ☐ Female |
| 4. | What is this person's age and what is this person's date of birth? Age on April 1, 2000 Month Day Year of birth |
| → 5. | NOTE: Please answer BOTH Questions 5 and 6. Is this person Spanish/Hispanic/Latino? Mark the "No" box if not Spanish/Hispanic/Latino. No, not Spanish/Hispanic/Latino Yes, Puerto Rican Yes, Mexican, Mexican Am., Chicano Yes, Cuban Yes, other Spanish/Hispanic/Latino — Print group. |
| | |
| 6. | What is this person's race? Mark ✓ one or more races to indicate what this person considers himself/herself to be. White Black, African Am., or Negro American Indian or Alaska Native — Print name of enrolled or principal tribe. ▼ |
| | |
| | Asian Indian ☐ Japanese ☐ Native Hawaiian ☐ Chinese ☐ Korean ☐ Guamanian or Chamorro ☐ Filipino ☐ Vietnamese ☐ Samoan ☐ Other Asian — Print race. ☐ ☐ Other Pacific Islander — Print race. ☐ |
| | |
| | ☐ Some other race — Print race. ✓ |
| | |
| → | If more people live here, list their names on the |

Please turn to go to last page.

Form D-1

| If you didn't have room to list everyone who lives in this house or apartment, please list the others below. You may be contacted by the Census Bureau for the same information about these people. | average household, this form will take about 10 minutes to complete, including the time for reviewing the instructions and answers. Comments about the estimate should be directed to the Associate Director for Finance and Administration, Attn: Paperwork Reduction Project |
|---|---|
| Person 7 — Last Name | 0607-0856, Room 3104, Federal Building 3, |
| | Bureau of the Census, Washington, DC 20233. |
| First Name MI | Respondents are not required to respond to any information collection unless it displays a valid |
| | approval number from the Office of Management and Budget. |
| Person 8 — Last Name | |
| | |
| First Name MI | Thank you for |
| | completing your official |
| | U.S. Census 2000 form. |
| Person 9 — Last Name | 0.3. Celisus 2000 Iolili. |
| | |
| First Name MI | |
| | |
| | |
| Person 10 — Last Name | |
| | |
| | |
| First Name MI | |
| | |
| First Name MI Person 11 — Last Name | |
| First Name MI Person 11 — Last Name | |
| First Name MI Person 11 — Last Name | |
| First Name MI Person 11 — Last Name | |
| First Name MI Person 11 — Last Name | |
| First Name MI Person 11 — Last Name | |
| First Name MI Person 11 — Last Name | |
| First Name MI Person 11 — Last Name MI First Name MI Person 12 — Last Name MI | FOR OFFICE USE ONLY |
| First Name MI Person 11 — Last Name | FOR OFFICE USE ONLY A. JIC1 B. JIC2 C. JIC3 D. JIC4 |

Questionnaire D-5



If you need help completing this form, call 1-800-471-9424 between 8:00 a.m. and 9:00 p.m., 7 days a week. The telephone call is free.

TDD — Telephone display device for the hearing impaired. Call 1-800-582-8330 between 8:00 a.m. and 9:00 p.m., 7 days a week. The telephone call is free.

¿NECESITA AYUDA? Si usted necesita ayuda para completar este cuestionario llame al 1-800-471-8642 entre las 8:00 a.m. y las 9:00 p.m., 7 días a la semana. La llamada telefónica es gratis.

1041

D-6 Questionnaire

Appendix E. Data Products and User Assistance

| | Page |
|--|------|
| Census 2000 Data Products | E-1 |
| Census 2000 Maps and Geographic Products | E-3 |
| Reference Materials | E-4 |
| Sources of Assistance | E-4 |

CENSUS 2000 DATA PRODUCTS

The decennial census yields a wealth of data, which have virtually unlimited applications. A comprehensive data program offers census information on the Internet, in electronic media (CD-ROM/DVD), and in print. A complete list of Census 2000 data products, with their release status, is available at http://www.census.gov/population/www/censusdata/c2kproducts.html.

Detailed results of Census 2000 are contained in a series of five summary files. These are available on the Internet and on CD-ROM or DVD. In addition, three series of reports derived from these files are available in print and in Portable Document Format (PDF) on the Internet.

Internet and CD-ROM/DVD Products

Census 2000 data are available at several locations on the Census Bureau's Web site. The Census 2000 Gateway page provides links to Census 2000 data, information, and reference materials. It is accessed from the Census Bureau's home page (www.census.gov) or at http://www.census.gov/main/www/cen2000.html. Links from the Gateway page include American FactFinder®; State and County QuickFacts; other prepared Census 2000 tables, including rankings and comparisons; reference materials; user updates; and Census in the Schools.

American Factfinder (factfinder.census.gov) is the most comprehensive source of Census 2000 data, providing all summary file tables for all levels of census geography. Quick tables (single geography tables) and geographic comparison tables (data for more than one geographic area) are also available on American FactFinder.

Most Census 2000 tabulations are also available on CD-ROM and/or DVD. Software is included on the DVDs and most CDs. These may be ordered by phone through the Census Bureau's Customer Services Center on 301-763-4636, or via e-commerce by selecting Catalog from the Census Bureau's home page. For more information on the products and ordering options, access the Census Catalog's product order form at https://catalog.mso.census.gov.

Census 2000 Redistricting Data (Public Law 94-171) Summary File. The first Census 2000 data files released provide the data required for local redistricting. The data include tabulations of 63 race categories, cross-tabulated by Hispanic or Latino and not Hispanic or Latino for the total population and the population 18 years old and over. These tabulations are presented for areas as small as blocks, census tracts, and voting districts. They are available through the Internet (American FactFinder) and as a CD-ROM series (state files). In American FactFinder (factfinder.census.gov), all redistricting data tables are available by selecting Data Sets on the FactFinder main page. FactFinder also has one quick table and one geographic comparison table based on this file.

Summary File 1 (SF 1). This file presents counts and basic cross-tabulations of information collected from all people and housing units. This information includes age, sex, race, Hispanic or Latino origin, household relationship, and whether the residence is owned or rented. Data are available down to the block level for many tabulations, but only to the census-tract level for others. Summaries are included for other geographic areas, such as ZIP Code® Tabulation Areas

(ZCTAs[™]) and Congressional Districts (106th Congress). There are individual state files and two national files in this series. The final national file provides the first available urban and rural data. The complete Summary File 1 is available on the Internet (American FactFinder) and on CD-ROM/DVD.

Additional tables derived from this summary file are also available on the Census Bureau's Internet site. These can be located through the Census 2000 Gateway page at http://www.census.gov/main/www/cen2000.html. Related products include a demographic profile that provides a snapshot of the geographic area, quick tables, geographic comparison tables, and two printed report series, Summary Population and Housing Characteristics (PHC-1) and Population and Housing Unit Counts (PHC-3).

Summary File 2 (SF 2). This file presents data similar to the information included in Summary File 1, but the tables in this file are iterated for a selected list of race and Hispanic or Latino categories and for American Indian and Alaska Native tribes. These data are shown down to the census tract level for up to 250 race and ethnic categories that meet a specified minimum population size threshold of 100 in a geographic area. The complete SF 2 is available on the Internet (American FactFinder) and on CD-ROM/DVD. American FactFinder also offers various quick tables and geographic comparison tables derived from SF 2.

Summary File 3 (SF 3). This file is the first release of the information collected on a sample basis. It includes data on income, educational attainment, poverty status, home value, and population totals for foreign born and ancestry groups. Data are provided down to the block group level for many tabulations but only to the census tract level for others. SF 3 also includes data by ZCTAs and Congressional Districts (106th Congress).

Data for each state and a national file are available on the American Factfinder and on CD-ROM/DVD. Related products include a three-page demographic profile available on the Internet, various quick tables and geographic comparison tables available through American Factfinder, and a printed report series, Summary Social, Economic, and Housing Characteristics (PHC-2).

Summary File 4 (SF 4). This file includes tabulations of the population and housing data collected from a sample of the population. Just as in Summary File 2, the tables in SF 4 are iterated for a selected list of race and Hispanic or Latino origin groups and for American Indian and Alaska Native tribes. Tables are also iterated for 86 ancestry groups. The file is available on the Internet (American FactFinder) and on CD-ROM/DVD. American FactFinder also offers various quick tables and geographic comparison tables derived from Summary File 4.

Microdata. Microdata products allow users to prepare their own customized tabulations and cross tabulations of most population and housing subjects, using specially prepared microdata files. These files are the actual responses to census questionnaires, but with names or addresses removed and the geography sufficiently broad to protect confidentiality. Microdata are available on CD-ROM/DVD and may be available for query via the Internet.

Public Use Microdata Sample (PUMS) Files. There are two PUMS files: a 1-percent sample for developing tabulations for metropolitan areas and a 5-percent sample that provides tabulations for state and substate areas. Both files are available on CD-ROM/DVD.

Advanced Query Function. Tabulations can be prepared online using the full database of individual responses, subject to restrictions and filters required to protect the confidentiality of individual responses. The Internet availability of this function is subject to policy decisions on access and confidentiality.

Printed Reports and Profiles

There are three series of printed reports with one report per state and a national summary volume. These reports are sold through the U.S. Government Printing Office. Much of the information in these series is available earlier in other data products. For release and ordering information, see the Census Catalog (https://catalog.mso.census.gov/).

Profiles and other data tables are generally available on the Internet. Printed copies of the profiles are offered as a print-on-demand product. Contact the Customer Services Center (301-763-4636) for pricing and availability.

Summary Population and Housing Characteristics (PHC-1). This publication series includes information on the 100-percent population and housing subjects. The data are available for the United States, regions, divisions, states, counties, county subdivisions, places, metropolitan areas, urbanized areas, American Indian and Alaska Native areas, and Hawaiian home lands. This series is comparable to the 1990 CPH-1 report series, Summary Population and Housing Characteristics. The series is also available in PDF format on the Internet.

Summary Social, Economic, and Housing Characteristics (PHC-2). This publication series includes information on the sample population and housing subjects. Data are shown for the same geographic areas as Summary Population and Housing Characteristics (PHC-1) described above. This series is comparable to the 1990 CPH-5 report series, Summary Social, Economic, and Housing Characteristics. The series is available in PDF format on the Internet.

Population and Housing Unit Counts (PHC-3). This publication series includes population and housing unit counts for Census 2000 as well as the 1990 and earlier censuses. Information on area measurements and population density is included. There is one printed report for each state, the District of Columbia, and Puerto Rico plus a national report. The series is available in PDF format on the Internet.

Profiles and Other Data Tables. Demographic profiles, quick tables, and geographic comparison tables include predefined sets of data to meet the needs of the majority of data users. They are convenient and readily available sources when moderate subject and geographic detail is needed. Demographic profiles (PDF) are available on the Census Bureau's Web site. Demographic profiles as well as quick tables and geographic comparison tables are available through American FactFinder.

CENSUS 2000 MAPS AND GEOGRAPHIC PRODUCTS

A variety of maps, boundary files, and other geographic products are available to help users locate and identify geographic areas. These products are available in various media, such as the Internet, CD-ROM, DVD, and, for maps, as print-on-demand products. A complete description of Census 2000 geographic products and resources is available at www.census.gov/geo/www/.

TIGER/Line Files. These files contain geographic boundaries and codes, streets, address ranges, and coordinates for use with commercially available geographic information systems (GIS) for mapping and other applications.

Census Block Maps. These maps show the boundaries, names, and codes for American Indian and Alaska Native areas and Hawaiian home lands, states, counties, county subdivisions, places, census tracts, and census blocks. This map series is also produced by specified governmental units (e.g., American Indian/Alaska Native areas, Hawaiian home lands, counties, incorporated places, and functioning minor civil divisions).

Census Tract Outline Maps. These county maps provide the boundaries and numbers of census tracts and names of features underlying the boundaries. They also show the boundaries, names, and codes for American Indian/Alaska Native areas, counties, county subdivisions, and places.

Reference Maps. This series shows the boundaries for tabulation areas including states, counties, American Indian reservations, county subdivisions (minor civil divisions (MCDs)/census county divisions (CCDs)), incorporated places, and census designated places. This series includes the state and county subdivision outline maps, urbanized area maps, and metropolitan area maps. These maps vary from page size to wall size.

Generalized Boundary Files. These files are designed for use in a geographic information system (GIS) or similar computer mapping software. Boundary files are available for most levels of census geography.

Thematic Maps. These colorful maps display Census 2000 data on such topics as population density and population distribution.

REFERENCE MATERIALS

The reference materials for Census 2000 are available at the Census Bureau's Internet site (www.census.gov) or, in the case of CD-ROMs/DVD, on the product itself.

Census 2000 Gateway. This page provides descriptions and links to Internet tables and reference materials relating to Census 2000. It is available at http://www.census.gov/main/ www/cen2000.html or by selecting the Census 2000 logo on the Census Bureau's home page (www.census.gov).

Census Online Catalog. Census 2000 data products, their availability, and their prices are described in the Catalog portion of the Web site. The catalog can be reached from the Census Bureau home page by selecting Catalog from the side bar or at https://catalog.mso.census.gov.

American FactFinder®. American FactFinder (AFF) is the system that presents, via the Internet, comprehensive data from Census 2000 and other Census Bureau data programs. Reference materials about the data, including subject and geographic glossaries, are included. In addition, AFF presents reference maps, which provide boundaries and features for the requested geography, and thematic maps, which offer data in a map presentation.

All data and all geography available in the Census 2000 Summary Files are accessible through AFF. FactFinder is available through the Census Bureau's home page (www.census.gov) or from factfinder.census.gov.

Technical Documentation. Technical documentation includes an abstract, a how-to-use chapter, the table layouts, the summary level sequence chart, the subject and geographic glossaries, accuracy of the data, and the data dictionary. CD-ROM and DVD products include the relevant technical documentation file on the disc. Technical documentation for files released on CD-ROM/DVD is also available on the Web site at http://www.census.gov/prod/cen2000/.

SOURCES OF ASSISTANCE

U.S. Census Bureau. Census 2000 CD-ROM and DVD products are available through the Census Bureau's Customer Services Center. These can be ordered via e-commerce from the Census Catalog at https://catalog.mso.census.gov/ or by telephoning Customer Services at 301-763-4636.

The Census Bureau also has an active customer information program in each of its 12 regions. This program, called the Partnership and Data Services (PDS) program, provides information about Census Bureau statistics and offers training and assistance to data users. The Partnership and Data Services specialists in the Census Bureau's 12 Regional Offices answer thousands of questions each year. State coverage for each region as well as contact information is available at http://www.census.gov/contacts/www/c-regoff.html.

Superintendent of Documents, U.S. Government Printing Office (GPO). The GPO (www.gpo.gov) handles the sale of most of the federal government's publications, including Census 2000 reports. For the current information on ordering publications from GPO, see http://bookstore.gpo.gov/prf/ordinfo.html.

State Data Centers. The Census Bureau furnishes data products, training in data access and use, technical assistance, and consultation to all states, the District of Columbia, Puerto Rico, U.S. Virgin Islands, Guam, American Samoa, and the Commonwealth of the Northern Mariana Islands. State Data Centers (SDCs) offer publications for reference, specially prepared reports, maps, other

products, and assistance to data users. A component of the program is the Business and Industry Data Center (BIDC) Program, which supports the business community by expanding SDC services to government, academic, and nonprofit organizations that directly serve businesses. For a list of SDC/BIDCs, including their services and their Web sites, access http://www.census.gov/sdc/www/.

Census Information Centers. The Census Information Center (CIC) program is a cooperative activity between the Census Bureau and national nonprofit organizations representing interests of racial and ethnic communities. The program objective is to make census information and data available to the participating organizations for analysis, policy planning, and for further dissemination through a network of regional and local affiliates. For a listing of the organizations and the contacts, access http://www.census.gov/clo/www/cic.html.

The Census Bureau's Customer Liaison Office administers both the SDC and CIC programs. For more information on programs of that office, access http://www.census.gov/clo/www/clo.html.

Figure E-1. Census 2000 Data Products at a Glance (Revised: 04/16/01)

| Planned release date (Dates in this column refer to the first medium of release) | 100-percent data products | Lowest level geography |
|---|---|--|
| Released MAR 7 - 30, 2001 | Census 2000 Redistricting Data Summary File State population counts for race and Hispanic or Latino categories Media: Internet, CD-ROM, DVD | Blocks |
| MAY – JUN 2001 | Demographic Profile Selected population and housing characteristics in a single table Media: Internet, CD-ROM/DVD (available w/Summary File 1), paper | Places Census tracts (Internet only) |
| MAY 2001 | Census 2000 Housing Unit Counts Media: Internet | Places |
| MAY – JUN 2001 | Congressional District Demographic Profile Same as Profile (described above) but for Congressional Districts Media: Internet, CD-ROM/DVD (available w/Summary File 1), paper | Congressional Districts of the 106th Congress |
| JUL 2001 | Race and Hispanic or Latino Summary File on CD-ROM Medium: Internet (FTP only), CD-ROM | Places |
| States: JUN – SEP 2001 | Summary File 1 (SF 1): • Population counts for 63 race categories and Hispanic or Latino | Blocks |
| Advance national: NOV – DEC 2001 | Population counts for many detailed race and Hispanic or Latino categories, and American Indian and Alaska Native tribes | Census tracts |
| Final national: MAY – JUN 2002 | Selected population and housing characteristics. [Urban/rural data are on the final national file—this is the only difference from the advance national file] Media: Internet, CD-ROM, DVD | Blocks/Census tracts |
| States: SEP – DEC 2001 Advance national: MAR – APR 2002 Final national: JUN – JUL 2002 | Summary File 2 (SF 2): Population and housing characteristics iterated for many detailed race and Hispanic or Latino categories, and American Indian and Alaska Native tribes [Urban/rural data are on the final national file—this is the only difference from the advance national file] Media: Internet, CD-ROM, DVD | Census tracts |
| States: APR – DEC 2001 National: | Quick Tables Table shells with population and housing characteristics where the user can specify a geographic area and a population group And its learnest CO. ROM. DVD. | Census tracts |
| NOV 2001 – APR 2002 States: APR 2001 – JAN 2002 National: DEC 2001 – AUG 2002 | Media: Internet, CD-ROM, DVD Geographic Comparison Tables Population and housing characteristics for a list of geographic areas (e.g., all counties in a state) Media: Internet, CD-ROM, DVD | Places |
| SEP – DEC 2001 (Release subject to policy decisions on access and confidentiality) | Advanced Query Function User specifies contents of tabulations from full microdata file Includes safeguards against disclosure of identifying information about individuals and housing units Medium: Internet | User defined down to block groups |
| JAN – NOV 2002 | Summary Population and Housing Characteristics (PHC-1) Media: Internet, paper (printed report) | Places |
| 2003 | Population and Housing Unit Totals (PHC-3) Media: Internet, paper (printed report with selected historical counts) | Places |

Census 2000 Geographic Product Highlights

Census 2000

Reference Maps 3rd quarter 2001-2003

- State/County Subdivision Maps
- State/County Outline Maps
- Counties of the United States Wall Map
- State-Based Metropolitan Areas Maps (Page-size)
- Metropolitan Areas Wall Map
- (Public Use Microdata Area) (PUMA) Outline Maps
- Individual Urbanized Area (UA) Outline Maps
- 108th Congressional District Wall Maps
- 108th Congressional District Atlas
- Urbanized Areas of the United States
- Individual 108th Congressional District Wall Map
- New (ZIP Code Tabulation Area) (ZCTA) Outline Maps

Statistical Thematic Maps beginning 3rd quarter 2001

- "Night Time" Population
 Distribution Map available now at www.census.gov/geo/www/mapGallery/index.html
- Population Density in the United States Maps
- Race and Ethnicity Population Density of the United States Maps

 Center of Population of the United States available online at www.census.gov/geo/www/cenpop/ cntpop2k.html

(Additional map topics are likely.)

Other Digital Products Cartographic Boundary Files

These are generalized boundary files appropriate for small scale thematic mapping. The files are available for most levels of census geography, starting with the census block group that includes New England County Metropolitan Areas (NECMA), and ZCTA boundary files. Media: Internet [Formats: ARC/INFO Export (.e00), Arcview Shapefile (.shp), and ARC/INFO ungenerate (ASCII)] Additional boundary files will be released 2002-2003 (ex. PUMA, UAS).

The following boundary files are already available for free download from the Cartographic Boundary File Web page www.census.gov/geo/www/cob/

Redistricting Census 2000 Boundary File Set — region, division, state, county and county equivalents, county subdivision, census tract, block group, American Indian/Alaska Native area/ Hawaiian home land (AlANA/HHL), Place, consolidated city, voting districts, State Legislative Districts 1990 Boundary File Set — state, county and county equivalents, census tract, block group, urbanized area.

Boundary files for geographic entities redefined between censuses Places (('90,'99,'99), Metropolitan Areas ('90,'96,'98,'99), Congressional Districts (103rd,104th,105th,106th,107th)

Census Block Relationship Files

Internet: AVAILABLE NOW

DVD available: 1st quarter 2002

New Product Block Relationship Files compare 1990 to 2000 blocks. Lowest level of geography: census block. Media: Internet. www.census.gov/geo/www/tiger

Census Tract Relationship Files

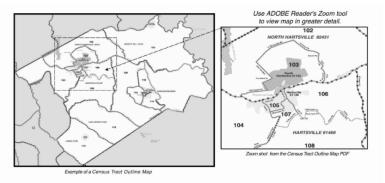
Internet: AVAILABLE NOW

DVD available: 1st quarter 2002

(formerly called Comparability files) Compare 1990 to 2000 tracts. Lowest level of geography: census tract Media: Internet. www.census.gov/geo/ www/tiger

For more information about Census 2000 and Census 2000 Data Products:

- Visit the Census Bureau 's Internet site at www.census.gov or call our Customer Services Center at 301-763-INFO (4636).
- Visit your local library. Many major university and public libraries participate in the Federal Depository Library Program and receive copies of Census Bureau reports, DVDs, and CD-ROMs.
- Call or visit one of 2,000 state, tribal, minority serving institutions, local planning groups, libraries, chambers of commerce, and others that participate in a Census Bureau data dissemination program.For general program information,see: http://www.census.gov/clo/www/ clo html
- Call or visit a Census Bureau Regional Office. For the address and phone number of the regional office nearest you, visit: http://www.census.gov/field/www/.



Proposed product content and release dates subject to change

Appendix F. Maps

NO MAPS WERE PRODUCED FOR THIS PRODUCT.

Maps F-1

Appendix G. Code Lists

CONTENTS

| | Page |
|--------------------|------|
| Group Quarters | G-1 |
| Hispanic or Latino | G-5 |
| Race | G-7 |

GROUP QUARTERS

This code list was used by special place enumerators in Census 2000.

| GQ Codes | Staff residents ¹ GQ Codes | | | |
|-------------|--|----|---|----------------|
| | | A. | College Quarters (501) | |
| 501 | _ | | 1. Dormitories and Fraternity and Sorority Houses (on and off campus) | |
| | | В. | Correctional Institutions (101-107) | |
| 101 | 905 | | Federal Detention Centers (including U.S. Park Police, Bureau of Indian Affairs Immigration and Naturalization Service (INS) centers operated within local jails and state and federal prisons. INS detention centers also include INS Federa Alien Detention Facilities, INS Service Processing Centers, and INS Contrac Detention Centers used to detain aliens under exclusion or deportation proceed ings and aliens who require custodial departures.) | s, al ct |
| 102 | 905 | | Federal Prisons (including criminally insane wards operated by a federal prison within a mental or general hospital. If ward is not operated by a prison, code criminally insane ward "404" and "905" for staff residing in the group quarters. | е |
| | | | NOTE: Do not include INS detention centers operating within federal prisons Code INS detention centers "101" for aliens and "905" for staff residing in the group quarters. | 3. e |
| | | | Do not include correctional centers for juveniles. Include juveniles facilities in Section I below. | n |
| 105 | 905 | | Halfway Houses (operated for correctional purposes, including probation and restitution centers, prerelease centers, and community-residential treatment cen ters) | |
| 104 | 905 | | Local (county, city, regional, and other municipalities) Jails and Other Confinemen Facilities (usually hold persons more than 48 hours) (includes work farms and police lockups) (usually hold persons for 48 hours or less) | |
| | | | NOTE: Do not include INS detention centers operating within local jails. Code INS detention centers "101" for aliens and "905" for staff residing in the group quarters | |
| 106 | 904 | | 5. Military Disciplinary Barracks (including jails on military bases) | |
| 103 | 905 | | State Prisons (including criminally insane wards operated by a state prison within a mental or general hospital; if not operated by a prison, code according to Section G5) | |
| | | | NOTE: Do not include INS detention centers operating within state prisons. Code INS detention centers "101" for aliens and "905" for staff residing in the group quarters | |
| 107 | 905 | | Other Types of Correctional Institutions (including private correctional facilities and correctional facilities specifically for alcohol/drug abuse) | d |
| 900 | _ | C. | Crews of Maritime Vessels (900) | |
| | | D. | Dormitories (601, 901-905) | |
| 901 | - | | Agriculture Workers' Dormitories on Farms (including migratory farm workers camps, bunkhouses for ranch hands, and other dormitories on farms including those on "tree farms") | |
| 10 | | | . (00) | |

 1 Staff residing at the group quarters (GQ) are counted in the same GQ as other residents when no GQ code is provided.

Code Lists G-1

| GQ Codes | Staff residents ¹ GQ Codes | | | |
|-------------|--|----|--------------------------|--|
| | | D. | Do | rmitories (601, 901-905)—Con. |
| | | | | College Student Dormitories, and Fraternity and Sorority Houses (see Section A above) |
| 904 | _ | | 3. | Dormitories for Nurses and Interns in Military Hospitals |
| 905 | _ | | 4. | Dormitories for Nurses and Interns in General Hospitals |
| 601 | _ | | 5. | Military Quarters on Base, Including Barracks (unaccompanied personnel housing (UPH) (Enlisted/Officer), and similar group living quarters for military personnel) |
| 902 | _ | | 6. | Other Workers' Dormitories (including logging camps, construction workers' camps, firehouse dormitories, job-training camps, energy enclaves (Alaska only), Alaskan pipeline camps, nonfarm migratory workers' camps such as workers who lay oil and gas pipelines) |
| 903 | _ | | 7. | Job Corps and Vocational Training Facilities for Persons Above the High School Level |
| | | E. | Em | ergency Shelters/Service Locations (701-706) |
| 701 | _ | | 1. | Shelters for the Homeless With Sleeping Facilities (including emergency housing, missions, and flophouses, Salvation Army shelters, hotels and motels used entirely for homeless persons, hotels or motels used partially for the homeless, and similar places known to have persons with no usual home elsewhere who stay overnight) |
| 702 | _ | | 2. | Shelters for Runaway, Neglected, and Homeless Children |
| 703 | _ | | 3. | Shelters for Abused Women (or Shelters Against Domestic Violence) |
| | | | 4. | Service Locations |
| 704 | _ | | | a. Soup kitchens |
| 705 | _ | | | b. Regularly scheduled mobile food vans |
| 706 | _ | | 5. | Targeted Nonsheltered Outdoor Locations |
| | | F. | (80 com hon upo | Homes/Halfway Houses (801-810) (with 10 or more unrelated persons 1-805) and with 9 or less unrelated persons (806-810): Including those providing munity-based care and supportive services. For enumeration purposes, groupnes were classified into ten type codes: 801 to 810. The classification was based in expected size of the group home. For tabulation purposes, group homes were apsed into five categories: 801 to 805.) |
| | | | | TE: Do not include halfway houses operated for correctional purposes. If operated correctional purposes, code according to Section B3. |
| 801, 806 | _ | | 1. | Drug/Alcohol Abuse (group homes, detoxification centers, quarterway houses (residential treatment facilities that work closely with an accredited hospital); halfway houses; recovery homes for ambulatory, mentally competent recovering alcoholics who may be re-entering the work force) |
| 802, 807 | _ | | 2. | Mentally III |
| 803, 808 | _ | | 3. | Mentally Retarded |
| 804, 809 | _ | | 4. | Physically Handicapped |
| 805, 810 | _ | | 5. | $\ensuremath{\textit{Other Group Homes}}$ (including communes, foster care homes, and maternity homes for unwed mothers) |
| | | G. | Но | spitals and Wards, Hospices, and Schools for the Handicapped (400-410) |
| 904 | _ | | 1. | Dormitories for Nurses and Interns in Military Hospitals |
| 905 | _ | | 2. | Dormitories for Nurses and Interns in General Hospitals |
| 400 | 905 | | 3. | $\ensuremath{\textit{Drug/Alcohol}}$ Abuse (hospitals and hospital wards in psychiatric and general hospitals) |
| | | | 4. | Chronically III |
| 401 | 904 | | | a. Military hospitals or wards for chronically ill |
| 402 | 905 | | | b. Other hospitals or wards for chronically ill (including tuberculosis hospitals or wards; wards in general and veterans' hospitals for the chronically ill; wards for progressive or degenerative brain diseases, such as neuro-degenerative process, spinal cord tumor, or other neurologic diseases; wards for patients with Hansen's Disease (leprosy) and other incurable diseases; and other unspecified wards for the chronically ill) |
| | | | | NOTE: Do not include mental or drug/alcohol abuse hospitals or wards. |

¹Staff residing at the group quarters (GQ) are counted in the same GQ as other residents when no GQ code is provided.

G–2 Code Lists

| GQ Codes | Staff residents ¹ GQ Codes | | | |
|-------------------|--|----|-----|--|
| | | G. | Но | spitals and Wards, Hospices, and Schools for the Handicapped (400-410)—Con. |
| | | | 4. | Chronically III—Con. |
| 403 | 905 | | | c. Hospices/homes for chronically ill (including hospices and homes for AIDS and cancer patients, and other unspecified terminal diseases. |
| 404 | 905 | | 5. | Mentally III (Psychiatric) (hospitals or wards, including wards for the criminally insane not operated by a prison and psychiatric wards of general hospitals and veterans' hospitals. This is a medical setting designed for the treatment of mental illness. Patients receive supervised and medical/nursing care from formally trained staff) |
| 405 | 905 | | 6. | Mentally Retarded (schools, hospitals, wards (including wards in hospitals for the mentally ill), and intermediate care facilities for the mentally retarded (ICF/MR)) |
| | | | 7. | Physically Handicapped (including schools, hospitals, or wards in a suitably equipped medical setting and designed primarily for the physically handicapped who receive supervised care and medical/nursing care from a formally trained staff) |
| 406 | 905 | | | a. Institutions for the deaf |
| 407 | 905 | | | b. Institutions for the blind |
| 408 | 905 | | | Orthopedic wards and institutions for physically handicapped (including institutions providing long-term care to accident victims, and persons with polio, cerebral palsy (leads to motor dysfunction), muscular dystrophy, etc.) |
| | | | | NOTE: Do not include wards for terminally ill patients. Code such places as "401" military hospitals or wards for chronically ill or "402" other hospitals or wards for chronically ill. |
| 409 | 905 | | 8. | General Hospitals With Patients Who Have No Usual Home Elsewhere (including maternity, neonatal, pediatric (including wards for boarder babies), Veterans' Affairs, surgical, and other purpose wards of hospitals and wards for infectious diseases) |
| 410 | 904 | | 9. | Military Hospitals With Patients Who Have No Usual Home Elsewhere (including maternity, neonatal, pediatric (including wards for boarder babies), military, surgical, and other purpose wards of hospitals and wards for infectious diseases) |
| 701 | _ | Н. | Но | tels/Motels (701) (those used entirely or partially for persons without a usual home) |
| | | I. | Juv | enile Institutions (201-209) (including homes, schools, and detention centers) |
| | | | 1. | Long-Term Care (length of stay usually more than 30 days) a. Neglected, abused, and dependent children (orphanages, homes, or residential care) |
| 201 202 203 | 905 905 905 | | | (1) Public ownership (2) Private ownership (3) Ownership unknown (used as a last resort if no other type code applies) |
| 204 | 905 | | | b. Emotionally disturbed children (residential treatment centers (psychiatric care provided)) |
| | | | | c. Delinquent children (placed by court, parents, or social service agencies in residential training schools or homes, including industrial schools, camps, or farms) |
| 205 | 905 | | | (1) Public ownership |
| 206 207 | 905 905 | | 2. | (2) Private ownership (3) Ownership unknown (used only as a last resort if no other type code applies) Short-Term Care (length of stay usually 30 days or less) |
| 208 | 905 | | | a. Delinquent children (temporary care in detention centers, reception or diag- |
| 702 | 905 | | | nostic centers pending court disposition of case) b. Runaway, neglected, and homeless children (emergency shelters/group homes |
| | | | | which provide temporary sleeping facilities for juveniles) (see Section E2) |
| 209 | 905 | | 3. | Type of Juvenile Institution Unknown (used only as a last resort if no other code applies) |

¹Staff residing at the group quarters (GQ) are counted in the same GQ as other residents when no GQ code is provided.

Code Lists G–3

| GQ Codes | Staff residents ¹ GQ Codes | | |
|-------------|--|----|--|
| | | J. | Military Quarters (601-603) |
| | | | 1. On Base: |
| 601 | _ | | Barracks, unaccompanied personnel housing (UPH) (Enlisted/Officer), and similar group living quarters for military personnel |
| 602 | _ | | b. Transient quarters for temporary residents (military or civilian) |
| 904 | _ | | c. Dormitories for nurses and interns in military hospitals |
| 106 | 904 | | d. Stockades and jails (on military bases) |
| 603 | _ | | 2. Military Ships |
| 604 | _ | | 3. Group Quarters, Misc. (for processing use only) |
| 605 | _ | | 4. Military Hotels/Campgrounds (these locations are classified as housing units) |
| 909 | _ | K. | Natural Disaster (909) (includes those temporarily displaced by a natural disaster, such as "Hurricane Fran") |
| | | L. | Nursing Homes (301-307) (skilled nursing facilities (SNF), intermediate care facilities (ICF), long-term care rooms in wards or buildings on the grounds of hospitals, nursing, convalescent, and rest homes including soldiers', sailors', veterans' hospitals, fraternal or religious homes for the aged with nursing care) |
| | | | 1. Public Ownership |
| 301 | 905 | | Federal ownership (including veterans' hospitals, domiciliary homes, and U.S. Naval homes) |
| 302 | 905 | | b. State, county, or city ownership |
| 303 | 905 | | Don't know if federal, state, county, or city ownership (used only as a last resort if no other type code applies) |
| | | | 2. Private ownership |
| 304 | 905 | | a. Private not-for-profit |
| 305 | 905 | | b. Private for-profit |
| 306 | 905 | | Don't know if for-profit or not-for-profit (used only as a last resort if no other type code applies) |
| 307 | 905 | | 3. Don't Know If Federal, State, Local, or Private Ownership (used only as a last resort if no other type code applies) |
| 906 | _ | M. | Religious Group Quarters (906) (including convents, monasteries, and rectories (classify members of religious orders who live in a dormitory at a hospital or college according to the type of place where they live, such as college or hospital dormitories)) |
| 911 | _ | N. | Residential Care Facilities Providing "Protective Oversight" (911) |
| | | Ο. | Schools for the Handicapped (see Sections G6 and G7) |
| | | P. | Service Locations and Emergency Shelters (see Section E) |
| 913 | _ | Q. | Other Household Living Situation "Dangerous Encampments" (913) (these locations are classified as housing units) |
| 908 | | R. | Other Nonhousehold Living Situations (908) (including those not covered by other GQ codes shown herein, such as hostels, YMCA's, and YWCA's) |
| 910 | _ | S. | Transient Locations (910) (including commercial or public campgrounds, campgrounds at racetracks, fairs, carnivals, and similar transient sites. These locations are classified as housing units) |
| 1. | | | . (00) |

 1 Staff residing at the group quarters (GQ) are counted in the same GQ as other residents when no GQ code is provided.

G–4 Code Lists

HISPANIC OR LATINO

NOT SPANISH/HISPANIC (001-199)

| 001-099 | Not Used |
|---------|---------------------------------|
| 100 | Not Spanish/Hispanic (Checkbox) |
| 101 | Not Spanish/Hispanic |
| 102-109 | Not Used |
| 110-121 | Not Spanish/Hispanic |
| 122-129 | Not Used |
| 130-168 | Not Spanish/Hispanic |
| 169-189 | Not Used |
| 190 | Multiple NOT SPANISH/HISPANIC |
| 191-199 | Not Used |
| | |

SPANIARD (200-209)

| 200 | Spaniard |
|-----|-------------------|
| 200 | Spaniaru |
| 201 | Andalusian |
| 202 | Asturian |
| 203 | Castillian |
| 204 | Catalonian |
| 205 | Balearic Islander |
| 206 | Gallego |
| 207 | Valencian |
| 208 | Canarian |
| 209 | Spanish Basque |
| | |

MEXICAN (210-220)

| 210 | Mexican (Checkbox) |
|---------|-------------------------|
| 211 | Mexican |
| 212 | Mexican American |
| 213 | Mexicano |
| 214 | Chicano |
| 215 | La Raza |
| 216 | Mexican American Indian |
| 217 | Not Used |
| 218 | Mexico |
| 219-220 | Not Used |

CENTRAL AMERICAN (221-230)

| 221 | Costa Rican |
|-----|--------------------------|
| 222 | Guatemalan |
| 223 | Honduran |
| 224 | Nicaraguan |
| 225 | Panamanian |
| 226 | Salvadoran |
| 227 | Central American |
| 228 | Central American Indian. |

Code Lists G–5

HISPANIC OR LATINO—Con.

CENTRAL AMERICAN (221-230)—Con

| 229 | Canal Zone |
|-----|------------|
| 230 | Not Used |

SOUTH AMERICAN (231-249)

| 231 | Argentinean |
|-----|-------------|
| 232 | Bolivian |
| 233 | Chilean |
| 234 | Colombian |
| 235 | Ecuadorian |
| 236 | Paraguayan |
| 237 | Peruvian |
| 238 | Uruguayan |
| 239 | Venezuelan |

240 South American Indian

241 Criollo

South American 242

243-249 Not Used

LATIN AMERICAN (250-259)

250 Latin American 251 Latin 252 Latino 253-259 Not Used

PUERTO RICAN (260-269)

260 Puerto Rican (Checkbox) 261 Puerto Rican

262-269 Not Used

CUBAN (270-274)

280

270 Cuban (Checkbox)

271 Cuban 272-274 Not Used

DOMINICAN (275-279)

275 Dominican 276-279 Not Used

OTHER SPANISH/HISPANIC (280-299)

Other Spanish/Hispanic (Checkbox) 281 Hispanic 282 Spanish 283 Californio 284 Tejano 285 Nuevo Mexicano 286 Spanish American 287

Spanish American Indian 288 Meso American Indian

289 Mestizo 290 Caribbean

Multiple Hispanic 291

292-298 Not Used

Other Spanish/Hispanic, n.e.c.

NOT USED (300-999)

G-6 Code Lists

RACE

WHITE (100-199)

| 100 | White (Checkbox) |
|---------|--------------------------|
| 101 | White |
| 102 | Arab |
| 103 | English |
| 104 | French |
| 105 | German |
| 106 | Irish |
| 107 | Italian |
| 108 | Near Easterner |
| 109 | Polish |
| 110 | Scottish |
| 111 | Armenian |
| 112 | Assyrian |
| 113 | Egyptian |
| 114 | Iranian |
| 115 | Iraqi |
| 116 | Lebanese |
| 117 | Middle East |
| 118 | Palestinian |
| 119 | Syrian |
| 120 | Other Arab |
| 121 | Afghanistani |
| 122 | Israeli |
| 123 | Californio |
| 124 | Cajun |
| 125-139 | Not Used |
| 140 | Multiple WHITE responses |
| 141-199 | Not Used |
| | |

BLACK OR AFRICAN AMERICAN (200-299)

| 200 | Black, African Am., or Negro (Checkbox) |
|-----|---|
| 201 | Black |
| 202 | African |
| 203 | African American |
| 204 | Afro-American |
| 205 | Nigritian |
| 206 | Negro |
| 207 | Bahamian |
| 208 | Barbadian |
| 209 | Botswana |
| 210 | Not Used |
| 211 | Not Used |
| 212 | Not Used |
| 213 | Ethiopian |
| 214 | Haitian |
| 215 | Jamaican |
| 216 | Liberian |
| 217 | Not Used |
| 218 | Namibian |
| 219 | Nigerian |
| 220 | Other African |
| 221 | Not Used |

Code Lists G–7

RACE—Con.

BLACK OR AFRICAN AMERICAN (200-299)—Con.

| 222 | Tobago |
|---------|--|
| 223 | Trinidad |
| 224 | West Indies |
| 225 | Zaire |
| 226-239 | Not Used |
| 240 | Multiple BLACK OR AFRICAN AMERICAN responses |
| 241-299 | Not Used |

AMERICAN INDIAN AND ALASKA NATIVE (300-399, A01-R99)

| 300 | American Indian or Alaska Native (Checkbox) |
|---------|---|
| 301-399 | Not Used |

Abenaki

A01 Abenaki Nation of Missiquoi A02-A04 Not Used

Algonquian

A05 Algonquian A06-A08 Not Used

Apache

| A09 | Apache |
|---------|-----------------------|
| A10 | Chiricahua |
| A11 | Fort Sill Apache |
| A12 | Jicarilla Apache |
| A13 | Lipan Apache |
| A14 | Mescalero Apache |
| A15 | Oklahoma Apache |
| A16 | Payson Tonto Apache |
| A17 | San Carlos Apache |
| A18 | White Mountain Apache |
| A19-A23 | Not Used |

Arapahoe

| A24 | Arapahoe |
|---------|---------------------|
| A25 | Northern Arapahoe |
| A26 | Southern Arapahoe |
| A27 | Wind River Arapahoe |
| A28-A30 | Not Used |

Arikara

| A31 | Arikara |
|---------|----------|
| A32-A33 | Not Used |

Assiniboine

| A34 | Assiniboine |
|-----|--------------------------|
| A35 | Fort Peck Assiniboine |
| A36 | Fort Belknap Assiniboine |
| A37 | Not Used |

G–8 Code Lists

RACE—Con.

AMERICAN INDIAN AND ALASKA NATIVE (300-399, A01-R99)—Con.

Assiniboine Sioux

A38 Assiniboine Sioux

A39 Fort Peck Assiniboine and Sioux

A40-A41 Not Used

Bannock

A42 Bannock A43-A44 Not Used

Blackfeet

A45 Blackfeet A46-A50 Not Used

Brotherton

A51 Brotherton A52-A53 Not Used

Burt Lake Band

A54 Burt Lake Band A55 Not Used

Caddo

A56 Caddo

A57 Caddo Indian Tribe of Oklahoma

A58 Caddo Adais Indians

Not Used

A59-A60 Not Used

Cahuilla A61

A62 Augustine A63 Cabazon Band of Cahuilla Mission Indians A64 Cahuilla A65 Los Coyotes Band of Cahuilla Mission Indians Morongo Band of Cahuilla Mission Indians A66 A67 Santa Rosa Cahuilla A68 Torres-Martinez Band of Cahuilla Mission Indians A69 Ramona Band or Village of Cahuilla Mission Indians

Agua Caliente Band of Cahuilla Indians

California Tribes

A70-A74

| A75 | Cahto Indian Tribe of the Laytonville Rancheria |
|-----|---|
| A76 | Chimariko |
| A77 | Coast Miwok |
| A78 | Not Used |
| A79 | Kawaiisu |
| A80 | Kern River Paiute Council |
| A81 | Mattole |
| A82 | Red Wood |
| A83 | Santa Rosa Indian Community |
| A84 | Takelma |

Code Lists G–9

RACE—Con.

AMERICAN INDIAN AND ALASKA NATIVE (300-399, A01-R99)—Con.

California Tribes—Con.

A85 Wappo A86 Yana A87 Yuki

A88 Bear River Band of Rohnerville Rancheria

A89-A90 Not Used

A91 (See Tolowa heading)

A92-A93 Not Used

Canadian and Latin American

A94 Canadian Indian
A95 Central American Indian
A96 French American Indian
A97 Mexican American Indian
A98 South American Indian
A99 Spanish American Indian

B01-B03 Not Used

Catawba

B04 Catawba Indian Nation

B05-B06 Not Used

Cayuse

B07 Cayuse B08-B10 Not Used

Chehalis

B11 Chehalis B12-B13 Not Used

Chemakuan

B14 Chemakuan
B15 Hoh Indian Tribe
B16 Quileute
B17-B18 Not Used

Chemehuevi

B19 Chemehuevi B20 Not Used

Cherokee

| B21 | Cherokee |
|-----|---|
| B22 | Cherokee Alabama |
| B23 | Cherokees of Northeast Alabama |
| B24 | Cherokees of Southeast Alabama |
| B25 | Eastern Cherokee |
| B26 | Echota Cherokee |
| B27 | Georgia Eastern Cherokee |
| B28 | Northern Cherokee Nation of Missouri and Arkansas |
| B29 | Tuscola |

G-10 Code Lists

AMERICAN INDIAN AND ALASKA NATIVE (300-399, A01-R99)—Con.

Cherokee—Con.

| B30 | United Keetoowah Band of Cherokee |
|-----|--|
| B31 | Western Cherokee |
| B32 | Southeastern Cherokee Council |
| B33 | Sac River Band of the Chickamauga-Cherokee |
| B34 | White River Band of the Chickamauga-Cherokee |
| B35 | Four Winds Cherokee |
| B36 | Cherokee of Georgia |

Cherokee Shawnee

| B37 | Cherokee Shawnee |
|---------|------------------|
| B38-B39 | Not Used |

Cheyenne

| B40 | Cheyenne |
|---------|-------------------|
| B41 | Northern Cheyenne |
| B42 | Southern Cheyenne |
| B43-B45 | Not Used |
| | |

Cheyenne-Arapaho

| B46 | Cheyenne-Arapaho |
|---------|------------------|
| B47-B48 | Not Used |

Chickahominy

| B49 | Chickahominy Indian Tribe |
|---------|---------------------------|
| B50 | Chickahominy Eastern Band |
| B51-B52 | Not Used |

Chickasaw

| B53 | Chickasaw |
|---------|-----------|
| B54-B56 | Not Used |

Chinook

| B57 | Chinook |
|---------|------------------------|
| B58 | Clatsop |
| B59 | Columbia River Chinook |
| B60 | Kathlamet |
| B61 | Upper Chinook |
| B62 | Wakiakum Chinook |
| B63 | Willapa Chinook |
| B64 | Wishram |
| B65-B66 | Not Used |
| | |

Chippewa

| • • | |
|-----|---|
| B67 | Bad River Band of the Lake Superior Tribe |
| B68 | Bay Mills Indian Community of the Sault Ste. Marie Band |
| B69 | Bois Forte/Nett Lake Band of Chippewa |
| B70 | Burt Lake Chippewa |
| B71 | Chippewa |
| B72 | Fond du Lac |

AMERICAN INDIAN AND ALASKA NATIVE (300-399, A01-R99)—Con.

Chippewa—Con.

| B73 | Grand Portage |
|---------|---|
| B74 | Grand Traverse Band of Ottawa and Chippewa Indians |
| B75 | Keweenaw Bay Indian Community of the L'Anse and Ontonagon Bands |
| B76 | Lac Court Oreilles Band of Lake Superior Chippewa |
| B77 | Lac du Flambeau |
| B78 | Lac Vieux Desert Band of Lake Superior Chippewa |
| B79 | Lake Superior |
| B80 | Leech Lake |
| B81 | Little Shell Chippewa |
| B82 | Mille Lacs |
| B83 | Minnesota Chippewa |
| B84 | Ontonagon |
| B85 | Red Cliff Band of Lake Superior Chippewa |
| B86 | Red Lake Band of Chippewa Indians |
| B87 | Saginaw Chippewa |
| B88 | St. Croix Chippewa |
| B89 | Sault Ste. Marie Chippewa |
| B90 | Sokoagon Chippewa |
| B91 | Turtle Mountain Band |
| B92 | White Earth |
| B93 | Swan Creek Black River Confederate Tribe |
| B94-B99 | Not Used |
| | |

Chippewa Cree

| C01 | Not Used |
|---------|---------------------------|
| C02 | Rocky Boy's Chippewa Cree |
| C03-C04 | Not Used |

Chitimacha

| C05 | Chitimacha Tribe of Louisiana |
|---------|-------------------------------|
| C06-C07 | Not Used |

Choctaw

| C08 | Choctaw |
|---------|-----------------------------|
| C09 | Clifton Choctaw |
| C10 | Jena Band of Choctaw |
| C11 | Mississippi Band of Choctaw |
| C12 | Mowa Band of Choctaw |
| C13 | Oklahoma Choctaw |
| C14-C16 | Not Used |

Choctaw-Apache

| C17 | Choctaw-Apache Community of Ebarb |
|---------|-----------------------------------|
| C18-C19 | Not Used |

Chumash

| C20 | Chumash |
|---------|-----------------------------|
| C21 | Santa Ynez |
| C22 | San Luis Rey Mission Indian |
| C23-C24 | Not Used |

G-12 Code Lists

AMERICAN INDIAN AND ALASKA NATIVE (300-399, A01-R99)—Con.

Clear Lake

C25 Clear Lake

Coeur D'Alene

C26 Coeur D'Alene C27-C28 Not Used

Coharie

C29 Coharie C30-C31 Not Used

Colorado River Indian

C32 Colorado River C33-C34 Not Used

Colville

C35 Colville C36-C38 Not Used

Comanche

C39 Comanche

C40 Oklahoma Comanche

C41-C43 Not Used

Coos, Lower Umpqua, and Siuslaw

C44 Coos, Lower Umpqua, and Siuslaw

C45 Not Used

Coos

C46 Coos

Coquille

C47 Coquille C48 Not Used

Costanoan

C49 Costanoan C50-C51 Not Used

Coushatta

C52 Alabama Coushatta Tribes of Texas

C53 Coushatta C54-C55 Not Used

Cowlitz

C56 Cowlitz C57-C58 Not Used

AMERICAN INDIAN AND ALASKA NATIVE (300-399, A01-R99)—Con.

Cree

C59 Cree C60-C63 Not Used

Creek

C64 Alabama Creek

C65 Alabama Quassarte Tribal Town

C66 Muscogee (Creek) Nation

C67 Eastern CreekC68 Eastern MuscogeeC69 Kialegee Tribal Town

C70 Lower Muscogee Creek Tama Tribal Town

C71 Machis Lower Creek Indian

C72 Poarch Creek

C73 Principal Creek Indian Nation
 C74 Star Clan of Muskogee Creeks
 C75 Thlopthlocco Tribal Town

C76 Tuckabachee C77-C80 Not Used

Croatan

C81 Croatan C82 Not Used

Crow

C83 Crow C84-C86 Not Used

Cumberland

C87 Cumberland County Association for Indian People C88 Not Used

Cupeno

C89 Agua Caliente C90 Cupeno C91-C92 Not Used

Delaware

C93 Delaware

C94 Delaware Tribe of Indians, Oklahoma

C95 Lenni-Lanape C96 Munsee

C97 Delaware Tribe of Western Oklahoma

C98 Ramapough Mountain

C99 Sand Hill Band of Delaware Indians

D01-D04 Not Used

Diegueno

D05 Barona Group of Capitan Grande Band
D06 Campo Band of Diegueno Mission Indians

G-14 Code Lists

AMERICAN INDIAN AND ALASKA NATIVE (300-399, A01-R99)—Con.

Diegueno-Con.

| D07 | Capitan Grande Band of Diegueno Mission Indians |
|-----|--|
| D08 | Cuyapaipe |
| D09 | Diegueno |
| D10 | La Posta Band of Diegueno Mission Indians |
| D11 | Manzanita |
| D12 | Mesa Grande Band of Diegueno Mission Indians |
| D13 | San Pasqual Band of Diegueno Mission Indians |
| D14 | Santa Ysabel Band of Diegueno Mission Indians |
| D15 | Sycuan Band of Diegueno Mission Indians |
| D16 | Viejas (Baron Long) Group of Capitan Grande Band |
| D17 | Inaja Band of Diegueno Mission Indians of the Inaja and Cosmit Reservation |
| D18 | Jamul Indian Village |
| D19 | Not Used |

Eastern Tribes

| D20 | Attacapa |
|---------|------------------------|
| D21 | Biloxi |
| D22 | Georgetown |
| D23 | Moor |
| D24 | Nansemond Indian Tribe |
| D25 | Natchez |
| D26 | Nausu Waiwash |
| D27 | (See Nipmuc heading) |
| D28 | Golden Hill Paugussett |
| D29 | Pocomoke Acohonock |
| D30 | Southeastern Indians |
| D31 | Susquehanock |
| D32 | Not Used |
| D33 | Tunica Biloxi |
| D34 | Waccamaw Siouan |
| D35 | Not Used |
| D36 | Wicomico |
| D37 | Meherrin Indian Tribe |
| D38-D41 | Not Used |

Esselen

| D42 | Esselen |
|-----|----------|
| D43 | Not Used |

Fort Belknap

| D44 | Fort Belknap |
|-----|--------------|
| D45 | Not Used |

Three Affiliated Tribes of North Dakota

| D40 I III LE AIIII aleu III Des DI NOI III Dakola (FOIL Belliolu) | D46 | Three Affiliated Tribes of North Dakota (Fort Bethold) |
|---|-----|--|
|---|-----|--|

D47-D48 Not Used

Fort McDowell

| D49 | Fort McDowell Mohave-Apache Community |
|-----|---------------------------------------|
| | , |

D50 Not Used

AMERICAN INDIAN AND ALASKA NATIVE (300-399, A01-R99)—Con.

Fort Hall

D51 Shoshone-Bannock Tribes of the Fort Hall Reservation

D52-D54 Not Used

Gabrieleno

D55 Gabrieleno D56 Not Used

Grand Ronde

D57 Grand Ronde

Guilford

D58 Guilford Native American

D59 Not Used

Gros Ventres

D60 Atsina

D61 Gros Ventres

D62 Fort Belknap Gros Ventres

D63 Not Used

Haliwa-Saponi

D64 Haliwa-Saponi D65-D66 Not Used

Hidatsa

D67 Hidatsa D68-D69 Not Used

Hoopa

D70 Hoopa Valley Tribe

D71 Trinity
D72 Whilkut
D73-D75 Not Used

Hoopa Extension

D76 Hoopa Extension

D77 Not Used

Houma

D78 United Houma Nation

D79-D86 Not Used

Iowa

D87 Iowa

D88 Iowa of Kansas and Nebraska

D89 Iowa of Oklahoma

D90 Not Used

AMERICAN INDIAN AND ALASKA NATIVE (300-399, A01-R99)—Con.

Indians of Person County

| D91 | Indians of Person County |
|-----|--------------------------|
| D92 | Not Used |

Iroquois

| D93 | Cayuga Nation |
|---------|---------------------------|
| D94 | Iroquois |
| D95 | Mohawk |
| D96 | Oneida Nation of New York |
| D97 | Onondaga |
| D98 | Seneca |
| D99 | Seneca Nation |
| E01 | Seneca-Cayuga |
| E02 | Tonawanda Band of Seneca |
| E03 | Tuscarora |
| E04 | Wyandotte |
| E05-E09 | Not Used |

Juaneno (Acjachemem)

| E10 | Juaneno (Acjachemem) |
|---------|----------------------|
| E11-E12 | Not Used |

Kalispel

| E13 | Kalispel Indian Community |
|---------|---------------------------|
| E14-E16 | Not Used |

Karuk

| E17 | Karuk Tribe of California |
|---------|---------------------------|
| E18-E20 | Not Used |

Kaw

| E21 | Kaw |
|---------|----------|
| F22-F23 | Not Used |

Kickapoo

| E24 | Kickapoo |
|---------|-------------------|
| E25 | Oklahoma Kickapoo |
| E26 | Texas Kickapoo |
| E27-E29 | Not Used |

Kiowa

| E30 | Kiowa |
|---------|----------------|
| E31 | Oklahoma Kiowa |
| E32-E36 | Not Used |

S'Klallam

| E37 | Jamestown S'Klallam |
|-----|---------------------|
| E38 | Klallam |

AMERICAN INDIAN AND ALASKA NATIVE (300-399, A01-R99)—Con.

S'Klallam—Con.

E39 Lower Elwha Tribal Community

E40 Port Gamble Klallam

E41-E43 Not Used

Klamath

E44 Klamath E45-E47 Not Used

Konkow

E48 Konkow E49 Not Used

Kootenai

E50 Kootenai E51-E52 Not Used

Lassik

E53 Lassik E54-E58 Not Used

Long Island

| E59 | Matinecock |
|---------|------------|
| E60 | Montauk |
| E61 | Poospatuck |
| E62 | Setauket |
| E63-E65 | Not Used |

Luiseno

| E66 | La Jolla Band of Luiseno Mission Indians |
|---------|---|
| E67 | Luiseno |
| E68 | Pala Band of Luiseno Mission Indians |
| E69 | Pauma Band of Luiseno Mission Indians |
| E70 | Pechanga Band of Luiseno Mission Indians |
| E71 | Soboba |
| E72 | Twenty-Nine Palms Band of Luiseno Mission Indians |
| E73 | Temecula |
| E74 | Rincon Band of Luiseno Mission Indians |
| E75-E77 | Not Used |

Lumbee

| E78 | Lumbee |
|---------|----------|
| E79-E83 | Not Used |

Lummi

| E84 | Lummi |
|---------|----------|
| E85-E86 | Not Used |

G–18 Code Lists

AMERICAN INDIAN AND ALASKA NATIVE (300-399, A01-R99)—Con.

Maidu

| E87 | Mooretown Rancheria of Maidu Indians |
|-----|---|
| E88 | Maidu |
| E89 | Mountain Maidu |
| E90 | Nisenen (Nishinam) |
| E91 | Mechoopda Indian Tribe of Chico Rancheria, California |
| E92 | Berry Creek Rancheria of Maidu Indians |
| E93 | Enterprise Rancheria |
| E94 | Greenville Rancheria |
| | |

Makah

E95 Makah E96-E99 Not Used

Maliseet

F01 Maliseet

F02 Houlton Band of Maliseet Indians

F03-F04 Not Used

Mandan

F05 Mandan F06-F08 Not Used

Mattaponi

F09 Mattaponi Indian Tribe F10 Upper Mattaponi Tribe

Menominee

F11 Menominee F12-F14 Not Used

Metrolina

F15 Metrolina Native American Association

F16 Not Used

Miami

F17 Illinois Miami F18 Indiana Miami

F19 Miami

F20 Oklahoma Miami

F21-F23 Not Used

Miccosukee

F24 Miccosukee F25-F26 Not Used

AMERICAN INDIAN AND ALASKA NATIVE (300-399, A01-R99)—Con.

Micmac

F27 Aroostook Band

F28 Micmac F29-F30 Not Used

Mission Indians

F31 Mission Indians

F32 Cahuilla Band of Mission Indians F33 Juaneno Band of Mission Indians

Miwok

F34 Ione Band of Miwok Indians

F35 Shingle Springs Band of Miwok Indians

Me-Wuk

F36 Me-Wuk

F37 Jackson Rancheria of Me-Wuk Indians of California
F38 Tuolumne Band of Me-Wuk Indians of California

F39 Buena Vista Rancheria of Me-Wuk Indians of California

F40 Chicken Ranch Rancheria of Me-Wuk Indians F41 Sheep Ranch Rancheria of Me-Wuk Indians

Modoc

F42 Modoc

F43 Oklahoma Modoc

F44-F45 Not Used

Mohegan

F46 MoheganF47 Not Used

Monacan

F48 Monacan Indian Nation

Mono

F49 Mono

F50 North Fork Rancheria
F51 Cold Springs Rancheria
F52 Big Sandy Rancheria

Nanticoke

F53 Nanticoke F54-F55 Not Used

Nanticoke Lenni-Lenape

F56 Nanticoke Lenni-Lenape

Narragansett

F57 Narragansett F58-F61 Not Used

G–20 Code Lists

AMERICAN INDIAN AND ALASKA NATIVE (300-399, A01-R99)—Con.

Navajo

F62 Alamo Navajo
F63 Tohajiileehee Navajo (Canoncito)
F64 Navajo
F65 Ramah Navajo
F66-F70 Not Used

Nez Perce

F71 Nez Perce F72-F74 Not Used

Nipmuc

F75 Hassanamisco Band of the Nipmuc NationF76 Chaubunagungameg NipmucD27 Nipmuc

Nomlaki

F77 NomlakiF78 Paskenta Band of Nomlaki IndiansF79 Not Used

Northwest Tribes

F80 Alsea F81 Celilo F82 Columbia F83 Kalapuya F84 Molalla F85 Talakamish Tenino F86 F87 Tillamook F88 Wenatchee F89-F94 Not Used

Omaha

F95 Omaha F96-F98 Not Used

Oneida Tribe

F99 Oneida Tribe of Wisconsin

Oregon Athabascan

G01 Oregon Athabascan G02-G03 Not Used

Osage

G04 Osage G05-G09 Not Used

AMERICAN INDIAN AND ALASKA NATIVE (300-399, A01-R99)—Con.

Otoe-Missouria

| G10 | Otoe-Missouria |
|---------|----------------|
| G11-G13 | Not Used |

Ottawa

| G14 | Burt Lake Ottawa |
|---------|---|
| G15 | Little River Band of Ottawa Indians of Michigan |
| G16 | Oklahoma Ottawa |
| G17 | Ottawa |
| G18 | Little Traverse Bay Bands of Ottawa Indians of Michigan |
| G19 | Grand River Band of Ottawa Indians |
| G20-G22 | Not Used |

Pa

| aiute | |
|-------|---|
| G23 | Not Used |
| G24 | Bridgeport Paiute Indian Colony |
| G25 | Burns Paiute Tribe |
| G26 | Cedarville Rancheria |
| G27 | Fort Bidwell |
| G28 | Fort Independence |
| G29 | Kaibab Band of Paiute Indians |
| G30 | Las Vegas Tribe of the Las Vegas Indian Colony |
| G31 | Not Used |
| G32 | Lovelock Paiute Tribe of the Lovelock Indian Colony |
| G33 | Malheur Paiute |
| G34 | Moapa Band of Paiute |
| G35 | Northern Paiute |
| G36 | Not Used |
| G37 | Paiute |
| G38 | Pyramid Lake |
| G39 | San Juan Southern Paiute |
| G40 | Southern Paiute |
| G41 | Summit Lake |
| G42 | Utu Utu Gwaitu Paiute |
| G43 | Walker River |
| G44 | Yerington Paiute |
| G45 | Yahooskin Band of Snake |
| G46 | Not Used |
| G47 | Susanville |

Pamunkey

G48

G49

| G50 | Pamunkey Indian Tribe |
|---------|-----------------------|
| G51-G52 | Not Used |

Winnemucca

Not Used

Passamaquoddy

| G53 | Indian Township |
|---------|------------------------------|
| G54 | Passamaquoddy |
| G55 | Pleasant Point Passamaquoddy |
| G56-G60 | Not Used |

G-22 Code Lists

AMERICAN INDIAN AND ALASKA NATIVE (300-399, A01-R99)—Con.

Pawnee

G61 Oklahoma Pawnee G62 Pawnee

G63-G67 Not Used

Penobscot

G68 Penobscot G69-G71 Not Used

Peoria

G72 Oklahoma Peoria

G73 Peoria G74-G76 Not Used

Pequot

G77 Mashantucket Pequot

G78 Pequot

G79 Paucatuck Eastern Pequot

G80-G83 Not Used

Pima

G84 Gila River Indian Community

G85 Pima

G86 Salt River Pima-Maricopa

G87-G91 Not Used

Piscataway

G92 Piscataway G93-G95 Not Used

Pit River

G96 Pit River Tribe of California
 G97 Alturas Indian Rancheria
 G98 Redding Rancheria

Pomo and Pit River Indians

G99 Big Valley Rancheria of Pomo and Pit River Indians

Pomo

H01 Central Pomo H02 Dry Creek H03 Eastern Pomo

H04 Kashia Band of Pomo Indians of the Stewarts Point Rancheria

H05 Northern Pomo

H06 Pomo

H07 Scotts Valley Band

H08 Stonyford

H09 Elem Indian Colony of the Sulphur Bank

H10 Sherwood Valley Rancheria of Pomo Indians of California

H11 Guidiville Rancheria of California

H51

H52

San Felipe San Ildefonso

AMERICAN INDIAN AND ALASKA NATIVE (300-399, A01-R99)—Con.

| AMERICAN IN | DIAN AND ALASKA NATIVE (300-399, A01-R99)—Con. | |
|-------------|---|--|
| Pomo-Con. | | |
| H12 | Lytton Rancheria of California | |
| H13 | Cloverdale Rancheria | |
| H14 | Coyote Valley Band | |
| H15-H65 | (See below under Ponca through Pueblo) | |
| H66 | Hopland Band of Pomo Indians | |
| H67 | Manchester Band of Pomo Indians of the Manchester-Point Arena Rancheria | |
| H68 | Middletown Rancheria of Pomo Indians | |
| H69 | Pinoleville Rancheria of Pomo Indians | |
| H70-H92 | (See below under Puget Sound Salish) | |
| H93 | Potter Valley Rancheria of Pomo Indians | |
| H94 | Redwood Valley Rancheria of Pomo Indians | |
| H95 | Robinson Rancheria of Pomo Indians | |
| H96 | Upper Lake Band of Pomo Indians of Upper Lake Rancheria | |
| Ponca | | |
| H15 | Nebraska Ponca | |
| H16 | Oklahoma Ponca | |
| H17 | Ponca | |
| H18-H20 | Not Used | |
| Potawatomi | | |
| H21 | Citizen Potawatomi Nation | |
| H22 | Forest County Potawatomi Community | |
| H23 | Hannahville Indian Community of Wisconsin Potawatomi | |
| H24 | Huron Potawatomi | |
| H25 | Pokagon Band of Potawatomi Indians | |
| H26 | Potawatomi | |
| H27 | Prairie Band of Potawatomi Indians | |
| H28 | Wisconsin Potawatomi | |
| H29-H33 | Not Used | |
| Powhatan | | |
| H34 | Powhatan | |
| H35-H37 | Not Used | |
| Pueblo | | |
| H38 | Acoma | |
| H39 | Arizona Tewa | |
| H40 | Cochiti | |
| H41 | Hopi | |
| H42 | Isleta | |
| H43 | Jemez | |
| H44 | Keres | |
| H45 | Laguna | |
| H46 | Nambe | |
| H47 | Picuris | |
| H48 | Piro | |
| H49 | Pojoaque | |
| H50 | Pueblo | |
| 1151 | Con Folian | |

G–24 Code Lists

AMERICAN INDIAN AND ALASKA NATIVE (300-399, A01-R99)—Con.

Pueblo-Con.

San Iuan Pueblo H53 H54 Not Used H55 San Juan H56 Sandia H57 Santa Ana Santa Clara H58 H59 Santo Domingo H60 Taos H61 Tesuque H62 Tewa H63 Ysleta Del Sur Pueblo of Texas H64 Zia H65 Zuni (See Pomo heading) H66-H69

Puget Sound Salish

H70 Marietta Band of Nooksack H71 Duwamish H72 Kikiallus H73 Lower Skagit H74 Muckleshoot Nisqually H75 H76 Nooksack H77 Port Madison H78 Puget Sound Salish H79 Puvallup Samish H80 H81 Sauk-Suiattle H82 Skokomish H83 Skykomish H84 Snohomish H85 Snoqualmie H86 Squaxin Island H87 Steilacoom Stillaguamish H88 H89 Suquamish H90 Swinomish H91 Tulalip H92 Upper Skagit H93-H96 (See Pomo heading)

Quapaw

H97 Quapaw H98-H99 Not Used 101-199 Not Used

Quinault

J01 Quinault J02-J04 Not Used

AMERICAN INDIAN AND ALASKA NATIVE (300-399, A01-R99)—Con.

Rappahannock

J05 Rappahannock Indian Tribe

J06 Not Used

Reno-Sparks

J07 Reno-Sparks J08-J13 Not Used

Round Valley

J14 Round Valley J15-J18 Not Used

Sac and Fox

| J19 | Sac and Fox Tribe of the Mississippi in Iowa |
|---------|---|
| J20 | Sac and Fox Nation of Missouri in Kansas and Nebraska |
| J21 | Sac and Fox Nation, Oklahoma |
| J22 | Sac and Fox |
| 123-127 | Not Used |

Salinan

| J28 | Salinan |
|---------|----------|
| J29-J30 | Not Used |

Salish

J31 Salish J32-J34 Not Used

Salish and Kootenai

J35 Salish and Kootenai

J36 Pondre Band of Salish and Kootenai

J37-J38 Not Used

Schaghticoke

| J39 | Schaghticoke |
|---------|--------------|
| J40-J46 | Not Used |

Seminole

| J47 | Big Cypress |
|---------|--------------------|
| J48 | Brighton |
| J49 | Florida Seminole |
| J50 | Hollywood Seminole |
| J51 | Oklahoma Seminole |
| J52 | Seminole |
| J53 | Dania Seminole |
| J54 | Tampa Seminole |
| J55-J57 | Not Used |

G–26 Code Lists

AMERICAN INDIAN AND ALASKA NATIVE (300-399, A01-R99)—Con.

Serrano

| J58 | San Manual Band |
|---------|-----------------|
| J59 | Serrano |
| J60-J61 | Not Used |

Shasta

| J62 | Shasta |
|---------|---------------|
| J63 | Quartz Valley |
| J64-J65 | Not Used |

Shawnee

| J66 | Absentee Shawnee Tribe of Indians of Oklahoma |
|---------|---|
| J67 | Eastern Shawnee |
| J68 | Shawnee |
| J69 | Piqua Sept of Ohio Shawnee |
| J70-J73 | Not Used |
| | |

Shinnecock

| J74 | Shinnecock |
|---------|------------|
| J75-J77 | Not Used |

Shoalwater Bay

| J78 | Shoalwater Bay |
|---------|----------------|
| J79-J80 | Not Used |

Shoshone

| J81 | Duckwater |
|-----|---|
| J82 | Ely |
| J83 | Goshute |
| J84 | Not Used |
| J85 | Shoshone |
| J86 | Skull Valley Band of Goshute Indians |
| J87 | Not Used |
| J88 | Death Valley Timbi-Sha Shoshone |
| J89 | Northwestern Band of Shoshoni Nation of Utah (Washakie) |
| J90 | Wind River (Eastern Shoshone) |
| J91 | Yomba |
| J92 | Not Used |

Te-Moak Tribes of Western Shoshone Indians of Nevada

| J93 | Te-Moak Tribes of Western Shoshone Indians |
|-----|--|
| J94 | Battle Mountain |
| J95 | Elko |
| J96 | South Fork |
| J97 | Wells Band |
| J98 | Ruby Valley |
| J99 | Odgers Ranch |
| | |

AMERICAN INDIAN AND ALASKA NATIVE (300-399, A01-R99)—Con.

Paiute-Shoshone

K01 **Duck Valley** K02 Fallon K03 Fort McDermitt Paiute and Shoshone Tribes K04 Shoshone Paiute K05 Bishop K06 Lone Pine K07 Big Pine Band of Owens Valley Paiute-Shoshone K08-K09 Not Used

Siletz

K10 Confederated Tribes of the Siletz Reservation
K11-K15 Not Used

Sioux

| ioux | |
|---------|---|
| K16 | Blackfoot Sioux |
| K17 | Brule Sioux |
| K18 | Cheyenne River Sioux |
| K19 | Crow Creek Sioux |
| K20 | Dakota Sioux |
| K21 | Flandreau Santee Sioux |
| K22 | Fort Peck Sioux |
| K23 | Lake Traverse Sioux |
| K24 | Lower Brule Sioux |
| K25 | Lower Sioux Indian Community of Minnesota Mdewakanton Sioux |
| K26 | Mdewakanton Sioux |
| K27 | Miniconjou |
| K28 | Oglala Sioux |
| K29 | Pine Ridge Sioux |
| K30 | Pipestone Sioux |
| K31 | Prairie Island Sioux |
| K32 | Shakopee Mdewakanton Sioux Community (Prior Lake) |
| K33 | Rosebud Sioux |
| K34 | Sans Arc Sioux |
| K35 | Santee Sioux of Nebraska |
| K36 | Sioux |
| K37 | Sisseton-Wahpeton |
| K38 | Sisseton Sioux |
| K39 | Spirit Lake Sioux (formerly Devils Lake Sioux) |
| K40 | Standing Rock Sioux |
| K41 | Teton Sioux |
| K42 | Two Kettle Sioux |
| K43 | Upper Sioux |
| K44 | Wahpekute Sioux |
| K45 | Wahpeton Sioux |
| K46 | Wazhaza Sioux |
| K47 | Yankton Sioux |
| K48 | Yanktonai Sioux |
| K49-K53 | Not Used |

G–28 Code Lists

AMERICAN INDIAN AND ALASKA NATIVE (300-399, A01-R99)—Con.

Siuslaw

K54 Siuslaw K55-K58 Not Used

Spokane

K59 Spokane K60-K66 Not Used

Stockbridge-Munsee

K67 Stockbridge-Munsee Community of Mohican Indians of Wisconsin

K68-K76 Not Used

Tohono O'Odham

K77 Ak-Chin K78 Gila Bend K79 San Xavier K80 Sells

K81 Tohono O'Odham

K82-K86 Not Used

Tolowa

K87 Tolowa

K88 Big Lagoon RancheriaK89 Elk Valley RancheriaA91 Smith River Rancheria

Tonkawa

K90 Tonkawa K91-K92 Not Used

Trinidad

K93 Cher-Ae Indian Community of Trinidad Rancheria

Tygh

K94 Tygh K95-K96 Not Used

Umatilla

K97 Umatilla K98-K99 Not Used

Umpqua

L01 Cow Creek Umpqua

L02 Umpqua L03-L05 Not Used

Ute

L06 Allen Canyon L07 Uintah Ute

AMERICAN INDIAN AND ALASKA NATIVE (300-399, A01-R99)—Con.

Ute-Con.

L08 Ute Mountain
L09 Ute
L10 Southern Ute
L11-L14 Not Used

Wailaki

L15 Wailaki L16-L18 Not Used

Walla-Walla

L19 Walla-Walla L20-L21 Not Used

Wampanoag

L22 Gay Head (Aquinnah) Wampanoag
L23 Mashpee Wampanoag
L24 Wampanoag
L25 Seaconeke Wampanoag
L26 Pocasset Wampanoag

L27 Not Used

Warm Springs

L28 Warm Springs L29-L33 Not Used

Wascopum

L34 Wascopum L35-L37 Not Used

Washoe

L38 Alpine

L39 Carson Colony L40 Dresslerville Colony

L41 Washoe

L42 Stewart CommunityL43 Woodsfords Community

L44-L46 Not Used

Wichita

L47 Wichita
L48 Keechi
L49 Waco
L50 Tawakonie
L51 Not Used

Wind River

L52 Wind River L53-L54 Not Used

AMERICAN INDIAN AND ALASKA NATIVE (300-399, A01-R99)—Con.

Winnebago

| L55 | Ho-Chunk Nation of Wisconsin |
|---------|------------------------------|
| L56 | Nebraska Winnebago |
| L57 | Winnebago |
| L58-L65 | Not Used |

Wintun

| L66 | Wintun |
|-----|--|
| L67 | Cachil Dehe Band of Wintun Indians of the Colusa Rancheria |
| L68 | Cortina Indian Rancheria of Wintun Indians |
| L69 | Rumsey Indian Rancheria of Wintun Indians |
| L70 | Not Used |

Wintun-Wailaki

L71 Grindstone Indian Rancheria of Wintun-Wailaki Indians

Wiyot

| L72 | Table Bluff |
|--------|---------------------|
| L73 | Wiyot |
| L74 | Blue Lake Rancheria |
| 175170 | NI - 4 III |

L75-L78 Not Used

Yakama

| L79 | Yakama |
|---------|----------|
| L80-L84 | Not Used |

Yakama Cowlitz

| L85 | Yakama Cowlitz |
|---------|----------------|
| L86-L90 | Not Used |

Yaqui

| L91 | Barrio Libre |
|---------|--------------|
| L92 | Pascua Yaqui |
| L93 | Yaqui |
| 194-199 | Not Used |

Yavapai Apache

| M01 | Yavapai Apache |
|---------|----------------|
| M02-M06 | Not Used |

Yokuts

| M07 | Picayune Rancheria of Chukchansi Indians |
|---------|--|
| M08 | Tachi |
| M09 | Tule River |
| M10 | Yokuts |
| M11 | Table Mountain Rancheria |
| M12-M15 | Not Used |

AMERICAN INDIAN AND ALASKA NATIVE (300-399, A01-R99)—Con.

Yuchi

M16 Yuchi M17 Tia M18 Wilono

M19 An-stohini/Unami

M20-M21 Not Used

Yuman

M22 Cocopah Tribe of Arizona

M23 Havasupai M24 Hualapai M25 Maricopa

M26 Fort Mojave Indian Tribe of Arizona

M27 Quechan

M28 Yavapai-Prescott Tribe of the Yavapai Reservation

M29-M33 Not Used

Yurok

M34 Resighini Rancheria

M35 Yurok M36-M38 Not Used

M39 Multiple AMERICAN INDIAN and ALASKA NATIVE responses

M40 Multiple AMERICAN INDIAN responses

Tribe Not Specified

M41 American Indian

M42 Tribal Response, not elsewhere classified

M43 Not Used

ALASKA NATIVE

ALASKA INDIAN TRIBES

Alaska Indian

M44 Alaska Indian M45-M46 Not Used

Alaska Native

M47 Alaska Native M48-M51 Not Used

Alaskan Athabascans

M52 Ahtna

M53 Alaskan Athabascan

M54 Alatna Village M55 Alexander

M56 Allakaket Village

M57 Alanvik
M58 Anvik Village
M59 Arctic Village
M60 Beaver Village
M61 Birch Creek Tribe

M62 Native Village of Cantwell

G–32 Code Lists

ALASKA INDIAN TRIBES-Con.

Alaskan Athabascans-Con.

| iusiiuii / iiiiu | bustums com |
|------------------|--|
| M63 | Chalkyitsik Village |
| M64 | Chickaloon Native Village |
| M65 | Native Village of Chistochina |
| M66 | Native Village of Chitina |
| M67 | Circle Native Community |
| M68 | Cook Inlet |
| M69 | Not Used |
| M70 | Copper River |
| M71 | Village of Dot Lake |
| M72 | Doyon |
| M73 | Native Village of Eagle |
| M74 | Eklutna Native Village |
| M75 | Evansville Village (Bettles Field) |
| M76 | Native Village of Fort Yukon |
| M77 | Native Village of Gakona |
| M78 | Galena Village (Louden Native Village) |
| M79 | Organized Village of Grayling (Holikachuk) |
| M80 | Gulkana Village |
| M81 | Healy Lake Village |
| M82 | Holy Cross Village |
| M83 | Hughes Village |
| M84 | Huslia Village |
| M85 | Village of Iliamna |
| M86 | Village of Kaltag |
| M87 | Native Village of Kluti Kaah (Copper Center) |
| M88 | Knik Tribe |
| M89 | Koyukuk Native Village |
| M90 | Lake Minchumina |
| M91 | Lime Village |
| M92 | McGrath Native Village |
| M93 | Manley Hot Springs Village |
| M94 | Mentasta Traditional Council |
| M95 | Native Village of Minto |
| M96 | Nenana Native Association |
| M97 M98 | Nikolai Village |
| | Ninilchik Village Traditional Council |
| M99 | Nondalton Village |
| N01 N02 | Northway Village Nulato Village |
| N02 N03 | Pedro Bay Village |
| | Rampart Village |
| N04 N05 | |
| | Native Village of Ruby |
| N06 | Village of Salamatoff |
| N07 | Seldovia Village Tribe |
| N08 | Slana |
| N09 | Shageluk Native Village |
| N10 | Native Village of Stevens |
| N11 | Village of Stony River |
| N12 | Takotna Village |
| N13 | Native Village of Tanacross |
| N14 | Tanaina |
| N15 | Native Village of Tanana |
| | |

ALASKA INDIAN TRIBES-Con.

Alaskan Athabascans-Con.

| N16 | Tanana Chiefs |
|---------|---------------------------|
| N17 | Native Village of Tazlina |
| N18 | Telida Village |
| N19 | Native Village of Tetlin |
| N20 | Tok |
| N21 | Native Village of Tyonek |
| N22 | Village of Venetie |
| N23 | Wiseman |
| N24 | Kenaitze Indian Tribe |
| N25-N27 | Not Used |

Tlingit-Haida

| N28 | Angoon Community Association |
|----------|--|
| N29 | Central Council of the Tlingit and Haida Indian Tribes |
| N30 | Chilkat Indian Village (Kluckwan) |
| N31 | Chilkoot Indian Association (Haines) |
| N32 | Craig Community Association |
| N33 | Douglas Indian Association |
| N34 | Haida |
| N35 | Hoonah Indian Association |
| N36 | Hydaburg Cooperative Association |
| N37 | Organized Village of Kake |
| N38 | Organized Village of Kasaan |
| N39 | Not Used |
| N40 | Ketchikan Indian Corporation |
| N41 | Klawock Cooperative Association |
| N42 | Not Used |
| N43 | Pelican |
| N44 | Petersburg Indian Association |
| N45 | Organized Village of Saxman |
| N46 | Sitka Tribe of Alaska |
| N47 | Tenakee Springs |
| N48 | Tlingit |
| N49 | Wrangell Cooperative Association |
| N50 | Yakutat Tlingit Tribe |
| N51 | Juneau |
| N52-N55 | Not Used |
| simshian | |

Tsimshian

| N56 | Metlakatla Indian Community, Annette Island Reserve |
|-----|---|
| N57 | Tsimshian |
| N58 | Not Used |

Sealaska

| N59 | Sealaska |
|---------|----------------------|
| N60 | Sealaska Corporation |
| N61-N63 | Not Used |

Southeast Alaska

| N64 | Southeast Alaska |
|-----|------------------|
| N65 | Skagway Village |
| N66 | Not Used |

G–34 Code Lists

ESKIMO TRIBES

N67 American Eskimo

N68 Eskimo

Greenland Eskimo

N69 Greenland Eskimo

N70-N74 Not Used

Inuit

N75 Inuit N76-N78 Not Used

Inupiat Eskimo

| N79 | Native Village of Ambler |
|---------|---|
| N80 | Anaktuvuk |
| N81 | Village of Anaktuvuk Pass |
| N82 | Inupiat Community of the Arctic Slope |
| N83 | Arctic Slope Corporation |
| N84 | Atqasuk Village (Atkasook) |
| N85 | Native Village of Barrow Inupiat Traditional Government |
| N86 | Bering Straits Inupiat |
| N87 | Native Village of Brevig Mission |
| N88 | Native Village of Buckland |
| N89 | Chinik Eskimo Community (Golovin) |
| N90 | Native Village of Council |
| N91 | Native Village of Deering |
| N92 | Native Village of Elim |
| N93 | Not Used |
| N94 | Native Village of Diomede (Inalik) |
| N95 | Inupiaq |
| N96 | Inupiat |
| N97 | Kaktovik Village (Barter Island) |
| N98 | Kawerak |
| N99 | Native Village of Kiana |
| 001-099 | Not Used |
| P01 | Native Village of Kivalina |
| P02 | Native Village of Kobuk |
| P03 | Native Village of Kotzebue |
| P04 | Native Village of Koyuk |
| P05 | Kwiguk |
| P06 | Mauneluk Inupiat |
| P07 | Nana Inupiat |
| P08 | Native Village of Noatak |
| P09 | Nome Eskimo Community |
| P10 | Noorvik Native Community |
| P11 | Native Village of Nuigsut (Nooiksut) |
| P12 | Native Village of Point Hope |
| P13 | Native Village of Point Lay |
| 113 | Native village of Foliat Lay |

Native Village of Selawik

Native Village of Shaktoolik

Code Lists G–35

P14

P15

ESKIMO TRIBES-Con.

Inupiat Eskimo-Con.

| P16 | Native Village of Shishmaref |
|---------|--------------------------------|
| P17 | Native Village of Shungnak |
| P18 | Village of Solomon |
| P19 | Native Village of Teller |
| P20 | Native Village of Unalakleet |
| P21 | Village of Wainwright |
| P22 | Village of Wales |
| P23 | Village of White Mountain |
| P24 | White Mountain Inupiat |
| P25 | Native Village of Mary's Igloo |
| P26 | King Island Native Community |
| P27-P29 | Not Used |

Siberian Eskimo

| P30 | Native Village of Gambell |
|---------|----------------------------|
| P31 | Native Village of Savoonga |
| P32 | Siberian Yupik |
| P33-P35 | Not Used |

Cupiks Eskimo

| P36 | Chevak Native Village |
|-----|----------------------------|
| P37 | Native Village of Mekoryuk |

Yu

| Yup'ik | |
|--------|---|
| P38 | Akiachak Native Community |
| P39 | Akiak Native Community |
| P40 | Village of Alakanuk |
| P41 | Native Village of Aleknagik |
| P42 | Yupiit of Andreafski |
| P43 | Village of Aniak |
| P44 | Village of Atmautluak |
| P45 | Orutsararmuit Native Village (Bethel) |
| P46 | Village of Bill Moore's Slough |
| P47 | Bristol Bay |
| P48 | Calista |
| P49 | Village of Chefornak |
| P50 | Native Village of Hamilton |
| P51 | Native Village of Chuathbaluk |
| P52 | Village of Clark's Point |
| P53 | Village of Crooked Creek |
| P54 | Curyung Tribal Council (Native Village of Dillingham) |
| P55 | Native Village of Eek |
| P56 | Native Village of Ekuk |
| P57 | Ekwok Village |
| P58 | Emmonak Village |
| P59 | Native Village of Goodnews Bay |
| P60 | Native Village of Hooper Bay |
| P61 | Iqurmuit Traditional Council |
| P62 | Village of Kalskag |
| P63 | Native Village of Kasigluk |
| P64 | Native Village of Kipnuk |
| | |

G-36 Code Lists

ESKIMO TRIBES-Con.

Yup'ik-Con.

| P65 | New Koliganek Village Council |
|---------|--|
| P66 | Native Village of Kongiganak |
| P67 | Village of Kotlik |
| P68 | Organized Village of Kwethluk |
| P69 | Native Village of Kwigillingok |
| P70 | Levelock Village |
| P71 | Village of Lower Kalskag |
| P72 | Manokotak Village |
| P73 | Native Village of Marshall (Fortuna Lodge) |
| P74 | Village of Ohogamiut |
| P75 | Asa'carsarmiut Tribe |
| P76 | Naknek Native Village |
| P77 | Native Village of Napaimute |
| P78 | Native Village of Napakiak |
| P79 | Native Village of Napaskiak |
| P80 | Newhalen Village |
| P81 | New Stuyahok Village |
| P82 | Newtok Village |
| P83 | Native Village of Nightmute |
| P84 | Native Village of Nunapitchuk |
| P85 | Oscarville Traditional Village |
| P86 | Pilot Station Traditional Village |
| P87 | Native Village of Pitkas Point |
| P88 | Platinum Traditional Village |
| P89 | Portage Creek Village (Ohgsenakale) |
| P90 | Native Village of Kwinhagak |
| P91 | Village of Red Devil |
| P92 | Native Village of Saint Michael |
| P93 | Native Village of Scammon Bay |
| P94 | Native Village of Sheldon's Point |
| P95 | _ |
| P96 | Village of Sleetmute |
| | Stebbins Community Association |
| P97 | Traditional Village of Togiak |
| P98 | Nunakauyarmiut Tribe (Toksook Bay) |
| P99 | Tuluksak Native Community |
| Q01-Q99 | Not Used |
| R01 | Native Village of Tuntutuliak |
| R02 | Native Village of Tununak |
| R03 | Twin Hills Village |
| R04 | Yup'ik |
| R05 | Yup'ik Eskimo |
| R06 | Native Village of Georgetown |
| R07 | Algaaciq Native Village (St. Mary's) |
| R08 | Umkumiute Native Village |
| R09 | Chuloonawick Native Village |
| R10 | Not Used |

ALEUT TRIBES

Aleut

R11 Aleut R12-R15 Not Used

Alutiiq Aleut

R16 Alutiiq

R17 Village of Afognak

R18-R22 Not Used

R23 Native Village of Tatitlek

R24 Ugashik Village

R25-R27 Not Used

Bristol Bay Aleut

R28 **Bristol Bay Aleut** R29 Native Village of Chignik R30 Chignik Lake Village R31 Egegik Village R32 Igiugig Village R33 Ivanoff Bay Village R34 King Salmon Kokhanok Village R35 Native Village of Perryville R36 R37 Native Village of Pilot Point R38 Native Village of Port Heiden R39-R42 Not Used

Chugach Aleut

R43 Native Village of Chanega (Chenega)
 R44 Chugach Aleut
 R45 Chugach Corporation
 R46 Native Village of Nanwalek (English Bay)
 R47 Native Village of Port Graham
 R48-R50 Not Used

Eyak

R51 Eyak R52-R54 Not Used

Koniag Aleut

R55 Native Village of Akhiok Agdaagux Tribe of King Cove R56 **R57** Native Village of Karluk Native Village of Kanatak R58 R59 Kodiak R60 Koniag Aleut Native Village of Larsen Bay R61 Village of Old Harbor R62 R63 Native Village of Ouzinkie R64 Native Village of Port Lions Lesnoi Village (Woody Island) R65 R66 Not Used

G–38 Code Lists

ALEUT TRIBES—Con.

Sugpiaq

R67 Sugpiaq R68-R70 Not Used

Suqpigaq

R71 Suqpigaq R72-R74 Not Used

Unangan Aleut

| R75 | Native Village of Akutan |
|---------|--|
| R76 | Aleut Corporation |
| R77 | Aleutian |
| R78 | Aleutian Islander |
| R79 | Native Village of Atka |
| R80 | Native Village of Belkofski |
| R81 | Native Village of Chignik Lagoon |
| R82 | King Cove |
| R83 | Native Village of False Pass |
| R84 | Native Village of Nelson Lagoon |
| R85 | Native Village of Nikolski |
| R86 | Pauloff Harbor Village |
| R87 | Qagan Tayagungin Tribe of Sand Point Village |
| R88 | Qawalangin Tribe of Unalaska |
| R89 | Saint George |
| R90 | Saint Paul |
| R91 | Sand Point |
| R92 | South Naknek Village |
| R93 | Unangan |
| R94 | Unalaska |
| R95 | Native Village of Unga |
| R96 | Kaguyak Village |
| R97-R98 | Not Used |
| R99 | Multiple ALASKA NATIVE responses |

ASIAN (400-499)

| Asian Indian (Checkbox) |
|-------------------------|
| Asian Indian |
| Bangladeshi |
| Bhutanese |
| Burmese |
| Cambodian |
| Not Used |
| Chinese (Checkbox) |
| Chinese |
| Taiwanese |
| Not Used |
| Filipino (Checkbox) |
| Filipino |
| Hmong |
| Indonesian |
| |

ASIAN (400-499)–Con.

| 424 420 | No. 11 |
|---------|--------------------------|
| 424-429 | Not Used |
| 430 | Japanese (Checkbox) |
| 431 | Japanese |
| 432-439 | Not Used |
| 440 | Korean (Checkbox) |
| 441 | Korean |
| 442 | Laotian |
| 443 | Malaysian |
| 444 | Okinawan |
| 445 | Pakistani |
| 446 | Sri Lankan |
| 447 | Thai |
| 448-449 | Not Used |
| 450 | Vietnamese (Checkbox) |
| 451 | Vietnamese |
| 452-459 | Not Used |
| 460 | Other Asian (Checkbox) |
| 461 | Not Used |
| 462 | Asian |
| 463 | Asiatic |
| 464 | Not Used |
| 465 | Mongolian |
| 466 | Oriental |
| 467 | Whello |
| 468 | Yello |
| 469 | Indo-Chinese |
| 470 | lwo Jiman |
| 471 | Maldi∨ian |
| 472 | Nepalese |
| 473 | Singaporean |
| 474-479 | Not Used |
| 480 | Multiple ASIAN responses |
| 481-499 | Not Used |

NATIVE HAWAIIAN AND OTHER PACIFIC ISLANDER (500-599)

Polynesian (500-519)

| 500 | Native Hawaiian (Checkbox) |
|---------|----------------------------|
| 501 | Native Hawaiian |
| 502 | Hawaiian |
| 503 | Part Hawaiian |
| 504-509 | Not Used |
| 510 | Samoan (Checkbox) |
| 511 | Samoan |
| 512 | Tahitian |
| 513 | Tongan |
| 514 | Polynesian |
| 515 | Tokelauan |
| 516-519 | Not Used |

G–40 Code Lists

NATIVE HAWAIIAN AND OTHER PACIFIC ISLANDER (500-599)-Con.

Micronesian (520-529, 531-541)

| 520 | Guamanian or Chamorro (Checkbox) |
|---------|--|
| 521 | Guamanian |
| 522 | Chamorro |
| 523-529 | Not Used |
| 530 | See below under Other Pacific Islander |
| 531 | Mariana Islander |
| 532 | Marshallese |
| 533 | Palauan |
| 534 | Carolinian |
| 535 | Kosraean |
| 536 | Micronesian |
| 537 | Pohnpeian |
| 538 | Saipanese |
| 539 | Kirabati |
| 540 | Chuukese |
| 541 | Yapese |

Melanesian (542-546)

| 542 | Fijian |
|-----|-------------------|
| 543 | Melanesian |
| 544 | Papua New Guinean |
| 545 | Solomon Islander |
| 546 | New Hebrides |

Other Pacific Islander (530, 547-599)

| 530 | Other Pacific Islander (Checkbox) |
|---------|---|
| 547 | Pacific Islander |
| 548-549 | Not Used |
| 550 | Multiple NATIVE HAWAIIAN and OTHER PACIFIC ISLANDER responses |
| 551-599 | Not Used |

SOME OTHER RACE (600-999)

| 600 | Some Other Race (Checkbox) |
|-----|----------------------------|
| 601 | Argentinean |
| 602 | Bolivian |
| 603 | Not Used |
| 604 | Central American |
| 605 | Chicano |
| 606 | Chilean |
| 607 | Colombian |
| 608 | Costa Rican |
| 609 | Cuban |
| 610 | Ecuadorian |
| 611 | Salvadoran |
| 612 | Guatemalan |
| 613 | Hispanic |
| 614 | Honduran |

SOME OTHER RACE (600-999)-Con.

| 615 | Latin American |
|-----|------------------------------|
| 616 | Mestizo |
| 617 | Mexican |
| 618 | Nicaraguan |
| 619 | Panamanian |
| 620 | Paraguayan |
| 621 | Peruvian |
| 622 | Puerto Rican |
| 623 | Morena |
| 624 | South American |
| 625 | Spanish |
| 626 | Spanish-American |
| 627 | Sudamericano |
| 628 | Uruguayan |
| 629 | Venezuelan |
| 630 | Spaniard |
| 631 | Tejano |
| 632 | Cayman Islander |
| 633 | Moroccan |
| 634 | North African |
| 635 | United Arab Emirates |
| 636 | South African/Afrikaner |
| 637 | Azerbaijani |
| 638 | Aryan |
| 639 | Not Used |
| 640 | Dominican/Dominican Republic |
| 641 | Dominica Islander |
| 642 | Belizean |
| 643 | Bermudan |
| 644 | Aruba Islander |
| 645 | Cayenne |
| 646 | Guyanese |
| 647 | Surinam |
| 648 | Sudanese |
| 649 | Amerasian |
| 650 | Furasian |
| 651 | Brazilian |
| 652 | Brown |
| 653 | Bushwacker |
| 654 | Not Used |
| 655 | Cape Verdean |
| 656 | Chocolate |
| 657 | Coe Clan |
| 658 | Coffee |
| 659 | |
| | Cosmopolitan |
| 660 | Issues |
| 661 | Jackson White |
| 662 | Melungeon |
| 663 | Mixed |
| 664 | Ramp |
| 665 | Wesort |
| 666 | Mulatto |
| 667 | Moor |
| | |

G–42 Code Lists

SOME OTHER RACE (600-999)-Con.

| 668 | Biracial |
|---------|--------------------------------------|
| 669 | Creole |
| 670 | Indian |
| 671 | Turk |
| 672 | Half-Breed |
| 673 | Rainbow |
| 674 | Octoroon |
| 675 | Quadroon |
| 676 | Multiracial |
| 677 | Interracial |
| 678 | Multiethnic |
| 679 | Multinational |
| 680-689 | Not Used |
| 690 | Multiple SOME OTHER RACE responses |
| 691-698 | Not Used |
| 699 | Other race, not elsewhere classified |
| 700-999 | Not Used |

Acknowledgments

The Office of the Associate Director for Decennial Census, **John H. Thompson**, Associate Director for Decennial Census; **Preston Jay Waite**, Assistant Director for Decennial Census; **Carolee Bush**, **Mimi L. Born**, Special Assistants; **Oscar G. Farah**, Decennial Systems Architecture and Integration Manager; **Robert Fay**, Senior Mathematical Statistician; **William Bell**, Senior Mathematical Statistician for Small Area Estimation; **Elizabeth Martin**, Senior Researcher for Survey Methodology.

Gloria Gutierrez, Assistant Director for Marketing and Customer Liaison; **LaVerne V. Collins,** Assistant to the Associate Director for Communications; **Kenneth C. Meyer,** Special Assistant, Office of the Associate Director for Communications.

The Decennial Management Division, Susan M. Miskura, Division Chief; Teresa Angueira, Lead Assistant Division Chief; M. Catherine Miller, Assistant Division Chief for Decennial Communications; Miguel B. Perez, Assistant Division Chief for Budget and Management Information Systems; A. Edward Pike, III, Assistant Division Chief for Systems, Geography and Content Programs; Edison Gore, Assistant Division Chief for Field Programs; Fay F. Nash, Assistant Division Chief for Statistical Design/Special Census Programs. Branch Chiefs and Staff: Wilfredo Sauri Garcia, Kathleen M. Halterman, Idabelle B. Hovland, Jane H. Ingold, Agnes S. Kee, Edward L. Kobilarcik, Paulette M. Lichtman-Panzer, Carol M. Miller, William E. Norfolk, Burton H. Reist, Barbara S. Tinari, Maria E Urrutia, Violeta Vazquez, Andrew W. Visnansky. Other Contributors: Leonard R. Baer, Ramala Basu, William D. Biggar, Nicholas I. Birnbaum, Joanne L. Bluhm, Tasha R. Boone, Sharon K. Boyer, Sarah E. Brady, Carol Briggs, Andrea F. Brinson, Julia Buckley-Ess, Geneva A. Burns, Bennie K. Butler, Rochelle Carpenter, Edmund J. Coan, Jr., David A. Coon, Donnesha Y. Correll, Karen A. Crook, Alex E. Cutter, KaTrina J. Dandie, Gail S. Davidson, Sherry P. Deskins, Gretchen A. Dickson, Mark E. Dickson, William B. Eaton, Richard T. Edwards, Cynthia R. Eurich, Karen S. Fields, Lourdes N. Flaim, Linda Flores-Baez, Charles F. Fowler, III, Wallace Fraser, Gemma M. Furno, Alfred Gigletto, John W. Gloster, Tere M. Glover, Audrian J. Gray, Mark T. Gray, Annette M. Guevarez, Rebecca J. Halterman, Carolyn L. Hampton, Catherine J. Hartz, Anne Jones, Doris M. Kling, Debra A. Latham, Douglas M. Lee, Charles T. Lee, Jr., Vanessa M. Leuthold, Raymond N. Loftin, Jeannie A. McClees, Joy McLaughlin, Karen S. Medina, Hector X. Merced, Enid Mirabel-Cruz, Lourdes M. Morales, Laureen H. Moyer, Margarita M. Musquiz, Jamie Nazario-Perez, Jo Ann Norris, Ivonne Pabon-Marrero, Deborah Padua-Ferris, Eloise K. Parker, Alicia E. Pickett, Ann Quarzo, Annette M. Quinlan, Monica L. Rodia, Denise Sanders, Monique V. Sanders, Glenn C. Schneider, Clayton D. Spangenberg, Darlene L. Stewart, Kathleen J. Stoner, Shirley H. Stover, Myss R. Sykes, Wanda J. Thomas, Maura E. Tipping, Nichole Tillman, Nevalle Wade, Shelley A. Walker, Sherri M. Walker, Marcia S. Willhide.

The Decennial Systems and Contracts Management Office, Michael J. Longini, Division Chief; Edwin B. Wagner, Jr., Deputy Division Chief; Alan J. Berlinger, Assistant Division Chief for Data Capture Program; J. Gary Doyle, Assistant Division Chief for Systems Integration; E. Enrique Gomez, Assistant Division Chief for Data Access and Dissemination System (DADS); Patricia Kelly, Assistant Division Chief for 2000 Printing Contracts; Michael L. Palensky, Assistant Division Chief for Acquisition Division; Robert A. Rinaldi, Assistant Division Chief for Automation Infrastructure; Dennis W. Stoudt, Assistant Division Chief for Processing and Support. Branch and Staff Chiefs: Curtis Broadway, Harold M. Brooks, Danny Burkhead, Neil Thomas Cotton, Don Danbury, Wendy D. Hicks, Donald R. Dwyer, Ben Eng, Suzanne Fratino, Pauline C. Hanson, Carolyn Hay, Robert J. Hemmig, Mark I. Kronisch, James Marsden, Warren McKay, George H. McLaughlin, William L. Peil, Peter Rosenson, Sandra K. Rowland, William Russell, David Sliom, Emmett F. Spiers, Marie P. Sudik, William K. Stuart,

Tracy Wessler. Other Contributors: Susan Ann Baptist, Amy M. Bishton, Carolyn G. Blackford, Mary Louise Bohle, Marian E. Brady, Rosalie A. Britt, John K. Butler, Jr., Jean M. Clark, Michael Clark, Jack F. Davis, Gladys V. Davis, Raymond W. Davis, Radine L. Desperes, Julia B. Dickens, Michael S. Dugan, Karen S. Dutterer, William A. Eng, Janis A. Ennis, Sharon K. Fortuna, Diana L. Giffin, Margaret E. Goldsmith, Jennifer L. Holland, Charles J. Kahn, Ellen B. Katzoff, Sunhak Kim, Patricia L. Kirk, Andrew P. Kraynak, Sandra L. Lantz, Brenda F. Lukenich, Patricia Madson, Caroline S. Magill, Karen K. Mitchell, Gerard Moore, Patrick J. Mulcahy, Duc Mong Nguyen, Robert A. Peregoy, Mary S. Petrocci, Dan E. Philipp, Eugene M. Rashlich, Phyllis Simard, Frances A. Simmons, Aric G. Smarra, Johanne M. Stovall, Joann M. Sutton, David A. Tabaska, Jess D. Thompson, Doung D. To, Mary M. Tucker, Michael T. Wharton, Berlyn Wheeler, Margaret G. Williams, Mary M. Wright.

The Decennial Statistical Studies Division, Howard Hogan, Division Chief; Jon Clark, Assistant Division Chief for Census Design; Maureen P. Lynch, Assistant Division Chief for Coverage Measurement Processing; **Donna Kostanich**, Assistant Division Chief for Sampling and Estimation; Rajendra Singh, Assistant Division Chief for Statistical Communications; David C. Whitford, Assistant Division Chief for Statistical Program Management; Barbara Walter, Special Assistant to the Division Chief. Branch Chiefs: Nicholas Alberti, Patrick Cantwell, Danny Childers, Deborah Fenstermaker, Philip M. Gbur, Richard Griffin, Charisse E. Jones, Marjorie Martinez, Alfredo Navarro, Magdalena Ramos, Jennifer Reichert, James Treat. Other Contributors: Tamara Adams, Paula Anderson, Mark Asiala, Susan Atha, Diane Barrett, Stephanie Baumgardner, Michael Beaghen, Rosemary Byrne, Kathy Rae Carlers, Nathan Carter, Inez Chen, John Chesnut, Kara Morgan Clarke, Ryan Cromar, Peter Davis, Charles R. Dimitri, Carl Durant, Lisa Fairchild, James Farber, Golam Farooque, Roxanne Feldpausch, Patricia Fisher, Courtney Ford, Rhonda Geddings, Greg Golebiewski, Alicia Green, Dawn E. Haines, Kevin Haley, Steven Hefter, John Hilton, Maria Cupples Hudson, Jerry Imel, Lynn Imel, Meiliawati Iskandar, Levern Jacobs, Jr., Carrie Johanson, Kimball Jonas, John Jones, Loleysa Kelly, Jae Kwang Kim, Felipe Kohn, Bau Le, Xijian Liu, Anne McGaughey, Dave McGrath, Tracey McNally, Vincent T. Mule, Jr., Nganha Nguyen, Susan Odell, Broderick Oliver, Doug Olson, Robin A. Pennington, Rebecca Piegari, Barbara Ray, Miriam Rosenthal, Matthew Salganik, Robert Sands, Eric Schindler, Shuping Shen, Dave Sheppard, Roger Shores, Charles D. Sissel, Damon Smith, Phawn Stallone, Michael Starsinic, Martha Sutt, Michael Tenebaum, Ana Valentin, Joseph G. VanNest, Mark Viator, Erin Whitworth, Glenn Wolfgang, Kevin Zajac, Mary Frances Zelenak, Randal ZuWal-

The Housing and Household Economic Statistics Division, **Daniel H. Weinberg**, Division Chief; Leonard J. Norry, Assistant Division Chief for Housing Characteristics; Charles T. Nelson, Assistant Division Chief for Income, Poverty, and Health Statistics; Stephanie S. Shipp, Assistant Division Chief for Labor Force Statistics and Outreach; Richard A. Denby, Assistant Division Chief for Estimation, Processing, and Programming. Branch Chiefs, Staff Chiefs, and Special Assistants: Larry L. Beasley, Donald R. Dalzell, Peter J. Fronczek, Patricia A. Johnson, Susan P. Love, John M. McNeil, Mary Naifeh, Thomas J. Palumbo, Lydia Scoon-Rogers, Thomas S. Scopp, Edward J. Welniak, Jeanne M. Woodward. Other Contributors: Laura Adler, Elaine M. Anderson, Jana L. Asher, John T. Baker, II, Dana A. Bradley, Robert L. Bennefield, Donna Benton, Joanne Binette, Helen Bohle, Ester Buckles, Mary Thrift Bush, Stephen L. Campbell, Charita Castro, Linda B. Cavanaugh, William S. Chapin, Joan M. Clarke, Joseph P. Dalaker, Bonnie L. Damon, Michael E. Davern, Sarah C. Davis, Katharine M. Earle, Reita Glenn-Hackett, Timothy S. Grall, Ann-Margaret Jensen, Mary C. Kirk, Diana J. Lewis, Tracy A. Loveless, Sandra Luckett, Wynona L. Mims, Thomas Niemczyk, Roberta T. Payne, Hung X. Phan, Chandararith R. Phe, Kirby G. Posey, David M. Rajnes, Dwayne Ross, Howard A. Savage, Peter J. Sepielli, Paul Siegel, Nora Szeto, Jan Tin, Sherri C. Tompa, Victor M. Valdisera, Marjorie R. Ward, Myra A. Washington, Mai A. Weismantle, Ellen B. Wilson.

The Population Division, **John F. Long,** Division Chief; **Louisa F. Miller,** Assistant Division Chief for Census Programs; **Signe Wetrogan,** Assistant Division Chief for Population Estimates and Projections; **Robert A. Kominski,** Assistant Division Chief for Social and Demographic Statistics; **Jorge del Pinal,** Assistant Division Chief for Special Population Statistics; **Peter Way,** International Programs Center Chief. Branch Chiefs, Staff Chiefs, and Special Assistants: **Michael J.**

Batutis, Jr., Judy Belton, Claudette Bennett, Lisa Blumerman, Robert Bush, Edwin R. Byerly, Arthur Cresce, Jr., Jennifer C. Day, Kevin Deardorff, Manuel de la Puente, Glenn S. Ferri, Campbell J. Gibson, Karen Humes, Diana Lopez-Meisel, Robert Nunziata, Martin O'Connell, E. Marie Pees, J. Gregory Robinson, Phillip A. Salopek, Arlene Saluter, William Schooling, Annetta C. Smith, Gregory Spencer, Janice A. Valdisera. Other Contributors: Arjun Adlakha, Patricia Anderson, Amy Arnett, Angela D. Asano, Lea Auman, Cassandra Banks, Jessica Barnes, Kurt Bauman, Bonny M. Berkner, Mary Blankenship, Celia G. Boertlein, Ellen J. Bradley, Angela Brittingham, Antonio Bruce, Rosalind Bruno, Katherine Campbell, Paul R. Campbell, Rachel Cassidy, Linda Chase, Charles L. Clark, Sheila Colbert, Margaret Cole, Joseph Costanzo, Rosemarie Cowan, Andrea Curry, James Creech, Prithwis Das Gupta, Cynthia Davis, Warren F. Davis, Kimberly A. DeBarros, Donna Defibaugh, Jason Devine, Tina Dosunmu, Bruce Durding, Jane Dye, Carol S. Faber, Alison Fields, Jason Fields, Timothy R. Fitzgerald, Todd Gardner, Yvonne Gist, Sherrell Goggin, Rosalyn M. Green, Elizabeth Grieco, Betsy Guzman, Kristin A. Hansen, Kenneth Hawkins, Mary Hawkins, Lisa Hetzel, Keller Hill, Phyllis Hogan, Amie Jamieson, Tecora Jimason, Arvella Johnson, Rodger Johnson, Nicholas Jones, Colleen Joyce, Kay T. Jung, Linda B. Kehm, Mary Elizabeth Kennedy, Mary R Kennedy, Jennifer Kipple, Lois M. Kline, Jeffrey J. Kuenzi, Emily M. Lennon, Michael Levin, Mary Louviere, Terry Lugaila, Paul Mackun, Gladys Martinez, Linda Mayberry, Jesse McKinnon, Janin Menendez, Julie Meyer, Karen M. Mills, Terri Monroe, Kathleen Morris, Debra Niner, Catherine O'Brien, Grace O'Neill, Stella Ogunwole, Thomas Ondra, Marc Perry, Sherry B. Pollock, Ann Powell, David Rain, Roberto Ramirez, Michael Ratcliffe, Cynthia Ratliff, John Reed, Edith Reeves, Clara A. Reschovsky, Donna Robertson, Anne R. Ross, Camille Ryan, Rebecca Sauer, Selma Sawaya, Jason P. Schachter, Rebeckah Schlosser, Dianne Schmidley, Hyon Shin, Robert Shlanta, Linda Showalter, Tavia Simmons, Victoria Simmons, Larry Sink, Brenda Skillern, Amy Smith, Denise I. Smith, Pamela Smith, Steven Smith, Renee E. Spraggins, Gretchen A. Stiers, Michael Stroot, Trudy Suchan, Susan M. Swan, Nancy L. Sweet, Gloria A. Swieczkowski, Leah Taguba, Anthony Tchai, Herbert Thompson, Carolyn Tillman, Marylou Unsell, Barbara Van der Vate, Paula Vines, Grace T. Waibel, William Wannall, Elizabeth Weber, Kirsten West, Nina J. Williams, David Word, Janet Wysocki.

The Customer Liaison Office, **Stanley J. Rolark**, Division Chief. Team Leaders/Branch Chiefs: **Renee Jefferson-Copeland**, **Barbara A. Harris**, **Thelma Stiffarm**. Other Contributors: **Franklin J. Ambrose**, **Michael Bryan**, **Kassandre Cowan**, **Russell Davis**, **Jr.**, **LaShaunne Graves**, **Keller Hill**, **Edwina Jaramillo**, **Janice Jones**, **Wayne Kei**, **Brenda Kelly**, **Barbara LaFleur**, **William M. Millett**, **Cerafin (John) Morales**, **Catherine Yvonne Smallwood**, **Debra Spinazzola**, **Charmae G. Taliaferro**, **Ernest Wilson**.

The Administrative and Customer Services Division, Walter C. Odom, Division Chief; Michael G. Garland, Assistant Division Chief for Product Development and Publications Services. Branch Chiefs: James R. Clark, Gary J. Lauffer. Other Contributors: Barbara M. Abbott, Ethel M. Benson, Barbara Blount, Shirley Boswell, Cynthia G. Brooks, Arlene Butler, Meshel Butler, Joyce Chamberlain, Shirley Clark, Tina T. Egan, Barry G. Hill, Shirley McLaughlin, Kim D. Ottenstein, Crystal Pate, Rena S. Pinkney, Kevin Proctor, Laurene V. Qualls, Neeland G. Queen, Sylvia Reese, Amanda D. Shields, Margaret A. Smith, Mary Stinson, Jan Sweeney, Gary Vollmer, Elizabeth J. Willams.

The Census 2000 Redistricting Data Office, **Marshall L. Turner, Jr.,** Division Chief; **Catherine Clark McCully,** Assistant Division Chief.

The Geography Division, Robert W. Marx, Division Chief; Robert LaMacchia, Assistant Division Chief for Geocartographic Services; Linda Franz, Assistant Division Chief for Geographic Operations; David Galdi, Assistant Division Chief for Geographic Application Systems; Carl Hantman, Assistant Division Chief for Geoprocessing Systems; Joseph Knott, Geographic Operations Advisor. Branch and Staff Chiefs: Brian Beck, Richard Birdsong, Gerard Boudriault, Frederick Broome, Beverly Davis, Sonya DeSha, Leo Dougherty, Randy Fusaro, Joseph Marinucci, Terence McDowell, Wendell McManus, Victor Meiller, Al Pfeiffer, Linda Pike, Lourdes Ramirez, Barbara Rosen, Ricardo Ruiz, Joel Sobel, Brian Swanhart, Daniel Todd, Timothy Trainor, Michael Van Dyke. Other Contributors: Rashida Abdul-Qasim,

Joanne Aikman, David Alexander, Patricia Angus, Anibal Asencio, David Aultman, Lawrence Bates, Constance Beard, Elizabeth Berman, Ronald Blake, Glenn Bortz, John Brown, Deborah Bryant, David Bush, John Byle, Kimberly Canada, Colleen Carbone, Dong Chung, Janet Clayton, Sharon Cochran, Charlotte Coleman, Gerald Coleman, Anthony Costanzo, Raymond Craig, Heidi Crawford, Paul Daisey, Robert Damario, James Davis, Ross Davis, Monica DiGialleonardo, Kevin Donnalley, Jerome Dorrance, Kaile Dougherty, Charles Duncombe, David Earles, Cindy Falkenstein, Scott Fifield, Caren Fitzgerald, Andrew Flora, Daniel Flynn, Michael Fournier, Deanna Fowler, Barbara Frey, Gerald Furner, Kelly Gioffre, Carol Gleason, Nancy Goodman, Tammi Gorsak, Richard Griggs, Dinh Ha, Michael Hackelton, Ebony Hampton, Gregory Hanks, Cheryl Hayes, Jeremy Hilts, Steve Ho, Van Hoad, Sheeja Holt, Kenton Hoxie, Bin Huang, Stuart Irby, Shade Jenifer, Barbara Johnson, Ruth Johnson, Noelle Joll, Stephen Jones, John Judge, Melissa Kenney, Kimberly Kline, Geoffrey Kovar, Mark Kueck, Chris Lefevre, Carl Leggerieri, John Liadis, Alan Longshore, Judy Lother, Paul Lother, William Macauley, Paul Manka, Reginald Masano, John McKay, Gwendolyn McLaughlin, Joan Meiller, Catherine Miller, Peter Miller, Charles Moon, Kalliope Mulchi, Laura Muller, Valerie Murdock, Richard Naus, Hoan Nguyen, Tracy Nguyen, Marjorie Nicolas, Linda Orsini, Vincent Osier, Brian Osterloh, Nick Padfield, Lornell Park, James Pender, Rose Quarato, Shawn Radziminski, Patricia Ream, Jeffrey Redden, Anne Richards, Elizabeth Richardson, Danielle Ringstrom, Keith Rokoske, Janemary Rosenson, Carl Sanders, George Sarkees, Carrie Saunders, Barbara Saville, Jeff Schneider, Brian Scott, Valerie Sebestyen, Ryan Short, David Shupe, Michael Sikora, Sally Snodgrass, John Sperling, Jay Spurlin, Michelle Stathers, Flora Louise Stewart, Nan Stout, Dorothy Stroz, Roberta Swanhart, Daniel Sweeney, David Tarr, Shari Thompson, William Thompson, John Tichy, Karen Todd, Jaime Turner, Meade Turner, Barabara Wallace, Percy Warnakulasuriya, Victor Westhall, Tonja White, Charles Whittington, Scott Wilcox, Donna Williams, James Wood, Edward Wysocki, Donna Zorn.

The Telecommunications Office, Larry J. Patin, Division Chief; Kenneth A. Riccini, Assistant Division Chief. Team Leaders: Janet T. Absher, Donald E. Badrak, II, Edward H. Cormier, Pamela D. Mosley, Clement J. Scanlan, John R. Selock, Gary K. Sweely. Senior Staff Contributors: Teryl A. Baker, Judith K. Brunclik, Kevin D. Butler, Steven P. Joseph, Anthony L. Lesko, Jr., Deborah L. Ludka, Patrick L. McDonald, Jae M. Pak, Lee E. Rian, Robert M. Scott, Calvin R. Spears, Ronald L. Steinberg, Christopher D. Volatile, Marcus A. Ward, Gary L. Williams. Other Contributors: Joan A. Babb, Michael J. Bartolomeo, Jr., Krishan K. Chhibbar, Mary E. Deas, Sharon C. Dombrowski, Brenda J. Galvin, Priscilla A. Harrell, Leo T. Hool, Minh L. Huynh, Cyrus S. Jackson, Jr., Joseph J. Powell, Phyllis A. Shipley, Cynthia A. Simmonds, Lester R. Swann, Tonette M. Swanson, Carlene C. Tayman, Vivian A. Wilson.

The Technologies Management Office, Barbara M. LoPresti, Division Chief; Howard Prouse, Assistant Division Chief for Census Automation; Roy F. Borgstede, Assistant Division Chief for Systems; Judy Dawson, Assistant to the Assistant Division Chief for Census Automation. Team Leaders: Steven Angel, Leah Arnold, Jerome Garrett, Chris Garza, Tim McGarvey, Bob McGrath, Tom McNeal, Mark Peitzmeier, Jane Polzer, Ellen Soper, Robert Soper, Yiwei Yu. Other Contributors: Edgard Antonio, Sheila Astacio, Bill Ballew, Erica Bilek, Robert Brown, Annie Calhoun, Joanne Carruba, Cedric Carter, Carol Comisarow, Frank Fisiorek, Susan Galeano, Sharon Gross, Michael Haas, Carol Hammond, Deloris Higgins, Chris Kent, Michael Marini, Patricia Montgomery, Gail Nairn, Yu-Jihng Peng, Caroline Riker, Nancy Rogers, Gary Seigel, Sandra D. Stewart, Darrin Stolba, Lynn Swindler, Luana Tran, Douglas Vibbert, John View, Karen Wyatt.

The Statistical Research Division, Tommy Wright, Division Chief; Marty Appel, Leslie Brownrigg, Beverley Causey, Bor-Chung Chen, Carol Corby, Melinda Crowley, Manuel de la Puente, Theresa DeMaio, David Des Jardins, Joyce Farmer, Maria Garcia, Eleanor Gerber, Dan Gillman, Sam Hawala, Samuel Highsmith, Jr., Richard Hoffman, III, C. Easley Hoy, Elizabeth Huang, Michael Ikeda, Cary Isaki, Catherine Keeley, Jay Kim, William LaPlant, Gregory Lestina, Jr., John Linebarger, Lawrence Malakhoff, Donald Malec, Kent Marquis, Paul Massell, Thomas Mayer, Jeffrey Moore, Elizabeth Murphy, Elizabeth

Nichols, Thomas Petkunas, Edward Porter, Lorraine Randall, Cleo Redline, Matt Salo, Mary Scaggs, Laurel Schwede, Philip Steel, Yves Thibaudeau, Julie Tsay, Elizabeth Vacca, Todd Williams, William Winkler, Laura Zayatz.

The Congressional Affairs Office, Robin J. Bachman, Division Chief; Joanne M. Caldwell, Assistant Division Chief. Congressional Affairs Associates: John H. Ambler, Clive R. Richmond. Liaison Staff and Assistants: Lee E. AuCoin, Stuart P. Durst, Sharon K. Murtha, Joanne M. Ramsey, Leatha Lamison-White. Other Contributors: Martha E. Gigger, Tracey N. Harrison, Colleen Smith, Tammy Sutton, Regina M. Toye, Barbara J. Ziccardi.

The Marketing Services Office, John C. Kavaliunas, Division Chief. Branch and Staff Chiefs: Barbara Aldrich, Joanne Dickinson, Colleen Flannery, George Selby, Leslie D. Solomon, Joyce Ware. Other Contributors: William Crews, Barbara Garner, Mary Jane McCoy, Robert Schneider, Jr., David L. Wycinsky, Jr.

The Public Information Office, Maury Cagle, Chief. Other Contributors: Sharon Anderson, Angela Baker, Chris Baumgartner, Mike Bergman, Robert Bernstein, George Boyd, Patti Buscher, Catherine Childress, Renee Clagett, Noel Clay, Danielle Conceicao, Debra Corbett, Pauline Cornellier, Cat Crusan, Robin Davis, Darlene Dickens, Mary Dolezuchowicz, Pat Dunton, Karen Epp, Joe Forte, Mike Freeman, Fred Gatlin, Gerri Griffith, Kara Haley, Barbara Hatchl, David Hoffman, Bonnie Hopper, Danny Johnson, Dwight Johnson, Schere Johnson-Jordan, Ellie Juergens, Lucille Larkin, Debbie Law, Mark Mangold, Eileen Marra, Suzanne Moret, Mike Morgan, Linda Nancarrow, Bryan Niemiec, Ruth Osborne, James Pasierb, Mary Pelzer, Rick Reed, Victor Romero, Bey-Ling Sha, Barbara Soule, Mary G. Thomas, Beverly Thompson, Donna Tillery, Neil Tillman, Mark Tolbert, III, Gene Vandrovec, Jeanne Waples, Tom Webster, Everett Whiteley, Janet Wooding, J. Paul Wyatt, Kevin Younes.

The Policy Office, **Gerald W. Gates**, Chief. Branch and Staff Chiefs: **Wendy L. Alvey**, **Thomas A. Jones**, **William F. Micarelli**, **Marilyn H. Moore**, **Jacqueline R. Yates**. Other Staff: **David G. Hendricks**, **Patricia L. Melvin**, **David M. Pemberton**, **Sandra L. Shahady**, **Fred J. Shenk**.

The Census 2000 Publicity Office, **Steven J. Jost**, Associate Director for Communications; **Jennifer P. Marks**, Division Chief; Special Assistants to the Division Chief, **Kerry Sutten** and **Judith Waldrop**. Branch Chiefs and Staff: **Angelia Banks**, **Patti Becker**, **Charlene Bickings**, **Cherrie Burgess**, **Shirley Clevinger**, **Dave Coontz**, **Paula Coupe**, **Kimberly A. Crews**, **Nedra Darling**, **Jenmaire Dewberry**, **Thomas W. Edwards**, **Michele Freda**, **Michelle Hammond**, **Angela M. Johnson**, **Sharon Massie**, **Dorothy G. Moorefield**, **Lillian Moy**, **Diane Norton**, **Kendall Oliphant**, **Elaine V. Quesinberry**, **Beverly A. Roberts**, **Monica Smith**, **Dorothy Winslow**.

The Planning, Research, and Evaluation Division, Ruth Ann Killion, Division Chief; Deborah Bolton, Assistant Division Chief for Coordination; David Hubble, Assistant Division Chief for Evaluations; Charlene Leggieri, Assistant Division Chief for Administrative Records Research; Sally Obenski, Assistant Division Chief for 2010 Planning. Staff Group Leaders and Staff: Joan Marie Hill, Dean Judson, Vickie Kee, Juanita Lott, Randall Neugebauer, Rita Petroni, Arona Pistiner, Cotty Smith, Emilda Rivers, George Train, Frank Vitrano, Henry Woltman, Stephen Ash, Jana Asher, Elizabeth Banks, Mikahil Batkhan, Mark Bauder, Susanne Bean, Katie Bench, Keith Bennett, Michael Berning, Harold Bobbitt, Linda Brudvig, Joseph Burcham, Tammy Butler, Rita Cacas, Cynthia Chang, Joseph Conklin, Raph Cook, Ann Daniele, Mary Davis, Benita Dawson, Margaret Duffy, Matt Falkenstein, Eleni Franklin, Jennifer Guarino, David Hilnbrand, Christine Hough, Lionel Howard, Norman Kaplan, Anne Kearney, Donald Keathley, Francina Kerr, Jeong Kim, Elizabeth Krejsa, Dawn LeBeau, John Lukasiewicz, Jason Machowski, Daniella Mungo, Sherri Norris, Nancy Osbourn, Karen Owens, James Poyer, Joyce Price, David Raglin, Audrey Rebello, Dean Resnick, Pamela Ricks, Paul Riley, Cynthia Rothhaas, Megan Ruhnke, Jane Sandusky, Douglas Scheffler, Tammie Shanks, Kevin A. Shaw, Kevin M. Shaw, Diane Simmons, George Sledge, Carnelle Sligh, Courtney Stapleton, David Stemper, Mary Anne Sykes, Mary Untch, Deborah Wagner, Lisa Wallace, Phyllis Walton, Irene Zimmermann. Other Contributors: Jennifer Ambler, Nancy Bates, Genia Battle, Sara Buckley, Esther Butler, Gary Chappell, Kimberly Collora, Jill Duncan, Mark Gorsak, Matthew Hacker, Rachel

Hall, Theresa Hall Marvin, Sam Hawala, Catherine Hooper, Juanita Jackson, Michael Larsen, Fred Lestina, Jason Martin, Jay Keller, Yolanda McMillan, Sara Munger, Natasha Pace; Dave Phelps, Ronald Prevost, Clive Richmond, David Rockoff, Zakiya Sackor, Herbert Thompson, Erin Vacca, Andrew Zbikowski.

The Systems Support Division, Robert G. Munsey; Contributors: Paul Friday, Cary Bean. The Field Division, Marvin D. Raines, Associate Director for Field Division; Carol Van Horn, Assistant to the Associate Director for Field Operations; Michael Weiler, Special Assistant to the Associate Director for Field Operations; L. Diane Bennett, Special Assistant to the Associate Director for Field Operations; Brian Monaghan, Lead Assistant Division Chief, Censuses; Janet Cummings, Assistant Division Chief, Budget, Management, and Oversight; Gail Leithauser, Assistant Division Chief, Geography and Data Collection; Richard Blass, Assistant Division Chief for Evaluation and Research; Mark Taylor, Assistant Division Chief for Payroll Processing. Special Assistant for Space and Logistics: Hugh Brennan, Jim Steed. Branch Chiefs, Staff Chiefs, and Team Leaders: Michael Thieme, Harold Hayes, Brenda August, Miriam Balutis, Jennifer Jones, Nola Krasko, Jan Jaworski, Karen Seebold, Pamela White, Dwight Osbourn, Bill Phalen, Isabelle McCants, Nancy Jones, Fred Borsa, Tim Devine, Gerald Brooke, Mike Stump, Clif Taylor, Cheryl Querry, Maisha Strozier, Geraldine Burt, Sandra Lucas, Dennis Van Langen, Karen Field, David McCormack, John Donnelly, Kathy Wimbish, Sharon Schoch, Jeanne Benetti, Peter Sefton, Alicia Morris, Sydnee Chattin-Reynolds, Diana Harley, Bettye Moohn, Kim Higginbotham, Lorraine Barnett, Charles Moore, Grailand Hall. Additional Contributors: Mary Beth Williams, Keisha Wilson, Louise Sciukas, Alemayehu Bishaw, Monsita Hemsley, Maxine Judkins, Anita Lembo, Laura Sewell, Kathy Maney, Diana Martin, Georgina Manley, William Bivens, Carol Foley, Patricia Pace, Vicky Glasier, Veronica Pollard, Todd Gore, Stacie Lowe, Dorothy Wilson, Nancy Radcliffe, Shannon Hill, Troy Scott, Brenda Holmes, Orphas Sommerville, Thomas Ickes, Marcia White, Monica Parrott Jones, Virginia Zamaitis, Lillian Witters, Tina Cunningham, JoAnne Dewey, Chuck Hovland, Andrea Sugarman, Marcia Thessin, Jennifer Weitzel, Edwin Shaw, Neala Stevens, Edith Harvey, Charles Tull, Rene Toole, Richard Rodgers, Lori Vehrs, Debbie Blizard, Kathleen Garcia, Lydia Hartley, Theresa Huseman, Dayna Jacobs, Jennifer Tate, Tammie Nelson, Samuel Santos, Tracy Block, Agnes Brown, Sandra Hatcher, Janice Watson, Catherine Valchera, Ken Graves, Connie Murray, Don Halcombe, Marilynn Kempf, June Lee, Anita Bryner, Edward Hightower, Marietta Johnson, Nicole Perrine, Russ Roberts, Bruce Williams, Michelle White, Lorraine Helms, Wanda Smith, Matthew Stewart, William Pope, Charlene McNeil, Sheri Smalls, Kathy Belfield, Lakrisha Morton, Geraldine Mekennon, Alvin Osborne, Linda Williams, Billi Jo Wickstrand, Jim Carrier, Phyllis Godette, Eric Florimon-Reed, Kimberly Ross, Mary Meadows, Gwen Thomas, Connie Williams, Lu Wood, Rosamond Harris, Craig Cassidy, Raymond Burgess, Arlet Aanestad, Joyce Boston, Yorlunza Brown, Elizabeth Squires, Gina Winchester, Eve Franklin, Tiffany Miller, Cheryl Banks, Maureen Brady, Kimberly Hollingsworth, Robert Tomassoni, Jean Williams, Michelle Williams, Evette Gomez, Warren Drummond, Paul Riley, Charles Roe, Laura Waggoner, Ron Whitehead, Jim Cawlo, Ian Millett, Alfonso Zapata, Cicely Stinson, Marcy Bailey, Carolyn Johnson, Elaine Neal, Elda Robinson, Deborah Russell, Milicent Stewart, Kathy Gaidis, Delores Jeter, Marilyn Quiles Amaya, Ruby Lewis, Gary Styles, Lillian Wilson, Sabrina Yates, Latoya Williams, Annetta Akins, Roger Clark, Brian Deevy, Charnessa Hanshaw, Dennis Hickey, Caleb Kriesberg, Tom Loo, Luis Padilla, Julia Williams.

The Atlanta Regional Census Center, James F. Holmes, Regional Director; Harold K. Wood, Deputy Regional Director. Assistant Regional Census Managers: Reginald Bigham, Manuel Landivar, Sneha Desai. Hilda S. Dimmock, Assistant Regional Census Manager for Accuracy and Coverage Evaluation (A.C.E.); Mary Struebing, Area Manager (A.C.E.). Area Managers: Allen Cranford, Allen Wells, Patrick Graeser, Stephanye Staggers-Profit, Dorothy Clayton, Margaret Kelly, Jazmin Mariani, Sherri Dickerson. Regional Recruiters: Bridgitte Wyche-McGee, Teri Henderson. Rose Polk, Administrative Supervisor; Ann Foster Marriner, Supervisory Geographer; Thomas S. Wilkie, Supervisory Computer Specialist. Geographers: Franklin Wallace, Ralph Rose, Nancy Bechler. Partnership Coordinators: Mary Love Sanford, Danielle Jones.

The Boston Regional Census Center, **Arthur G. Dukakis**, Regional Director; **Kathleen Ludgate**, Deputy Regional Director. Assistant Regional Census Managers: **Cornelius S. Driscoll**, **David F. Hopkins**, **Bruce Kaminski**. Area Managers: **Marc Brochu**, **Bart Eaton**, **Hector Feliciano**, **Kate Folwell**, **Jack Hickey**, **Bryn K. Johnson**, **Jesse T. Potter. Susan Connors**, Administrative Supervisor; **James Cormier**, Automation Supervisor. Partnership Coordinators: **Tia Costello**, **Alfred Smith**. Partnership Team Leaders: **Kathleen Bradley**, **Apryl Edlund-Stith**, **Sixto Escobar**, **Cynthia Jennings**, **Giselle Laffitte**, **Mayra Ramos**, **Adib Sabree**, **Peter Walsh**, **Wanda Wood**. Census Recruiters: **Diane Gallagher**, **John Sumner**. **Mike Horgan**, Geographic Program Supervisor. A.C.E. Assistant Managers: **Zoi Kalaitzidis**, **Juan R. Navarro**.

The Charlotte Regional Census Center, Jess A. Avina, Asistant Regional Census Manager for Field Operations, Recruiting and Geography. Area Managers for Field Operations: R. Richard Buchholz, Teresa A. Clifton, Francis S. Collins, Linda S. Pike, Craig S. Pickett, Jeanie W. Presto, D. E. "Doug" Robertson, Vivian D. Roscoe. Regional Recruiters: Cynthia W. Beamon, John R. Davis, Robert C. Gabbard. Catherine J. Friedenreich, Geography Coordinator. Geographers: Lori L. Boston, Joanna C. Pitsikoulis, David H. Wiggins. E. Wilson Burdorff, Jr., Assistant Regional Census Manager for Administration, Automation, and Leasing. Doreen D. Herod, Administrative Supervisor; Jerry W. Helms, Automation Supervisor; Lucindia E. Scurry-Johnson, Deputy Regional Director/Partnership. Partnership Coordinators: E. Victoria Burke, William N. Ward, Jr. Partnership Team Leaders: Shirletta Vinson Best, Ronald E. Brown, Doris G. Greene, David J. McMahon, Amy C. Reece, Keith A. Sutton. Dorothy M. Ballard, Assistant Regional Census Manager for A.C.E.. Rosa H. Little, Assistant ARCM for A.C.E. Team Supervisors for A.C.E.: Johnny D. Ledbetter, Deborah A. Martin, Stephanie G. Rogers, Kevin E. Winn. Tammy J. Zimmerman, Supervisory Computer Specialist for A.C.E.

The Chicago Regional Census Center, Stanley D. Moore, Regional Director; Marilyn Sanders, Deputy Regional Director. Assistant Regional Census Managers: Scott Deuel, Marcia Harmon, Gail Krmenec, Tracy Fitch. Partnership Coordinators: Marilyn Stephens, Joyce Marks. Richard Townsend, Recruiting Coordinator; Andrea Johnson, Geographic Coordinator. Area Managers: Monique Buckner, Audrey Iverson, Josiah Johnson, Marcia Maisenbacher, John Shankel, Natosha Thompson, Keith Vasseur, Jamie Whiteman. Laurie Walker, Assistant A.C.E. Manager. Other Contributors: Sandra Appler, Christina Flores, Judy Graham, Henry Gray, Dennis Green, Charles Howleit, Kalim Khan, John Koester, Dieter Krause, Toni Pitchford, John Rice, Kathy Yendrek, Steve Adrian, Cathy Armour, Terrill Barnes, Nakia Bartley, Gary Boyer, Barbara Brodsky, Sandra Coyle, Larry Cox, Sandra Dennis, James Gawronski, Marla Gibson, Gwendolyn Gray, Patricia Herschfeldt, Audrey Iverson, Toby Lee, Cindy Mailloux, Barbara Pittman, Ann Quattrocchi, Kevin Riggs, Coravonne Salm, James Schanzle, Mark Schmitz, Ileana Serrano, Anthony Shabazz, Susan Sprecher, Jerome Stevenson, Montree Svastisalee, Stacey Terry, Daphne Ward, Vernon Ward, Georgia Adams, Sherri Blumingburg, Cheryl Brown, Sherina Collins, Deborah Cullins Threets, Zretta Lewis, Mary Melone, Connie McKinley, Paula Miller, Ron Skelton, Vernon Spears, Mary Ellen Zbierski, Ricardo Capitulo, Ken Carter, Donna Conroy, Wanda Gilbert, Michael Greer, Jack Mahoney, Cora Rush, Alex Wolter, Lyndon Yin, Taron Dabney, Kathleen Derel, Paul Dziemiela, Matthew Fitzgibbon, Cynthia Garlington, Linda Gray, Patrick Hill, Kevin Husch, Carl Kozlowicz, Eileen Manning, Michael Mecaskey, Russell Pietrowiak, Joel Schoerner, Rapsody Mitra, Daniel Aguirre, Janice Bell, David Bennett, Kelli Lester Brown, Adam Gibson, Angela Edwards, Saul Garcia, Jill Giedt, Dana Gillon, Rafael Gonzalez, Salah Goss, Robert Gulick, Michael Holly, Kendall James, George Juretic, Ardell Ladd, Kimberly Long, Leona Maglaya, Earl McDowell, Joe McGlaughlin, Beverly Moore, Kenneth Moses, Anna Mustafa, JoAnn Russell, Harry Sampler, Kimberly Sanders, Detrice Shelton, Charles Slater, Christopher Smith, Stanley Smith, Gerardo Torres, Julio Villegas, Shirley Warren, Marlene Weisrock, Charles Wright, Susan Feldman, Helen Giles, Duane Marski, Karl Mirkes.

The Dallas Regional Census Center, **Alfonso E. Mirabal**, Director; **Henry Tow**, Deputy Director. Assistant Regional Census Managers: **Michael Garner, Bonnie Young.** A.C.E. Staff: **Gail E. Streun, Eloy G. Hernandez, Cheryl L. Earnshaw. Alicia Laughlin**, Administrative Supervisor.

Recruiting: John Ortiz, Donna Stovall. Richard De La Garza, Automation; Betty Adamek, Geographer. Partnership Coordinators: Cherri Green, Marisela Lopez. Partnership Team Leaders: Cera Clark, Sam Gonzales, Gwen Goodwin, Kirk Hemphill, Luz Villegas.

The Denver Regional Census Center, Susan A. Lavin, Regional Director; George M. Cole, Deputy Regional Director. Assistant Regional Census Managers: James T. Christy, William W. Hatcher, Jr. Area Managers: William E. Bellamy, Leo E. Cardenas, Mark R. Hendrick, Laura G. Lunsford, Samuel R. Martinez, Lori Putman. Partnership Coordinator; Pamela M. Lucero. Partnership Specialist - Team Leaders: Earl T. Brotten, Jr., Harold A. Knott, Belva Morrison. Douglas R. Wayland, Media Partnership Specialist Team Leader. Paul S. McAllister, Assistant Regional Census Manager for A.C.E. Assistant Managers for A.C.E.: Bradley E. Allen, Barry L. Stevelman. William F. Adams, Census Recruiter; Russell W. Frum, Administrative Supervisor; Mark K. Hellfritz, Geographic Coordinator; David C. Skeehan, Automation Supervisor.

The Detroit Regional Census Center, **Dwight Dean**, Regional Director; **Jon Spendlove**, Deputy Regional Director. Assistant Regional Census Managers: **Thomas Chodzko**, **Elaine Wagner**, **Janice Pentercs**. **Christine Blair**, Administrative Supervisor; **William Brewer**, **Jr.**, Automation Supervisor. Area Managers: **Joette Mumford**, **David Lackey**, **Katherine Workman**, **Sari Raykovitz**, **Mario Matthews**, **Susan Hack**. **Joseph Kogelmann**, Geographic Coordinator. Geographers: **Gary Gruccio**, **G. Gordon Rector**, **Julie White**. Recruiters: **M. Randolph Edwards**, **Betty Hughes**. Partnership Coordinators: **Norma Rivas Ricci**, **Vincent Kountz**. Partnership Team Leaders: **Cynthia King**, **Katherine Shiflet**. **Robert Haisha**, **Kim Hunter**, **Richard Lundy**, **Kathryn Reisen**. **Barbara Clayton**, Information Specialist; **Katrina Carter**, Assistant Regional Census Manager for A.C.E.; **David Sinnott**, Assistant A.C.E. Manager; **Thomas Melaney**, Automation Supervisor for A.C.E.; **Kim Estmond**, Administrative Supervisor for A.C.E. Team Supervisors: **David Baize**, **Lolita Waters**, **Jennifer Hillman**, **Eleanor Bowie**, **Kristina Dalton**, **Brendan Best**, **David Glaza**, **Stephanie Miller**.

The Kansas City Regional Census Center, Henry L. Palacios, Regional Director. Assistant Regional Census Managers: Dennis R. Johnson, Cathy L. Lacy. Area Managers: Mary E. Briscoe, Sharon Bunge, Kevin W. Gibson, Patricia M. Sasenick, Jessie M. Williams. Paula Givens-Bolder, Recruiter. Partnership Coordinators: Marietta Selmon-Gumbel, Tom Beaver. Robert A. Reed, Automation Supervisor; Craig D. Best, Geographic Coordinator. Geographers: Wes Flack, Peter Osei-Kwame. Dennis F. Deeney, Administrative Supervisor; Randall E. Cartwright, Assistant Regional Census Manager A.C.E.; Richard W. Taegel, A.C.E. Area Manager.

The Los Angeles Regional Census Center, John E. Reeder, Jr, Regional Director; Kendrick J. Ellwanger, Deputy Regional Director. Assistant Regional Census Managers: Stephen J. Alnwick, Jerry B. Wong, C. Kemble Worley, Hoa Julie Lam Ly. Jim Bussell, A.C.E. Automation Staff. A.C.E. Management Staff: Brenda Harvell, Elaine Marruffo, Faarax Sheikh-Noor, Wes White. Geoff Rolat, RCC Administrative Staff. Regional Office Administrative Staff: Isabel Cesena, Koupei (Gwen) White. RCC Area Managers: Linda Kane Akers, William H. Johnson, Leonard E. Lee, Annette M. Luna, Eleanor J. Miller, Jesse Rodriguez, Linda Kay Schagrin, Diana J. Turley. RCC Automation Staff: Yvonne Lam, Ben Rios. Timothy W. McMonagle, RCC Geographic Coordinator: RCC Geographers: Jeffrey P. Freeland, John D. Kennedy, John Joseph Moore. RCC Recruiters: Anthony R. Moccia, Jeanne Y. Kondo. Partnership Coordinators: Reina Ornelas, Monica Sandoval. Anthony Greno, Media Team Leader. Partnership Team Leaders: Luz Castillo, Susan Ng, Maria Padron, John Flores, Belinda Garcia, Ardiss Lilly, Tommy Randle.

The Philadelphia Regional Census Center, Fernando E. Armstrong, Regional Director; George Grandy, Jr., Deputy Regional Director. Assistant Regional Census Managers: Nunzio V. Cerniglia, Philip M. Lutz. John M. Stuart, A.C.E. Assistant Regional Census Manager; John M. Mendenhall, A.C.E. Assistant Manager; Belinda Castro Gonzalez, A.C.E. Supervisory Computer Specialist; Geraldine Robinson-Ervin, Administrative Supervisor. Area Managers: Keith R. Bryant, Betty Ann Fretchel, Tedford J. Griffith, George T. Long, Theodore J. Roman, Linda J. Shell, Carolyn D. Williams. Eric N. Barson, Automation Coordinator; Vicki L. Lewis, Geographic Coordinator. Partnership Coordinators: Juanita C. Britton, K. Lyn Kirshenbaum. Recruiters: Barbara M. Nichols, Maritza Padilla-Laureda.

The New York Regional Census Center, Lester A. Farthing, Regional Director; John W. Dale, II, Regional Census Manager; Deborah M. Randall, Census Manager. Assistant Regional Census Managers: Ligia Jaquez, Richard Liquorie, Richard Turnage. Marion Britton, Deputy Regional Director; Glenda Morgan, Assistant Regional Census Manager for A.C.E; Jon Davis, Assistant A.C.E. Manager. Area Managers: Jon Beaulieu, Allison Cenac, Erik Cortes, Monette Evans, Somonica Green, Bill Harfmann, George Paladino, Heirberto Rios, Pat Valle. Deirdre Bishop, Supervisory Geographer. Partnership Coordinators: Alice Chin, Martha Butler. Waleska Martinez, Supervisory Computer Specialist. Census Recruiters: Kathy Nicolaou, Raquel Strauss. Inocencio Castro, Administrative Supervisor.

The Seattle Regional Census Center, Moises M. Carrasco, Regional Director; Michael P. Burns, Deputy Regional Director; Timothy P. Olson, Assistant Regional Census Manager; Jolynn Lambert, Assistant Regional Census Manager (A.C.E.). Area Managers: Faye Amos, Linda Clark, Alice Greene, Pamela Harlan, Wendy Hawley, Sonya Jorgensen, Tom Szabla. Lynn Sorgenfrei, Assistant Manager for A.C.E; Thomas Callahan, Automation Coordinator; Cathy Baker, (A.C.E.) Supervisory Computer Specialist; Lesca McKee, Computer Specialist; Dennis Duffy, Supervisory Geographer. Geographers: Richard Campbell, Elena Baranov. Gordon Wood, Supervisory Geographic Specialist; Andrew Haney, Geographic Specialist; Lynn O'Brien, Supervisory Geographic Specialist. Administration Supervisors: Mary Plumley, Rick Hunt. Theodore Heckathorn, Administrative Specialist (Space); Robert Clingman, Partnership Coordinator. Partnership Team Leaders: Lia Bolden, Elaine Dempsey, Nancy Holder, Nikolay Kvasnyuk, Dan Rosas, Tony Vaska. Census Recruiters: Jan McStay, Maria Hosack.

The National Processing Center Staff, Judith N. Petty, Division Chief; Stanley M. Domzalski, Assistant Division Chief (Services); Mark T. Grice, Assistant Division Chief (Processing); Jane L. Woods, Assistant Division Chief (Teleprocessing); David E. Hackbarth, Assistant Division Chief (Technology and Information); **Mark J. Matsko**, Assistant Division Chief (Data Capture Center). Branch and Section Chiefs: Denise D. Anderson, Matthew P. Aulbach, Jean A. Banet, Linda S. Banet, Debra S. Barksdale, Janice I. Benjamin, James L. Berger, Michael L. Blair, Carlene Bottorff, Gary L. Bower, Teresa A. Branstetter, William E. Brewer, Jr., Linda Broadus, Pamela D. Brown, Regina A. Cain, Jo I. Childress, Lester Lee Clement, Kathy L. Conn, Margaret R. Coy, Ida G. Damrel, Maria T. Darr, Carol A. Dawson, Glen M. Everhart, Darrell L. Farabee, Angela Feldman-Harkins, Neil C. Ferraiuolo, Grant G. Goodwin, Judith A. Gregory, Susan C. Hall, Janet L. Harmon, Linda R. Hayden, John Hoffmann, Leoda F. Houston, Pamela D. Hunter, Howard J. Knott, William A. Korb, Joni S. Krohn, Ruby M. Lawson, Patricia A. Linton, Eileen S. Little, Thomas M. Marks, Gayle Y. Mathis, Bernadette J. Mattingly, Donna J. Meredith, Gaye Ellen Miller, Marilyn K. Mink, Joye A. Mullins, Martha T. Myers, William B. Neely, Don E. Overton, S. Elaine Rogers, Theodore A. Sands, Kenneth F. Seis, Suzanne B. Shepherd, Ellen Slucher, Connie Smith, Marsha Sowders, Jill C. Spencer, Aretta Stallard, Arthur B. Stewart, Debra M. Stringer, Carol A. Stubblefield, Judith G. Van Gilder, Muriel Wharton, Russell O. White, Daniel L. Whitehouse, Ronald L. Willis, Betty J. Wright, Rosita Young.