CLINICAL GUIDELINES

Annals of Internal Medicine

Screening for Gestational Diabetes Mellitus: A Systematic Review for the U.S. Preventive Services Task Force

Teresa A. Hillier, MD, MS; Kimberly K. Vesco, MD, MPH; Kathryn L. Pedula, MS; Tracy L. Beil, MS; Evelyn P. Whitlock, MD, MPH; and David J. Pettitt, MD

Background: In 2003, the U.S. Preventive Services Task Force concluded that evidence was insufficient to advise for or against routinely screening all pregnant women for gestational diabetes mellitus.

Purpose: To review evidence about the benefits and harms of screening for gestational diabetes.

Data Sources: Databases (MEDLINE, Database of Abstracts of Reviews of Effects, Health Technology Assessment Database, National Institute for Health and Clinical Effectiveness, and Cochrane Library) were searched for reports published from January 2000 to 15 November 2007 (and from 1966 to 1999 for additional studies on screening at less than 24 weeks' gestation), citations in the 2003 evidence report, and studies identified through consultation of experts and searches of bibliographies.

Study Selection: English-language studies that used standard 1- or 2-step testing for gestational diabetes and that evaluated at least 1 of the following outcomes: neonatal mortality; brachial plexus injury; clavicular fracture; admission to a neonatal intensive care unit for hypoglycemia, hyperbilirubinemia, or the respiratory distress syndrome; maternal mortality; and preeclampsia or pregnancy-induced hypertension.

Data Extraction: 2 reviewers evaluated 1607 abstracts, critically appraised 288 articles, and qualitatively synthesized 13 studies.

Gestational diabetes is currently defined as any degree of glucose intolerance with onset or first recognition during pregnancy (1-4). Its prevalence in the United States is 1% to 14%, depending on population characteristics (1, 5). As obesity and diabetes mellitus have become more prevalent in U.S. women of child-bearing age (6), so has gestational diabetes (7, 8).

Although the American Diabetes Association, the American College of Obstetricians and Gynecologists, and the World Health Organization (1, 2, 4, 9) recommend screening most pregnant women for gestational diabetes

See also:

Print

Related article	759
Summary for Patients	I-60
Web-Only Appendix Tables	

CME quiz Conversion of graphics into slides Downloadable recommendation summary **Data Synthesis:** No randomized, controlled trials that directly evaluated the risks and benefits of gestational diabetes screening were found. One good-quality randomized, controlled trial of treatment of mild gestational diabetes in a screening-detected population supported a reduction in serious neonatal complications and showed that gestational diabetes treatment also reduced the risk for gestational hypertension. Very limited evidence was found to evaluate early screening for gestational diabetes (before 24 weeks' gestation). Limited evidence suggests that serious maternal hypoglycemia is rare with treatment and that overall quality of life is not worse among women receiving gestational diabetes treatment compared with women not receiving treatment.

Limitation: The literature is limited by lack of a consistent standard for screening or diagnosis of gestational diabetes.

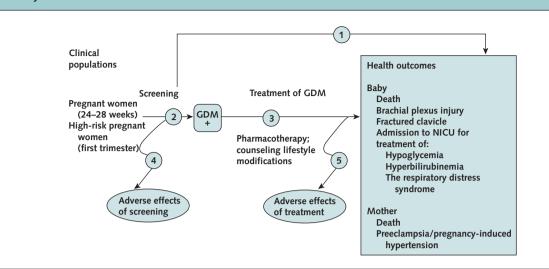
Conclusion: Limited evidence suggests that gestational diabetes treatment after 24 weeks improves some maternal and neonatal outcomes. Evidence is even more sparse for screening before 24 weeks' gestation.

Ann Intern Med. 2008;148:766-775. For author affiliations, see end of text. www.annals.org

between 24 and 28 weeks' gestation and screening highrisk pregnant women (for example, those with a personal history of gestational diabetes or marked obesity) at the first antenatal visit (1, 2, 4, 10), the U.S. Preventive Services Task Force (USPSTF) concluded in 2003 that there was insufficient evidence to advise for or against routinely screening all pregnant women (11). At that time, fair to good evidence showed that screening combined with therapy for gestational diabetes could reduce fetal macrosomia, but insufficient evidence supported other health benefits for mothers or infants (11).

The USPSTF considers the potential benefits and harms of screening, and weighs the net benefit when evaluating the evidence for screening. A potential harm of gestational diabetes screening is unnecessary glucose testing and treatment of many women who would not ultimately develop problems related to gestational diabetes. Potential benefits include reduction in maternal preeclampsia, stillbirth, brachial plexus injuries, and clavicular fractures due to macrosomia (4). A major challenge in evaluating the evidence for the benefits and harms of gestational diabetes screening is the range of adverse maternal and neonatal outcomes associated with untreated gestational diabetes. With the USPSTF, we developed an analytic framework





Key questions: 1) Does screening for gestational diabetes lead to a reduction in perinatal morbidity and mortality for mother or infant? A) After 24 weeks' gestation? B) During the first trimester and up to 24 weeks' gestation? 2) What are the sensitivities, specificities, reliabilities, and yields of current screening tests for gestational diabetes? A) After 24 weeks' gestation? B) During the first trimester and up to 24 weeks' gestation? B) During the first trimester and up to 24 weeks' gestation? B) During the first trimester and up to 24 weeks' gestation? B) During the first trimester and up to 24 weeks' gestation? B) During the first trimester and up to 24 weeks' gestation? B) During the first trimester and up to 24 weeks' gestation? B) During the first trimester and up to 24 weeks' gestation? B) During the first trimester and up to 24 weeks' gestation? B) During the first trimester and up to 24 weeks' gestation? B) During the first trimester and up to 24 weeks' gestation? B) During the first trimester and up to 24 weeks' gestation? B) During the first trimester and up to 24 weeks' gestation? B) During the first trimester and up to 24 weeks' gestation? B) During the first trimester and up to 24 weeks' gestation? B) During the first trimester and up to 24 weeks' gestation? A) What are the adverse effects associated with screening for gestational diabetes? 5) What are the adverse effects associated with treatment of gestational diabetes? GDM = gestational diabetes mellitus; NICU = neonatal intensive care unit.

(Figure 1) that incorporated 5 key questions to guide the current systematic review:

1. Does screening for gestational diabetes lead to a reduction in perinatal morbidity and mortality for mother or infant? A) After 24 weeks' gestation? B) During the first trimester and up to 24 weeks' gestation?

2. What are the sensitivities, specificities, reliabilities, and yields of current screening tests for gestational diabetes? A) After 24 weeks' gestation? B) During the first trimester and up to 24 weeks' gestation?

3. Does treatment of gestational diabetes lead to reduction in perinatal morbidity and mortality for mother or infant? A) After 24 weeks' gestation? B) During the first trimester and up to 24 weeks' gestation?

4. What are the adverse effects associated with screening for gestational diabetes?

5. What are the adverse effects associated with treatment of gestational diabetes?

METHODS

We followed the USPSTF's standard methods for systematic reviews and rating the quality of evidence (12).

Data Sources and Searches

For each key question, we searched the following databases for literature published from January 2000 to 15 November 2007: MEDLINE, Cochrane Central Registry of Controlled Trials, Cochrane Database of Systematic Reviews, Database of Abstracts of Reviews of Effects, Health Technology Assessment Database, and National Institute for Health and Clinical Excellence. These searches were supplemented by a search for literature on screening before 24 weeks' gestation published from 1966 to 1999 (Appendix Table 1, available at www.annals.org). Articles were also obtained from outside experts and through reviewing bibliographies of other relevant articles and systematic reviews. Two authors also reviewed all articles cited in the 2003 USPSTF evidence synthesis (11).

Study Selection

We included studies that examined 1 or more of the selected outcomes and used the 1- or 2-step screening method and the diagnostic criteria of the American Diabetes Association, American College of Obstetricians and Gynecologists, or World Health Organization (1, 2, 9, 13, 14). The 1-step method (an oral glucose tolerance test), in which a 75-g or 100-g oral glucose load is administered in a fasting state without previous plasma or serum screening (1), is most commonly used outside the United States. The 2-step method is common in the United States and involves an initial test after administration of 50 g of glucose (1, 2, 14), followed by an oral glucose tolerance test to confirm the diagnosis for patients with an abnormal initial result (glucose level, \geq 7.2 mmol/L [\geq 130 mg/dL] or \geq 7.8 mmol/L [\geq 140 mg/dL]).

Using inclusion criteria developed for each key question (described in Appendix Table 2, available at www .annals.org), we first sought randomized trials to assess the potential benefit of gestational diabetes screening and treatment in improving final health outcomes, and then prospective cohort studies if trials were not available. Any study design was considered in the evaluation of potential harms. Inclusion criteria were also less stringent for study harms.

Data Extraction and Quality Assessment

Literature searches were focused for each key question but were reviewed with all key questions in mind. Neonatal outcomes evaluated were mortality (stillbirth or neonatal death); brachial plexus injury; clavicular fracture; and neonatal intensive care for hypoglycemia, hyperbilirubinemia, or the respiratory distress syndrome. Maternal outcomes were mortality and preeclampsia or pregnancyinduced hypertension.

For all included studies, 1 primary reviewer abstracted relevant information into standardized evidence tables (full evidence review available at www.ahrq.gov/clinic/uspstfix .htm). A second reviewer checked the abstracted data for accuracy. Two investigators critically appraised and rated the quality of all included articles by using USPSTF quality criteria (12). If the investigators disagreed on study content or quality, a third investigator reviewed the study and disagreements were resolved by consensus.

Data Synthesis

Studies were synthesized qualitatively rather than quantitatively because of heterogeneity and were categorized according to whether diagnosis and treatment occurred before or after 24 weeks' gestation and whether the comparison was against no treatment or a comparison treatment. Because this was a qualitative synthesis, we reported the statistics as published in the original studies; when reported, we used the 95% CI. If the 95% CI was not available, we reported a P value. Studies evaluating the harms of screening were evaluated individually because of the variety of instruments used to measure the psychological effect of screening.

Role of the Funding Source

The Agency for Healthcare Research and Quality funded this work, provided project oversight, and assisted with internal and external review of the draft evidence synthesis. The authors worked with 4 USPSTF members to develop the analytic framework and resolve issues involving the scope of the review.

RESULTS

We reviewed 1607 English-language abstracts and 288 full-text articles. Figure 2 summarizes the search and selection process, which resulted in the inclusion of the following articles: 7 randomized, controlled trials reported in 8 publications that tested interventions that alter glycemic control and reported specified health outcomes in women receiving a diagnosis at 24 weeks' gestation or later (key question 3A) (15–22); 1 prospective study addressing treatment of women in whom gestational diabetes was diagnosed before 24 weeks' gestation (key question 3B) (23); and 3 studies reporting harms of screening for gestational diabetes (key question 4) (24–26). One additional article, along with 6 of the 8 articles related to key question 3,

768 20 May 2008 Annals of Internal Medicine Volume 148 • Number 10

reported adverse effects of treatment (key question 5) (15– 19, 21, 27). The details of each included study are available in the full evidence tables (available at www.ahrq.gov/clinic /uspstfix.htm). **Appendix Table 3** (available at www.annals .org) summarizes the excluded studies. The **Table** displays study-level summaries of the data.

Key Question 1

Does screening for gestational diabetes lead to a reduction in perinatal morbidity and mortality for mother or infant? A) After 24 weeks' gestation? B) During the first trimester and up to 24 weeks' gestation?

We identified no randomized, controlled trials of screening and subsequent treatment.

Key Question 2

What are the sensitivities, specificities, reliabilities, and yields of current screening tests for gestational diabetes? A) After 24 weeks' gestation? B) During the first trimester and up to 24 weeks' gestation?

No articles met our inclusion criteria for this key question. Although 2 studies reported the sensitivity or specificity of gestational diabetes screening for at least 1 of the specified health outcomes (28, 29), both were limited by using a mixture of treated and untreated women to evaluate sensitivity and specificity and by lack of blinding of treating providers to screening results. The pending Hyperglycemia and Adverse Pregnancy Outcome prospective cohort study of 25 000 pregnant women will probably address these limitations (30). In sum, there was little available evidence on sensitivity and specificity for our primary health outcomes; evidence was available only for macrosomia, which was not an outcome of primary interest to us.

Key Question 3

Does treatment of gestational diabetes lead to reduction in perinatal morbidity and mortality for mother or infant? A) After 24 weeks' gestation? B) During the first trimester and up to 24 weeks' gestation?

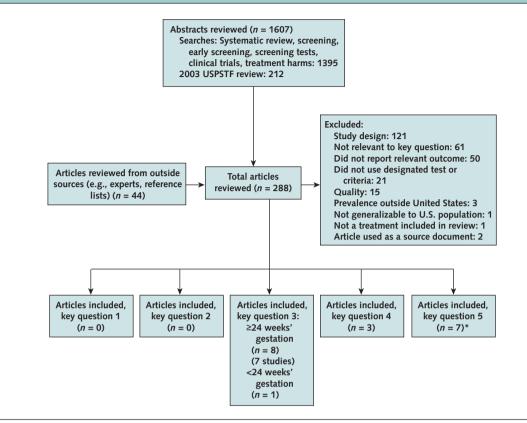
Seven randomized, controlled trials of gestational diabetes treatment after 24 weeks' gestation (15–22) and 1 prospective cohort study (23) compared outcomes of women given a diagnosis at the first prenatal visit with outcomes of women given a diagnosis after 24 weeks' gestation. **Appendix Tables 4** and 5 (available at www.annals .org) summarize these studies, and details are available in the full evidence review (www.ahrq.gov/clinic/uspstfix .htm).

Diagnosis and Treatment at More Than 24 Weeks' Gestation

Treatment versus No Treatment of Gestational Diabetes. We found 2 eligible randomized, controlled trials that tested treatment versus no treatment of gestational diabetes detected in universal screening programs. We judged 1 to be good quality (16) and the other to be fair quality (22).

The good-quality ACHOIS (Australian Carbohydrate Intolerance Study in Pregnant Women) study was a multicenter, blinded, randomized, controlled trial that in-

Figure 2. Search results by key question.



USPSTF = U.S. Preventive Services Task Force. *Six of these articles are also included in the results from key question 3.

cluded 1000 women and was conducted at 14 sites in Australia and 4 sites in the United Kingdom (16). It was designed to determine whether the treatment of mild gestational diabetes would reduce perinatal complications and to assess the effects of treatment on maternal outcomes, mood, and quality of life. Inclusion criteria were a singleton or twin pregnancy at 16 to 30 weeks' gestation and positive result on 2-step screening for mild gestational diabetes by current World Health Organization criteria with a 75-g oral glucose tolerance test (2-hour glucose level, 7.8 to 11.0 mmol/L [140 to 200 mg/dL] and fasting plasma glucose level <7.8 mmol/L [<140 mg/dL]). At the time of the study, these glucose criteria were defined by the World Health Organization as glucose intolerance of pregnancy (that is, intermediate between normal and gestational diabetes), and thus it was considered ethical to randomly assign and evaluate treatment compared with a blinded untreated group. The intervention group received both individualized dietary advice and instructions to selfmonitor glucose levels 4 times daily until glucose values were at the normoglycemic goal (fasting glucose level of 3.5 to 5.0 mmol/L [63 to 99 mg/dL]) for 2 weeks. Insulin treatment was initiated and the dosage titrated as needed to achieve glycemic goals (20% of women in the intervention group required insulin). The treated group gained statistically significantly less weight during pregnancy than the untreated group (8.1 vs. 9.8 kg; adjusted mean difference, -1.4 kg [95% CI, -2.3 to -0.4 kg]), but the study did not collect data on glucose values (Crowther CA. Personal communication. 25 July 2006.) and therefore does not allow estimation of the relative effect of glycemic control compared with weight control on outcomes.

The rate of serious perinatal complications (stillbirth or neonatal death, shoulder dystocia, bone fracture, or nerve palsy) was lower in the treated group than in the untreated group after adjustment for maternal age, race, and parity (relative risk, 0.33 [CI, 0.14 to 0.75]). The relative risk for these individual perinatal outcomes was not calculated between groups because no patients in the treatment group died or developed bone fracture or nerve palsy. Overall, 7 infants in the treatment group had serious perinatal complications (all shoulder dystocia) compared with 23 infants in the untreated group (5 who died, 1 with a fractured humerus, 3 with nerve palsy, and 16 with shoulder dystocia). Shoulder dystocia was not a specified health outcome for this evidence review, and critics of ACHOIS believe that the composite outcome was misleading because shoulder dystocia accounted for most adverse outcomes (31). The ACHOIS investigators did not specifically report the rate of admission to the neonatal intensive care unit

CLINICAL GUIDELINES Screening for Gestational Diabetes Mellitus

Studies, n (Reference)	Design	Limitation	Consistency	Applicability	Over Qual
A. After 24 weeks' ges		l to a reduction in perinatal mo	orbidity and mortality for mother or i	nfant?	
No evidence	-	-	-	-	-
No evidence	ester and up to 24 weeks -	s' gestation? –	-	-	-
A. After 24 weeks' ges		bilities, and yields of current s	creening tests for gestational diabete	rs?	
No evidence B. During the first trime No evidence	ester and up to 24 weeks	- s' gestation?	-	-	-
¢Q3: Does treatment of و A. After 24 weeks' gest Treated vs. untreated	tation?	to a reduction in perinatal mo	rbidity and/or mortality for mother o	r infant?	
2 (16, 22)	RCT	No serious limitations. 1 of 2 RCTs occurred 40 y ago, when ability to achieve tight glucose control was limited.	No inconsistencies	Studies conducted in inner-city Boston (race/ethnicity not reported) and Australia (75% white).	Goo
Trials of treatment co 6 (15, 17-21)	omparisons RCT	3 of the 6 studies	Studies varied in treatment tested,	4 of 6 trials included	Fair
		evaluated <75 women.	but none had serious inconsistencies with other trials regarding outcomes.	predominantly Hispanic women and limited numbers of other ethnic groups.	
	ester and up to 24 weeks	s' gestation?			
1 (23)	Prospective cohort	Hypertension categories were not defined.	Not applicable	Conducted in Spain.	Fair
		h screening for gestational dia			
3 (24–26)	2 prospective cohort; 1 cross-sectional	No serious limitations. Studies did not attempt to isolate the psychological effect of antenatal surveillance, such as the modified biophysical profile. Antenatal surveillance is presumed to be more common among women with gestational diabetes and thus represented by the diagnosis itself.	No serious inconsistencies	2 Australian studies and 1 U.S. study; all included primarily white women.	Fair
Q5: What are the adver	se effects associated with	h treatment of gestational diab	etes?		
7 (15–19, 21, 27)	RCT, 1 prospective cohort	Limited data available; only 2 of the studies included >100 women with gestational diabetes.	No serious inconsistencies	1 RCT is Australian, but reasonably representative of U.S. primary care practice; the RCT included 75% white women; the remaining studies included primarily Hispanic women.	Fair

* FPG = fasting plasma glucose; GCT = glucose challenge test; KQ = key question; OGTT = oral glucose tolerance test; RCT = randomized, controlled trial; RR = relative risk.

Table—Continued	
Summary of Findings	Comment
-	-
-	-
Maternal: Reported in only 1 study; gestational hypertension reduced with treatment compared with no treatment (adjusted RR, 0.70 [95% CI, 0.51–0.95]). Neonatal: Composite outcome (stillbirth, neonatal death, shoulder dystocia, bone fracture, and nerve palsy) reduced with treatment of mild gestational diabetes compared with no treatment (adjusted RR, 0.33 [CI, 0.14–0.75]); 0 vs. 5 stillbirths/neonatal deaths with treatment vs. no treatment. Older study did not find a significant difference in perinatal mortality (only macrosomia improved with treatment).	Both used 50-g GCT; recent study used 75-g diagnostic OGTT and included only women with mild gestational diabetes (FPG level < 7.8 mmol/L [<140 mg/dL] and 2-h OGTT level 7.8–11.0 mmol/L [140–198 mg/dL]).
Maternal: None reported maternal death or found significant differences in gestational hypertension with treatment. Neonatal: Outcomes did not differ with treatment or improved if treatment improved glycemic control (e.g., neonatal hyperbilirubinemia and hypoglycemia).	No evidence available for metformin. The Metformin in Gestational Diabetes trial is in progress.
Maternal: Women with early-onset gestational diabetes (first antenatal visit) were significantly more likely to have preexisting chronic hypertension, hypertension, combined preeclampsia (preeclampsia and superimposed preeclampsia) than those diagnosed before 24 weeks. <i>Neonatal:</i> Neonates of women with early-onset gestational diabetes were more likely to have perinatal death and hypoglycemia.	-
<i>Maternal:</i> Limited data are mixed on whether anxiety/quality of life is worsened in the first several weeks after screening. The RCT found no differences between women who screened positive vs. those who screened negative in measures of anxiety, depression, or concern for baby's health immediately after screening or later in pregnancy. The prospective cohort study found that health perceptions (in a minority of self-reported health domains) were worse at 30 weeks' gestation among screening-positive women but did not differ at 36 weeks' gestation or 6 weeks' postpartum. The cross-sectional study found no differences in anxiety or depression at 35 weeks. <i>Neonatal:</i> No adverse effects identified in the literature.	_
Maternal: No maternal deaths were reported. Clinically significant maternal hypoglycemia was rarely reported, regardless of type of treatment. No evidence supported psychological harm with treatment. On the contrary, 1 RCT found a statistically significant reduction in postpartum depression (based on the Edinburgh Postnatal Depression Scale questionnaire) among women treated for gestational diabetes compared with those not treated (adjusted RR, 0.46 [Cl, 0.29–0.73]). Neonatal: Limited data in small studies found no harm to the fetus; we found no good-quality data on other potential harms to the offspring associated with maternal treatment of gestational diabetes.	No data are available for metformin.

CLINICAL GUIDELINES Screening for Gestational Diabetes Mellitus

but identified no statistically significant differences by treatment group in infants who required intravenous therapy for hypoglycemia, phototherapy for jaundice, or supplemental oxygen more than 4 hours after birth (**Appendix Table 5**, available at www.annals.org). Women in the treatment group had a 30% lower risk for preeclampsia or gestational hypertension compared with untreated patients (12% vs. 18%; adjusted relative risk, 0.70 [CI, 0.51 to 0.95]).

A fair-quality randomized, controlled trial reported in 1966 (22) found that treatment in a screened population of women at high risk for gestational diabetes reduced macrosomia but not perinatal death. Initial treatment was a small daily dose of insulin (10 units per day). Of note, this trial occurred when home glucose monitoring was unavailable; thus, the ability to achieve tight glycemic control was limited.

Treatment Comparisons for Gestational Diabetes. Five randomized, controlled trials (reported in 6 publications) compared different treatment strategies for gestational diabetes. One was good quality and the other fair quality, and none blinded participants to treatment. Heterogeneity of treatment precluded quantitative synthesis.

The best comparative evidence came from a trial of 404 predominantly Latina women with gestational diabetes in whom diet therapy had failed and were randomly assigned to receive glyburide or insulin (glyburide is not currently Food and Drug Administration–approved for gestational diabetes). The investigators found excellent and similar control in both groups (mean glycosylated hemoglobin level, 5.7% in the glyburide group and 5.6% in the insulin group) and no differences in maternal weight gain or neonatal outcomes (20).

A fair-quality trial (n = 68) compared women who had mild gestational diabetes treated with diet and home glucose monitoring to women treated with diet and no monitoring (15). Compared with the unmonitored group, the glucose-monitored group achieved statistically significantly lower glycosylated hemoglobin levels at 32 weeks, with no significant difference in hypoglycemia frequency and no neonatal deaths in either group.

Another trial compared insulin given 4 versus 2 times per day and found mean hemoglobin A_{1c} values of 5.5% and 5.8%, respectively (mean difference, -0.3% [CI, -0.4% to -0.2%]) (21). The only perinatal death occurred with a mother in the twice-daily insulin (less intensive) treatment group. The relative risks for neonatal hypoglycemia (0.12 [CI, 0.02 to 0.97]) and hyperbilirubinemia (0.51 [CI, 0.29 to 0.91]) were also lower with more frequent dosing.

Diagnosis and Treatment before 24 Weeks' Gestation: Early versus Late Screening

We identified no randomized, controlled trials of screening and treatment before 24 weeks' gestation in

high-risk women. However, in a fair-quality prospective cohort study (23), women with early-onset gestational diabetes were more likely to have hypertension (18.5% vs. 5.9%; P = 0.006), mostly because of a higher rate of preexisting chronic hypertension (10.8% vs. 2.4%; P =0.010); were more likely to have preeclampsia (6.2% vs. 0.6%; P = 0.020); and had higher mean fasting, 2-hour postprandial, and predinner glucose levels. In addition, 33.9% of women with an early diagnosis of gestational diabetes required insulin, compared with 7.1% of those given a late diagnosis (P < 0.001). The neonates of women with an early diagnosis were more likely to have perinatal death (6% vs. 0%; P = 0.020) and hypoglycemia (8% vs. 0%; P = 0.005) but not respiratory distress (5-minute Apgar score <7) or admission to an intensive care unit.

Key Question 4

What are the adverse effects associated with screening for gestational diabetes?

Three fair-quality studies (2 prospective cohort and 1 cross-sectional) addressed the psychological effect and burden of screening, which we considered to be the primary harms associated with screening (24-26).

The first cohort study assessed 209 Australian women by using the Spielberger State-Trait Anxiety Inventory, the Edinburgh Postnatal Depression Scale, and the Short-Form 36 (SF-36) before gestational diabetes screening at 24 to 28 weeks and again at about 36 weeks (24). The investigators found no statistically significant associations of anxiety, depression, or concern for the baby's health with glucose challenge test results. Of note, women in the late third trimester who had negative results reported less vitality and greater social functioning than those who had positive results, but the researchers found no differences in any other SF-36 domain. Women with negative glucose challenge results were more likely than those with positive results to rate their screening experience as positive (77%) vs. 57%; P < 0.010), but they did not differ in likelihood of requesting screening during subsequent pregnancies.

The other cohort study involved 50 women with gestational diabetes and 50 with normal glucose tolerance. The gestational diabetes group had higher mean scores on the Mental Health Inventory 5 (13.9 [SD, 4.8] vs. 11.4 [SD, 3.8]; P = 0.004) and higher mean anxiety scores on the Spielberger State-Trait Anxiety Inventory (40.6 [SD, 13.3] vs. 34.2 [SD, 9.9]; P = 0.007) than women with normal glucose tolerance at 30 weeks' gestation (26). There were no statistically significant differences, however, at 36 weeks' gestation or 6 weeks' postpartum. The gestational diabetes and control groups also did not differ in attitudes about gestational diabetes testing during any assessment period.

The cross-sectional study assessed psychological status around 35 weeks' gestation in 68 women with gestational diabetes and 50 nondiabetic pregnant controls (25). The researchers found no differences between groups in mood according to the Profile of Mood States Bipolar Form.

Key Question 5

What are the adverse effects associated with treatment of gestational diabetes?

Potential adverse effects of gestational diabetes treatment included physical (maternal hypoglycemia, maternal side effects of oral hypoglycemic agents or insulin, teratogenicity in the neonate) and psychological effects. Two good-quality (16, 19) and 5 fair-quality (15, 17, 18, 21, 27) studies addressed this question.

Treatment versus No Treatment of Gestational Diabetes

An analysis of ACHOIS compared measures of quality of life, depression, and anxiety between subsets of 332 (of 490) treated and 350 (of 510) untreated women (16). Six weeks after diagnosis, the treated and untreated groups differed significantly on 6 quality-of-life components on the SF-36, with all differences favoring treatment (32, 33). At 3 months' postpartum, 3 SF-36 components (physical functioning, general health, and overall physical component) were better with treatment. Five of the 6-week differences, however, were no longer statistically significant (16). The relative risk for postpartum depression was 0.46 (CI, 0.29 to 0.73) with gestational diabetes treatment compared with no treatment. Scores on the Spielberger State-Trait Anxiety Inventory did not differ between treated and untreated women 6 weeks after diagnosis or 3 months' postpartum. These analyses did not report hypoglycemia rates.

Studies Comparing Gestational Diabetes Treatments

A good-quality randomized, controlled trial evaluated potential harms of glyburide versus insulin (19). Only 4 women in the glyburide group, compared with 41 in the insulin group, experienced hypoglycemia (glucose level <2.2 mmol/L [<40 mg/dL]; P = 0.030), and none of the women reported severe hypoglycemia.

A fair-quality randomized, controlled trial of primarily Latina women randomly assigned to neutral protamine Hagedorn insulin (NPH) plus insulin lispro (an insulin analogue) versus NPH plus regular insulin assessed the safety of lispro (18). Maternal hypoglycemia (glucose level <3.1 mmol/L [<55 mg/dL]) was rare in both groups before all meals. However, the only statistically significant difference in number of hypoglycemic episodes was for fasting prebreakfast measurements (a mean of 0.93% [SD, 1.04%] of measures in the regular insulin group were in the hypoglycemic range vs. 0.65% [SD, 0.13%] of those in the lispro group; P = 0.025).

Of the remaining fair-quality studies, only 1 reported on maternal hypoglycemia (21). Of 274 Israeli women with gestational diabetes who were randomly assigned to insulin treatment 4 times daily (compared with 2 times daily), excellent glycemic control further improved with 4-times-daily insulin (mean hemoglobin A_{1c} value, 5.5% vs. 5.8%; mean difference, -0.3% [CI, -0.4% to -0.2%]) but did not increase hypoglycemic episodes necessitating help from another person (21). Another trial comparing preprandial versus postprandial glucose monitoring to guide insulin treatment in gestational diabetes did not report specific rates of maternal hypoglycemia (17). However, there were no significant differences between the treatment groups in hospitalization to optimize glycemic control during pregnancy (relative risk, 0.7 [CI, 0.2 to 3.1] for preprandial vs. postprandial monitoring) (17). One fair-quality prospective cohort study used the Profile of Mood States Bipolar Form to evaluate emotional adjustment to diagnosis and treatment of gestational diabetes in 206 women with newly diagnosed gestational diabetes who required diet or insulin therapy and 95 pregnant controls (27). The overall mean values on each of the 6 mood scales did not statistically significantly differ between the diet- or insulin-treated groups. In analyses that stratified good versus poor glycemic control, women with better control had significantly better mood scores.

DISCUSSION

We identified no randomized, controlled trials of gestational diabetes screening at 24 weeks' gestation or later. We believe it is unlikely that such a study will ever be conducted in the United States given the relatively common clinical practice of gestational diabetes screening and institutionalized ethical constraints for research in human subjects. We also found no high-quality evidence on sensitivity or specificity of gestational diabetes screening for primary neonatal outcomes (stillbirth; neonatal death; brachial plexus injury; clavicular fracture; and neonatal intensive care for hypoglycemia, hyperbilirubinemia, or the respiratory distress syndrome) or for primary maternal outcomes (death and preeclampsia or pregnancy-induced hypertension). However, we did find new good-quality evidence that treatment of a screening-detected population with mild gestational diabetes reduced serious neonatal (as a composite outcome) and maternal (preeclampsia or gestational hypertension) outcomes in a population similar to the United States in ethnicity and obesity (16). This new evidence adds to evidence from a 1966 study that found a reduction in macrosomia with gestational diabetes treatment compared with no treatment (22). Several of the trials comparing gestational diabetes treatments also suggest that improved glycemic control with intensified management (whether postprandial monitoring or insulin given 4 times daily) reduces perinatal complications.

Regarding potential harms associated with gestational diabetes screening at 24 weeks' gestation or later and treatment, evidence suggests that during the first few weeks after screening, women with positive results on screening for gestational diabetes may report higher anxiety, more psychological distress, and poorer perceptions of their gen-

CLINICAL GUIDELINES Screening for Gestational Diabetes Mellitus

eral health than women with negative results. However, these differences do not persist into the late third trimester or postpartum period. There also appears to be no longterm differences between women with positive and those with negative screening results in the experience of screening or likelihood of requesting screening for gestational diabetes during future pregnancies. Limited evidence suggests that quality of life is not worse in women receiving gestational diabetes treatment than in women not receiving treatment.

Our review found limited evidence on screening and treating gestational diabetes diagnosed before 24 weeks' gestation. One fair-quality prospective cohort study suggests that an early diagnosis of gestational diabetes may represent pregestational diabetes, because women given an early diagnosis were more likely to require insulin and had a higher proportion of perinatal deaths and neonatal hypoglycemia than those with a late diagnosis. The number of U.S. women who are obese and thus are at risk for both type 2 diabetes and gestational diabetes is increasing; thus, data on the risks and benefits of early gestational diabetes screening would be useful.

This review had several limitations. First, there is no consistent standard for gestational diabetes screening or diagnosis. The USPSTF limited this review to current national and international standard criteria for gestational diabetes diagnosis to maintain consistency in interpreting potential benefits and harms. This consistent definition resulted in eliminating some studies considered in other reviews. Second, we only assessed potential benefits of gestational diabetes screening during the perinatal and immediate postpartum period. It is well recognized that women who develop gestational diabetes during pregnancy have an increased risk for future type 2 diabetes after pregnancy (34), and long-term benefits to a mother or her future child might arise from gestational diabetes screening during pregnancy. Third, we reviewed a select group of outcomes. We did not systematically review intermediate outcomes (such as macrosomia, cesarean section/operative delivery, induction of labor, perineal lacerations, shoulder dystocia), but we did abstract and describe these outcomes when they were reported in the studies that addressed our primary outcomes (available in the full review at www.ahrq .gov/clinic/uspstfix.htm). Of note, ACHOIS found that, in women receiving gestational diabetes treatment, there was improvement in a composite outcome that included intermediate outcomes plus the primary outcomes that were the focus of this review. Fourth, the USPSTF also explicitly excluded antepartum surveillance (for example, ultrasound and non-stress test evaluations of the pregnancy to determine whether delivery should be induced) from the scope of this review. Finally, the economics of gestational diabetes screening was beyond the scope of this update.

Ongoing studies will address important gaps in the literature. The Hyperglycemia and Adverse Pregnancy Outcome study, a prospective cohort study of 25 000 preg-

nant women screened at 24 to 32 weeks' gestation in 10 countries, is nearing completion. This study will provide information on how glycemic level may relate to outcomes (cesarean section rates, fetal size, neonatal hypoglycemia, and fetal hyperinsulinemia) and will help to identify an ideal diagnostic threshold (35). A multicenter randomized, controlled trial in the Maternal-Fetal Medicine Units Network is studying outcomes with treatment versus no treatment of mild gestational diabetes detected by a 2-step approach. For the 1-hour 50-g glucose challenge test, values were 7.5 mmol/L (135 mg/dL) to 11.1 mmol/L (200 mg/dL); for the 3-hour 100-g oral glucose challenge test, a normal fasting level was less than 5.3 mmol/L (<95 mg/dL), and 2 of the 3 remaining postchallenge measurements were abnormal (36-38). Other trials are evaluating the efficacy and safety of metformin in pregnancy (39, 40).

Unfortunately, no high-quality evidence is available on screening and treatment of gestational diabetes among high-risk women in the first trimester. Screening can identify previously unrecognized type 2 diabetes and the transient abnormality of glucose tolerance during pregnancy both currently defined as gestational diabetes. It is important to evaluate the effect of these gestational diabetes conditions on maternal and fetal outcomes separately in future studies.

From Kaiser Permanente Northwest, Portland, Oregon, and Sansum Diabetes Research Institute, Santa Barbara, California.

Acknowledgment: The authors thank their expert reviewers for feedback and guidance, in particular Marie-Aline Charles, MD; David Hadden, MD; Boyd Metzger, MD; and Catherine Spong, MD. They also thank Martie Succe and Kevin Lutz, MFA, for their editorial assistance; Taryn Cardenas for her technical assistance; and Paula Smith for her overall help with managing the project.

Grant Support: This study was conducted by the Oregon Evidencebased Practice Center under contract to the Agency for Healthcare Research and Quality (contract 290-02-0024, task order 2).

Potential Financial Conflicts of Interest: None disclosed.

Requests for Single Reprints: Reprints are available from the Agency for Healthcare Research and Quality Web site (www.preventiveservices .ahrq.gov).

Current author addresses are available at www.annals.org.

References

1. American Diabetes Association. Diagnosis and classification of diabetes mellitus. Diabetes Care. 2006;29 Suppl 1:S43-8. [PMID: 16373932]

2. American College of Obstetricians and Gynecologists Committee on Practice Bulletins—Obstetrics. ACOG Practice Bulletin. Clinical management guidelines for obstetrician-gynecologists. Number 30, September 2001 (replaces Technical Bulletin Number 200, December 1994). Gestational diabetes. Obstet Gynecol. 2001;98:525-38. [PMID: 11547793]

3. Metzger BE, Coustan DR. Summary and recommendations of the Fourth International Workshop-Conference on Gestational Diabetes Mellitus. The Organizing Committee. Diabetes Care. 1998;21 Suppl 2:B161-7. [PMID:

9704245]

4. Metzger BE, Buchanan TA, Coustan DR, de Leiva A, Dunger DB, Hadden DR, et al. Summary and recommendations of the Fifth International Workshop-Conference on Gestational Diabetes Mellitus. Diabetes Care. 2007;30 Suppl 2:S251-60. [PMID: 17596481]

5. Jovanovic L, Pettitt DJ. Gestational diabetes mellitus. JAMA. 2001;286: 2516-8. [PMID: 11722247]

6. Ahluwalia IB, Mack KA, Mokdad A. Report from the CDC. Changes in selected chronic disease-related risks and health conditions for nonpregnant women 18-44 years old BRFSS. J Womens Health (Larchmt). 2005;14:382-6. [PMID: 15989409]

7. Dabelea D, Snell-Bergeon JK, Hartsfield CL, Bischoff KJ, Hamman RF, McDuffie RS. Kaiser Permanente of Colorado GDM Screening Program. Increasing prevalence of gestational diabetes mellitus (GDM) over time and by birth cohort: Kaiser Permanente of Colorado GDM Screening Program. Diabetes Care. 2005;28:579-84. [PMID: 15735191]

 Ferrara A, Kahn HS, Quesenberry CP, Riley C, Hedderson MM. An increase in the incidence of gestational diabetes mellitus: Northern California, 1991-2000. Obstet Gynecol. 2004;103:526-33. [PMID: 14990417]

9. Alberti KG, Zimmet PZ. Definition, diagnosis and classification of diabetes mellitus and its complications. Part 1: diagnosis and classification of diabetes mellitus provisional report of a WHO consultation. Diabet Med. 1998;15:539-53. [PMID: 9686693]

10. American College of Obstetricians and Gynecologists. ACOG Committee Opinion number 315, September 2005. Obesity in pregnancy. Obstet Gynecol. 2005;106:671-5. [PMID: 16135613]

11. Brody SC, Harris R, Lohr K. Screening for gestational diabetes: a summary of the evidence for the U.S. Preventive Services Task Force. Obstet Gynecol. 2003;101:380-92. [PMID: 12576264]

12. Harris RP, Helfand M, Woolf SH, Lohr KN, Mulrow CD, Teutsch SM, et al. Methods Work Group, Third US Preventive Services Task Force. Current methods of the US Preventive Services Task Force: a review of the process. Am J Prev Med. 2001;20:21-35. [PMID: 11306229]

13. American Diabetes Association. Standards of medical care in diabetes—2006. Diabetes Care. 2006;29 Suppl 1:S4-42. [PMID: 16373931]

14. Turok DK, Ratcliffe SD, Baxley EG. Management of gestational diabetes mellitus. Am Fam Physician. 2003;68:1767-72. [PMID: 14620596]

15. Bancroft K, Tuffnell DJ, Mason GC, Rogerson LJ, Mansfield M. A randomised controlled pilot study of the management of gestational impaired glucose tolerance. BJOG. 2000;107:959-63. [PMID: 10955425]

16. Crowther CA, Hiller JE, Moss JR, McPhee AJ, Jeffries WS, Robinson JS. Australian Carbohydrate Intolerance Study in Pregnant Women (ACHOIS) Trial Group. Effect of treatment of gestational diabetes mellitus on pregnancy outcomes. N Engl J Med. 2005;352:2477-86. [PMID: 15951574]

17. de Veciana M, Major CA, Morgan MA, Asrat T, Toohey JS, Lien JM, et al. Postprandial versus preprandial blood glucose monitoring in women with gestational diabetes mellitus requiring insulin therapy. N Engl J Med. 1995;333:1237-41. [PMID: 7565999]

18. Jovanovic L, Ilic S, Pettitt DJ, Hugo K, Gutierrez M, Bowsher RR, et al. Metabolic and immunologic effects of insulin lispro in gestational diabetes. Diabetes Care. 1999;22:1422-7. [PMID: 10480503]

19. Langer O, Conway DL, Berkus MD, Xenakis EM, Gonzales O. A comparison of glyburide and insulin in women with gestational diabetes mellitus. N Engl J Med. 2000;343:1134-8. [PMID: 11036118]

20. Langer O, Yogev Y, Xenakis EM, Rosenn B. Insulin and glyburide therapy: dosage, severity level of gestational diabetes, and pregnancy outcome. Am J Obstet Gynecol. 2005;192:134-9. [PMID: 15672015]

21. Nachum Z, Ben-Shlomo I, Weiner E, Shalev E. Twice daily versus four times daily insulin dose regimens for diabetes in pregnancy: randomised controlled trial. BMJ. 1999;319:1223-7. [PMID: 10550081]

22. O'Sullivan JB, Gellis SS, Dandrow RV, Tenney BO. The potential diabetic and her treatment in pregnancy. Obstet Gynecol. 1966;27:683-9. [PMID: 5936737]

23. Bartha JL, Martinez-Del-Fresno P, Comino-Delgado R. Gestational diabetes mellitus diagnosed during early pregnancy. Am J Obstet Gynecol. 2000;182: 346-50. [PMID: 10694335]

24. Rumbold AR, Crowther CA. Women's experiences of being screened for gestational diabetes mellitus. Aust N Z J Obstet Gynaecol. 2002;42:131-7. [PMID: 12069138]

25. Spirito A, Williams C, Ruggiero L, Bond A, McGarvey ST, Coustan D. Psychological impact of the diagnosis of gestational diabetes. Obstet Gynecol. 1989;73:562-6. [PMID: 2648224]

26. Daniells S, Grenyer BF, Davis WS, Coleman KJ, Burgess JA, Moses RG. Gestational diabetes mellitus: is a diagnosis associated with an increase in maternal anxiety and stress in the short and intermediate term? Diabetes Care. 2003; 26:385-9. [PMID: 12547867]

27. Langer N, Langer O. Emotional adjustment to diagnosis and intensified treatment of gestational diabetes. Obstet Gynecol. 1994;84:329-34. [PMID: 8058225]

28. Dodd JM, Crowther CA, Antoniou G, Baghurst P, Robinson JS. Screening for gestational diabetes: the effect of varying blood glucose definitions in the prediction of adverse maternal and infant health outcomes. Aust N Z J Obstet Gynaecol. 2007;47:307-12. [PMID: 17627686]

29. Cheng YW, Esakoff TF, Block-Kurbisch I, Ustinov A, Shafer S, Caughey AB. Screening or diagnostic: markedly elevated glucose loading test and perinatal outcomes. J Matern Fetal Neonatal Med. 2006;19:729-34. [PMID: 17127496] 30. Hadden DR, Persson B, Coustan DR, Dyer AR, Hod M, Lowe LP, et al. An approach to translating results of the Hyperglycemia and Adverse Pregnancy Outcome (HAPO) study. In: Proceedings of 43rd Annual Meeting of the European Association for the Study of Diabetes. Amsterdam, 17–21 September 2007:OP 20.

31. Montori VM, Busse JW, Permanyer-Miralda G, Ferreira I, Guyatt GH. How should clinicians interpret results reflecting the effect of an intervention on composite endpoints: should I dump this lump? [Editorial]. ACP J Club. 2005; 143:A8. [PMID: 16262212]

32. McHorney CA, Ware JE Jr, Rogers W, Raczek AE, Lu JF. The validity and relative precision of MOS short- and long-form health status scales and Dartmouth COOP charts. Results from the Medical Outcomes Study. Med Care. 1992;30:MS253-65. [PMID: 1583937]

33. Stewart AL, Greenfield S, Hays RD, Wells K, Rogers WH, Berry SD, et al. Functional status and well-being of patients with chronic conditions. Results from the Medical Outcomes Study. JAMA. 1989;262:907-13. [PMID: 2754790]

34. Dornhorst A, Rossi M. Risk and prevention of type 2 diabetes in women with gestational diabetes. Diabetes Care. 1998;21 Suppl 2:B43-9. [PMID: 9704226]

35. HAPO Study Cooperative Research Group. The Hyperglycemia and Adverse Pregnancy Outcome (HAPO) Study. Int J Gynaecol Obstet. 2002;78:69-77. [PMID: 12113977]

36. Landon MB, Vickers S. Fetal surveillance in pregnancy complicated by diabetes mellitus: is it necessary? J Matern Fetal Neonatal Med. 2002;12:413-6. [PMID: 12683653]

37. U.S. Department of Health and Human Services. National Institute of Child Health and Human Development Maternal Fetal Medicine Units Network 2006. Accessed at www.bsc.gwu.edu/mfmu/Projects/brieftrl.cgi on 3 April 2008.

38. Landon MB, Thom E, Spong CY, Carpenter M, Mele L, Johnson F, et al. Maternal-Fetal Medicine Units Network, The National Institute of Child Health and Human Development. The National Institute of Child Health and Human Development Maternal-Fetal Medicine Unit Network randomized clinical trial in progress: standard therapy versus no therapy for mild gestational diabetes. Diabetes Care. 2007;30 Suppl 2:S194-9. [PMID: 17596471]

39. Rowan JA, MiG Investigators. A trial in progress: gestational diabetes. Treatment with metformin compared with insulin (the Metformin in Gestational Diabetes [MiG] trial). Diabetes Care. 2007;30 Suppl 2:S214-9. [PMID: 17596475]

40. Moore L, Clokey D, Robinson A. A randomized trial of metformin compared to glyburide in the treatment of gestational diabetes [Abstract]. Am J Obstet Gynecol. 2005;193:S92.

Annals of Internal Medicine

Current Author Addresses: Drs. Hillier, Vesco, and Whitlock; Ms. Pedula; and Ms. Beil: The Center for Health Research, Kaiser Permanente Northwest, 3800 North Interstate Avenue, Portland, OR 97227. Dr. Pettitt: Sansum Diabetes Research Institute, 2219 Bath Street, Santa Barbara, CA 93105.

Appendix Table 1. Search Strategies

Systematic review

Databases: MEDLINE, Database of Abstracts of Reviews of Effects, Health Technology Assessment Database, Cochrane Database of Systematic Reviews 2000–15 November 2007

- 1. "Diabetes, Gestational" [MeSH:NoExp]
- 2. "Fetal Macrosomia" [MeSH]
- 3. "gestational diabetes" [ti]
- 4. gdm[ti]
- 5. macrosomia[ti]
- 6. antepartum[tiab] AND surveillance[tiab]
- 7. 1 OR 2 OR 3 OR 4 OR 5 OR 6
- 8. "gestational diabetes" [tiab]
- 9. "gestational diabetic*"[tiab]
- 10. gdm[tiab]
- 11. macrosomia[tiab]
- 12. 8 OR 9 OR 10 OR 11
- 13. 12 AND (in process[sb] OR publisher[sb])
- 14. 7 OR 13
- 15. 14 AND systematic[sb]
- 16. 14 AND systematic[sb] Field: All Fields, Limits: Publication Date from 2000 to 2006, English

Screening

Database: MEDLINE

- 2000-15 November 2007
- 1. Diabetes, Gestational/
- 2. gestational diabet\$.ti,ab.
- 3. 1 or 2
- 4. Mass Screening/
- 5. screen\$.ti,ab.
- 6. 4 or 5
- 7. 3 and 6
- 8. Diabetes, Gestational/di [Diagnosis]
- 9.7 or 8
- 10. limit 9 to english language
- 11. limit 10 to humans
- 12. limit 10 to animals
- 13. 12 not 11
- 14. 10 not 13
- 15. limit 14 to yr="2000 2006"

Early screening

Database: MEDLINE

1966–1999

- 1. Diabetes, Gestational/
- 2. gestational diabet\$.ti,ab.
- 3. Pregnancy in Diabetics/
- 4. 1 or 2 or 3
- 5. Mass Screening/
- 6. screen\$.ti,ab.
- 7. 5 or 6
- 8. 4 and 7
- 9. Diabetes, Gestational/di [Diagnosis]
- 10. Pregnancy in Diabetics/di [Diagnosis]
- 11. 8 or 9 or 10
- 12. Pregnancy Trimester, First/
- 13. first trimester.ti,ab.
- 14. first pregnancy trimester.ti,ab.
- 15. Pregnancy Trimester, Second/
- 16. second trimester.ti,ab.
- 17. second pregnancy trimester.ti,ab.
- 18. early.ti,ab.
- 19. earlier.ti,ab.
- 20. 12 or 13 or 14 or 15 or 16 or 17 or 18 or 19
- 21. 11 and 20
- 22. limit 21 to english language
- 23. limit 22 to humans
- 24. limit 22 to animals
- 25. 24 not 23
- 26. 22 not 25

^{27.} limit 26 to yr="1966 - 1999"

Screening tests

Database: MEDLINE

- 2000-15 November 2007
- 1. Glucose Tolerance Test/
- 2. oral glucose tolerance.ti,ab.
- 3. ogtt.ti,ab.
- 4. glucose challenge test\$.ti,ab.
- 5. Glucose Intolerance/
- 6. Blood Glucose/
- 7. Diabetes, Gestational/
- 8. gestational diabet\$.ti,ab.
- 9. 1 or 2 or 3 or 4 or 5 or 6 or 7 or 8
- 10. Pregnancy/
- 11. pregnan\$.ti,ab,hw.
- 12. 10 or 11
- 13. 9 and 12
- 14. "Sensitivity and Specificity"/
- 15. "Predictive Value of Tests"/
- 16. ROC Curve/
- 17. specificit\$.ti,ab.
- 18. sensitiv\$.ti,ab.
- 19. predictive value.ti,ab.
- 20. accurac\$.ti.ab.
- 21. False Negative Reactions/
- 22. False Positive Reactions/
- 23. Diagnostic Errors/
- 24. exp "Reproducibility of Results"/
- 25. Reference Values/
- 26. Reference Standards/
- 27. 14 or 15 or 16 or 17 or 18 or 19 or 20 or 21 or 22 or 23 or 24 or 25 or 26
- 28. 13 and 27
- 29. 1 or 2 or 3 or 4
- 30. 12 and 29
- 31. limit 30 to (clinical trial or controlled clinical trial or randomized controlled trial)
- 32. clinical trials/ or controlled clinical trials/ or randomized controlled trials/
- 33. double-blind method/ or random allocation/ or single-blind method/
- 34. random\$.ti,ab.
- 35. 32 or 33 or 34
- 36. 30 and 35
- 37. Glucose Tolerance Test/st [Standards]
- 38. 28 or 31 or 36 or 37
- 39. limit 38 to english language
- 40. limit 39 to humans
- 41. limit 39 to animals
- 42 41 not 40
- 43. 39 not 42
- 44. limit 43 to yr="2000 2006"

Clinical trials

Databases: MEDLINE, Cochrane Central Registry of Controlled Trials 2000-15 November 2007

- 1. Diabetes, Gestational/
- 2. gestational diabet\$.ti,ab.
- 3. 1 or 2
- 4. limit 3 to (clinical trial or controlled clinical trial or randomized controlled trial)
- 5. clinical trials/ or controlled clinical trials/ or randomized controlled trials/ 6. double-blind method/ or random allocation/ or single-blind method/
- 7. random\$.ti,ab. 8.5 or 6 or 7
- 9.3 and 8
- 10. 4 or 9
- 11. limit 10 to english language
- 12. limit 11 to humans
- 13. limit 11 to animals
- 14. 13 not 12
- 15. 11 not 14 16. limit 15 to yr="2000 - 2006"
- Treatment harms
- Database: MEDLINE

2000-15 November 2007

- 1. Diabetes, Gestational/dh, dt, pc, th [Diet Therapy, Drug Therapy, Prevention & Control, Therapy]
- 2. Insulin/
- 3. Glyburide/
- 4. Metformin/
- 5. Sulfonylurea Compounds/
- 6. Hypoglycemic Agents/
- 7. (administration dosage or "therapeutic use").fs.
- 8. treat\$.ti,ab,hw.
- 9. therapy.ti,ab,hw.
- 10. 2 or 3 or 4 or 5 or 6 or 7 or 8 or 9
- 11. Diabetes, Gestational/
- 12. gestational diabet\$.ti,ab.
- 13. 11 or 12
- 14. 10 and 13
- 15. 1 or 14
- 16. (adverse effects or mortality or poisoning or toxicity).fs.
- 17. adverse effect\$.ti,ab.
- 18. harm\$.ti,ab.
- 19. Prenatal Exposure Delayed Effects/
- 20. Abnormalities, Drug-Induced/
- 21. anxiety.ti,ab,hw.
- 22. depression.ti,ab,hw.
- 23. Depressive Disorder/
- 24. labeling.ti,ab.
- 25. labelling.ti,ab.
- 26. labeled.ti,ab.
- 27. labelled.ti,ab.
- 28. Hypoglycemia/
- 29. Hypoglycemi\$.ti,ab.
- 30. Hypoglycaemi\$.ti,ab.
- 31. Acidosis/
- 32. Acidosis, Lactic/
- 33. acidosis.ti,ab.
- 34. Teratogens/
- 35. teratogen\$.ti,ab.
- 36. pain.ti,ab,hw.
- 37. unnecessary.ti,ab,hw.
- 38. Pre-Eclampsia/
- 39. Pre-Eclamp\$.ti,ab.
- 40. preeclamp\$.ti,ab.
- 41. Hypertension, Pregnancy-Induced/
- 42. pregnancy induced hypertension.ti,ab.
- 43. gestational hypertension.ti,ab.
- 44. Hypertension/ and Pregnancy Complications, Cardiovascular/
- 45. Infant Mortality/
- 46. infant mortality.ti,ab.
- 47. neonatal mortality.ti,ab.
- 48. perinatal mortality.ti,ab.
- 49. hyperbilirubinemia, neonatal/ or jaundice, neonatal/
- 50. hyperbilirubin\$.ti,ab.
- 51. Phototherapy/
- 52. phototherapy.ti,ab.
- 53. Polycythemia/
- 54. Polycythemi\$.ti,ab.
- 55. Polycythaemi\$.ti,ab.
- 56. Respiratory Distress Syndrome, Newborn/
- 57. Respiratory Distress.ti,ab.
- 58. Intensive Care, Neonatal/
- 59. neonatal intensive care.ti,ab.
- 60. nicu.ti,ab.
- 61. Infant, Small for Gestational Age/
- 62. Small for Gestational Age.ti,ab.
- 63. Fetal Growth Retardation/
- 64. Intrauterine Growth Retardation.ti,ab.
- 65. Intrauterine Growth Restriction.ti,ab.
- 66. IUGR.ti.ab.
- 67. Fetal Growth Retardation.ti,ab.
- 68. Fetal Growth Restriction.ti,ab.

Continued on following page 20 May 2008 Annals of Internal Medicine Volume 148 • Number 10 W-161

69. 16 or 17 or 18 or 19 or 20 or 21 or 22 or 23 or 24 or 25 or 26 or 27 or 28 or 29 or 30 or 31 or 32 or 33 or 34 or 35 or 36 or 37 or 38 or 39 or 40 or 41 or 42 or 43 or 44 or 45 or 46 or 47 or 48 or 49 or 50 or 51 or 52 or 53 or 54 or 55 or 56 or 57 or 58 or 59 or 60 or 61 or 62 or 63 or 64 or 65 or 66 or 67 or 68

70. 15 and 69

71. limit 70 to english language

72. limit 71 to humans

73. limit 71 to animals

74. 73 not 72

75. 71 not 74 76. limit 75 to yr="2000–2006"

Appendix Table 2. Inclusion Criteria*

Key Question 1

- 1. Study evaluates screening for gestational diabetes <24 wk or ≥ 24 wk in a population relevant to primary care
- 2. Acceptable screening methods: 1-step (75 g or 100 g); 2-step (50 g/100 g; 50 g/75 g); fasting glucose for <24 wk
- 3. Positive result on screening includes
 - a. 50 g: glucose value \geq 130 mg/dL or \geq 140 mg/dL
 - b. 75 g: Carpenter and Coustan, ADA, or WHO criteria
- c. 100 g: Carpenter and Coustan or NDDG criteria
- 4. Primary outcomes systematically identified
- a. Maternal: mortality; preeclampsia/pregnancy-induced hypertension
- b. Perinatal outcomes: mortality; brachial plexus injury; fractured clavicle; admission to NICU for treatment of hypoglycemia, hyperbilirubinemia, or the respiratory distress syndrome
- c. Secondary or intermediate outcomes (not systematically included): macrosomia; cesarean section; induction of labor; preterm birth; maternal third- or fourth-degree perineal lacerations
- 5. Study design: RCT, CCT, or prospective cohort if no RCT available

Key Question 2

- 1. Study evaluates screening test sensitivity, specificity, reliability, and yield
- 2. Acceptable screening methods: 1-step (75 g or 100 g); 2-step (50 g/100 g; 50 g/75 g); fasting glucose for <24 wk
- 3. Positive result on screening includes
- a. 50 g: glucose value ≥130 mg/dL or ≥140 mg/dL
- b. 75 g: Carpenter and Coustan, ADA, or WHO criteria
- c. 100 g: Carpenter and Coustan or NDDG criteria
- 4. Outcomes: sensitivity, specificity, reliability, and yield
- 5. Study design: RCT, CCT, observational
- 6. Uses sensitivity and specificity criteria to assess primary health outcomes specified in the analytic framework

Key Question 3

- 1. Study evaluates treatment of gestational diabetes, including glyburide, any sulfonylurea, metformin, insulin, diet, and/or exercise therapy
- 2. Acceptable screening methods: 1-step (75 g or 100 g); 2-step (50 g/100 g; 50 g/75 g); fasting glucose for <24 wk
- 3. Positive result on screening includes
- a. 50 g: glucose value \geq 130 mg/dL or \geq 140 mg/dL
- b. 75 g: Carpenter and Coustan, ADA, or WHO criteria
- c. 100 g: Carpenter and Coustan or NDDG criteria
- 4. Primary outcomes systematically identified
- a. Maternal: mortality; preeclampsia/pregnancy-induced hypertension
- b. Perinatal outcomes: mortality; brachial plexus injury; fractured clavicle; admission to NICU for treatment of hypoglycemia, hyperbilirubinemia, or the respiratory distress syndrome
- c. Secondary or intermediate outcomes (not systematically identified): macrosomia; cesarean section; preterm birth; maternal third- or fourth-degree perineal lacerations
- 5. Study design: RCT, CCT, or prospective cohort if no RCT available

Key Question 4

- 1. Study presents harms of screening tests accepted in key questions 1 or 3
- 2. Acceptable screening methods: 1-step (75 g or 100 g); 2-step (50 g/100 g; 50 g/75 g); fasting glucose for <24 wk
- 3. Positive result on screening includes:
- a. 50 g: glucose value ≥130 mg/dL or ≥140 mg/dL
- b. 75 g: Carpenter and Coustan, ADA, or WHO criteria
- c. 100 g: Carpenter and Coustan or NDDG criteria
- d. Exception allowed if used an accepted screening method and nonstandard cutoff criteria
- 4. Study design: all considered

Key Question 5

- 1. Study presents harms of treatment accepted in key question 3
- 2. Acceptable screening methods: 1-step (75 g or 100 g); 2-step (50 g/100 g; 50 g/75 g); fasting glucose for <24 wk
- 3. Positive result on screening includes
- a. 50 g: glucose value \geq 130 mg/dL or \geq 140 mg/dL
- b. 75 g: Carpenter and Coustan, ADA, or WHO criteria
- c. 100 g: Carpenter and Coustan or NDDG criteria
- d. Exception allowed if used an accepted screening method and nonstandard cutoff criteria
- 4. Study design: all considered

Exclusion Criteria

- 1. Not an acceptable study design, including method of accepted study types or mixing gestational diabetes/impaired glucose tolerance/normal groups
- 2. Not generalizable to U.S. population
- 3. Did not address specified conditions and/or mortality
- 4. Not 1 of established screening criteria used (hemoglobin A_{1c}), or 50-g OGTT used as a diagnostic test (nonstandard) or 75-/100-g or 100-g OGTT diagnostic tests using different diagnostic criteria than the current standards as outlined in our workplan (e.g., cutoffs plus SD to a different population mean)
- 5. No information on yield (prevalence), sensitivity, specificity, or reliability
- 6. Not 1 of established screening criteria used (e.g., hemoglobin ${\rm A}_{\rm 1c})$

- 7. Not 1 of the included treatments for gestational diabetes (e.g., thiazolidinediones)
- 8. Editorials, comments, and letters
- 9. Nonsystematic reviews
- 10. Did not address 1 of the key questions
- 11. Systematic review, but search strategy too old to be relevant for our interval update of the USPSTF 2003 gestational diabetes review
- 12. SER used as source document
- 13. Prevalence outside United States
- 14. Prevalence-only articles
- 15. Natural history-only articles
- 16. Did not report sensitivity and specificity criteria to assess specified health outcomes in the analytic framework
- 17. Poor quality

* To convert glucose values in mg/dL to mmol/L, multiply by 0.05551. ADA = American Diabetes Association; CCT = clinical controlled trial; NDDG = National Diabetes Data Group; NICU = neonatal intensive care unit; OGTT = oral glucose tolerance test; RCT = randomized, controlled trial; SER = systematic evidence review; USPSTF = U.S. Preventive Services Task Force; WHO = World Health Organization.

Appendix Table 3. Excluded Studies

ference	Reason for Exclusion
erg A, Rydhstroem H, Frid A. Impaired glucose tolerance associated with adverse pregnancy outcome: a population-based study in southern Sweden. Am J Obstet Gynecol. 2001;184:77-83. [PMID: 11174484]	-
erg A, Westborn L. Association between maternal pre-existing or gestational diabetes and health problems in children. Acta Paediatr. 2001;90:746-50. [PMID: 11519976]	Did not address 1 of the k
ams KM, Li H, Nelson RL, Ogburn PL Jr, Danilenko-Dixon DR. Sequelae of unrecognized gestational diabetes. Am J Obstet Gynecol. 1998;178:1321-32. [PMID: 9662318]	Study design
ardh CD, Aberg A, Nordén NE. Glucose levels and insulin secretion during a 75 g glucose challenge test in normal pregnancy. J Intern Med. 1996;240:303-9. [PMID: 8946813]	No information on yield (p sensitivity/specificity, or
arwal MM, Dhatt GS, Punnose J, Zayed R. Gestational diabetes: fasting and postprandial glucose as first prenatal screening tests in a high-risk population. J Reprod Med.	Did not report sensitivity a
	criteria to assess specific outcomes
arwal MM, Dhatt GS, Punnose J, Koster G. Gestational diabetes in a high-risk population: using the fasting plasma glucose to simplify the diagnostic algorithm. Eur J Obstet	Did not address morbidity
Synecol Reprod Biol. 2005;120:39-44. [PMID: 15866084] arwal MM, Dhatt GS, Punnose J, Koster G. Gestational diabetes: a reappraisal of HBA1c as a screening test. Acta Obstet Gynecol Scand. 2005;84:1159-63. [PMID: 16305701]	mortality Did not use designated dia
	diagnostic criteria
arwal MM, Dhatt GS, Punnose J, Koster G. Gestational diabetes: dilemma caused by multiple international diagnostic criteria. Diabet Med. 2005;22:1731-6. [PMID: 16401320]	Prevalence outside United
arwal MM, Hughes PF, Ezimokhai M. Screening for gestational diabetes in a high-risk population using fasting plasma glucose. Int J Gynaecol Obstet. 2000;68:147-8. [PMID: 10717820]	Study design
arwal MM, Hughes PF, Punnose J, Ezimokhai M. Fasting plasma glucose as a screening test for gestational diabetes in a multi-ethnic, high-risk population. Diabet Med.	Did not address morbidity
2000;17:720-6. [PMID: 11110505]	mortality
arwal MM, Punnose J, Dhatt GS. Gestational diabetes: implications of variation in post-partum follow-up criteria. Eur J Obstet Gynecol Reprod Biol. 2004;113:149-53. [PMID:	Did not address 1 of the k
15063951]	
rawal RK, Lui K, Gupta JM. Neonatal hypoglycaemia in infants of diabetic mothers. J Paediatr Child Health. 2000;36:354-6. [PMID: 10940170]	Study design
Mahroos S, Nagalla DS, Yousif W, Sanad H. A population-based screening for gestational diabetes mellitus in non-diabetic women in Bahrain. Ann Saudi Med. 2005;25:129-33.	Did not use designated dia
[PMID: 15977691] perico S, Strazzanti C, De Santo D, De Seta F, Lenardon P, Bernardon M, et al. Gestational diabetes: universal or selective screening? J Matern Fetal Neonatal Med.	diagnostic criteria Natural history only
2004;16:331-7. [PMID: 15621551]	Hatura history offiy
liutaviciene D, Petrenko V, Zalinkevicius R. Selective or universal diagnostic testing for gestational diabetes mellitus. Int J Gynaecol Obstet. 2002;78:207-11. [PMID: 12384265]	Study design
rahona MJ, Sucunza N, García-Patterson A, Hernández M, Adelantado JM, Ginovart G, et al. Period of gestational diabetes mellitus diagnosis and maternal and fetal morbidity.	Study design
Acta Obstet Gynecol Scand. 2005;84:622-7. [PMID: 15954869]	-
rden A, Singh R, Walters BN, Ritchie J, Roberman B, Beilin LJ. Factors predisposing to pre-eclampsia in women with gestational diabetes. J Hypertens. 2004;22:2371-8. [PMID:	Study design
15614032] tha JL, Martinez-Del-Fresno P, Comino-Delgado R. Early diagnosis of gestational diabetes mellitus and prevention of diabetes-related complications. Eur J Obstet Gynecol Reprod	Study design
Biol. 2003;109:41-4. [PMID: 12818441] ischer NA, Wein P, Sheedy MT, Steffen B. Identification and treatment of women with hyperglycaemia diagnosed during pregnancy can significantly reduce perinatal mortality	Did not use designated dia
ates. Aust N Z J Obstet Gynaecol. 1996;36:239-47. [PMID: 8883743]	diagnostic criteria
njamin F, Wilson SJ, Deutsch S, Seltzer VL, Droesch K, Droesch J. Effect of advancing pregnancy on the glucose tolerance test and on the 50-g oral glucose load screening test for	Prevalence-only data
gestational diabetes. Obstet Gynecol. 1986;68:362-5. [PMID: 3737059]	
ger H, Crane J, Farine D, Armson A, De La RS, Keenan-Lindsay L et al. Maternal-Fetal Medicine Committee. Screening for gestational diabetes mellitus. J Obstet Gynaecol Can. 2002;24:894-912. [PMID: 12417905]	Non–systematic review
rkowitz GS, Roman SH, Lapinski RH, Alvarez M. Maternal characteristics, neonatal outcome, and the time of diagnosis of gestational diabetes. Am J Obstet Gynecol. 1992;167:976-82. [PMID: 1415436]	Study design
rkus MD, Langer O, Piper JM, Luther MF. Efficiency of lower threshold criteria for the diagnosis of gestational diabetes. Obstet Gynecol. 1995;86:892-6. [PMID: 7501334]	Did not address 1 of the k
rkus MD, Langer O. Glucose tolerance test: degree of glucose abnormality correlates with neonatal outcome. Obstet Gynecol. 1993;81:344-8. [PMID: 8437783] rtini AM, Silva JC, Taborda W, Becker F, Lemos Bebber FR, Zucco Viesi JM, et al. Perinatal outcomes and the use of oral hypoglycemic agents. J Perinat Med. 2005;33:519-23.	Did not address 1 of the k Quality
[PMID: 16318615] attacharya SM. Fasting or two-hour postprandial plasma glucose levels in early months of pregnancy as screening tools for gestational diabetes mellitus developing in later months	Study design
of pregnancy. J Obstet Gynaecol Res. 2004;30:333-6. [PMID: 15238113]	Judy design
attacharya SM. Glucose screening test results in first and early third trimester of pregnancy: is there any correlation? J Obstet Gynaecol Res. 2002;28:304-7. [PMID: 12512927]	Study design; did not add
	and/or mortality
δ T, Nyári T, Kovács L, Pál A. Oral glucose tolerance testing at gestational weeks $<$ or =16 could predict or exclude subsequent gestational diabetes mellitus during the current	Not generalizable to U.S. J
pregnancy in high risk group. Eur J Obstet Gynecol Reprod Biol. 2005;121:51-5. [PMID: 15989984] S, Menato G, Signorile A, Bardelli C, Lezo A, Gallo ML, et al. Obesity or diabetes: what is worse for the mother and for the baby? Diabetes Metab. 2003;29:175-8. [PMID:	Study decign
5, Menato G, Signorile A, Bardelli C, Lezo A, Galio ML, et al. Obesity of diabetes: what is worse for the mother and for the baby? Diabetes Metab. 2003;29:175-8. [PMiD: 12746640]	Study design
riboonhirunsarn D, Sunsaneevithayakul P, Nuchangrid M. Incidence of gestational diabetes mellitus diagnosed before 20 weeks of gestation. J Med Assoc Thai. 2004;87:1017-21.	Did not address morbidity
[PMID: 15516000]	mortality
chanan TA, Xiang AH, Kjos SL, Trigo E, Lee WP, Peters RK. Antepartum predictors of the development of type 2 diabetes in Latino women 11-26 months after pregnancies complicated by gestational diabetes. Diabetes. 1999;48:2430-6. [PMID: 10580433]	Did not address 1 of the k
chbinder A, Miodovnik M, Khoury J, Sibai BM. Is the use of insulin lispro safe in pregnancy? J Matern Fetal Neonatal Med. 2002;11:232-7. [PMID: 12375676]	Non-systematic review
Ile-Pascual AL, Bagazgoitia J, Calle JR, Charro A, Marañes JP. Use of insulin lispro in pregnancy. Diabetes Nutr Metab. 2000;13:173-7. [PMID: 10963394]	Non-systematic review
rpenter MW, Coustan DR. Criteria for screening tests for gestational diabetes. Am J Obstet Gynecol. 1982;144:768-73. [PMID: 7148898]	No information on yield (
rr CA. Evidence-based diabetes screening during pregnancy. J Midwifery Womens Health. 2001;46:152-8. [PMID: 11480747]	sensitivity/specificity, or Non-systematic review
talano PM, Thomas A, Huston-Presley L, Amini SB. Increased fetal adiposity: a very sensitive marker of abnormal in utero development. Am J Obstet Gynecol. 2003;189:1698-704. [PMID: 14710101]	Did not address 1 of the k
an BC, Lao TT. Gestational diabetes mellitus in women in the fourth decade—is treatment worthwhile? Gynecol Obstet Invest. 2005;60:112-6. [PMID: 15886486]	Study design
en X, Scholl TO, Stein TP. Association of elevated serum ferritin levels and the risk of gestational diabetes mellitus in pregnant women: The Camden study. Diabetes Care. 2006;29:1077-82. [PMID: 16644640]	Did not address 1 of the k
eng YW, Esakoff TF, Block-Kurbisch I, Ustinov A, Shafer S, Caughey AB. Screening or diagnostic: markedly elevated glucose loading test and perinatal outcomes. J Matern Fetal	Quality
Neonatal Med. 2006;19:729-34. [PMID: 17127496] eung NW, Byth K. Population health significance of gestational diabetes. Diabetes Care. 2003;26:2005-9. [PMID: 12832303]	Did not address 1 of the k
cons invertion opulation lealth significance of gestational diabetes. Diabetes Care, 2003,200279. [FIVID, 12032303]	Did not use established sc
ntreras-Soto J. Forsbach G. Vazquez-Rosales J. Alvarez-Garcia C. Garcia G. Noninsulin dependent diabetes mellitus and pregnancy in Mexico. Int J. Gynaecol. Obstet	
ntreras-Soto J, Forsbach G, Vazquez-Rosales J, Alvarez-Garcia C, Garcia G. Noninsulin dependent diabetes mellitus and pregnancy in Mexico. Int J Gynaecol Obstet. 1991;34:205-10. [PMID: 1673935]	prevalence outside oniti
ntreras-Soto J, Forsbach G, Vazquez-Rosales J, Alvarez-Garcia C, Garcia G. Noninsulin dependent diabetes mellitus and pregnancy in Mexico. Int J Gynaecol Obstet. 1991;34:205-10. [PMID: 1673935] Inway DL, Gonzales O, Skiver D. Use of glyburide for the treatment of gestational diabetes: the San Antonio experience. J Matern Fetal Neonatal Med. 2004;15:51-5. [PMID: 15101612]	prevalence outside Unite Study design

on

of the key questions

yield (prevalence), icity, or reliability sitivity and specificity specified health

orbidity and/or

ated diagnostic test or

United States

orbidity and/or

of the key questions

ated diagnostic test or

ated diagnostic test or ta

of the key questions of the key questions

ot address morbidity

o U.S. population

orbidity and/or

of the key questions

yield (prevalence), icity, or reliability view

of the key questions

of the key questions

of the key questions ished screening criteria; de United States

of the key questions

Continued on following page

Reference	Reason for Exclusion
Coustan DR, Imarah J. Prophylactic insulin treatment of gestational diabetes reduces the incidence of macrosomia, operative delivery, and birth trauma. Am J Obstet Gynecol. 1984;150:836-42. [PMID: 6391174]	Study design
Coustan DR. Management of gestational diabetes mellitus: a self-fulfilling prophecy? [Editorial]. JAMA. 1996;275:1199-200. [PMID: 8609690] Culligan PJ, Myers JA, Goldberg RP, Blackwell L, Gohmann SF, Abell TD. Elective cesarean section to prevent anal incontinence and brachial plexus injuries associated with macrosomia—a decision analysis. Int Urogynecol J Pelvic Floor Dysfunct. 2005;16:19-28; discussion 28. [PMID: 15647962]	Editorials, comments, Did not address 1 of t
Cundy T, Gamble G, Townend K, Henley PG, MacPherson P, Roberts AB. Perinatal mortality in Type 2 diabetes mellitus. Diabet Med. 2000;17:33-9. [PMID: 10691157]	Study design
Dablea D, Snell-Bergeon JK, Hartsfield CL, Bischoff KJ, Hamman RF, McDuffie RS. Kaiser Permanente of Colorado GDM Screening Program. Increasing prevalence of gestational diabetes mellitus (GDM) over time and by birth cohort: Kaiser Permanente of Colorado GDM Screening Program. Diabetes Care. 2005;28:579-84. [PMID: 15735191]	Prevalence-only data
Dang K, Homko C, Reece EA. Factors associated with fetal macrosomia in offspring of gestational diabetic women. J Matern Fetal Med. 2000;9:114-7. [PMID: 10902825] Davey RX, Hamblin PS. Selective versus universal screening for gestational diabetes mellitus: an evaluation of predictive risk factors. Med J Aust. 2001;174:118-21. [PMID: 11247613]	Did not address 1 of t Study design
De Muylder X. Perinatal complications of gestational diabetes: the influence of the timing of the diagnosis. Eur J Obstet Gynecol Reprod Biol. 1984;18:35-42. [PMID: 6500149].	Study design
de Sereday MS, Damiano MM, González CD, Bennett PH. Diagnostic criteria for gestational diabetes in relation to pregnancy outcome. J Diabetes Complications. 2003;17:115-9. [PMID: 12738394]	Did not report sensitiv criteria to assess spe outcomes
Deerochanawong C, Putiyanun C, Wongsuryrat M, Serirat S, Jinayon P. Comparison of National Diabetes Data Group and World Health Organization criteria for detecting gestational diabetes mellitus. Diabetologia. 1996;39:1070-3. [PMID: 8877291]	Did not report sensitiv criteria to assess spe outcomes
Di Cianni G, Volpe L, Lencioni C, Miccoli R, Cuccuru I, Ghio A, et al. Prevalence and risk factors for gestational diabetes assessed by universal screening. Diabetes Res Clin Pract. 2003;62:131-7. [PMID: 14581150]	Did not address 1 of t
Di Cianni G, Benzi L, Bottone P, Volpe L, Orsini P, Murru S, et al. Neonatal outcome and obstetric complications in women with gestational diabetes: effects of maternal body mass index. Int J Obes Relat Metab Disord. 1996;20:445-9. [PMID: 8696423]	Study design
Di Cianni G, Miccoli R, Volpe L, Lencioni C, Ghio A, Giovannitti MG, et al. Maternal triglyceride levels and newborn weight in pregnant women with normal glucose tolerance. Diabet Med. 2005;22:21-5. [PMID: 15606686]	Did not address 1 of t
Di Cianni G, Volpe L, Lencioni C, Miccoli R, Cuccuru I, Ghio A, et al. Prevalence and risk factors for gestational diabetes assessed by universal screening. Diabetes Res Clin Pract. 2003;62:131-7. [PMID: 14581150]	Study design; prevaler States
Dodd JM, Crowther CA, Antoniou G, Baghurst P, Robinson JS. Screening for gestational diabetes: the effect of varying blood glucose definitions in the prediction of adverse maternal and infant health outcomes. Aust N Z J Obstet Gynaecol. 2007;47:307-12. [PMID: 17627686]	Quality
Dong ZG, Beischer NA, Wein P, Sheedy MT. Value of early glucose tolerance testing in women who had gestational diabetes in their previous pregnancy. Aust N Z J Obstet Gynaecol. 1993;33:350-7. [PMID: 8179539]	Study design
Dornan T, Hollis S. Critical appraisal of published research evidence: treatment of gestational diabetes. Diabet Med. 2001;Suppl 3:1-5. [PMID: 11534305] Dornhorst A, Frost G. The principles of dietary management of gestational diabetes: reflection on current evidence. J Hum Nutr Diet. 2002;15:145-56; quiz 157-9. [PMID: 11972744]	Editorials, comments, Non–systematic reviev
Dornhorst A. A comparison of glyburide and insulin in women with gestational diabetes mellitus. Diabet Med. 2001;Suppl 3:12-4. [PMID: 11534307] Drexel H, Bichler A, Sailer S, Breier C, Lisch HJ, Braunsteiner H, et al. Prevention of perinatal morbidity by tight metabolic control in gestational diabetes mellitus. Diabetes Care. 1988;11:761-8. [PMID: 3073066]	Editorials, comments, Study design
El-Sayed YY, Lyell DJ. New therapies for the pregnant patient with diabetes. Diabetes Technol Ther. 2001;3:635-40. [PMID: 11911177]	Non-systematic review
Erem C, Cihanyurdu N, Deger O, Karahan C, Can G, Telatar M. Screening for gestational diabetes mellitus in northeastern Turkey (Trabzon City). Eur J Epidemiol. 2003;18:39-43. [PMID: 12705622]	Study design
Ertunc D, Tok E, Dilek U, Pata O, Dilek S. The effect of carbohydrate intolerance on neonatal birth weight in pregnant women without gestational diabetes mellitus. Ann Saudi Med. 2004;24:280-3. [PMID: 15387495]	Did not address 1 of t
Esakoff TF, Cheng YW, Caughey AB. Screening for gestational diabetes: different cut-offs for different ethnicities? Am J Obstet Gynecol. 2005;193:1040-4. [PMID: 16157108]	Did not report sensitiv criteria to assess spe outcomes
Fedele D, Lapolla A. A protocol of screening of gestational diabetes mellitus. Ann Ist Super Sanita. 1997;33:383-7. [PMID: 9542267] Feig DS, Briggs GG, Koren G. Oral antidiabetic agents in pregnancy and lactation: a paradigm shift? Ann Pharmacother. 2007;41:1174-80. [PMID: 17535842]	Prevelence-only data Study design
Feig DS, Chen E, Naylor CD. Self-perceived health status of women three to five years after the diagnosis of gestational diabetes: a survey of cases and matched controls. Am J Obstet Gynecol. 1998;178:386-93. [PMID: 9500504]	Quality
Feig DS, Razzaq A, Sykora K, Hux JE, Anderson GM. Trends in deliveries, prenatal care, and obstetrical complications in women with pregestational diabetes: a population-based study in Ontario, Canada, 1996-2001. Diabetes Care. 2006;29:232-5. [PMID: 16443865]	Did not address 1 of t
Ferrara A, Hedderson MM, Quesenberry CP, Selby JV. Prevalence of gestational diabetes mellitus detected by the national diabetes data group or the carpenter and coustan plasma glucose thresholds. Diabetes Care. 2002;25:1625-30. [PMID: 12196438]	Prevelence-only data
Ferrara A, Kahn HS, Quesenberry CP, Riley C, Hedderson MM. An increase in the incidence of gestational diabetes mellitus: Northern California, 1991-2000. Obstet Gynecol. 2004;103:526-33. [PMID: 14990417]	Prevelence-only data
Fink K, Clark B. Screening for gestational diabetes mellitus. Am Fam Physician. 2004;69:1187-8. [PMID: 15023021] Fotinos C, Dodson S, French L. Clinical inquiries. Does tight control of blood glucose in pregnant women with diabetes improve neonatal outcomes? J Fam Pract. 2004;53:838-41.	Did not address 1 of t Non-systematic review
[PMID: 15469784] Gabbe SG, Mestman JG, Freeman RK, Anderson GV, Lowensohn RI. Management and outcome of class A diabetes mellitus. Am J Obstet Gynecol. 1977;127:465-9. [PMID: 	Study design
836643] García-Patterson A, Erdozain L, Ginovart G, Adelantado JM, Cubero JM, Gallo G, et al. In human gestational diabetes mellitus congenital malformations are related to pre-pregnancy body mars index and to coverity of diabeter. Diabetelogia, 2004;47:509, 14, IRAND: 14770279]	Study design
body mass index and to severity of diabetes. Diabetologia. 2004;47:509-14. [PMID: 14770278] García-Patterson A, Martín E, Ubeda J, María MA, de Leiva A, Corcoy R. Evaluation of light exercise in the treatment of gestational diabetes [Letter]. Diabetes Care. 2001;24:2006-7. [PMID: 11679479]	Study design
Garner P, Okun N, Keely E, Wells G, Perkins S, Sylvain J, et al. A randomized controlled trial of strict glycemic control and tertiary level obstetric care versus routine obstetric care in the management of gestational diabetes: a pilot study. Am J Obstet Gynecol. 1997;177:190-5. [PMID: 9240606]	Did not use establishe
Gezer A, Esen F, Mutlu H, Ozt'urk E, Ocak V. Prognosis of patients with positive screening but negative diagnostic test for gestational diabetes. Arch Gynecol Obstet. 2002;266:201-4. [PMID: 12192479]	Study design
Gillman MW, Rifas-Shiman S, Berkey CS, Field AE, Colditz GA. Maternal gestational diabetes, birth weight, and adolescent obesity. Pediatrics. 2003;111:e221-6. [PMID: 12612275]	Study design
Giuffrida FM, Castro AA, Atallah AN, Dib SA. Diet plus insulin compared to diet alone in the treatment of gestational diabetes mellitus: a systematic review. Braz J Med Biol Res. 2003;36:1297-300. [PMID: 14502360] Glueck CJ, Bornovali S, Pranikoff J, Goldenberg N, Dharashivkar S, Wang P. Metformin, pre-eclampsia, and pregnancy outcomes in women with polycystic ovary syndrome. Diabet	Quality Did not address 1 of t
Med. 2004;21:829-36. [PMID: 15270785]	
Glueck CJ, Goldenberg N, Pranikoff J, Loftspring M, Sieve L, Wang P. Height, weight, and motor-social development during the first 18 months of life in 126 infants born to 109	Did not address 1 of t

Glueck CJ, Goldenberg N, Pranikoff J, Loftspring M, Sieve L, Wang P. Height, weight, and motor-social development during the first 18 months of life in 126 infants born to 109 mothers with polycystic ovary syndrome who conceived on and continued metformin through pregnancy. Hum Reprod. 2004;19:1323-30. [PMID: 15117896] Did not address 1 of the key questions

on

ts, and letters of the key questions

ta

of the key questions

sitivity and specificity specified health

sitivity and specificity specified health

of the key questions

of the key questions

alence outside United

ts, and letters view

s, and letters

view

of the key questions

sitivity and specificity specified health

of the key questions

of the key questions view

shed screening criteria

of the key questions

Reference	Reason for Exclusio
Glueck CJ, Wang P, Goldenberg N, Sieve-Smith L. Pregnancy outcomes among women with polycystic ovary syndrome treated with metformin. Hum Reprod. 2002;17:2858-64. [PMID: 12407039]	Did not address 1 o
Gokcel A, Bagis T, Killicadag EB, Tarim E, Guvener N. Comparison of the criteria forgestational diabetes mellitus by NDDG and Carpenter and Coustan, and the outcomes of pregnancy. J Endocrinol Invest. 2002;25:357-61. [PMID: 12030608]	Study design
González C, Santoro S, Salzberg S, Di Girolamo G, Alvariñas J. Insulin analogue therapy in pregnancies complicated by diabetes mellitus. Expert Opin Pharmacother. 2005;6:735-42. [PMID: 15934900]	Non–systematic revi
Gray-Donald K, Robinson E, Collier A, David K, Renaud L, Rodrigues S. Intervening to reduce weight gain in pregnancy and gestational diabetes mellitus in Cree communities: an evaluation. CMAJ. 2000;163:1247-51. [PMID: 11107459]	Study design
Greene MF. Oral hypoglycemic drugs for gestational diabetes [Editorial]. N Engl J Med. 2000;343:1178-9. [PMID: 11036125] Griffin ME, Coffey M, Johnson H, Scanlon P, Foley M, Stronge J, et al. Universal vs. risk factor-based screening for gestational diabetes mellitus: detection rates, gestation at diagnosis and outcome. Diabet Med. 2000;17:26-32. [PMID: 10691156]	Editorials, comments Quality
Gruendhammer M, Brezinka C, Lechleitner M. The number of abnormal plasma glucose values in the oral glucose tolerance test and the feto-maternal outcome of pregnancy. Eur J Obstet Gynecol Reprod Biol. 2003;108:131-6. [PMID: 12781399]	Study design
Hadden D. Evidence-based screening for gestational diabetes? Diabet Med. 2000;17:402-4. [PMID: 10872544]	Editorials, comment
Hague WM, Davoren PM, Oliver J, Rowan J. Contraindications to use of metformin. Metformin may be useful in gestational diabetes [Letter]. BMJ. 2003;326:762; author reply 762. [PMID: 12680386]	Editorials, comments
HAPO Study Cooperative Research Group. The Hyperglycemia and Adverse Pregnancy Outcome (HAPO) Study. Int J Gynaecol Obstet. 2002;78:69-77. [PMID: 12113977] Harlass FE, Brady K, Read JA. Reproducibility of the oral glucose tolerance test in pregnancy. Am J Obstet Gynecol. 1991;164:564-8. [PMID: 1992702]	Study design Quality
Hassan A. Screening of pregnant women for gestational diabetes mellitus. J Ayub Med Coll Abbottabad. 2005;17:54-8. [PMID: 16092653]	Did not address mo mortality
Hedderson MM, Ferrara A, Sacks DA. Gestational diabetes mellitus and lesser degrees of pregnancy hyperglycemia: association with increased risk of spontaneous preterm birth. Obstet Gynecol. 2003;102:850-6. [PMID: 14551018]	Study design
Hellmuth E, Damm P, Mølsted-Pedersen L. Oral hypoglycaemic agents in 118 diabetic pregnancies. Diabet Med. 2000;17:507-11. [PMID: 10972579]	Did not address mo mortality
Hill JC, Krishnaveni GV, Annamma I, Leary SD, Fall CH. Glucose tolerance in pregnancy in South India: relationships to neonatal anthropometry. Acta Obstet Gynecol Scand. 2005;84:159-65. [PMID: 15683377]	Did not address mo mortality
Hiramatsu Y, Masuyama H, Mizutani Y, Kudo T, Oguni N, Oguni Y. Heavy-for-date infants: their backgrounds and relationship with gestational diabetes. J Obstet Gynaecol Res. 2000;26:193-8. [PMID: 10932981]	Study design
Homko CJ, Reece EA. To screen or not to screen for gestational diabetes mellitus. The clinical quagmire. Clin Perinatol. 2001;28:407-17. [PMID: 11499061] Homko CJ, Sivan E, Reece AE. Is there a role for oral antihyperglycemics in gestational diabetes and type 2 diabetes during pregnancy? Treat Endocrinol. 2004;3:133-9. [PMID: 16026109]	Non–systematic revi Non–systematic revi
Horko CJ, Sivan E, Reece EA. The impact of self-monitoring of blood glucose on self-efficacy and pregnancy outcomes in women with diet-controlled gestational diabetes. Diabetes Educ. 2002;28:435-43. [PMID: 12073958]	Not 1 of the include
Hong PL, Benjamin F, Deutsch S. First prenatal visit glucose screening. Am J Perinatol. 1989;6:433-6. [PMID: 2789541]	Did not use designa diagnostic criteria
Hughes PF, Agarwal M, Newman P, Morrison J. Screening for gestational diabetes in a multi-ethnic population. Diabetes Res Clin Pract. 1995;28:73-8. [PMID: 7587916] Hunger-Dathe W, Volk K, Braun A, S'amann A, M'uller UA, Peiker G, et al. Perinatal morbidity in women with undiagnosed gestational diabetes in northern thuringia in Germany. Exp Clin Endocrinol Diabetes. 2005;113:160-6. [PMID: 15789275]	Natural history only Study design
Jacobson GF, Ramos GA, Ching JY, Kirby RS, Ferrara A, Field DR. Comparison of glyburide and insulin for the management of gestational diabetes in a large managed care organization. Am J Obstet Gynecol. 2005;193:118-24. [PMID: 16021069]	Study design
Jensen DM, Damm P, Sørensen B, Mølsted-Pedersen L, Westergaard JG, Klebe J, et al. Clinical impact of mild carbohydrate intolerance in pregnancy: a study of 2904 nondiabetic Danish women with risk factors for gestational diabetes mellitus. Am J Obstet Gynecol. 2001;185:413-9. [PMID: 11518901]	Study design
Jensen DM, Damm P, Sørensen B, Mølsted-Pedersen L, Westergaard JG, Korsholm L, et al. Proposed diagnostic thresholds for gestational diabetes mellitus according to a 75-g oral glucose tolerance test. Maternal and perinatal outcomes in 3260 Danish women. Diabet Med. 2003;20:51-7. [PMID: 12519320]	Study design
Jensen DM, Damm P, Sørensen B, Mølsted-Pedersen L, Westergaard JG, Ovesen P, et al. Pregnancy outcome and prepregnancy body mass index in 2459 glucose-tolerant Danish women. Am J Obstet Gynecol. 2003;189:239-44. [PMID: 12861169]	Study design
Jensen DM, Mølsted-Pedersen L, Beck-Nielsen H, Westergaard JG, Ovesen P, Damm P. Screening for gestational diabetes mellitus by a model based on risk indicators: a prospective study. Am J Obstet Gynecol. 2003;189:1383-8. [PMID: 14634573]	Did not address 1 o
Jensen DM, Sørensen B, Feilberg-Jørgensen N, Westergaard JG, Beck-Nielsen H. Maternal and perinatal outcomes in 143 Danish women with gestational diabetes mellitus and 143 controls with a similar risk profile. Diabet Med. 2000;17:281-6. [PMID: 10821294]	Study design
Jiménez-Moleón JJ, Bueno-Cavanillas A, Luna-del-Castillo JD, Lardelli-Claret P, García-Martàn M, Gálvez-Vargas R. Predictive value of a screen for gestational diabetes mellitus: influence of associated risk factors. Acta Obstet Gynecol Scand. 2000;79:991-8. [PMID: 11081686]	Did not address 1 o
Jiménez-Moleón JJ, Bueno-Cavanillas A, Luna-del-Castillo Jde D, García-Martín M, Lardelli-Claret P, Gálvez-Vargas R. Impact of different levels of carbohydrate intolerance on neonatal outcomes classically associated with gestational diabetes mellitus. Eur J Obstet Gynecol Reprod Biol. 2002;102:36-41. [PMID: 12039087]	Study design
Jiménez-Moleón JJ, Bueno-Cavanillas A, Luna-Del-Castillo JD, García-Martín M, Lardelli-Claret P, Gálvez-Vargas R. Prevalence of gestational diabetes mellitus: variations related to screening strategy used. Eur J Endocrinol. 2002;146:831-7. [PMID: 12039704]	Prevalence outside l
Jiménez-Moleón JJ, Bueno-Cavanillas A, Luna-del-Castillo JD, Lardelli-Claret P, García-Martín M, Gálvez-Vargas R. Predictive value of a screen for gestational diabetes mellitus: influence of associated risk factors. Acta Obstet Gynecol Scand. 2000;79:991-8. [PMID: 11081686]	Study design
Joffe GM, Esterlitz JR, Levine RJ, Clemens JD, Ewell MG, Sibai BM, et al. The relationship between abnormal glucose tolerance and hypertensive disorders of pregnancy in healthy nulliparous women. Calcium for Preeclampsia Prevention (CPEP) Study Group. Am J Obstet Gynecol. 1998;179:1032-7. [PMID: 9790393]	Did not address 1 o
Jørgensen LG, Schytte T, Brandslund I, Stahl M, Petersen PH, Andersen B. Fasting and post-glucose load—reference limits for peripheral venous plasma glucose concentration in pregnant women. Clin Chem Lab Med. 2003;41:187-99. [PMID: 12667006]	Did not use designa diagnostic criteria
Jovanovic L, Knopp RH, Brown Z, Conley MR, Park E, Mills JL et al. National Institute of Child Health and Human Development Diabetes in Early Pregnancy Study Group. Declining insulin requirement in the late first trimester of diabetic pregnancy. Diabetes Care. 2001;24:1130-6. [PMID: 11423491]	Did not address 1 o
Jovanovic L, Knopp RH, Kim H, Cefalu WT, Zhu XD, Lee YJ, et al. Elevated pregnancy losses at high and low extremes of maternal glucose in early normal and diabetic pregnancy: evidence for a protective adaptation in diabetes. Diabetes Care. 2005;28:1113-7. [PMID: 15855575]	Did not address 1 o
Juntarat W, Rueangchainikhom W, Promas S. 50-grams glucose challenge test for screening of gestational diabetes mellitus in high risk pregnancy. J Med Assoc Thai. 2007;90:617-23. [PMID: 17487113]	Did not report sensi criteria to assess s outcomes
Kalter H. The non-teratogenicity of gestational diabetes. Paediatr Perinat Epidemiol. 1998;12:456-8. [PMID: 9805717]	Study design
Kerbel D, Glazier R, Holzapfel S, Yeung M, Lofsky S. Adverse effects of screening for gestational diabetes: a prospective cohort study in Toronto, Canada. J Med Screen. 1997;4:128-32. [PMID: 9368868]	Quality
Keshavarz M, Cheung NW, Babaee GR, Moghadam HK, Ajami ME, Shariati M. Gestational diabetes in Iran: incidence, risk factors and pregnancy outcomes. Diabetes Res Clin Pract. 2005;69:279-86. [PMID: 16098925]	Natural history only

on

of the key questions

iew

ts, and letters

s, and letters s, and letters

orbidity and/or

orbidity and/or

orbidity and/or

view view

ed treatments

ated diagnostic test or /

of the key questions

of the key questions

United States

of the key questions

ated diagnostic test or

of the key questions

of the key questions

sitivity and specificity specified health

Continued on following page

Reference	Reason for Exclusion
Kestilä KK, Ekblad UU, Rönnemaa T. Continuous glucose monitoring versus self-monitoring of blood glucose in the treatment of gestational diabetes mellitus. Diabetes Res Clin Pract. 2007;77:174-9. [PMID: 17234297]	Did not address 1 of t
Kitzmiller JL, Elixhauser A, Carr S, Major CA, de Veciana M, Dang-Kilduff L, et al. Assessment of costs and benefits of management of gestational diabetes mellitus. Diabetes Care. 1998;21 Suppl 2:B123-30. [PMID: 9704239]	Did not address 1 of t
Kjos SL, Buchanan TA. Gestational diabetes mellitus. N Engl J Med. 1999;341:1749-56. [PMID: 10580075] Kjos SL, Schaefer-Graf U, Sardesi S, Peters RK, Buley A, Xiang AH, et al. A randomized controlled trial using glycemic plus fetal ultrasound parameters versus glycemic parameters to determine insulin therapy in gestational diabetes with fasting hyperglycemia. Diabetes Care. 2001;24:1904-10. [PMID: 11679455]	Non–systematic review Did not address 1 of t
Knopp RH, Magee MS, Raisys V, Benedetti T, Bonet B. Hypocaloric diets and ketogenesis in the management of obese gestational diabetic women. J Am Coll Nutr. 1991;10:649-67. [PMID: 1770194]	Study design
Ko GT, Chan JC, Tsang LW, Yeung VT, Chow CC, Cockram CS. Outcomes of screening for diabetes in high-risk Hong Kong Chinese subjects. Diabetes Care. 2000;23:1290-4. [PMID: 10977020]	Did not address 1 of t
Kremer CJ, Duff P. Glyburide for the treatment of gestational diabetes. Am J Obstet Gynecol. 2004;190:1438-9. [PMID: 15167862] Kumar KM. Current diagnostic criteria and their impact on outcome and management. J Indian Med Assoc. 2002;100:149-52. [PMID: 12408272] Kvetny J, Poulsen HF. Incidence of gestational hypertension in gestational diabetes mellitus. Arch Gynecol Obstet. 2003;267:153-7. [PMID: 12552326] Kyle CV, Cundy TF. Screening for gestational diabetes mellitus: can we be more efficient? Aust N Z J Obstet Gynaecol. 2001;41:285-90. [PMID: 11592542]	Study design Editorials, comments, a Natural history only Study design; no infor (prevalence), sensitiv
andon MB, Thom E, Spong CY, Carpenter M, Mele L, Johnson F, Tillinghast J, Anderson G. Maternal-Fetal Medicine Units Network, The National Institute of Child Health and	reliability Did not address 1 of t
Human Development. The National Institute of Child Health and Human Development Maternal-Fetal Medicine Unit Network randomized clinical trial in progress: standard therapy versus no therapy for mild gestational diabetes. Diabetes Care. 2007;30 Suppl 2:S194-9. [PMID: 17596471]	
andon MB, Thom E, Spong CY, Gabbe SG, Leindecker S, Johnson F, et al. A planned randomized clinical trial of treatment for mild gestational diabetes mellitus. J Matern Fetal Neonatal Med. 2002;11:226-31. [PMID: 12375675]	Did not address 1 of t
anger O, Anyaegbunam A, Brustman L, Divon M. Management of women with one abnormal oral glucose tolerance test value reduces adverse outcome in pregnancy. Am J Obstet Gynecol. 1989;161:593-9. [PMID: 2675597]	Did not address 1 of t
anger O, Brustman L, Anyaegbunam A, Mazze R. The significance of one abnormal glucose tolerance test value on adverse outcome in pregnancy. Am J Obstet Gynecol. 1987;157:758-63. [PMID: 3631178]	Did not address 1 of t
anger O, Rodriguez DA, Xenakis EM, McFarland MB, Berkus MD, Arrendondo F. Intensified versus conventional management of gestational diabetes. Am J Obstet Gynecol. 1994;170:1036-46; discussion 1046-7. [PMID: 8166187]	Study design
anger O, Yogev Y, Most O, Xenakis EM. Gestational diabetes: the consequences of not treating. Am J Obstet Gynecol. 2005;192:989-97. [PMID: 15846171] anger O, Yogev Y, Xenakis EM, Brustman L. Overweight and obese in gestational diabetes: the impact on pregnancy outcome. Am J Obstet Gynecol. 2005;192:1768-76. [PMID: 15970805]	Study design Study design
anni S, Barrett D. The predictive value of the 1-h 50-g glucose screen for diagnosing gestational diabetes mellitus in a high-risk population. J Matern Fetal Neonatal Med. 2004;15:375-9. [PMID: 15280108]	Study design
.ao TT, Tam KF. Gestational diabetes diagnosed in third trimester pregnancy and pregnancy outcome. Acta Obstet Gynecol Scand. 2001;80:1003-8. [PMID: 11703196]	Did not use designated diagnostic criteria
ao TT, Wong KY. Perinatal outcome in large-for-gestational-age infants. Is it influenced by gestational impaired glucose tolerance? J Reprod Med. 2002;47:497-502. [PMID: 12092021]	Study design
auenborg J, Hansen T, Jensen DM, Vestergaard H, Mølsted-Pedersen L, Hornnes P, et al. Increasing incidence of diabetes after gestational diabetes: a long-term follow-up in a Danish population. Diabetes Care. 2004;27:1194-9. [PMID: 15111544]	Did not address 1 of t
auszus FF, Rasmussen OW, Henriksen JE, Klebe JG, Jensen L, Lauszus KS, et al. Effect of a high monounsaturated fatty acid diet on blood pressure and glucose metabolism in women with gestational diabetes mellitus. Eur J Clin Nutr. 2001;55:436-43. [PMID: 11423920]	Did not use designated diagnostic criteria
.avin JP, Barden TP, Miodovnik M. Clinical experience with a screening program for gestational diabetes. Am J Obstet Gynecol. 1981;141:491-4. [PMID: 7294074] .eipold H, Worda C, Gruber CJ, Kautzky-Willer A, Husslein PW, Bancher-Todesca D. Large-for-gestational-age newborns in women with insulin-treated gestational diabetes under	Did not address 1 of t Did not use designated
strict metabolic control. Wien Klin Wochenschr. 2005;117:521-5. [PMID: 16160802] .emen PM, Wigton TR, Miller-McCarthey AJ, Cruikshank DP. Screening for gestational diabetes mellitus in adolescent pregnancies. Am J Obstet Gynecol. 1998;178:1251-6. [PMID: 9662309]	diagnostic criteria Did not address 1 of t
i DF, Wong VC, O'Hoy KM, Yeung CY, Ma HK. Is treatment needed for mild impairment of glucose tolerance in pregnancy? A randomized controlled trial. Br J Obstet Gynaecol. 1987;94:851-4. [PMID: 3311138]	Quality
ivingston RC, Bachman-Carter K, Frank C, Mason WB. Diabetes mellitus in Tohon O'odham pregnancies. Diabetes Care. 1993;16:318-21. [PMID: 8422800] u GC, Rouse DJ, DuBard M, Cliver S, Kimberlin D, Hauth JC. The effect of the increasing prevalence of maternal obesity on perinatal morbidity. Am J Obstet Gynecol.	Study design Study design
2001;185:845-9. [PMID: 11641663]	
.ucas MJ, Lowe TW, Bowe L, McIntire DD. Class A1 gestational diabetes: a meaningful diagnosis? Obstet Gynecol. 1993;82:260-5. [PMID: 8336875] MacNeill S, Dodds L, Hamilton DC, Armson BA, VandenHof M. Rates and risk factors for recurrence of gestational diabetes. Diabetes Care. 2001;24:659-62. [PMID: 11315827]	Study design Did not address 1 of t
Magee MS, Walden CE, Benedetti TJ, Knopp RH. Influence of diagnostic criteria on the incidence of gestational diabetes and perinatal morbidity. JAMA. 1993;269:609-15. [PMID: 8421365]	Study design
Manassakorn J, Wankrue P, Tantisirin P, Cheunwatana P, Intramax L. Oral glucose tolerance test at each trimester of pregnancy. J Med Assoc Thai. 1988;71:25-8. [PMID: 3361252]	Did not address morbi mortality, did not ac questions
Mannucci E, Bardini G, Rotella CM. Effect of lower diagnostic thresholds on estimates of prevalence of impaired fasting glucose (IFG) [Letter]. Diabet Med. 2005;22:353-4. [PMID: 15717889]	Editorials, comments,
Marquette GP, Klein VR, Niebyl JR. Efficacy of screening for gestational diabetes. Am J Perinatol. 1985;2:7-9. [PMID: 3921038]	Did not address morbi mortality
Massion C, O'Connor PJ, Gorab R, Crabtree BF, Nakamura RM, Coulehan JL. Screening for gestational diabetes in a high-risk population. J Fam Pract. 1987;25:569-75. [PMID: 3681218]	No information on yie sensitivity/specificity
Nazze RS, Langer O. Primary, secondary, and tertiary prevention. Program for diabetes in pregnancy. Diabetes Care. 1988;11:263-8. [PMID: 3416681] McDonald GW, Fisher GF, Burnham C. Reproducibility of the oral glucose tolerance test. Diabetes. 1965;14:473-80. [PMID: 14334838]	Natural history only Did not address 1 of t
2002;42:23-8. [PMID: 11926637]	Study design
McIntyre HD, Cheung NW, Oats JJ, Simmons D. Gestational diabetes mellitus: from consensus to action on screening and treatment [Editorial]. Med J Aust. 2005;183:288-9. [PMID: 16167866]	Editorials, comments, a
Vecacci F, Carignani L, Cioni R, Bartoli E, Parretti E, La Torre P, et al. Maternal metabolic control and perinatal outcome in women with gestational diabetes treated with regular or lispro insulin: comparison with non-diabetic pregnant women. Eur J Obstet Gynecol Reprod Biol. 2003;111:19-24. [PMID: 14557006]	Quality
Vello G, Elena P, Ognibene A, Cioni R, Tondi F, Pezzati P, et al. Lack of concordance between the 75-g and 100-g glucose load tests for the diagnosis of gestational diabetes mellitus. Clin Chem. 2006;52:1679-84. [PMID: 16873295]	Did not report sensitiv criteria to assess spe outcomes

the key questions

f the key questions

ew f the key questions

the key questions

s, and letters nformation on yield sitivity/specificity, or

f the key questions

f the key questions

f the key questions

the key questions

ted diagnostic test or

f the key questions

ated diagnostic test or

of the key questions ated diagnostic test or

f the key questions

the key questions

orbidity and/or ot address 1 of the key

s, and letters

orbidity and/or

yield (prevalence), city, or reliability f the key questions

s, and letters

itivity and specificity specified health

Nello G, Parretti E, Mecacci F, Lucchetti R, Cianciulli D, Lagazio C, et al. Anthropometric characteristics of full-term infants: effects of varying degrees of "normal" glucose	Reason for Exclusi
metabolism. J Perinat Med. 1997;25:197-204. [PMID: 9189841]	Did not address 1
Nello G, Parretti E, Mecacci F, Lucchetti R, Lagazio C, Pratesi M, et al. Risk factors for fetal macrosomia: the importance of a positive oral glucose challenge test. Eur J Endocrinol. 1997;137:27-33. [PMID: 9242198]	Natural history on
Neyer WJ, Carbone J, Gauthier DW, Gottmann DA. Early gestational glucose screening and gestational diabetes. J Reprod Med. 1996;41:675-9. [PMID: 8887193]	No information on sensitivity/specif
Niyakoshi K, Tanaka M, Matsumoto T, Hattori Y, Ueno K, Teranishi T, et al. Hypertensive disorders in Japanese women with gestational glucose intolerance. Diabetes Res Clin Pract. 2004;64:201-5. [PMID: 15126008]	Study design
Niyakoshi K, Tanaka M, Ueno K, Uehara K, Ishimoto H, Yoshimura Y. Cutoff value of 1 h, 50 g glucose challenge test for screening of gestational diabetes mellitus in a Japanese population. Diabetes Res Clin Pract. 2003;60:63-7. [PMID: 12639767]	Study design; no i (prevalence), se reliability
Nontoro MN, Kjos SL, Chandler M, Peters RK, Xiang AH, Buchanan TA. Insulin resistance and preeclampsia in gestational diabetes mellitus. Diabetes Care. 2005;28:1995-2000. [PMID: 16043744]	Did not address 1
Noses RG, Griffiths RD. Can a diagnosis of gestational diabetes be an advantage to the outcome of pregnancy? J Soc Gynecol Investig. 1995;2:523-5. [PMID: 9420853] Noses RG, Mackay MT. Gestational diabetes: is there a relationship between leg length and glucose tolerance? Diabetes Care. 2004;27:1033-5. [PMID: 15111516]	Study design Did not address 1
Noses RG, Moses J, Davis WS. Gestational diabetes: do lean young caucasian women need to be tested? Diabetes Care. 1998;21:1803-6. [PMID: 9802724]	Did not address 1
ahum GG, Huffaker BJ. Correlation between first- and early third-trimester glucose screening test results. Obstet Gynecol. 1990;76:709-13. [PMID: 2216208]	Quality
ahum GG, Wilson SB, Stanislaw H. Early-pregnancy glucose screening for gestational diabetes mellitus. J Reprod Med. 2002;47:656-62. [PMID: 12216433]	Did not use design
aylor CD, Sermer M, Chen E, Farine D. Selective screening for gestational diabetes mellitus. Toronto Trihospital Gestational Diabetes Project Investigators. N Engl J Med. 1997:337:1591-6. [PMID: 9371855]	diagnostic criter Study design
aylor JL, Schraer CD, Mayer AM, Lanier AP, Treat CA, Murphy NJ. Diabetes among Alaska Natives: a review. Int J Circumpolar Health. 2003;62:363-87. [PMID: 14964764]	Non-systematic re
ielsen IK, Vinther S, Birch K, Lange AP. Random blood glucose sampling as an early antenatal screening test for diabetes mellitus. Diabetes Res. 1988;8:31-3. [PMID: 3066564]	No information on sensitivity/specif
ordin NM, Wei JW, Naing NN, Symonds EM. Comparison of maternal-fetal outcomes in gestational diabetes and lesser degrees of glucose intolerance. J Obstet Gynaecol Res. 2006;32:107-14. [PMID: 16445535]	Study design
plefsky JM, Reaven GM. Insulin and glucose responses to identical oral glucose tolerance tests performed forty-eight hours apart. Diabetes. 1974;23:449-53. [PMID: 4830180] mori Y, Minei S, Uchigata Y, Shimizu M, Sanaka M, Honda M, et al. Comparison of diagnostic criteria of Intervention groupT, borderline, and GDM. Blood glucose curve and IRI	Study design No information on
response. Diabetes. 1991;40 Suppl 2:30-4. [PMID: 1748262] oppermann W, Camerini-Davalos RA. Early diabetes during pregnancy. Diabetes Care. 1980;3:465-7. [PMID: 6993161]	sensitivity/specif Study design
stlund I, Hanson U, Björklund A, Hjertberg R, Eva N, Nordlander E, et al. Maternal and fetal outcomes if gestational impaired glucose tolerance is not treated. Diabetes Care. 2003;26:2107-11. [PMID: 12832321]	Study design
stlund I, Hanson U. Repeated random blood glucose measurements as universal screening test for gestational diabetes mellitus. Acta Obstet Gynecol Scand. 2004;83:46-51. [PMID: 14678085]	Did not use desigr diagnostic criter
V'Sullivan JB. Establishing criteria for gestational diabetes. Diabetes Care. 1980;3:437-9. [PMID: 7389559]	Quality
V'Sullivan JB. Gestational diabetes. Unsuspected, asymptomatic diabetes in pregnancy. N Engl J Med. 1961;264:1082-5. [PMID: 13730123] V'Sullivan JB, Charles D, Mahan CM, Dandrow RV. Gestational diabetes and perinatal mortality rate. Am J Obstet Gynecol. 1973;116:901-4. [PMID: 4718217]	Prevalence-only da Natural history on
V'Sullivan JB, Mahan CM. Criteria for the oral glucose tolerance test in pregnancy. Diabetes. 1964;13:278-85. [PMID: 14166677]	Did not address 1
eled Y, Perri T, Chen R, Pardo J, Bar J, Hod M. Gestational diabetes mellitus—implications of different treatment protocols. J Pediatr Endocrinol Metab. 2004;17:847-52. [PMID:	
	Study design
15270402] ennison EH, Egerman RS. Perinatal outcomes in gestational diabetes: a comparison of criteria for diagnosis. Am J Obstet Gynecol. 2001;184:1118-21. [PMID: 11349174]	Study design; no i (prevalence), ser
15270402] ennison EH, Egerman RS. Perinatal outcomes in gestational diabetes: a comparison of criteria for diagnosis. Am J Obstet Gynecol. 2001;184:1118-21. [PMID: 11349174] ettitt DJ, Ospina P, Howard C, Zisser H, Jovanovic L. Efficacy, safety and lack of immunogenicity of insulin aspart compared with regular human insulin for women with gestational	Study design; no i
15270402] ennison EH, Egerman RS. Perinatal outcomes in gestational diabetes: a comparison of criteria for diagnosis. Am J Obstet Gynecol. 2001;184:1118-21. [PMID: 11349174]	Study design; no i (prevalence), se reliability Did not address 1
15270402] ennison EH, Egerman RS. Perinatal outcomes in gestational diabetes: a comparison of criteria for diagnosis. Am J Obstet Gynecol. 2001;184:1118-21. [PMID: 11349174] ettitt DJ, Ospina P, Howard C, Zisser H, Jovanovic L. Efficacy, safety and lack of immunogenicity of insulin aspart compared with regular human insulin for women with gestational diabetes mellitus. Diabet Med. 2007;24:1129-35. [PMID: 17888133] ettitt DJ, Bennett PH, Hanson RL, Narayan KM, Knowler WC. Comparison of World Health Organization and National Diabetes Data Group procedures to detect abnormalities of	Study design; no i (prevalence), ser reliability
15270402] ennison EH, Egerman RS. Perinatal outcomes in gestational diabetes: a comparison of criteria for diagnosis. Am J Obstet Gynecol. 2001;184:1118-21. [PMID: 11349174] ettitt DJ, Ospina P, Howard C, Zisser H, Jovanovic L. Efficacy, safety and lack of immunogenicity of insulin aspart compared with regular human insulin for women with gestational diabetes mellitus. Diabet Med. 2007;24:1129-35. [PMID: 17888133] ettitt DJ, Bennett PH, Hanson RL, Narayan KM, Knowler WC. Comparison of World Health Organization and National Diabetes Data Group procedures to detect abnormalities of glucose tolerance during pregnancy. Diabetes Care. 1994;17:1264-8. [PMID: 7821165] ettitt DJ, Bennett PH, Saad MF, Charles MA, Nelson RG, Knowler WC. Abnormal glucose tolerance during pregnancy in Pima Indian women. Long-term effects on offspring.	Study design; no i (prevalence), ser reliability Did not address 1 Quality; nonstand Did not address 1
15270402] ennison EH, Egerman RS. Perinatal outcomes in gestational diabetes: a comparison of criteria for diagnosis. Am J Obstet Gynecol. 2001;184:1118-21. [PMID: 11349174] ettitt DJ, Ospina P, Howard C, Zisser H, Jovanovic L. Efficacy, safety and lack of immunogenicity of insulin aspart compared with regular human insulin for women with gestational diabetes mellitus. Diabet Med. 2007;24:1129-35. [PMID: 17888133] ettitt DJ, Bennett PH, Hanson RL, Narayan KM, Knowler WC. Comparison of World Health Organization and National Diabetes Data Group procedures to detect abnormalities of glucose tolerance during pregnancy. Diabetes Care. 1994;17:1264-8. [PMID: 7821165] ettitt DJ, Bennett PH, Saad MF, Charles MA, Nelson RG, Knowler WC. Abnormal glucose tolerance during pregnancy in Pima Indian women. Long-term effects on offspring. Diabetes. 1991;40 Suppl 2:126-30. [PMID: 1748241] ettitt DJ, Knowler WC, Baird HR, Bennett PH. Gestational diabetes: infant and maternal complications of pregnancy in relation to third-trimester glucose tolerance in the Pima Indians. Diabetes Care. 1980;3:458-64. [PMID: 7389563] hung H, Bauman A, Tran M, Young L, McDonald J, Michell L, et al. Factors that influence special care nursery admissions to a district hospital in South-western Sydney. J Paediatr Child Health. 2005;41:119-24. [PMID: 15790322]	Study design; no i (prevalence), se reliability Did not address 1 Quality; nonstand Did not address 1
15270402] ennison EH, Egerman RS. Perinatal outcomes in gestational diabetes: a comparison of criteria for diagnosis. Am J Obstet Gynecol. 2001;184:1118-21. [PMID: 11349174] ettitt DJ, Ospina P, Howard C, Zisser H, Jovanovic L. Efficacy, safety and lack of immunogenicity of insulin aspart compared with regular human insulin for women with gestational diabetes mellitus. Diabet Med. 2007;24:1129-35. [PMID: 17888133] ettitt DJ, Bennett PH, Hanson RL, Narayan KM, Knowler WC. Comparison of World Health Organization and National Diabetes Data Group procedures to detect abnormalities of glucose tolerance during pregnancy. Diabetes Care. 1994;17:1264-8. [PMID: 7821165] ettitt DJ, Bennett PH, Saad MF, Charles MA, Nelson RG, Knowler WC. Abnormal glucose tolerance during pregnancy in Pima Indian women. Long-term effects on offspring. Diabetes. 1991;40 Suppl 2:126-30. [PMID: 1748241] ettitt DJ, Knowler WC, Baird HR, Bennett PH. Gestational diabetes: infant and maternal complications of pregnancy in relation to third-trimester glucose tolerance in the Pima Indians. Diabetes Care. 1980;3:458-64. [PMID: 7389563] hung H, Bauman A, Tran M, Young L, McDonald J, Michell L, et al. Factors that influence special care nursery admissions to a district hospital in South-western Sydney. J Paediatr Child Health. 2005;41:119-24. [PMID: 15790322] öyhönen-Alho M, Teramo K, Kaaja R. Treatment of gestational diabetes with short- or long-acting insulin and neonatal outcome: a pilot study. Acta Obstet Gynecol Scand. 2002;81:258-9. [PMID: 11966484]	Study design; no i (prevalence), se reliability Did not address 1 Quality; nonstand Did not address 1 Natural history on Study design Did not use design diagnostic criter
15270402] ennison EH, Egerman RS. Perinatal outcomes in gestational diabetes: a comparison of criteria for diagnosis. Am J Obstet Gynecol. 2001;184:1118-21. [PMID: 11349174] ettitt DJ, Ospina P, Howard C, Zisser H, Jovanovic L. Efficacy, safety and lack of immunogenicity of insulin aspart compared with regular human insulin for women with gestational diabetes mellitus. Diabet Med. 2007;24:1129-35. [PMID: 17888133] ettitt DJ, Bennett PH, Hanson RL, Narayan KM, Knowler WC. Comparison of World Health Organization and National Diabetes Data Group procedures to detect abnormalities of glucose tolerance during pregnancy. Diabetes Care. 1994;17:1264-8. [PMID: 7821165] ettitt DJ, Bennett PH, Saad MF, Charles MA, Nelson RG, Knowler WC. Abnormal glucose tolerance during pregnancy in Pima Indian women. Long-term effects on offspring. Diabetes. 1991;40 Suppl 2:126-30. [PMID: 1748241] ettitt DJ, Knowler WC, Baird HR, Bennett PH. Gestational diabetes: infant and maternal complications of pregnancy in relation to third-trimester glucose tolerance in the Pima Indians. Diabetes Care. 1980;3:458-64. [PMID: 7389563] hung H, Bauman A, Tran M, Young L, McDonald J, Michell L, et al. Factors that influence special care nursery admissions to a district hospital in South-western Sydney. J Paediatr Child Health. 2005;41:119-24. [PMID: 15790322] öyhönen-Alho M, Teramo K, Kaaja R. Treatment of gestational diabetes with short- or long-acting insulin and neonatal outcome: a pilot study. Acta Obstet Gynecol Scand.	Study design; no i (prevalence), ser reliability Did not address 1 Quality; nonstanda Did not address 1 Natural history on
15270402] ennison EH, Egerman RS. Perinatal outcomes in gestational diabetes: a comparison of criteria for diagnosis. Am J Obstet Gynecol. 2001;184:1118-21. [PMID: 11349174] ettitt DJ, Ospina P, Howard C, Zisser H, Jovanovic L. Efficacy, safety and lack of immunogenicity of insulin aspart compared with regular human insulin for women with gestational diabetes mellitus. Diabet Med. 2007;24:1129-35. [PMID: 17888133] ettitt DJ, Bennett PH, Hanson RL, Narayan KM, Knowler WC. Comparison of World Health Organization and National Diabetes Data Group procedures to detect abnormalities of glucose tolerance during pregnancy. Diabetes Care. 1994;17:1264-8. [PMID: 7821165] ettitt DJ, Bennett PH, Saad MF, Charles MA, Nelson RG, Knowler WC. Abnormal glucose tolerance during pregnancy in Pima Indian women. Long-term effects on offspring. Diabetes. 1991;40 Suppl 2:126-30. [PMID: 1748241] ettitt DJ, Knowler WC, Baird HR, Bennett PH. Gestational diabetes: infant and maternal complications of pregnancy in relation to third-trimester glucose tolerance in the Pima Indians. Diabetes Care. 1980;3:458-64. [PMID: 7389563] hung H, Bauman A, Tran M, Young L, McDonald J, Michell L, et al. Factors that influence special care nursery admissions to a district hospital in South-western Sydney. J Paediatr Child Health. 2005;41:119-24. [PMID: 1579032] öyhönen-Alho M, Teramo K, Kaaja R. Treatment of gestational diabetes with short- or long-acting insulin and neonatal outcome: a pilot study. Acta Obstet Gynecol Scand. 2002;81:258-9. [PMID: 11966484] amadhani TA, Canfield MA, Waller DK, Case AP. Medical records vs. interview responses: a comparative analysis of selected variables for linked birth defect cases. Birth Defects	Study design; no i (prevalence), ser reliability Did not address 1 Quality; nonstand Did not address 1 Natural history on Study design Did not use design Did not address n Did not use design Did not address n Did not use design Did not address n Did not address n Did not address n Did not address m mortality; no inf
15270402] ennison EH, Egerman RS. Perinatal outcomes in gestational diabetes: a comparison of criteria for diagnosis. Am J Obstet Gynecol. 2001;184:1118-21. [PMID: 11349174] ettitt DJ, Ospina P, Howard C, Zisser H, Jovanovic L. Efficacy, safety and lack of immunogenicity of insulin aspart compared with regular human insulin for women with gestational diabetes mellitus. Diabet Med. 2007;24:1129-35. [PMID: 17888133] ettitt DJ, Bennett PH, Hanson RL, Narayan KM, Knowler WC. Comparison of World Health Organization and National Diabetes Data Group procedures to detect abnormalities of glucose tolerance during pregnancy. Diabetes Care. 1994;17:1264-8. [PMID: 7821165] ettitt DJ, Bennett PH, Saad MF, Charles MA, Nelson RG, Knowler WC. Abnormal glucose tolerance during pregnancy in Pima Indian women. Long-term effects on offspring. Diabetes. 1991;40 Suppl 2:126-30. [PMID: 1748241] ettitt DJ, Knowler WC, Baird HR, Bennett PH. Gestational diabetes: infant and maternal complications of pregnancy in relation to third-trimester glucose tolerance in the Pima Indians. Diabetes Care. 1980;3:458-64. [PMID: 7389563] hung H, Bauman A, Tran M, Young L, McDonald J, Michell L, et al. Factors that influence special care nursery admissions to a district hospital in South-western Sydney. J Paediatr Child Health. 2005;41:119-24. [PMID: 15790322] öyhönen-Alho M, Teramo K, Kaaja R. Treatment of gestational diabetes with short- or long-acting insulin and neonatal outcome: a pilot study. Acta Obstet Gynecol Scand. 2002;81:258-9. [PMID: 11966484] amadhani TA, Canfield MA, Waller DK, Case AP. Medical records vs. interview responses: a comparative analysis of selected variables for linked birth defect cases. Birth Defects Res A Clin Mol Teratol. 2004;70:592-6. [PMID: 15368558] amirez-Torres MA, Rodríuez-Pezino J, Zambrana-Castañeda M, Lira-Plascencia J, Parra A. Gestational diabetes mellitus and glucose intolerance among Mexican pregnant	Study design; no i (prevalence), ser reliability Did not address 1 Quality; nonstand Did not address 1 Natural history on Study design Did not use design diagnostic criter Study design Did not address m mortality; no inf (prevalence), ser reliability
15270402] emison EH, Egerman RS. Perinatal outcomes in gestational diabetes: a comparison of criteria for diagnosis. Am J Obstet Gynecol. 2001;184:1118-21. [PMID: 11349174] ettitt DJ, Ospina P, Howard C, Zisser H, Jovanovic L. Efficacy, safety and lack of immunogenicity of insulin aspart compared with regular human insulin for women with gestational diabetes mellitus. Diabet Med. 2007;24:1129-35. [PMID: 17888133] ettitt DJ, Bennett PH, Hanson RL, Narayan KM, Knowler WC. Comparison of World Health Organization and National Diabetes Data Group procedures to detect abnormalities of glucose tolerance during pregnancy. Diabetes Care. 1994;17:1264-8. [PMID: 7821165] ettitt DJ, Bennett PH, Saad MF, Charles MA, Nelson RG, Knowler WC. Abnormal glucose tolerance during pregnancy in Pima Indian women. Long-term effects on offspring. Diabetes. 1991;40 Suppl 2:126-30. [PMID: 1748241] ettitt DJ, Knowler WC, Baird HR, Bennett PH. Gestational diabetes: infant and maternal complications of pregnancy in relation to third-trimester glucose tolerance in the Pima Indians. Diabetes Care. 1980;3:458-64. [PMID: 7389563] hung H, Bauman A, Tran M, Young L, McDonald J, Michell L, et al. Factors that influence special care nursery admissions to a district hospital in South-western Sydney. J Paediatr Child Health. 2005;41:119-524. [PMID: 15790322] öyhönen-Alho M, Teramo K, Kaaja R. Treatment of gestational diabetes with short- or long-acting insulin and neonatal outcome: a pilot study. Acta Obstet Gynecol Scand. 2002;81:258-9. [PMID: 11966484] amrifaez-Torres MA, Rodriuez-Pezino J, Zambrana-Castafieda M, Lira-Plascencia J, Para A. Gestational diabetes mellitus and glucose intolerance among Mexican pregnant adolescents. J Pediatr Endocrinol Metab. 2003;16:401-5. [PMID: 12705365] atzon N, Greenbaum C, Dulitzky M, Ornoy A. Comparison of the motor development of school-age children born to mothers with and without diabetes mellitus. Phys Occup Ther Pediatr. 2000;20:43-57. [PMID: 11293914] ay JG. Screening and active management reduced perinata	Study design; no i (prevalence), ser reliability Did not address 1 Quality; nonstand. Did not address 1 Natural history on Study design Did not use design Did not address mmortality; no inf (prevalence), ser reliability Did not address 1 Editorials, commer
15270402] ennison EH, Egerman RS. Perinatal outcomes in gestational diabetes: a comparison of criteria for diagnosis. Am J Obstet Gynecol. 2001;184:1118-21. [PMID: 11349174] ettitt DJ, Ospina P, Howard C, Zisser H, Jovanovic L, Efficacy, safety and lack of immunogenicity of insulin aspart compared with regular human insulin for women with gestational diabetes mellitus. Diabet Med. 2007;24:1129-35. [PMID: 17888133] ettitt DJ, Bennett PH, Hanson RL, Narayan KM, Knowler WC. Comparison of World Health Organization and National Diabetes Data Group procedures to detect abnormalities of glucose tolerance during pregnancy. Diabetes Care. 1994;17:1264-8. [PMID: 7821165] ettitt DJ, Bennett PH, Saad MF, Charles MA, Nelson RG, Knowler WC. Abnormal glucose tolerance during pregnancy. Diabetes. 1994;17:1264-8. [PMID: 78221165] ettitt DJ, Knowler WC, Baird HR, Bennett PH. Gestational diabetes: infant and maternal complications of pregnancy in relation to third-trimester glucose tolerance in the Pima Indians. Diabetes Gare. 1980;3:458-64. [PMID: 7389563] hung H, Bauma A, Tran M, Young L, McDonald J, Michell L, et al. Factors that influence special care nursery admissions to a district hospital in South-western Sydney. J Paediatr Child Health. 2005;41:119-24. [PMID: 15790322] öxphönen-Alho M, Teramo K, Kaaja R. Treatment of gestational diabetes with short- or long-acting insulin and neonatal outcome: a pilot study. Acta Obstet Gynecol Scand. 2002;81:28-9. [PMID: 11966484] amadhani TA, Canfield MA, Waller DK, Case AP. Medical records vs. interview responses: a comparative analysis of selected variables for linked birth defect cases. Birth Defects Res A Clin MO Teratol. 2004;70:592-6. [PMID: 1526558] amirez-Torres MA, Rodriuez-Pezino J, Zambrana-Castañeda M, Lira-Plascencia J, Parra A. Gestational diabetes mellitus and glucose intolerance among Mexican pregnant adolescents. J Pediatr Endocrinol Metab. 2003;16:401-5. [PMID: 12705365] atzon N, Greenbaum C, Dulitzky M, Ormoy A. Comparison of the motor development of school-age child	Study design; no i (prevalence), se reliability Did not address 1 Quality; nonstand Did not address 1 Natural history on Study design Did not use design Did not address r Study design Did not use design Did not address r mortality; no inti (prevalence), se reliability Did not address 1 Editorials, comment Editorials, comment Editorials, comment
1927042] ennison EH, Egerman RS. Perinatal outcomes in gestational diabetes: a comparison of criteria for diagnosis. Am J Obstet Gynecol. 2001;184:1118-21. [PMID: 11349174] ettitt DJ, Ospina P, Howard C, Zisser H, Jovanovic L. Efficacy, safety and lack of immunogenicity of insulin aspart compared with regular human insulin for women with gestational diabetes mellitus. Diabet Med. 2007;24:1129-35. [PMID: 17888133] ettitt DJ, Bennett PH, Hanson RL, Narayan KM, Knowler WC. Comparison of World Health Organization and National Diabetes Data Group procedures to detect abnormalities of glucose tolerance during pregnancy. Diabetes Care. 1994;17:1264-8. [PMID: 7821165] ettitt DJ, Bennett PH, Saad MF, Charles MA, Nelson RG, Knowler WC. Abnormal glucose tolerance during pregnancy in relation to third-trimester glucose tolerance in the Pima Indians. Diabetes. 1912;126-30. [PMID: 1748241] ettitt DJ, Knowler WC, Baird HR, Bennett PH. Gestational diabetes: infant and maternal complications of pregnancy in relation to third-trimester glucose tolerance in the Pima Indians. Diabetes Care. 1980;3:458-64. [PMID: 7389263] humg H, Bauman A, Tran M, Young L, McDonald J, Michell L, et al. Factors that influence special care nursery admissions to a district hospital in South-western Sydney. J Paediatr Child Health. 2005;41:119-24. [PMID: 15790322] öphiener.Alho. M. Teraton S, Kaaja R. Treatment of gestational diabetes with short- or long-acting insulin and neonatal outcome: a pilot study. Acta Obstet Gynecol Scand. 2002;81:258-9. [PMID: 11966484] amachani TA, Canfield MA, Waller DK, Case AP. Medical records vs. interview responses: a comparative analysis of selected variables for linked birth defect cases. Birth Defects Res A Clin MO1 Teratol. 2004;70:592-6. [PMID: 15366558] amirez-Torres MA, Rodriuez-Pezino J, Zambrana-Castañeda M, Lira-Plascencia J, Parra A. Gestational diabetes mellitus and glucose intolerance among Mexican pregnant adolescents. J Pediatr Endocrinol Metab. 2003;16:401-5. [PMID: 12070365] ay G. Screening and active m	Study design; no i (prevalence), ser reliability Did not address 1 Quality; nonstanda Did not address 1 Natural history on Study design Did not use desigr diagnostic criter Study design Did not address m mortality; no inf (prevalence), ser
1527002] ennison EH, Egerman RS. Perinatal outcomes in gestational diabetes: a comparison of criteria for diagnosis. Am J Obstet Gynecol. 2001;184:1118-21. [PMID: 11349174] ettitt DJ, Ospina P, Howard C, Zisser H, Jovanovic L. Efficacy, safety and lack of immunogenicity of insulin aspart compared with regular human insulin for women with gestational diabetes mellitus. Diabet Med. 2007;24:1129-35. [PMID: 17888133] ettitt DJ, Bennett PH, Hason RL, Narayan KM, Knowler WC. Comparison of World Health Organization and National Diabetes Data Group procedures to detect abnormalities of glucose tolerance during pregnancy. Diabetes Care. 1994;17:1264-8. [PMID: 7821165] ettitt DJ, Bennett PH, Saad MF, Charles MA, Nelson RG, Knowler WC. Abnormal glucose tolerance during pregnancy in Pima Indian women. Long-term effects on offspring. Diabetes. 1971;40 Suppl 2:126-30. [PMID: 1748241] ettitt DJ, Knowler WC, Baird HR, Bennett PH. Gestational diabetes: infant and maternal complications of pregnancy in relation to third-trimester glucose tolerance in the Pima Indians. Diabetes Care. 1996;3:456-46. [PMID: 7389663] hung H, Bauman A, Tran M, Young L, McDonald J, Michell L, et al. Factors that influence special care nursery admissions to a district hospital in South-western Sydney. J Paediatr Child Health. 2005;41:119-24. [PMID: 1590322] Syhönen-Alho, M, Teramo K, Kagia R, Treatment of gestational diabetes with short- or long-acting insulin and neonatal outcome: a pilot study. Acta Obstet Gynecol Scand. 2002;81:258-9. [PMID: 11966484] amridana TA, Carfield MA, Waller DK, Case AP, Medical records vs. interview responses: a comparative analysis of selected variables for linked birth defect cases. Birth Defects Res A Clin Mol Teratol. 2004;70:592-6. [PMID: 15368558] amrica-Torres MA, Rodriuez-Pezino J, Zambrana-Castafieda M, Lira-Plascencia J, Parra A. Gestational diabetes mellitus and glucose intolerance among Mexican pregnant adolescents. J Pediatr Endocrinol Metab. 2003;16:401-5. [PMID: 12705365] ettit. 2000;20:43-57. [PMID: 1129391	Study design; no i (prevalence), ser reliability Did not address 1 Quality; nonstand Did not address 1 Natural history on Study design Did not use design diagnostic criter Study design Did not address m mortality; no inf (prevalence), ser reliability Did not address 1 Editorials, commer Editorials, commer Natural history on

ion

of the key questions

n yield (prevalence), ficity, or reliability

information on yield nsitivity/specificity, or

of the key questions

of the key questions of the key questions

nated diagnostic test or

eview n yield (prevalence), ificity, or reliability

n yield (prevalence), ificity, or reliability

nated diagnostic test or

ata

of the key questions

information on yield ensitivity/specificity, or

of the key questions

ard screening test

of the key questions

nated diagnostic test or

norbidity and/or nformation on yield ensitivity/specificity, or

of the key questions

nts, and letters nts and letters

nts, and letters ly

Continued on following page

Reference	Reason for Exclu
Rouse DJ, Owen J, Goldenberg RL, Cliver SP. The effectiveness and costs of elective cesarean delivery for fetal macrosomia diagnosed by ultrasound. JAMA. 1996;276:1480-6. [PMID: 8903259]	Did not address '
Rouse DJ, Owen J. Prophylactic cesarean delivery for fetal macrosomia diagnosed by means of ultrasonography—a Faustian bargain? Am J Obstet Gynecol. 1999;181:332-8. [PMID: 10454678]	Did not address '
Rudge MV, Calderon IM, Ramos MD, Abbade JF, Rugolo LM. Perinatal outcome of pregnancies complicated by diabetes and by maternal daily hyperglycemia not related to diabetes. A retrospective 10-year analysis. Gynecol Obstet Invest. 2000;50:108-12. [PMID: 10965194]	Study design
Rust OA, Bofill JA, Andrew ME, Kincaid TA, Stubbs TM, Miller EH, et al. Lowering the threshold for the diagnosis of gestational diabetes. Am J Obstet Gynecol. 1996;175:961-5. [PMID: 8885755]	Study design
acks DA, Abu-Fadil S, Greenspoon JS, Fotheringham N. Do the current standards for glucose tolerance testing in pregnancy represent a valid conversion of O'Sullivan's original criteria? Am J Obstet Gynecol. 1989;161:638-41. [PMID: 2782345]	Did not address
Sacks DA, Abu-Fadil S, Greenspoon JS, Fotheringham N. How reliable is the fifty-gram, one-hour glucose screening test? Am J Obstet Gynecol. 1989;161:642-5. [PMID: 2782346] Sacks DA, Abu-Fadil S, Karten GJ, Forsythe AB, Hackett JR. Screening for gestational diabetes with the one-hour 50-g glucose test. Obstet Gynecol. 1987;70:89-93. [PMID: 3601272]	Quality No information of sensitivity/spec
acks DA, Chen W, Wolde-Tsadik G, Buchanan TA. Fasting plasma glucose test at the first prenatal visit as a screen for gestational diabetes. Obstet Gynecol. 2003;101:1197-203. [PMID: 12798525]	Did not use estal
acks DA, Greenspoon JS, Abu-Fadil S, Henry HM, Wolde-Tsadik G, Yao JF. Toward universal criteria for gestational diabetes: the 75-gram glucose tolerance test in pregnancy. Am J Obstet Gynecol. 1995;172:607-14. [PMID: 7856693]	Did not address
Sacks DA, Liu AI, Wolde-Tsadik G, Amini SB, Huston-Presley L, Catalano PM. What proportion of birth weight is attributable to maternal glucose among infants of diabetic women? Am J Obstet Gynecol. 2006;194:501-7. [PMID: 16458653]	Study design
aldana TM, Siega-Riz AM, Adair LS, Savitz DA, Thorp JM Jr. The association between impaired glucose tolerance and birth weight among black and white women in central North Carolina. Diabetes Care. 2003;26:656-61. [PMID: 12610017]	Natural history o
iameshima H, Kamitomo M, Kajiya S, Kai M, Furukawa S, Ikenoue S. Early glycemic control reduces large-for-gestational-age infants in 250 Japanese gestational diabetes pregnancies. Am J Perinatol. 2000;17:371-6. [PMID: 12141524]	Study design
iantini DL, Ales KL. The impact of universal screening for gestational glucose intolerance on outcome of pregnancy. Surg Gynecol Obstet. 1990;170:427-36. [PMID: 2326724] iarkar S, Watman J, Seigel WM, Schaeffer HA. A prospective controlled study of neonatal morbidities in infants born at 36 weeks or more gestation to Women with diet-controlled gestational diabetes (GDM-class Al). J Perinatol. 2003;23:223-8. [PMID: 12732860]	Study design Did not address
chäfer-Graf UM, Dupak J, Vogel M, Dudenhausen JW, Kjos SL, Buchanan TA, et al. Hyperinsulinism, neonatal obesity and placental immaturity in infants born to women with one abnormal glucose tolerance test value. J Perinat Med. 1998;26:27-36. [PMID: 9595364]	Did not address
ichmidt MI, Duncan BB, Reichelt AJ, Branchtein L, Matos MC, Costa e Forti, et al. Brazilian Gestational Diabetes Study Group. Gestational diabetes mellitus diagnosed with a 2-h 75-g oral glucose tolerance test and adverse pregnancy outcomes. Diabetes Care. 2001;24:1151-5. [PMID: 11423494]	Natural history o
ichwartz ML, Ray WN, Lubarsky SL. The diagnosis and classification of gestational diabetes mellitus: is it time to change our tune? Am J Obstet Gynecol. 1999;180:1560-71. [PMID: 10368504]	Did not report se criteria to asse outcomes
ichytte T, Jørgensen LG, Brandslund I, Petersen PH, Andersen B. The clinical impact of screening for gestational diabetes. Clin Chem Lab Med. 2004;42:1036-42. [PMID: 15497470]	Did not use desig diagnostic crite
icott DA, Loveman E, McIntyre L, Waugh N. Screening for gestational diabetes: a systematic review and economic evaluation. Health Technol Assess. 2002;6:1-161. [PMID: 12433317]	Systematic evider document
Sermer M, Naylor CD, Farine D, Kenshole AB, Ritchie JW, Gare DJ, et al. The Toronto Tri-Hospital Gestational Diabetes Project. A preliminary review. Diabetes Care. 1998;21 Suppl 2:B33-42. [PMID: 9704225]	Did not use desig diagnostic crite
iermer M, Naylor CD, Gare DJ, Kenshole AB, Ritchie JW, Farine D, et al. Impact of increasing carbohydrate intolerance on maternal-fetal outcomes in 3637 women without gestational diabetes. The Toronto Tri-Hospital Gestational Diabetes Project. Am J Obstet Gynecol. 1995;173:146-56. [PMID: 7631672] iermer M, Naylor CD, Gare DJ, Kenshole AB, Ritchie JW, Farine D, et al. Impact of time since last meal on the gestational glucose challenge test. The Toronto Tri-Hospital	Did not use desig diagnostic crite No information c
Gestational Diabetes Project. Am J Obstet Gynecol. 1994;171:607-16. [PMID: 8092205] Seshiah V, Balaji V, Balaji MS, Paneerselvam A, Arthi T, Thamizharasi M, et al. Gestational diabetes mellitus manifests in all trimesters of pregnancy. Diabetes Res Clin Pract.	sensitivity/spec Prevalence-only
2007;77:482-4. [PMID: 17292506] Shamsuddin K, Mahdy ZA, Siti Rafiaah I, Jamil MA, Rahimah MD. Risk factor screening for abnormal glucose tolerance in pregnancy. Int J Gynaecol Obstet. 2001;75:27-32. [PMID:	Did not address
11597616] heffield JS, Butler-Koster EL, Casey BM, McIntire DD, Leveno KJ. Maternal diabetes mellitus and infant malformations. Obstet Gynecol. 2002;100:925-30. [PMID: 12423854]	Study design
illverman BL, Rizzo T, Green OC, Cho NH, Winter RJ, Ogata ES, et al. Long-term prospective evaluation of offspring of diabetic mothers. Diabetes. 1991;40 Suppl 2:121-5. [PMID: 1748240]	Did not address
cimmons D, Thompson CF, Conroy C, Scott DJ. Use of insulin pumps in pregnancies complicated by type 2 diabetes and gestational diabetes in a multiethnic community. Diabetes Care. 2001;24:2078-82. [PMID: 11723086]	Did not use desig diagnostic crite
simmons D, Thompson CF, Conroy C. Incidence and risk factors for neonatal hypoglycaemia among women with gestational diabetes mellitus in South Auckland. Diabet Med. 2000;17:830-4. [PMID: 11168324]	Study design
simpson RW, Kast SJ. Management of gestational diabetes with a conservative insulin protocol. Med J Aust. 2000;172:537-40. [PMID: 10920751]	Did not use desig diagnostic crite
iiribaddana SH, Deshabandu R, Rajapakse D, Silva K, Fernando DJ. The prevalence of gestational diabetes in a Sri Lankan antenatal clinic. Ceylon Med J. 1998;43:88-91. [PMID: 9704548]	Prevalence outsid
jjögren B, Robeus N, Hansson U. Gestational diabetes: a case-control study of women's experience of pregnancy, health and the child. J Psychosom Res. 1994;38:815-22. [PMID: 7722961]	Quality
ikitek M. Screening for gestational diabetes mellitus [Letter]. Clin Chem Lab Med. 2005;43:664-6. [PMID: 16006265]	Editorials, comm
ioonthornpun S, Soonthornpun K, Aksonteing J, Thamprasit A. A comparison between a 75-g and 100-g oral glucose tolerance test in pregnant women. Int J Gynaecol Obstet. 2003;81:169-73. [PMID: 12706274]	No information of sensitivity/spe
iouthwick RD, Wigton TR. Screening for gestational diabetes mellitus in adolescent Hispanic Americans. J Reprod Med. 2000;45:31-4. [PMID: 10664944] itamilio DM, Olsen T, Ratcliffe S, Sehdev HM, Macones GA. False-positive 1-hour glucose challenge test and adverse perinatal outcomes. Obstet Gynecol. 2004;103:148-56.	Study design Study design
[PMID: 14704259] Suhonen L, Teramo K. Hypertension and pre-eclampsia in women with gestational glucose intolerance. Acta Obstet Gynecol Scand. 1993;72:269-72. [PMID: 8389513]	Study design
diabetes mellitus in Siriraj Hospital: result from clinical practice guideline. J Med Assoc Thai. 2003;86:708-14. [PMID: 12948268]	Study design
Super DM, Edelberg SC, Philipson EH, Hertz RH, Kalhan SC. Diagnosis of gestational diabetes in early pregnancy. Diabetes Care. 1991;14:288-94. [PMID: 2060431]	Did not use desig diagnostic crite
iutton L, Sayer GP, Bajuk B, Richardson V, Berry G, Henderson-Smart DJ. Do very sick neonates born at term have antenatal risks? 2. Infants ventilated primarily for lung disease. Acta Obstet Gynecol Scand. 2001;80:917-25. [PMID: 11580736]	Study design
ivare JA, Hansen BB, Mølsted-Pedersen L. Perinatal complications in women with gestational diabetes mellitus. Acta Obstet Gynecol Scand. 2001;80:899-904. [PMID: 11580734]	Study design

sion

of the key questions

of the key questions

of the key questions

on yield (prevalence), cificity, or reliability blished screening criteria

of the key questions

,

of the key questions

of the key questions

ly

ensitivity and specificity ess specified health

nated diagnostic test or ria

nce review used as source

nated diagnostic test or ria

gnated diagnostic test or eria

on yield (prevalence), cificity, or reliability data

of the key questions

of the key questions

gnated diagnostic test or eria

gnated diagnostic test or eria

le United States

nents, and letters on yield (prevalence), ecificity, or reliability

nated diagnostic test or ria

eference	Reason for Exclusion
anir HM, Sener T, Gürer H, Kaya M. A ten-year gestational diabetes mellitus cohort at a university clinic of the mid-Anatolian region of Turkey. Clin Exp Obstet Gynecol. 2005;32:241-4. [PMID: 16440823]	Study design
aylor JS, Kacmar JE, Nothnagle M, Lawrence RA. A systematic review of the literature associating breastfeeding with type 2 diabetes and gestational diabetes. J Am Coll Nutr. 2005;24:320-6. [PMID: 16192255]	Did not address 1 of
uffnell DJ, West J, Walkinshaw SA. Treatments for gestational diabetes and impaired glucose tolerance in pregnancy. Cochrane Database Syst Rev. 2003:CD003395. [PMID: 12917965]	Systematic evidence i document
urok DK, Ratcliffe SD, Baxley EG. Management of gestational diabetes mellitus. Am Fam Physician. 2003;68:1767-72. [PMID: 14620596]	Non-systematic review
aidyanathan B, Menon PS. Insulin analogues and management of diabetes mellitus. Indian J Pediatr. 2000;67:435-41. [PMID: 10932964]	Study design
an Hoorn J, Dekker G, Jeffries B. Gestational diabetes versus obesity as risk factors for pregnancy-induced hypertensive disorders and fetal macrosomia. Aust N Z J Obstet Gynaecol. 2002;42:29-34. [PMID: 11926638]	Study design
anky E, Salvesen KA, Heimstad R, Fougner KJ, Romundstad P, Carlsen SM. Metformin reduces pregnancy complications without affecting androgen levels in pregnant polycystic ovary syndrome women: results of a randomized study. Hum Reprod. 2004;19:1734-40. [PMID: 15178665]	Did not address 1 of
idaeff AC, Yeomans ER, Ramin SM. Gestational diabetes: a field of controversy. Obstet Gynecol Surv. 2003;58:759-69. [PMID: 14581827]	Non-systematic review
ogel N, Burnand B, Vial Y, Ruiz J, Paccaud F, Hohlfeld P. Screening for gestational diabetes: variation in guidelines. Eur J Obstet Gynecol Reprod Biol. 2000;91:29-36. [PMID: 10817875]	Did not address 1 of
/alkinshaw SA. WITHDRAWN: Dietary regulation for 'gestational diabetes'. Cochrane Database Syst Rev. 2006:CD000070. [PMID: 17636583]	Did not address 1 of
/alkinshaw SA. WITHDRAWN: Very tight versus tight control for diabetes in pregnancy. Cochrane Database Syst Rev. 2006:CD000226. [PMID: 17636623]	Did not address 1 of
/atson WJ. Serial changes in the 50-g oral glucose test in pregnancy: implications for screening. Obstet Gynecol. 1989;74:40-3. [PMID: 2733939]	No information on yi sensitivity/specificit
/eijers RN, Bekedam DJ, Smulders YM. Determinants of mild gestational hyperglycemia and gestational diabetes mellitus in a large dutch multiethnic cohort. Diabetes Care. 2002;25:72-7. [PMID: 11772904]	Non-systematic revie
/ein P, Dong ZG, Beischer NA, Sheedy MT. Factors predictive of recurrent gestational diabetes diagnosed before 24 weeks' gestation. Am J Perinatol. 1995;12:352-6. [PMID: 8540942]	Study design
/einer CP, Fraser MM, Burns JM, Schnoor D, Herrig J, Whitaker LA. Cost efficacy of routine screening for diabetes in pregnancy: 1-h versus 2-h specimen. Diabetes Care. 1986;9:255-9. [PMID: 3089747]	Did not address 1 of
/eiss JL, Malone FD, Emig D, Ball RH, Nyberg DA, Comstock CH, et al. FASTER Research Consortium. Obesity, obstetric complications and cesarean delivery rate—a population-based screening study. Am J Obstet Gynecol. 2004;190:1091-7. [PMID: 15118648]	Did not address 1 of
eissman A, Solt I, Zloczower M, Jakobi P. Hypoglycemia during the 100-g oral glucose tolerance test: incidence and perinatal significance. Obstet Gynecol. 2005;105:1424-8. [PMID: 15932839]	Study design
/en SW, Liu S, Kramer MS, Joseph KS, Levitt C, Marcoux S, et al. Impact of prenatal glucose screening on the diagnosis of gestational diabetes and on pregnancy outcomes. Am J Epidemiol. 2000;152:1009-14; discussion 1015-6. [PMID: 11117609]	Study design
/ong L, Tan AS. The glucose challenge test for screening gestational diabetes in pregnant women with no risk factors. Singapore Med J. 2001;42:517-21. [PMID: 11876377]	Did not address mort mortality
/ood SL, Jick H, Sauve R. The risk of stillbirth in pregnancies before and after the onset of diabetes. Diabet Med. 2003;20:703-7. [PMID: 12925047]	Study design
/yatt PR, Owolabi T, Meier C, Huang T. Age-specific risk of fetal loss observed in a second trimester serum screening population. Am J Obstet Gynecol. 2005;192:240-6. [PMID: 15672031]	Did not address 1 of
ang X, Hsu-Hage B, Zhang H, Zhang C, Zhang Y, Zhang C. Women with impaired glucose tolerance during pregnancy have significantly poor pregnancy outcomes. Diabetes Care. 2002;25:1619-24. [PMID: 12196437]	Natural history only
ogev Y, Langer O, Brustman L, Rosenn B. Pre-eclampsia and gestational diabetes mellitus: does a correlation exist early in pregnancy? J Matern Fetal Neonatal Med. 2004;15:39-43. [PMID: 15101610]	Study design
ogev Y, Langer O, Xenakis EM, Rosenn B. Glucose screening in Mexican-American women. Obstet Gynecol. 2004;103:1241-5. [PMID: 15172859]	Prevalence-only data
oung C, Kuehl TJ, Sulak PJ, Allen SR. Gestational diabetes screening in subsequent pregnancies of previously healthy patients. Am J Obstet Gynecol. 2000;182:1024-6. [PMID: 10819816]	Study design

on

of the key questions

e review used as source

view

of the key questions

eview of the key questions

of the key questions of the key questions n yield (prevalence), ificity, or reliability view

of the key questions

of the key questions

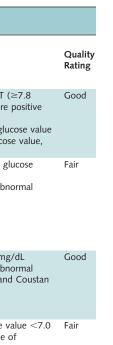
orbidity and/or

of the key questions

ta

Study, Year (Reference)	Patients, <i>n</i>	Treatment	Setting	Population, %	BMI, kg/m²	Gestational Age at Screening, <i>wk</i>	Screening Test Used	Qualii Rating
Freated vs. untreated						-		
Crowther et al., 2005 (16)	1000	Treatment of mild gestational diabetes vs. no treatment	Australia, United Kingdom	White: 75 Asian: 16 Other: 8	Intervention group: 26.8 (23.3–31.2)† Control group: 26.0 (22.9–30.9)†	Intervention group: 29.1 (28.2–30.0)† Control group: 29.2 (28.2–30.0)†	 Step 1: Risk factors or 50-g GCT (≥7.8 mmol/L) 1-h cutoff (93% were positive on 50-g test) Step 2: 75-g OGTT: 1) fasting glucose value <7.8 mmol/L and 2) 2-h glucose value, 7.8–11.0 mmol/L 	Good
O'Sullivan et al., 1966 (22)	943	Treatment of screening-positive patients vs. no treatment of screening-positive patients vs. no treatment of screening-negative participants	Boston	NR	≥20% over ideal body weight Intervention group: 27.7 Control group: 30.5	NR	Step 1: 50-g GCT; whole-blood glucose value >130 mg/dL Step 2: 100-g OGTT with ≥2 abnormal glucose values	Fair
reatment comparisons								
Langer et al., 2000, 2005 (19, 20)	404	Glyburide vs. insulin treatment	San Antonio, Texas	Hispanic: 83 White:12 Black: 5	≥27.3 before pregnancy: Insulin group, <i>n</i> (%): 141 (70) Glyburide group, <i>n</i> (%): 132 (65)	Mean: Insulin group: 24 (SD, 7) Glyburide group: 25 (SD, 7)	Step 1: 50-g GCT result >130 mg/dL Step 2: 100-g OGTT with ≥2 abnormal glucose values by Carpenter and Coustan criteria	Good
Bancroft et al., 2000 (15)	68	Diet plus intensive glucose monitoring vs. diet plus standard clinic glucose monitoring	United Kingdom	Asian: 31 White: 69	Mean: Diet plus intensive monitoring group: 32.2 (SD, 6.7) Diet plus standard monitoring group: 27.5 (SD, 6.1)	Median (range): Diet plus intensive monitoring group: 31 (24–38) Diet plus standard monitoring group: 32 (15–37)	75-g OGTT with fasting glucose value <7.0 mmol/L and 2-h glucose value of 7.8–11.0 mmol/L GTT done at the discretion of individual clinicians	Fair
Jovanovic et al., 1999 (18)	42	NPH plus lispro insulin vs. NPH plus regular insulin	California	Hispanic: Lispro group: 89 Regular insulin group: 100)	Mean (\pm SE): Lispro group: 31.5 ± 1.1 Regular insulin group: 33.3 ± 1.2 ($P = NS$)	Mean (\pm SE) at enrollment: Lispro group: 27.3 \pm 1.4 Regular insulin group: 25.6 \pm 1.3 ($P > 0.05$)	NDDG criteria (2-step 50-g GCT, then 100-g OGTT)	Fair
Nachum et al., 1999 (21)	274	4-times-daily insulin vs. 2-times-daily insulin	Israel	Jewish: 4-times-daily group: 57 2-times-daily group: 55	4-times-daily group: 27.9 (SD, 2.6) 2-times-daily group: 27.8 (SD, 2.7)	At diagnosis: 4-times-daily group: 25.9 (SD, 2.6) 2-times-daily group: 26.3 (SD, 7.2) Initiated treatment: 4-times-daily group: 27.4 (SD, 6.8) 2-times-daily group: 28.0 (SD, 6.9)	100-g OGTT with ≥2 serum glucose values ≥5.9, 10.6, 9.2, 8.1 mmol/L at 0, 1, 2, and 3 h, respectively	Fair
de Veciana et al., 1995 (17)	66	Preprandial vs. postprandial monitoring of glucose to inform treatment decisions	California	Hispanic: 85 White: 11 Black/Asian: 5	Preprandial group: 29.0 (SD, 3.2) Postprandial group: 28.4 (SD, 3.8) (P = NS)	At diagnosis: Preprandial group: 22.9 (SD, 7.5) Postprandial group: 21.8 (SD, 6.5) ($P = NS$) Initiated treatment: Preprandial group: 24.3 (SD, 5.2) Postprandial group: 25.1 (SD, 5.1) ($P = NS$)	Step 1: 1-hour 50-g GCT value >140 mg/dL but <190 mg/dL; patients with glucose value >190 mg/dL started insulin immediately Step 2: 3-h 100-g OGTT with ≥2 abnormal glucose values (fasting >105 mg/dL, 1-h >190 mg/dL, 2-h >165 mg/dL, 3-h >145 mg/dL)	Fair

* To convert glucose values in mg/dL to mmol/L, multiply by 0.05551; to convert glucose values in mmol/L to mg/dL, divide by 0.05551. BMI = body mass index; GCT = glucose challenge test; NDDG = National Diabetes Data Group; NPH = neutral protamine Hagedorn; NR = not reported; NS = not significant; OGTT = oral glucose tolerance test. † Median (interquartile range).



Study, Year (Reference)	Mortality, n (%)	Fracture, <i>n</i> (%)	Brachial Plexus Injury, <i>n</i> (%)	NICU Admissions, n (%)	Hypoglycemia, n (%)	Hyperbilirubinemia, n (%)	Respiratory Distress, n (%)	Death	Preg Hype Pree
Treated vs. untrea Crowther	Intervention	Intervention	Intervention group: 0 (0)	NICU: NR	Intervention group:	Intervention group:	Intervention	NR	Inter
et al., 2005 (16)	group: 0 Control group: 5 (1)†	group: 0 Control group: 1 (<1)†	Control group: 3 (1)†	Neonatal nursery: Intervention group: 357 (71) Control group: 321 (61) Adjusted RR, 1.13 (95% CI, 1.03–1.23)	35 (7) Control group: 27 (5) Adjusted RR, 1.42 (CI, 0.87–2.32)	44 (9) Control group: 48 (9) Adjusted RR, 0.93 (Cl, 0.63–1.37)	group: 27 (5) Control group: 19 (4) Adjusted RR, 1.52 (Cl, 0.86–2.71)		Cont Adju 0.4
'Sullivan et al., 1966 (22)	Intervention group: 13 (4.3) Control group: 15 (4.9) (<i>P</i> > 0.05)	NR	NR	NR	NR	NR	NR	NR	NR
eatment compar	risons								
Langer et al., 2000 (19)	Glyburide group: 2 (1.0) Insulin group: 2 (1.0) (<i>P</i> = 0.99)	NR	NR	Glyburide group: 12 (6) Insulin group: 14 (7) (P = 0.68)	Glyburide group: 18 (9) Insulin group: 12 (6) (<i>P</i> = 0.25)	Glyburide group: 12 (6) Insulin group: 8 (4) (<i>P</i> = 0.36)	Glyburide group: 4 (2) Insulin group: 6 (3) (P = 0.52)	NR	Glyb Insul (P =
ncroft et al., 2000 (15)	None	NR	Diet plus intensive monitoring group: 0 Diet plus standard monitoring group: 1 (P = NS)	Diet plus intensive monitoring group: 2 (6) Diet plus standard monitoring group: 6 (17) (P = NS)	Diet plus intensive monitoring group: 2 (6) Diet plus standard monitoring group: 6 (17) (<i>P</i> = NS)	NR	NR	None	NR
ovanovic et al., 1999 (18)	NR	NR	NR	NR	None	NR	NR	NR	NR
achum et al., 1999 (21)	Insulin 4-times-daily group: 0 Insulin 2-times-daily group: 1 (0.7) (P = NS)	NR	NR	NR	Insulin 4-times-daily group: 1 (0.7) Insulin 2-times-daily group: 8 (5.9) RR, 0.12 (CI, 0.02–0.97)	Insulin 4-times-daily group: 15 (11) Insulin 2-times-daily group: 29 (21) RR, 0.51 (CI, 0.29–0.91)	NR	NR	Insul 11 Insul 12 Diffe 9):
de Veciana et al., 1995 (17)	Preprandial glucose monitoring group: 1 (3) Postprandial glucose monitoring group: 0 (P = NS)	NR	NR	NR	Preprandial glucose monitoring group: 7 (21) Postprandial glucose monitoring group: 1 (3) RR, 7.0 (CI, 0.9–53.8)	Preprandial glucose monitoring group: 4 (12) Postprandial glucose monitoring group: 3 (9) (P = NS)	Transient tachypnea: Preprandial glucose monitoring group: 2 (6) Postprandial glucose monitoring group: 2 (6) (P = 0.10)	NR	Prep ma Postţ ma (P >

* NICU = neonatal intensive care unit; NR = not reported; NS = not significant; RR = relative risk. † RR not calculated as zero in intervention group. A composite outcome (stillbirth, neonatal death, shoulder dystocia, bone fracture, and nerve palsy) was reported with an adjusted RR of 0.33 (CI, 0.14–0.75) with intervention group compared with control group. Seven shoulder dystocia events occurred in the intervention group and 16 in the control group. ‡ Original report was unclear on units for CI.

egnancy-Induced ypertension or eeclampsia, n (%)

tervention group: 58 (12) ontrol group: 93 (18) djusted RR, 0.70 (CI, 0.51–0.95)

yburide group: 6% sulin group: 6% r = NS)

sulin 4-times-daily group: 11 (8) sulin 2-times-daily group: 12 (9) Difference: -1 (CI, -11 to 9)‡

eprandial glucose monitoring group: 2 (6) ostprandial glucose monitoring group: 2 (6) > 0.05)