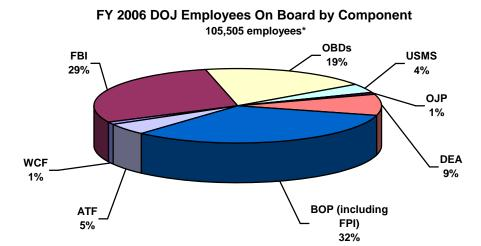
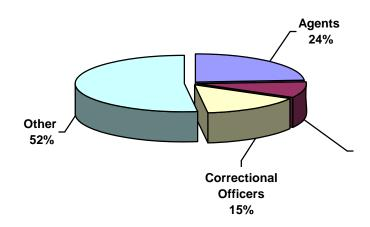
FY 2006 Resource Information

The following pages provide summary-level resource and performance information regarding the Department's operations for FY 2006.



*The chart above aligns to DOJ's financial reporting structure. Note that the employees for Assets Forfeiture Fund and Seized Asset Deposit Fund (AFF/SADF) are not reflected in the chart and equal .02 percent. The chart reflects employees on board as of September 30, 2006.

FY 2006 DOJ Employees On Board Agents, Attorneys, Correctional Officers, and Other*



*"Other" includes pay class categories such as: general administrative, clerical, analyst, information technology specialist, security specialist, legal services, and security specialist. This chart reflects employees on board as of September 30, 2006.

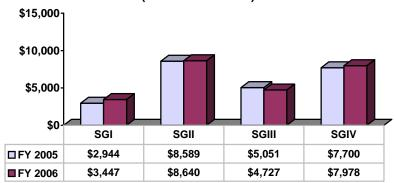
Table 1. Sources of DOJ Resources (Dollars in thousands)

Source	FY 2006	FY 2005	% Change
Earned Revenue:	\$2,691,331	\$2,722,816	-1%
Budgetary Financing Sources:			
Appropriations Received	22,082,303	21,398,290	3%
Appropriations Transferred In/Out	240,948	230,128	5%
Nonexchange Revenues	711,973	700,774	2%
Donations and Forfeitures of Cash or Cash			
Equivalents	1,009,217	514,876	96%
Transfers In/Out Without Reimbursement	122,374	98,145	25%
Other Adjustments and Other Budgetary Financing			
Sources	(651,388)	(572,276)	14%
Other Financing Sources:			
Donations and Forfeitures of Property	116,189	81,754	42%
Transfers In/Out Without Reimbursement	(35,871)	267,870	-113%
Imputed Financing from Costs Absorbed by Others	650,258	640,126	2%
Total	\$26,937,334	\$26,082,503	3%

Table 2. How DOJ Resources Were Spent (Dollars in thousands)

	Strategic Goal (SG)	FY 2006	FY 2005	% Change
ı	Prevent Terrorism and Promote the Nation's Security			
	Gross Cost	\$3,698,223	\$3,193,108	
	[Earned Revenue]	<u>(251,158)</u>	(249,493)	
	Net Cost	3,447,065	2,943,615	17%
II	Enforce Federal Laws and Represent the Rights and Interests of the American People			
	Gross Cost	9,624,221	9,614,011	
	[Earned Revenue]	<u>(984,334)</u>	(1,024,843)	
	Net Cost	8,639,887	8,589,168	1%
Ш	Assist State, Local, and Tribal Efforts to Prevent or Reduce Crime and Violence			
	Gross Cost	4,980,683	5,302,631	
	[Earned Revenue]	(253,320)	(251,394)	
	Net Cost	4,727,363	5,051,237	-6%
IV	Ensure the Fair and Efficient Operation of the Federal Justice System			
	Gross Cost	9,180,881	8,897,244	
	[Earned Revenue]	(1,202,519)	<u>(1,197,086)</u>	
	Net Cost	7,978,362	7,700,158	4%
	Total Gross Cost	27,484,008	27,006,994	
	[Total Earned Revenue]	<u>(2,691,331)</u>	<u>(2,722,816)</u>	
	Net Cost of Operations	\$24,792,677	\$24,284,178	2%

Comparison of Net Costs - FY 2005 and 2006 (Dollars in millions)



FY 2006 Percentage of Net Costs by Strategic Goal

