TECHNOLOGY INNOVATION OFFICE

March 2008

POWER SERVICES TECHNOLOGY ROAD MAP



Hungry Horse Dam

Research is to see what everybody else has seen, and to think what nobody else has thought. - Albert Szent-Gyorgyi

TECHNOLOGY INNOVATION OFFICE Bonneville Power Administration

TABLE OF CONTENTS

	Table of Contents	<i>i</i>
	Executive Summary	
тлітра	ODUCTION	1
	DMAP SCOPE	
	DMAP PURPOSE	
	ROADMAP & BPA's STRATEGIC PLAN (2008-2014)	
	ERS & TARGETS SHAPING THE VISION OF THE FUTURE GRID	
TARG	ET NEEDS AND TECHNOLOGY FEATURES	8
	t I: Enhance the future FCRPS reliability, operation & maintenance for an	•• 0
	singly complex operation.	8
	t 2: Design Operational and Maintenance Improvements to Reduce Costs	
	t 3: Maximize Existing Asset Use and Extend the Useful Life of the Assets	
	t 4: Decrease the FCRPS Environmental Footprint	
	t 5: Increase Generation Efficiency	
	ICAL TECHNOLOGIES	
T1:	Advanced Maintenance and diagnostics	
T2:	Advanced Optimization	
Т3:	Hydraulic Coatings	19
T4:	Energy Storage	
T5:	Asset Management Programs	19
T6:	Data Visualization Tools	19
T7:	Advanced Forecasting	20
T8:	Real Time Monitoring and Measurement Technology	
Т9:	Generation Equipment Technology	20
T10:	Electrical Measurements	
T11:	Hydraulic Measurements	20
T12:	Turbine Runner technologies	20
T13:	Cavitation Technologies	21
T14:	Software Tools for Online Real Time Analysis for Scheduling Operations and Plan	nt
	Dispatch	
T15:	CADA Control System Technologies	
T16:	Communication Technologies	21
T17:	Automated Tools for Scheduling & Operation	21
T18:	Lubrication Technologies	21
T19:	In River Fish sampling and Testing	21
T20:	Invasive Species	22
T21:	Generation Forecasting	
T22:	Alternative Energy Generation	
TECH	NOLOGY GAP ANALYSES WITHIN A 20 YEAR TIME FRAME	22

EXECUTIVE SUMMARY

The 2008 Power Services Technology Roadmap represents the synthesis of expert opinion and technical knowledge of BPA Power Service's, Corps, and Reclamation experts. Disciplines represented include power system operations, planning, facility design, and maintenance. It marks the beginning of an ongoing process to support decisions about research, development and demonstration (RD&D) investments on the FCRPS. It provides a strategic framework to guide Power RD&D efforts based on targets and time based milestones. It addresses the technological challenges as well as long term needs.

The Future Vision

Looking ahead 20 years, the vision established by this roadmap is that, the increasingly complex FCRPS will be designed, operated and managed to decrease generation costs and maximize asset use in an environmentally sound manner.

The Targets

A feature of BPA's roadmapping approach is to link the technology innovation targets to business drivers. The drivers identified are clustered around topics that are key to BPA's strategic agenda; system reliability, low rates, environmental stewardship, regional accountability. To support the future vision, the following targets were established based on customer, business, regulatory, technical and environmental drivers of change. New technologies will help us

- Enhance the future FCRPS reliability, operation and maintenance for an increasingly complex operation.
- Design operational improvements to reduce costs.
- Maximize existing asset use and extend the useful life of assets.
- Decrease the FCRPS environmental footprint
- Increase generation efficiency (increased power per unit of water)

As the FCRPS operation gets increasingly more complex, reliability and cost-effective generation need to be maintained. To achieve this, we will have to take advantage of new technologies in the design of our assets. We will also need to develop tools to price our operations so they can be modified or improved. The monitoring of machine condition and the assessment of remaining service life is key to the timing of replacements. Being able to plan outages will help avoid capacity constraints during times of critical generation.

The Critical Technologies

During the collaborative roadmapping process critical technologies were identified that best support the agency's technology innovation strategy. These technologies are:

- Situational awareness & visualization tools for operations,
- Software tools for system performance & online real time operations,

- Health check systems to monitor equipment operation,
- Flow measurement at the power plants,
- Power electronics and energy storage solutions,
- Advanced maintenance & diagnostic technologies,
- Advanced governor technology,
- Turbine runner environmental improvements,
- Turbine runner efficiency improvements,
- Environmentally benign lubricants, and
- Tools to mitigate wind integration.

Also identified are the RD&D gaps that exist between the current and future critical technologies. Filling these gaps has the potential to enable the power system to respond to fluctuations in generation requirements, provision of ancillary services, respond to congestion constraints, and plan for critical outages.

INTRODUCTION

Over the years, the FCRPS has been successful in responding to political, business, environmental and technological drivers of change. The FCRPS has earned regional, national and international recognition as an innovative leader for technical breakthroughs and achievements that have saved electric consumers millions of dollars. The Corps, Reclamation and BPA successfully operate the most valuable hydro power system in the United States.

Now the FCRPS is challenged to adapt to a new environment where technology, regulation, generation resources, customer demands and transmission constraints are much different than 20 years ago. Moving forward, the FCRPS management chose to use roadmapping as an analysis tool to assist with decisions about how best to proceed in the next 20 years. During the roadmapping process critical technologies were identified that best support the BPA's innovation strategy. Also identified are the research, development & demonstration (RD&D) gaps that exist between the current and future critical technologies. This roadmap will assist in making RD&D investment decisions and help to identify ways to leverage RD&D investments. This roadmap provides strategic direction about future decisions associated with transmission technologies.

Of significant concern, is that today's environment is stretching the aging hydro power system to operate nearer to capacity and up against imposed constraints. Although, BPA has invested more than \$1 billion in replacements and renovations in the last several years, this is not enough to support an aging infrastructure that is continually being pushed closer and closer to its limit.

One major way to address these concerns is to place more effort in technology innovation and confirmation, and leverage resources through coordination with other organizations that share common RD&D goals. Thus, BPA has decided to ramp-up RD&D expenditures to 0.5% of gross revenues. The BPA Technology Innovation annual budget (excluding capital investments and fish and wildlife) is expected to be \$12 million by 2011.

The goal of future RD&D is to advance critical technologies to best practice applications. The roadmapping process identified the critical technologies that have the potential to improve system reliability, low rates, environmental stewardship and regional accountability. These technologies are:

- Situational awareness & visualization tools for operations,
- Software tools for system performance & online real time operations,
- Health check systems to monitor equipment operation,
- Flow measurement at the power plants,
- Power electronics and energy storage solutions,
- Advanced maintenance & diagnostic technologies,
- Advanced governor technology,
- Turbine runner environmental improvements,
- Turbine runner efficiency improvements,
- Environmentally benign lubricants, and
- Tools to mitigate wind integration.

Recommended Next Step

To maintain system reliability, increase transmission capacity and maximize asset use in an environmentally sound manner a balanced RD&D portfolio between power system planning, operation, design and maintenance is required. A system's approach is needed to move technologies through the stages of research, development and demonstration into application within the FCRPS.

Further analyses are recommended to rank and rate the critical technologies in support of future decision making. BPA experts need to engage in further discussions and provide comparative judgments about the

- Competing technology goals,
- Competing technology strategies and RD&D implications, and
- Relative rank of the critical technologies according to their contributions to fulfill the mission and achieve the targets.

A summary of the 2008 Power Services Technology Roadmap Vision, Targets, Challenges, Milestones & Future Technology Applications is shown in Figure 1.

Figure 1: Summary 2008 Power Services Technology Roadmap

Vision

In 20 years the increasingly complex FCRPS will be designed, operated, and managed to decrease generation costs and maximize asset use in an environmentally sound manner.

Targets

Enhance the future FCRPS reliability, opera- tion, and maintenance for an increasingly complex operation	use and extend the useful	rease the FCRPS onmental footprint
Challenges		
 Develop wind forecasting tools Enhance ability to perform real time analysis Reduce costs wh increasing servic Develop costs for 	e provided assess machine condition lubric	stigate new ways to cate machineDevelop ways to increase unit and plant efficienciesove turbine passage for turbine passage forOperate the system with real time optimization
Milestones		
Near Term (0-5 years)	Mid Term (5-10 years)	Long Term (10-20 years
 Develop wind forecasting tools Develop cost for operations Develop affordable index testing for individual generating units Operate entire hydro system with optimization Research unit cycling costs Use forecast to guide hydro unit commitment at plants Change response operation Change Coulee operation 	Link planned maintenance to performance Install smart governors capable of optimization Investigate absolute flow measuring techniques Install fish friendly turbines Research cavitation damage Install improved blade measurement systems on Kaplan ur Improve CT and VT measurements	 Install real time equipment monitoring Install advanced generators Install energy storage solutions Install draft tube inserts to improve efficiencies Improve gate measurement system on generators Develop compatible alternate generation
Future Technology Application		
Advanced Maintenance and DiagnosticsEnergy Storage Asset ManagementAdvanced OptimizationProgramsStructural coatingsGeneration EquipmentLubrication	Advanced ForecastingElectrical measurementsReal-time measurementHydraulic measurementsand monitoringInvasive SpeciesData Visualization ToolsStorageCoatingsIn River Sampling & Testing	Cavitation investigation Real time optimizationAutomated tools for scheduling and operationTurbine RunnerSCADA Control SystemsCommunication TechnologiesAlternate Energy GenerationHydraulic coatings

ROADMAP SCOPE

• The roadmap marks the beginning of the technology innovation/confirmation strategy effort rather than the end. During the next 20 years, it will require continued support, commitment and refinement from the FCRPS experts and regional/national power system technology experts external to the FCRPS.

The resulting roadmap represents the integration of thoughts and technical knowledge of the BPA experts across a variety of disciplines including operations, planning, and hydropower system design. This roadmap articulates the Power Services generation's technology innovation strategy. It provides a strategic framework for guiding RD&D efforts based on targets and time based milestones. It addresses the technology challenges as well as long term needs. This Power Services technology roadmap reflects a common view about

- The drivers of change that are shaping the vision of BPA's future,
- The critical technologies that will have the greatest potential to support the agency's strategic future plan and mission deliverables,
- The future technology goals and how to achieve them,
- The gaps that exist between existing technologies and the critical future technologies identified, and
- Near, mid and long term milestones needed to accomplish future technology applications.

ROADMAP PURPOSE

The purposes of this roadmap are to

- Show the relationship between technologies and strategic targets,
- Assist in hydro power system technology planning and coordination,
- Assist in making the appropriate technology investment decisions and to leverage those investments,
- Make sure the right capabilities are in place at the right time to achieve future targets, and
- Serve as a communication and decision tool for BPA staff and senior management.

THE ROADMAP & BPA's STRATEGIC PLAN (2008-2014)

BPA's current mission is to

- Maintain system reliability and stability
- Generate power at lowest rates possible
- Practice environmental stewardship
- Provide regional accountability

To accomplish this mission, the FCRPS policies encourage regional actions that ensure adequate, efficient and reliable generation products. Also, the FCRPS works to facilitate the development of regional renewable resources. The agency strategic plan calls out that BPA is a leader in the application of technologies that increase the value of mission deliverables.

Power Services

Power Services' strategic objective is to reliably generate the lowest cost power in an environmentally responsible manner.

Technology Innovation Office

The mission of the Technology Innovation Office is to lead and partner in regional and national efforts to modernize the FCRPS and to advance technologies to best-practice applications which have the potential to improve reliability, environmental impacts, system efficiency and security. The Office was created in June 2005 to guide the development and management of how the BPA researches, develops, demonstrates, confirms and deploys new technology to meet BPA's central goals of system reliability, low rates, environmental stewardship and regional accountability.

The strategic plan relationship between the agency, Power Services and the Technology Innovative Office is illustrated in Figure 2: Technology Roadmapping & BPA's Strategic Plan (2008-2014).

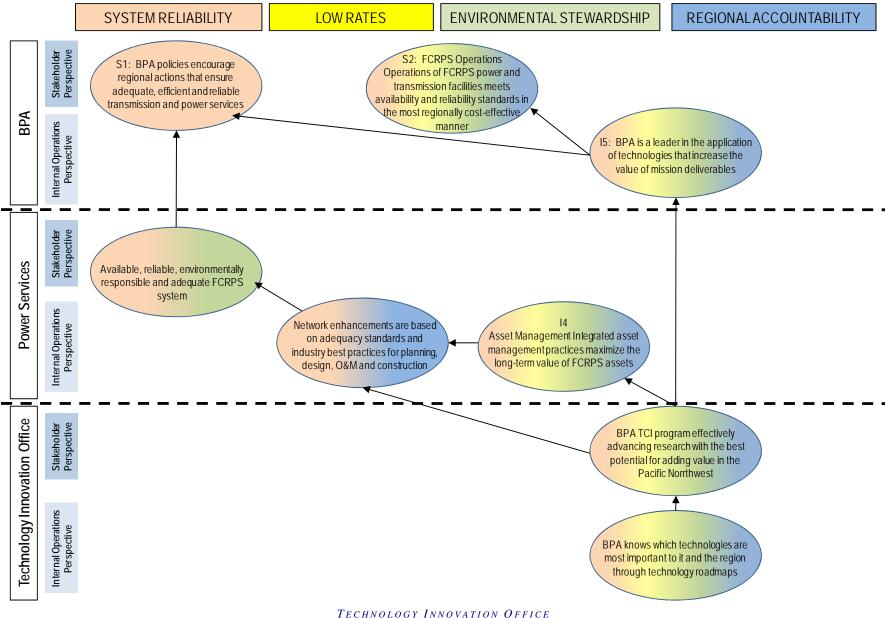
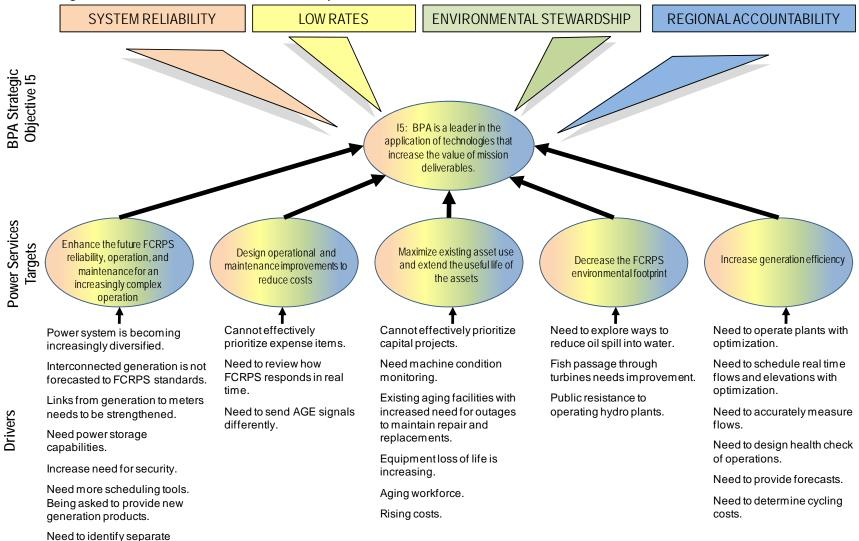


Figure 2: Technology Roadmapping & BPA's Strategic Plan (2008-2014)

Figure 3: TRANSMISSION TECHONOLOGY ROADMAP DRIVERS ➡ TARGETS ➡ OBJECTIVE ➡ VISION

In 20 years the increasingly complex FCRPS will be designed, operated, and managed to decrease generation costs and ... environmentally sound manner.



ancillary services costs.

DRIVERS & TARGETS SHAPING THE VISION OF THE FUTURE GRID

The Drivers

A key feature of BPA's approach to define the technology innovation targets is to explicitly base them on, and link them to, BPA business drivers (identified in Figure 3). During the past few months, FCRPS experts brainstormed to identify what drivers are moving the agency into the future. The drivers that were identified are clustered around topics that are key to BPA's strategic agenda; system reliability, low rates, environmental stewardship and regional accountability.

The Targets

Given the preceding drivers of change, the following targets were established to develop a vision of the future FCRPS. Also, the targets are used to determine what critical future technologies will best support the agency's strategic flight plan.

Target 1: Enhance the future FCRPS reliability, operation and maintenance for an increasingly complex operation.

Target 2: Design operational and maintenance improvements to reduce costs

Target 3: Maximize existing asset use and extend the useful life of assets.

Target 4: Decrease the FCRPS environmental footprint

Target 5: Increase generation efficiency (increased power per unit of water)

The Vision

Looking ahead 20 years, the vision established by this roadmap is that the increasingly complex FCRPS will be designed, operated and managed to decrease generation costs and maximize asset use in an environmentally sound manner.

A summary of the Power Services technology roadmap drivers, targets, objectives and vision are presented in Figure 3.

TARGET NEEDS AND TECHNOLOGY FEATURES

Target I: Enhance the future FCRPS reliability, operation & maintenance for an increasingly complex operation.

The power system is becoming increasingly diversified. The FCRPS is being asked to anchor this diversified system with stability and reliability. Not only is it expected to continue to provide energy and capacity at historical levels, but now the FCRPS is the default provider of balancing,

load following, reactive support, regulation and other generation products for most of the new generation. New ways to monitor this mix of generation products is required. Ways to monitor and price these generation products real time is needed. The FCRPS does not have the capability to produce the required amounts 100% of the time, and so some of this mix must be strategically purchased on the open market.

Much of this new interconnected generation is highly variable compared to hydro and accurate forecasting consistent with the FCRPS operation is not available. Post deregulation has made access to some of these forecasts limited and so the FCRPS will have to independently develop some of these.

The FCRPS must be flexible in providing these generation products. To accomplish this we need to install information systems that communicate across planning, design and operations to provide information to schedulers, marketers, and operators to control planning, dispatch and operations of the FCRPS. This must be done with system wide communication processes that include software and hardware that are interoperable, high speed, secure and reliable.

The features of this information system include:

- Neural Network Technology,
- Real time, system wide data measurement, collection, analysis, dissemination, and display,
- Interactive and instructional displays,
- High speed, secure, reliable, interoperable system wide communication,
- Open source PLC technology and coding,
- Data systems compatible with GDACS, AGC, and SCADA, and
- AGC control system compatible.

Figure 4 shows the relationships between needs, technology features and technologies to achieve Target 1.

Target 2: Design Operational and Maintenance Improvements to Reduce Costs

The existing equipment on the FCRPS needs to be updated. A portion has been replaced with new technologies, but the majority of the equipment use older technologies and are approaching the end of their useful life. The primary purpose of the equipment budget is to replace equipment that is not operating properly or already failed or near failure. There is no money set aside for equipment that needs to be replaced solely for operational or maintenance improvements. In addition the budget for these replacements is limited, and because of escalation effectively gets smaller every year. The problem becomes identifying the priorities in the replacement cycle. Establishing priorities becomes dependent on determining the remaining useful life and then focusing on reliability, safety, benefit to operations, value to the FCRPS and the amount of money available. Determining the remaining useful life has been the weakest link in the replacement cycle. This target will investigate methods that will improve our performance and lower costs of equipment.

Before installing new equipment, the FCRPS needs to investigate, and design technologies that will reduce the costs, operations and maintenance of new equipment and the operations and maintenance of existing equipment. This will be done by working with manufacturers and suppliers, technical organizations, academia and equipment operators to identify and design these improvements. The improvements will generally fall into 4 categories:

- 1. Reduce installed costs
- 2. Improve performance
- 3. Reduce maintenance costs
- 4. Increase the transparency of operations

This target will also include developing some automatic equipment health checks. These will help reduce failures, insure the units are operating correctly (also an efficiency issue), and will highlight the need for preventative maintenance.

Figure 5 shows the relationships between needs, technology features and technologies to achieve Target 2.

Target 3: Maximize Existing Asset Use and Extend the Useful Life of the Assets

The existing equipment on the FCRPS continually needs to be updated and replaced. A portion has been replaced under a yearly allocation of capital funding, but over the next 20 years, the majority of the equipment is approaching the end of its useful life. The primary purpose of the equipment budgets is to replace equipment that is not operating properly or already failed or near failure. The budget for these replacements is limited, and because of escalation, effectively gets smaller every year. The problem becomes identifying the priorities in the replacement cycle. This target will improve the way we establish priorities for replacements. Establishing priorities becomes dependent on determining the remaining useful life and then focusing on reliability, safety, value to the FCRPS, benefit to operations and the amount of money available. Determining the remaining useful life has been the weakest link in the replacement cycle. This target will investigate methods that will improve our ability to determine the remaining useful life of the equipment, the risk of delaying an action, or the benefit of completing those same actions.

This target also investigates implementing new major technologies in the hydrogeneration field. The goal is to improve performance, extend life or reduce operating costs. This would include new turbine runner and generator designs.

Figure 6 shows the relationships between needs, technology features and technologies to achieve Target 3.

Target 4: Decrease the FCRPS environmental Footprint

The FCRPS has a large impact on the environment. The goal of this target is to reduce that environmental impact. The actions under this goal are limited to improving or modifying the generating equipment, or modifying the power operations of the FCRPS to reduce the environmental impacts. The improvements will fall into five main categories:

- 1. Turbine runner and water passage improvements,
- 2. Invasive species mitigation,
- 3. Machine lubrication impacts,
- 4. Water passage coatings, and
- 5. Runner cavitation reduction and efficient turbine runner operation for fish.

Concentrating on these areas will allow us to realize power generation benefits while mitigating FCRPS impacts to the environment.

Figure 7 shows the relationships between needs, technology features and technologies to achieve Target 4.

Target 5: Increase Generation Efficiency

The goal of this target is to decrease the amount of water needed to produce a unit of energy (MW). To accomplish this goal, we need to identify, design, and implement near real time improvements on the hydro system. The improvements fall into two categories. First, make the individual generating units more efficient: accomplish this by testing and tuning the operating parameters, improved testing methods, and implementing controls to monitor the operations.

Second, use an optimization model to guide the operation of the generating units by having the hydro plants turn units on and off more efficiently. The optimization model will supplement human operating experience and operating guidelines.

Successful improvements in both these categories will achieve our goal of reducing the amount of water required to generate a MW of energy. Other benefits from these improvements include reduced maintenance on the machines, cost of operations, and a more accurate knowledge of the capabilities of the hydro system to aide in marketing generation products.

The majority of this program is funded by the Capital program. To implement and operate efficiently there is research that must be done on inputs and related topics. The additional topics include:

- 1. Hydraulic measurements,
- 2. Energy storage,
- 3. Calculate the cost of specific operations,
- 4. Advanced turbine modeling,
- 5. Advanced load forecasting, and
- 6. Generation forecasting.

Figure 8 shows the relationships between needs, technology features, and technologies to achieve Target 5.

Figure 4: Target 1 - Enhance the Future FCRPS Reliability Operation and Maintenance for an Increasingly Complex Operation

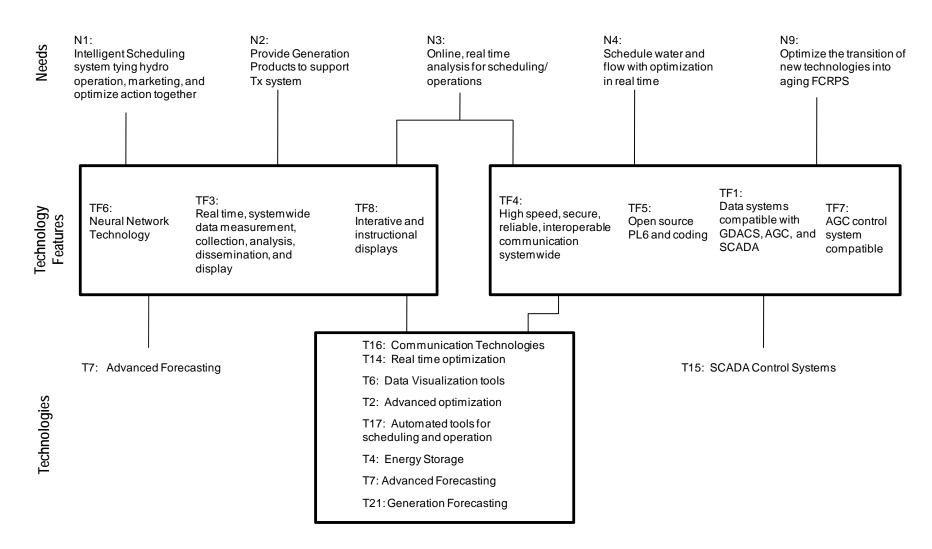


Figure 5: Target 2 - Design Operational Improvements to Reduce Costs

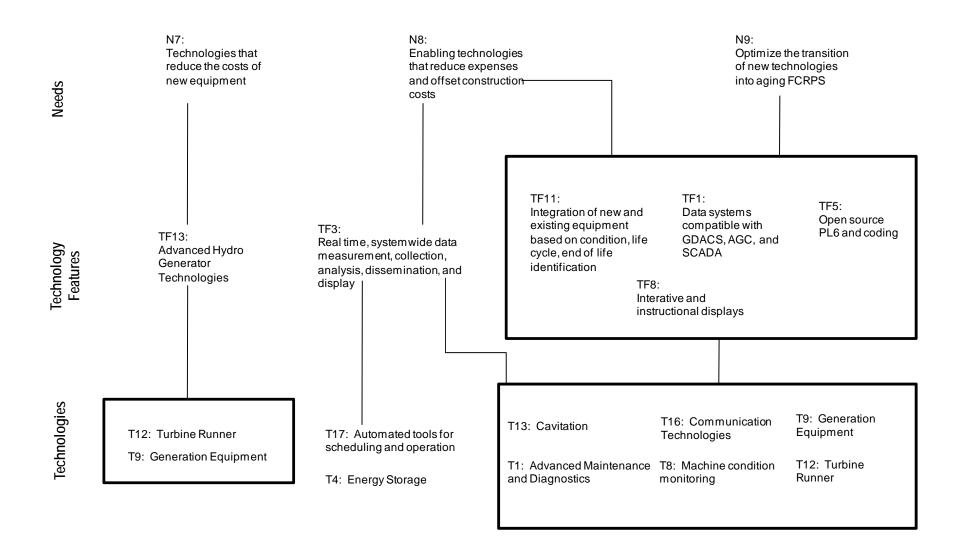
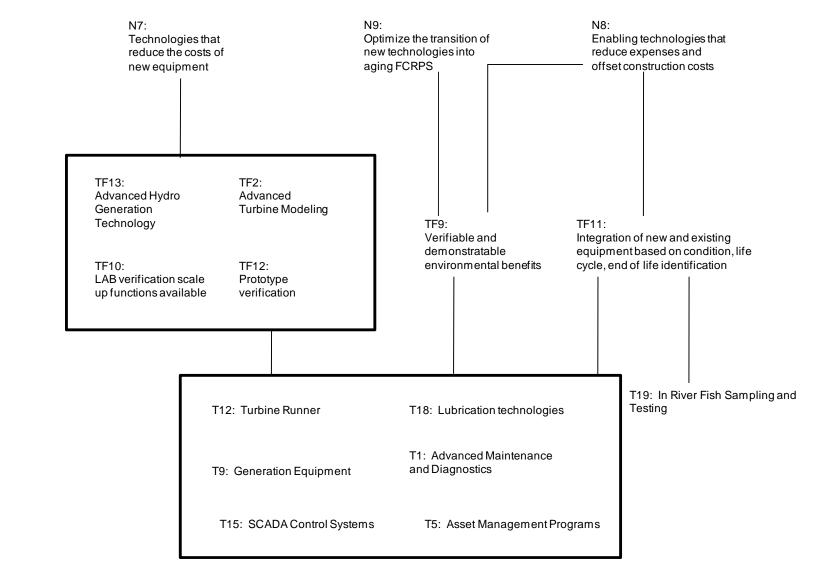


Figure 6: Target 3 – Maximize Existing Asset Use and Extend the Useful Life of the Assets



Technology Features

Figure 7: Target 4 – Decrease the FCRPS environmental Footprint

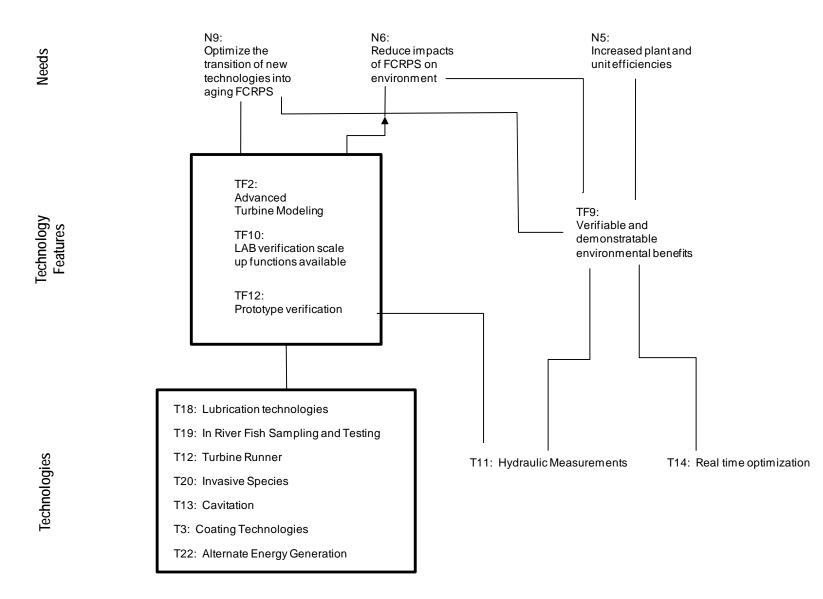
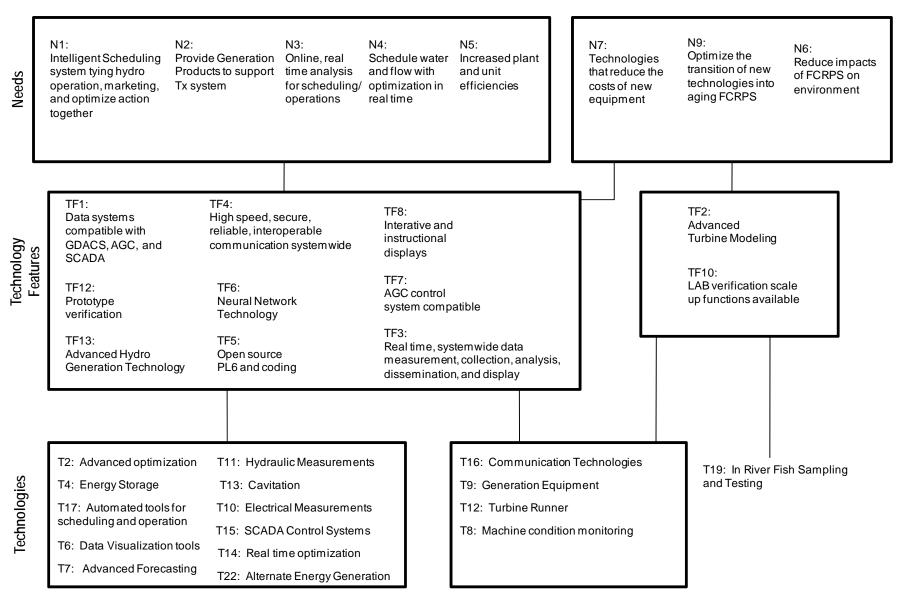


Figure 8: Target 5 – Increase Generation Efficiency



TECHNOLOGY INNOVATION OFFICE Bonneville Power Administration

16

TECHNOLOGY INNOVATION OFFICE Bonneville Power Administration

Figure 9: Power Services Technology Roadmap Targets, Needs, Technology Features, and Technologies

Targets	Target 1: Enhance the future FCRPS reliability, operation, and maintenance for an increasing complex operation	Target Design opera maintenance imp reduce c	tional and Maximiz rovements to and exte	Target 3: ze existing asset us ind the useful life of assets	e Decrea	Target 4: ase the FCRPS immental footprint	Target 5: Increase generation efficiency
Needs	N1: N2: Intelligent Provid Scheduling Genera system tying Produc hydro operation, suppor marketing, and system optimize action together	ation analysis for cts to scheduling/ rt Tx operations	ne Schedule water In and flow with a	15: ncreased plant nd unit fficiencies	N6: Reduce impacts of FCRPS on environment	N7: Technologies that reduce the costs of new equipment	N8: N9: Enabling Optimize the technologies that transition of new reduce expenses technologies into and offset aging FCRPS construction costs
Technology Features	TF1: Data systems compatible with GDACS, AGC, and SCADA TF7: AGC control system compatible	instructional de	erifiable and	on, reliab	ilable equipmen	TF5: Open sourc PL6 and cod ide n of new and existing t bas3e don conditio of life identification	ding Technology TF12: Prototype verification g TF13: on, life Advanced Hydro
Technologies	 T1: Advanced Maintena and Diagnostics T2: Advanced optimiza T3: Coating technologie T4: Energy Storage T5: Asset Management 	T8: M tion T9: G es T10: t Programs T11:	Advanced Forecasting lachine condition monitorin seneration Equipment Electrical Measurements Hydraulic Measurements Turbine Runner	T15: SCA T16: Co T17: Aut	itation I time optimization NDA Control System mmunication Techr tomated tools for ng and operation	T19: Ir Testing Nologies T20: Ir T21: G	ubrication technologies n River Fish Sampling and nvasive Species Generation Forecasting Iternate Energy Generation

CRITICAL TECHNOLOGIES

T1: Advanced Maintenance and diagnostics

Research is needed to develop ways to better predict performance and /or failure of equipment. Being able to correctly prioritize replacements in the budgetary cycle is the single biggest performance impact on the FCRPS.

T2: Advanced Optimization

Further development of optimization tools and processes is needed. Included in this is refining the assumptions and processes that were used to implement optimization.

T3: Hydraulic Coatings

Invasive species like zebra mussels will make it necessary to coat certain structural members in the hydraulic water passage. Durability and performance testing of coating systems is necessary. In addition there are some preliminary studies showing that hydraulic/generation efficiencies are increase with the application of coatings on part of the turbine and other water passages.

T4: Energy Storage

Optimizing the generation requirements of the FCRPS and still allowing for flexibility of alternate generation sources, load changes and marketing and shaping of power requires that BPA develop and/or implement some short-term energy storage solutions. Breakthroughs that dramatically reduce the costs of electricity storage systems could drive revolutionary changes in the design and operation of the FCRPS. Effectively applied, energy storage could reduce the wear and tear on generation equipment, help shape generation and increase reliability. A wide variety of storage technologies is presently being investigated worldwide, including super capacitors, flywheels, batteries, compressed air, superconducting magnetic energy storage (SMES), off-peak hydrogen generation and pumped-storage hydro.

T5: Asset Management Programs

The limited budget and complexity of the equipment replacement on the FCRPS requires that sophisticated asset management tools be used when planning and scheduling equipment replacements.

T6: Data Visualization Tools

Data visualization tools, scheduling tools and displays are needed for increased situational awareness and to maximize system safety, availability and reliability margins. Future tools must support real-time analysis and decision making. Also, they will have more effective displays of existing data and better arrangement of scheduler and operator workstations.

Human factor research is needed for the futuristic work environment that will be required for operations and scheduling personnel to provide quick responses to real time system conditions. Future workspace reconfigurations will be based on an active, ergonometric work environment that will optimize the flow of information between operation planners, schedulers and operators. Human factor work environments will provide continuity of information response and support efficient generation on the FCRPS.

T7: Advanced Forecasting

Real time automated load and generation forecasting tools for out hours are needed for both the water scheduling and hydro plant operations. Also the forecasting outcomes will need to have a probability and risk assigned. This will allow for more efficient scheduling of water and will help reduce the extra generating unit on/off cycles.

T8: Real Time Monitoring and Measurement Technology

Real time monitoring and measurement of thermal, mechanical & electrical characteristics of generation equipment is done with sensing devices that monitor the limits or constraints of individual devices as well as the entire systems. With the appropriate communications architecture in place, devices can be designed to be interoperable with one another and automate a variety of functions that currently require manual controls. The data from real time equipment monitoring is used to help operators recognize, analyze and respond to system anomalies and predict performance and maintenance actions necessary to prevent catastrophic failures that would otherwise lead to outages and the need for emergency maintenance. Integration of sensors, data acquisition devices, and control algorithms that are interoperable can improve plant operational efficiency, enable real-time failure detection and system restoration. Technologies that integrate and analyze the data collected by the sensing devices include both hardware and software. There are many different types of sensors at various stages of development used to assess the state hydrogenation equipment. Infrared, gas analyzers, optical and temperature sensors are commercially available.

T9: Generation Equipment Technology

Develop advanced electrical and mechanical generation equipment that either reduces the installed costs, reduces the maintenance required, or improves the performance of the equipment.

T10: Electrical Measurements

Improve the accuracy of electrical measurements used on the generating equipment. Includes looking at existing conditions, effects of burden on meters and accuracy improvements. The precision of these measurements is needed for efficient operations and the accuracy of these measurements is needed for plant optimization.

T11: Hydraulic Measurements

Improvements in both relative and absolute flow measurement technologies are needed. These measurements are critical to the efficient operations of individual generating units and to the efficient operation of the hydro plant.

T12: Turbine Runner technologies

Improvements in turbine runner technologies are needed. Improving these technologies could reduce fish mortality and reduce the need for mandated spill. Improving the runner designs is also the easiest

way to improve generating efficiencies. New designs can reduce cavitation on the runners, and improved designs can significantly improve performance during generation.

T13: Cavitation Technologies

Cavitation repair on turbine runners is the single biggest maintenance expense item. Besides causing frequent repairs, cavitation causes significant efficiency losses during operation. Cavitation also contributes to increased fish mortality, new methods to reduce and monitor cavitation are required.

T14: Software Tools for Online Real Time Analysis for Scheduling Operations and Plant Dispatch

Tools that aid in the optimization and scheduling of generation need to be developed and implemented. Not only will these significantly increase the efficiency of generation, but will allow the FCRPS to mitigate the integration of wind resources and other renewable generation.

T15: SCADA Control System Technologies

Improving and updating SCADA and GDACS control systems are primary to the operation of the FCRPS. Not only will improving these increase the efficiency of generation, but will allow the FCRPS to mitigate the integration of wind resources and other renewable generation.

T16: Communication Technologies

The backbone of operations is communication. The new ICCP communication protocol installed at all the plants will allow Power Services and Transmission Services to transmit better and more detailed instructions to the hydro plants. The new ICCP communication protocol will also enable the hydro plants to send better and more detailed information back to Power Services. New ways to analyze and use this information will have to be developed.

T17: Automated Tools for Scheduling & Operation

Automated Tools for Scheduling and Operation Decisions include online tools with the capability to combine new and existing applications into an automated process to arrive at a recommendation. This recommendation would be displayed properly to enable the schedulers and operators to make final informed decisions.

An automated process would allow operators and schedulers to keep up with rapidly changing systems conditions. Automating the data gathering and analysis would free the operators and schedulers to make timely decisions.

T18: Lubrication Technologies

The lubrication of generating units is becoming problematic. Some of the lubricants historically used in the units are discontinued or environmentally unacceptable. Finding replacements for or using alternatives to liquid lubricants would be beneficial to the FCRPS.

T19: In River Fish sampling and Testing

Some of the improvements in equipment or operations that we are making on the FCRPS also have possible fish passage benefits. Sometimes these benefits supplement what we have done and other times they can help justify continuation or expansion of our improvements. Improving the accuracy and reducing the expense of fish sampling can be critical from both political and technical reasons.

T20: Invasive Species

The FCRPS is vulnerable to invasive species. Depending on type and degree of habitation, invasive species could reduce the efficiency of the FCRPS and require mitigation money. Research is needed to develop mitigation measures.

T21: Generation Forecasting

Generation forecasting on a real-time basis is critical for optimization and efficient operation of the FCRPS. Statistical and advanced Neural Networks methods applied to generation forecasts could improve the accuracy of forecasting.

T22: Alternative Energy Generation

Alternative Energy Generation integrated into the FCRPS will affect the operation, maintenance and efficiency of hydro generation. While the Hydro generation is key to effectively integrate this Alternative Energy Generation, we need to understand its effects on the FCRPS, improve our support of alternative energy generation, and mitigate the impacts to the FCRPS.

TECHNOLOGY GAP ANALYSES WITHIN A 20 YEAR TIME FRAME

Technology gaps between existing technologies and future technology applications were identified based on group discussions BPA Power Services, Corps and Reclamation specialists. The gap analyses are presented in the following Figures 10 through 14.

- Figure 10: Enhance the future FCRPS reliability, operation and maintenance for an increasingly complex operation Gap Analysis
- Figure 11: Design operational and maintenance improvements to reduce costs Gap Analysis
- Figure 12: Maximize existing asset use and extend the useful life of assets Gap Analysis
- Figure 13: Decrease the FCRPS's environmental footprint Gap Analysis
- Figure 14: Increase generation efficiency (increased power per unit of water) Gap Analysis

Figure 10: Enhance the future FCRPS Reliability Operation and Maintenance for an Increasingly Complex Operation Gap Analysis

Existing Technologies	Technology Gaps	Future Technologies
Water scheduling and planning functions	Real time optimization	T16: Communication Technologies
	Ability to analyze optimum generation products supply	T14: Real Time Optimization
Ability to provide generation products to support Tx system		T6: Data Visualization Tools
		T2: Advanced Optimization
	Integrated generation forecasting hourly and real time	T17: Automated Tools for Scheduling and Operation
System to forecast hourly system		
		T4: Energy Storage
	Enhanced data exchange both directions between Power Services and hydro project	T7: Advanced Forecasting
Data links from hydro projects]	T15: SCADA Control Systems
Data links from hydro projects	directions between Power Services	

TECHNOLOGY INNOVATION OFFICE Bonneville Power Administration

Figure 11: Design Operational Improvements to Reduce Costs Gap Analysis

Existing Technologies	Technology Gaps	Future Technologies
Hydro generation technologies	New technologies adapted for the FCRPS operations	T12: Turbine Runner
		T9: Generation Equipment
	Real time, system wide data measurement, collection, analysis, dissemination, and display	T13: Cavitation
Real time data collection and use for operational support	dissemination, and display	T4: Energy Storage
		T16: Communication Technologies
Life cycle estimates	Life cycle analysis based on operations and use	T17: Automated Tools for Scheduling and Operation
	Integration of new and existing equipment based on condition, life cycle, end of life identification	T1: Advanced Maintenance and Diagnostics
		T8: Machine Condition Monitoring

Figure 12: Maximize Existing Asset Use and Extend the Useful Life of the Assets Gap Analysis

Existing Technologies	Technology Gaps	Future Technologies
Model testing	Advanced hydraulic model scaling techniques	T12: Turbine Runner
Environmental studies		T9: Generation Equipment
	Verifiable and credible environmental analysis	T8: Machine Condition Monitoring
Asset Management Program	Advanced asset management tools	T19: In River Fish Sampling and Testing
Industry standard life expectancy	Predictive failure analysis	T1: Advanced Maintenance and Diagnostics
	Advanced machine condition monitoring	T15: SCADA Control Systems
Condition assessments	nontoning	
		T5: Asset Management Programs

Figure 13: Decrease the FCRPS Environmental Footprint Gap Analysis

Existing Technologies	Technology Gaps	Future Technologies
Oil and grease bearing systems	Verifiable and demonstratable environmental benefits	T18: Lubrication Technologies
Traditional kaplan turbines with fish improvements	Fish friendly turbines	T14: Real time optimization
	LAB verification scale up functions available	T12: Turbine Runner
Hydraulic lab fish passage representation		T11: Hydraulic measurements
	Advanced turbine modeling	
Computational fluid design analysis	TF12: Prototype verification	T19: In River fish Sampling and Testing
Basic invasive species knowledge	Specific testing on FRCRPS structures and in drainage water environment	T13: Cavitation
Limited hydraulic structure coating experience		T20: Invasive Species
	Performance of coatings	T3: Coating Technologies
Hydro is considered non-renewable	Tie hydro into renewable portfolio	T21: Alternate Energy Generation

Figure 14: Increase Generation Efficiency Gap Analysis

Existing Technologies

Improving existing equipment in the context of existing designs

Lab assessment of environmental benefits

Traditional scheduling and marketing operations

Limited real time analysis

Advanced and hourly water and flow scheduling

Limited real time equipment monitoring

Linear forecasting models

The Hydro system provides Alternate Energy Integration mitigation with traditional products and operations

Technology Gaps

Equipment Efficiency Improvements

Advanced turbine modeling

Verifiable and demonstratable environmental benefits

Advanced and Accurate Measurements

Intelligent Scheduling system tying hydro operation, marketing, and optimize action together

Online, real time analysis for scheduling/ operations

Schedule water and flow with optimization in real time

Equipment real time health check

Implementation of Neural Network Technologies

Advanced Alternate Energy Integration mitigation using existing and new technologies

Future Technologies

T9: Generation Equipment
T13: Cavitation
T12: Turbine Runner
T19: In River fish Sampling and Testing
T10: Electrical Measurements
T11: Hydraulic Measurements
T2: Advanced Optimization
T14: Real time Optimization
T15: SCADA Control Systems
T16: Communication Technologies
T17: Automated tools for scheduling and operation
T6: Data Visualization tools
T8: Machine Condition Monitoring
T7: Advanced Forecasting
T21: Alternate Energy Generation
T4: Energy Storage