

# Fiscal Year 2008 Information Technology Budget

February 6, 2007







### **Report on Information Technology Budgets**

February 2007 - (dollars shown in millions)				FY200	FY2007 vs.	
			FY2008	FY2008		
Agency		Request	Request	\$	%	
Department of Defense	-	\$30,710	\$31,360	\$650	2.1%	
Civilian Agencies						
Department of Agriculture		\$2,153	\$2,103	(\$50)	-2.3%	
Department of Commerce		\$1,676	\$1,847	\$171	10.2%	
Department of Education		\$403	\$554	\$151	37.4%	
Department of Energy		\$2,088	\$2,111	\$23	1.1%	
Department of Health and Human Services		\$5,101	\$5,607	\$506	9.9%	
Department of Homeland Security		\$4,160	\$4,116	(\$44)	-1.1%	
Department of Housing and Urban Development		\$298	\$300	\$2	0.6%	
Department of the Interior		\$1,090	\$963	(\$127)	-11.6%	
Department of Justice		\$2,525	\$2,629	\$104	4.1%	
Department of Labor		\$515	\$541	\$26	5.0%	
Department of State		\$890	\$905	\$15	1.7%	
Agency for International Development		\$134	\$89	(\$45)	-33.7%	
Department of Transportation		\$2,620	\$2,489	(\$131)	-5.0%	
Department of the Treasury		\$2,397	\$2,957	\$560	23.4%	
Department of Veterans Affairs		\$1,900	\$1,859	(\$41)	-2.2%	
Corps of Engineers		\$375	\$320	(\$55)	-14.6%	
Environmental Protection Agency		\$461	\$436	(\$25)	-5.5%	
General Services Administration		\$546	\$539	(\$7)	-1.2%	
National Aeronautics and Space Administration		\$2,230	\$2,139	(\$92)	-4.1%	
National Archives and Records Administration		\$114	\$125	\$11	9.5%	
National Science Foundation		\$50	\$58	\$8	16.5%	
Nuclear Regulatory Commission		\$94	\$137	\$43	45.5%	
Office of Personnel Management		\$186	\$141	(\$46)	-24.5%	
Small Business Administration		\$43	\$75	\$32	74.9%	
Smithsonian Institution		\$59	\$59	\$0	0.1%	
Social Security Administration		\$1,030	\$1,043	\$13	1.3%	
Civilian Agencies	Totals	\$33,137	\$34,139	\$1,002	3.0%	
Total IT Investments for the Federal Government		\$63,847	\$65,499	\$1,652	2.6%	





# **Agency Cyber Security Status**

Agency	% of systems with C&A	% of Contingency Plans Tested	Remediation Process and C&A Process Rated as Satisfactory or Better*
Department of Agriculture	93%	92%	No
Department of Commerce	92%	83%	No
Department of Defense	80%	78%	No
Department of Education	88%	30%	Yes
Department of Energy	98%	88%	No
Department of Health and Human Services	99%	99%	Yes
Department of Homeland Security	92%	63%	No
Department of Housing and Urban Development	100%	100%	Yes
Department of the Interior	98%	93%	No
Department of Justice	100%	100%	Yes
Department of Labor	100%	100%	Yes
Department of State	100%	72%	Yes
Agency for International Development	100%	100%	Yes
Department of Transportation	100%	46%	Yes
Department of the Treasury	87%	39%	No
Department of Veterans Affairs	99%	32%	No
Corps of Engineers	81%	68%	No
Environmental Protection Agency	100%	100%	Yes
General Services Administration	100%	97%	Yes
National Aeronautics and Space Administration	71%	62%	No
National Science Foundation	100%	100%	Yes
Nuclear Regulatory Commission	2%	12%	No
Office of Personnel Management	100%	100%	Yes
Small Business Administration	100%	99%	Yes
Smithsonian Institution	100%	100%	Yes
Social Security Administration	100%	100%	Yes
Government-wide	88%	88%	-

\* - Ratings verified by Inspector Generals (or Agency heads)

Source: Agency Q1- FY 2007 FISMA Quarterly Reports and Agency FY 2006 Annual FISMA Report





# **Management of IT Investments**

Agency	# of Business Cases for FY 07*	# of Business Cases for FY 08**	# of BCs on the Management Watch List for FY08**
Department of Agriculture	56	40	9
Department of Commerce	66	65	30
Department of Defense	76	58	1
Department of Education	25	29	26
Department of Energy	36	31	0
Department of Health and Human Services	59	64	17
Department of Homeland Security	85	89	52
Department of Housing and Urban Development	18	14	0
Department of the Interior	58	56	6
Department of Justice	20	21	0
Department of Labor	30	38	2
Department of State	20	23	0
US Agency for International Development	9	4	0
Department of Transportation	50	47	33
Department of the Treasury	53	64	61
Department of Veterans Affairs	35	40	37
Corps of Engineers	13	10	7
Environmental Protection Agency	22	21	0
General Services Administration	27	28	16
National Aeronautics and Space Administration	24	26	24
National Archives and Records Administration	8	7	3
National Science Foundation	7	6	0
Nuclear Regulatory Commission	13	14	14
Office of Personnel Management	9	9	4
Small Business Administration	10	9	4
Smithsonian Institution	11	12	0
Social Security Administration	17	15	0
TOTAL	857	840	346

\* - As of FY 2007 President's Budget

\*\* - This information can also be found in Table 9-3 of the FY 2008 Analytical Perspectives (available at http://www.whitehouse.gov/omb/budget/fy2008)

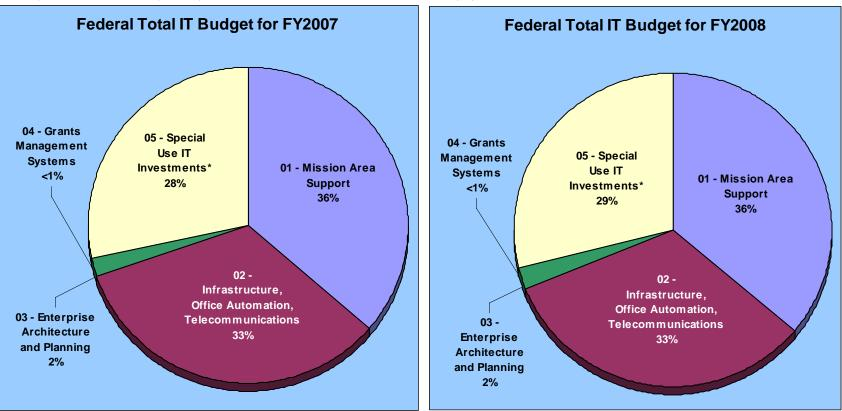




### **Federal Portfolio, IT Budgets**

% of Total		% of [	OME	% of SS		
Investment Type (Exhibit 53 Part)	FY2007	FY2008	FY2007	FY2008	FY2007	FY2008
	Budget	Budget	Budget	Budget	Budget	Budget
01 - Mission Area Support	36%	36%	39%	39%	35%	34%
02 - Infrastructure, Office Automation, Telecommunications	33%	33%	17%	15%	41%	41%
03 - Enterprise Architecture and Planning	2%	2%	2%	2%	3%	2%
04 - Grants Management Systems	<1%	<1%	<1%	<1%	<1%	<1%
05 - Special Use IT Investments*	28%	29%	42%	44%	22%	22%
Approximate amount represented by each %	~640M	~660M	~210M	~200M	~430M	~460M

\* - Special Use IT Investments previously identified as "Grants to State and Local/National Security Systems"





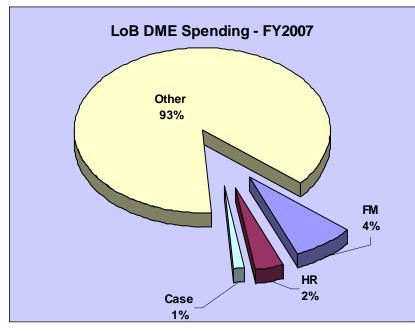


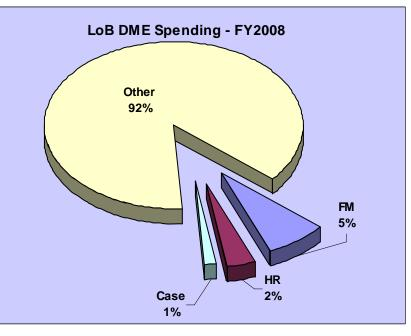
### **Current Line of Business (LoB) Spending**

#### Analysis of Line of Business (LoB) Spending using the Federal Enterprise Architecture

Line of Business	% of DME for FY07 Budget	% of DME for FY08 Budget
Financial Management (FM)	4%	5%
Human Resources Management (HR)	2%	2%
Case Management (Case)	1%	1%
Grants Management (Grants)*	-	-
Federal Health Architecture (FHA)*	-	-
Information System Security (ISS)*	-	-
Geospatial*	-	-
IT Infrastructure*	-	-
Budget Formulation and Execution*	-	-
Other	93%	92%
Approximate amount represented by each %	~210M	~200M

\* - Investments in these lines of business represent "Horizonal (Cross-cutting) LoBs"









# Line of Business Spotlight – ISS

#### 2006 Progress

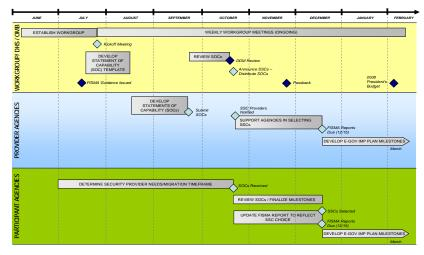
- Defined Shared Service Center (SSC) selection framework
- Selected SSC's in 2 key areas:
  - Security Training
  - FISMA Reporting

#### Next Steps

- Identify additional SSC opportunities
- Work with service providers to best support the Federal community
- Implement/migrate to SSC solutions
- Identify SSC solutions in additional areas:
  - Situational Awareness/Incident Response
  - Selection, Evaluation and Implementation of Security Solutions

#### Service Centers

Security Training	FISMA Reporting
<ul> <li>Office of Personnel Management</li> <li>Department of State/U.S. Agency for International Development</li> <li>Department of Defense</li> </ul>	<ul><li>Department of Justice</li><li>Environmental Protection Agency</li></ul>





# Fiscal Year 2008 Information Technology Budget

### **Appendix - Supplemental Slides**





# \*E·GOV HSPD-12 Update

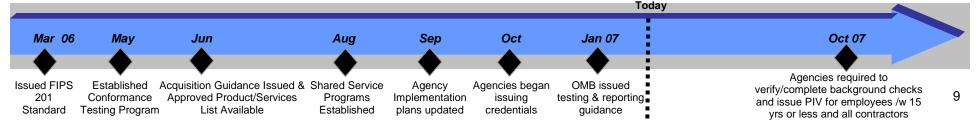
Common Identification Standard for Federal Employees and Contractors implementing recommendations of the 9-11 Commission to improve the security of our federal facilities and information systems.

#### **Progress**

- NIST activities:
  - Issued FIPS 201 standard
  - Established Conformance Testing Program
- GSA established:
  - Interoperability Testing Program
  - Government Certified and Approved Products and Services List (http://www.idmanagement.gov)
- Acquisition guidance issued by OMB (M-06-18)
- GSA/Interior established HSPD-12 Shared Service Programs
- Agencies began issuing credentials (Oct. 2006)
- OMB issued M-07-06 requiring agency validation and monitoring of compliant identity credentials

#### Next Steps

- Address issues identified during Interoperability Testing, some credentials have been identified as being non-compliant with the NIST standard
- Continue to work with agencies to monitor progress and ensure interoperability and conformance with NIST technical standards and business processes
- Assist agencies as necessary with their implementation plans for physical and logical access
- Agencies are required to verify/complete background checks and issue credentials for federal employees with 15 years or less service and all contractors (Oct. 2007)







# **E-Gov Implementation Plans**

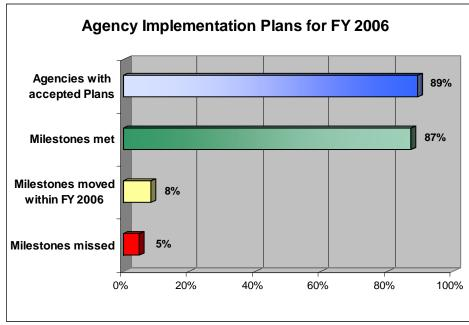
We are achieving results through the use of the E-Gov Implementation Plans...

#### Provide milestones to gauge E-Gov progress...

- Linked to quarterly PMA E-Gov Scorecard
- Mutually agreed to by Initiatives, Agencies, and OMB
- Provide objective standards for evidence of completion

#### For FY 2006...

- 25 of 28 agencies had mutually accepted Plans
- 87% of milestones (or 1708) met
- 5% of milestones (or 95) missed
- 8% of milestones (or 166) moved within FY 2006







### **Reduction of Duplicative Systems**

Significantly, agencies are reporting the retirement and shutdown of legacy and redundant systems via the E-Gov Implementation Plans...

Initiative	Agencies with Systems Shut down*	Agencies with Planned Shut downs
E-Payroll	16**	5
E-Rulemaking	6***	15***
E-Training	7	9
EHRI		3
E-Travel		13
Federal Asset Sales		27***
FM LoB		20
HR LoB	1	19
Integrated Acquisition Environment	23	3
Recruitment One-Stop	3	
TOTAL	44	114

Agency	Implementation Milestone Information					
Initiative	Minstern			Comment.	Contacts	
Department of Commerce						
Recreation One-Stop						
Review extension component of the Patient Enterprise Architecture 72(a) and provide feedback concerning the Revide, tude standard	Convolution excitations of later standards used to PICE 1.0	62	288	ŕ	InVISID - Wilessee Report IGGA4003 excesser the Red& par- ticulated and determined but 1: NOS dis not carently have any subcranded and determined have 1: NOS dis not carently have any subcranded systems have acquires limit and the regard have any administration system. New eaking to any administration system with any administration of the second have any administration behaviory. Sharehows have been been associated and have behaviory. Sharehows have been been associated to administration of the second have a second have behaviory. Sharehows have been been as an exception of the SDEGI - Compared with resolution to use well-seed det management regarding his sociate REG May 2020).	
	ingianani ageny wage of NCB	G1	2004	1	12/185 - Report or ourseaful implementation sent to Initiation PM (Charte Grymes) who confirmed complete on 11-25-2025.	
Register offser recentlish resident systems, including sets pathols, mapping resident systems, and frantischer presenting systems (s.g., samppings that reservations, pets passa sets, permits, c.l., with Petersellar, pet- pets passa sets, permits, c.l., with Petersellar, pet-	Countries access to the RecEnts pro Recreation Information Extu Base	¢	288	1	STASS - Milestere Report NCAAACSI aspired for and revenued ter accounts to the MCB data management and to 50 CO. Dr. 5 1925. NGS reserved a mail application from 200 Rat Tee action was compare.	
	Revise / spore SQLA Revealers pro date on an-needed loans.	-04	205	*	\$7505 - Prosident an doceneral. Report scientified to DME 3- 15-05.	
	Develop process for periodic collectum and tevine of Marine Sambaries and Estaurite Reserve respuésion éformation.	04	21805	1	W1001 - Minutese Report, ACHANO2 arraymed content managers. They are a given across to the dealatese and the responsibility for keeping it and	
GovBenefits.gov						
Encura tamelita programa ana acouralely refaciale an Scolowalita gov	Provide inventory of all opency benefits eligibility screening tools to Covidenants	Q1	2306	1	12/165 - Report sent to DOX, Hacia Alakael and recept conferent on 11/23-25. Report sent to Fortbold Manager 11/25-25. Report attached.	
	Establish process within the agency to enter and maintain all lawefs aligibility programs an Gordemetra pay	62	2506	*	3008 — Report sent an 2-15-08 to the managing partner detailing a process for updating and maintening Commission benefit programs on Goodbawells. Sent to CAM Portofole Nanager, Jack Funker, on 2 27-06.	
E-Loans						
Finday, July 14, 2006					Page 1 of	
eresonander of s			_		10.00	

- ✓ Transparent Process
- ✓ Measurable Milestones
- ✓ Quantifiable Results

\* Systems shut down from Q4FY05 – Q1FY07

\*\*\* Includes agency specific processes being retired

\*\* Includes agencies migrated prior to Q4FY05

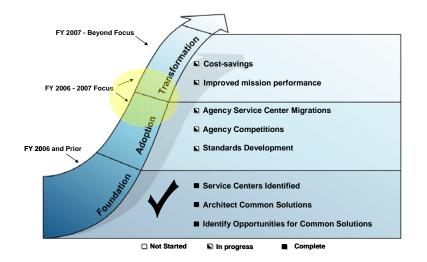




### **Lines of Business Update**

# **Current Lines of Business**

- Human Resources
- Financial Management
- Grants Management
- Case Management
- Federal Health Architecture
- Information Systems Security
- Geospatial (launched FY 2006)
- IT Infrastructure (ITI) (launched FY 2006)
- Budget Formulation & Execution (BFE) (launched FY 2006)







### Line of Business Spotlight – HR & FM

The Human Resources and Financial Management LoBs continue to make progress in standardizing and consolidating IT systems and business processes...

	Human Resources	Financial Management
Approved Federal Service Centers	<ul> <li>Department of Agriculture</li> <li>Department of the Interior</li> <li>Department of the Treasury</li> <li>Department of Health and Human Services</li> <li>Department of Defense</li> </ul>	<ul> <li>General Services Administration</li> <li>Department of the Interior</li> <li>Department of the Treasury</li> <li>Department of Transportation</li> </ul>
Service Coverage	<ul> <li>12 departments and large agencies serviced by a Federal SSC</li> <li>77 small entities (boards, commissions, etc.) serviced by a Federal SSC</li> </ul>	<ul> <li>5 CFO Act agencies hosted at a Federal SSC</li> <li>2 CFO Act agencies hosted at a Commercial SSC</li> <li>75 non-CFO Act agencies hosted at a Federal SSC</li> <li>4 non-CFO Act agencies hosted at a Commercial SSC</li> </ul>
Current Status/Next Steps	<ul> <li>In process of developing public-private competition schedule</li> <li>Agencies continue conducting competitions</li> </ul>	<ul> <li>Public-private competition guidance issued summer/fall 2006</li> <li>Agencies continue conducting competitions</li> </ul>



# **Line of Business Spotlight – Case Management**

The Case Management LoB (CM LoB) continues work to establish the Federal Architecture for improved sharing of Investigations and Litigations...

#### 2006 Progress

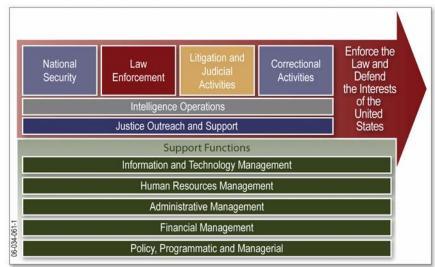
- Continue refinement of Federal Case Management Architecture
- Focus areas of Architecture:
  - Litigation
  - Investigation

#### **Benefits Already Realized**

 The National Labor Relations Board (NLRB) was able to cut its

procurement preparation efforts in half by re-using the case management functional requirements developed by the initiative.

- The Department of Homeland Security (DHS) will use the CM LoB information exchange standards as a key component of their new investigation solutions.
- The Department of Treasury is leveraging the best practices and lessons learned of the CM LoB in planning their new solution.







# Lines of Business Update – BFE

The Budget Formulation & Execution (BFE) LoB enhances the effectiveness of Federal agency and central budget processes through interoperable, flexible, cost effective, and optimized solutions to support the formulation and execution of the Federal budget.

#### The Budget of the Future

- Agencies formulate their budgets using automated systems and pass the data to OMB electronically.
- Budget documents move seamlessly from stage to stage of the budget process and to Congress
- Budget exercises are conducted using nation-wide web-based applications.
- Enhanced analytical capabilities



#### 2006 Progress

- Formed inter-agency taskforce consisting of 25 agencies
- Developed a joint business case with common solutions to enhance the capabilities of agency and OMB budget personnel in performing budgeting functions

#### Next Steps

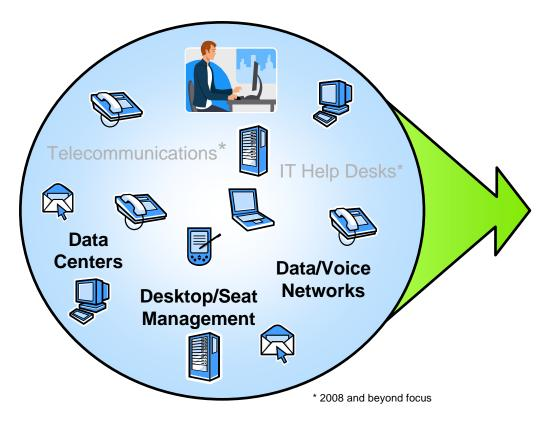
- Work with agencies to identify and assess existing systems that can be shared, including cross-servicing
- Establish capabilities for governmentwide collaboration, data collection, and tracking of agency and central budget activities
- Develop an architecture that promotes interoperability and re-usability





### Line of Business Spotlight - IT Infrastructure

Significant cost savings can be generated through consolidation and standardization...



#### **Common Solution**

- Develop Performance Measures
- Release of Best Practices & Lessons Learned
- Leverage GSA's NetWorx

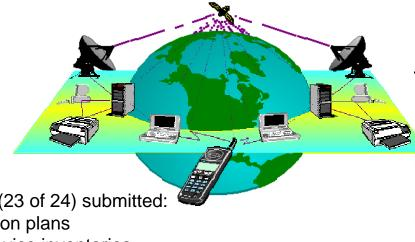
#### Next Steps

- Develop Performance Measures initially for Desktop/Seat Management – then subsequently for Data Centers and Data/Voice Networks
- Provide Best Practices for Optimizing Agency Infrastructure and Developing Government-wide Solutions





The adoption of IPv6 into Federal government will allow all of the assets owned by the government to be connected to the Internet, while remaining mobile. Agencies will no longer face the limitations of IPv4, and will be able to implement many of the emerging Internet technologies...



#### 2006 Progress

- 96% of agencies (23 of 24) submitted:
  - IPv6 transition plans
  - IP-aware device inventories
  - Cost/Risk impact analyses of IPv6 transitions

#### Examples of "Smart" devices (IPv6 enabled):

- Internet-enabled remote sensing devices (environmental, geological, military)
- Internet-enabled medical devices (microscopes, thermometers, blood-pressure cuffs)
- Internet-enabled logistics (RFIDs, real-time location tracking)
- Federal CIO Council published IPv6 transition guidance (February 2006)
- A Federal Acquisition Regulation (FAR) case, or FAR rule, regarding IPv6 was made available for public comment thru October 2006. FAR Council is currently reviewing feedback.
- IPv6 standards profile drafted for the Federal Government. NIST released for 30 day public comment period (January 31, 2007)