

Public Assistance Mississippi

October 23, 2008

Global Report

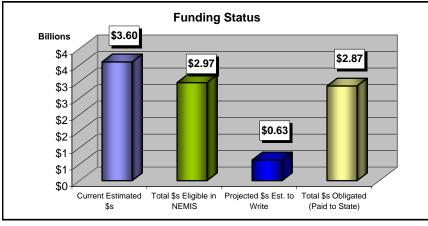
Summary of PA Funding and Project Worksheet Data

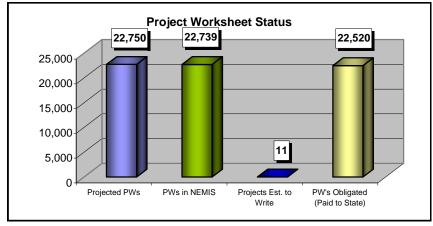
- Katrina Summary
- Katrina Debris Summary
- State Payout Summary
- Public Assistance Funding Flow/State Funding Disbursement
- Obligated Project Worksheets

Public Assistance Project Worksheets (PWs) and Dollars

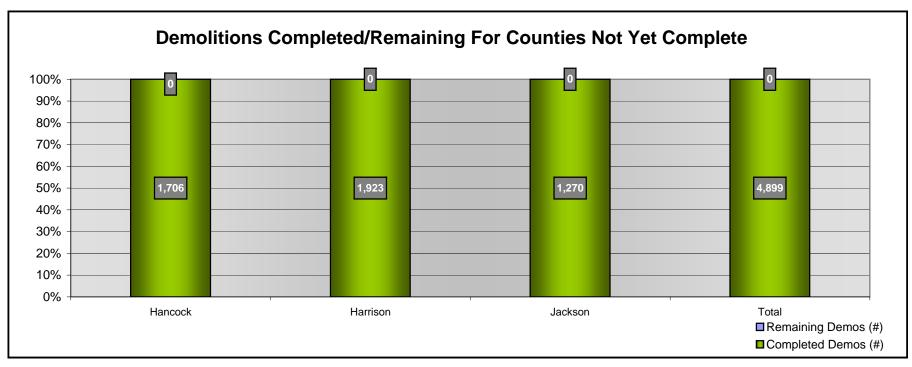
Katrina Summary

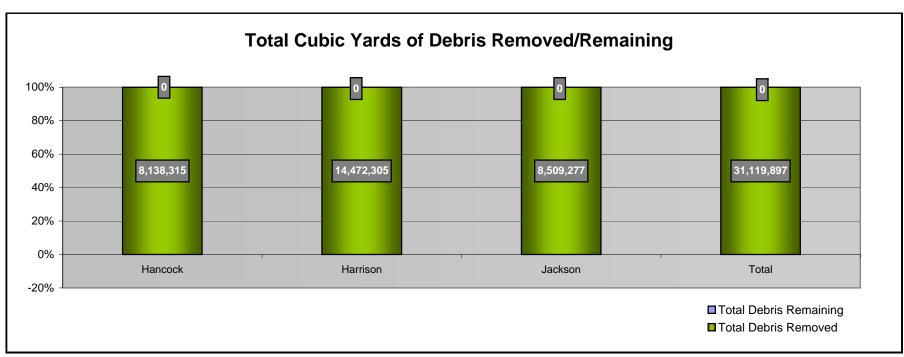
Project Worksheets (PWs)/ Dollars (\$s) Summary	Katrina	Changes Since Last Report
Projected PWs	22,750	0
PWs in NEMIS	22,739	12
Projects Est. to Write	11	-12
PW's Obligated (Paid to State)	22,520	1%
% PWs Obligated (of Projected)	99%	Not Applicable
% PWs Obligated (in NEMIS)	99%	Not Applicable
Current Estimated \$s	\$3,598,617,886	\$0
Total \$s Eligible in NEMIS	\$2,973,458,381	\$6,464,814
Projected \$s Est. to Write	\$625,159,505	-\$6,464,814
Total \$s Obligated (Paid to State)	\$2,867,345,490	\$0
% \$s Obligated (of Estimated)	80%	Not Applicable
% \$s Obligated (in NEMIS)	96%	Not Applicable





Data Source: Debris Staff
Date Gathered: 10/22/2008





Data Source: Debris Staff
Date Gathered: 10/22/2008

State Payout Summary,10/22/2008

1604 Summary of Funds Obligated by FEMA to the State and Paid Out by the State to Applicants

By Category of Work and By High Priority Counties

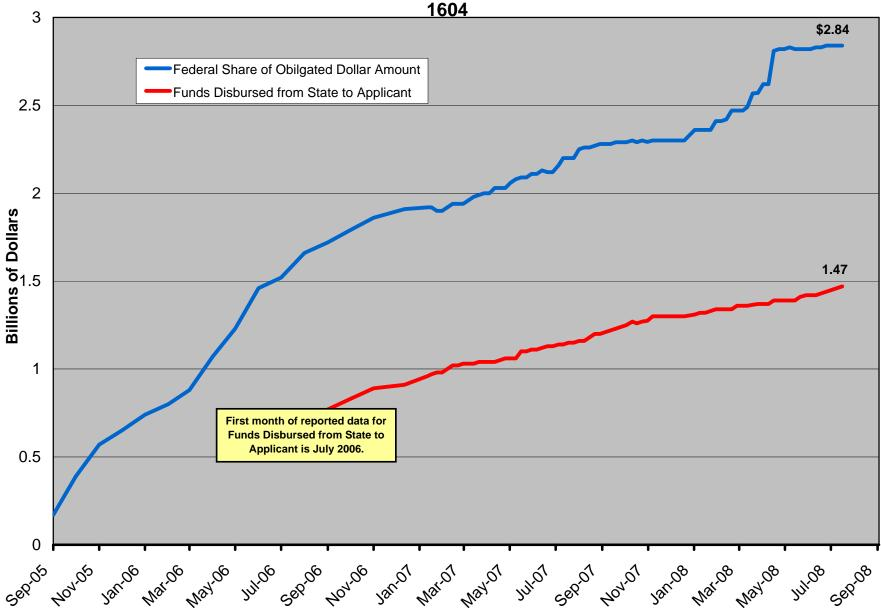
Type of Work	FEMA Obligated Funds Paid to the State	State Payout (Paid to Applicants)	% Obligated Funds Paid Out By State
Emergency Work (Cat A & B)	\$1,083,403,045	\$1,042,079,182	96%
Permanent Work (Cat C-G)	\$1,654,331,820	\$506,281,785	31%
Admin Costs	\$129,610,626	N/A	N/A
SUM:	\$2,867,345,490	\$1,548,360,967	54%

High Priority Counties	FEMA Obligated Funds Paid to the State	State Payout (Paid to Applicants)	% Obligated Funds Paid Out By State
Hancock	\$459,755,250	\$244,664,012	53%
Harrison	\$1,095,677,931	\$393,474,924	36%
Jackson	\$235,976,870	\$127,038,589	54%

Description of Damage Category Codes			
Emergency Work	Permanent Work		
Category A: Debris Removal	Category C: Roads & Bridges		
Category B: Emergency Protective Measures	Category D: Water Control Facilities		
	Category E: Public Buildings		
	Category F: Public Utilities		
	Category G: Recreational or Other		

Data Source: Debris Staff Date Gathered: 10/22/2008

Public Assistance Funding Flow vs. State Funding Disbursement



Data Source: NEMIS State Payout Summary

Date Gathered: 10/22/2008

Obligated Project Worksheets 1604

