1	PRESCRIBING INFORMATION

ADVAIR DISKUS® 100/50

(fluticasone propionate 100 mcg and salmeterol* 50 mcg inhalation powder)

ADVAIR DISKUS® 250/50

(fluticasone propionate 250 mcg and salmeterol* 50 mcg inhalation powder)

ADVAIR DISKUS® 500/50

(fluticasone propionate 500 mcg and salmeterol* 50 mcg inhalation powder)

*As salmeterol xinafoate salt 72.5 mcg, equivalent to salmeterol base 50 mcg

For Oral Inhalation Only

(WARNING:) Data from a large placebo-controlled US study that compared the safety of salmeterol (SEREVENT® Inhalation Aerosol) or placebo added to usual asthma therapy showed a small but significant increase in asthma-related deaths in patients receiving salmeterol (13 deaths out of 13,176 patients treated for 28 weeks) versus those on placebo (3 of 13,179) (see WARNINGS).

DESCRIPTION

ADVAIR DISKUS 100/50, ADVAIR DISKUS 250/50, and ADVAIR DISKUS 500/50 are combinations of fluticasone propionate and salmeterol xinafoate.

One active component of ADVAIR DISKUS is fluticasone propionate, a corticosteroid having the chemical name S-(fluoromethyl) 6α ,9-difluoro- 11β ,17-dihydroxy- 16α -methyl-3-oxoandrosta-1,4-diene- 17β -carbothioate, 17-propionate and the following chemical structure:

Fluticasone propionate is a white to off-white powder with a molecular weight of 500.6, and the empirical formula is $C_{25}H_{31}F_3O_5S$. It is practically insoluble in water, freely soluble in dimethyl sulfoxide and dimethylformamide, and slightly soluble in methanol and 95% ethanol.

The other active component of ADVAIR DISKUS is salmeterol xinafoate, a beta₂-adrenergic bronchodilator. Salmeterol xinafoate is the racemic form of the 1-hydroxy-2-naphthoic acid salt of salmeterol. The chemical name of salmeterol xinafoate is 4-hydroxy- α^1 -[[[6-(4-phenylbutoxy)

hexyl]amino]methyl]-1,3-benzenedimethanol, 1-hydroxy-2-naphthalenecarboxylate, and it has the following chemical structure:

$$OH$$
 H OH OH OH OH OO_2H

Salmeterol xinafoate is a white to off-white powder with a molecular weight of 603.8, and the empirical formula is $C_{25}H_{37}NO_4 \cdot C_{11}H_8O_3$. It is freely soluble in methanol; slightly soluble in ethanol, chloroform, and isopropanol; and sparingly soluble in water.

ADVAIR DISKUS 100/50, ADVAIR DISKUS 250/50, and ADVAIR DISKUS 500/50 are specially designed plastic devices containing a double-foil blister strip of a powder formulation of fluticasone propionate and salmeterol xinafoate intended for oral inhalation only. Each blister on the double-foil strip within the device contains 100, 250, or 500 mcg of microfine fluticasone propionate and 72.5 mcg of microfine salmeterol xinafoate salt, equivalent to 50 mcg of salmeterol base, in 12.5 mg of formulation containing lactose (which contains milk proteins). Each blister contains 1 complete dose of both medications. After a blister containing medication is opened by activating the device, the medication is dispersed into the airstream created by the patient inhaling through the mouthpiece.

Under standardized in vitro test conditions, ADVAIR DISKUS delivers 93, 233, and 465 mcg of fluticasone propionate and 45 mcg of salmeterol base per blister from ADVAIR DISKUS 100/50, 250/50, and 500/50, respectively, when tested at a flow rate of 60 L/min for 2 seconds. In adult patients with obstructive lung disease and severely compromised lung function (mean forced expiratory volume in 1 second [FEV₁] 20% to 30% of predicted), mean peak inspiratory flow (PIF) through a DISKUS[®] inhalation device was 82.4 L/min (range, 46.1 to 115.3 L/min).

Inhalation profiles for adolescent (N = 13, aged 12 to 17 years) and adult (N = 17, aged 18 to 50 years) patients with asthma inhaling maximally through the DISKUS device show mean PIF of 122.2 L/min (range, 81.6 to 152.1 L/min). Inhalation profiles for pediatric patients with asthma inhaling maximally through the DISKUS device show a mean PIF of 75.5 L/min (range, 49.0 to 104.8 L/min) for the 4-year-old patient set (N = 20) and 107.3 L/min (range, 82.8 to 125.6 L/min) for the 8-year-old patient set (N = 20).

The actual amount of drug delivered to the lung will depend on patient factors, such as inspiratory flow profile.

CLINICAL PHARMACOLOGY

- 67 Mechanism of Action: ADVAIR DISKUS: Since ADVAIR DISKUS contains both
- 68 fluticasone propionate and salmeterol, the mechanisms of action described below for the

individual components apply to ADVAIR DISKUS. These drugs represent 2 classes of medications (a synthetic corticosteroid and a selective, long-acting beta-adrenergic receptor agonist) that have different effects on clinical and physiological indices.

Fluticasone Propionate: Fluticasone propionate is a synthetic trifluorinated corticosteroid with potent anti-inflammatory activity. In vitro assays using human lung cytosol preparations have established fluticasone propionate as a human glucocorticoid receptor agonist with an affinity 18 times greater than dexamethasone, almost twice that of beclomethasone-17-monopropionate (BMP), the active metabolite of beclomethasone dipropionate, and over 3 times that of budesonide. Data from the McKenzie vasoconstrictor assay in man are consistent with these results.

Inflammation is an important component in the pathogenesis of asthma. Corticosteroids have been shown to inhibit multiple cell types (e.g., mast cells, eosinophils, basophils, lymphocytes, macrophages, and neutrophils) and mediator production or secretion (e.g., histamine, eicosanoids, leukotrienes, and cytokines) involved in the asthmatic response. These anti-inflammatory actions of corticosteroids contribute to their efficacy in asthma.

Inflammation is also a component in the pathogenesis of chronic obstructive pulmonary disease (COPD). In contrast to asthma, however, the predominant inflammatory cells in COPD include neutrophils, CD8+ T-lymphocytes, and macrophages. The effects of corticosteroids in the treatment of COPD are not well defined and inhaled corticosteroids and fluticasone propionate when used apart from ADVAIR DISKUS are not indicated for the treatment of COPD.

Salmeterol Xinafoate: Salmeterol is a long-acting beta₂-adrenergic agonist. In vitro studies and in vivo pharmacologic studies demonstrate that salmeterol is selective for beta₂-adrenoceptors compared with isoproterenol, which has approximately equal agonist activity on beta₁- and beta₂-adrenoceptors. In vitro studies show salmeterol to be at least 50 times more selective for beta₂-adrenoceptors than albuterol. Although beta₂-adrenoceptors are the predominant adrenergic receptors in bronchial smooth muscle and beta₁-adrenoceptors are the predominant receptors in the heart, there are also beta₂-adrenoceptors in the human heart comprising 10% to 50% of the total beta-adrenoceptors. The precise function of these receptors has not been established, but they raise the possibility that even highly selective beta₂-agonists may have cardiac effects.

The pharmacologic effects of beta₂-adrenoceptor agonist drugs, including salmeterol, are at least in part attributable to stimulation of intracellular adenyl cyclase, the enzyme that catalyzes the conversion of adenosine triphosphate (ATP) to cyclic-3',5'-adenosine monophosphate (cyclic AMP). Increased cyclic AMP levels cause relaxation of bronchial smooth muscle and inhibition of release of mediators of immediate hypersensitivity from cells, especially from mast cells.

In vitro tests show that salmeterol is a potent and long-lasting inhibitor of the release of mast cell mediators, such as histamine, leukotrienes, and prostaglandin D_2 , from human lung. Salmeterol inhibits histamine-induced plasma protein extravasation and inhibits platelet-activating factor-induced eosinophil accumulation in the lungs of guinea pigs when

administered by the inhaled route. In humans, single doses of salmeterol administered via inhalation aerosol attenuate allergen-induced bronchial hyper-responsiveness.

Pharmacokinetics: ADVAIR DISKUS: Adult and Adolescent Patients 12 Years of Age and Older: Following administration of ADVAIR DISKUS to healthy adult subjects, peak plasma concentrations of fluticasone propionate were achieved in 1 to 2 hours and those of salmeterol were achieved in about 5 minutes.

In a single-dose crossover study, a higher than recommended dose of ADVAIR DISKUS was administered to 14 healthy adult subjects. Two (2) inhalations of the following treatments were administered: ADVAIR DISKUS 500/50, fluticasone propionate powder 500 mcg and salmeterol powder 50 mcg given concurrently, and fluticasone propionate powder 500 mcg alone. Mean peak plasma concentrations of fluticasone propionate averaged 107, 94, and 120 pg/mL, respectively, and of salmeterol averaged 200 and 150 pg/mL, respectively, indicating no significant changes in systemic exposures of fluticasone propionate and salmeterol.

In a repeat-dose study, the highest recommended dose of ADVAIR DISKUS was administered to 45 adolescent and adult patients with asthma. One (1) inhalation twice daily of the following treatments was administered: ADVAIR DISKUS 500/50, fluticasone propionate powder 500 mcg and salmeterol powder 50 mcg given concurrently, or fluticasone propionate powder 500 mcg alone. Mean peak steady-state plasma concentrations of fluticasone propionate averaged 57, 73, and 70 pg/mL, respectively, indicating no significant changes in systemic exposure of fluticasone propionate. No plasma concentrations of salmeterol were measured in this repeat-dose study.

No significant changes in excretion of fluticasone propionate or salmeterol were observed. The terminal half-life of fluticasone propionate averaged 5.33 to 7.65 hours when ADVAIR DISKUS was administered, which is similar to that reported when fluticasone propionate was given concurrently with salmeterol or when fluticasone propionate was given alone (average, 5.30 to 6.91 hours). No terminal half-life of salmeterol was reported upon administration of ADVAIR DISKUS or salmeterol given concurrently with fluticasone propionate.

Pediatric Patients: In a clinical study conducted in patients with asthma aged 4 to 11 years, fluticasone propionate concentrations were obtained in 61 patients at 20 and 40 minutes after dosing with 50 and 100 mcg of fluticasone propionate inhalation powder twice daily using the DISKUS. Plasma concentrations were low and ranged from undetectable (about 80% of the plasma samples) to 88 pg/mL. Mean peak fluticasone propionate plasma concentrations at the 50- and 100-mcg dose levels were 5 and 8 pg/mL, respectively.

Special Populations: Formal pharmacokinetic studies using ADVAIR DISKUS have not been conducted to examine gender differences or in special populations, such as elderly patients or patients with hepatic or renal impairment.

Drug Interactions: In the repeat- and single-dose studies, there was no evidence of significant drug interaction in systemic exposure between fluticasone propionate and salmeterol when given as ADVAIR DISKUS.

Fluticasone Propionate: Absorption: Fluticasone propionate acts locally in the lung; therefore, plasma levels do not predict therapeutic effect. Studies using oral dosing of labeled and unlabeled drug have demonstrated that the oral systemic bioavailability of fluticasone propionate is negligible (<1%), primarily due to incomplete absorption and presystemic metabolism in the gut and liver. In contrast, the majority of the fluticasone propionate delivered to the lung is systemically absorbed. The systemic bioavailability of fluticasone propionate from the DISKUS device in healthy volunteers averages 18%.

Peak steady-state fluticasone propionate plasma concentrations in adult patients with asthma (N = 11) ranged from undetectable to 266 pg/mL after a 500-mcg twice-daily dose of fluticasone propionate inhalation powder using the DISKUS device. The mean fluticasone propionate plasma concentration was 110 pg/mL.

Peak steady-state fluticasone propionate plasma concentrations in subjects with COPD averaged 53 pg/mL (range, 19.3 to 159.3 pg/mL) after treatment with 250 mcg twice daily (N = 30) via the DISKUS device.

Distribution: Following intravenous administration, the initial disposition phase for fluticasone propionate was rapid and consistent with its high lipid solubility and tissue binding. The volume of distribution averaged 4.2 L/kg.

The percentage of fluticasone propionate bound to human plasma proteins averages 91%. Fluticasone propionate is weakly and reversibly bound to erythrocytes and is not significantly bound to human transcortin.

Metabolism: The total clearance of fluticasone propionate is high (average, 1,093 mL/min), with renal clearance accounting for less than 0.02% of the total. The only circulating metabolite detected in man is the 17β-carboxylic acid derivative of fluticasone propionate, which is formed through the cytochrome P450 3A4 pathway. This metabolite had less affinity (approximately 1/2,000) than the parent drug for the glucocorticoid receptor of human lung cytosol in vitro and negligible pharmacological activity in animal studies. Other metabolites detected in vitro using cultured human hepatoma cells have not been detected in man.

Elimination: Following intravenous dosing, fluticasone propionate showed polyexponential kinetics and had a terminal elimination half-life of approximately 7.8 hours. Less than 5% of a radiolabeled oral dose was excreted in the urine as metabolites, with the remainder excreted in the feces as parent drug and metabolites.

Special Populations: Hepatic Impairment: Since fluticasone propionate is predominantly cleared by hepatic metabolism, impairment of liver function may lead to accumulation of fluticasone propionate in plasma. Therefore, patients with hepatic disease should be closely monitored.

Gender: Full pharmacokinetic profiles were obtained from 9 female and 16 male patients with asthma given fluticasone propionate inhalation powder 500 mcg twice daily using the DISKUS device and from 14 female and 43 male patients with COPD given 250 or 500 mcg twice daily. No overall differences in fluticasone propionate pharmacokinetics were observed.

Age: No relationship between fluticasone propionate systemic exposure and age was observed in 57 patients with COPD (aged 40 to 82 years) given 250 or 500 mcg twice daily.

Other: Formal pharmacokinetic studies using fluticasone propionate have not been conducted in other special populations.

Drug Interactions: Fluticasone propionate is a substrate of cytochrome P450 3A4. Coadministration of fluticasone propionate and the highly potent cytochrome P450 3A4 inhibitor ritonavir is not recommended based upon a multiple-dose, crossover drug interaction study in 18 healthy subjects. Fluticasone propionate aqueous nasal spray (200 mcg once daily) was coadministered for 7 days with ritonavir (100 mg twice daily). Plasma fluticasone propionate concentrations following fluticasone propionate aqueous nasal spray alone were undetectable (<10 pg/mL) in most subjects, and when concentrations were detectable peak levels (C_{max} averaged 11.9 pg/mL [range, 10.8 to 14.1 pg/mL] and AUC_(0-τ) averaged 8.43 pg•hr/mL [range, 4.2 to 18.8 pg•hr/mL]). Fluticasone propionate C_{max} and AUC_(0-τ) increased to 318 pg/mL (range, 110 to 648 pg/mL) and 3,102.6 pg•hr/mL (range, 1,207.1 to 5,662.0 pg•hr/mL), respectively, after coadministration of ritonavir with fluticasone propionate aqueous nasal spray. This significant increase in plasma fluticasone propionate exposure resulted in a significant decrease (86%) in plasma cortisol area under the plasma concentration versus time curve (AUC).

Caution should be exercised when other potent cytochrome P450 3A4 inhibitors are coadministered with fluticasone propionate. In a drug interaction study, coadministration of orally inhaled fluticasone propionate (1,000 mcg) and ketoconazole (200 mg once daily) resulted in increased plasma fluticasone propionate exposure and reduced plasma cortisol AUC, but had no effect on urinary excretion of cortisol.

In another multiple-dose drug interaction study, coadministration of orally inhaled fluticasone propionate (500 mcg twice daily) and erythromycin (333 mg 3 times daily) did not affect fluticasone propionate pharmacokinetics.

Salmeterol Xinafoate: Salmeterol xinafoate, an ionic salt, dissociates in solution so that the salmeterol and 1-hydroxy-2-naphthoic acid (xinafoate) moieties are absorbed, distributed, metabolized, and eliminated independently. Salmeterol acts locally in the lung; therefore, plasma levels do not predict therapeutic effect.

Absorption: Because of the small therapeutic dose, systemic levels of salmeterol are low or undetectable after inhalation of recommended doses (50 mcg of salmeterol inhalation powder twice daily). Following chronic administration of an inhaled dose of 50 mcg of salmeterol inhalation powder twice daily, salmeterol was detected in plasma within 5 to 45 minutes in 7 patients with asthma; plasma concentrations were very low, with mean peak concentrations of 167 pg/mL at 20 minutes and no accumulation with repeated doses.

Distribution: The percentage of salmeterol bound to human plasma proteins averages 96% in vitro over the concentration range of 8 to 7,722 ng of salmeterol base per milliliter, much higher concentrations than those achieved following therapeutic doses of salmeterol.

Metabolism: Salmeterol base is extensively metabolized by hydroxylation, with subsequent elimination predominantly in the feces. No significant amount of unchanged salmeterol base was detected in either urine or feces.

226

227

228

229

230

231

232

233

234

235

236

237

238

239

240

241

242

243

244

245

246

247

248249

250

251

252

253

254

255

256

257

258

259

260

261

262

263

264

265

Elimination: In 2 healthy adult subjects who received 1 mg of radiolabeled salmeterol (as salmeterol xinafoate) orally, approximately 25% and 60% of the radiolabeled salmeterol was eliminated in urine and feces, respectively, over a period of 7 days. The terminal elimination half-life was about 5.5 hours (1 volunteer only).

The xinafoate moiety has no apparent pharmacologic activity. The xinafoate moiety is highly protein bound (>99%) and has a long elimination half-life of 11 days.

Special Populations: Hepatic Impairment: Since salmeterol is predominantly cleared by hepatic metabolism, impairment of liver function may lead to accumulation of salmeterol in plasma. Therefore, patients with hepatic disease should be closely monitored.

Other: Formal pharmacokinetic studies using salmeterol base have not been conducted in other special populations.

Pharmacodynamics: ADVAIR DISKUS: Adult and Adolescent Patients: Since systemic pharmacodynamic effects of salmeterol are not normally seen at the therapeutic dose. higher doses were used to produce measurable effects. Four (4) studies were conducted in healthy adult subjects: (1) a single-dose crossover study using 2 inhalations of ADVAIR DISKUS 500/50, fluticasone propionate powder 500 mcg and salmeterol powder 50 mcg given concurrently, or fluticasone propionate powder 500 mcg given alone, (2) a cumulative dose study using 50 to 400 mcg of salmeterol powder given alone or as ADVAIR DISKUS 500/50, (3) a repeat-dose study for 11 days using 2 inhalations twice daily of ADVAIR DISKUS 250/50, fluticasone propionate powder 250 mcg, or salmeterol powder 50 mcg, and (4) a single-dose study using 5 inhalations of ADVAIR DISKUS 100/50, fluticasone propionate powder 100 mcg alone, or placebo. In these studies no significant differences were observed in the pharmacodynamic effects of salmeterol (pulse rate, blood pressure, QTc interval, potassium, and glucose) whether the salmeterol was given as ADVAIR DISKUS, concurrently with fluticasone propionate from separate inhalers, or as salmeterol alone. The systemic pharmacodynamic effects of salmeterol were not altered by the presence of fluticasone propionate in ADVAIR DISKUS. The potential effect of salmeterol on the effects of fluticasone propionate on the hypothalamic-pituitary-adrenal (HPA) axis was also evaluated in these studies. No significant differences across treatments were observed in 24-hour urinary cortisol excretion and, where measured, 24-hour plasma cortisol AUC. The systemic pharmacodynamic effects of fluticasone propionate were not altered by the presence of salmeterol in ADVAIR DISKUS in healthy subjects.

Asthma: In clinical studies with ADVAIR DISKUS in adult and adolescent patients 12 years of age and older with asthma, no significant differences were observed in the systemic pharmacodynamic effects of salmeterol (pulse rate, blood pressure, QTc interval, potassium, and glucose) whether the salmeterol was given alone or as ADVAIR DISKUS. In 72 adolescent and adult patients with asthma given either ADVAIR DISKUS 100/50 or ADVAIR DISKUS

250/50, continuous 24-hour electrocardiographic monitoring was performed after the first dose and after 12 weeks of therapy, and no clinically significant dysrhythmias were noted.

In a 28-week study in adolescent and adult patients with asthma, ADVAIR DISKUS 500/50 twice daily was compared with the concurrent use of salmeterol powder 50 mcg plus fluticasone propionate powder 500 mcg from separate inhalers or fluticasone propionate powder 500 mcg alone. No significant differences across treatments were observed in plasma cortisol AUC after 12 weeks of dosing or in 24-hour urinary cortisol excretion after 12 and 28 weeks.

In a 12-week study in adolescent and adult patients with asthma, ADVAIR DISKUS 250/50 twice daily was compared with fluticasone propionate powder 250 mcg alone, salmeterol powder 50 mcg alone, and placebo. For most patients, the ability to increase cortisol production in response to stress, as assessed by 30-minute cosyntropin stimulation, remained intact with ADVAIR DISKUS. One patient (3%) who received ADVAIR DISKUS 250/50 had an abnormal response (peak serum cortisol <18 mcg/dL) after dosing, compared with 2 patients (6%) who received placebo, 2 patients (6%) who received fluticasone propionate 250 mcg, and no patients who received salmeterol.

Chronic Obstructive Pulmonary Disease: In clinical studies with ADVAIR DISKUS in patients with COPD associated with chronic bronchitis, no significant differences were seen in pulse rate, blood pressure, potassium, and glucose between ADVAIR DISKUS, the individual components of ADVAIR DISKUS, and placebo. In a study of ADVAIR DISKUS 250/50, 8 subjects (2 [1.1%] in the group given ADVAIR DISKUS 250/50, 1 [0.5%] in the fluticasone propionate 250 mcg group, 3 [1.7%] in the salmeterol group, and 2 [1.1%] in the placebo group) had QTc intervals >470 msec at least 1 time during the treatment period. Five (5) of these 8 subjects had a prolonged QTc interval at baseline.

In a 24-week study, 130 patients with COPD associated with chronic bronchitis received continuous 24-hour electrocardiographic monitoring prior to the first dose and after 4 weeks of twice-daily treatment with either ADVAIR DISKUS 500/50, fluticasone propionate powder 500 mcg, salmeterol powder 50 mcg, or placebo. No significant differences in ventricular or supraventricular arrhythmias and heart rate were observed among the groups treated with ADVAIR DISKUS 500/50, the individual components, or placebo. One (1) subject in the fluticasone propionate group experienced atrial flutter/atrial fibrillation, and 1 subject in the group given ADVAIR DISKUS 500/50 experienced heart block. There were 3 cases of nonsustained ventricular tachycardia (1 each in the placebo, salmeterol, and fluticasone propionate 500 mcg treatment groups).

Short-cosyntropin stimulation testing was performed both at Day 1 and Endpoint in 101 patients with COPD receiving twice-daily ADVAIR DISKUS 250/50, fluticasone propionate powder 250 mcg, salmeterol powder 50 mcg, or placebo. For most patients, the ability to increase cortisol production in response to stress, as assessed by short cosyntropin stimulation, remained intact with ADVAIR DISKUS 250/50. One (1) patient (3%) who received ADVAIR DISKUS 250/50 had an abnormal stimulated cortisol response (peak cortisol <14.5 mcg/dL assessed by high-performance liquid chromatography) after dosing, compared with 2 patients

(9%) who received fluticasone propionate 250 mcg, 2 patients (7%) who received salmeterol 50 mcg, and 1 patient (4%) who received placebo following 24 weeks of treatment or early discontinuation from study.

Pediatric Patients: In a 12-week study in patients with asthma aged 4 to 11 years who were receiving inhaled corticosteroids at study entry, ADVAIR DISKUS 100/50 twice daily was compared with fluticasone propionate inhalation powder 100 mcg administered twice daily via the DISKUS. The values for 24-hour urinary cortisol excretion at study entry and after 12 weeks of treatment were similar within each treatment group. After 12 weeks, 24-hour urinary cortisol excretion was also similar between the 2 groups.

Fluticasone Propionate: Asthma: In clinical trials with fluticasone propionate inhalation powder using doses up to and including 250 mcg twice daily, occasional abnormal short cosyntropin tests (peak serum cortisol <18 mcg/dL assessed by radioimmunoassay) were noted both in patients receiving fluticasone propionate and in patients receiving placebo. The incidence of abnormal tests at 500 mcg twice daily was greater than placebo. In a 2-year study carried out with the DISKHALER[®] inhalation device in 64 patients with mild, persistent asthma (mean FEV₁ 91% of predicted) randomized to fluticasone propionate 500 mcg twice daily or placebo, no patient receiving fluticasone propionate had an abnormal response to 6-hour cosyntropin infusion (peak serum cortisol <18 mcg/dL). With a peak cortisol threshold of <35 mcg/dL, 1 patient receiving fluticasone propionate (4%) had an abnormal response at 1 year; repeat testing at 18 months and 2 years was normal. Another patient receiving fluticasone propionate (5%) had an abnormal response at 2 years. No patient on placebo had an abnormal response at 1 or 2 years.

Chronic Obstructive Pulmonary Disease: In a 24-week study, the steady-state fluticasone propionate pharmacokinetics and serum cortisol levels were described in a subset of patients with COPD associated with chronic bronchitis (N = 86) randomized to twice-daily fluticasone propionate inhalation powder via the DISKUS 500 mcg, fluticasone propionate inhalation powder 250 mcg, or placebo. Serial serum cortisol concentrations were measured across a 12-hour dosing interval following at least 4 weeks of dosing. Serum cortisol concentrations following 250 and 500 mcg twice-daily dosing were 10% and 21% lower than placebo, indicating a dose-dependent increase in systemic exposure to fluticasone propionate.

Salmeterol Xinafoate: Inhaled salmeterol, like other beta-adrenergic agonist drugs, can produce dose-related cardiovascular effects and effects on blood glucose and/or serum potassium (see PRECAUTIONS: General). The cardiovascular effects (heart rate, blood pressure) associated with salmeterol occur with similar frequency, and are of similar type and severity, as those noted following albuterol administration.

Asthma: The effects of rising doses of salmeterol and standard inhaled doses of albuterol were studied in volunteers and in patients with asthma. Salmeterol doses up to 84 mcg administered as inhalation aerosol resulted in heart rate increases of 3 to 16 beats/min, about the same as albuterol dosed at 180 mcg by inhalation aerosol (4 to 10 beats/min). Adolescent and adult patients receiving 50-mcg doses of salmeterol inhalation powder (N = 60) underwent

continuous electrocardiographic monitoring during two 12-hour periods after the first dose and after 1 month of therapy, and no clinically significant dysrhythmias were noted.

Chronic Obstructive Pulmonary Disease: In 24-week clinical studies in patients with COPD associated with chronic bronchitis, the incidence of clinically significant electrocardiogram (ECG) abnormalities (myocardial ischemia, ventricular hypertrophy, clinically significant conduction abnormalities, clinically significant arrhythmias) was lower for patients who received salmeterol (1%, 9 of 688 patients who received either salmeterol 50 mcg or ADVAIR DISKUS) compared with placebo (3%, 10 of 370 subjects).

No significant differences with salmeterol 50 mcg alone or in combination with fluticasone propionate as ADVAIR DISKUS 500/50 was observed on pulse rate and systolic and diastolic blood pressure in a subset of patients with COPD who underwent 12-hour serial vital sign measurements after the first dose (N = 183) and after 12 weeks of therapy (N = 149). Median changes from baseline in pulse rate and systolic and diastolic blood pressure were similar to those seen with placebo (see ADVERSE REACTIONS: Chronic Obstructive Pulmonary Disease Associated With Chronic Bronchitis).

Studies in laboratory animals (minipigs, rodents, and dogs) have demonstrated the occurrence of cardiac arrhythmias and sudden death (with histologic evidence of myocardial necrosis) when beta-agonists and methylxanthines are administered concurrently. The clinical significance of these findings is unknown.

CLINICAL TRIALS

Asthma: Adult and Adolescent Patients 12 Years of Age and Older: In clinical trials comparing ADVAIR DISKUS with the individual components, improvements in most efficacy endpoints were greater with ADVAIR DISKUS than with the use of either fluticasone propionate or salmeterol alone. In addition, clinical trials showed similar results between ADVAIR DISKUS and the concurrent use of fluticasone propionate plus salmeterol at corresponding doses from separate inhalers.

Studies Comparing ADVAIR DISKUS to Fluticasone Propionate Alone or Salmeterol Alone: Three (3) double-blind, parallel-group clinical trials were conducted with ADVAIR DISKUS in 1,208 adolescent and adult patients (≥12 years, baseline FEV₁ 63% to 72% of predicted normal) with asthma that was not optimally controlled on their current therapy. All treatments were inhalation powders, given as 1 inhalation from the DISKUS device twice daily, and other maintenance therapies were discontinued.

Study 1: Clinical Trial With ADVAIR DISKUS 100/50: This placebo-controlled, 12-week, US study compared ADVAIR DISKUS 100/50 with its individual components, fluticasone propionate 100 mcg and salmeterol 50 mcg. The study was stratified according to baseline asthma maintenance therapy; patients were using either inhaled corticosteroids (N = 250) (daily doses of beclomethasone dipropionate 252 to 420 mcg; flunisolide 1,000 mcg; fluticasone propionate inhalation aerosol 176 mcg; or triamcinolone acetonide 600 to 1,000 mcg) or salmeterol (N = 106). Baseline FEV₁ measurements were similar across treatments: ADVAIR

DISKUS 100/50, 2.17 L; fluticasone propionate 100 mcg, 2.11 L; salmeterol, 2.13 L; and placebo, 2.15 L.

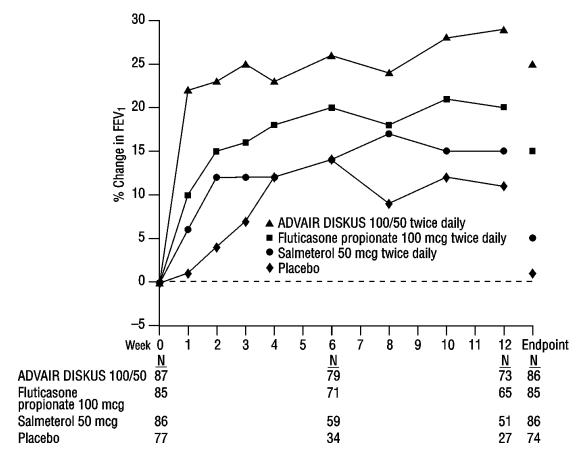
 Predefined withdrawal criteria for lack of efficacy, an indicator of worsening asthma, were utilized for this placebo-controlled study. Worsening asthma was defined as a clinically important decrease in FEV_1 or peak expiratory flow (PEF), increase in use of VENTOLIN® (albuterol, USP) Inhalation Aerosol, increase in night awakenings due to asthma, emergency intervention or hospitalization due to asthma, or requirement for asthma medication not allowed by the protocol. As shown in Table 1, statistically significantly fewer patients receiving ADVAIR DISKUS 100/50 were withdrawn due to worsening asthma compared with fluticasone propionate, salmeterol, and placebo.

Table 1. Percent of Patients Withdrawn Due to Worsening Asthma in Patients Previously Treated With Either Inhaled Corticosteroids or Salmeterol (Study 1)

ADVAIR DISKUS	Fluticasone Propionate	Salmeterol	
100/50	100 mcg	50 mcg	Placebo
(N = 87)	(N = 85)	(N = 86)	(N = 77)
3%	11%	35%	49%

The FEV₁ results are displayed in Figure 1. Because this trial used predetermined criteria for worsening asthma, which caused more patients in the placebo group to be withdrawn, FEV₁ results at Endpoint (last available FEV₁ result) are also provided. Patients receiving ADVAIR DISKUS 100/50 had significantly greater improvements in FEV₁ (0.51 L, 25%) compared with fluticasone propionate 100 mcg (0.28 L, 15%), salmeterol (0.11 L, 5%), and placebo (0.01 L, 1%). These improvements in FEV₁ with ADVAIR DISKUS were achieved regardless of baseline asthma maintenance therapy (inhaled corticosteroids or salmeterol).

Figure 1. Mean Percent Change From Baseline in FEV₁ in Patients With Asthma Previously Treated With Either Inhaled Corticosteroids or Salmeterol (Study 1)



The effect of ADVAIR DISKUS 100/50 on morning and evening PEF endpoints is shown in Table 2.

Table 2. Peak Expiratory Flow Results for Patients With Asthma Previously Treated With Either Inhaled Corticosteroids or Salmeterol (Study 1)

	ADVAIR	Fluticasone		
	DISKUS	Propionate	Salmeterol	
	100/50	100 mcg	50 mcg	Placebo
Efficacy Variable*	(N = 87)	(N = 85)	(N = 86)	(N = 77)
AM PEF (L/min)				
Baseline	393	374	369	382
Change from baseline	53	17	-2	-24
PM PEF (L/min)				
Baseline	418	390	396	398
Change from baseline	35	18	-7	-13

^{*}Change from baseline = change from baseline at Endpoint (last available data).

The subjective impact of asthma on patients' perception of health was evaluated through use of an instrument called the Asthma Quality of Life Questionnaire (AQLQ) (based on a 7-point scale where 1 = maximum impairment and 7 = none). Patients receiving ADVAIR DISKUS 100/50 had clinically meaningful improvements in overall asthma-specific quality of life as defined by a difference between groups of ≥ 0.5 points in change from baseline AQLQ scores (difference in AQLQ score of 1.25 compared to placebo).

Study 2: Clinical Trial With ADVAIR DISKUS 250/50: This placebo-controlled, 12-week, US study compared ADVAIR DISKUS 250/50 with its individual components, fluticasone propionate 250 mcg and salmeterol 50 mcg in 349 patients with asthma using inhaled corticosteroids (daily doses of beclomethasone dipropionate 462 to 672 mcg; flunisolide 1,250 to 2,000 mcg; fluticasone propionate inhalation aerosol 440 mcg; or triamcinolone acetonide 1,100 to 1,600 mcg). Baseline FEV₁ measurements were similar across treatments: ADVAIR DISKUS 250/50, 2.23 L; fluticasone propionate 250 mcg, 2.12 L; salmeterol, 2.20 L; and placebo, 2.19 L.

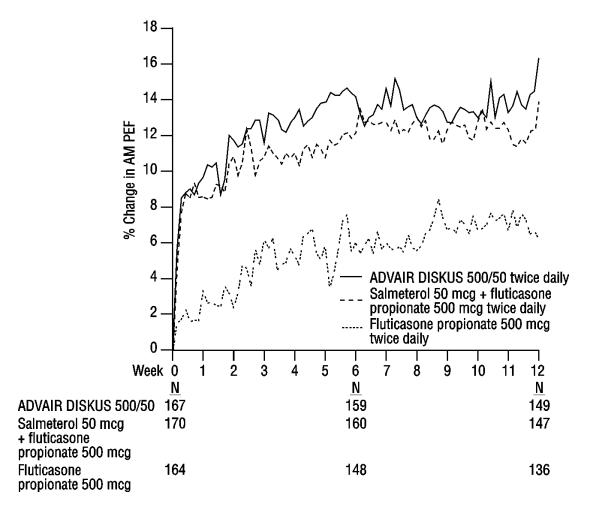
Efficacy results in this study were similar to those observed in Study 1. Patients receiving ADVAIR DISKUS 250/50 had significantly greater improvements in FEV₁ (0.48 L, 23%) compared with fluticasone propionate 250 mcg (0.25 L, 13%), salmeterol (0.05 L, 4%), and placebo (decrease of 0.11 L, decrease of 5%). Statistically significantly fewer patients receiving ADVAIR DISKUS 250/50 were withdrawn from this study for worsening asthma (4%) compared with fluticasone propionate (22%), salmeterol (38%), and placebo (62%). In addition, ADVAIR DISKUS 250/50 was superior to fluticasone propionate, salmeterol, and placebo for improvements in morning and evening PEF. Patients receiving ADVAIR DISKUS 250/50 also had clinically meaningful improvements in overall asthma-specific quality of life as described in Study 1 (difference in AQLQ score of 1.29 compared to placebo).

Study 3: Clinical Trial With ADVAIR DISKUS 500/50: This 28-week, non-US study compared ADVAIR DISKUS 500/50 with fluticasone propionate 500 mcg alone and concurrent therapy (salmeterol 50 mcg plus fluticasone propionate 500 mcg administered from

separate inhalers) twice daily in 503 patients with asthma using inhaled corticosteroids (daily doses of beclomethasone dipropionate 1,260 to 1,680 mcg; budesonide 1,500 to 2,000 mcg; flunisolide 1,500 to 2,000 mcg; or fluticasone propionate inhalation aerosol 660 to 880 mcg [750 to 1,000 mcg inhalation powder]). The primary efficacy parameter, morning PEF, was collected daily for the first 12 weeks of the study. The primary purpose of weeks 13 to 28 was to collect safety data.

 Baseline PEF measurements were similar across treatments: ADVAIR DISKUS 500/50, 359 L/min; fluticasone propionate 500 mcg, 351 L/min; and concurrent therapy, 345 L/min. As shown in Figure 2, morning PEF improved significantly with ADVAIR DISKUS 500/50 compared with fluticasone propionate 500 mcg over the 12-week treatment period. Improvements in morning PEF observed with ADVAIR DISKUS 500/50 were similar to improvements observed with concurrent therapy.

Figure 2. Mean Percent Change From Baseline in Morning Peak Expiratory Flow in Patients With Asthma Previously Treated With Inhaled Corticosteroids (Study 3)



Onset of Action and Progression of Improvement in Asthma Control: The onset of action and progression of improvement in asthma control were evaluated in the 2 placebo-controlled US trials. Following the first dose, the median time to onset of clinically significant bronchodilatation ($\geq 15\%$ improvement in FEV₁) in most patients was seen within 30 to 60 minutes. Maximum improvement in FEV₁ generally occurred within 3 hours, and clinically significant improvement was maintained for 12 hours (see Figure 3).

Following the initial dose, predose FEV₁ relative to Day 1 baseline improved markedly over the first week of treatment and continued to improve over the 12 weeks of treatment in both studies.

No diminution in the 12-hour bronchodilator effect was observed with either ADVAIR DISKUS 100/50 (Figures 3 and 4) or ADVAIR DISKUS 250/50 as assessed by FEV_1 following 12 weeks of therapy.

Figure 3. Percent Change in Serial 12-hour FEV_1 in Patients With Asthma Previously Using Either Inhaled Corticosteroids or Salmeterol (Study 1)

First Treatment Day

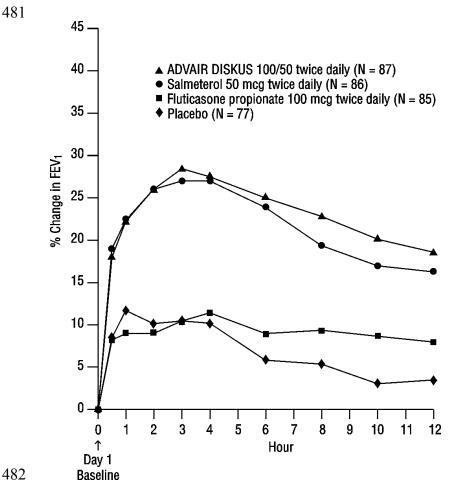
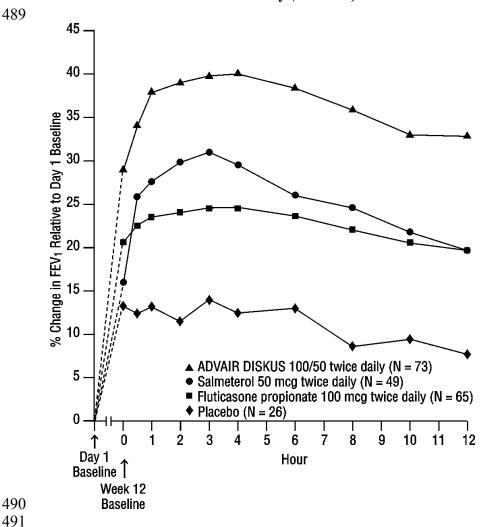


Figure 4. Percent Change in Serial 12-hour FEV₁ in Patients With Asthma Previously Using Either Inhaled Corticosteroids or Salmeterol (Study 1)

Last Treatment Day (Week 12)



Reduction in asthma symptoms, use of rescue VENTOLIN Inhalation Aerosol, and improvement in morning and evening PEF also occurred within the first day of treatment with ADVAIR DISKUS, and continued to improve over the 12 weeks of therapy in both studies.

Pediatric Patients: In a 12-week US study, ADVAIR DISKUS 100/50 twice daily was compared with fluticasone propionate inhalation powder 100 mcg twice daily in 203 children with asthma aged 4 to 11 years. At study entry, the children were symptomatic on low doses of inhaled corticosteroids (beclomethasone dipropionate 252 to 336 mcg/day; budesonide 200 to 400 mcg/day; flunisolide 1,000 mcg/day; triamcinolone acetonide 600 to 1,000 mcg/day; or fluticasone propionate 88 to 250 mcg/day). The primary objective of this study was to determine

the safety of ADVAIR DISKUS 100/50 compared with fluticasone propionate inhalation powder 100 mcg in this age-group; however, the study also included secondary efficacy measures of pulmonary function. Morning predose FEV₁ was obtained at baseline and Endpoint (last available FEV₁ result) in children aged 6 to 11 years. In patients receiving ADVAIR DISKUS 100/50, FEV₁ increased from 1.70 L at baseline (N = 79) to 1.88 L at Endpoint (N = 69) compared with an increase from 1.65 L at baseline (N = 83) to 1.77 L at Endpoint (N = 75) in patients receiving fluticasone propionate 100 mcg.

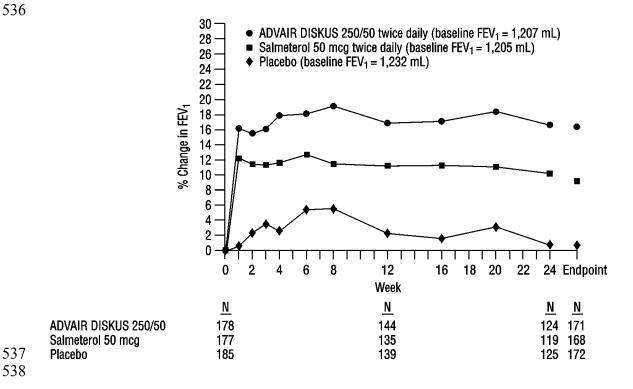
The findings of this study, along with extrapolation of efficacy data from patients 12 years of age and older, support the overall conclusion that ADVAIR DISKUS 100/50 is efficacious in the maintenance treatment of asthma in patients aged 4 to 11 years.

Chronic Obstructive Pulmonary Disease Associated With Chronic Bronchitis: In a clinical trial evaluating twice-daily treatment with ADVAIR DISKUS 250/50 in patients with COPD associated with chronic bronchitis, improvements in lung function (as defined by predose and postdose FEV₁) were significantly greater with ADVAIR DISKUS than with fluticasone propionate 250 mcg, salmeterol 50 mcg, or placebo. The study was a randomized, double-blind, parallel-group, 24-week trial. All patients had a history of cough productive of sputum that was not attributable to another disease process on most days for at least 3 months of the year for at least 2 years. Study treatments were inhalation powders given as 1 inhalation from the DISKUS device twice daily. Maintenance COPD therapies were discontinued, with the exception of theophylline.

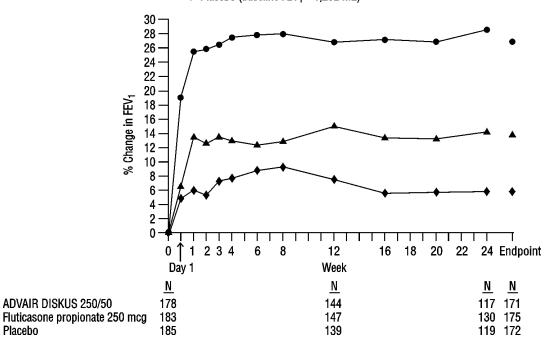
Figures 5 and 6 display predose and 2-hour postdose FEV₁ results. To account for patient withdrawals during the study, FEV₁ at Endpoint (last evaluable FEV₁) was evaluated. Patients receiving ADVAIR DISKUS 250/50 had significantly greater improvements in predose FEV₁ at Endpoint (165 mL, 17%) compared with salmeterol 50 mcg (91 mL, 9%) and placebo (1 mL, 1%), demonstrating the contribution of fluticasone propionate to the improvement in lung function with ADVAIR DISKUS (Figure 5). Patients receiving ADVAIR DISKUS 250/50 had significantly greater improvements in postdose FEV₁ at Endpoint (281 mL, 27%) compared with fluticasone propionate 250 mcg (147 mL, 14%) and placebo (58 mL, 6%), demonstrating the contribution of salmeterol to the improvement in lung function with ADVAIR DISKUS (Figure 6).

A similar degree of improvement in lung function was also observed with ADVAIR DISKUS 500/50 twice daily.

Figure 5. Predose FEV₁: Mean Percent Change From Baseline in Patients With COPD Associated With Chronic Bronchitis



- ADVAIR DISKUS 250/50 twice daily (baseline FEV₁ = 1,207 mL)
 Fluticasone propionate 250 mcg twice daily (baseline FEV₁ = 1,236 mL)
- ◆ Placebo (baseline FEV₁ = 1,232 mL)



Patients treated with ADVAIR DISKUS 250/50 or ADVAIR DISKUS 500/50 did not have a significant reduction in chronic bronchitis symptoms (as measured by the Chronic Bronchitis Symptom Questionnaire) or in COPD exacerbations compared to patients treated with placebo over the 24 weeks of therapy. The improvement in lung function with ADVAIR DISKUS 500/50 was similar to the improvement seen with ADVAIR DISKUS 250/50. Since there is evidence of more systemic exposure to fluticasone propionate from this higher dose and no documented advantage for efficacy, ADVAIR DISKUS 500/50 is not recommended for use in COPD.

The benefit of treatment of patients with COPD associated with chronic bronchitis with ADVAIR DISKUS 250/50 for periods longer than 6 months has not been evaluated.

INDICATIONS AND USAGE

Asthma: ADVAIR DISKUS is indicated for the long-term, twice-daily, maintenance treatment of asthma in patients 4 years of age and older.

ADVAIR DISKUS is NOT indicated for the relief of acute bronchospasm.

Chronic Obstructive Pulmonary Disease Associated With Chronic Bronchitis:

ADVAIR DISKUS 250/50 is indicated for the twice-daily maintenance treatment of airflow obstruction in patients with COPD associated with chronic bronchitis.

ADVAIR DISKUS 250/50 mcg twice daily is the only approved dosage for the treatment of COPD associated with chronic bronchitis. Higher doses, including ADVAIR DISKUS 500/50,

- are not recommended (see DOSAGE AND ADMINISTRATION: Chronic Obstructive
 Pulmonary Disease Associated With Chronic Bronchitis).
- The benefit of treating patients with COPD associated with chronic bronchitis with ADVAIR
- DISKUS 250/50 for periods longer than 6 months has not been evaluated. Patients who are
- treated with ADVAIR DISKUS 250/50 for COPD associated with chronic bronchitis for periods
- longer than 6 months should be reevaluated periodically to assess the continuing benefits and
- 568 potential risks of treatment.
- ADVAIR DISKUS is NOT indicated for the relief of acute bronchospasm.

CONTRAINDICATIONS

- ADVAIR DISKUS is contraindicated in the primary treatment of status asthmaticus or other acute episodes of asthma or COPD where intensive measures are required.
- Hypersensitivity to any of the ingredients of these preparations contraindicates their use (see
- 574 DESCRIPTION and ADVERSE REACTIONS: Observed During Clinical Practice: *Non-Site*
- 575 Specific).

570

571

572

576

WARNINGS

- 577 DATA FROM A LARGE PLACEBO-CONTROLLED SAFETY STUDY THAT WAS
- 578 STOPPED EARLY SUGGEST THAT SALMETEROL, A COMPONENT OF ADVAIR
- 579 DISKUS, MAY BE ASSOCIATED WITH RARE SERIOUS ASTHMA EPISODES OR
- ASTHMA-RELATED DEATHS. Data from this study further suggest that the risk might be
- greater in African American patients. The Salmeterol Multi-center Asthma Research Trial
- 582 (SMART) was a randomized, double-blind study that enrolled long-acting beta2-agonist—naive
- 583 patients with asthma to assess the safety of salmeterol (SEREVENT Inhalation Aerosol) 42 mcg
- twice daily over 28 weeks compared to placebo when added to usual asthma therapy. The
- primary endpoint was the combined number of respiratory-related deaths or respiratory-related
- 586 life-threatening experiences (intubation and mechanical ventilation). Secondary endpoints
- included combined asthma-related deaths or life-threatening experiences and asthma-related
- deaths.

591

A planned interim analysis was conducted when approximately half of the intended number of

patients had been enrolled (N = 26,355). Due to the low rate of primary events in the study, the

findings of the planned interim analysis were not conclusive. However, analyses of secondary

endpoints suggested that patients receiving salmeterol may be at increased risk for some of these

- events compared to patients receiving placebo. The analysis for the total population showed a
- relative risk of 1.40 (95% CI 0.91, 2.14) for the primary endpoint in the salmeterol group relative
- to the placebo group (50 out of 13,176 vs. 36 out of 13,179, respectively). In the total population,
- a higher number of asthma-related deaths (13 vs. 3, RR 4.37, 95% CI 1.25, 15.34) and combined
- asthma-related deaths or life-threatening experiences (37 vs. 22, RR 1.71, 95% CI 1.01, 2.89)
- occurred in patients treated with salmeterol than those treated with placebo. The analysis of the
- African American subgroup showed a relative risk of 4.10 (95% CI 1.54, 10.90) for the primary
- endpoint in patients treated with salmeterol relative to those treated with placebo (20 out of 2,366

vs. 5 out of 2,319, respectively). In African Americans, a higher number of asthma-related deaths

602 (7 vs. 1, RR 7.26, 95% CI 0.89, 58.94) and combined asthma-related deaths or life-threatening

experiences (19 vs. 4, RR 4.92, 95% CI 1.68, 14.45) occurred in patients treated with salmeterol

604 than those treated with placebo. Analysis of the Caucasian population showed a relative risk of

1.05 (95% CI 0.62, 1.76) for the primary endpoint for those treated with salmeterol relative to

606 those treated with placebo (29 out of 9,281 vs. 28 out of 9,361, respectively). In Caucasians, a

higher number of asthma-related deaths (6 vs. 1, RR 5.82, 95% CI 0.70, 48.37) occurred in

patients treated with salmeterol than in patients treated with placebo. In Caucasians, the relative

609 risk was 1.08 (17 vs. 16, 95% CI 0.55, 2.14) for combined asthma- related deaths or

610 life-threatening experiences in patients treated with salmeterol relative to placebo. The numbers

of patients from other ethnic groups were too small to draw any conclusions in these populations.

Even though SMART did not reach predetermined stopping criteria for the total population, the

study was stopped due to the findings in African American patients and difficulties in

enrollment. The data from the SMART study are not adequate to determine whether concurrent

use of inhaled corticosteroids, such as fluticasone propionate, a component of ADVAIR

DISKUS, provides protection from this risk. Therefore, it is not known whether the findings seen

with SEREVENT Inhalation Aerosol would apply to ADVAIR DISKUS. Given the similar basic

mechanisms of action of beta₂-agonists, it is possible that the findings seen in the SMART study

may be consistent with a class effect.

Findings similar to the SMART study findings were reported in a prior 16-week clinical study performed in the United Kingdom, the Salmeterol Nationwide Surveillance (SNS) study. In the SNS study, the incidence of asthma-related death was numerically, though not statistically, greater in patients with asthma treated with salmeterol (42 mcg twice daily) versus albuterol (180 mcg 4 times daily) added to usual asthma therapy.

1. ADVAIR DISKUS SHOULD NOT BE USED FOR TRANSFERRING PATIENTS

626 FROM SYSTEMIC CORTICOSTEROID THERAPY. Particular care is needed for patients

who have been transferred from systemically active corticosteroids to inhaled corticosteroids

because deaths due to adrenal insufficiency have occurred in patients with asthma during and

after transfer from systemic corticosteroids to less systemically available inhaled corticosteroids.

After withdrawal from systemic corticosteroids, a number of months are required for recovery of

HPA function.

these emergencies.

617

618

620

621

622

623

624

625

629

632

633

634

635

636

637

638

639

640

Patients who have been previously maintained on 20 mg or more per day of prednisone (or its equivalent) may be most susceptible, particularly when their systemic corticosteroids have been almost completely withdrawn. During this period of HPA suppression, patients may exhibit signs and symptoms of adrenal insufficiency when exposed to trauma, surgery, or infection (particularly gastroenteritis) or other conditions associated with severe electrolyte loss. Although inhaled corticosteroids may provide control of asthma symptoms during these episodes, in recommended doses they supply less than normal physiological amounts of glucocorticoid systemically and do NOT provide the mineralocorticoid activity that is necessary for coping with

641 During periods of stress or a severe asthma attack, patients who have been withdrawn from 642 systemic corticosteroids should be instructed to resume oral corticosteroids (in large doses) 643 immediately and to contact their physicians for further instruction. These patients should also be 644 instructed to carry a warning card indicating that they may need supplementary systemic 645 corticosteroids during periods of stress or a severe asthma attack. 646 2. ADVAIR DISKUS SHOULD NOT BE INITIATED IN PATIENTS DURING RAPIDLY 647 DETERIORATING OR POTENTIALLY LIFE-THREATENING EPISODES OF 648 ASTHMA. Serious acute respiratory events, including fatalities, have been reported both in 649 the United States and worldwide when salmeterol, a component of ADVAIR DISKUS, has 650 been initiated in patients with significantly worsening or acutely deteriorating asthma. In 651 most cases, these have occurred in patients with severe asthma (e.g., patients with a history of 652 corticosteroid dependence, low pulmonary function, intubation, mechanical ventilation, frequent 653 hospitalizations, or previous life-threatening acute asthma exacerbations) and/or in some patients 654 in whom asthma has been acutely deteriorating (e.g., unresponsive to usual medications; 655 increasing need for inhaled, short-acting beta₂-agonists; increasing need for systemic 656 corticosteroids; significant increase in symptoms; recent emergency room visits; sudden or 657 progressive deterioration in pulmonary function). However, they have occurred in a few patients 658 with less severe asthma as well. It was not possible from these reports to determine whether 659 salmeterol contributed to these events or simply failed to relieve the deteriorating asthma. 660 3. **Drug Interaction With Ritonavir:** A drug interaction study in healthy subjects has shown that ritonavir (a highly potent cytochrome P450 3A4 inhibitor) can significantly increase plasma 661 662 fluticasone propionate exposure, resulting in significantly reduced serum cortisol concentrations (see CLINICAL PHARMACOLOGY: Pharmacokinetics: Fluticasone Propionate: Drug 663 Interactions and PRECAUTIONS: Drug Interactions: Inhibitors of Cytochrome P450). During 664 665 postmarketing use, there have been reports of clinically significant drug interactions in patients 666 receiving fluticasone propionate and ritonavir, resulting in systemic corticosteroid effects 667 including Cushing syndrome and adrenal suppression. Therefore, coadministration of fluticasone 668 propionate and ritonavir is not recommended unless the potential benefit to the patient 669 outweighs the risk of systemic corticosteroid side effects. 670 4. Do Not Use ADVAIR DISKUS to Treat Acute Symptoms: An inhaled, short-acting 671

4. <u>Do Not Use ADVAIR DISKUS to Treat Acute Symptoms:</u> An inhaled, short-acting beta₂-agonist, not ADVAIR DISKUS, should be used to relieve acute symptoms of shortness of breath. When prescribing ADVAIR DISKUS, the physician must also provide the patient with an inhaled, short-acting beta₂-agonist (e.g., albuterol) for treatment of shortness of breath that occurs acutely, despite regular twice-daily (morning and evening) use of ADVAIR DISKUS.

672

673

674

675

676

677

678

679

When beginning treatment with ADVAIR DISKUS, patients who have been taking oral or inhaled, short-acting beta₂-agonists on a regular basis (e.g., 4 times a day) should be instructed to discontinue the regular use of these drugs. For patients taking ADVAIR DISKUS, inhaled, short-acting beta₂-agonists should only be used for symptomatic relief of acute symptoms of shortness of breath (see PRECAUTIONS: Information for Patients).

- 5. Watch for Increasing Use of Inhaled, Short-Acting Beta₂-Agonists, Which Is a Marker of
- 681 <u>Deteriorating Asthma:</u> Asthma may deteriorate acutely over a period of hours or chronically over
- several days or longer. If the patient's inhaled, short-acting beta₂-agonist becomes less effective,
- the patient needs more inhalations than usual, or the patient develops a significant decrease in
- lung function, this may be a marker of destabilization of the disease. In this setting, the patient
- requires immediate reevaluation with reassessment of the treatment regimen, giving special
- consideration to the possible need for replacing the current strength of ADVAIR DISKUS with a
- higher strength, adding additional inhaled corticosteroid, or initiating systemic corticosteroids.
- Patients should not use more than 1 inhalation twice daily (morning and evening) of ADVAIR
- 689 DISKUS.
- 690 6. Do Not Use an Inhaled, Long-Acting Beta₂-Agonist in Conjunction With ADVAIR DISKUS:
- Patients who are receiving ADVAIR DISKUS twice daily should not use additional salmeterol
- or other inhaled, long-acting beta₂-agonists (e.g., formoterol) for prevention of exercise-induced
- bronchospasm (EIB) or the maintenance treatment of asthma or the maintenance treatment of
- bronchospasm associated with COPD. Additional benefit would not be gained from using
- supplemental salmeterol or formoterol for prevention of EIB since ADVAIR DISKUS already
- 696 contains an inhaled, long-acting beta₂-agonist.
- 7. Do Not Exceed Recommended Dosage: ADVAIR DISKUS should not be used more often or
- at higher doses than recommended. Fatalities have been reported in association with excessive
- use of inhaled sympathomimetic drugs. Large doses of inhaled or oral salmeterol (12 to 20 times
- the recommended dose) have been associated with clinically significant prolongation of the QTc
- interval, which has the potential for producing ventricular arrhythmias.
- 8. <u>Paradoxical Bronchospasm:</u> As with other inhaled asthma and COPD medications, ADVAIR
- 703 DISKUS can produce paradoxical bronchospasm, which may be life threatening. If paradoxical
- bronchospasm occurs following dosing with ADVAIR DISKUS, it should be treated
- immediately with an inhaled, short-acting bronchodilator, ADVAIR DISKUS should be
- discontinued immediately, and alternative therapy should be instituted.
- 9. Immediate Hypersensitivity Reactions: Immediate hypersensitivity reactions may occur after
- administration of ADVAIR DISKUS, as demonstrated by cases of urticaria, angioedema, rash,
- and bronchospasm.
- 710 10. <u>Upper Airway Symptoms:</u> Symptoms of laryngeal spasm, irritation, or swelling, such as
- stridor and choking, have been reported in patients receiving fluticasone propionate and
- salmeterol, components of ADVAIR DISKUS.
- 713 11. Cardiovascular Disorders: ADVAIR DISKUS, like all products containing sympathomimetic
- amines, should be used with caution in patients with cardiovascular disorders, especially
- coronary insufficiency, cardiac arrhythmias, and hypertension. Salmeterol, a component of
- ADVAIR DISKUS, can produce a clinically significant cardiovascular effect in some patients as
- measured by pulse rate, blood pressure, and/or symptoms. Although such effects are uncommon
- after administration of salmeterol at recommended doses, if they occur, the drug may need to be
- discontinued. In addition, beta-agonists have been reported to produce ECG changes, such as

- 720 flattening of the T wave, prolongation of the QTc interval, and ST segment depression. The
- 721 clinical significance of these findings is unknown.
- 722 12. Discontinuation of Systemic Corticosteroids: Transfer of patients from systemic
- 723 corticosteroid therapy to ADVAIR DISKUS may unmask conditions previously suppressed by
- 724 the systemic corticosteroid therapy, e.g., rhinitis, conjunctivitis, eczema, arthritis, and
- 725 eosinophilic conditions.
- 726 13. Immunosuppression: Persons who are using drugs that suppress the immune system are more
- 727 susceptible to infections than healthy individuals. Chickenpox and measles, for example, can
- 728 have a more serious or even fatal course in susceptible children or adults using corticosteroids.
- 729 In such children or adults who have not had these diseases or been properly immunized,
- 730 particular care should be taken to avoid exposure. How the dose, route, and duration of
- 731 corticosteroid administration affect the risk of developing a disseminated infection is not known.
- 732 The contribution of the underlying disease and/or prior corticosteroid treatment to the risk is also
- 733 not known. If exposed to chickenpox, prophylaxis with varicella zoster immune globulin (VZIG)
- 734 may be indicated. If exposed to measles, prophylaxis with pooled intramuscular
- 735 immunoglobulin (IG) may be indicated. (See the respective package inserts for complete VZIG
- 736 and IG prescribing information.) If chickenpox develops, treatment with antiviral agents may be
- 737 considered.

PRECAUTIONS

- 739 **General:** Cardiovascular Effects: Cardiovascular and central nervous system effects seen
- 740 with all sympathomimetic drugs (e.g., increased blood pressure, heart rate, excitement) can
- 741 occur after use of salmeterol, a component of ADVAIR DISKUS, and may require
- 742 discontinuation of ADVAIR DISKUS. ADVAIR DISKUS, like all medications containing
- 743 sympathomimetic amines, should be used with caution in patients with cardiovascular disorders,
- 744 especially coronary insufficiency, cardiac arrhythmias, and hypertension; in patients with
- 745 convulsive disorders or thyrotoxicosis; and in patients who are unusually responsive to
- 746 sympathomimetic amines.

747 As has been described with other beta-adrenergic agonist bronchodilators, clinically

748 significant changes in electrocardiograms (ECGs) have been seen infrequently in individual

749 patients in controlled clinical studies with ADVAIR DISKUS and salmeterol. Clinically 750

significant changes in systolic and/or diastolic blood pressure and pulse rate have been seen

751 infrequently in individual patients in controlled clinical studies with salmeterol, a component of

752 ADVAIR DISKUS.

753 **Metabolic and Other Effects:** Long-term use of orally inhaled corticosteroids may affect

754 normal bone metabolism, resulting in a loss of bone mineral density (BMD). A 2-year study of

- 755 160 patients (females 18 to 40 and males 18 to 50 years of age) with asthma receiving
- 756 chlorofluorocarbon-propelled fluticasone propionate inhalation aerosol 88 or 440 mcg twice
- 757 daily demonstrated no statistically significant changes in BMD at any time point (24, 52, 76, and
- 758 104 weeks of double-blind treatment) as assessed by dual-energy x-ray absorptiometry at lumbar

region L1 through L4. Long-term treatment effects of fluticasone propionate on BMD in the COPD population have not been studied.

In patients with major risk factors for decreased bone mineral content, such as tobacco use, advanced age, sedentary lifestyle, poor nutrition, family history of osteoporosis, or chronic use of drugs that can reduce bone mass (e.g., anticonvulsants and corticosteroids), ADVAIR DISKUS may pose an additional risk. Since patients with COPD often have multiple risk factors for reduced BMD, assessment of BMD is recommended, including prior to instituting ADVAIR DISKUS 250/50 and periodically thereafter. If significant reductions in BMD are seen and ADVAIR DISKUS 250/50 is still considered medically important for that patient's COPD therapy, use of medication to treat or prevent osteoporosis should be strongly considered. ADVAIR DISKUS 250/50 mcg twice daily is the only approved dosage for the treatment of COPD associated with chronic bronchitis, and higher doses, including ADVAIR DISKUS 500/50, are not recommended.

Glaucoma, increased intraocular pressure, and cataracts have been reported in patients with asthma and COPD following the long-term administration of inhaled corticosteroids, including fluticasone propionate, a component of ADVAIR DISKUS; therefore, regular eye examinations should be considered.

Lower respiratory tract infections, including pneumonia, have been reported following the inhaled administration of corticosteroids, including fluticasone propionate and ADVAIR DISKUS.

Doses of the related beta₂-adrenoceptor agonist albuterol, when administered intravenously, have been reported to aggravate preexisting diabetes mellitus and ketoacidosis. Beta-adrenergic agonist medications may produce significant hypokalemia in some patients, possibly through intracellular shunting, which has the potential to produce adverse cardiovascular effects. The decrease in serum potassium is usually transient, not requiring supplementation.

Clinically significant changes in blood glucose and/or serum potassium were seen infrequently during clinical studies with ADVAIR DISKUS at recommended doses.

During withdrawal from oral corticosteroids, some patients may experience symptoms of systemically active corticosteroid withdrawal, e.g., joint and/or muscular pain, lassitude, and depression, despite maintenance or even improvement of respiratory function.

Fluticasone propionate, a component of ADVAIR DISKUS, will often help control asthma symptoms with less suppression of HPA function than therapeutically equivalent oral doses of prednisone. Since fluticasone propionate is absorbed into the circulation and can be systemically active at higher doses, the beneficial effects of ADVAIR DISKUS in minimizing HPA dysfunction may be expected only when recommended dosages are not exceeded and individual patients are titrated to the lowest effective dose. A relationship between plasma levels of fluticasone propionate and inhibitory effects on stimulated cortisol production has been shown after 4 weeks of treatment with fluticasone propionate inhalation aerosol. Since individual sensitivity to effects on cortisol production exists, physicians should consider this information when prescribing ADVAIR DISKUS.

Because of the possibility of systemic absorption of inhaled corticosteroids, patients treated with ADVAIR DISKUS should be observed carefully for any evidence of systemic corticosteroid effects. Particular care should be taken in observing patients postoperatively or during periods of stress for evidence of inadequate adrenal response.

It is possible that systemic corticosteroid effects such as hypercorticism and adrenal suppression (including adrenal crisis) may appear in a small number of patients, particularly when fluticasone propionate is administered at higher than recommended doses over prolonged periods of time. If such effects occur, the dosage of ADVAIR DISKUS should be reduced slowly, consistent with accepted procedures for reducing systemic corticosteroids and for management of asthma symptoms.

A reduction of growth velocity in children and adolescents may occur as a result of poorly controlled asthma or from the therapeutic use of corticosteroids, including inhaled corticosteroids. The effects of long-term treatment of children and adolescents with inhaled corticosteroids, including fluticasone propionate, on final adult height are not known.

A 52-week, placebo-controlled study to assess the potential growth effects of fluticasone propionate inhalation powder (FLOVENT® ROTADISK®) at 50 and 100 mcg twice daily was conducted in the US in 325 prepubescent children (244 males and 81 females) aged 4 to 11 years. The mean growth velocities at 52 weeks observed in the intent-to-treat population were 6.32 cm/year in the placebo group (N = 76), 6.07 cm/year in the 50-mcg group (N = 98), and 5.66 cm/year in the 100-mcg group (N = 89). An imbalance in the proportion of children entering puberty between groups and a higher dropout rate in the placebo group due to poorly controlled asthma may be confounding factors in interpreting these data. A separate subset analysis of children who remained prepubertal during the study revealed growth rates at 52 weeks of 6.10 cm/year in the placebo group (n = 57), 5.91 cm/year in the 50-mcg group (n = 74), and 5.67 cm/year in the 100-mcg group (n = 79). In children 8.5 years of age, the mean age of children in this study, the range for expected growth velocity is: boys – $3^{\rm rd}$ percentile = 3.8 cm/year, $50^{\rm th}$ percentile = 5.4 cm/year, and $97^{\rm th}$ percentile = 7.0 cm/year; girls – $3^{\rm rd}$ percentile = 4.2 cm/year, $50^{\rm th}$ percentile = 5.7 cm/year, and $97^{\rm th}$ percentile = 7.3 cm/year.

The clinical significance of these growth data is not certain. Physicians should closely follow the growth of children and adolescents taking corticosteroids by any route, and weigh the benefits of corticosteroid therapy against the possibility of growth suppression if growth appears slowed. Patients should be maintained on the lowest dose of inhaled corticosteroid that effectively controls their asthma.

The long-term effects of ADVAIR DISKUS in human subjects are not fully known. In particular, the effects resulting from chronic use of fluticasone propionate on developmental or immunologic processes in the mouth, pharynx, trachea, and lung are unknown. Some patients have received inhaled fluticasone propionate on a continuous basis for periods of 3 years or longer. In clinical studies in patients with asthma treated for 2 years with inhaled fluticasone propionate, no apparent differences in the type or severity of adverse reactions were observed after long- versus short-term treatment.

In clinical studies with ADVAIR DISKUS, the development of localized infections of the pharynx with *Candida albicans* has occurred. When such an infection develops, it should be treated with appropriate local or systemic (i.e., oral antifungal) therapy while remaining on treatment with ADVAIR DISKUS, but at times therapy with ADVAIR DISKUS may need to be interrupted.

Inhaled corticosteroids should be used with caution, if at all, in patients with active or quiescent tuberculosis infections of the respiratory tract; untreated systemic fungal, bacterial, viral, or parasitic infections; or ocular herpes simplex.

Eosinophilic Conditions: In rare cases, patients on inhaled fluticasone propionate, a component of ADVAIR DISKUS, may present with systemic eosinophilic conditions, with some patients presenting with clinical features of vasculitis consistent with Churg-Strauss syndrome, a condition that is often treated with systemic corticosteroid therapy. These events usually, but not always, have been associated with the reduction and/or withdrawal of oral corticosteroid therapy following the introduction of fluticasone propionate. Cases of serious eosinophilic conditions have also been reported with other inhaled corticosteroids in this clinical setting. Physicians should be alert to eosinophilia, vasculitic rash, worsening pulmonary symptoms, cardiac complications, and/or neuropathy presenting in their patients. A causal relationship between fluticasone propionate and these underlying conditions has not been established (see ADVERSE REACTIONS: Observed During Clinical Practice: *Eosinophilic Conditions*).

Chronic Obstructive Pulmonary Disease: ADVAIR DISKUS 250/50 twice daily is the only dosage recommended for the treatment of airflow obstruction in patients with COPD associated with chronic bronchitis. Higher doses, including ADVAIR DISKUS 500/50, are not recommended, as no additional improvement in lung function (defined by predose and postdose FEV₁) was observed in clinical trials and higher doses of corticosteroids increase the risk of systemic effects.

The benefit of treatment of patients with COPD associated with chronic bronchitis with ADVAIR DISKUS 250/50 for periods longer than 6 months has not been evaluated. Patients who are treated with ADVAIR DISKUS 250/50 for COPD associated with chronic bronchitis for periods longer than 6 months should be reevaluated periodically to assess the continuing benefits and potential risks of treatment.

Information for Patients: Patients being treated with ADVAIR DISKUS should receive the following information and instructions. This information is intended to aid them in the safe and effective use of this medication. It is not a disclosure of all possible adverse or intended effects.

It is important that patients understand how to use the DISKUS inhalation device appropriately and how it should be used in relation to other asthma or COPD medications they are taking. Patients should be given the following information:

1. Patients should use ADVAIR DISKUS at regular intervals as directed. Results of clinical trials indicate significant improvement may occur within the first 30 minutes of taking the first dose; however, the full benefit may not be achieved until treatment has been administered for 1 week or longer. The patient should not use more than the prescribed

- dosage but should contact the physician if symptoms do not improve or if the condition worsens.
- 2. Most patients are able to taste or feel a dose delivered from ADVAIR DISKUS. However, whether or not patients are able to sense delivery of a dose, you should instruct them not to exceed the recommended dose of 1 inhalation each morning and evening, approximately 12 hours apart. You should instruct them to contact you or the pharmacist if they have questions.
- 3. The bronchodilation from a single dose of ADVAIR DISKUS may last up to 12 hours or longer. The recommended dosage (1 inhalation twice daily, morning and evening) should not be exceeded. Patients who are receiving ADVAIR DISKUS twice daily should not use salmeterol or other inhaled, long-acting beta₂-agonists (e.g., formoterol) for prevention of EIB or maintenance treatment of asthma or the maintenance treatment of bronchospasm in COPD.
 - 4. ADVAIR DISKUS is not meant to relieve acute asthma symptoms and extra doses should not be used for that purpose. Acute symptoms should be treated with an inhaled, short-acting beta₂-agonist such as albuterol (the physician should provide the patient with such medication and instruct the patient in how it should be used). ADVAIR DISKUS is not meant to relieve acute asthma symptoms or exacerbations of COPD.
 - 5. Patients should not stop therapy with ADVAIR DISKUS without physician/provider guidance since symptoms may recur after discontinuation.
 - 6. The physician should be notified immediately if any of the following situations occur, which may be a sign of seriously worsening asthma:
 - decreasing effectiveness of inhaled, short-acting beta₂-agonists;
 - need for more inhalations than usual of inhaled, short-acting beta2-agonists;
 - significant decrease in lung function as outlined by the physician.
- Patients should be cautioned regarding common adverse effects associated with
 beta₂-agonists, such as palpitations, chest pain, rapid heart rate, tremor, or nervousness.
 - 8. Patients who are at an increased risk for decreased BMD should be advised that the use of corticosteroids may pose an additional risk and should be told to monitor and, where appropriate, seek treatment for this condition.
- 908
 9. Long-term use of inhaled corticosteroids, including fluticasone propionate, a component of
 909
 ADVAIR DISKUS, may increase the risk of some eye problems (cataracts or glaucoma).
 910
 Regular eye examinations should be considered.
- 911 10. When patients are prescribed ADVAIR DISKUS, other medications for asthma and COPD should be used only as directed by their physicians.
- 913 11. ADVAIR DISKUS should not be used with a spacer device.
- 914 12. Patients who are pregnant or nursing should contact their physicians about the use of ADVAIR DISKUS.
- 916 13. Effective and safe use of ADVAIR DISKUS includes an understanding of the way that it should be used:
- Never exhale into the DISKUS.

892

893

894

895

896

897

898

899

900

901

902

905

906

- Never attempt to take the DISKUS apart.
- Always activate and use the DISKUS in a level, horizontal position.
- After inhalation, rinse the mouth with water without swallowing.
- Never wash the mouthpiece or any part of the DISKUS. KEEP IT DRY.
- Always keep the DISKUS in a dry place.

- Discard **1 month** after removal from the moisture-protective foil overwrap pouch or after all blisters have been used (when the dose indicator reads "0"), whichever comes first.
- 14. Patients should be warned to avoid exposure to chickenpox or measles and, if they are exposed, to consult their physicians without delay.
- 15. For the proper use of ADVAIR DISKUS and to attain maximum improvement, the patient should read and carefully follow the Patient's Instructions for Use accompanying the product.
- **Drug Interactions:** ADVAIR DISKUS has been used concomitantly with other drugs, including short-acting beta₂-agonists, methylxanthines, and intranasal corticosteroids, commonly used in patients with asthma or COPD, without adverse drug reactions. No formal drug interaction studies have been performed with ADVAIR DISKUS.
- **Short-Acting Beta₂-Agonists:** In clinical trials with patients with asthma, the mean daily need for albuterol by 166 adult and adolescent patients 12 years of age and older using ADVAIR DISKUS was approximately 1.3 inhalations/day, and ranged from 0 to 9 inhalations/day. Five percent (5%) of patients using ADVAIR DISKUS in these trials averaged 6 or more inhalations per day over the course of the 12-week trials. No increase in frequency of cardiovascular adverse reactions was observed among patients who averaged 6 or more inhalations per day.
- In a COPD clinical trial, the mean daily need for albuterol for patients using ADVAIR DISKUS 250/50 was 4.1 inhalations/day. Twenty-six percent (26%) of patients using ADVAIR DISKUS 250/50 averaged 6 or more inhalations per day over the course of the 24-week trial. No increase in frequency of cardiovascular adverse reactions was observed among patients who averaged 6 or more inhalations of albuterol per day.

Methylxanthines: The concurrent use of intravenously or orally administered methylxanthines (e.g., aminophylline, theophylline) by adult and adolescent patients 12 years of age and older receiving ADVAIR DISKUS has not been completely evaluated. In clinical trials with patients with asthma, 39 patients receiving ADVAIR DISKUS 100/50, 250/50, or 500/50 twice daily concurrently with a theophylline product had adverse event rates similar to those in 304 patients receiving ADVAIR DISKUS without theophylline. Similar results were observed in patients receiving salmeterol 50 mcg plus fluticasone propionate 500 mcg twice daily concurrently with a theophylline product (N = 39) or without theophylline (N = 132).

In a COPD clinical trial, 17 patients receiving ADVAIR DISKUS 250/50 twice daily concurrently with a theophylline product had adverse event rates similar to those in 161 patients receiving ADVAIR DISKUS without theophylline. Based on the available data, the concomitant administration of methylxanthines with ADVAIR DISKUS did not alter the observed adverse event profile.

Fluticasone Propionate Nasal Spray: In adult and adolescent patients 12 years of age and older taking ADVAIR DISKUS in clinical trials, no difference in the profile of adverse events or HPA axis effects was noted between patients taking FLONASE[®] (fluticasone propionate) Nasal Spray, 50 mcg concurrently (N = 46) and those who were not (N = 130).

Monoamine Oxidase Inhibitors and Tricyclic Antidepressants: ADVAIR DISKUS should be administered with extreme caution to patients being treated with monoamine oxidase inhibitors or tricyclic antidepressants, or within 2 weeks of discontinuation of such agents, because the action of salmeterol, a component of ADVAIR DISKUS, on the vascular system may be potentiated by these agents.

Beta-Adrenergic Receptor Blocking Agents: Beta-blockers not only block the pulmonary effect of beta-agonists, such as salmeterol, a component of ADVAIR DISKUS, but may produce severe bronchospasm in patients with asthma. Therefore, patients with asthma should not normally be treated with beta-blockers. However, under certain circumstances, there may be no acceptable alternatives to the use of beta-adrenergic blocking agents in patients with asthma. In this setting, cardioselective beta-blockers could be considered, although they should be administered with caution.

Diuretics: The ECG changes and/or hypokalemia that may result from the administration of nonpotassium-sparing diuretics (such as loop or thiazide diuretics) can be acutely worsened by beta-agonists, especially when the recommended dose of the beta-agonist is exceeded. Although the clinical significance of these effects is not known, caution is advised in the coadministration of beta-agonists with nonpotassium-sparing diuretics.

Inhibitors of Cytochrome P450: Fluticasone propionate is a substrate of cytochrome P450 3A4. A drug interaction study with fluticasone propionate aqueous nasal spray in healthy subjects has shown that ritonavir (a highly potent cytochrome P450 3A4 inhibitor) can significantly increase plasma fluticasone propionate exposure, resulting in significantly reduced serum cortisol concentrations (see CLINICAL PHARMACOLOGY: Pharmacokinetics: Fluticasone Propionate: Drug Interactions). During postmarketing use, there have been reports of clinically significant drug interactions in patients receiving fluticasone propionate and ritonavir, resulting in systemic corticosteroid effects including Cushing syndrome and adrenal suppression. Therefore, coadministration of fluticasone propionate and ritonavir is not recommended unless the potential benefit to the patient outweighs the risk of systemic corticosteroid side effects.

In a placebo-controlled, crossover study in 8 healthy adult volunteers, coadministration of a single dose of orally inhaled fluticasone propionate (1,000 mcg) with multiple doses of ketoconazole (200 mg) to steady state resulted in increased plasma fluticasone propionate exposure, a reduction in plasma cortisol AUC, and no effect on urinary excretion of cortisol. Caution should be exercised when ADVAIR DISKUS is coadministered with ketoconazole and other known potent cytochrome P450 3A4 inhibitors.

997 Carcinogenesis, Mutagenesis, Impairment of Fertility: *Fluticasone Propionate:*

Fluticasone propionate demonstrated no tumorigenic potential in mice at oral doses up to

1,000 mcg/kg (approximately 4 and 10 times, respectively, the maximum recommended daily inhalation dose in adults and children on a mcg/m² basis) for 78 weeks or in rats at inhalation doses up to 57 mcg/kg (less than and approximately equivalent to, respectively, the maximum recommended daily inhalation dose in adults and children on a mcg/m² basis) for 104 weeks.

 Fluticasone propionate did not induce gene mutation in prokaryotic or eukaryotic cells in vitro. No significant clastogenic effect was seen in cultured human peripheral lymphocytes in vitro or in the mouse micronucleus test.

No evidence of impairment of fertility was observed in reproductive studies conducted in male and female rats at subcutaneous doses up to 50 mcg/kg (less than the maximum recommended daily inhalation dose in adults on a mcg/m² basis). Prostate weight was significantly reduced at a subcutaneous dose of 50 mcg/kg.

Salmeterol: In an 18-month carcinogenicity study in CD-mice, salmeterol at oral doses of 1.4 mg/kg and above (approximately 20 times the maximum recommended daily inhalation dose in adults and children based on comparison of the plasma area under the curves [AUCs]) caused a dose-related increase in the incidence of smooth muscle hyperplasia, cystic glandular hyperplasia, leiomyomas of the uterus, and cysts in the ovaries. The incidence of leiomyosarcomas was not statistically significant. No tumors were seen at 0.2 mg/kg (approximately 3 times the maximum recommended daily inhalation doses in adults and children based on comparison of the AUCs).

In a 24-month oral and inhalation carcinogenicity study in Sprague Dawley rats, salmeterol caused a dose-related increase in the incidence of mesovarian leiomyomas and ovarian cysts at doses of 0.68 mg/kg and above (approximately 55 and 25 times, respectively, the maximum recommended daily inhalation dose in adults and children on a mg/m² basis). No tumors were seen at 0.21 mg/kg (approximately 15 and 8 times, respectively, the maximum recommended daily inhalation dose in adults and children on a mg/m² basis). These findings in rodents are similar to those reported previously for other beta-adrenergic agonist drugs. The relevance of these findings to human use is unknown.

Salmeterol produced no detectable or reproducible increases in microbial and mammalian gene mutation in vitro. No clastogenic activity occurred in vitro in human lymphocytes or in vivo in a rat micronucleus test. No effects on fertility were identified in male and female rats treated with salmeterol at oral doses up to 2 mg/kg (approximately 160 times the maximum recommended daily inhalation dose in adults on a mg/m² basis).

Pregnancy: *Teratogenic Effects: ADVAIR DISKUS:* Pregnancy Category C. From the reproduction toxicity studies in mice and rats, no evidence of enhanced toxicity was seen using combinations of fluticasone propionate and salmeterol compared to toxicity data from the components administered separately. In mice combining 150 mcg/kg subcutaneously of fluticasone propionate (less than the maximum recommended daily inhalation dose in adults on a mcg/m² basis) with 10 mg/kg orally of salmeterol (approximately 410 times the maximum recommended daily inhalation dose in adults on a mg/m² basis) was teratogenic. Cleft palate, fetal death, increased implantation loss and delayed ossification were seen. These observations

are characteristic of glucocorticoids. No developmental toxicity was observed at combination doses up to 40 mcg/kg subcutaneously of fluticasone propionate (less than the maximum recommended daily inhalation dose in adults on a mcg/m² basis) and up to 1.4 mg/kg orally of salmeterol (approximately 55 times the maximum recommended daily inhalation dose in adults on a mg/m² basis). In rats, no teratogenicity was observed at combination doses up to 30 mcg/kg subcutaneously of fluticasone propionate (less than the maximum recommended daily inhalation dose in adults on a mcg/m² basis) and up to 1 mg/kg of salmeterol (approximately 80 times the maximum recommended daily inhalation dose in adults on a mg/m² basis). Combining 100 mcg/kg subcutaneously of fluticasone propionate (equivalent to the maximum recommended daily inhalation dose in adults on a mcg/m² basis) with 10 mg/kg orally of salmeterol (approximately 810 times the maximum recommended daily inhalation dose in adults on a mg/m² basis) produced maternal toxicity, decreased placental weight, decreased fetal weight, umbilical hernia, delayed ossification, and changes in the occipital bone. There are no adequate and well-controlled studies with ADVAIR DISKUS in pregnant women. ADVAIR DISKUS should be used during pregnancy only if the potential benefit justifies the potential risk to the fetus.

Fluticasone Propionate: Pregnancy Category C. Subcutaneous studies in the mouse and rat at 45 and 100 mcg/kg (less than or equivalent to the maximum recommended daily inhalation dose in adults on a mcg/m² basis), respectively, revealed fetal toxicity characteristic of potent corticosteroid compounds, including embryonic growth retardation, omphalocele, cleft palate, and retarded cranial ossification.

In the rabbit, fetal weight reduction and cleft palate were observed at a subcutaneous dose of 4 mcg/kg (less than the maximum recommended daily inhalation dose in adults on a mcg/m² basis). However, no teratogenic effects were reported at oral doses up to 300 mcg/kg (approximately 5 times the maximum recommended daily inhalation dose in adults on a mcg/m² basis) of fluticasone propionate. No fluticasone propionate was detected in the plasma in this study, consistent with the established low bioavailability following oral administration (see CLINICAL PHARMACOLOGY).

Fluticasone propionate crossed the placenta following administration of a subcutaneous dose of 100 mcg/kg to mice (less than the maximum recommended daily inhalation dose in adults on a mcg/m² basis), administration of a subcutaneous or an oral dose of 100 mcg/kg to rats (approximately equivalent to the maximum recommended daily inhalation dose in adults on a mcg/m² basis), and administration of an oral dose of 300 mcg/kg to rabbits (approximately 5 times the maximum recommended daily inhalation dose in adults on a mcg/m² basis).

There are no adequate and well-controlled studies in pregnant women. Fluticasone propionate should be used during pregnancy only if the potential benefit justifies the potential risk to the fetus.

Experience with oral corticosteroids since their introduction in pharmacologic, as opposed to physiologic, doses suggests that rodents are more prone to teratogenic effects from corticosteroids than humans. In addition, because there is a natural increase in corticosteroid

production during pregnancy, most women will require a lower exogenous corticosteroid dose and many will not need corticosteroid treatment during pregnancy.

Salmeterol: Pregnancy Category C. No teratogenic effects occurred in rats at oral doses up to 2 mg/kg (approximately 160 times the maximum recommended daily inhalation dose in adults on a mg/m² basis). In pregnant Dutch rabbits administered oral doses of 1 mg/kg and above (approximately 50 times the maximum recommended daily inhalation dose in adults based on comparison of the AUCs), salmeterol exhibited fetal toxic effects characteristically resulting from beta-adrenoceptor stimulation. These included precocious eyelid openings, cleft palate, sternebral fusion, limb and paw flexures, and delayed ossification of the frontal cranial bones. No significant effects occurred at an oral dose of 0.6 mg/kg (approximately 20 times the maximum recommended daily inhalation dose in adults based on comparison of the AUCs).

New Zealand White rabbits were less sensitive since only delayed ossification of the frontal bones was seen at an oral dose of 10 mg/kg (approximately 1,600 times the maximum recommended daily inhalation dose in adults on a mg/m² basis). Extensive use of other beta-agonists has provided no evidence that these class effects in animals are relevant to their use in humans. There are no adequate and well-controlled studies with salmeterol in pregnant women. Salmeterol should be used during pregnancy only if the potential benefit justifies the potential risk to the fetus.

Salmeterol xinafoate crossed the placenta following oral administration of 10 mg/kg to mice and rats (approximately 410 and 810 times, respectively, the maximum recommended daily inhalation dose in adults on a mg/m² basis).

Use in Labor and Delivery: There are no well-controlled human studies that have investigated effects of ADVAIR DISKUS on preterm labor or labor at term. Because of the potential for beta-agonist interference with uterine contractility, use of ADVAIR DISKUS during labor should be restricted to those patients in whom the benefits clearly outweigh the risks. **Nursing Mothers:** Plasma levels of salmeterol, a component of ADVAIR DISKUS, after inhaled therapeutic doses are very low. In rats, salmeterol xinafoate is excreted in the milk. There are no data from controlled trials on the use of salmeterol by nursing mothers. It is not known whether fluticasone propionate, a component of ADVAIR DISKUS, is excreted in human breast milk. However, other corticosteroids have been detected in human milk. Subcutaneous administration to lactating rats of 10 mcg/kg tritiated fluticasone propionate (less than the maximum recommended daily inhalation dose in adults on a mcg/m² basis) resulted in measurable radioactivity in milk.

Since there are no data from controlled trials on the use of ADVAIR DISKUS by nursing mothers, a decision should be made whether to discontinue nursing or to discontinue ADVAIR DISKUS, taking into account the importance of ADVAIR DISKUS to the mother.

Caution should be exercised when ADVAIR DISKUS is administered to a nursing woman.

Pediatric Use: Use of ADVAIR DISKUS 100/50 in patients 4 to 11 years of age is supported by extrapolation of efficacy data from older patients and by safety and efficacy data from a study of ADVAIR DISKUS 100/50 in children with asthma aged 4 to 11 years (see CLINICAL

1119 TRIALS: Asthma: Pediatric Patients and ADVERSE REACTIONS: Asthma: Pediatric

1120 Patients). The safety and effectiveness of ADVAIR DISKUS in children with asthma under

4 years of age have not been established.

Controlled clinical studies have shown that orally inhaled corticosteroids may cause a reduction in growth velocity in pediatric patients. This effect has been observed in the absence of laboratory evidence of HPA axis suppression, suggesting that growth velocity is a more sensitive indicator of systemic corticosteroid exposure in pediatric patients than some commonly used tests of HPA axis function. The long-term effects of this reduction in growth velocity associated with orally inhaled corticosteroids, including the impact on final adult height, are unknown. The potential for "catch-up" growth following discontinuation of treatment with orally inhaled corticosteroids has not been adequately studied.

Inhaled corticosteroids, including fluticasone propionate, a component of ADVAIR DISKUS, may cause a reduction in growth velocity in children and adolescents (see PRECAUTIONS: General: *Metabolic and Other Effects*). The growth of pediatric patients receiving orally inhaled corticosteroids, including ADVAIR DISKUS, should be monitored. If a child or adolescent on any corticosteroid appears to have growth suppression, the possibility that he/she is particularly sensitive to this effect of corticosteroids should be considered. The potential growth effects of prolonged treatment should be weighed against the clinical benefits obtained. To minimize the systemic effects of orally inhaled corticosteroids, including ADVAIR DISKUS, each patient should be titrated to the lowest strength that effectively controls his/her asthma (see DOSAGE AND ADMINISTRATION: Asthma).

Geriatric Use: Of the total number of patients in clinical studies of ADVAIR DISKUS for asthma, 44 were 65 years of age or older and 3 were 75 years of age or older. Of the total number of patients in a clinical study of ADVAIR DISKUS 250/50 for COPD, 85 were 65 years of age or older and 31 were 75 years of age or older. For both diseases, no overall differences in safety were observed between these patients and younger patients, and other reported clinical experience, including studies of the individual components, has not identified differences in responses between the elderly and younger patients, but greater sensitivity of some older individuals cannot be ruled out. As with other products containing beta₂-agonists, special caution should be observed when using ADVAIR DISKUS in geriatric patients who have concomitant cardiovascular disease that could be adversely affected by beta₂-agonists. Based on available data for ADVAIR DISKUS or its active components, no adjustment of dosage of ADVAIR DISKUS in geriatric patients is warranted.

ADVERSE REACTIONS

- 1153 Asthma: Adult and Adolescent Patients 12 Years of Age and Older: The incidence of
- 1154 common adverse events in Table 3 is based upon 2 placebo-controlled, 12-week, US clinical
- studies (Studies 1 and 2). A total of 705 adolescent and adult patients (349 females and 356
- males) previously treated with salmeterol or inhaled corticosteroids were treated twice daily with

ADVAIR DISKUS (100/50- or 250/50-mcg doses), fluticasone propionate inhalation powder (100- or 250-mcg doses), salmeterol inhalation powder 50 mcg, or placebo.

Table 3. Overall Adverse Events With ≥3% Incidence in US Controlled Clinical Trials With ADVAIR DISKUS in Patients With Asthma

With ADVAIR DISKUS in Pat	itiits with	Asuma				
	ADVAIR	ADVAIR	Fluticasone	Fluticasone		
	DISKUS	DISKUS	Propionate	Propionate	Salmeterol	
	100/50	250/50	100 mcg	250 mcg	50 mcg	Placebo
	(N = 92)	(N = 84)	(N = 90)	(N = 84)	(N = 180)	(N = 175)
Adverse Event	%	%	%	%	%	%
Ear, nose, & throat						
Upper respiratory tract	27	21	29	25	19	14
infection						
Pharyngitis	13	10	7	12	8	6
Upper respiratory	7	6	7	8	8	5
inflammation						
Sinusitis	4	5	6	1	3	4
Hoarseness/dysphonia	5	2	2	4	<1	<1
Oral candidiasis	1	4	2	2	0	0
Lower respiratory						
Viral respiratory infections	4	4	4	10	6	3
Bronchitis	2	8	1	2	2	2
Cough	3	6	0	0	3	2
Neurology						
Headaches	12	13	14	8	10	7
Gastrointestinal						
Nausea & vomiting	4	6	3	4	1	1
Gastrointestinal discomfort	4	1	0	2	1	1
& pain						
Diarrhea	4	2	2	2	1	1
Viral gastrointestinal	3	0	3	1	2	2
Infections						
Non-site specific						
Candidiasis unspecified site	3	0	1	4	0	1
Musculoskeletal						
Musculoskeletal pain	4	2	1	5	3	3
Average duration of exposure	77.3	78.7	72.4	70.1	60.1	42.3
(days)						

- Table 3 includes all events (whether considered drug-related or nondrug-related by the
- investigator) that occurred at a rate of 3% or greater in either of the groups receiving ADVAIR
- DISKUS and were more common than in the placebo group. In considering these data,
- differences in average duration of exposure should be taken into account. Rare cases of
- immediate and delayed hypersensitivity reactions, including rash and other rare events of
- angioedema and bronchospasm, have been reported.
- These adverse reactions were mostly mild to moderate in severity.
- Other adverse events that occurred in the groups receiving ADVAIR DISKUS in these studies
- with an incidence of 1% to 3% and that occurred at a greater incidence than with placebo were:
- Blood and Lymphatic: Lymphatic signs and symptoms.
- 1173 *Cardiovascular:* Palpitations.
- 1174 **Drug Interaction, Overdose, and Trauma:** Muscle injuries, fractures, wounds and
- lacerations, contusions and hematomas, burns.
- Ear, Nose, and Throat: Rhinorrhea/postnasal drip; ear, nose, and throat infections; ear
- signs and symptoms; nasal signs and symptoms; nasal sinus disorders; rhinitis; sneezing; nasal
- irritation; blood in nasal mucosa.

1190

1191

1192

1193

1194

1195

- 1179 **Eye:** Keratitis and conjunctivitis, viral eye infections, eye redness.
- 1180 **Gastrointestinal:** Dental discomfort and pain, gastrointestinal signs and symptoms,
- gastrointestinal infections, gastroenteritis, gastrointestinal disorders, oral ulcerations, oral
- erythema and rashes, constipation, appendicitis, oral discomfort and pain.
- 1183 *Hepatobiliary Tract and Pancreas:* Abnormal liver function tests.
- Lower Respiratory: Lower respiratory signs and symptoms, pneumonia, lower respiratory infections.
- Musculoskeletal: Arthralgia and articular rheumatism; muscle stiffness, tightness, and rigidity; bone and cartilage disorders.
- 1188 **Neurology:** Sleep disorders, tremors, hypnagogic effects, compressed nerve syndromes.
 - **Non-Site Specific:** Allergies and allergic reactions, congestion, viral infections, pain, chest symptoms, fluid retention, bacterial infections, wheeze and hives, unusual taste.
 - **Skin:** Viral skin infections, urticaria, skin flakiness and acquired ichthyosis, disorders of sweat and sebum, sweating.
 - The incidence of common adverse events reported in Study 3, a 28-week, non-US clinical study of 503 patients previously treated with inhaled corticosteroids who were treated twice daily with ADVAIR DISKUS 500/50, fluticasone propionate inhalation powder 500 mcg and salmeterol inhalation powder 50 mcg used concurrently, or fluticasone propionate inhalation
- powder 500 mcg was similar to the incidences reported in Table 3.

 **Pediatric Patients: Pediatric Study: ADVAIR DISKUS 100/50 was well tolerated in clinical trials conducted in children with asthma aged 4 to 11 years. The incidence of common
- adverse events in Table 4 is based upon a 12-week US study in 203 patients with asthma aged 4
- to 11 years (74 females and 129 males) who were receiving inhaled corticosteroids at study entry

and were randomized to either ADVAIR DISKUS 100/50 or fluticasone propionate inhalation powder 100 mcg twice daily.

Table 4. Overall Adverse Events With ≥3% Incidence With ADVAIR DISKUS 100/50 in Patients 4 to 11 Years of Age With Asthma

in Fatients 4 to 11 Tears of Age wit	1 ASCHINA	
		Fluticasone Propionate
	ADVAIR DISKUS 100/50	100 mcg
	(N = 101)	(N = 102)
Adverse Event	%	%
Ear, nose, & throat		
Upper respiratory tract infection	10	17
Throat irritation	8	7
Ear, nose, & throat infections	4	<1
Epistaxis	4	<1
Pharyngitis/throat infection	3	2
Ear signs & symptoms	3	<1
Sinusitis	3	0
Neurology		
Headache	20	20
Gastrointestinal		
Gastrointestinal discomfort &	7	5
pain		
Nausea & vomiting	5	3
Candidiasis mouth/throat	4	<1
Non-site specific		
Fever	5	13
Chest symptoms	3	<1
Average duration of exposure	74.8	78.8
(days)		

Table 4 includes all events (whether considered drug-related or nondrug-related by the investigator) that occurred at a rate of 3% or greater in the group receiving ADVAIR DISKUS 100/50.

Chronic Obstructive Pulmonary Disease Associated With Chronic Bronchitis: The incidence of common adverse events in Table 5 is based upon 1 placebo-controlled, 24-week, US clinical trial in patients with COPD associated with chronic bronchitis. A total of 723 adult patients (266 females and 457 males) were treated twice daily with ADVAIR DISKUS 250/50, fluticasone propionate inhalation powder 250 mcg, salmeterol inhalation powder 50 mcg, or placebo.

Table 5. Overall Adverse Events With ≥3% Incidence With ADVAIR DISKUS 250/50 in Patients With Chronic Obstructive Pulmonary Disease Associated With Chronic Bronchitis

	1	1		
	ADVAIR	Fluticasone		
	DISKUS	Propionate	Salmeterol	
	250/50	250 mcg	50 mcg	Placebo
	(N = 178)	(N = 183)	(N = 177)	(N = 185)
Adverse Event	%	%	%	%
Ear, nose, & throat				
Candidiasis mouth/throat	10	6	3	1
Throat irritation	8	5	4	7
Hoarseness/dysphonia	5	3	<1	0
Sinusitis	3	8	5	3
Lower respiratory				
Viral respiratory infections	6	4	3	3
Neurology				
Headaches	16	11	10	12
Dizziness	4	<1	3	2
Non-site specific				
Fever	4	3	0	3
Malaise & fatigue	3	2	2	3
Musculoskeletal				
Musculoskeletal pain	9	8	12	9
Muscle cramps & spasms	3	3	1	1
Average duration of exposure (days)	141.3	138.5	136.1	131.6

1223

1224

12251226

1227

1228

1229

1230

1231

1232

1233

1234

1235

1218 1219

1220

Table 5 includes all events (whether considered drug-related or nondrug-related by the investigator) that occurred at a rate of 3% or greater in the group receiving ADVAIR DISKUS 250/50 and were more common than in the placebo group.

These adverse reactions were mostly mild to moderate in severity.

Other adverse events that occurred in the groups receiving ADVAIR DISKUS 250/50 with an incidence of 1% to 3% and that occurred at a greater incidence than with placebo were:

Cardiovascular: Syncope.

Drug Interaction, Overdose, and Trauma: Postoperative complications.

Ear, Nose, and Throat: Ear, nose, and throat infections; ear signs and symptoms;

laryngitis; nasal congestion/blockage; nasal sinus disorders; pharyngitis/throat infection.

Endocrine and Metabolic: Hypothyroidism.

Eye: Dry eyes, eye infections.

Gastrointestinal: Constipation, gastrointestinal signs and symptoms, oral lesions.

Hepatobiliary Tract and Pancreas: Abnormal liver function tests.

- Lower Respiratory: Breathing disorders, lower respiratory signs and symptoms.
- Non-Site Specific: Bacterial infections, candidiasis unspecified site, edema and swelling, nonspecific conditions, viral infections.
- 1239 **Psychiatry:** Situational disorders.
- 1240 **Observed During Clinical Practice:** In addition to adverse events reported from clinical
- trials, the following events have been identified during worldwide use of any formulation of
- 1242 ADVAIR, fluticasone propionate, and/or salmeterol regardless of indication. Because they are
- reported voluntarily from a population of unknown size, estimates of frequency cannot be made.
- 1244 These events have been chosen for inclusion due to either their seriousness, frequency of
- reporting, or causal connection to ADVAIR DISKUS, fluticasone propionate, and/or salmeterol
- or a combination of these factors.
- In extensive US and worldwide postmarketing experience with salmeterol, a component of
- ADVAIR DISKUS, serious exacerbations of asthma, including some that have been fatal, have
- been reported. In most cases, these have occurred in patients with severe asthma and/or in some
- patients in whom asthma has been acutely deteriorating (see WARNINGS no. 2), but they have
- also occurred in a few patients with less severe asthma. It was not possible from these reports to
- determine whether salmeterol contributed to these events or simply failed to relieve the
- deteriorating asthma.
- 1254 *Cardiovascular:* Arrhythmias (including atrial fibrillation, extrasystoles, supraventricular
- 1255 tachycardia), ventricular tachycardia.
- 1256 **Ear, Nose, and Throat:** Aphonia, earache, facial and oropharyngeal edema, paranasal sinus
- pain, throat soreness.
- 1258 **Endocrine and Metabolic:** Cushing syndrome, Cushingoid features, growth velocity
- reduction in children/adolescents, hypercorticism, hyperglycemia, weight gain, osteoporosis.
- 1260 **Eye:** Cataracts, glaucoma.
- 1261 *Gastrointestinal:* Abdominal pain, dyspepsia, xerostomia.
- 1262 *Musculoskeletal:* Back pain, cramps, muscle spasm, myositis.
- 1263 **Neurology:** Paresthesia, restlessness.
- Non-Site Specific: Immediate and delayed hypersensitivity reaction (including very rare
- anaphylactic reaction), pallor. Very rare anaphylactic reaction in patients with severe milk
- protein allergy.
- 1267 **Psychiatry:** Agitation, aggression, depression.
- 1268 **Respiratory:** Chest congestion; chest tightness; dyspnea; immediate bronchospasm;
- influenza; paradoxical bronchospasm; tracheitis; wheezing; reports of upper respiratory
- symptoms of laryngeal spasm, irritation, or swelling such as stridor or choking.
- **Skin:** Contact dermatitis, contusions, ecchymoses, photodermatitis.
- 1272 *Urogenital:* Dysmenorrhea, irregular menstrual cycle, pelvic inflammatory disease, vaginal candidiasis, vaginitis, vulvovaginitis.
- 1274 **Eosinophilic Conditions:** In rare cases, patients on inhaled fluticasone propionate, a
- 1275 component of ADVAIR DISKUS, may present with systemic eosinophilic conditions, with some

- patients presenting with clinical features of vasculitis consistent with Churg-Strauss syndrome, a
- 1277 condition that is often treated with systemic corticosteroid therapy. These events usually, but not
- always, have been associated with the reduction and/or withdrawal of oral corticosteroid therapy
- following the introduction of fluticasone propionate. Cases of serious eosinophilic conditions
- have also been reported with other inhaled corticosteroids in this clinical setting. While
- 1281 ADVAIR DISKUS should not be used for transferring patients from systemic corticosteroid
- therapy, physicians should be alert to eosinophilia, vasculitic rash, worsening pulmonary
- 1283 symptoms, cardiac complications, and/or neuropathy presenting in their patients. A causal
- relationship between fluticasone propionate and these underlying conditions has not been
- established (see PRECAUTIONS: General: *Eosinophilic Conditions*).

OVERDOSAGE

- 1287 **ADVAIR DISKUS:** No deaths occurred in rats given an inhaled single-dose combination of
- salmeterol 3.6 mg/kg (approximately 290 and 140 times, respectively, the maximum
- recommended daily inhalation dose in adults and children on a mg/m² basis) and 1.9 mg/kg of
- fluticasone propionate (approximately 15 and 35 times, respectively, the maximum
- recommended daily inhalation dose in adults and children on a mg/m² basis).
- 1292 **Fluticasone Propionate:** Chronic overdosage with fluticasone propionate may result in
- signs/symptoms of hypercorticism (see PRECAUTIONS: General: *Metabolic and Other*
- 1294 Effects). Inhalation by healthy volunteers of a single dose of 4,000 mcg of fluticasone propionate
- inhalation powder or single doses of 1,760 or 3,520 mcg of fluticasone propionate inhalation
- aerosol was well tolerated. Fluticasone propionate given by inhalation aerosol at doses of
- 1,320 mcg twice daily for 7 to 15 days to healthy human volunteers was also well tolerated.
- Repeat oral doses up to 80 mg daily for 10 days in healthy volunteers and repeat oral doses up to
- 1299 20 mg daily for 42 days in patients were well tolerated. Adverse reactions were of mild or
- moderate severity, and incidences were similar in active and placebo treatment groups. In mice,
- the oral median lethal dose was >1,000 mg/kg (>4,100 and >9,600 times, respectively, the
- maximum recommended daily inhalation dose in adults and children on a mg/m² basis). In rats
- the subcutaneous median lethal dose was >1,000 mg/kg (>8,100 and >19,200 times,
- respectively, the maximum recommended daily inhalation dose in adults and children on a
- $1305 mg/m^2 basis$).
- 1306 **Salmeterol:** The expected signs and symptoms with overdosage of salmeterol are those of
- excessive beta-adrenergic stimulation and/or occurrence or exaggeration of any of the signs and
- 1308 symptoms listed under ADVERSE REACTIONS, e.g., seizures, angina, hypertension or
- hypotension, tachycardia with rates up to 200 beats/min, arrhythmias, nervousness, headache,
- tremor, muscle cramps, dry mouth, palpitation, nausea, dizziness, fatigue, malaise, and
- insomnia. Overdosage with salmeterol may be expected to result in exaggeration of the
- pharmacologic adverse effects associated with beta-adrenoceptor agonists, including tachycardia
- and/or arrhythmia, tremor, headache, and muscle cramps. Overdosage with salmeterol can lead

to clinically significant prolongation of the QTc interval, which can produce ventricular arrhythmias. Other signs of overdosage may include hypokalemia and hyperglycemia.

As with all sympathomimetic medications, cardiac arrest and even death may be associated with abuse of salmeterol.

Treatment consists of discontinuation of salmeterol together with appropriate symptomatic therapy. The judicious use of a cardioselective beta-receptor blocker may be considered, bearing in mind that such medication can produce bronchospasm. There is insufficient evidence to determine if dialysis is beneficial for overdosage of salmeterol. Cardiac monitoring is recommended in cases of overdosage.

No deaths were seen in rats given salmeterol at an inhalation dose of 2.9 mg/kg (approximately 240 and 110 times, respectively, the maximum recommended daily inhalation dose in adults and children on a mg/m² basis) and in dogs at an inhalation dose of 0.7 mg/kg (approximately 190 and 90 times, respectively, the maximum recommended daily inhalation dose in adults and children on a mg/m² basis). By the oral route, no deaths occurred in mice at 150 mg/kg (approximately 6,100 and 2,900 times, respectively, the maximum recommended daily inhalation dose in adults and children on a mg/m² basis) and in rats at 1,000 mg/kg (approximately 81,000 and 38,000 times, respectively, the maximum recommended daily inhalation dose in adults and children on a mg/m² basis).

DOSAGE AND ADMINISTRATION

ADVAIR DISKUS should be administered by the orally inhaled route only (see Patient's Instructions for Use). After inhalation, the patient should rinse the mouth with water without swallowing. ADVAIR DISKUS should not be used for transferring patients from systemic corticosteroid therapy.

Asthma: ADVAIR DISKUS is available in 3 strengths, ADVAIR DISKUS 100/50, ADVAIR DISKUS 250/50, and ADVAIR DISKUS 500/50, containing 100, 250, and 500 mcg of fluticasone propionate, respectively, and 50 mcg of salmeterol per inhalation.

ADVAIR DISKUS should be administered twice daily every day. More frequent administration (more than twice daily) or a higher number of inhalations (more than 1 inhalation twice daily) of the prescribed strength of ADVAIR DISKUS is not recommended as some patients are more likely to experience adverse effects with higher doses of salmeterol. The safety and efficacy of ADVAIR DISKUS when administered in excess of recommended doses have not been established.

If symptoms arise in the period between doses, an inhaled, short-acting beta₂-agonist should be taken for immediate relief.

Patients who are receiving ADVAIR DISKUS twice daily should not use additional salmeterol or other inhaled, long-acting beta₂-agonists (e.g., formoterol) for prevention of EIB, or for any other reason.

Adult and Adolescent Patients 12 Years of Age and Older: For patients 12 years of age and older, the dosage is 1 inhalation twice daily (morning and evening, approximately 12 hours apart).

The recommended starting dosages for ADVAIR DISKUS for patients 12 years of age and older are based upon patients' current asthma therapy.

- For patients who are not currently on an inhaled corticosteroid, whose disease severity warrants treatment with 2 maintenance therapies, including patients on non-corticosteroid maintenance therapy, the recommended starting dosage is ADVAIR DISKUS 100/50 twice daily.
- For patients on an inhaled corticosteroid, Table 6 provides the recommended starting dosage. The maximum recommended dosage is ADVAIR DISKUS 500/50 twice daily.

For all patients it is desirable to titrate to the lowest effective strength after adequate asthma stability is achieved.

Table 6. Recommended Dosages of ADVAIR DISKUS for Patients With Asthma Aged 12 Years and Older Taking Inhaled Corticosteroids

Years and Older Taking Inhaled Corticosteroids				
		Recommended Strength and		
	Dosing Schedule			
Current Daily Dose of In	of ADVAIR DISKUS			
Beclomethasone dipropionate	≤420 mcg	100/50 twice daily		
	462-840 mcg	250/50 twice daily		
Budesonide	≤400 mcg	100/50 twice daily		
	800-1,200 mcg _*	250/50 twice daily		
	1,600 mcg*	500/50 twice daily		
Flunisolide	≤1,000 mcg	100/50 twice daily		
	1,250-2,000 mcg	250/50 twice daily		
Fluticasone propionate	≤176 mcg	100/50 twice daily		
inhalation aerosol	440 mcg	250/50 twice daily		
	660-880 mcg*	500/50 twice daily		
Fluticasone propionate	≤200 mcg	100/50 twice daily		
inhalation powder	500 mcg	250/50 twice daily		
	1,000 mcg*	500/50 twice daily		
Triamcinolone acetonide	≤1,000 mcg	100/50 twice daily		
	1,100-1,600 mcg	250/50 twice daily		

^{*} ADVAIR DISKUS should not be used for transferring patients from systemic corticosteroid therapy.

Improvement in asthma control following inhaled administration of ADVAIR DISKUS can occur within 30 minutes of beginning treatment, although maximum benefit may not be

achieved for 1 week or longer after starting treatment. Individual patients will experience a variable time to onset and degree of symptom relief.

For patients who do not respond adequately to the starting dosage after 2 weeks of therapy, replacing the current strength of ADVAIR DISKUS with a higher strength may provide additional improvement in asthma control.

If a previously effective dosage regimen of ADVAIR DISKUS fails to provide adequate improvement in asthma control, the therapeutic regimen should be reevaluated and additional therapeutic options, e.g., replacing the current strength of ADVAIR DISKUS with a higher strength, adding additional inhaled corticosteroid, or initiating oral corticosteroids, should be considered.

Pediatric Patients: For patients aged 4 to 11 years who are symptomatic on an inhaled corticosteroid the dosage is 1 inhalation of ADVAIR DISKUS 100/50 twice daily (morning and evening, approximately 12 hours apart).

Chronic Obstructive Pulmonary Disease Associated With Chronic Bronchitis: The dosage for adults is 1 inhalation (250/50 mcg) twice daily (morning and evening, approximately 12 hours apart).

ADVAIR DISKUS 250/50 mcg twice daily is the only approved dosage for the treatment of COPD associated with chronic bronchitis. Higher doses, including ADVAIR DISKUS 500/50, are not recommended, as no additional improvement in lung function was observed in clinical trials and higher doses of corticosteroids increase the risk of systemic effects.

If shortness of breath occurs in the period between doses, an inhaled, short-acting beta₂-agonist should be taken for immediate relief.

Patients who are receiving ADVAIR DISKUS twice daily should not use additional salmeterol or other inhaled, long-acting beta₂-agonists (e.g., formoterol) for the maintenance treatment of COPD or for any other reason.

- **Geriatric Use:** In studies where geriatric patients (65 years of age or older, see
- 1396 PRECAUTIONS: Geriatric Use) have been treated with ADVAIR DISKUS, efficacy and safety
- did not differ from that in younger patients. Based on available data for ADVAIR DISKUS and
- its active components, no dosage adjustment is recommended.
- Directions for Use: Illustrated Patient's Instructions for Use accompany each package of
- 1400 ADVAIR DISKUS.

HOW SUPPLIED

ADVAIR DISKUS 100/50 is supplied as a disposable, purple device containing 60 blisters.

The DISKUS inhalation device is packaged within a purple, plastic-coated, moisture-protective foil pouch (NDC 0173-0695-00). ADVAIR DISKUS 100/50 is also supplied in an institutional pack of 1 purple, disposable DISKUS inhalation device containing 28 blisters. The DISKUS inhalation device is packaged within a purple, plastic-coated, moisture-protective foil pouch (NDC 0173-0695-02).

ADVAIR DISKUS 250/50 is supplied as a disposable, purple device containing 60 blisters. The DISKUS inhalation device is packaged within a purple, plastic-coated, moisture-protective foil pouch (NDC 0173-0696-00). ADVAIR DISKUS 250/50 is also supplied in an institutional pack of 1 purple, disposable DISKUS inhalation device containing 28 blisters. The DISKUS inhalation device is packaged within a purple, plastic-coated, moisture-protective foil pouch (NDC 0173-0696-02).

ADVAIR DISKUS 500/50 is supplied as a disposable, purple device containing 60 blisters. The DISKUS inhalation device is packaged within a purple, plastic-coated, moisture-protective foil pouch (NDC 0173-0697-00). ADVAIR DISKUS 500/50 is also supplied in an institutional pack of 1 purple, disposable DISKUS inhalation device containing 28 blisters. The DISKUS inhalation device is packaged within a purple, plastic-coated, moisture-protective foil pouch (NDC 0173-0697-02).

Store at controlled room temperature (see USP), 20° to 25°C (68° to 77°F), in a dry place away from direct heat or sunlight. Keep out of reach of children. The DISKUS inhalation device is not reusable. The device should be discarded 1 month after removal from the moisture-protective foil overwrap pouch or after all blisters have been used (when the dose indicator reads "0"), whichever comes first. Do not attempt to take the device apart.

gsk GlaxoSmithKline

1428 GlaxoSmithKline

1429 Research Triangle Park, NC 27709

1431 ©2004, GlaxoSmithKline. All rights reserved.

1433 Month 2004 RL-