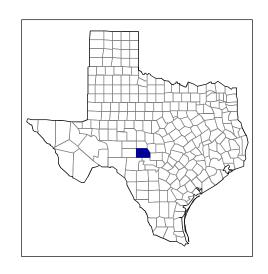


# **2002 Census of Agriculture County Profile**

## Kimble, Texas



#### **Number of farms**

528 farms in 2002, 576 farms in 1997, down 8 percent.

#### Land in farms

615,501 acres in 2002, 814,648 acres in 1997, down 24 percent.

#### Average size of farm

1,166 acres in 2002, 1,414 acres in 1997, down 18 percent.

#### **Market Value of Production**

\$7,356,000 in 2002, \$7,612,000 in 1997, down 3 percent. Crop sales accounted for \$655,000 of the total value in 2002. Livestock sales accounted for \$6,702,000 of the total value in 2002.

## Market Value of Production, average per farm

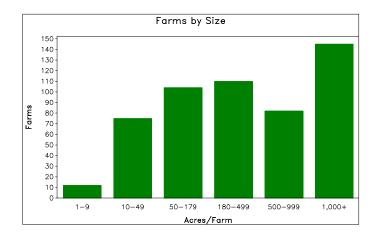
\$13,933 in 2002, \$13,214 in 1997, up 5 percent.

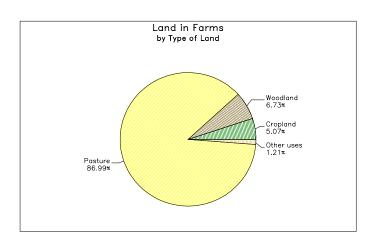
#### **Government Payments**

\$405,000 in 2002, \$140,000 in 1997, up 189 percent.

## Government Payments, average per farm receiving payments

\$3,617 in 2002, \$3,179 in 1997, up 14 percent.





#### 2002 Census of Agriculture **County Profile** United States Department of Agriculture, Texas Agricultural Statistics Service

#### Kimble, Texas

Ranked items among the 254 state counties and 3,078 U.S. counties, 2002

Item	Quantity	State Rank	Universe 1	U.S. Rank	Universe 1
MARKET VALUE OF AGRICULTURAL PRODUCTS SOLD (\$1,000)					
Total value of agricultural products sold	7,356	219	254	2,632	3,075
Value of crops including nursery and greenhouse	655	225	252	2,847	3,070
Value of livestock, poultry, and their products	6,702	192	254	2,160	3,070
VALUE OF SALES BY COMMODITY GROUP (\$1,000)					
Grains, oilseeds, dry beans, and dry peas	-	-	235	-	2,871
Tobacco	-	-	-	-	560
Cotton and cottonseed	-	-	162	-	656
Vegetables, melons, potatoes, and sweet potatoes	(D)	(D)	199	(D)	2,747
Fruits, tree nuts, and berries	260	53	224	786	2,638
Nursery, greenhouse, floriculture, and sod	(D)	(D)	178	(D)	2,708
Cut Christmas trees and short rotation woody crops	-	-	79	-	1,774
Other crops and hay	(D)	(D)	250	(D)	3,046
Poultry and eggs	2	176	223	2,544	2,918
Cattle and calves	4,817	192	254	1,546	3,053
Milk and other dairy products from cows	(D)	(D)	157	(D)	2,493
Hogs and pigs	- 4.50		235	-	2,919
Sheep, goats, and their products	1,458	17	250	62	2,997
Horses, ponies, mules, burros, and donkeys	(D)	(D)	253	(D)	3,014
Aquaculture	102	-	110		1,520
Other animals and other animal products	193	50	208	604	2,727
TOP LIVESTOCK INVENTORY ITEMS (number)					
All Goats	37,121	7	253	7	2,971
Cattle and calves	15,631	206	254	1,705	3,059
Sheep and lambs	14,951	20	244	85	2,867
Deer	3,164	8	170	8	1,080
Horses and ponies	545	183	254	2,059	3,065
TOP CROP ITEMS (acres)					
Forage - land used for all hay and haylage, grass silage, and greenchop	2,266	227	253	2,699	3,059
Pecans	(D)	49	222	(D)	1,194
Oats	46	137	173	1,765	2,215
Flower seeds	(D)	3	16	(D)	215
All Vegetables harvested	(D)	172	202	(D)	2,710

## **Other County Highlights**

<b>Economic Characteristics</b>	Quantity	Operator Characteristics	Quantity	
Farms by value of sales		Principal operators by primary occupation:		
Less than \$1,000	146	Farming	303	
\$1,000 to \$2,499	90	Other	225	
\$2,500 to \$4,999	82			
\$5,000 to \$9,999	78	Principal operators by sex:		
\$10,000 to \$19,999	60	Male	436	
\$20,000 to \$24,999	12	Female	92	
\$25,000 to \$39,999	22			
\$40,000 to \$49,999	10	Average age of principal operator (years)	60.1	
\$50,000 to \$99,999	14			
\$100,000 to \$249,999	9	All operators <sup>2</sup> by race:		
\$250,000 to \$499,999	5	White	765	
\$500,000 or more	_	Black or African American	-	
		American Indian or Alaska Native	1	
Total farm production expenses (\$1,000)	8,034	Native Hawaiian or Other Pacific Islander	-	
Average per farm (\$)	15,217	Asian	-	
	,	More than one race	-	
Net cash farm income of operation (\$1,000)	2,742			
Average per farm (\$)	5,194	All operators 2 of Spanish, Hispanic, or Latino Origin	31	

<sup>(</sup>D) Cannot be disclosed. (Z) Less than half of the unit shown. See "Census of Agriculture, Volume 1, Geographic Area Series" for complete footnotes.

<sup>1</sup> Universe is number of counties in state or U.S. with item.

<sup>2</sup> Data were collected for a maximum of three operators per farm.