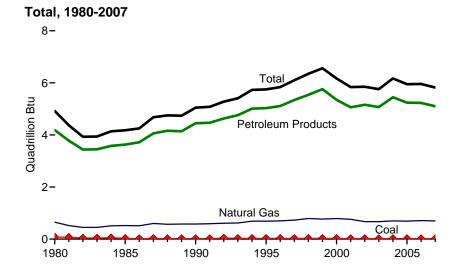
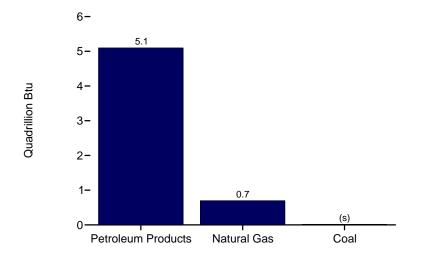
Figure 1.15 Fossil Fuel Consumption for Nonfuel Use

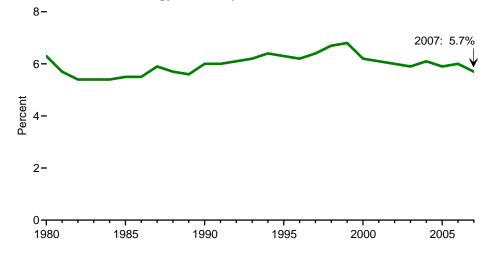


By Fuel, 2007

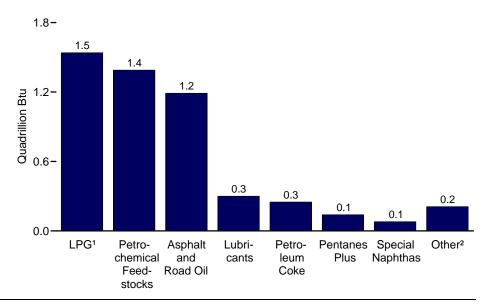


¹ Liquefied petroleum gases.

As Share of Total Energy Consumption, 1980-2007



By Petroleum Product, 2007



Notes: • See Note 3, "Nonfuel Use of Fossil Fuels," at end of section. • Because vertical scales differ, graphs should not be compared.

Source: Table 1.15.

Distillate fuel oil, residual fuel oil, waxes, and miscellaneous products.
(s)=Less than 0.05 quadrillion Btu.