# FY 2004 End of Year Enforcement & Compliance Assurance Results



Prepared by the Office of Enforcement and Compliance Assurance

*November 15, 2004* 



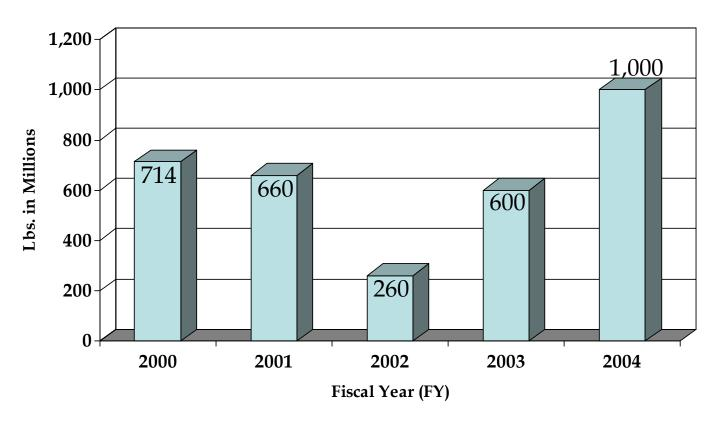
#### EPA FY 2004 End of Year Enforcement & Compliance Assurance Results

#### Table of Contents

Subject	<u>Page</u>
Environmental Results	
Estimated Pollutant Reduction Commitments	3
Injunctive Relief and Supplemental Environmental Projects	4
Cases Reporting Environmental Benefits	5
Government Performance Results Act (GPRA) Goal 5 Measures	6
Compliance Incentives Program	
Number of Facilities Disclosing and Correcting Violations	7
Civil Enforcement Program	
Civil Judicial Referrals to Department of Justice (DOJ)	8
Administrative Compliance Orders	9
Administrative Penalty Complaints	10
Final Administrative Penalty Orders	11
Results of Concluded Enforcement Actions	12
Superfund Site Remediation Enforcement	13
Criminal Enforcement Program	
Criminal Investigations and Defendants Charged	14
Sentencing Results	15
Compliance Assistance Program	
Total Entities Reached by Compliance Assistance	16



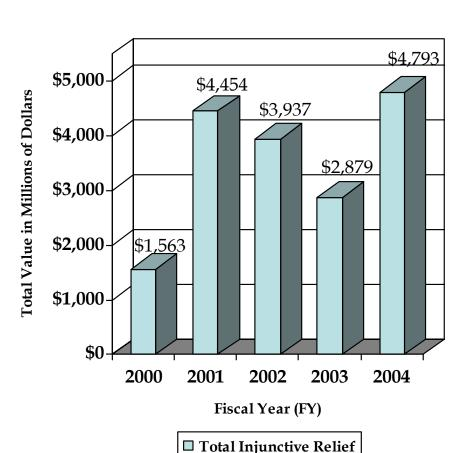
## Estimated Pollutant Reduction Commitments Obtained through Formal Enforcement Case Conclusions FY 2000 - FY 2004

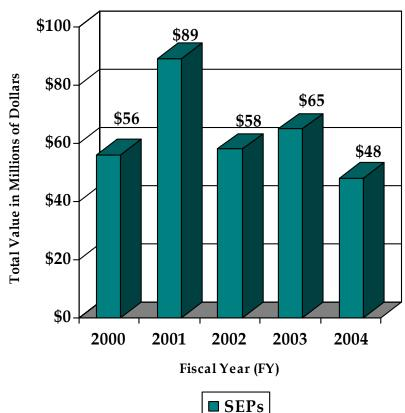


FY 2004 Data Source: Integrated Compliance Information System (ICIS), October 29, 2004 & Manual Calculations



#### Injunctive Relief and Supplemental Environmental Projects (SEPs) FY 2000 – FY 2004







## **EPA Cases Reporting Environmental Benefits** *FY 2003 - FY 2004*

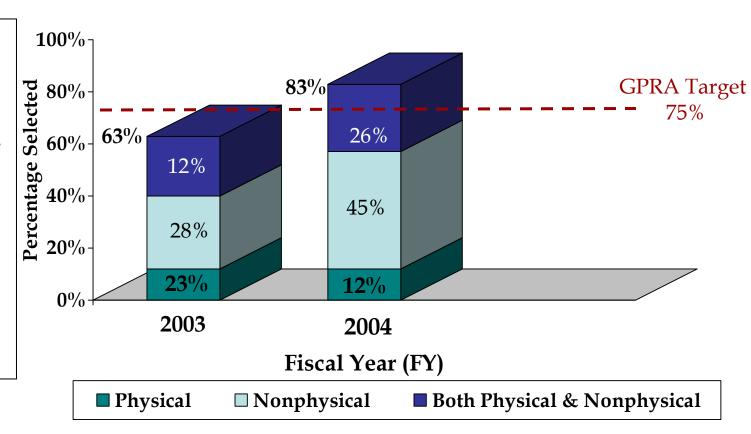
#### **Examples of Complying Actions**

#### **Physical Actions:**

- ✓ Disposal
- ✓ Emission or Discharge Change
- √ Storage Change
- ✓ Wetlands Mitigation

#### Nonphysical Actions:

- ✓ Auditing
- ✓ Reporting
- ✓ Testing
- ✓ Training



#### Government Performance Results Act (GPRA) - Goal 5 Measures

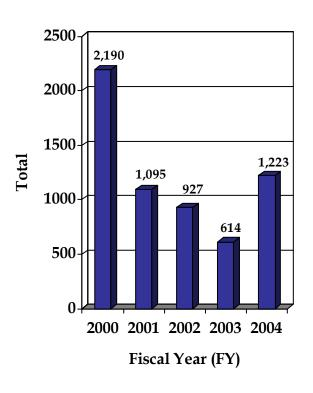
Measure Description	FY 04 Target	FY 04 Actual	Status
Millions of pounds of pollutants required to be reduced.	350 Mil lbs.	1,000 Mil lbs.	GOAL EXCEEDED
Number of Federal Inspections/Evaluations Conducted	15,500	21,000	GOAL EXCEEDED
Percent of concluded enforcement actions that require physical action that result in pollutant reductions and/or changes in facility management or information practices.	75%	83%	GOAL EXCEEDED
Develop and use valid compliance rates or other indicators of compliance for selected populations.	5	5	GOAL MET
Number of facilities, states, technical assistance providers or other entities reached through targeted compliance assistance	500,000	731,000	GOAL EXCEEDED
Conduct EPA-assisted inspections to help build state program capacity.	400	600	GOAL EXCEEDED
Number of Criminal Investigations	400	425	GOAL EXCEEDED
Number of Civil Investigations	225	455	GOAL EXCEEDED
Facilities voluntarily self-disclose and correct violations with reduced or no penalty as a result of EPA self-disclosure policy.	500	969	GOAL EXCEEDED



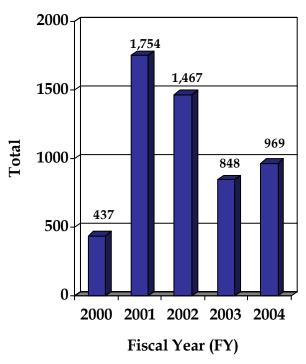
#### **EPA Compliance Incentives Program**

#### Facilities Disclosing & Correcting Violations FY 2000 - FY 2004

#### **Audit Policy Disclosures**



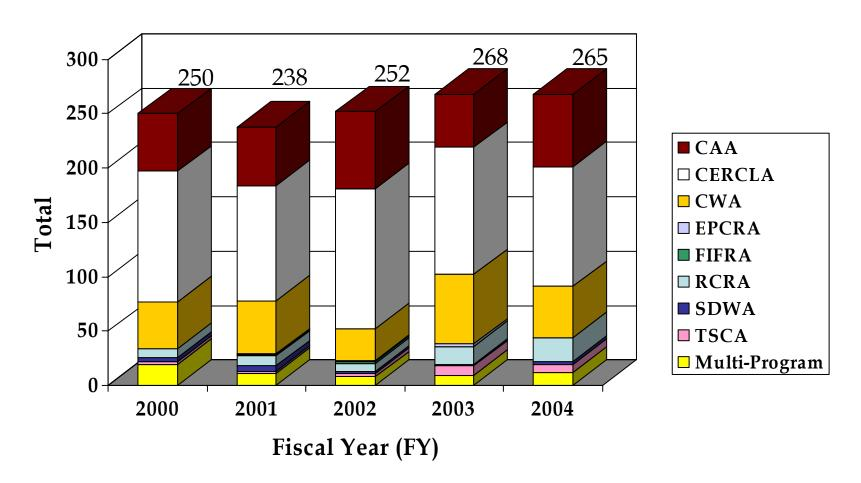
## **Audit Policy Resolutions Correcting Violations**



FY 04 GPRA Target = 500 Facilities Resolved



**EPA Civil Judicial Referrals to Department of Justice (DOJ)** *FY 2000 - FY 2004* 

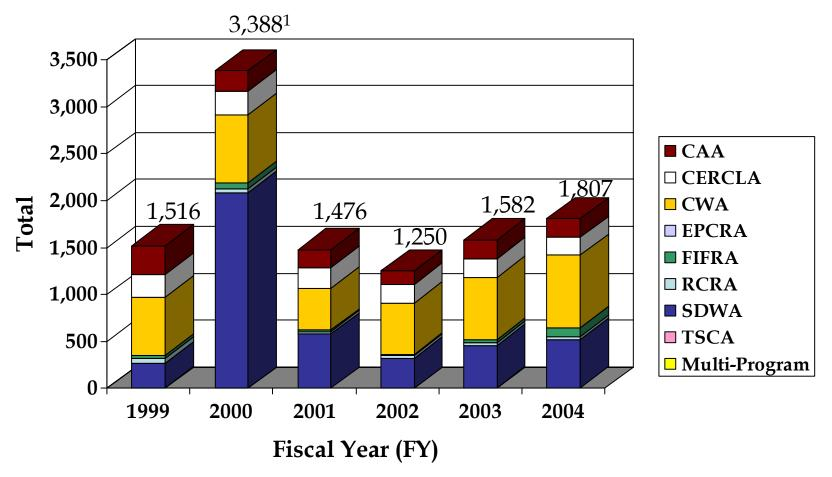


FY 2004 Data Source: Integrated Compliance Information System (ICIS), October 29, 2004



#### **Administrative Compliance Orders**

FY 1999 - FY 2004

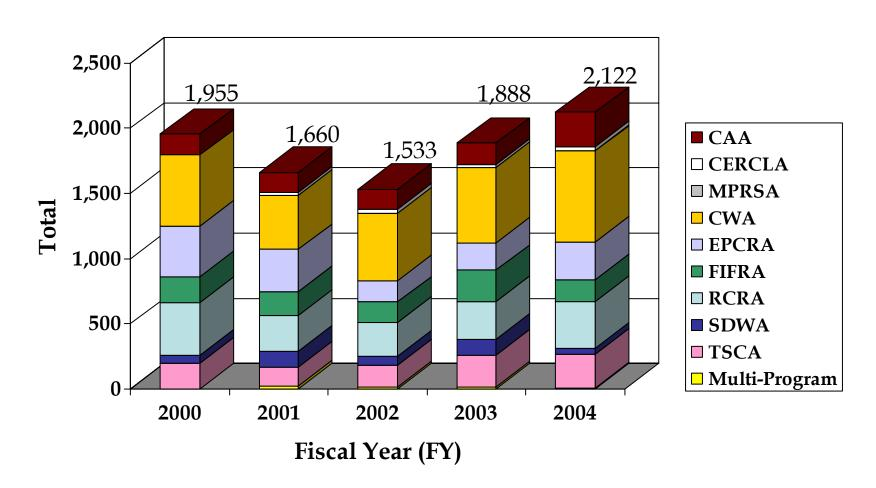


<sup>&</sup>lt;sup>1</sup> The large FY 2000 total is due to the initial year of enforcement of the SDWA Consumer Confidence Rule.

FY 2004 Data Source: Integrated Compliance Information System (ICIS), October 29, 2004

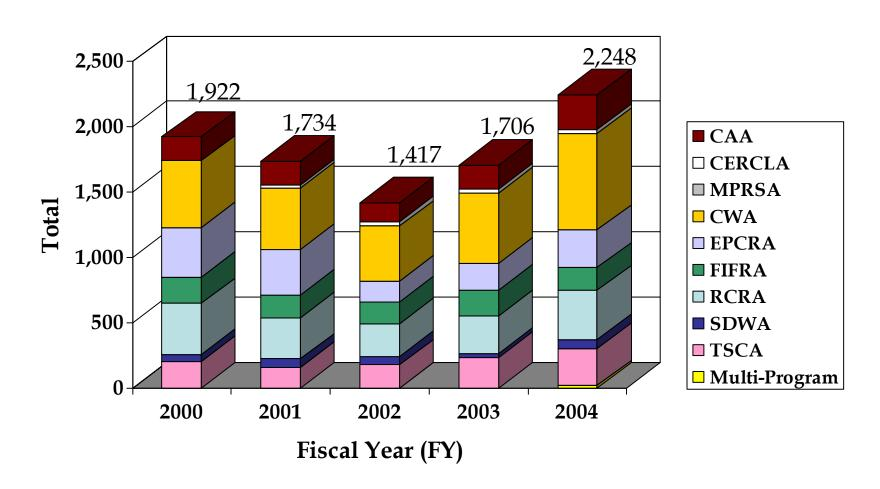


## Administrative Penalty Complaints *FY 2000 - FY 2004*





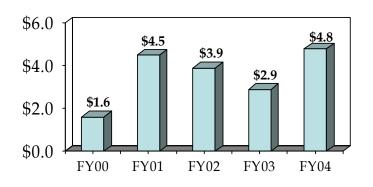
## **EPA Final Administrative Penalty Orders** *FY 2000 - FY 2004*



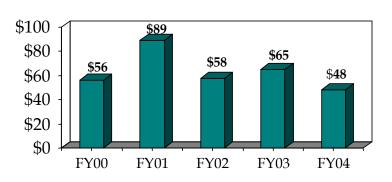


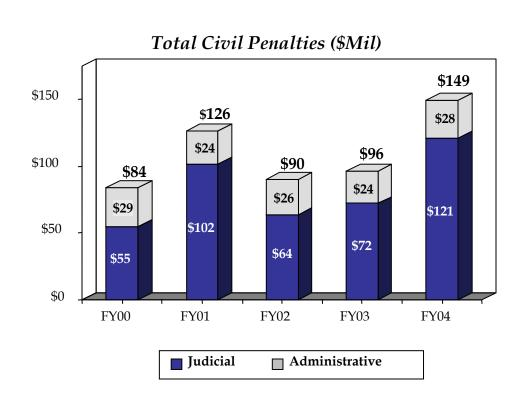
## **EPA Results of Concluded Enforcement Actions** *FY 2000 – FY 2004*

#### Injunctive Relief (\$ Bil)



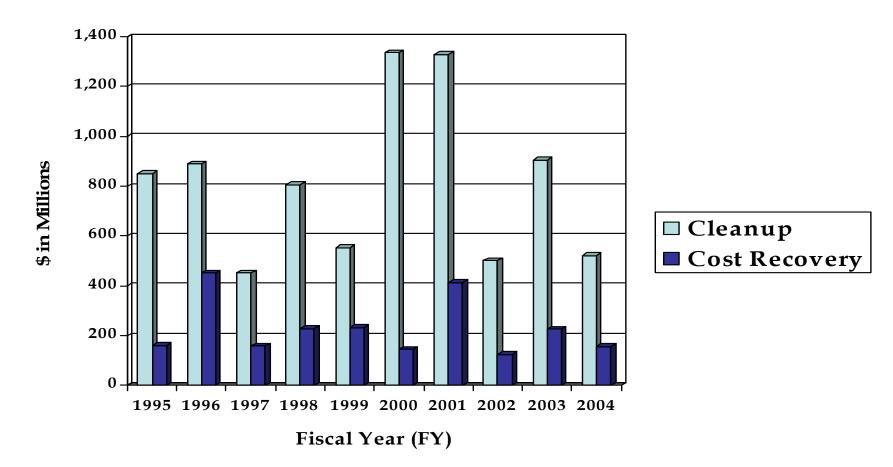
#### Supplemental Environmental Projects (\$Mil)







## **Superfund Site Remediation Program** *FY 1995 - FY 2004*

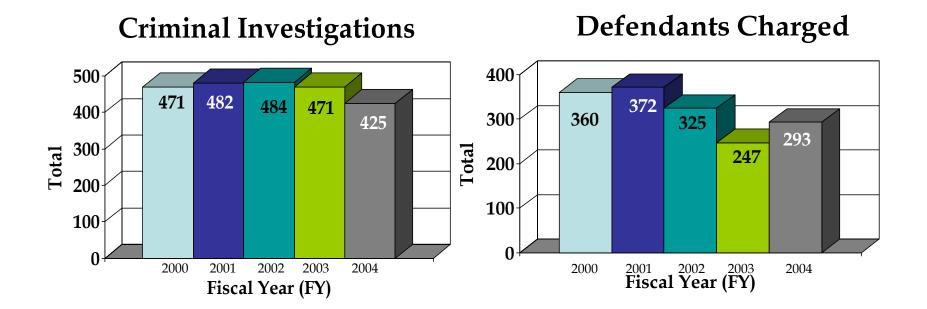


The Office of Site Remediation Enforcement (OSRE) takes credit for case results in CERCLIS when the Regional Administrator signs the consent decree.

13



## Criminal Investigations and Defendants Charged FY 2000 - FY 2004



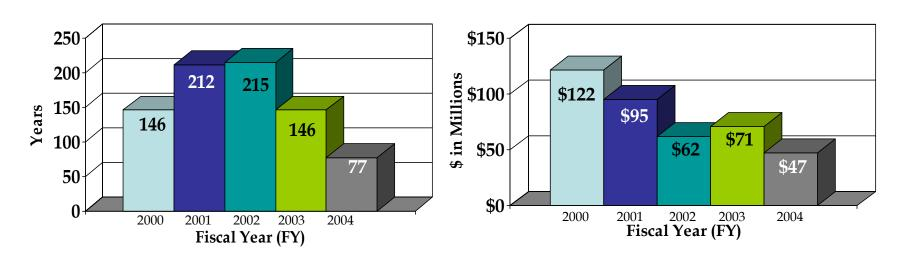
FY 2004 Data Source: Criminal Docket, October 29, 2004



## **Sentencing Results** *FY 2000 - FY 2004*

#### Incarceration

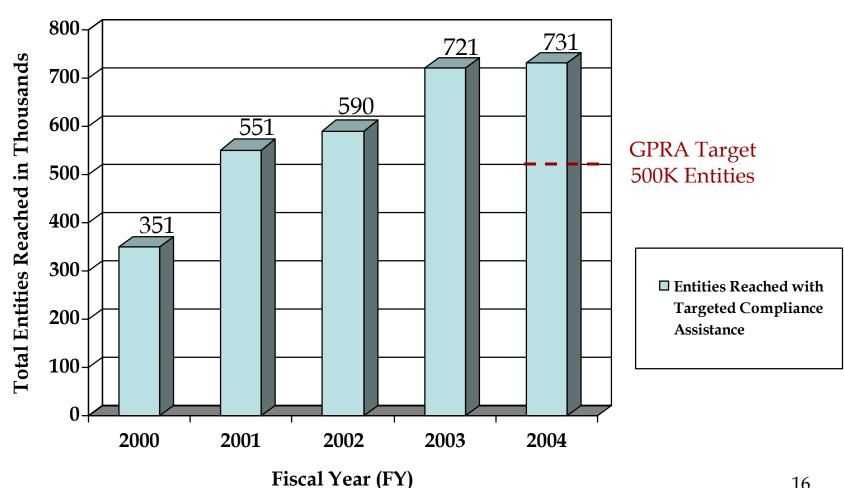
#### Fines and Restitution



FY 2004 Data Source: Criminal Docket, October 29, 2004

#### **EPA Compliance Assistance Program**

**Total Targeted Entities Reached with Compliance Assistance** in FY 2004



16